University of St. Thomas, Minnesota

UST Research Online

Library Staff Publications & Presentations

Libraries

10-12-2018

Meeting Users Where They Are: Teaching Information Literacy Online

Anne Beschnett

Trent Brager

Follow this and additional works at: https://ir.stthomas.edu/lib_staffpub



Part of the Library and Information Science Commons



Anne Beschnett, St. Catherine University Trent Brager, University of St. Thomas



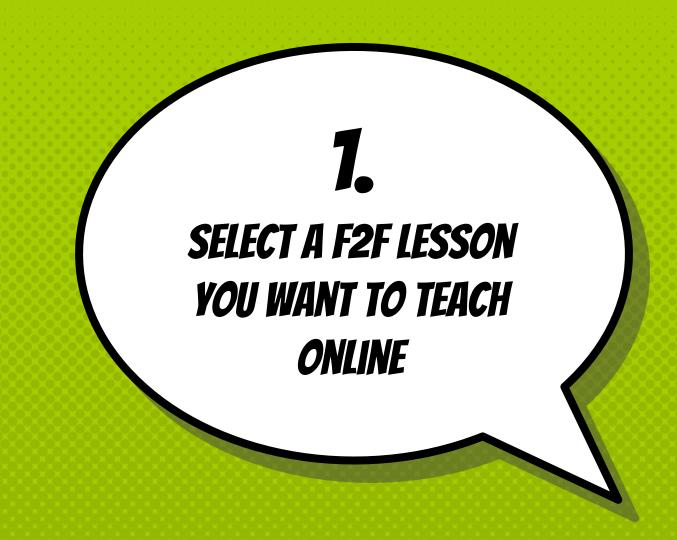
OUR PROJECT

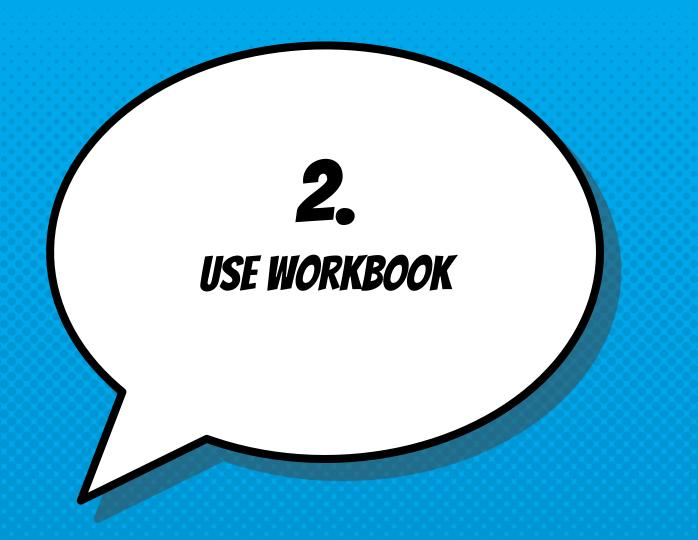
CREATING ONLINE LEARNING OBJECTS

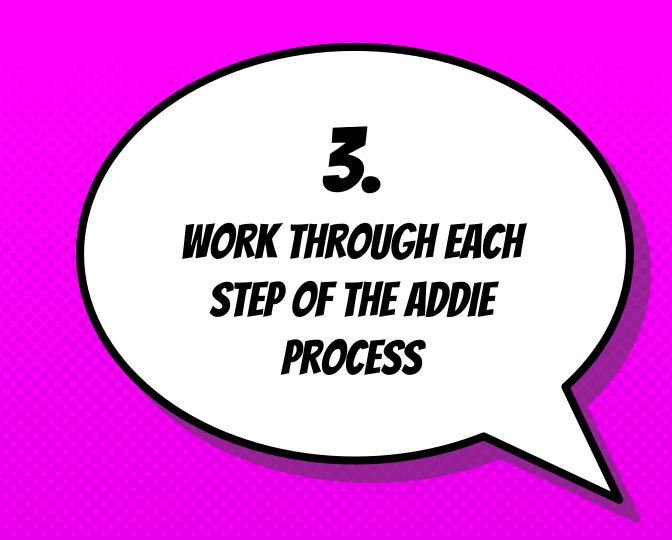


I'll Get To It This Summer

ADDIE MODEL ANALYZE **EVALUATE DEVELOP IMPLEMENT DESIGN**







ENVIRONMENTAL SCAN

Technology

- * Research Guides
- x Screencasts
- * LMS
- x Something new?









People

- Instructional Designers
- * Techy librarians
- Center for Teaching & Learning

ENVIRONMENTAL SCAN

2:13

Questions - p.10

* What digital technologies does your library/institution have available that you think could be useful?

* Which people/offices are there to support you in instructional and digital design?

ANALYZE

Learner Analysis

- what are the participants' characteristics?
- what are their learning motivations?

Instruction Analysis

- w What is the purpose?
- * What constraints will impact design, development and implementation?

ANALYZE

2:13

Questions - p.14

- what is the purpose of this learning object?
- * Who are your learners, and what characteristics are important to consider for your project?

DESIGN

Learning Outcomes

* By the end of this tutorial, participants will...

Assessment

- * Formative or summative?
- * Satisfaction or competency based?
- » Delivery format?

DESIGN

2:13

Questions - p.20

Wing the three-step process (stem + verb + outcome/process/product), write down 3-5 learning outcomes for this object.

what is your assessment method?

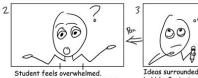
DEVELOP

Storyboarding

Break out your inner artist. It doesn't have to look pretty but this is a crucial step.



One student snoring. One sits up in alarm over assignment.



Voiceover: "I've never done this!" Camera pans slowly to make space



Ideas surrounded by blurry though bubble. Brainstorm may also be video montage surrounded by blurry frame.

Delivery Method

That's right! You want to be thinking about content and assessment until this point so you don't adapt your design to fit a particular software.

DEVELOP

2:13

Questions - p.24

Online Learning Object Storyboard

IMPLEMENT

Publishing Location Where does your learning object live?



Marketing

You've created this great thing...how will students/users discover

it?



IMPLEMENT

2:13

Questions - p.30

- Where will you host your online learning object so that your library users will see it?
- Describe your marketing plan

EVALUATE

- What was the response to the learning object?
- Did the learners complete the learning object successfully?
- Did the learners achieve the learning outcomes?
- Where was my learning object used (library website, etc)?
- What was the reach of my project (metrics like hit counts, hit locations)?
- What would I do differently next time?

EVALUATE

2:13

Questions - p.33

* At what point after implementation do you want to evaluate your learning object?

* Did the learners achieve the learning outcomes?



QUESTIONS?





CREATING ONLINE LEARNING OBJECTS



I'll Get To It This Summer

HTTPS://LIBRARYLEARNINGOBJECTS.WORDPRESS.COM



CREDITS

Special thanks to all the people who made and released these awesome resources for free:

- × Presentation template by SlidesCarnival
- × Photographs by Startupstockphotos