UNIVERSITY OF COPENHAGEN

Effects of temporary confinement of sows for 4 days after farrowing on sow behaviour and saliva cortisol

Pedersen, Janni Hales; Moustsen, Vivi A.; Nielsen, M. B. F.; Hansen, Christian Fink

Published in: Proceedings of the International conference on pig welfare

Publication date: 2015

Document version Early version, also known as pre-print

Document license: Unspecified

Citation for published version (APA):

Pedersen, J. H., Moustsen, V. A., Nielsen, M. B. F., & Hansen, C. F. (2015). Effects of temporary confinement of sows for 4 days after farrowing on sow behaviour and saliva cortisol. In *Proceedings of the International conference on pig welfare: improving pig welfare - what are the ways forward?* (pp. 68). Ministeriet for Fødevarer, Landbrug og Fiskeri.





UNIVERSITY OF COPENHAGEN



Effects of temporary confinement of sows for 4 days after farrowing on sow behaviour and saliva cortisol



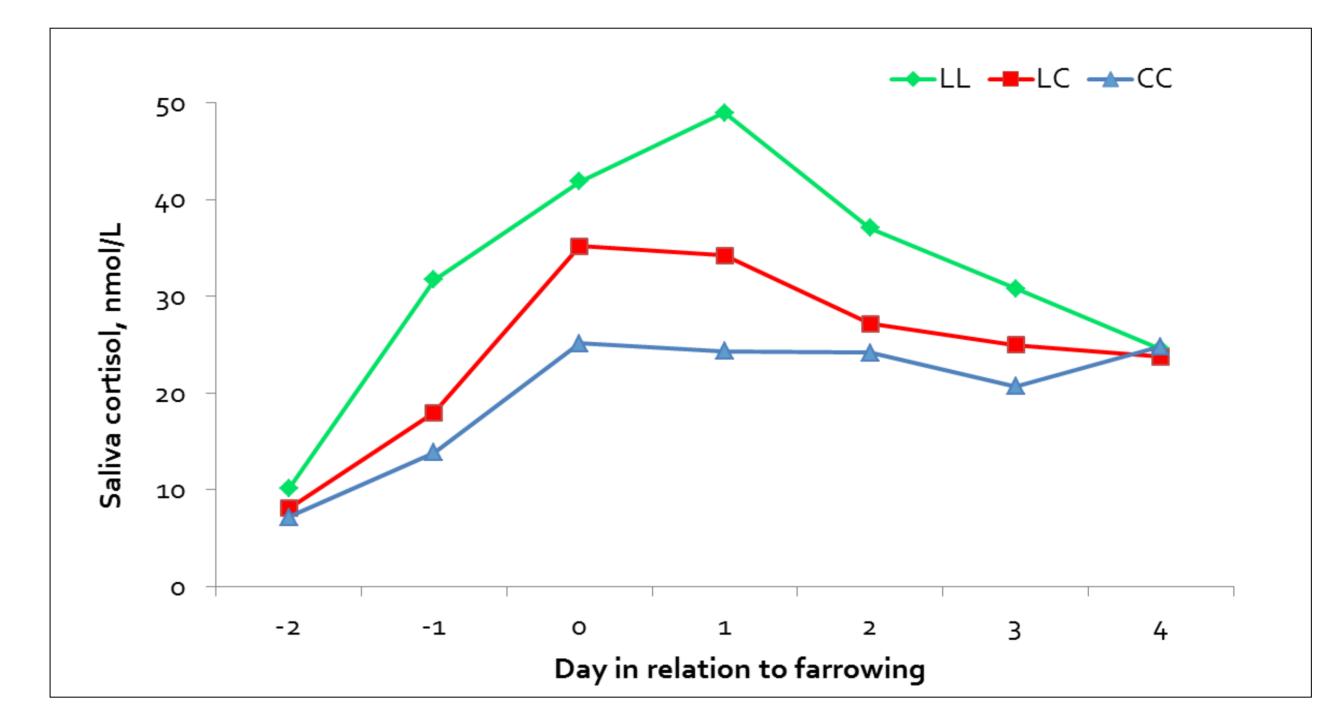
Hales, J.¹, Moustsen, V. A.², Nielsen, M. B. F.², Hansen, C. F.¹

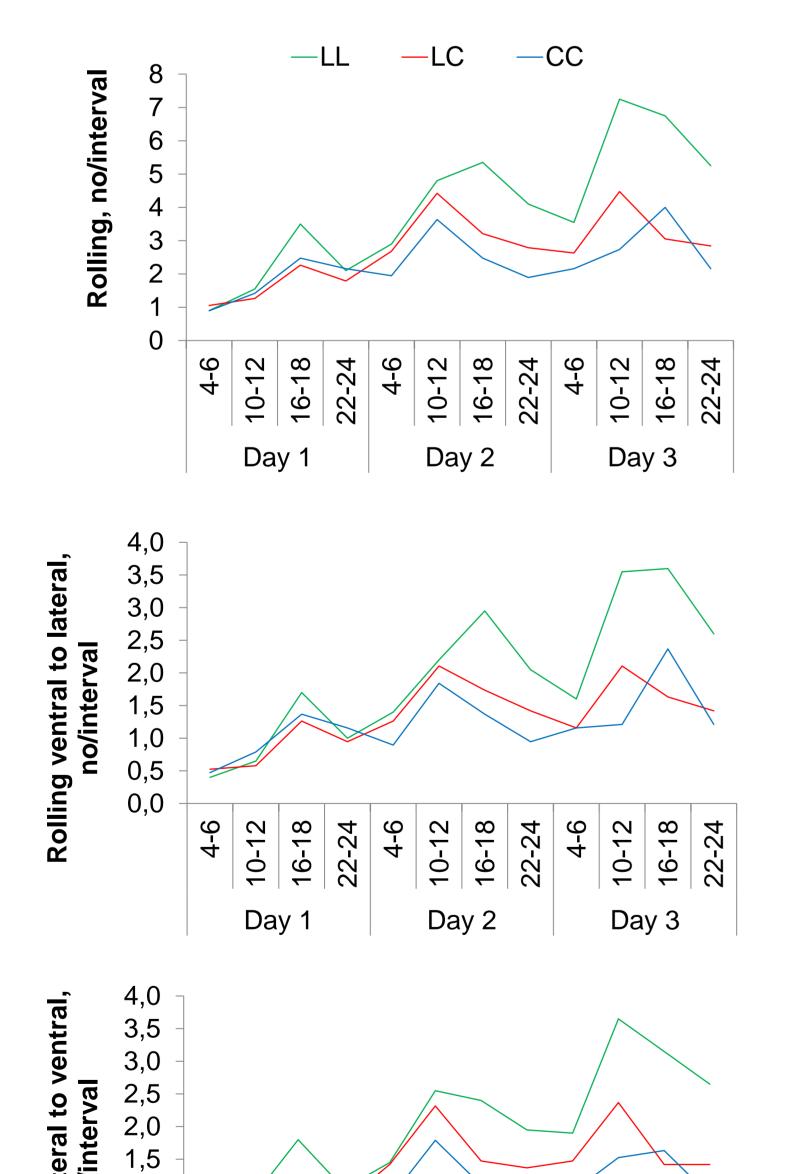
¹Department of Large Animal Sciences, University of Copenhagen; ²Danish Pig Research Centre, SEGES

This study aimed at investigating if confinement for 4 days after farrowing influenced sow behaviour and increased saliva cortisol levels.

MATERIALS AND METHODS

The study was conducted in a Danish piggery with SWAP (Sow Welfare And Piglet protection) farrowing pens. Sows were randomly allocated to one of three treatments: Loose-loose (LL: loose from placement in the farrowing unit to weaning; n=48), loose-confined (LC: loose from entry to end of farrowing and confined to day 4 post farrowing; n=50), and confined-confined (CC: confined from day 114 of gestation to day 4 post farrowing; n=45). All sows were loose housed from day 4 to weaning. Behavioural registrations were obtained from video recordings and saliva samples were collected daily.





RESULTS

- Sow behaviour was characterised by few postural changes and prolonged lateral lying in all treatments.
- Time spent lying lateral was similar across treatments (P=0.66).
- Postural changes increased during the day in all treatments but more so in LL than LC and CC (P=0.02).
- Sows in LL had higher frequencies of getting up and lying down (P<0.05). \bullet
- Rolling frequency increased day from day 1 to day 3 post farrowing in all treatments, but LL had a greater increase than LC and CC (P<0.001).
- Sows in LL had more nursings than LC and CC on day 1 (P<0.001) and more nursings than \bullet CC day 2 (P=0.04) and day 3 (P=0.01).
- Sows in LL terminated more nursings than LC and CC on day 3 (P≤0.001).

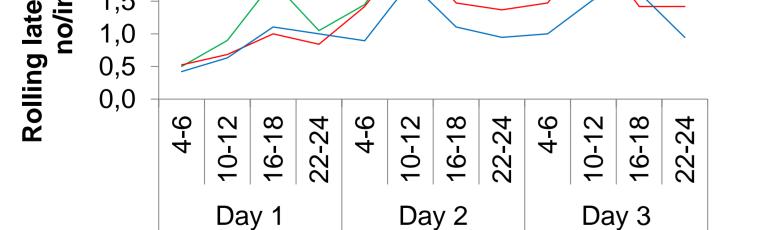


Figure 2. Frequencies of rolling from day 1 to day 3 after farrowing for sows in LL, LC and CL.

Saliva cortisol concentration was higher in LL than in LC day -1, 1 and 2 (P<0.05) and higher than CC from day -1 to day 3 (P<0.01).

CONCLUSION

In conclusion the results suggested that confinement for 4 days after farrowing had little influence on sow behaviour. Cortisol concentrations did not reflect behavioural differences but cortisol response was decreased if sows were confined before farrowing.



ACKNOWLEDGEMENT

Funding for this project was provided by Danish Pig Research Centre, SEGES, and The Danish Rural Development Programme 2007 -2013/The European Agricultural fund for Rural Development.

 \bullet