Modeling Non-Functional Requirements

Pere Botella, Xavier Burgués, Xavier Franch, Mario Huerta, Guadalupe Salazar[†]

Universitat Politècnica de Catalunya (UPC) c/ Jordi Girona 1-3 (Campus Nord, C6) E-08034 Barcelona (Catalunya, Spain) {botella, diafebus, franch, gsalazar}@lsi.upc.es

Abstract. We present in this paper the language NoFun for stating component quality in the framework of the ISO/IEC quality standards. The language consists of three different parts. In the first one, software quality characteristics and attributes are defined, probably in a hierarchical manner. As part of this definition, abstract quality models can be formulated and further refined into more specialised ones. In the second part, values are assigned to component quality basic attributes. In the third one, quality requirements can be stated over components, both context-free (universal quality properties) and context-dependent (quality properties for a given framework -software domain, company, project, etc.). Last, we address to the translation of the language to UML, using its extension mechanisms for capturing the fundamental non-functional concepts.

1 Introduction

Software quality models are used to determine to what extent software components satisfy the requirements of a given context of use. This kind of acceptance test is crucial for assuring correct integration of software into applications and companies, and so a great deal of research has been done in the field. Quality models use to be independent of the kind of component: object-oriented (OO) classes, Commercial Off-The-Shelf (COTS) packages, ERP (Enterprise Resources Planning) products, etc.

As part of this research, some software-centered quality standards have been proposed [1, 2, 3, etc.]. Although each of them has its own specifities, some guidelines are common: a framework for the whole quality assessment process exist; software quality characteristics are identified and defined in a hierarchical manner; etc. We have studied one of these approaches, the set of ISO/IEC standards to software quality, in detail.

The standards collect quality needs, expressed in terms of some high-level features of software, such as efficiency, reliability and others. However, a problem arises when the meaning of these attributes has to be defined and used accurately; usually, infor-

[†] Guadalupe Salazar's work has been supported by a CONACyT grant.

mal statements are used, and so the software quality model can be misunderstood. Therefore, incorrect evaluations can result, eventually yielding to rejections of correct components or acceptance of deficient ones.

We present here an approach aimed at lessen the risk of such misuses of quality models. It is centered on the definition of a language called *NoFun* (acronym for "NOn-FUNctional", meaning that software quality mostly refers to non-functional issues of software), which is to be used as a formal language for the exhaustive description of software quality. The language consists of three different parts. In the first one, software quality characteristics and attributes are defined, probably in a hierarchical manner. As part of this definition, abstract quality models can be formulated and further refined into more specialised ones. In the second part, component quality descriptions are stated though assignment of values to component quality basic attributes. In the third one, quality requirements can be stated over components, both context-free (universal quality properties) and context-dependent (quality properties for a given framework -software domain, company, project, etc.). We also show an interpretation of NoFun constructs into the UML framework.

2 The ISO/IEC Standards for Software Quality

A set of ISO/IEC standards are related to software quality, being standards number 9126 (which is in process of substitution by 9126-1, 9126-2 and 9126-3), 14598-1 and 14598-4 the more relevant ones [1]. The main idea behind these standards is the definition of a *quality model* and its use as a framework for software evaluation. A quality model is defined by means of general *characteristics of software*, which are further refined into *subcharacteristics* in a multilevel hierarchy; at the bottom of the hierarchy appear measurable *software attributes*. *Quality requirements* may be defined as restrictions over the quality model.

The ISO/IEC 9126 standard fixs which are the characteristics at the top of the hierarchy: functionality, reliability, usability, efficiency, maintainability and portability. Furthermore, an informative annex of this standard provides an illustrative quality model that refines the characteristics as shown in fig 1.

Some particular points of the standard could be matter of discussion. For instance, some issues (e.g., type and time of delivery –FTP, e-mail, CD, etc.- and economical cost –freeware, shareware, payment) are not dealt with during software evaluation; they are postponed by the standards to a managerial decision phase started after the evaluation itself. Anyway, we think that it is advisable to adhere to the standards to have a clear and widespread framework.

In order to evaluate these attributes, a metric must be selected and rating levels have to be defined dividing the scale of mesurement into ranges corresponding to degrees of satisfaction with respect to the attribute. The rating levels must be defined for each specific evaluation depending on the quality requirements. Finally, a set of assessment criteria combining the mesures of attributes are necessary to obtain the rating of the intermediate and top characteristics and, finally, the quality of the product.

Characteristic	Subcharacteristics	Short definition
Unaracteristic		
functionality	accuracy	provision of right or agreed results or effects
	compliance	adherence to application related standards or conventions
	interoperability	ability to interact with specified systems
	security	prevention to unauthorised access to data
	suitability	presence and appropriateness of a set of functions for specified tasks
	fault tolerance	ability to keep a given level of performance in case of
reliability		faults
	maturity	frequency of failure by faults in the software
	recoverability	capability of reestablish level of performance after faults
	learnability	users' effort for learning software application
usability	operability	users' effort for operation and operation control
	understandability	users' effort for recognizing sw. structure and applicability
efficiency	resource behaviour	amount of resources used and the duration of such use
	time behaviour	response and processing times and throughput rates
	analysability	identification of deficiencies, failure causes, parts to be
maintainability		modified, etc.
	changeability	effort needed for modification, fault removal or envi-
		ronmental change
	stability	risk of unexpected effect of modifications
	testability	effort needed for validating the modified software
portability	adaptability	oportunity for adaptation to different environments
	conformance	adherence to conventions and standards related to port-
		ability
	installability	effort needed to install the software in a given environ-
		ment
	replaceability	opportunity and effort of using software replacing other

Fig. 1. ISO/IEC 9126 proposal of quality attributes refinement

Usually, this procedure is done in an informal, more or less structured way. However, we feel it is very well suited to be performed also in a more formal manner, with the help of a language able to record this kind of definitions. This is the purpose of the second release of the NoFun language, formerly presented also in [4] (which is the evolution of the first 98's version [5], focused on expressing non-functionality characteristics of OO classes). The new version of NoFun takes advantage over the old one not only by fitting better to the ISO/IEC standard (taking therefore functionality into account), but also by allowing the characterisation of a more general concept of component, as we will try to illustrate in the examples, and improving the expressive power of the language.

3 NoFun: A General View

To achieve the goal of formalisation, we basically provide three different kind of capabilities. First, there are many kind of modules to get the different kind of concepts defined in the standard. Second, values for these attributes may be given and bound to particular software components, the ones under evaluation. Third, additional constructs for representing quality requirements and assessment criteria are included. Concerning the first category, there are three main of modules: characteristic, subcharacteristic, and attribute modules. Modules may import others, and also nesting is allowed. Nesting of modules allow to state auxiliary definitions, although visibility rules must always be taken into account (symbols defined in nested modules are not exported). Following the standard, characteristic modules may not be defined one in terms of another. No such restrictions appear on the other types of modules, and so hierarchies of subcharacteristics and attributes may (and will) arise.

The upper part of fig. 2 shows an example of distribution of a quality model into modules. There are two characteristics defined in terms of four subcharacteristics. Following the ISO/IEC appendix, sharing of subcharacteristics between characteristics does not take place (although the language does not explicitly check this situation). Subcharacteristics do indeed form a hierarchy; they may depend on zero, one or more other subcharacteristics. Last, attributes; a subcharacteristic may influence on more than one subcharacteristic. Last, attributes are defined at the bottom of the model; although also attribute hierarchies may be defined, they are not as usual as in the case of subcharacteristics. Attributes depending on others are named *derived attributes*, as opposited of *basic* ones, whose values must be explicitly stated.

Quality characteristics, subcharacteristics and attributes (hereafter, *quality entities*) are declared of a particular type. In addition to predefined types (called domains), mechanisms to define new ones are introduced. New types are introduced on top of domains; also new domains may be defined, encapsulated in yet another kind of module. Type constructs are rich enough to allow modelising the usual quality entities. There are sets, functions and tuples; their use is shown later by means of examples.

Assignment of basic attribute values are encapsulated in new modules (*behaviour modules*), bound to the corresponding software components being evaluated. Behaviour modules are abstractions of software components in the sense that they contain all the rellevant information for quality evaluation.

Last, quality requirements may be defined restricting the values of the quality entities. Assessment criteria can be seen as a set of quality requirements, and so we do not distinguish between them. Quality requirements are stated using operators over the quality entities, and they may be categorised depending on their importance. Requirements refer normally to characteristics and subcharacteristics, and rarely to attributes, due to their lower-level nature.

The rest of fig. 2 adds behaviour and requirement modules. The three software components under evaluation include a behaviour module measuring the basic attributes. Values of the attributes propagate up to the other quality entities (following the arrows in reverse direction). The requirement module containing assessment criteria for the evaluation refers in this case to one characteristic and two subcharacteristics. Here the result is simplified to be just success or failure, but we will see later that things are a bit more sophisticated, because of the categorisation of requirements.

In addition to these elements, an orthogonal concept is the one of refinement. Refinement allows to define quality models in an incremental manner, by specialisation of more general ones. This kind of inheritance-like relationship yields to a structured representation of quality; models can be formulated first in a general way, later refined in particular domains (OO classes, ERP products, bespoke software, etc.), and further specialised for companys, projects, etc.

The rest of the paper develops these elements in more detail.

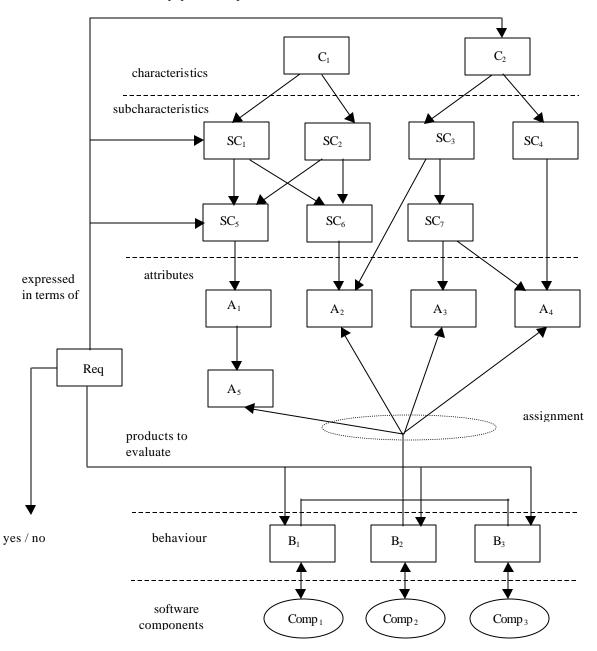


Fig. 2. Layout of a quality model in the ISO/IEC framework represented with NoFun

4 Description of Domains

Domains play a central role in the definition of quality attributes. They are used to fix the type of these attributes, either directly or as part of a complex type definition (those using functions, sets and so on). NoFun has the usual predefined domains, that allow to use integer, real, boolean and string types in attribute definitions, but other types can be defined by enumeration of values.

Although anonymous ones are allowed, domains are normally declared in *domain modules*, as shown in fig. 3. There appear two typical examples of domains. The first one enumerates some values of a (part of) a domain, i.e. the areas of a company where software has to be installed. The second one defines a scale of measurement. As it always happens in NoFun, an informal description of domains is not only encouraged but required. Note that the second domain is declared as ordered. Values of ordered domains can be compared with less-than and greater-than relationships when stating assessment criteria.

domain module COMPANY_AREAS	
explanation Areas or functions of a company	
domain CompanyAreas	
defined as Commercial, Logistics, Manufacturing, HumanResources, Accounting, Finances, Quality, Technical, Management Sup- port	
end COMPANY_AREAS	
domain module UPPER_ADEQUACY_SCALE	
explanation 5-value scale which penalises excessive coverage of features	
domain ordered UpperAdequacyScale	
defined as NonExistent, Low, Excessive, Medium, High	
end UPPER_ADEQUACY_SCALE	

Fig. 3. Definition of domains

5 Definition of Quality Attributes

Quality attributes are used in the ISO/IEC approach to measure basic software capabilities. We define them in *attribute modules*, which can contain many related attributes defined with the following information:

- Explanation of their purpose (mandatory). Explanation can be stated globally for some set of related attributes, or individually.
- Declaration of their type. Simple attributes will be declared of predefined types or using a domain. More elaborated declarations can be made using some type con-

structors: sets, functions and tuples. Involved domains must be imported or defined previously in the module.

- Definition of their value. Just for *derived attributes*, i. e., those ones whose value depends on others' (which can be *basic attributes* –i.e., those ones whose value is computed explicitly- or derived, yielding to attribute definition hierarchies). Some language constructs can be used to build the definition.

Fig. 4 shows the definition of some attributes concerning component delivery. We focus on date and manufacturing company (others attributes such as price could be also considered). The month and the year of delivery are declared as integer attributes with some value restrictions (in the case of year, just lower bound is provided). Then, the date itself is declared as a tuple of two integers, defined as the values of the former attributes. Concerning the supplier, represented with a string, a special value is identified standing for the company itself.

attribute module DELIVERING_ISSUES
explanation date of delivery of components
attribute Month declared as Integer [112]
attribute Year declared as Integer [1970]
attribute Date derived
declared as Tuple(Integer [112], Integer [1970])
defined as (Month, Year)
explanation name of company delivering the product. "Own" states for software produced in the company; use it instead of the name
attribute supplier declared as string
end DELIVERING_ISSUES

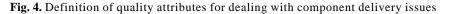


Fig. 5 focus on the definition of two more ellaborated attributes for ERP domains. The first one measures the degree of coverage of company areas by ERP products. It is declared as a function such that for every company area, a value from the given scale is assigned. It is necessary to import the domains defined in figure 3, which become the domain and range of the function. A default value is also provided. In top of this attribute, a new one is declared to be the set of the company areas well-covered by specific ERP products. The elements of the set are declared then to be taken from the domain of company areas, and the attribute is computed in terms of the value of the previous function (i.e., it is derived).

attribute module ERP_ORIENTATION		
imports COMPANY_AREAS, UPPER_ADEQUACY_SCALE		
attribute AreaCoverage		
explanation Degree of coverage of company areas by an ERP product		
declared as function from CompanyAreas to UpperAdequacyScale		
default NonExistent		
attribute MainTarget derived		
explanation Company areas well-covered by an ERP product		
declared as set of CompanyAreas		
defined as		
set of a in CompanyAreas such that AreaCoverage(a) = High		
end ERP_ORIENTATION		

Fig. 5. Definition of quality attributes for dealing with ERP products orientation

6 The Notion of Subcomponent

In many cases, the software under evaluation is composed out of subcomponents. Then, some attributes of the component may be derived as a combination of attributes defined in the subcomponents. For instance, ERP are usually structured in modules and it may be convenient to measure some attribute (testing degree, for instance, to be used in reliability subcharacteristic) for each ERP module as done in fig. 6.

component hierarchy ERP_STRUCTURE	
ERPModule part of ERP	
end ERP_STRUCTURE	
attribute module TESTING_DEGREE for ERPModule	
explanation Testing degree measured in the range 0.0 1.0	
attribute TestingDegree declared as Real [0.01.0]	
end TESTING_DEGREE	
attribute module TESTING_DEGREE for ERP	
explanation ERP testing degree out of ERP-module testing degree	
attribute TestingDegree derived	
declared as Real [0.01.0]	
defined as MIN m: m in ERPModule: m.TestingDegree	
end TESTING_DEGREE	

Fig. 6. Definition of a testing degree attribute using ERP structural decomposition

7 Definition of Subcharacteristic and Characteristic Modules

Last, we introduce subcharacteristic and characteristic modules, to capture all the concepts introduced in the standard. Basically, (sub)characteristic modules just glue together quality attributes and subcharacteristic, either by directly putting them together in the module or by importing them; in the first case, subcharacteristic modules can be nested, but not characteristic ones, according to the standard definition.

Fig. 7, top, defines a subcharacteristic module for accuracy (as defined in fig. 1) related to ERP products, including many of the domains and attributes presented in previous sections. Fig. 7, bottom, outlines a definition of the functionality quality characteristic just by importing the necessary subcharacteristics. In both cases, definition just puts together the imported entities by means of a tuple. Note that the type declaration is not explicitly included; it may be inferred from the definition.

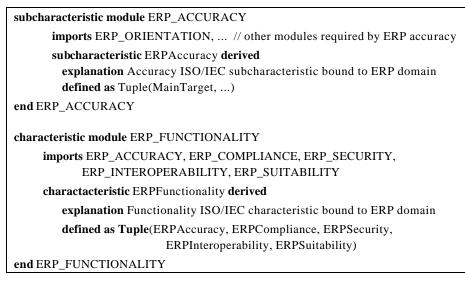


Fig. 7. Definition of characteristics and subcharacteristics related to ERP products

8 The Notion of Refinement

Although the constructs defined so far are well-suited for dealing with quality in a rather comfortable and reliable way, they suffer from a lack of adaptability in some senses. Let's consider the company areas domain. In fact, we have taken a strong decision when introducing the domain, fixing the concrete areas that the company is supposed to have. However, it is obvious that the division in areas will depend of the size of the company, its working domain and others. This definition thus can be useless in many cases. Also, definition of derived attributes may vary depending on the

context. For instance, one could relax the definition of main target allowing areas covered with a medium value. In this situation, the given definition will become invalid, and redefinition is required.

To deal with this situation in a clean way, we have introduced the related concepts of *abstract definitions* and *refinement* (somehow borrowed from the OO world). Domains and derived attributes can be introduced as abstract, meaning that their definition is not provided in the declaration but elsewhere. Refinement allows providing the definition of abstract domains and attributes, and also redefining them. They are encapsulated in new packages which must be bound to the ones containing abstract definitions. Every appearance of an abstract item is habelled with the *abstract* key word. Also non-abstract modules can be refined at any time.

Fig. 8 redefines the example of fig. 7 making the company domain definition *b*stract. Then, we provide a particular refinement for a concrete kind of company (note that the binding is explicitly stated in the header) which makes explicit the areas but not the definition of the attribute, obtaining thus a partial refinement. We remark that the domain and attributes fully-defined in the abstract packages must not be defined again; as a general rule of thumb, we do not repeat any previously given information, although the opposite is also allowed for understandability purposes. Last, we show the customization of the package for two particular companies, which name appear in the header, giving different definitions of the attribute. Also note that the second refinement redefines the domain adding a new area.

```
abstract domain module COMPANY_AREAS
    domain CompanyAreas
    explanation ... // definition not included, because it is abstract
end COMPANY_AREAS
domain module UPPER_ADEQUACY_SCALE
    explanation 5-value scale which penalises excessive coverage of features
    domain ordered UpperAdequacyScale
    defined as NonExistent, Low, Excessive, Medium, High
end UPPER_ADEQUACY_SCALE
abstract attribute module ERP_ORIENTATION
    imports COMPANY_AREAS, UPPER_ADEQUACY_SCALE
    attribute AreaCoverage
         explanation Coverage of company areas by an ERP product
         declared as function from CompanyAreas to UpperAdequacyScale
                             default NonExistent
    abstract attribute MainTarget derived
         explanation Company areas well-covered by an ERP product
         declared as set elements CompanyAreas
end ERP_ORIENTATION
```

Fig. 8. Definition of abstract packages and their refinement

```
abstract subcharacteristic module GENERAL_ERP_ACCURACY
    imports ERP_ORIENTATION, ... // other modules required by ERP accuracy
    subcharacteristic ERPAccuracy derived
       explanation Accuracy ISO/IEC subcharacteristic bound to ERP domain
       defined as Tuple(MainTarget, ...)
end GENERAL_ERP_ACCURACY
abstract subcharacteristic module LOWSIZE_COMPANY_ERP_ACCURACY
    refines GENERAL_ERP_ACCURACY
    domain CompanyAreas
          defined as Commercial, Manufacturing, Accounting, Finances
end LOWSIZE_COMPANY_ERP_ACCURACY
subcharacteristic module ACME_ERP_ACCURACY for ACME
    refines LOWSIZE_COMPANY_ERP_ACCURACY
    attribute MainTarget derived
        defined as
            set of a in CompanyAreas such that AreaCoverage(a) >= Medium
end ACME_ERP_ACCURACY
subcharacteristic module SPA3_ERP_ACCURACY for SPA3
    refines LOWSIZE_COMPANY_ERP_ACCURACY
    domain CompanyAreas defined as
            Commercial, Manufacturing, Accounting, Finances, Technical
    attribute MainTarget derived
        defined as
            set of a in CompanyAreas such that AreaCoverage(a) = High
end SPA3_ERP_ACCURACY
```

Fig. 8. Definition of abstract packages and their refinement (cont.)

We would like to stress the high degree of structurability that the refinement construct introduces in our approach. In our example, it is reflected by the fact that the ERP functionality characteristic defined in fig. 8 does not depend on the particular form that the subcharacteristics and attributes takes. In fact, we can say that we have a kind of polymorphic or generic definition of the characteristic, such that every particular refinement of its subcharacteristics and attributes implicitly produces a different definition.

Refinement and definition of component hierarchies can be combined, yielding to highly structured definition of quality domains.

9 Description of Software Component Quality

In order to be used in the evaluation framework provided by the ISO/IEC standard, software components must be measured with respect to the basic attributes that are rellevant to them. Many metrics have a straighforward measure because they can be computed directly from the information available of the component; this is the case of the attributes defined in *DELIVERING_ISSUES*. But often evaluation is a hard task, requiring well-defined and eventually complex methodologies; this is the case of the *AreaCoverage* attribute: accurate assignment of values in the rating levels used in its definitions is crucial for the whole scheme to succeed. This is the classical problem of quality assessment, and obtaining results in this field falls outside the scope of this paper.

Once the evaluation of the attributes for a software component is obtained somehow, it just suffices with encapsulating them in a behaviour module as a sequence of assignments. The crucial point here is having a stable definition of the product. In other words, the set of attributes rellevant to the component should be as fixed as possible; otherwise, the component should be examined over and over, every time new attributes are defined which must be taken into account. Then, the rule of thumb in this context is clear: before producing component quality evaluations, an exhaustive description of the domain of the component (e.g., real-time component, OO class, ERP product, etc.) must be done.

Related to this problem, we are currently considering the possibility of having different perspectives of a software component. This is to say, a component could be involved in different quality models, each one with its own set of attributes; probably those sets would have non-empty intersections.

10 Statement of Quality Requirements

Quality requirements are defined by the ISO/IEC standard as restrictions over the quality model. As such, they take the form of expressions in the language involving quality entities of the model. They are encapsulated in requirement modules, which contain a preliminary explanation of the intent of the requirement, and the list of individual related quality requirements. For each quality requirement, the following information is stated:

- Name.
- Informal explanation of the requirement.
- Enumeration of the quality entities which the requirement is defined upon. If all the requirements refer to the same module, a single declaration on the header suffices.
- Its definition, using operators bound to type constructs: universal and existencial quantifiers, set membership, etc.

 Its categorisation, which depends on the importance of the requirement during the evaluation process. In this example, we have identified four types of requirement categories: essential, important, advisable and marginal.

Quality requirements appear mainly in two contexts. First, as small units for establis hing properties on quality entities. Properties may be more or less general depending on the abstraction of the model they are bound to. Fig. 9 shows two examples of such quality requirements. The first one is bound to a general quality model, and so it states a kind of universal property on the *AreaCoverage* attribute: an ERP must be aldressed at least to one company area. The second requirement is more specific, referred to *DELIVERING_ISSUES* (see fig. 4) and bound to a particular company (as stated in the header): software made by the ACME company must not be dated before April 1998, which is the date the company started to use OO methodologies. Note the different categorisation of requirements: whilst the first one is labelled as essential, the second one is just classified as advisable: older products are still acceptable.

requirement module ORIENTATION_PROPS on ERP_ORIENTATION		
explanation Universal properties of ERP-orientation attributes		
definition		
univ-prop-orient-1: essential		
explanation ERP products must address at least to one company area		
defined as		
exists a in CompanyAreas such that AreaCoverage(a) > NonExistent		
end ORIENTATION_PROPS		
requirement module DATE_FACTS on DELIVERING_ISSUES for ACME		
explanation requirement on the date of creation of ACME delivered software		
definition		
ACME-delivery-date: advisable		
explanation Software made by ACME must not be dated before April		
1998, which is the date the company started to use OO methodologies		
defined as		
Supplier = 'ACME' implies		
(Date.Year $>$ 1998) or (Date.Year = 1998 and Date.Month $>=$ 4)		
end DATE_RESTRICTION		

Fig. 9. Two examples of individual quality requirements

Quality requirements also appear in the context of assessment criteria. From the ISO/IEC standard point of view, assessment criteria is just a set of quality requirements stated during the evaluation process. In this case, one or more requirements module (typically, one for characteristic or subcharacteristic) are necessary, each one containing a related set of requirements.

Fig. 10 offers an example of this situation. Five requirements concerning ERP products are collected in a single module. It must be said that these requirements have arosen in a real experience of selection of an ERP solution for a spanish company [6, 7]. The first two requirements can be modelled using the quality entities presented so far; the other three use other subcharacteristics and attributes not introduced in the paper. The informal requirements reflect the information obtained from the company; the formalisation step helps sometimes to solve ambiguities, as it happens in the *reqfunc-2* requirement (the mapping from the informal to the formal requirements demands an exact meaning for "emphasize"). Classification is done according to the priorities expressed by the company.

An important feature appears in *req-func-4*: non-trivial requirements can be decomposed into others. This provides a comfortable way to structure the requirements keeping track of the original statement that generated them. The new requirements must have a priority less or equal than the old one and at least one of the new requirements must have the same priority than the old one.

Although it is out of the scope of the paper, it is worth mentioning that quality requirements can be used not only to check validity of software solutions, but also to select software components that fit well to those requirements. In this case, the language NoFun is used in the context of component selection. Some additional comments to these issue appear in the conclusions.

11 Porting NoFun to UML

The Unified Modeling Language (UML) [8] has emerged as the standard notation for modeling software systems. One particular line of research of the work presented in this paper consists on a proposal for representing the non-functional aspects of a system by using UML and by resorting to the NoFun notation introduced in the precedent sections. The first results of this subproject have been presented in [9] and are based on the first NoFun version presented in [5], applied to the UML class diagram.

The ongoing research is exploring other diagrams (mainly the UseCase diagrams) with two main goals: a) to propose extensions to the UML diagrams in order to integrate non-functional information based on NoFun, and b) to integrate those aspects both at the product and the process levels (this last, based on the Rational Unified Process). Here follows a short description of the first results, as is in [9], but adapted to the terms used in the present NoFun version.

```
requirement module FUNCT_REQ on ERP_FUNCTIONALITY for ACME
   explanation ... // document name and location that sets the requirements
   definition
      req-func-1: essential
          explanation The selected ERP should cover all the company areas
          concerns ERP_ORIENTATION
          defined as
                for all a in CompanyAreas
                   it holds that AreaCoverage(a) > NonExistent
      req-func-2: important
          explanation The selected ERP should emphasize commercial, logistic
                       and management areas
          concerns ERP_ORIENTATION
          defined as {Commercial, Logistic, Management} in MainTarget
      req-func-3: marginal
          explanation The company could adapt its structure to the new
                       software if necessary
          concerns ERP_ADAPTABILITY
          defined as Adaptability.CompanyAdaptability >= None
      req-func-4: advisable
          explanation The selected ERP should be as open as possible, both for
                adding functionality and for interconnecting with other software
          concerns ERP_OPENNESS
          decomposed as
                req-func-4-a: advisable
                  explanation The chosen ERP must have some degree of openness
                  defined as
                    Openness.bespoke >= Strong and Openness.COTS >= Strong
                req-func-4-b: marginal
                   explanation The chosen ERP must maximize its openness degree
                   defined as max(Openness.bespoke) and max(Openness.COTS)
      req-func-5: essential
          explanation The chosen ERP must support Y2K, euro, ISO9000 and
                       multicurrency
          concerns ERP_SPECIFIC_SUPPORT
          defined as
                {Y2K, ISO9000, Euro, MultiCurrency} in ERPSpecificSupport
end FUNCTIONALITY_REQ
```

Fig. 10. Two examples of individual quality requirements

According to UML-notation, *notes* are used to incorporate the aspects regarding nonfunctional information. UML notes may contain any information, including plain text, fragments of code, or references to other documents. Because the different domains, types and nature of the NF-information listed within the note, specifying NF-attributes in this way may be insufficient if we want a systematic representation of the NFinformation therefore is necessary to put this information in a more ordered form.

In a UML context, the functional requirements of the system are partially captured in a *Class Diagram* containing the classes and relationships that represent the key abstractions of the system under development. Although *Use Cases* also provide an excellent way to capture and model system requirements, not all requirements are present in use cases (they are primarily utilized as an informal means of documenting system functionality and they can be linked to sequence, collaboration, and activity diagrams, three kinds of more detailed diagrams in UML). A class diagram can then be taken as a good approach to model and to include the non-functional information of the system under development. Following this and as a first step on this research, we make a first attempt in porting NoFun to the UML class diagram.

In order to add non-functionality as described by NoFun, the concept of *stereo-type*, the extensibility mechanism that UML offers to extend its modeling vocabulary, is used. The following stereotypes are used (fig. 11 shows an example based on the ERP non-functional entities presented so far):

- Stereotyped classes <<QualityEntity >> to represent modules with non-functional entities can be declared. A QualityEntity can be used to represent domain, characteristic, subcharacteristic, and attribute modules. As a result, non-functional attributes are defined in this stereotyped class. In this way one can create all the stereotyped classes needed to describe the non-functionality. A kind of hierarchy between these attributes can be simulated with dependency relationships between the classes. The stereotyped dependency <<i style="text-align: center;">imports >> is also created to indicate that the dependent class may import one or more modules of non-functional attributes we define an extra compartment to show any constraint referred to a subset of the Quality Entities with the title <<OCL-exp>>. Expressions in this compartment obey certain rules expressed in OCL. This compartment later is described. In the upper part of fig. 11 we show two examples of <<QualityEntity>> classes.
- A stereotyped class called <<QualityRequirements>> can be declared for the nonfunctional declaration module of NoFun. Within this stereotype we set the nonfunctional requirements which are directly associated to the specification module (the functional part of the system) represented in fig. 11 with the <<Type>> stereotype, using the stereotyped dependency relationship <<Qa-Spec>>. This stereotyped class also has its extra compartment <<OCL-exp>> to show the corresponding constraints over the non-functional attributes.
- The non-functional behavior of a component implementation is defined with the stereotype <<QualityBehavior>> where assignment of basic attribute values are declared and bound to the corresponding software components. In UML-Class diagrams we can represent this quality behavior in dependency association to an <<implementationClass>> stereotype, that later could be encapsulated in a component (that represents a physical piece of implementation of a system). <<QualityBehavior>> also has its compartment <<OCL-exp>> to show the corresponding con-

straints on the implementations of the imported components. In addition, a stereotyped dependency relationship <<hasQaBehavior>> is also created to bound <<implementationClass>> and its <<QualityBehavior>>.

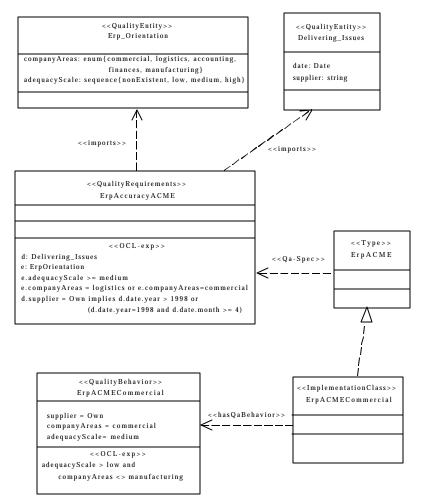


Fig. 10. Example of UML classes showing non-functionality

OCL [10] is used to express constraints at the functional level of a system specification. That is the reason to try to use it for our non-functional specifications too. In this research we use constraints at a very basic level but we believe that it can be used largely to write all kinds of constraints with non-functional attributes. Syntactically, in our model these constraints will be expressions appearing in the extra compartment <<OCL-exp>>. They may appear in every one of the stereotypes <<QualityEntity >>, <<QualityRequirements>> or <<QualityBehavior>>.

- In <<QualityEntity>> non-functional requirements state universal facts about their non-functional attributes, properties that the type defined with this stereotype must fulfil.
- In <<QualityRequirements>> non-functional requirements state the conditions that every implementation of the component must fulfil to be useful in the system.
- In <<QualityBehavior>> we give values to the non-functional requirements.

NoFun has the usual predefined domains to fix the type of the non-functional attributes. It allows the use of integer, real, boolean and string types, but other types can be defined by enumeration of values. The present section is restricted to showing the use of these types, as a first approach to resemble the basic types that OCL defines. Given the characteristics of this constraint language it is possible to find equivalent types for all the non-functional attributes of NoFun. Naturally, the proper considerations must be taken with regard to its semantics and to give a suitable context in the model¹.

12 Conclusions

We have presented in this paper NoFun, a language for supporting the ISO/IEC quality standards as reported in [1]. The language consists of three parts: definition of the domain of discourse; definition of the quality elements; and establishment of assessment criteria. The language contains structuring mechanisms, type definition elements and other constructs that give an appropriate support for defining non-trivial quality models. We have also studied how these concepts can be mapped to UML using its extension mechanisms. This paper is the actualization of [4] by the inclusion of some minor constructs and the refinement of some concepts of this previous proposal.

We consider that the salient features of our approach are:

- NoFun provides a basis for establishing quality models in a formal way, instead of (or better, in addition to) using natural language. We think that NoFun is a step towards filling the gap of formal definition of quality characteristics and metrics; as mentioned below, to our knowledge just a few approaches exist in this sense.
- In addition to this, we have formulated our approach in the context of a main standard on software quality. As a result, our language provides a common framework that can be used for people working in the field, sharing common results and building repositories with definition of characteristics, domains, evaluation of products, etc.
- The existence of a language with a well-defined semantics allows building support tools that can save human effort increasing also accuracy on the results.

¹ For instance, for a derived attribute can be found the name *derived attribute*, whose values must be explicitly computed, and it is shown by placing a slash (/) in front of the derived element.

- With respect to the expressive power, the language presented here has proved to be useful for defining a large kind of quality characteristics, criteria, etc.
- Although we have focused on the ISO/IEC standard, the language can be used in other contexts related with quality. In addition to deal with other quality standards [2, 3], we can use the language as an Interface Description Language (IDL) for many contexts, such as for specification of non-functional issues [11], for enlarging existent IDLs such as the one for CORBA, and so on.

The language presented here is the evolution of the previous NoFun IDL [5]. Although many of the lowest-level constructs are similar, changes arise mainly concerning structuring mechanisms, the refinement notion and the way of establishing requirements. There are mainly three reasons behind this evolution

- Previous NoFun was specifically addressed to deal with small components, intended to contain definition of abstract data types implemented with usual data structures [12]. Therefore, the domain of application was component libraries such as LEDA, STL and Booch ones. There were many restrictive consequences of this situation; for instance, the notion of efficiency was specifically asimptotical efficiency, measured with the big-Oh notation, which is no longer useful in information systems of ERP products.
- NoFun stands for "NOn-FUNctional", in the sense that just non-functional issues were taken into account. Functionaly aspects were supposed to be covered with usual formal specifications languages, such as Larch, Z and other similar ones. It is not the case for the current NoFun version.
- Previous NoFun was not really bound to any quality standard. Although ISO/IEC could have been modelled with it (except for the functionality quality characteristic), the result would have been a little confusing. For instance, it offered just a structuring mechanisms for the so-called attributes, which has been split into three in the new NoFun.

There exist in the software community many approaches for dealing with software quality, although as far as we know, none of these approaches has been used in the particular framework of defining quality models. Instead, these proposals have been stated in the context of languages and notations for dealing with non-functional æ-pects of software. But in fact, also our language can be used this way (actually it has been the case up to now [5]), and so it makes sense to establish comparisons with them.

The most widespread approach is the one of the Toronto group, the NFR framework [13, 14]. NFR deal with non-functional requirements at the process level, that is, they use non-functional requirements to guide the software design process. As part of their proposal, they record design decisions with a design-oriented notation, which makes explicit the functional and non-functional goals of the system and their relationships, which can be of many kinds (synergetic, contradictory, collaboration, etc.). Since the focus of our language has to be more the product than the process, we think that both approaches are really complementary.

Other approaches in at the product-level focus mainly on limited parts of the quality characteristics, or do not allow to represent all kind of attributes, characteristics and requirements. A great deal of the approaches are restricted to state just efficiency information of software components: asymptotic efficiency [15], efficiency of queries in relational structures [16], tight efficiency [17] and real-time efficiency [18]. A classical proposal in this field is the faceted approach of [19], which proposes a component classification scheme based on many dimensions. In all of these languages and systems, quality evaluation is restricted to check if components satisfy some restrictions about time efficiency, or to select or even generate components satisfying these restrictions. No way of defining arbitrary attributes or (sub)characteristics, neither sophisticated (but usual) non-functional requirements are provided. The notion of \mathbf{r} -finement does not appear in any of these approaches. And requirements such the one in fig. 10 cannot be stated at all.

A few words about experimental results. An experiment on defining a quality model for the selection of ERP products, based on a previous real case [6, 7], has been developed successfully; some excerpts have been shown in the paper. Other previous, more academic work in the component-based software development also exist [20]. In this paper, we focus on tradicional non-functional attributes such as performance, reliability, etc. Currently, another case study is being developed in cooperation with a major spanish software manufacturing company, consisting on the classification of graphical forms, used to access data bases from automatically-generated applications. Up to now, forms were generated in an ad-hoc manner, making understandability and maintenance very difficult. NoFun is being used for defining user profiles (technical users, managerial users, secretary staff, etc.), each of them with different requirements on the generated forms. Last, first steps on using the approach for the general problem of COTS packages acquisition [21] have been stated [22].

References

- ISO/IEC Standards 9126 (Information Technology Software Product Evaluation Quality Characteristics and Guidelines for their use, 1991) and 14598 (Information Technology – Software Product Evaluation: Part 1, General Overview; Part 4, Process for A cquirers; 1999).
- IEEE Computer Society. IEEE Standard for a Software Quality Metrics Methodology. IEEE Std. 1061-1992, New York, 1992.
- Rome Air Development Center (RADC). Software Quality Specification Guidebook RADC-TR-85-37, vol. II, 1985.
- X. Burgués, X. Franch. "A Language for Stating Component Quality". Proceedings of 14th Brasilian Symposium on Software Engineering (SBES), Joao Pessoa (Brasil), October 2000, pp. 69-84.
- X. Franch. Systematic Formulation of Non-Functional Characteristics of Software. Proceedings of International Conference on Requirements Engineering (ICRE) (Colorado Springs, USA). IEEE Computer Society, 1998.

- J.A. Pastor, X. Franch, F. Sistach. "Methodological ERP Acquisition: the SHERPA Experience". 1st World Class IT Service Management Guide (2nd edition), ten-HagenStam, 2001.
- X. Burgués, X. Franch, J.A. Pastor. "Formalising ERP Selection Criteria". Proceedings of 10th IEEE International Workshop on Software Specification and Design (IWSSD), San Diego (California, USA), November 2000.
- 8. G. Booch, I. Jacobson, J. Rumbaugh. *The Unified Modeling Language Users Guide*. Addison-Wesley object technology series, Addison Wesley, 1998.
- G. Salazar-Zárate, P. Botella. "Use of UML for non-functionals aspects". In Proceddings of 13th International Conference Software & Systems Engineering and their Applications. (ICSSEA '2000), Paris (France), December 2000, CNAM publ.
- 10. J.B. Warmer, A.G. Kleppe. *The Object Constraint Language: Precise Modeling With UML*. Addison-Wesley Object Technology Series, Adisson Wesley, 1999.
- X. Franch. "Including Non-Functional Issues in Anna/Ada Programs for Automatic Implementation Selection". In Procs. International Conference on Reliable Software Technologies - Ada Europe'97, London (UK), June 1997, LNCS 1251, pp. 88-99.
- X. Franch, P. Botella, X. Burgués, J.M. Ribó. "ComProLab: A Component Programming Laboratory". In Procs. 9th Software Engineering and Knowledge Engineering Conference (SEKE), Madrid (Spain), June 1997, pp. 397-406.
- J. Mylopoulos, L. Chung, B.A. Nixon. "Representing and Using Nonfunctional Requirements: A Process-Oriented Approach". IEEE TSE, 18(6), 1992.
- L. Chung, B.A. Nixon, E. Yu, J. Mylopoulos. Non-Functional Requirements in Software Engineering. Kluwer Academic Publishers, ISBN 0-7923-8666-3. October 1999, 472 pp.
- 15. P.C-Y. Sheu, S. Yoo. "A Knowledge-Based Program Transformation System". In Proceedings 6th CAiSE, Utrecht (Holanda), LNCS 811, 1994.
- D. Cohen, N. Goldman, K. Narayanaswamy. "Adding Performance Information to ADT Interfaces". In Proceedings of the Interface Definition Languages Workshop, ACM SIGPLAN Notices 29(8), 1994.
- M. Sitaraman. "On Tight Performance Specification of Object-Oriented Components". In Proceedings Third International Conference on Software Reuse (ICSR), IEEE Computer Society Press, 1994.
- R.H. Pierce et al. "Capturing and verifying performance requirements for hard realtime systems". In Proceedings International Conference on Software Reliable Technologies, London (England), LNCS 1251, Springer-Verlag, 1997.
- 19. Prieto-Díaz, R.: Classifying Software for Reusability. IEEE Software 4, 1. IEEE Computer Society, 1987.
- Franch, X.; Pinyol, J.; Vancells, J.: "Browsing a Component Library using Non-Functional Information". In Procs. International Conference on Reliable Software Technologies - Ada Europe'99, Santander (Spain), June 1999, LNCS 1622, pp. 332-343.
- N. Maiden, C. Ncube. Acquiring COTS Software Selection Requirements. IEEE Software, March 1998.
- X. Franch, J.A. Pastor. "On the Formalisation of ERP Systems Procurement". In Procs. Continuing Collaborations for Successful COTS Development ICSE Workshop, Limerick (Ireland), June 2000.