

Press Information

Press, Radio and TV

If you're assigned to cover a game in Clemson's Memorial Stadium this fall, the following hints will be helpful:

ENTRANCE TO STADIUM/PRESS BOX

Enter through Gate 13 which is located on the press box (South) side of the field at the southeast corner. Should you have need to pick up tickets at our press will call gate, they will be at Gate 13. Come through Gate 13, and go straight ahead to the elevator which will take you to the press box.

PRESS BOX

There are two levels to Clemson's press box, located in the center of the club level of the South stands. The first level contains the photo deck, a dark room, the outside PA, stadium operations & security, along with booths for field telephones, radio networks and athletic directors for Clemson and the visiting team. The second level is for the print media, with seating accomodations for 104 members of the working press. This level houses Clemson's famous buffet, and the telecopier room.

WORKING CREDENTIALS

We'll appreciate getting these as early as you know your assignment. Requests for working press and photo passes are honored from SPORTS EDITORS of DAILY newspapers and RADIO & TV SPORTS DIRECTORS ONLY. Make request directly to BOB BRADLEY. There is not room for individual radio stations in the press box, only the two networks of the participating schools. Spouses, dates, non-workers, and anyone 16 years of age or younger, are not permitted in the press box.

PARKING PASSES AND COMPLIMENTARY TICKETS

There are a limited number of these available for use by the members of the working press, and the sooner we know of your need, the closer we will come to filling your request. Your request should be made directly to BOB_BRADLEY.

TELECOPIER AND ELECTRONIC SERVICES

Our press box is equipped with eight (8) outside lines and outlets for your telecopiers, and at no charge to your paper. We will have three telecopiers at the game which can be used on a first-come, first-serve basis, and we also have press box assistants who are available to send your copy as necessary. THERE IS NO CHARGE FOR ANY OF THESE SERVICES. It is the responsibility of each writer to make prior arrangements with any other electronic transmission. Electrical and telephone outlets are at each seat for other equipment.

We furnish a typed play-by-play, individual and team stats, and coaches' quotes. Also, our communications center staff furnishes a packet of first half action shots - six 8 x 10 black and white prints free upon request.

LOCKER ROOM INTERVIEWS

Bob Bradley will escort those writers wishing to go to the Clemson dressing room, whereas the visiting SID will make the trip to the opponent's dressing area. This usually takes place with about three minutes showing on the scoreboard clock. The dressing rooms are located beneath the West end zone stands to your left from the press box.

Between these covers you should find just about everything you need to know about the

Tigers. Please don't hesitate, however, to call on us at any time.

DANNY FORD'S WEEKLY PRESS CONFERENCE

Every Tuesday during the football season, Danny Ford will hold his weekly press conference.

The first gathering is scheduled for Tuesday, Aug. 30, prior to the season opener with Western Carolina, and the 11th and final regular season session is planned for Tuesday, Nov. 15, prior to the South Carolina game. There will also be a press conference on Sept. 27, the Tuesday of Clemson's open week.

DAILY SPORTS REPORT

The Clemson Sports Information Office tapes a 3-minutes daily sports report each morning, Monday through Friday, with emphasis on the sports during their respective seasons. Interviews are conducted with the various coaches, as well as players. To get an up-to-date report on the Tigers, call 803-654-4402.

BEST TIME TO CONTACT COACH DANNY FORD

If you find it impossible to attend his weekly press conference, Coach Danny Ford is usually available for telephone interviews in his office daily, Monday through Friday, from 10:30-11:30 a.m., and from 2:30-3:30 p.m. His office number is 803-656-2101, ext. 260.


FALL PRACTICE PLANS

New Clemson players will report to campus August the 2nd. Returning players will report the 7th for physicals. The annual Fan Picture Day is set for August 14th in Memorial Stadium.

Practice will begin on the 9th and work in pads will begin on the 12th.

1982 CLEMSON RESULTS

DATE	OPPONENT	W-L-T	SCORE	ATT.	SITE
September 6	Georgia	L	7-13	82,122	Sanford Stadium, Athens, GA
September 18	BOSTON COLLEGE	Т	17-17	63,118	MEMORIAL STADIUM, CLEMSON, SC
September 25	WESTERN CAROLINA	W	21-10	61,396	MEMORIAL STADIUM, CLEMSON, SC
October 2	KENTUCKY	W	24-6	63,115	MEMORIAL STADIUM, CLEMSON, SC
October 9	Virginia	W	48-0	30,971	Scott Stadium, Charlottesville, VA
October 16	DUKE	W	49-14	62,822	MEMORIAL STADIUM, CLEMSON, SC
October 23	N.C. State	W	38-29	47,300	Carter-Finley Stadium, Raleigh, NC
November 6	NORTH CAROLINA	W	16-13	63,718	MEMORIAL STADIUM, CLEMSON, SC
November 13	Maryland	W	24-22	51,750	Byrd Stadium, College Park, MD
November 20	SOUTH CAROLINA	W	24-6	66,510	MEMORIAL STADIUM, CLEMSON, SC
November 27	Wake Forest	W	21-17	80,000	Olympic Memorial Stadium, Tokyo, Japan



Clemson Top 10 Finishes in the **Associated Press Poll**

1981

1. CLEMSON

3. Penn State

4. Pittsburgh

6. Georgia

7. Alabama

8. Miami (FL)

10. Washington

1. Penn State

3. Nebraska

9. North Carolina

2. Texas

5. SMU

4	-		~
п	ч	-	
_			•

1. Oklahoma

- 2. Army
- 3. Texas
- 4. Tennessee
- 5. California
- 6. Princeton
- 7. Kentucky
- 8. Michigan State
- 9. Michigan
- 10. CLEMSON

1978

- 1. Alabama
- 2. Southern Cal
- 4. Penn State
- 5. Michigan
- 6. CLEMSON
- 7. Notre Dame
- 8. Nebraska
- 9. Texas

10. Houston

- 3. Oklahoma
- 4. Georgia

2. SMU

5. UCLA

1982

- 6. Arizona State
- 7. Washington
- 8. CLEMSON
- 9. Arkansas
- 10. Pittsburgh

Table of Contents

ACC Football Review	
All-ACC Team, 1982	
All-Time Standings	74
Past Champions	75
Statistical Conf. Champs	75
Statistics, 1982	
Assistant Coaches, 1982	49
Athletic Dept., Staff	
Athletic Director	
Depth Chart, 1982	9
Depth Chart, Preseason, 1983	
Directory, Staff	
Glossary	
Hall of Fame	60
Head Coach Danny Ford	
Biography	48
Comments on 1982	
Best time to Contact	IFC
Press Conferences	
IPTAY	52
Lettermen, 1982	9
Media List	IBC
Opponents for 1983	
Outlook for 1983	6
Player Biographies	
All-Star Candidates	12
Career Highs	
Forty-Yard Times	
Freshmen	
Veterans	
President Atchley	The second secon
Pro Draftees, 1982	124
Radio Network	60
Records	
All-ACC	10 72 (22)
All-Americans	110

	All-Star Action	. 107
	Against All Competition	
	Asst. Coaches, All-Time	
	Attendance	
	Bowl Competition	
	Career Records	
	Class Records	
	Defensive Records	
	Head Coaches, All-Time	
	High-Low Offensive Games	
	by Tigers and Opponents	. 104
	Honors, All-Time	
	Individual	07
	Last Time it Happened	93
	Lettermen, All-Time	. 118
	Longest Plays	
	One-Hundred Yard Performances	
	Orange Pants	
	Pro Players, All-Time	124
	Series Scores with Opponents	91
	Scores, All-Time	107
	Team	
	Television Appearances	15
	Versus Major Conferences	78
	Versus Ranked Teams	34
	Winning Streaks	70
	Yearly Leaders	102
F	Rosters	Inser
3	Schedule, Composite	73
5	Sports Program, Clemson	10
5	Stadium, Memorial	71
(Strength Results	46
	Statistics, 1981	
	Game by Game, Individual	64
	Game by Game, Team	Inser
	Honors, 1982	62

62
64
IFC
65
69
69
Insert
IBC
59
47

Photo Credits: Frank Alexander, Earle Martin, Robert Biggerstaff, Jim Hammer, Jim Moriarty, Lance McKinney, Charles Harelson, Hal Smith, Bill Setliff, Ben Hendricks, The Orange & White and The Miami Herald.

Cover Artwork: The painting on the 1983 Football Guide is another work of Jim McQueen of Newland, N.C. The painting highlights the strength of this Clemson team, the defensive line. Jim Scott, William Perry, Edgar Pickett and William Devane are all key members of that strong first line of defense. On the back, # 26 Tim Childers and # 60 James Farr, are two players in their third seasons as starters.

Editor: Tim Bourret

Designer: Kim Kelly-Bishop


Editorial Assistance: Bob Bradley, Kim Kelly-Bishop, Jeff Rhodes, Sam Blackman, Jill Mixon, Johnny Jones and Dr. Harold Vigodsky. Also special thanks to football secretaries June Roach and Elaine Swearingen.

Printing: Electric City Printing Co., Anderson, S.C.



Clemson Glossary

Let Your Fingers Do The Walking In The Orange Pages



Bob Bradley, in his younger days.

Accomodations

There are two major motels in Clemson proper, the Ramada Inn (803) 654-7501, and the Holiday Inn (803) 654-4450. But, they are booked on game weekends, so if you are in a bind, call Bob Bradley at the sports information office and he will try to pull a few strings.

Alma Mater

Written by A.C. Corcoran of the class of '19
with music by Dr. Hugh McGarity.
Where the Blue Ridge yawns it greatness
where the Tigers play
Here the sons of dear old Clemson,
Reign Supreme alway.

Chorus

Dear old Clemson, we will triumph And with all our might That the Tigers' roar may echo O'er the mountain height.

Alumni Association

Located on the Clemson campus and directed by George Moore. His office number is 656-2345.

Attendance

An ever-changing number at Clemson. With upper deck addition to the North Stands, the new overall capacity at Memorial Stadium is 73,915 permanent seats. That figure does

not include 5,000 fans in the east end zone on the green grass area.

Actually, you know we will use a crowbar and get that figure up to 80,000 by getting everyone to breathe in on the grass bank. The progression has been steady as the 1977 capacity was 43,451 in 1978, it went to 53,306, and in 1982 the important number reached 57,307. Thus, since 1977 the permanent seating capacity has risen by 30,444, or an increase of 70.06 percent. Heading into this season the record crowd is 66,510 for last year's South Carolina game, but that record will be eclipsed on September 3 of this year.



And, she's only a sophomore.

Babcock, Sharon

J.V. cheerleader who is Clemson's answer to Marcus Dupree. (awesome looking as a freshman). Has best pair of legs God created in the decade of the sixties.

Bradley, Bob

Name Clemson Memorial Stadium press box will be known as after Clemson Sports Information Director Bob Bradley retires. Now in his 29th year of service, Bob was recently presented the Distinguished Service Award by the South Carolina Hall of Fame. He has also been presented the national award as Most Valuable Tobacco Chewer the last 20 years.

Broadcast Network

The Clemson football games can be heard on 65 radio stations across the Southeast. Jim Phillips is "The Voice of the Tigers", a position he has held since the 1968 season. Tim Bourret, Associate SID at Clemson and editor of this verbose section, is the color analyst, a position he has held since way back in 1982.

The stations on the network are:

Abbeville	WABV	1590
Aiken	WAKN	990
Aiken	WNEZ-FM	99.3
Allendale	WDOG	1460
Anderson	WANS	1280
Bamberg	WWBD	790
Barnwell	WBAW	740
Batesburg	WBLR	1430
Beaufort	WBEU	960
Bennettsville	WBSC	1550
Camden	WCCG	1130
Camden	WPUB	1130
Charleston	WOKE	1340
Cheraw	WCRE	1420
Clemson	WCCP	1560
Columbia	wcos	1400
Conway	WLAT	1330
Darlington	WDAR	1350
Dillon	WDSC	800
Easley	WELP	1360
Florence	WOLS	1230
Fountain Inn	WFIS	1600
Gaffney	WEAC	1500
Georgetown	WINH	1470
Georgetown	WGMB-FM	98.0
Greenville	WFBC	1330
Greenville	WFBC-FM	93.7
Greenwood	WGSW	1350
Greer	WEAB	800
Hampton	WBHC	1270
Hartsville	WSDC	1490
Hemingway	WKYB	1000
Honea Path	WRIX-FM	103.1
Johnston	WJES	1570
Kingstree	WDKD	1310
Lake City	WJOT	1260
Lake City	WGFG-FM	100.1
Lancaster	WLCM	1360
Langley	WVAP	1510
Laurens	WLBG	860
Loris	WLSC	1570
Manning	WYMB	1410
Marion Manaka Carner	WATP	1430
Mount Pleasant	WBER	950
Mount Pleasant Myrtle Beach	WIXR	1500
Newberry	WMYB	1450
Orangeburg	WKMG WORG	1520
Pageland	WCPL	1580 1510
Pickens	WPKZ	1540
Rock Hill	WRHI	1340
A STATE OF THE STA	VVI II II	1040



Brown, Ray

The most outstanding, controversial and entertaining interview on the Clemson football team. We might bring him to every press conference in case Danny runs out of words toward the end of his alloted time. The Chubby Wells of Clemson football.

Bruise Brothers

William Perry and William Devane cause us a lot of problems in the Clemson sports information office. They both play the same position, both have outstanding ability, have similar stats and split the playing time at middle guard. We are at a loss from a promotional standpoint, so just vote William Perry-Devane on your All-American and All-ACC ballots this season.

Central Spirit

The corps of wild, wacky people, that plot the semi-organized activities of the Clemson fanatics. They are responsible for pep rallies, scheduled and impromptu, and general carousing at football games. This year's chairman is Bonny Bragg of Greenville, SC.

Cheerleaders

Ranked eight in the nation in last year's national competition held in Dallas, TX. Unlike the Clemson football team, which also was ranked eighth in the final AP poll, the cheerleaders have nearly everyone back. Most importantly, all the female cheerleaders are returning.

Cheerleader Roster:

George Davis, (Head Cheerleader)

John Mixson Kathy Anderson Johnny Peden Woody Binnicker Sheryl Pitts Rick Conte Russell Ragen Beth Cousins Arian Roberts Randy Faile (Tiger) Sherry Thrift Bill Goudelock Jay Watson Pat Hook

Cheerleading

Totally forbidden in the Clemson press box. Violaters will have to meet the wrath of Bob Bradley.

Colors

Burnt orange and Northwest purple officially, but you will see a lot of white and blue. The Clemson orange is PMS 165 and the blue used on the trim of the stadium is Reflex Blue.

Conference

Clemson is a member of the Atlantic Coast Conference. The Tigers were charter members, in 1953. Prior to that, Clemson was in the Southern Conference from 1921 to 1952. Clemson was in the Southern Intercollegiate Athletic Association before that. Clemson has been a charter member of every conference it has been affiliated with.

Conference Championships

Clemson has more ACC titles than any other school, as the Tigers won or shared the ACC title in 1956, 1958, 1959, 1965, 1966, 1967, 1978, 1981 and 1982. Clemson won the Southern Conference in 1940 and 1948.

Cricket

Not an insect when it comes to covering Clemson. Former student assistant Cricket Yates has finally graduated (Rome was built in half a day by comparison), and is now serving the media as Assistant SID at Georgia Tech. She will make a return appearance to her old stomping ground and press box telephone on September 24 when the Yellow Jackets come to Clemson. She will answer every question you have for her, except her team preference on that day.

Czar

Another familiar face in the Clemson press box, the Czar is David Fowler who travels from Myrtle Beach, SC, usually the day of the game, to run the stat crew and generally keep everything in order. He can solve most of your problems on game day and get you a great room at the Hilton in Myrtle Beach in the off-season.

Death Valley

Name synonomous with Clemson Memorial Stadium. The Stadium was dubbed this affectionate title by the late Lonnie McMillian, a former coach at Presbyterian. He used to take his teams to play at Clemson, and they rarely scored, never mind gain a victory. Once he told the writers he was going to play Clemson up at Death Valley. It stuck somewhat, but when Frank Howard started calling it that in the fifties, the term really caught on.

Defense

A 5-2-4 alignment is the most often used, but Clemson has had much success using a 'Bandit" defensive end out of this formation. Andy Headen played the position superbly the last two seasons, but he has moved on to the New York Giants. The success rate of his replacement will determine the "Bandit" use this season.

Draftees

A total of 10 players were taken from Clemson by the NFL drafters last season, a record in Clemson history and the third most selections from one school in the nation last year. Clemson has now had 26 players chosen in the NFL draft since the 1979 pow-wow of poohbahs in New York.

Emergency Phone

In case of emergency at Clemson Memorial Stadium, call (803) 656-2110. The Clemson University police number is (803) 656-2222.

Enrollment

Clemson is the third smallest school in the ACC when it comes to student numbers (only Wake Forest and Duke are smaller). The enrollment figure currently is 12,093, and that counts everyone, undergrads, graduates, dogs, cats, and amoebas in the biology lab.

Faculty Representative

Dr. B.J. Skelton is the faculty rep for Clemson, a position he took over just last year. His office phone number is (803) 656-2283.

Fall Practice

Believe it or not, Clemson freshmen must report to camp on August 2nd. It gets earlier and earlier every year. Soon the Clemson Spring Game will be held on the day of the ACC basketball tournament championship. The veterans report to Clemson on August 7th, with workouts beginning August 9th and hitting in pads starts August 12th. The annual fan appreciation day will be held Sunday, August 14th.

Field

The football field for Clemson football and all NCAA games is exactly 120 yards from endline to endline and 100 yards from end zone to end zone in length. The width of the field is 160 feet.

Film Clip Service

Each week the Clemson SID office and the Communications Center put together a 10play highlight package on the previous week's game complete with script on the enclosed plays. The video tape is available for TV stations by calling Bob Bradley at (803) 656-2114, or Tom Shockley (803) 656-3204.

Food

Some of the finest Southern cuisine is available at Clemson football games, but you get only one trip through the line so make the most of it. When Georgia comes to town, just follow David McGrew, former Clemson student assistant and present Georgia Assistant SID. No one can put more food on one plate than him and he will be glad to give pointers in the art before the game. The menu features fried chicken, sliced roast beef, ham and turkey, lettuce, tomato, various cheeses, chili and hot dogs. And don't forget the worldfamous butterscotch brownies.

Ford

Well-known car manufacturer. Popular slogan of sixties said, "Ford has a better Idea." Made Ara Parseghian even more famous by using him in car commercials in the sixties. Also name of the famous Dan Ford, outfield for the Baltimore Orioles, and Clemson's only football National Coach of the Year.

Football Secretaries

June Roach and Elaine Swearingen are the real coaches of the Clemson football staff and are totally responsible for all correspondence, complaints, controversy, wins and losses. They do a superb job and usually carry out all duties in as humorous a manner as possible. They can be reached at (803) 656-2101, ext 260. But, don't call them to set up interviews, call the SID office.

G.E.

Popular name of a refrigerator, it is the nickname of Clemson's All-America middle guard William Perry. A Clemson teammate (see Brown, Ray) gave him the name in 1981 because his size resembles that of a refrigerator.

Giants

Major league baseball organization Clemson President Bill Atchley was affiliated with as a minor league pitcher in the 1950s. Also name of football franchise that drafted nearly half of Clemson's senior class last year.

Goal Post

NCAA regulations stipulate the pipe must be 4" in diameter, must have posts which are 20' or more in height and 23'4" apart. The crossbar is 10' high.

Heisman

Name of first Clemson coach (John) to lead the Tigers to an undefeated, untied season (1900). Served as coach at Clemson between 1900 and 1903 and had a well-known trophy named after him, an award still given today.





Sherry Thrift

Homecoming Queen

Sherry Thrift won the honor last year at the annual Tigerama theatrics. She also is a Clemson cheerleader and is depicted in the painting on the back cover of this press guide.

Homecoming Results

Clemson fans get especially fired up on Homecoming and the result has been a 11-0-1 record since 1970. Here are the year by year homecoming results since 1922.

Homecoming Game Results Since 1922 (Won 40, Lost 15, Tied 2)

1922	Lost	to Ce	entre	0-21
The second second	Tomas and the			

Tied by Auburn, 0-0

Lost to Maryland, 28-25

- Defeated UNC, 24-0
- Defeated Tulane, 21-6
- 1962 Defeated UNC, 17-6
- 1963 Defeated Maryland, 21-6
- Lost to UNC, 29-0 1964
- Defeated TCU, 3-0
- 1966 Defeated Duke, 9-6
- Defeated Maryland, 28-7
- Lost to Auburn, 21-10 1968
- Defeated W. Forest, 28-14
- 1970 Lost to Auburn, 44-0
- Defeated W. Forest, 10-9
- Defeated Virginia, 37-21
- Defeated Virginia, 32-27
- 1974 Defeated Duke, 17-13
- Defeated W. Forest, 16-14
- 1976 Tied by Duke, 18-18
- Defeated Virginia, 31-0
- 1978 Defeated VPI, 38-7
- Defeated Virginia, 17-7
- Defeated VPI, 13-10 1980
- Defeated Virginia, 27-0 1982 Defeated Kentucky, 24-6

Howard, Frank

1981

Name of well-known former outfielder with the Washington Senators. Hit 49 homers one year and is now the manager of the New York Mets. . . (We're only kidding, Coach Howard.) Frank Howard is the legend of Clemson football and he still brightens everyone's day in the Clemson Athletic Department. His office number in the Jervey Athletic Center is (803) 656-2100. Give him a call for some great quotes, information on Clemson football history, or to take out an advertisement in Kickoff.

Interview Policy

Interviews during the week for Clemson players or coaches should be arranged through Sports Information Director Bob Bradley. Call us for your request and we will get the player to call you collect. Sorry, no home numbers of players will be distributed because too many media have had a tendency to call for midnight interviews.

IPTAY

Athletic scholarship fund-raising organization that has been as successful as any in the country, and is the main reason for Clemson's strong alumni and subway alumni support.

Jervey, Frank

Mr. Clemson passed away last spring. The man the Jervey Athletic Center is named after. Served Clemson in various capacities for nearly 65 years.

Kickoff

All Clemson home football games kickoff at 1:00 P.M. It's been this way for some time with the exception of the 1979 Maryland game when ABC moved the time of the game to 3:20 P.M. We won't have that problem this year.

Lost & Found

At Memorial Stadium, if you can't find it, go to the Gate 1 information booth. Hopefully someone else did and it will be there.

Mac's Drive-In

Here is a bit of Clemson-Americana. Legendary hamburger establishment frequented by Clemson athletes, athletic staff and general rah-rahs 12 months a year. Reservations are not necessary.

Mascot

The Clemson Tiger is one of the most famous and glamorous mascot positions in the country, He kisses homecoming queens, chases chickens, cavorts with officials, stirs a crowd, and sets pushup records from week to week. Check tapes of 1981 Wake Forest game and you'll see a record-breaking performance few Clemson athletes have achieved, 476 pushups. Randy Faile is now in his second year as the starting Tiger.

McJunkin, Joe

Feisty elevator operator at the Clemson press box. He has served in this capacity since 1958, or since Clemson has had a press box elevator. Don't cross him if you don't have your press pass, its a long fall from the press level deck to the bottom of the elevator shaft.

Medical Facilities

Available during football games under Section J on the South Side, under section T on the North Side and Section E under South Top Deck of the stadium. There will be one under the North Top Deck as soon as the contractor removes his equipment.

National Champions

Believe it or not, we were in 1981

Newlyweds

Assistant SID Kim Kelly, is now Kim Kelly-Bishop after tying the knot with Bill Bishop of Greenville, SC last May 7. Assistant Equipment Manager Paul Wessinger married Sylvia Johnson of Camden, SC in July. Assistant trainers Larry Sutton and Bert Henderson are both slated to be married in the coming academic year. They must have gotten a hold of the wrong medicine one day.

Offense

Basic I-formation attack that relies on the running game. Tailbacks carried the ball out of this formation 34.1 times per game and Clemson ran the ball overall 77.6 percent of the time in 1982. The 1981 team ran the ball 77.5 percent of the time. But, with a 21-1-1 record over the last two seasons, no one is complaining. Most Clemson fans would not trade this slate for a pass-oriented 6-5 Stanford team.

Orange & White

Independent publication founded by former Clemson Assistant SID Al Adams that is in its sixth season of issue. Al is no longer with the paper, but it is still going strong. To contact the publisher, Phil Batson, call, (803) 654-6553.

Press Passes

These can get scarce for games, especially the South Carolina and North Carolina games. For all photo, press, TV, parking, and men's room passes contact Bob Bradley. His number is (803) 656-2114. Please make your requests at least two weeks in advance. Rest room requests can be handled in a shorter



Lost to VPI, 6-50

Lost to Auburn, 6-13 1925

Lost to Presbyterian, 0-14

Defeated Furman, 7-6 1929

¹⁹³¹ Lost to Oglethorpe, 0-12

Lost to Georgia, 18-32 1932

Defeated N.C. State, 9-0 1933

Defeated Furman, 7-0 1934

Defeated W. Forest, 13-7 1935

Defeated VPI, 20-0 1936

¹⁹³⁷ Defeated W. Forest, 32-0

Defeated W. Forest, 20-7 1939 Defeated W. Forest, 39-0 1940

Defeated W. Forest, 29-0

Defeated Furman, 12-7 1942

¹⁹⁴³ Lost to W. Forest, 12-41

Defeated VMI, 57-12 1944

¹⁹⁴⁵ Defeated VPI, 35-0 1946 Defeated Furman, 20-6

¹⁹⁴⁷ Defeated Auburn, 34-18

Defeated Duquesne, 42-0 1948

¹⁹⁴⁹ Lost to Boston Col., 40-27

¹⁹⁵⁰ Defeated Duquesne, 53-20

¹⁹⁵¹ Defeated Auburn, 34-0 1952

Lost to Villanova, 14-7 1953 Lost to Auburn, 45-19

¹⁹⁵⁴ Defeated Furman, 27-6

Lost to Maryland, 25-12

Defeated VPI, 21-6 1956

Defeated Maryland, 26-7 1957 Defeated W. Forest, 14-12 1958

period of time. Wives and children of media are not allowed in the press box.

Pepper

Legendary member of the Clemson unofficial photo crew, who also puts in some time in the press box. Unmistakable when wearing his full orange suit on game day. Owns more cameras that Carter has liver pills.

Phillips, Jim

"Voice of the Tigers" for 15 years now. Won the Brian Piccolo Award of broadcasting last year when he gave the play-by-play account of the Western Carolina game only five days after back surgery. Broadcasted most of that game while standing up with a walker. After mid-summer golf test, he is now in 100 percent health.

Promotions

Anything related to promotions, wild hats that buzz, or clocks that play Tiger Rag, should be handled through Allison Dalton. His number is (803) 656-2101. He is responsible for Clemson's new licensing program and will answer your questions in the advertising and promotional realm.


Publications

To obtain more copies of this press guide and any other brochure produced by the Clemson SID office, send a note to Bob Bradley, P.O. Box 632, Clemson, SC 29633. This year's football guide is \$5 by mail.

Running Down the Hill

One of the most exciting 25 seconds in college football from a color and pagentry standpoint. After Clemson's last warmup the team retreats to the home dressing room located under the West stands. At about 12:50, the team boards two busses and drives around the perifery of the Stadium to the East side of the field. After everyone is properly collected, the cannon sounds, Tiger Rag is played and Clemson charges down the hill

and onto the field. It is one of the most celebrated entrances in sport. The Tigers have done it for every game since 1942, except for 1970, 1971, and four games of the 1972 season. In all, the Tigers have run down the hill 167 times.



Rock, Howard's


When the Clemson team gathers to run Down the Hill (see Running down the Hill) the players rub Howard's Rock because of the mystical powers it is suppose to give Clemson players. The rock is mounted on a pedestal at the top of the hill and was given to Coach Frank Howard by a friend (S.C. Jones '19) who picked up it in Death Valley, CA.

Red-Shirt

A total of 26 Clemson players were redshirted because of injury or lack of playing time in 1982. Fourteen of the red-shirts were freshmen. Thus Clemson has 34 freshmen on this year's roster (20 signees and 14 redshirts).

Rogers, George

Heisman Trophy winning running back



who never scored a touchdown against Clemson in 81 carries.

Section G G

This is the green grass section of the hill, which is located in the East Stands. (See Running Down the Hill).

Stat Crew

Composed mostly of the Clemson sports information office and alumni of the SID office. Norb Goebel and Larry Nash are the official statisticians and they have worked together for about 15 years. Goebel is in his 30th season of keeping the passing stats. We have a big crew and will provide you with more trivia on the game than you would care to hear about, Yes, we keep tackles, time of possession, a play-by-play and drive chart in addition to the usual stats. And, don't forget that all important first-down yardage.

Telecopier

We still use a couple of these dinosaurs and we will send your copy free of charge if your paper has not seen the light and installed a computer.

Telephone Installations

To order phone lines for a broadcast or a telephone by your seat in the press box call June Kennedy at (803) 798-7310.

Two-on-the-Fifty

Most often used request heard by Clemson Ticket Manager Van Hilderbrand. He has a few more tickets to play with than he did last year, but they still will be hard to come by for Georgia and Georgia Tech. His number is (803) 656-2118.

Upper Deck

We've got just about as many as anyone. The new one on the North Side of the field cost 15 million for 15,000 seats (or 1,000 a seat). There are also 70 luxury boxes located in the new addition. The upperdeck on the South side was completed in 1978 and it holds 9,388 people.

Walker, Herschel

Heisman Trophy winner who never scored a touchdown against Clemson despite carrying the ball 61 times in his career in Clemson-Georgia contests.

Weather

For an update on the weather in the Clemson area the day of a game call (803) 232-5931.

Weatherly, Shawn

Possibly the most famous and certainly the best looking of the former Clemson athletes. Former Clemson women's fencer Shawn Weatherly won the 1980 Miss Universe contest and still comes back to a Clemson football game now and then. We do not put out a release when she is coming to a game because we can only hold 104 writers in our press box. And, it would certainly hurt press attendance at other local college football games.

Will Call

Located at Gate 13 at Clemson Memorial Stadium, Bob Bradley usually drops the passes off by 11:00 A.M. for a 1:00 P.M. game.



21-1-1 And Counting

1983 FOOTBALL OUTLOOK

No team in America has been more successful than Clemson in won-loss terms over the last two seasons. Danny Ford has used a consistent offense and a big-play defense to run up a 21-1-1 record over the last couple of years, gained two Atlantic Coast Conference championships and the school's first National Championship.

"Where do we go from here?", is a logical question for Clemson followers because the heart of the last two clubs has moved on to the pro ranks. Thirteen starters off last year's club and a total of 28 lettermen overall have graduated off the 1982 club leaving Danny Ford with a lot of holes to fill. Ten seniors off last year's team were drafted by the NFL, the third most by a school in the nation and the most in Clemson history. Additionally, only three players that started off the 1981 national championship team are still around.

"We have lost a lot of key people in key positions off some pretty good football teams," said Head Coach Danny Ford, who will be entering his fifth full season as the top mentor of the Tigers. "We have a lot of young people who need to become football players in a hurry. We have talented athletes, but many who have never showed us anything in front of 80,000 people."

Ford realizes he has many positions to replace, but feels this is not his biggest rebuilding year. "If we had not gotten so much work out of Mike Eppley and Anthony Parete at the quarter-back position last season, I would say this would be our biggest rebuilding task ever. But, their return will help a lot because the quarterback position is so important.


"But, we do have to find some linebackers, a bandit defensive end and some running backs who want to run with authority. These are important positions on our team because we have become a tailback-oriented team offensively and a team that depends on the bandit end defensively."

THE DEFENSE: (Seven of 12 Starters returning, 18 of 33 lettermen returning)

Clemson will no longer benefit from the intelligent play of free safety Terry Kinard, the most decorated defensive player in the nation last season. All-ACC defensive end Andy Headen, and linebackers Johnny Rembert, Otis Lindsey and Danny Triplett have also departed, but some solid defenders do return for Clemson's point prevention unit.

Clemson was 10th in the nation in rushing defense last season and with the return of seven lettermen, including five players who have started at one time or another in the down linemen's corps, opponents should once again struggle to gain 100 yards rushing a game against the Tigers in 1983.

William Perry is perhaps the most highly regarded of the defenders, although he plays only half the game. The All-ACC pick was a third-team All-American according to the Associated Press last season and chances are the 320-pound middle guard could move up to the number-one AA unit by the end of his junior season. He had 52 stops last season, including nine for losses. William Devane, the other half of the "Bruise Brothers", had 45 tackles in splitting the time with Perry and he might be the second best middle guard in the South.



James Robinson and Edgar Pickett are two reasons Clemson has the best defensive line in the nation.

James Robinson, Ray Brown and Jim Scott all will battle for the two starting tackle positions. Robinson came back from knee surgery in 1981 to have a fine junior year in 1982 as he made 42 stops. Scott was the surprise of the year as the senior had 52 tackles, including six sacks to tie for the team lead. Brown was a starter early in the year and he has been plagued by injury throughout his career, but the Rome, GA, senior is ready for a solid senior season. He was a starter for Clemson in the 1979 Peach Bowl.

Edgar Pickett is the leader at defensive end. The senior from North Carolina started only seven games last season, but led the team in tackles for loss with 10 and he found time for six quarterback sacks. The former fullback should be an all-star candidate for 1983. Roy Brown is also a candidate to start at the other defensive end slot. He has been at linebacker most of his career, and will be looked to as Andy Headen's bandit end replacement.

Clemson has had a reputation for producing linebackers over the last few years, but the Tigers have no incumbent all-star in the position for 1983. Chuckie Richardson is the only player on the Clemson linebacker roster with any experience in game situations at that important position. The junior had 40 stops last season and started the last two games. Eldridge Milton, Henry Walls, Kevin Gemas and Keith Williams all red-shirted at the position last season and will have a chance to land a starting berth in 1983. Williams and Walls, freshmen in eligibility, were the top two tacklers in the Spring Game last April.

For the first time in four seasons Terry Kinard will not be in the Clemson secondary picking off passes, but Clemson does return three starters to a secondary that will certainly be busy in 1983. Tim Childers is a senior returning for his third season as a starter and the strong safety has come up with many timely plays in the last couple of seasons. The Gaffney, SC, product was third on the club in tackles last season with 59 and he also found time to set an ACC record for the longest non-scoring fumble return in a game with an 83-yard gallop against Western Carolina.

While Childers will be at the strong safety, three players will battle for the starting cornerback slots and all three have been starters in their career at Clemson. Ty Davis started the last nine games at one of the cornerback slots for the Tigers and had 39 tackles for the season. Reggie Pleasant was a walk-on who opened some eyes in 1982 with 22 stops, and added three pass deflections. Rod McSwain, a starter at two positions in his career at Clemson, sat out the spring to run track, but will challenge for a starting berth.

Due to the presence of Jeff Suttle, strong safety might be Clemson's deepest position.



Suttle, also a senior, played about 40 percent of the time a year ago and often came up with an important tackle or deflection. Twenty-seven of his 36 tackles were individual hits last year.

Kinard's replacement should be a battle between Billy Davis and Ronald Watson. Davis, who also plays on the Clemson baseball team, has been Kinard's backup the last two years and has served as a fine punt returner. He had a big punt return against Nebraska in the Orange Bowl two seasons ago and had the clinching interception in the win at Maryland last year. Watson started at cornerback before a knee injury forced him to the sideline. Vandell Arrington, Ken Brown, Kenny Danforth and Mike Isaacs also will be in the defensive back picture.

THE OFFENSE (Four of 12 starters returning, 23 of 36 lettermen returning)

On paper, Danny Ford has to fill many holes in his offense as players who accounted for only 19 percent of the rushing yardage, 47 percent of the passing yardage and 29 percent of the receptions return for the 1983 campaign. The wide receiver and running back slots were the positions hit hardest by graduation.

Clemson tailbacks averaged 34.9 carries per game last year and the Tigers ran the ball 77.6 percent of the time so it is apparent that the ground game is very important in Danny Ford's offense. While there will be a battle for the tailback slot, it is apparent that Kevin Mack has a lock on the fullback position. The senior from Kings Mountain, NC, rushed for 193 yards in 10 games a year ago and started three contests. He is one of the finest blockers on the Clemson roster.

Three sophomores and two freshmen will battle for the tailback slot vacated by the graduation of Cliff Austin and Chuck McSwain, a combination that picked up over 4,000 yards over the last four seasons, Austin finished last year second in the ACC in rushing, while both players ended their careers in the top seven in rushing at Clemson.

Terrence Flagler, Stacy Driver and Steve Griffin all saw limited action as freshmen tailbacks a year ago and showed flashes of brilliance at times. Flagler saw the most action as he carried 29 times for 120 yards, a 4.1-yard average. Griffin averaged 3.7 yards per rush on 19 carries and Driver picked up 18 yards in the five games he played in. Kenny Flowers of Daytona Beach, FL, and David Barnett of Charleston, SC, both redshirted their freshman seasons at Clemson. Flowers had an excellent spring and is the best bet to start at tailback this year. He is a 200-pounder who runs a 4.5, 40 so the natural ability and strength is there.

Kendall Alley and Richard Butler are the top two receivers among the returnees. Starters Jeff Stockstill and Frank Magwood have departed, opening the doors at the receiver positions. Alley was third on the club in receptions last year with nine for a 15.9 average, while Butler, the brother of the Buffalo Bills' Jerry Butler, caught two passes for 30 yards.

Pat Charleston, Ray Williams, Shelton Boyer and Sebo Browning all sat out their freshman seasons and will compete this year for the starting slots.



Kevin Mack is Clemson's best offensive player.

Mike Eppley and Anthony Parete saw much more action last season than most people thought they would and that experience will make a difference for the young Clemson offense this year. Eppley started five games and led the Tigers to five victories, while Parete played in all 11 contests in some capacity.

Eppley, the only football-basketball starter in Division I of the NCAA, connected on 37-69 passes for 450 yards last year, a 53.6 percentage. He is an option quarterback who might be as adept a ball handler as Clemson has ever had. Just ask opposing ACC basketball defenses as Eppley averaged almost five assists per game for the Tiger basketball team last season. Parete threw as many touchdown passes as Homer Jordan last season and connected on 66.7 percent of his passes in limited service.

James Farr and Cary Massaro will anchor the Clemson offensive line in 1983. Farr is in his third season as a starter and is an all-star candidate for this year. Massaro gained his first season in starting status last year and the senior from Pennsylvania showed progress all year.

Andy Cheatham is expected to move into the other starting guard slot with Farr. He served as a backup behind Brian Butcher last season. Steve Reese will jump into this battle as the sophomore showed promise last year, and was ACC Rookie-of-the-Week for his performance at Virginia.

The two tackle slots are wide open. Joe Ellis, Jeff Cruce, Alex Hudson and Reid Ingle are the top candidates.

K.D. Dunn is the incumbent at the tight end position, although many others will see action there. Dunn caught eight passes last year to finish fourth on the club in that category and he also snared two scoring aerials. Jim Riggs, who red-shirted his freshman year, was moved from defensive end to tight end this past spring and was the top receiver in the Spring Game.

THE KICKING GAME

Both placekickers and the starting punter return for the Tigers in 1983 to give the Tigers a solid rating in the special teams category. Bob Paulling was the all-conference kicker according to the Associated Press last year as he connected on 12-15 field goals and finished second on the club in scoring with 68 points. He has hit 35 straight extra points and needs just two more to break his own Clemson record for consecutive extra points. Donald Igwebuike, Clemson's long field goal man, who has booted the longest field goal in the ACC in each of the last two seasons, will be back for his junior season. Only 26 of his 57 kickoffs were returned last season.

Punter Dale Hatcher averaged 40.7 yards per boot a year ago, a relative slump compared to his 43-yard average as a freshman that led the league. He did set a Clemson record for punts inside the 20 as he nailed opponents 21 times in that poor field position. He averaged 47 yards a punt in the Spring Game on 17 punts as he booted for both teams.



Coach Ford Comments...

OVERALL VIEW OF THE SPRING

"Injuries put us behind schedule much of last spring and we did not need that to happen. We are a very young team and needed the work. We did get our 20 workouts in and found some good young players, but we could have gotten a few more breaks with injuries and the weather. You couldn't see much of our team in the Spring Game because it was played in a downpour.

"I feel we have the raw talent to be a good football team, but we don't have many players with excessive amounts of game experience. It is a world of difference to play in front of 80,000 people on Saturday afternoon."

THE OFFENSE

"Offensively we got a little behind at quarter-back this spring and some other positions because of injury. Mike Eppley missed the entire spring practice because he had to have cartilage surgery right after basketball season ended. Anthony Parete had a knee problem throughout the spring and missed some valuable time.

"I won't look to name a number-one quarter-back until this fall because Mike missed the entire spring and Anthony did not play as much as Mike did last year. They will have to continue their battle this fall, but I am confident both can do the job. There is nothing wrong with having two quarterbacks, we could go into the season with two number-ones at that position.

"We do need to find some tackles. We were very thin there this spring when Jeff Cruce and Joe Ellis, two experienced players who are solid candidates to start, missed the spring with injuries. We should be in good shape at guard and center. We think James Farr (guard) and Cary Massaro (center) are two of the best at their position in the conference.

"Wide receiver is also an area with a lot of youth. Shelton Boyer, Sebo Browning and Ray Williams looked good at the wide out positions this spring, but it was tough for them to get timing down with the injury problems we had at quarter-back. Chances are, when we start the season we will have a quarterback in the game who has never completed a pass to three of our top four receivers."

"Kevin Mack is our best football player right now. He probably will line up at fullback this fall, and if he does, we will certainly go to the fullback more than we have in the past. He is a fine blocker with a great attitude and was our leading rusher all spring.

"We had five players at the tailback position at the start of spring and I wanted to be able to name a starter at the end of spring practice, but I can't. I don't really know anything more than I did about that position than I did at the start of spring practice on February 28. All five (Kenny Flowers, Stacey Driver, Terrence Flagler, Steve Griffin and David Barnett) looked good at times and look terrible at others."

THE DEFENSE

"The defense was a lot farther along than the offense this spring. I can't tell if our defense was that great or if our offense was that bad. I hope it is somewhere in the middle so we will be a balanced team.

"We might have the deepest frontline in the country this year. We really should be two deep with our down linemen, and they played like veterans this spring. With William Perry and William Devane we have the best middle guard tandem in the nation and tackles James Robinson, Jim Scott and Ray Brown all had great springs.

"Edgar Pickett will definitely be a starter at one defensive end. He had some incredible scrimmages. He has outstanding quickness and will be one of our team leaders. We do have to find a bandit defensive end, however. Andy Headen started the last two years for us at that position and saw most of the playing time. Roy Brown played well there this spring.

"We have only one linebacker on our roster who has played in more than one game at linebacker in his career. That player is Chuckie Richardson and he missed most of the spring with an injury. But, this is a position where we have a lot of talented young people. Keith Williams was the leading tackler in the spring game, and Henry Walls and Eldridge Milton both made a lot of big plays this spring.

"We have a lot of experience returning in the secondary, but we won't have Terry Kinard and that is like losing two players. He was a coach in the game and always directed the other players. Ronald Watson and Billy Davis will fight to take over Kinard's position. Watson was a consistent player this spring and Davis missed the spring while playing with our baseball team.

"Tim Childers will be a fixture at strong safety, while Ty Davis, Reggie Pleasant and Rod McS-wain will fight for the corner spots. I think we have finally found the right position for McSwain, it took us four years to do it."

OVERALL STRENGTHS

"I think this team will have a lot of enthusiasm. There was some spirited competition for a lot of starting positions, important starting positions. Everyone is anxious to play in an 80,000-seat stadium.

"Defensively we should be a good football team. We have a lot of experience on the defensive line, we might be as deep as any team in America in that area.

"I think the quarterback position should be a strength because we have two good team leaders who can pass or run. Mike and Anthony have the team's respect and confidence and that is important."

OVERALL WEAKNESSES

"We will have to rely on unproven talent at many positions, especially what many people call the skill positions. We need to find a consistent tailback because our offense has been geared toward a hard-running tailback the last few years. Actually, we need to find two tailbacks to continue the system we have used in recent years.

"The bandit end is an important area for us, as his actions play an important part in our defense. Since we have used the bandit end defense at Clemson we are 21-1-1 and I don't think it is a mere coincidence. Andy Headen did a great job for two years and now we need to find another.

"On paper, linebacker is a problem, but I think we have talented young people in that area. We just have to see how they will react in front of a big crowd."





1982 Final Depth Chart (Players in CAPS return in 1983)

(* - Denotes letters won) DEFENSE

LEFT END

****EDGAR PICKETT

*****Joe Glenn

*David Noelte

LEFT TACKLE

****Dan Benish
JAMES ROBINSON

***RAY BROWN

MIDDLE GUARD

***WILLIAM PERRY

***WILLIAM DEVANE

*Chuck Meeks

*RICK BAILEY

RIGHT TACKLE

***JIM SCOTT

**Vernie Anthony

RIGHT END

****Andy Headen

****ROY BROWN

**Mark Richardson

STRONG SIDE LINEBACKER

**Otis Lindsey
CHUCKIE RICHARDSON

WEAK SIDE LINEBACKER

**Johnny Rembert

****Danny Triplett

LEFT

*TYRONE DAVIS
VANDELL ARRINGTON
*Sonny Sealy

STRONG

****TIM CHILDERS

****JEFF SUTTLE

*****Randy Learn

*RICHARD DONALDSON

FREE

****Terry Kinard BILLY DAVIS *GUY VARN

RIGHT

*REGGIE PLEASANT RONALD WATSON

OFFENSE

LEFT TACKLE

*****Gary Brown

**ALEX HUDSON

*JEFF CRUCE

LEFT GUARD

***JAMES FARR
*STEVE REESE

CENTER

***CARY MASSARO

*DALE SWING

**SCOTT WILLIAMS

RIGHT GUARD

***Brian Butcher

*ANDY CHEATHAM

*Bob Frierson

RIGHT TACKLE

*****Bob Mayberry
*REID INGLE

SPLIT END

****Jeff Stockstill

****ROD McSWAIN

****Brendon Crite

****Jim Wurst

QUARTERBACK

*****Homer Jordan

*MIKE EPPLEY

**ANTHONY PARETE

TIGHT END **K. D. DUNN

****Bubba Diggs

**JEFF WELLS

TAILBACK

*****Cliff Austin

*****Chuck McSwain

*STACEY DRIVER

*TERRENCE FLAGLER

*STEVE GRIFFIN

FULLBACK

****Jeff McCall

***KEVIN MACK

*BRAXTON WILLIAMS

WIDE RECEIVER

***Frank Magwood

**KENDALL ALLEY

*RICHARD BUTLER

PLACEKICKER

***BOB PAULLING

**DONALD IGWEBUIKE

PUNTER

***DALE HATCHER

***Richard Hendley

OFFENSE

First Team Lettermen Lost	8
Second Team Lettermen Lost	
Total Offensive Lettermen Lost 1	4
First Team Lettermen Returning	4
Second Team Lettermen Returning	9
Total Offensive Lettermen Returning 2	4

DEFENSE

First Team Lettermen Lost 5
Second Team Lettermen Lost
Total Defensive Lettermen Lost 14
First Team Lettermen Returning 7
Second Team Lettermen Returning9
Total Defensive Lettermen Returning 18
Total Lettermen Lost
Total Lettermen Returning 42



Tiger Sports Program

For the fourth time in the last five years the Clemson sports program has been ranked in the top five in the nation. The survey conducted by the **KNOXVILLE JOURNAL** takes into account national rankings in many selected sports, and the Tigers have finished in the top 36 in the last eight years. So, it is evident that Clemson athletics are on firm ground.

One of the highlights of the '82-83 season was the football team's number-eight ranking in the final AP Football Poll. Additional evidence of the football team's excellent showing was exemplified as 10 players were drafted by the NFL, two signed free agent contracts and one has ventured to Canada to further his career. Several of the players have cast their lot with the USFL.

But, football was not the only game in town at Clemson in 1982-83. Eight other teams finished in the top 20 in the nation in their respective sports' final polls. The golf team finished fifth, the highest rating ever attained. The soccer team finished eighth, making this the 10th time out of 11 years that the soccer team has either finished first or tied for the top spot in the conference. The women's tennis team finished seventh, the men's tennis squad concluded another successful season rated ninth, women's indoor track finished 10th, while the men's and women's cross country teams finished fifth and eighth respectively.

In addition to the seven top 10 teams, women's indoor and outdoor track finished in the top 20, and the men's indoor and outdoor track teams concluded play in the top thirty in the nation.

On an individual level, the Clemson program continued to excel, as 17 athletes received All-American status in 1982-83. Additionally, 54 athletes achieved All-conference honors.

Four Clemson athletes were MVPs or individual champions of the Atlantic Coast Conference, and three others were chosen as the national senior Player-of-the-Year in their particular

categories. Terry Kinard was named the National Defensive Player-of-the-Year in football, while Jean Desdunes was named the National Senior Player-of-the-Year for 1983, the third men's tennis player in Clemson history to be so honored. Tina Krebs claimed the national championship in the 800 meters at the NCAA Championship in women's indoor track. Jody Trucks was the ACC Most Valuable Player in women's tennis, while freshman Gigi Fernandez came within one point of being the first athlete in Clemson history to win an NCAA individual singles championhip. Also, two-sport star Hans Koeleman was honored as the ACC individual champion in men's cross country, as well as the ACC Most Valuable Player in men's outdoor track.

Mike Eppley received national distinction in the 1982-83 academic year as he was the only Division I football-basketball starter. He guided Clemson to a 5-0 record as a starting quarterback on the gridiron, and he dealt out over 100 assists as a starting point guard on the Clemson basketball team.

			198	2-83 CL	EMSON ATH	ILETIC	S REVIEW				
SPORT	HOME	AWAY	NEUT.	ACC	OVERALL	PCT	ACC REG FINISH	ACC TRN FINISH	NATIONAL RANKING	ALL-ACC PLAYERS	ALL-
*Soccer	12-0	5-2-1	1-0	5-1	18-2-1	.881	First-T	NA	Eighth	6	2
Football	5-0-1	3-1	1-0	6-0	9-1-1	.864		NA	Eighth	4	3
*Women's Tennis	10-0	8-1	12-4	6-0	30-5	.857	First	First	Sixth	7	1
*Wrestling	6-1	4-0	5-3	4-1	15-4	.789		Third		3	0
*Women's Swimming	2-1	4-1	0-0	2-1	6-2	.750		Third		4	0
*Men's Swimming	4-0	4-3	0-0	4-1	8-3	.727	Second	Fourth		6	1
*Men's Tennis	16-2	7-6	6-3	7-0	29-11	.725		First	Ninth	6	1
Baseball	16-5	11-15-1	3-0	6-5	30-20-1	.598	Third	Second	Miliut	1	0
Volleyball	3-2	5-2	11-11	3-3	19-15	.559		Fourth		1	0
Women's Basketball	7-8	3-7	2-2	5-8	12-17	.414		Third		4	
Men's Basketball	9-7	1-9	1-4	2-12	11-20	.355		Tilliu		0	0
*Men's Outdoor Track	0-1	0-0	0-0	0-0	0-1	.000	9	Second	28th	0	0
*Men's Indoor Track						.000		Occoria	23rd	0	1
*Men's Cross Country								First	Eighth	3	2
*Women's Cross Country								Second	Fifth		1
*Women's Indoor Track								Second	10th	0	
*Women's Outdoor Track								Fifth	20th	2	
*Golf								Third	Fifth	2	0
MEN'S TOTALS	68-16-1	35-36-2	17-10	34-20	120-62-3	657	3 Firsts	2 Firsts	5 top 10	37	12
	(.806)	(.500)	(.630)	(.630)		.007	0111010	2111313	3 top 10	3/	12
WOMEN'S TOTALS	22-11	20-11	25-17	16-12	67-39	632	1 First	1 First	3 top 10	17	E
	(.667)	(.645)	(.595)	(.571)	J. 00	.002	7 1 11 00	111130	3 top 10	17	5
OVERALL TOTALS	90-27-1	55-47-2	42-27	50-32	187-101-3	648	4 Firsts	3 Firsts	Oton 10	F.4	17
	(707)	1 = = = 1		30 02	101 101 0	.040	4111313	SFIISIS	8 top 10	54	17

^{*}Denotes advancement to postseason play as a team or individual.

(.767)

(.538)

Officially, Clemson claimed five ACC Championships: Football, men's cross country, women's tennis, soccer (tie), and men's tennis.

(.610)

(.609)



MEMSON O

Meet The Tigers...

MIKE EPPLEY NATION'S MOST VERSATILE ATHLETE

TIM

HEIGHT: 6-1


WEIGHT: 185

CLASS: SENIOR

POS.: ST. SAFETY

LETTERS: TWO

GAFFNEY, SC






At Clemson: Set an all-time Atlantic Coast Conference record for a non-scoring fumble return last year when he scampered 83 yeards with mid-air recovery against Western Carolina ... also set an all-time Clemson record in that category ... finished the season very strong and ended up third on the team in tackles with 57 and was the top tackler among defensive backs ... also had more tackles for loss than any other defensive back as he enjoys making a safety blitz now and then ... only two tackles short of 100 for his college career ... has been a starter in 18 of Clemson's last 23 games, including 8 of the 11 last year ... played in every game, but was slowed a bit early in the season when he suffered a head injury against Boston College ... played only the first quarter of that game and had to be helped off the field after making a tackle ... came back strong against Kentucky with six tackles ... had eight stops against Wake Forest in the Mirage Bowl, he also had his only overseas fumble recovery against the Deacons ... third on the club in passes broken up last year with six ... averaged 6.6 tackles per game over the last eight games of the season after getting only 1.3 stops per contest over the first three games of 1982 ... had his best all-around game at N.C. State when he had six tackles and two pass deflections and a touchdown saving tackle ... had his highest film grade against Duke when the coaches graded him at 108 ... he and William Perry are the only returning defensive starters off the 1981 National Championship team ... runs the 40 in 4.8 ... married with one son ... getting prematurely grey around the temples ... Clemson's 1981 nominee for the "Where Did He Come From Award" ... came from virtual obscurity to earn a starting berth as a strong safety ... had Clemson's only sack of the Orange Bowl, a 12-yarder on a third-down play against the Cornhuskers ... third on the interception list with three ... had a theft in the Tulane, Georgia, and South Carolina games ... he made a diving catch of a tipped ball to get his interception against South Carolina ... started in 10 games, but he missed the Duke contest due to an injury ... his best game of the year came against Georgia when he had career high five solo hits, four assists, and an interception ... got a coaches' grade of 103 percent in that game ... played JV ball in 1980 ... suffered a shoulder injury that required surgery after spring practice ... red-shirted his freshman year due to injury ... solid

all-around athlete who came to Clemson as a quarterback, so he knows how opposing signal-callers think.

In High School: a standout performer at Gaffney High School for Head Coach Bobby Carlton ... a four-year letterman in football ... an honorable mention All-American and participant in the North-South All-Star game ... led his team to a conference championship and garnered all-conference honors ... voted Offensive Player-of-the-Year by his teammates ... ran the 40 in 4.8 last spring ... majoring in administrative management ... born 7/25/61 in Gaffney, SC.



				VARSITY	STATISTICS				
Year	GP-GS	Tot	Hits	Ast	TL-Yds	Sks-Yds	PBU	CF-RF	Int-Yd
1981	11-10	41	26	15	3-26	2-22	5	0-0	3-13
1982	11-8	57	34	23	3-20	1-9	6	2-2	1-83
TOTALS	22-18	98	60	38	6-46	3-31	11	2-2	4-96

WILLIAM DEVANE

HEIGHT: 6-2


WEIGHT: 275

CLASS: SENIOR

POS.: MID. GUARD

LETTERS: THREE

JACKSONVILLE, NC





At Clemson: One half of Clemson's "Bruise Brothers" duo at middle guard ... combines with William Perry to give Clemson the best middle guard tandem in the nation ... started four games at middle guard, but he and Perry virtually split time at that position ... had more tackles in 1982 (45) than he had previously in his career (43) ... got off to a great start and had a great ending as he had a career-high eight stops against Georgia in the opener and against Wake Forest in the season finale ... got a film grade of 95 percent for his efforts in the game versus Georgia ... had six stops and a caused fumble in the Virginia game in the rain ... had only two tackles against Duke, but both of them were sacks ... consistant player who is equally adept at stopping the run and the pass ... has made at least two tackles in each of Clemson's last 23 games ... has made a steady improvement each year he has been at Clemson ... has gained 25 pounds since he was a freshman, mostly through his work in the strength training room ... runs the 40 in 5.15 and can bench press 375 pounds ... Coach Tom Harper says "William" is the kind of kid you like to have around your program. He is an extremely dedicated player, he works hard all the time, and he has been a good influence on the younger players." ... in 1981: teamed with Danny Triplett in the Orange Bowl to force a Nebraska funble and then recovered it on the Cornhusker's first possession ... that play was shown significantly in Sports Illustrated the following week ... 75 percent of his tackles in 1981 were first hits ... started eight of the Tigers' games at the focal point of the front five ... had his best game of the year in the season opener against Wofford when me made seven tackles, including three for minus yardage and one sack ... averaged 33 plays per game in 1981 ... had four sacks on the year ... one sack stopped a late South Carolina drive in that 29-13 win ... started the first six games of the season ... received his highest film grade for the year against Georgia when he got an 88 ... In 1980: appeared in seven games overall as a freshman middle guard ... had by far his best game that year against Duke when he made seven tackles.

In High School: selected for the 1979 Shrine Bowl an the 1980 East-West All-Star game ... named Player-of-the-Year for Onslow County in 1979 for Ray Durham at Jacksonville High ... named all-county, all-conference, All-East and all-state in 1979 ... made 15 sacks in 12

games his senior season ... lettered two times each in football, basket-ball and track ... is nicknamed "Devo" by his Clemson teammates ... Danny Ford says, "William's improvement over the past three seasons has been tremendous. I look for him to have a great senior season, both on the field and in the leadership department." ... majoring in elementary education at Clemson ... born 5/28/62 in Jacksonville,



			VARS	ITY STATIS	lics			01 1/1
Vanu	GP-GS	Tot.	Hits	Ast.	TL-Yds	PBU	CF-RF	Sks-Yds
Year			5	6	1-8	0	0-0	0-0
1980	7-0	11			4-30	0	1-1	4-30
1981	12-8	32	24	8		4		2-15
1982	11-4	45	27	18	3-16	1	2-0	
TOTALS	30-12	88	56	32	8-54	1	3-1	6-45

MIKE EPPLEY

HEIGHT: 6-2


WEIGHT: 185

CLASS: JUNIOR

POS.: QB

LETTERS: ONE

CHARLOTTE, NC






At Clemson: One of the finest all-around student athletes in the nation ... only Division I basketball-football starter in the NCAA in 1982-83 ... equally outstanding in the classroom, he had a 3.5 grade point average in administrative management last spring to join the roster of Clemson students on the dean's list ... first football-basketball starter at Clemson since Stan Rome in the 1974-75 academic year ... came to Clemson as a result of the Frank Johnstone Jervey Scholarship in 1980, which is given to a most outstanding student-athlete ... first athlete to receive the scholarship since Steve Fuller won the grant in 1975 ... has had some injury problems while at Clemson with left knee and a wrist injury ... in spring of 1981 he suffered a broken wrist in football practice sessions that forced him to miss most of spring practice that year, then, in April of 1981, he had left knee ligament damage while playing in a pickup basketball game ... suffered knee injury to same knee while playing basketball against South Carolina on 2-12-83 ... came back and played in last three games, then had arthroscopic surgery for the cartilage problem on 3-18-83 ... has never hurt the knee playing football ... will be in top shape for the fall.

Football - had a perfect record as a starting quarterback for Clemson last year (5-0) ... did not play at all in the first two games of 1982, then made his first college start on the gridiron in the fourth game of the season against Kentucky ... hit 9-13 for 95 yards in the Homecoming game, his best contest of the season on a passing percentage and total offense basis ... had starting berths against Kentucky, Duke, N.C. State, North Carolina and Maryland and the Tigers were victorious in every game ... did his most passing against North Carolina when he attempted 18 aerials and hit Frank Magwood with this first collegiate touchdown pass ... came in as a reserve against South Carolina and Wake Forest as Homer Jordan got the starting nod in his last two games as a senior ... Eppley hit 10-17 in passing over his final three games of the season ... runs the option smoothly, some say he is a better option quarterback than Homer Jordan ... has the ability to wait to the last minute before pitching the ball to the trailing back ... completed 50 percent or better of his passes in seven of the games he played in and in four of the five games he started ... red-shirted the 1981 football season ... third-string signal-caller during the 1980 campaign, he played in two games (Wake Forest and Maryland) ... hit 10-14 passes for 171 yards in a JV win over Georgia that year.

Basketball - ranked sixth on Clemson's all-time assist list heading into his final season on the basketball court ... has averaged over five assists per game over the last two seasons and has led the club in assists per game the last two years ... started 17 games in a row between December 15 and February 12 of last year ... missed the first six basketball games of last year while he was with the football team ... played on December 11 and started on December 15, quite an accomplishment considering he did not shoot a basketball between September 1 and December 1 ... hit 10 of his first 13 shots from the field last year ... scored his career high of 11 points on five different occasions ... won the Hustle Award and tied for Best Defensive Player

Award ... had 12 assists against Baptist ... had the best all-around game of his career against North Carolina on the hardcourt last year as he had 11 points, seven assists and did not commit a turnover in 31 minutes ... starting point guard for Clemson in 1981-82 as he finished fifth in the ACC in assists ... won three team awards that year as he won the Assist Award, the Hustle Award and tied for the Most Improved Award ... had a season high 10 points against Ralph Sampson and Virginia.

In High School: had an outstanding high school career at Harding High ... football high school All-American in 1978 and 1979 ... played in the Shrine Bowl ... completed 64 of 124 passes for 950 yards his senior season ... averaged 14 points and eight assists on the basketball team ... had a perfect 4.0 average for four years in high school ... runs the 40 in 4.8 ... an administrative management major ... born 7/22/62 in Gastonia, NC.





Rush	hing		
		LG	
		-3	,
		11	
T BS-S	TPS	AVE	
12. 72			
3 0-30	5 212	4.4	
s. ACC	n Football		
		all I	PCT
		44	
-4 50	24 4	305	.480
1396	9 -4. 9 1. 0 1. T BS-S 0 0-2. 0 0-1. 5 0-2. 6 0-3. S. ACCi -1 18 -1 18 -1 18 -1 18 -1 18	9 -4.5 0 9 1.6 0 0 1.3 0 T BS-ST TPS 3 0-2 1 9 0-11 91 6 0-22 120 8 0-35 212 S. ACC in Football -GS Att Comp In -1 6 3 1 -1 8 4 0 -1 18 7 1 -1 10 6 1 -0 3 1 0 -0 5 3 1	9 -4.5 0 -3 9 1.6 0 11 0 1.3 0 11 T BS-ST TPS AVE 3 0-2 1 0.2 9 0-11 91 4.3 5 0-22 120 5.7 8 0-35 212 4.4 S. ACC in Football -GS Att Comp Int Yds -1 6 3 1 44 -1 8 4 0 29 -1 18 7 1 90 -1 10 6 1 87 -0 3 1 0 20 -0 5 3 1 35

Clemson On Television

Onnonont	Score W-L Site Coverage	Notre Dame 16-10 W A National (C.D. Chesley)
Opponent	Score W-L one coronage	South Carolina 9-13 L A National (ESPN)
1957	21-27 L N National	Baylor 18-24 L N National
Colorado	(CBS - Orange Bowl)	(CBS - Peach Bowl)
	(ODO Orange - oran	1980
1958	13-6 W A Regional (NBC)	Georgia 16-20 L A National (ESPN)
N.C. State	13-6 W A Regional (NBC)	Wake Forest 35-33 W A National (ESPN)
1959	LANDO Curar Paul)	North Carolina 19-24 L H Regional (ABC)
Louisiana State	0-7 L N National (NBC - Sugar Bowl)	1981
Texas Christian	23-7 W N National	Georgia 13-3 W H National (USA)
	(CBS - Bluebonnet Bowl)	Kentucky 21-3 W A Regional (ABC)
1966		Wake Forest 82-24 W H National (USA)
Duke	9-6 W H Regional (ABC)	North Carolina 10-8 W A Regional (ABC)
1968		Maryland 21-7 W H National (USA)
Wake Forest	20-20 T A Regional (ABC)	South Carolina 29-13 W A National (ESPN)
N.C. State	24-19 W A Regional (ABC)	Nebraska 22-15 W N National
1973		(NBC - Orange Bowl)
N.C. State	6-29 L H Regional (ABC)	
1976		1000
Georgia	0-41 L A Regional (ABC)	1982 Georgia 7-13 L A National (ABC)
Maryland	0-20 L A Regional (ABC)	Georgia 7-13 L A National (ABC) Boston College 17-17 T H Regional (CBS)
		(National) USA)
1977 Notre Dame	17-21 L H National (C.D. Chesley)	Kentucky 24-6 W H National (USA)
South Carolina	31-27 W A Regional (ABC)	Virginia 48-0 W A National (WTBS)
Pittsburgh	3-34 L N National	N.C. State 38-29 W A National (ESPN)
rittsburgii	(ABC - Gator Bowl)	North Carolina 16-3 W H National (USA)
1070		Maryland 24-22 W A Regional (CBS)
1978	38-7 W H Regional (ABC)	South Carolina 24-6 W H National (USA)
Virginia Tech N.C. State	33-10 W A Regional (ABC)	Wake Forest 21-17 W N National
Ohio State	17-15 W N National	(ESPN-Mirage Bowl)
Officolate	(ABC - Gator Bowl)	
1070		TV Games: 41 (25-14-2) Home: 9-6-1
1979 Manyland	0-19 L H Regional (ABC)	National: 25 (15-9-1) Away: 12-4-1
Maryland N.C. State	13-16 L H National (ESPN)	Regional: 16 (10-5-1) Neutral: 4-4-0
Wake Forest	31-0 W H Regional (ABC)	
TTANCT OTOST		



JAMES FARR

HEIGHT: 6-4


WEIGHT: 240

CLASS: SENIOR

POS.: OFF. GUARD

LETTERS: THREE

THOMSON, GA





At Clemson: Football News honorable mention All-American in 1982 at offensive guard ... 1982 All-South Carolina collegiate choice ... highest graded lineman on the team for the season last year ... had a coaches film grade between 80 and 90 the entire season ... highest graded lineman in six of Clemson's 11 games a year go ... had grades over 85 percent against Georgia, North Carolina and Maryland, Clemson's biggest games of the 1982 season ... now entering his third season as a starter, he has started the last 23 Clemson games in a row and 21 have been Tiger victories ... line coach Larry Van Der Heyden calls him "Mr. Technique" ... only returning offensive starter from the 1981 National Championship team ... went from the baby of the offensive line in 1981 to the veteran last year and handled the responsibility very well ... a solid pro prospect because of his versatility, he has also played center and worked extensively on the special teams since coming to Clemson ... had a big recovery of a fumbled punt against Wake Forest last season in the Mirage Bowl ... has not missed a game in three years, he has played 34 straight ... should be a good bet for the pros because of his speed and versatility ... named State Offensive Lineman-of-the-Week for his 85 percent grade in blocking in the win over North Carolina last year ... Spartan Foods' Lineman-of-the-Game vs. South Carolina for his 86 percent blocking effort ... one of the quicker linemen on the team, he has the best 40 time of the interior linemen on the team with a 4.86 time ... has the top bench press quotient on the club at 269.28 and is tied with William Perry for the top overall bench press on the club, 440 pounds ... sixth on the team in overall strength ... had his best game of the National Championship year against N.C. State when he graded out at 74 percent, the highest grade received by a Tiger offensive lineman in that game ... averaged 46 plays per game that year and received an average grade for the year of nearly 70 percent ... received his highest grade of the season in the Wake Forest game when he was given an 81 percent ... graded over 70 percent in six games that season ... one of the most versatile members of the offensive line ... took the starting right offensive guard slot in spring of 1981 and has not lost it ... started the Rice game at center in 1980 as injuries knocked out both Tony Berryhill and Cary Massaro ... played guard and center that year ... came to Clemson as a defensive end.

In High School: Named to the 1980 South All-Star team ... selected MVP and best lineman by the McDuffie County Progress ... named MVP in baseball for both his junior and senior seasons ... played tackle and linebacker in high school ... four-year letterman in both football and baseball at Thomson High School ... played football for Bill Reese ... majoring in industrial education ... born 8/10/62 in Thomson, GA.





DALE HATCHER

HEIGHT: 6-2


WEIGHT: 199

CLASS: JUNIOR

POS.: PUNTER

LETTERS: TWO


CHERAW, SC





At Clemson: One of only four men in Clemson history to average over 40 yards per punt in two different seasons, he can become the first three-time +40 man in Clemson history this season ... in 1982 he averaged a little under the figures of his freshman season, but he punted for position many more times ... had 21 punts inside the 20 last year, nearly half his total of 46 boots ... only 19.6 percent of his punts were returned in 1982 and only 26.7 percent of his punts have been returned so far in his career ... 1982 South Carolina All-State punter ... has nearly a 40-yard average in terms of net punting so far in his career ... has missed only one game in the last two years, the Wake Forest game in 1981 when Clemson did not have to punt in an 82-24 win ... has ranked in the top 55 in the nation in punting the last two seasons, 19th as a freshman and 53rd as a sophomore ... fifth in the ACC in punting last year, he was number-one in the conference as a freshman ... got off to a relatively slow start last year as he did not average over 40 yards a punt in the first three games ... had three straight games over 40 yards at mid-season (Kentucky, Virginia and Duke) and had five over 40 for the season ... has averaged over 40 yards a boot 13 times over the last two seasons ... has had his best games over the last two seasons against Kentucky ... he has had the two best single games in Clemson history against the Wildcats, averaging 55.3 last year and 51.6 as a freshman ... had a 49.0 average against Virginia in 1982 and a 44.5 figure against North Carolina in the big win in Death Valley ... had a 36-yard average at Georgia a year ago, but five of his eight punts were pinned inside the 20 to give Georgia bad field position ... might have put on his best punting exhibition in the 1983 Orange & White Game when he punted for both teams and had a phenominal 48.1-yard average on 15 punts ... had 45.8yard average in pressure packed 1982 Orange Bowl ... had a 51-yard boot in that game as he effectively kept Nebraska in bad field position ... his shortest punt of that game was a 40-yarder ... had the third highest season average in Clemson history in 1981 ... split the time with Richard Hendley the first two weeks of the season ... after averaging 45.3 yards per punt in the first two contests, he took over the starting slot at the Georgia game ... averaged 43 yards per punt on seven pressure boots in the win over Georgia ... set a Clemson record for single-game punting average with a 51-yard average on six boots against Kentucky ... had a long kick of 64 yards that season against Kentucky and had 13 punts for over 50 yards overall ... had five games in which he averaged over 45 yards per boot ... nailed a 47-yard punt to the North Carolina two-yard line in the final minutes to help Clemson to the 10-8 win ... got off to a good start that year, as he was averaging over 47 yards per boot after the first four games and was ranked fourth in the country ... one of only three punters (the others being Russell Erxleben and Ray Guy) to hit the TV gondola in the Louisiana Superdome.

In High School: averaged an incredible 48.8 yards per punt his senior year of high school ... selected for honorable mention on the 1980 Prep All-American Football Squad ... an all-county and all-state selection in 1979 and 1980 ... played the role of punter and place kicker in the 1980 Shrine Bowl game ... set school record for longest punt when he booted a 74-yarder ... made a pair of appearances in the semifinals of the Ford Motor Company Punt, Pass and Kick contest (1975 and 1976) ... an accomplished pitcher as well, during his junior and senior years, he compiled a 21-1 record for the two seasons ... as a senior, he maintained a .525 batting average, a mark which paced his team ... lettered four times each in football and baseball ... runs the 40 in 5.1 ... majoring in industrial education ... born 4/5/63 in Cheraw, SC.



			VA	RSITY ST	ATISTICS	5				
Vaar	GP-GS	No	Yds	Avg	+ 50	- 20	Ret-Yds	НВ	LP	Net
/ear			1908	43.3	13	17	15-127	1	64	40.5
1981	11-10	44					9-87	1	63	38.8
1982	11-11	46	1871	40.7	8	21				
TOTALS	22-21	90	3779	42.0	21	38	24-214	2	64	39.6

KEVIN

HEIGHT: 6-1


WEIGHT: 200

CLASS: SENIOR

POS.: FULLBACK

LETTERS: THREE

KINGS MTN., NC





At Clemson: Clemson's top running back coming into the 1983 season ... leading rusher among the returnees from the 1982 club ... has played fullback and tailback in his career, but has been at fullback the last two seasons ... hits the hole quicker than any fullback in the ACC, he runs 40 in 4.4, the second fastest time on the team and the best among the running backs ... got 1982 off to a good start with 10 carries for 43 yards against Georgia ... led Clemson in rushing that night in Athens ... had 10 carries for 55 yards against Kentucky for his best effort of his career on a yards-per-carry and total yardage basis ... played in every contest with the exception of the Duke contest, he missed that game with an ankle injury, only game over the last two years he has not played in ... predominantly a second-team fullback over the last couple of years, he has started six contests in that time period ... started against Boston College, Kentucky and Virginia last season, he suffered his ankle injury on the astro-turf at Virginia and had only one carry in the game ... capable of catching passes out of the backfield ... scored his only touchdowns of the season against Maryland and Wake Forest ... scored Clemson's first points on foreign soil, he had the first tally against Wake Forest in Mirage Bowl ... had an excellent spring, he was lauded as the finest all-around back Clemson has had in recent years by the offensive coaches ... has recorded some of the highest blocking grades for a running back by the Clemson coaches in recent years ... had an outstanding spring, he was named the top offensive player of the Spring Game by the coaches as he had 57 yards in 15 carries, triple any other running back's total in the game ... has been the top rusher in the Spring Game the last two seasons, he had 82 yards on nine carries in the '82 game ... also included a 47-yard touchdown run ... Clemson's starting fullback in the last two games of 1981 regular season ... had his best game of the 1981 season against Maryland when he was the Tigers' workhorse, especially in the second half ... had 54 yards in 18 carries against the nation's sixth-ranked defense against rushing and those were both career highs for Mack ... scored a touchdown against Kentucky on an 11-yard run to give Clemson a 7-3 lead, an advantage it never relinquished ... had a solid game against N.C. State when he had nearly a five-yard average in seven carries ... played tailback for the 1980 campaign ... took part in seven games at tailback and carried the ball in four contests ... had his best game against Western Carolina when

he had 10 rushes for 49 yards ... ankle injury in the second half of that season limited his play and he did not carry the ball from scrimmage after the fifth game of the season ... did see some time on the kickoff return team, however, in the second half of the year ... leading rusher for the JV team in 1980 with 91 yards in 10 carries ... had two TDs in the JV win over Georgia.

In High School: Once rushed for 287 yards in a high school game for Kings Mountain Senior High ... ran track in high school and has done a 9.7 hundred ... majoring in industrial education ... born 8/9/62 in Kings Mountain, NC...



				VAR	ISITY S	TATIS	TICS					
Year	GP-GS	Att	Yds	Avg	TD	LG	KOR	Yds	Avg	Rec	Yds	Avg
1980	7-0	23	93	4.0	0	16	4	90	22.5	0	0	0.0
1981	12-3	76	287	3.8	2	13	2	45	22.5	3	23	7.7
1982	10-3	52	193	3.7	2	19	0	0	0.0	4	40	10.0
TOTALS	29-6	151	573	3.8	4	19	6	135	22.5	7	63	9.0



BOB PAULING

HEIGHT: 6-2


WEIGHT: 188

CLASS: SENIOR

POS.: KICKER

LETTERS: THREE

ST. MATTHEWS, SC






At Clemson: Football - Associated Press All-ACC selection in 1982 ... one of the most accurate placekickers in Clemson history ... has the top two extra-point strings in Clemson history and one is still active ... hit 36 straight between 1979 and 1981 and now has a streak of 35 in a row heading into this season ... has hit 71-72 extra points in his career, missing only a conversion at South Carolina in 1981, and if you look at the films on that one you would swear it was good ... only Clemson player in history to kick three field goals of over 40 yards in a game, he hit from 46, 43 and 46 last year in the 16-13 win over North Carolina ... also had a three field goal game against Western Carolina ... his only miss over the last three games was a 52-yarder against South Carolina ... third in the ACC in field goals per game at 1.09 and second in the league in field goal percentage (.800) ... sixth in the league in scoring with 68 points, he was second on the Tiger team to Cliff Austin in that category ... had three field goals and two extra points for 11 points against Western Carolina last year, a career high ... in three of the last four games a year ago he scored more points in the contest than the final winning margin for Clemson ... had a career best 48-yard field goal at Virginia and kicked six extra points in that contest ... already second to Obed Ariri in extra point conversions and third in total field goals made ... needs 29 extra points this year to break Ariri's mark for conversions in a career ... has 119 career points entering this season, 10th on the all-time list and he could get to number-two with a year like he had last season ... the short field goal and extra point man in 1981, he did kick off a couple of times last season ... second on the team in scoring behind Cliff Austin ... booted two field goals in the Tulane game, boots of 31 and 37 yards ... scored seven of Clemson's 13 points in the win over Tulane ... had a 7-7 effort on extra points against Wake Forest ... sat out 1980 season, as he would have wasted a season sitting behind Obed Ariri, the NCAA's all-time field goal king ... punted in spring game of 1981 for a 44.5 average, but has never punted in varsity game at Clemson ... played in 1979 and actually was ahead of Ariri at mid-season and kicked four extra points in a win over Duke ... is one of four married players on the team.

Baseball – a career .355 hitter for the Clemson baseball team ... All-

ACC and All-District choice last spring when he hit .407, third best in the ACC ... set a Clemson record for hits in a season with 81 ... paced the team in homers, RBIs, game-winning RBIs and batting average ... played well against teams from Georgia last year, he tied a Clemson record with three homers at Georgia and had a 6-6 game against Georgia Tech ... hit like gangbusters at the end of the season, hit .481 (40-83) over the last 20 games of the season ... hit a consistent .303 for the Tigers in 1981, he sat out the 1982 baseball season with a broken arm ... plays first base or the outfield on the diamond ... second on the club in RBIs his first year (1981) with 50 ... played in the 1981 NCAA tournament that year, so in the calendar year of 1981 he played in the NCAA baseball tournament and the Orange Bowl...

In High School: played football and baseball at St. Matthews High ... placekicked and punted in high school ... starter in baseball for three seasons ... majoring in electrical engineering at Clemson ... born 5/21/61 in St. Matthews, SC.



LL STATS

3B HR RBI Avg

15

.303

.355

55 .407

105

		VAE	VTIS	FOOTF	BALL	STATS					,	VARSI	тү в	ASE	BAL
Veer	0.20			40-49			LK	XPts	Pts	Year	GP	AB	R	Н	2B
	0-20	0-0	0-0	0-0	0-0	0-0	0	5-5	5	1981	53	198	29	60	10
1979		1-3			0-0	4-6	37	34-35	46	1983	49	199	40	81	10
1981		3-3	3-4				48	32-32	68	TOTALS	102	397	69	141	20
1982 TOTALS	0-0	4-6	5-6	6-7	0-1			71-72	119						

WILLIAM PERRY

HEIGHT: 6-3


WEIGHT: 320

CLASS: JUNIOR

POS.: MID. GUARD

LETTERS: TWO

AIKEN, SC






At Clemson: Clemson's first sophomore All-American in history ... a third-team Associated Press All-American at middle guard last year ... also made honorable mention teams chosen by UPI and the Football News ... named Sophomore Defensive Player-of-the-Year by the Football News ... first-team All-ACC and all-state ... largest man every to play for Clemson, but he is also the strongest and surprisingly quick for his size ... runs the 40 in 5.05, not bad for a 320-pounder ... set a Clemson overall strength record in the weight room with a 1330 figure, no one else was within 200 pounds of him ... also set the leg strength record by over 100 pounds, he can do 455 pounds on the leg extension, 435 on the leg press, and can bench press 465 pounds ... consistent player who makes a big play in every game ... caused a fumble and recovered a fumble that led to Clemson's only touchdown in the Georgia game last year, he was Clemson's MVP as selected by Chevrolet for that game ... had a career high nine tackles in the win at Maryland last year ... had at least one tackle for loss in seven of the 11 games last year, he led the team in negative yardage in tackles for loss and was third on the club in sacks ... caused three fumbles for the year and has been involved in seven fumbles (recovery or cause) since he has been at Clemson ... has exactly 100 tackles over his first two years, but 18 of them have been behind the line of scrimmage ... some accomplishment considering he splits time with William Devane at middle guard ... had two quarterback sacks against Kentucky and caused two fumbles in the N.C. State game ... the most highly regarded and exposed player on the Clemson team ... married with one child ... had a coaches film grade of over 100 percent from the fourth game until the end of last season and averaged about 100 percent for the year ... freshman All-American according to Converse and Football News in 1981 ... set a record for tackles by a freshman in 1981 with 48 ... he is nicknamed "GE" by his teammates because he resembles a refrigerator in stature. . . one of the "Bruise Brothers" for the National Champions, Perry teamed with William Devane to neutralize Outland Trophy winner Dave Rimington of Nebraska ... started in the Orange Bowl ... eighth on the team in tackles, he was fourth on the squad in tackles for loss with nine for 50 yards ... had a fine game against North Carolina as he had five tackles, and two were for sacks of 13 yards ... he was significantly featured in Sports

Illustrated after that game ... a consistent player, he made at least four tackles in eight of the 12 games he played in last year ... had a film grade of 102 against Wake Forest and a 105 for the North Carolina game ... averaged 34 plays per game that year as he split time with William Devane ... recovered two fumbles, second on the team ... picked up a Hershel Walker fumble in the Georgia game and recovered one the next game against Kentucky.

In High School: The most highly touted player to sign with Clemson for 1981 season ... prep All-American according to Parade and Addidas that year ... the best lineman in South Carolina by far that year ... three-sport letterman in high school, he can dunk a basketball ... majoring in recreation and park administration ... born 12/16/62 in Aiken, SC.



			VARSITY	STATISTICS			
Year	GP-GS	Tot	Hits	Ast	TL-Yds	CF-RF	Sks-Yds
1981	12-4	48	33	15	9-50	1-2	4-44
1982	11-7	52	60	22	9-66	3-1	5-38
TOTALS	23-11	100	63	37	18-116	4-3	9-82



EDGAR PICKETT

HEIGHT: 6-3


WEIGHT: 230

CLASS: SENIOR

POS.: DEF. END

LETTERS: THREE

LEXINGTON, NC





At Clemson: Led the 1982 Clemson team in tackles for loss and quarterback sacks ... started seven of the 11 games at defensive end and had a tackle for minus yards in eight of the 11 games he played in ... a big play man to say the least, he is one of the quickest defensive ends in the South ... had his best game against Kentucky as he had three tackles for minus 27 yards, the most negative yards turned in by a Clemson defender last season ... two of the plays were quarterback sacks for 18 yards ... also had two tackles for minue yardage against N.C. State, the contest he had a season high six tackles in ... had at least one sack in five different games ... had his only caused fumble of the year against Boston College ... graded over 100 percent in seven of the 11 games last year ... started seven of the last eight games, the only one he missed was the South Carolina game when senior Joe Glenn got the call in his final home game in Death Valley ... had an excellent spring, he had three tackles for loss and two sacks in the Spring Game ... had some scrimmages this past spring in which he had four quarterback sacks ... made great strides this spring and will be a leader of the Clemson defense ... runs the 40 in 4.75, seventh best on the Clemson team among non-backs and receivers ... one of the finest all-around athletes on the team, he was a starting fullback as a freshman ... has played 22 games on defense and 11 games on offense in his Clemson career ... had by far his best game in 1981 at Tulane as he had six tackles, recorded two sacks for minus 20 yards and recovered a fumble ... missed the Wake Forest game due to an injury, the only game he missed all season ... listed as second-team defensive end behind Joe Glenn coming into last fall ... versatile athlete was third-leading rusher on the team in 1980 ... played defensive end in high school, but did not participate in a play of defense at Clemson until spring of '81 ... played in all games and started four games when Jeff McCall was injured in 1980 ... came into his own in the Georgia contest when he battled Herschel Walker for stardom ... led Clemson in rushing that day with 12 carries for 75 yards, a higher yards per carry figure than Walker accrued ... ACC Rookie-of-the-Week in Georgia contest ... had a season-high 81 yards in 17 carries against Western Carolina the very next week ... carried the ball at least once in every game that fall.

In High School: Honorable mention All-America as a running back his last year of high school ... played in North Carolina Shrine Bowl game ... MVP of conference while playing for his Central Davidson High School team ... won the conference rushing title his senior season ... once rushed for 283 yards and scored 4 touchdowns in the first half of a game ... majoring in industrial education ... born 1/30/62 in Lexington, NC.



		VAI	RSITY DEFE	NSIVE STAT	ristics			
	GP-GS	Tot	Hits	Ast	TL-Yds	CF-RF		Sks-Yds
Year		14	8	6	2-20	0-1		2-20
1981	11-0		23	14	10-62	1-0		6-45
1982	11-7	37		20	12-82	1-1		8-65
TOTALS	22-7	51	31	20	12 02			
		VA	RSITY OFFE	NSIVE STAT	FISTICS			
V	GP-GS	Att	Yds	Ave	TD	LG	Rec	Yds
Year			323	3.7	1	34	1	7
1980	11-4	88	323	0.,				

JIM SCOTT

6-5 HEIGHT:


250 WEIGHT:

CLASS: SENIOR

POS.: DEF. TACKLE

THREE LETTERS:

ALEXANDRIA, VIRGINIA





Washington Star ... high school teammate of Clemson punt returner At Clemson: Most improved defensive player on the team last year Billy Davis ... lettered in both football and track at Mt. Vernon ... major-... had only 12 career tackles heading into last season, he had that ing in sociology ... born 4/14/62 in Alexandria, VA... total after three games in 1982 ... a very consistent player who never had a coaches film grade under 85 percent ... started the last 10 games of the 1982 season at defensive tackle and made at least two tackles in every game ... had at least four stops in eight of the 11 games in 1982 ... like William Perry, this defensive lineman is a big play man ... tied for the team lead in quarterback sacks with six and had the third most tackles for loss on the 1982 team ... fifth on the team




in total tackles a year ago and second behind Tim Childers among the returnees from the 9-1-1 club ... had three tackles for loss against Boston College, including a pair of quarterback sacks ... had at least one sack against Boston College, Kentucky, N.C. State, North Carolina and Maryland ... had a pair of tackles for minus yardage against Maryland ... had a season-high- tying seven stops against Wake Forest in the Mirage Bowl, he combined with William Devane to drop a Wake Forest quarterback for a safety in the fourth quarter to give Clemson the victory and its ninth ACC title ... had 18 tackles over the last three games of the season ... active member of FCA, he is a frequent speaker at church and civic groups around the upstate in the off-season ... slated to start again at defensive tackle alongside the "Bruise Brothers" for the second year in a row ... runs the 40 in 4.97 ... secondteam tackle behind Ray Brown heading into last fall ... a reserve at tackle in 1981 ... saw action in 9 games and made 11 tackles ... best game of the year came against Wake Forest when he was in on 21 plays ... had four tackles, three solo and an assist, against the Deacons ... received a coaches grade of 103 percent for that contest ... had only one tackle against Virginia, but it was a quarterback sack for eight yards ... caused a fumble against Kentucky and he also had two tackles ... got a grade of 93 percent for his efforts in that game ... earned a letter as a backup in 1980 ... played in four games at tackle behind Steve Durham and Jeff Bryant, two current NFL players. In High School: chosen all-district, all-region, all-metro, and all-state on offense in his senior year for Mt. Vernon High School ... an honora-

ble mention All-America selection ... member of the Washington, D.C. Touchdown Club All-Star team ... selected offensive Player-of-the-Year as an offensive lineman for Suburban Virginia by the

			VARSI	TY STATIST	TICS			
Year	GP-GS	Tot	Hits	Ast	TL-Yds	PBU	CF-RF	Sks-Yds
1980	4-0	1	1	0	0-0	0	0-0	0-0
1981	9-0	11	9	2	1-8	0	0-0	1-8
1982	11-10	53	28	25	8-47	3	0-0	6-44
TOTALS	24-10	65	38	27	9-55	3	1-0	7-52






At Clemson: Listed as the numberone flanker heading into fall practice ...
has worked his way up the ladder from
the prep team to number-one unit status
... third on the team in receiving last year
with career-high nine catches ... had
fourth best yards per catch ratio on the
team ... played in all 11 games and
made one start, the Kentucky game on
Homecoming ... had his best game last
year against Maryland as he snared two
passes for 32 yards ... also caught a pair
of passes against Boston College ... his
best known reception was diving, tipped

pass reception for 22 yards against Kentucky ... had at least one reception in seven of the 11 games last year ... a reserve flanker in 1981 who made his first impact in the 1981 Georgia game ... entered the contest for injured Jerry Gaillard and caught two passes for 31 yards on a drive that set up a field goal ... caught passes in three of the six games he saw action in during the 1981 season ... had two receptions for 15 yards in the 1982 spring game and two receptions for 37 yards in the 1980 spring game ... red-shirted 1980 campaign ... saw some action in two games with the varsity in 1979, but did not catch a pass... In High School: averaged over 19 yards a catch and hauled in eight touchdown passes in high school ... earned seven letters at North Rowan High School, two in football for Head Coach Larry Thomason ... ran a 4.75 in 40-yard dash last spring ... received degree in administrative management last August ... presently working on his master's degree ... born 12/16/60 in Salisbury, NC.

	VARSI					
Year	GP-GS	Rec.	Yds.	Avg.	LG	TD
1979	2-0	0	0	0.0	0	0
1981	6-0	4	51	12.8	18	0
1982	11-1	9	143	15.9	22	0
TOTALS	19-1	13	194	14.9	22	0

VANDELL	(VANDELL)	ARRINGTON
	enior, CB, 2V	
Norfolk, V	A	





At Clemson: Veteran cornerback who has served Clemson as a starter and reserve in the secondary ... started the Georgia and Boston College games last year and played in 11 contests overall ... had a season-high six tackles against Kentucky in a reserve role ... had three stops in each of the two games he started ... had his only pass deflection against N.C. State ... listed as a backup cornerback behind Ty Davis heading into fall practice ... solid player against the run ... now in his fifth season with the Tigers ... played in all 12 games on the

Suicide squad in 1981 ... got in at cornerback against Virginia and Wake Forest ... had a tackle in each of those games ... also had a tackle against North Carolina ... was moved to cornerback in the spring of 1981 ... red-shirted in 1980 ... as a former reserve tailback, he saw limited action with the varsity in 1979. . .appeared in three games and had two carries for zero yards. . .has been plagued with nagging injuries since his arrival. . .

In High School: named the most valuable wingback at E.E. Smith High School ... selected to numerous all-star teams. . .voted the best athlete at this high school his senior year ... once named area Player-of-the-Week ... played numerous positions in high school, a tradition he has kept at Clemson ... lettered seven times, three in football under

Head Coach William Carver, three times in track and once in basket-ball ... ran a 4.65 in the 40 last spring, but has run a 4.5 ... majoring in elementary education ... born 12/28/60.

	VARSITY STATISTICS									
Year	GP-GS	Tot	Hits	Ast	PBU	CF-RF	Int-Yds			
1979	3-0			playe	ed on off	ense				
1981	12-0	6	4	2	0	0-0	0-0			
1982	11-2	22	14	8	1	1-0	0-0			
TOTALS	26-2	28	18	10	1	1-0	0-0			

RICHARD DEAN (RICK) BAILEY 6-5, 270, Junior, DT, 1VL Melbourne, FL




At Clemson: Multi-purpose lineman who will battle for backup defensive tackle position this fall ... valuable member of team because of his experience at offensive tackle and defensive line ... played middle guard last season as third-stringer behind William Perry and William Devane, the best middle guard tandem in America ... did not get much playing time behind those two, but did see action in four games a year ago ... had one tackle each against Duke and South Carolina ... will battle Steve Berlin for slot behind James Robinson this

year ... very active member of FCA, he has much experience as a public speaker at church groups and civic functions ... red-shirted the 1981 season and moved from offense to defense in the spring after the national championship season ... starting offensive tackle for the junior varsity in 1980 ... started his career at guard in the fall of 1980 and moved to offensive tackle in the spring of 1981...

In High School: had an outstanding prep career at Eau Gaillie High School ... named All-Central Florida in football for Head Coach Larry Canaday ... named second-team all-state offensive lineman for 1979 ... selected Outstanding Lineman by the Melbourne Times ... an all-coast and all-district wrestling champion ... lettered three times each in football and wrestling and once in track ... quite a wrestler, he held the school record for most pins ... district unlimited champion in 1979 ... ran a 5.15 40-yard dash this past spring ... majoring in textile technology ... born 6/15/62 in Fort Lee, VA ...

DAVID WILLIAM (DAVID) BARNETT 6-2, 200, Freshman, TB Summerville, SC 30




At Clemson: Red-shirted freshman running back who will challenge for much time in the backfield ... has worked at fullback and tailback since coming to Clemson, but is listed with the tailback group heading into the fall ... saw action as a punt returner this past spring ... had three carries for 10 yards in the spring game ... runs a 4.6 in the 40.

In High School: named to the All-America, all-state, all-area and all-low country teams ... selected to play in the Shrine Bowl game ... named the South

Carolina Running Back-of-the-Year for 1981 ... also voted most valuable player by this teammates ... a three-sport letterwinner at Berkeley County High School, Moncks Corner, SC, four in football, one baseball and one in track ... his track team won the state track title ... majoring in liberal arts ... born 12/8/62 in Charleston, SC...



seasons.




At Clemson: Second-team defensive tackle who red-shirted the 1982 season ... will challenge James Robinson for starting berth this year ... has gained almost 20 pounds since his freshman season ... served as reserve defensive tackle in 1981 behind Dan Benish ... played in two contests that year and had a quarterback sack against Wake Forest ... also saw action against Virginia but did not record a tackle ... starter for the White team in this past year's Spring Game and made three tackles from his defensive slot ... ran the 40 in

5.35 last spring.

In High School: An honorable mention all-state selection from Bethel Park High School in Bethel Park, PA ... named to the all-conference and All-Western Pennsylvania squads as well ... his team went to the 1980 Western Pennsylvania 4A Playoffs and lost only once and that was in the championship game ... a four-time letterman as a prepster, three in football and one in basketball ... majoring in recreation and parks administration ... born 11/20/62 in Indianapolis, IN...

FITZHUGH LEE (FITZHUGH) BETHEA 5-9, 170, Senior, WR Dillon, SC

38




At Clemson: Reserve wide receiver who began career on the prep team and is now a contributor to the varsity ... will fight for reserve action in the receiving corps this year ... served in the same capacity this past season ... got into three games in 1982 and caught one pass for four yards against Kentucky in the Homecoming affair ... snared one pass for 10 yards in the 1983 Spring Game ... runs the 40 in 4.6, the third best time among wide receivers on the Clemson team...

In High School: Had a fine all-around athletic career at Dillon High School in Dillon, SC ... lettered two years each in football, track and golf and one year in baseball ... named his high school team's most improved football player in 1979 ... had a more distinguished career in track as he was all-conference, all-state and honorable mention All-American in the 200-yard dash ... set school record in the 200 (21.5), the pole vault (12'9") and in the high jump (6'1") ... fourth member of his family to come to Clemson, his brother, Buddy, was a member of the Clemson football team in 1972 ... also had a sister, Lisa, who was on the Clemson cross country team in 1977-78 ... majoring in agricultural business ... born 3/29/62.

MISCELLANEOUS	RECORDS	
Record at Night		
Overall:	30-17-2	(.633)
Home:	12-1-1	(.893)
Away:	16-15-1	(.516)
Neutral:	2-1-0	(.667)
Record at Neutral Sites		
Overall:	46-35-5	(.564)
Record on Artificial Turf		
Overall:	8-13-1	(.386)

MISCELL ANEQUIC DECORDO



6-2, 185, Freshman, WR

Charlotte, NC

EWELL SHELTON (SHELTON) BOYER


At Clemson: Outstanding all-around athlete who has already made a significant contribution to the Clemson track program ... came to Clemson on a football scholarship and red-shirted the 1982 season in football, but participated with the track team in the spring ... came out for the team just five days before the ACC meet and finished third in the high jump event at the conference championship with a 7'1" leap ... later bettered the figure to 7'33/4" in the South Carolina Athletic Congress Meet at Clemson on May 14 and qualified for the

NCAA championships in Houston ... won the TAC Junior National Meet at Penn State in late June with a vault of 7-3 and represented the USA in a triangular meet vs. Canada and Italy ... listed as the second-team split end coming into the fall, but will be a serious challenger to Richard Butler by the season kickoff ... runs the 40 in 4.5, tied with Sebo Browning for the best figure among wide receivers and the sixth best on the Clemson team...

In High School: Had 26 receptions for 465 yards on offense and 10 interceptions on defense his senior year of high school ... named to both the all-conference and all-county teams at West Charlotte High School ... selected to play in the 1982 Shrine Bowl game ... majoring in industrial education at Clemson ... born 4/22/64 in Charlotte, NC...

KENNETH SCOTT (KEN) BROWN 6-2, 190, Junior, SS, 2VL Hartwell, GA






At Clemson: The victim of the injury bug the last two seasons ... has missed the last 16 Clemson football games because of injury ... has not competed in spring practice the last two years ... had more knee problems in January as he fractured left knee in January of 1983 ... hopefully will be back to normal by this fall ... red-shirted the 1982 season to recuperate and still has two more seasons of eligibility remaining ... listed as a reserve strong safety for 1983 ... fine allaround athlete who started at strong safety against N.C. State in 1981 and

saw considerable action at wide receiver against Georgia in 1980 ... played in seven games at safety in 1981 and earned a letter before a knee injury suffered in the N.C. State game shelved him for the season ... returned two punts for 20 yards against Wofford, including a long run of 14 yards ... made his only tackle of the year against N.C. State ... a backup wide receiver who saw considerable action on the varsity team in 1980 especially when Clemson went to the three receiver offense ... played every game with the varsity on the suicide squad and earned a letter ... a versatile performer, he played quarterback as well as wide out for the JV in 1980 ... in the two JV games he rushed three times for nine yards, attempted a pass, and caught one pass for 10 yards ... used at both positions in the Orange & White game of 1981...

In High School: passed for 1800 yards and rushed for 2100 more during his junior and senior years at Hartwell County High ... named Outstanding Back for his high school in both 1978 and 1979 ... named to the All-Northeast Georgia Area Football Team by the Anderson Independent in both 1978 and 1979 ... selected Northeast Georgia Back-of-the-Year by the same paper after his senior season ... named



72



At Clemson: Could become first player in Clemson history to start at least one game in five different seasons ... this fifth-year senior has been hit hard by injuries, however, and has missed 13 games in his Clemson career because of physical disorders ... starting defensive tackle in the opener against Georgia last season ... had four stops, including a tackle for loss against the Bulldogs ... played against Boston College, then suffered a knee strain the week of preparation for the Western Carolina game ... suffered the injury during "middle"

drill and had to sit out four games ... never made his way back into the starting lineup, but did make a contribution in the last five games of the year ... had a key fumble recovery against North Carolina and finished the season with a season-high-tying four tackles against Wake Forest in the Mirage Bowl ... has put on about 25 pounds since coming to Clemson as a defensive end in 1979 ... still quick for an interior lineman, he runs the 40 in 4.92, the best figure on the team for a defensive interior lineman and the second best lineman figure on the entire team ... had a great spring game of 1983 as he led the Orange team with nine tackles, including two quarterback sacks for 16 yards in losses ... played tackle all of 1981 season, he was a defensive end in 1979 and 1980. . .saw action at tackle in the Orange Bowl and made one stop ... Clemson's nominee for defensive Comeback Player-of-the-Year in 1981 ... played remarkably well, considering he missed most of 1980 and also spring practice ... used mainly in a reserve role and on the special team in 1981, but he did start against Maryland when Dan Benish was injured ... had a sack of South Carolina quarterback Gordon Beckham that killed a Gamecock drive ... made steady improvement over the last four games of 1981 ... had his best game of the season against Maryland when he had four first hits ... started the opener against Rice in 1980, but suffered an injury ... played one more game, then contracted a viral illness the Friday night before the Virginia game and was forced to miss the rest of the season ... lost 50 pounds because of illness ... started the last two games of his freshman year (1979) at defensive end against South Carolina and Baylor in the Peach Bowl ... he excelled in both contests, making eight stops against the Gamecocks and career high nine against the Bears ... received some votes for defensive MVP in the Peach Bowl.

In High School: a three-year starter at East Rome High School in Rome, Ga ... the Atlanta Constitution named him Lineman-of-the-Year in 1978 ... Parade magazine put him on the honorable mention team his senior year ... one of the most outgoing personalities on the team, he is the one who nicknamed William Perry "G.E." – because he looks so much like a refrigerator ... majoring in recreation and park administration ... born 8/28/61 in Rome, GA.

VARSITY STATISTICS											
Year	GP-GS	Tot	Hits	Ast	TL-Yds	PBU	CF-RF	Sks-Yds			
1979	11-2	25	16	9	0-0	0	0-0	0-0			
1980	2-1	2	1	1	0-0	0	0-0	0-0			
1981	11-1	19	15	4	2-15	2	1-1	1-14			
	7-1	17	8	9	1-2	0	0-1	0-0			
1982 TOTALS		63	40	23	3-17	2	1-2	1-14			

ROGER LEE (ROY) BROWN 6-1, 202, Senior, DE, 3VL Myrtle Beach, SC




At Clemson: Slated to be Andy Headen's successor at "Bandit" defensive end this season ... did miss some spring work because of left shoulder injury that required surgery in May ... won the job in spring practice ... played all of last season as a reserve behind Headen, he has had a good bit of experience at linebacker ... had four stops against Georgia last year in the opener and that was his high mark for the season ... saw action in every game last year and is a veteran of 30 contests overall ... has been solid member of

special teams for three seasons ... has the quickness to play the bandit end this year ... runs the 40 in 4.75, the sixth best figure on the team among non-backs and receivers ... played the entire game at the bandit position for the White team and made four tackles ... played both end and linebacker in 1981 in the spring, but played the bandit end in spring game ... in 1981, he saw action on defense against Wofford, N.C. State, and Wake Forest ... second-team performer at linebacker and defensive end in 1981 ... played in eight games in 1980, which was enough time to earn a letter ... brother of former Tiger great Lester Brown, who is now playing with the Montreal Concorde of the CFL.

In High School: prepped at Myrtle Beach High School, where he was a three-time all-state selection for Doug Shaw ... a member of the 1979 Prep All-America team as chosen by the High School Coach's Association ... his prep team won the conference title three years running ... named to the North-South All-Star team ... lettered in football basketball, and track during his career at Myrtle Beach ... majoring in recreation and park administration ... born 7/30/61 in Myrtle Beach, SC.

VARSITY STATISTICS										
Year	GP-GS	Tot	Hits	Ast	TL-Yds	PBU	CF-RF	Sks-Yds		
1980	8-0	5	4	1	0-0	0	0-0	0-0		
1981	11-0	5	4	1	0-0	0	0-0	0-0		
1982	11-0	19	11	8	0-0	0	0-0	0-0		
TOTALS	30-0	29	19	10	0-0	0	0-0	0-0		

SEBASTIAN (SEBO) BROWNING 5-11, 184, Freshman, WR Lithonia, GA 41




At Clemson: Fleet freshman who red-shirted last season ... will be counted on to make immediate contribution from the wideout position ... will battle Richard Butler and Shelton Boyer for time at split end ... a member of the Clemson track team as a sprinter last spring ... runs the 40 in 4.50, he is tied for sixth on the club in that time, tied for first among wide receivers ... one of the four red-shirted wide receivers from last year's team ... one of the stronger receivers on the team, he had the 10th best bench power quotient on the team

last spring.

In High School: named to the Dekalb County All-Star team ... as a senior he averaged 26.3 yards per reception and recorded five TD's ... a four-time letterwinner in track, he holds the county record in the 100-yard dash with a 9.65 mark ... garnered the state championship for the latter event and the number-two spot in the state in the 220-yard event ... earned seven letters as a prepster ... majoring in administrative management at Clemson ... born 8/16/63 in Atlanta, GA.





At Clemson: Will always be remembered for his second-half performance against North Carolina in 1980 in a regionally televised contest ... gained 44 yards in the second half on 10 carries and scored a touchdown to lead a comeback that fell just a bit short ... had 11 carries for 47 yards in that game and that is his entire career total ... played in one varsity game last year, the Duke contest as tailback ... a broken ankle suffered in spring of 1982 curbed his play last year ... he did play tailback against the Furman JVs and had six car-

ries for 23 yards ... red-shirted the 1981 season ... had 17 carries for 55 yards in two JV contests in 1980, he scored against the Georgia JVs ... played with the JV team in 1979, he had an arm injury most of that season that limited his play ... ran a 4.78 40-yard dash last spring, he has run the distance in 4.65...

In High School: rushed for an incredible 1,700 yards his senior year at Scotland High School ... averaged 9.1 yards a carry ... he was named to the all-conference and All-East team his senior year ... played for Mike Dubis and lettered two years in football ... in track, he was the third fastest in North Carolina in the 100-yard dash ... all-conference hurdler ... lettered twice in track ... majoring in textile technology ... born 1/3/61 in Laurinburg, NC.

VARSITY STATISTICS										
Year	GP-GS	Att.	Yds.	Avg.	TD	L	Rec	Yds		
1979	0-0	0	0	0.0	0	0	0	0		
1980	3-0	11	47	4.3	1	11	0	0		
1982	1-0	0	0	0.0	0	0	0	0		
TOTALS	4-0	11	47	4.3	1	11	0	0		

RICHARD DWAYNE (RICHARD) BUTLER 6-0, 180, Junior, WR, 1VL Ware Shoals, SC

19



At Clemson: Listed as Clemson's first-team split end heading into the fall ... earned the position with a solid spring ... had two receptions in 1982 as a reserve wide receiver ... his first career catch was a 21-yarder against Duke that helped set up a Clemson score ... had a nine-yard reception the very next week against N.C. State ... played exclusively with the varsity last year after spending much time with varsity and JV as a freshman ... brother of former Clemson All-American Jerry Butler who is now a star in the NFL with the Buffalo

Bills ... Richard played in three games his freshman year and did not catch a pass, his brother caught only one his freshman season ... showed his breakaway talents in the Georgia JV game in 1981 when he caught three passes for 92 yards and that included a 74-yarder that led to a score ... also returned kickoffs for the JV team that year, but has not done chore for the varsity ... ran a 4.80 in the 40 last spring...


In High School: named to various all-star teams including the 1979 all-area and all-conference squads for football and the 1980 & 81 all-conference teams for basketball and baseball ... his Ware Shoals High School basketball team captured the conference championship in 1979 ... captained the football team in 1980 ... gleaned a total of 14 letters while in high school; four in football, four in basketball, four

in baseball and two in track ... majoring in industrial education ... born 3/17/62 in Ware Shoals, SC.

	VARSITY STATISTICS									
Year	GP-GS	Rec	Yds	Avg	TD	LG				
1981	3-0	0	0	0.0	0	0				
1982	10-0	2	30	15.0	0	21				
TOTALS	13-0	2	30	15.0	0	21				

JOHN PATRICK (PAT) CHARLESTON 6-0, 170, Freshman, WR Granite Quarry, NC

10




At Clemson: Red-shirted his freshman season at wide receiver ... came to Clemson as a quarterback, but moved to wide receiver during the 1982 season for the practice sessions ... listed as a third-team wide receiver behind Kendall Alley, but most feel this swift receiver will work his way into the lineup ... has the fastest 40-time on the team among wide receivers with a 4.45 figure and he is tied for fourth on the squad ... had a solid spring and hopefully will carry the momentum into the fall.

In High School: a 1981 preseason

prep Player-of-the-Year in Rowan County, NC ... early in his senior season (3 games) he injured an ankle and thus lost most of his playing time for 1981 ... as a junior he garnered the total offense title for his East Rowan High School (NC) squad ... gained 1,017 yards that year ... a three-time letterman in track, he holds the county record in the 100-meter dash with a time of 10.57 ... also holds a school record for the 200-meter dash with a time of 21.8 ... earned eight letters as a prepster, three each in track and football and two in baseball ... cousin, Alvin Charleston, is a pole vaulter at NC State ... majoring in textile technology at Clemson ... born 7/23/64 in Rowan County, NC.

JAMES ANDREW (ANDY) CHEATHAM 6-4, 250, Junior, OG Mableton, GA

61



At Clemson: One of the strongest players on the Clemson team, he hopes to use the strength to the fullest as a starting guard this year ... listed as the starting right guard coming into the fall ... served as the reserve behind Brian Butcher all of last season ... second on the team in overall strength behind William Perry with 1105 pounds ... recorded the sixth best bench press on the team with a 400-pound lift ... also is third on the team in leg strength at 705 and 10th in power leg quotient at 419 pounds ... also has 4.95 speed in the 40-

yard dash, the mark ties for fourth best on the team among interior linemen ... played in every game except the N.C. State contest in Raleigh last year ... played guard in every game except the Duke contest when he also worked at tackle ... had his best performance of the season against Virginia when he graded out at 85 percent for 31 plays ... also graded over 75 percent against South Carolina and Kentucky ... played in only one game in 1981, the Wake Forest contest as he served as third-team guard most of the season.

In High School: an outstanding scholar-athlete at Pebblebrook High School ... earned a total of eight letters in four sports; football (two), basketball (one), baseball (two), and track (three) ... named to the



Marietta Daily and Atlanta Journal all-county football squads ... a first-team all-state selection in 1980 as determined by UPI ... named most valuable defensive lineman by his teammates ... was published in Who's Who in American High School Football 1980 and Who's Who in American High School Students/Academics, as well ... 1980 president of his school's Fellowship of Christian Athletes chapter... graduated in approximately the top 20 percent of his high school class ... majoring in engineering technology ... born 5/11/63 in Atlanta, GA.

TIM CHILDERS (See Page 12).

CHARLES DAVID (DAVID) CLAYTON 6-4, 275, Sophomore, OT Lyman, SC 79




At Clemson: Has now made the complete circle from offense to defense and now back to offense ... listed as the second-team right tackle behind Joe Ellis heading into the fall ... started his career at offensive tackle in 1981, when he redshirted due to injury ... injured knee in auto accident senior year of high school ... at the beginning of last season he moved to defensive tackle and played in the Virginia and Duke contests at that position, but was not credited with any tackles ... this past spring he moved back to offense and he is expected to

stay there in 1983 ... valuable lineman because of his experience on both sides of the ball ... biggest offensive lineman on the squad ... also, one of the strongest members of the team, he has bench pressed 420 pounds, the third best figure on the team ... also has the eighth best bench power quotient on the team at 238.14 ... runs the 40 in 5.2 seconds, an improvement by nearly two-tenths of a second over his 1982 time.

In High School: named to the Shrine Bowl, all-state and all-conference teams for 1980 ... all-conference wrestler and trackster as well ... selected by the Greenville Touchdown Club as Area Lineman-of-the-Year 1980-81 ... received the same honor from the Easley Football Jamboree ... named MVP in wrestling for the state 4-A division in 1981 ... helped his Byrnes High School grappling team to the state championship that year ... 1981 upper state champ in the shotput and the discus ... named Senior Athlete-of-the-Year by his classmates ... lettered 10 times while in high school, three in track and four in wrestling ... majoring in financial management ... born 12/27/62 in Spartanburg, SC ... had a 3.0 GPA in the classroom in the second semester of last year.

CRAIG STEPHAN (CRAIG) CRAWFORD 6-2, 210, Sophomore, DE Spring Lake, NC





At Clemson: Might go down in history as having the highest yards per carry figure in Tiger annals ... served as a reserve running back in 1981 and had two carries for 78 yards, one a 72-yard TD vs. Wake Forest ... now that he has moved to defensive end, that 39-yard average might be his final career figure ... the 72-yard run was the 10th longest run from scrimmage in Clemson history ... has gained 20 pounds since coming to Clemson and this bulk should help him in the defensive line ... reserve behind Edgar Pickett and Jeff Wells, two

other former offensive players that have made the switch to defense

... actually played defensive back and wide receiver in high school, so he has had experience at many positions ... played defensive end in the 1983 spring game and had a fumble recovery ... red-shirted the 1982 season and worked in the backfield during practice ... made the switch to defense this past spring ... the third-team fullback heading into the fall of 1982 before the red-shirt decision was made ... ran a 4.71, 40 last spring, sixth fastest among non-backs and receivers on the team.


In High School: credited with 36 solo tackles and 18 assists during his senior campaign ... while competing in just two years of high school he tallied 17 receptions for a total of 504 yards and grabbed 15 interceptions ... his Pine Forest Senior High School team won the conference championship in 1980 ... a two-sport letter winner as a prepster, two in football and one in basketball ... majoring in recreation and park administration ... born 3/23/63 in Fayetteville, NC.

VARSITY	STA	ATISTIC	55	
CD.GS	ΔH	Vde	Ava	Т

Year	GP-GS	Att.	Yds.	Avg.	TD	L
1981	3-0	2	78	39.0	1	72

JEFFREY LANCE (JEFF) CRUCE 6-7, 250, Junior, OT, 1VL Lake City, FL






At Clemson: Reserve offensive tackle last season who will challenge for starting berth this year ... played in every game last season and in three contests he was the only reserve tackle to get into the game ... played right and left tackle during the season ... had his best game grade-wise with an 82 percent figure against N.C. State and had an 80 against Virginia ... saw his most action of the season in the Virginia game ... listed behind Joe Ellis at right tackle coming into this season, but he will make a strong bid for starting nod in fall

workouts ... has had some knee problems since coming to Clemson, he has had scope surgery in April each of the last two years ... had scope on April 26 of 1982 and again this past April 2 ... had knee lock in spring practice of '83 that required the surgery this past spring and he missed the spring game ... has been given a clean bill of health for this year ... red-shirted the 1981 season ... reserve offensive tackle and JV in 1980 ... played in the Wake Forest game of 1980 and was listed as Gary Brown's backup going into the fall of 1981 ... was moved to center when he first came to Clemson, but moved back to tackle soon ... Clemson's tallest football player at 6-7 ... runs the 40 in 5.2 seconds.

In High School: started at tackle for Columbia High School ... named Most Valuable Offensive Lineman in 1979 by the Lake City Reporter ... a member of the All-Gateway Conference Championship team ... played for Coach Bobby Simons, and was captain of the Columbia team ... also lettered in basketball ... majoring in industrial education ... born 4/4/62 in San Antonio, TX.

MISCELLANEOUS RECORDS

MIIOOLL			
Record in Monday Games:	4-5	(.444)	
Tuesday Games:	0-2	(.000)	
Wednesday Games:	5-2	(.714)	
Thursday Games:	56-54-10	(.555)	
Friday Games:	21-20-5	(.511)	
Halloween Games:	12-4-0	(.750)	
Thanksgiving Games:	15-22-4	(.415)	
Big Thursday Games:	32-21-3	(.728)	
(vs. South Carolina @ The State Fair)			




At Clemson: Red-shirted defensive back who will provide depth in the secondary this season ... probably will work at strong safety ... improved his 40 time by a tenth of a second to 4.8 this past spring ... saw action in the Wake Forest game in 1981, the only game he has played in at a secondary position so far in his career.

In High School: Cousin of former Denver Bronco punt returner, Barny Chavous ... named to the 1980 Shrine Bowl team ... the leading tackler in that contest, 12 solos, 7 assists ... named to the

State newspapers in 1980 ... a versatile football player as he also kicked and returned punts for his Aiken Senior High School team ... an all-county and all-state selection in baseball as a first baseman in 1980 and 1981 ... earned seven letters as a prepster, three each in football and baseball and one in basketball ... played his high school football with William Perry ... majoring in administrative management ... born 12/5/62 in Aiken, SC...

WILLIAM HENRY (BILLY) DAVIS 6-4, 195, Senior, FS, 3VL Alexandria, VA

24



At Clemson: Has patiently served as Terry Kinard's backup for three years at free safety ... made countless big plays in that reserve role over the last three years either as a punt returner, special teams player or defensive back ... he is already Clemson's all-time leader in career punt returns with 70 and ranks fourth on the all-time return yardage list with 480 ... needs 300 yards to break Shad Bryant's career record, he should get to at least second place without much trouble ... has been Clemson's leading punt returner the last two sea-

sons, no one has led Clemson in that category for three years in a row since Butch Butler in the early 40s ... had his best game in punt returns last season against Virginia as he returned five boots for 58 yards ... third on the team in interceptions in 1982 with three ... had two thefts against Kentucky and returned them for 20 yards ... played one play against Maryland in regional TV contest and had an interception on Maryland's final offensive play to end the Terps' hopes at a comeback victory ... listed as a reserve free safety coming into this season as he mised the entire spring playing baseball for the Tigers ... will have to re-earn his status in the secondary this fall ... hit .241 with the Clemson baseball team in 31 games last spring with two game-winning RBIs ... had a .974 fielding percentage ... holds onto the ball well in football also, he has had 70 punt returns and another 50 fair catches in his Clemson career ... in the 120 catches he has fumbled the ball only once ... runs the 40 in 4.65 ... his spectacular 47-yard punt return in the 1982 Orange Bowl led to a Tiger field goal and kept the momentum in Clemson's corner ... set an all-time Clemson record for punt returns in a season and finished third in the ACC ... had a great punt return against North Carolina in the regional televised game at Chapel Hill as he broke a return for 42 yards ... played in the secondary in seven of the 12 games and saved his best outing for the South Carolina contest ... with Kinard injured, Davis played the entire second half and made a career high six tackles, all first hits ... also had a pass

broken up in that game ... had two interceptions in 1982, one against Georgia for 21-yard return, second longest runback by a Tiger that season, and one against Wake Forest ... earned a letter as a reserve free safety.

In High School: came to Clemson as a highly recruited rookie from Mount Vernon High School in Virginia ... first-team All-American as chosen by Scholastic Coach Magazine in 1979 ... Player-of-the-Year in Virginia his senior season ... majoring in sociology at Clemson ... born 12/6/61 in Alexandria, VA.

VA	RSIT	Y S	TATI	STI	CS
The State of				O	00

		DEF	ENS	RETURNS							
Year	GP-GS	T	Н	Α	PBU	Int-Yd	PR	Yd	Av	TD	LG
1980	11-0	0	0	0	0	0-0	12	45	3.8	0	11
1981	12-0	12	9	3	1	2-32	34	275	8.1	0	47
1982	11-0	15	9	6	1	3-20	24	160	6.7	0	25
TOTALS	34-0	27	18	9	2	5-52	70	480	6.9	0	47

20

VAR	SITY	BASE	BALL	STATISTICS		
GP	AB	R	H	2B-3B-HR	RBI	Avg.

5-1-0

JOSEPH	TYRONE	(TY)	DAVIS	

12

83

33

6-1, 185, Junior, DB, 1VL

37

.241



Year

1983

At Clemson: Starting cornerback the last nine games of the 1982 season ... he did not have a tackle in the first two games, he came on in the Western Carolina contest and made a careerhigh-tying seven tackles in his first varsity start ... had his first career interception at Virginia ... one of the surprises of the defense last year, he made only one tackle as a freshman in 1980 ... had seven tackles in three games last year, including each of the last two contests ... over the last two games he had 14 tackles, 11 unassisted stops, an intercep-

tion, two passes broken up, two tackles for loss and a quarterback sack ... by far Clemson's most consistent cornerback last season ... had two fumble recoveries, one a pivotal recovery against Maryland ... has the fourth fastest 40-yard time on the team at 4.45 ... red-shirted in 1981 ... has gained 12 pounds since his freshman year by hitting the weights hard and he still has the quickness ... gained valuable experience in 1980 in his initial year at Tigertown ... appeared in nine games in 1980 season at cornerback ... made one tackle and was credited with an assist ... a solid player who has also performed on specialty teams.


In High School: came to Clemson after a fine career at Cedar Shoals High School where he was a teammate of Clemson quarterback Homer Jordan ... set the record at Cedar Shoals for the most interceptions in a single game and in a season ... played for John Waters and lettered all three years he played ... also lettered in basketball three times and earned a monogram in track twice ... majoring in textile technology ... born 11/17/61 in Athens, GA.

VARSITY STATISTICS

Year	GP-GS	Tot	Hits	Ast	TL-Yds	PBU	CF-RF	Int-Yds
1980					0-0			
1982					2-4	4	0-2	2-26
TOTALS	20-9	41	26	15	2-4	4	0-2	2-26

WILLIAM DEVANE (See Page 13).





At Clemson: Second-team free safety heading into the fall practice ... earned letter as a fine special teams player last year ... made nine tackles for the season, six as a special teams player, the third most special teams tackles on the team ... had two tackles apiece against Virginia, Duke and Wake Forest last year ... also caused a fumble against the Deacons in the Mirage Bowl ... played strong safety most of this year, he was moved to free safety this past spring ... one of the finest students on the Clemson team, he had a 3.45 grade point av-


erage in the spring semester of last year ... runs the 40 in 4.70 ... another reason Clemson has one of the deepest free safety positions in the country ... red-shirted 1981 season ... another versatile Tiger player who has successfully made the transition from offense to defense ... switched from wide receiver to strong safety in the spring of 1982 ... worked his way up to second string behind Tim Childers by the end of the spring 1982 ... did not see much action with the varsity in 1980.

In High School: an all-around player at Douglas Byrd High School ... all-conference defensive back his junior year and all-conference as a wide receiver his senior year ... played under present Clemson coach Lawson Holland during his prep career ... lettered three times in football and once in baseball during his three years ... majoring in sociology ... born 1/11/62 in Frankfurt, Germany.

VARSITY STATISTICS

Year	GP-GS	Tot	Hits	Ast	TL-Yds	PBU	CF-RF	Int-Yds
1980					0-0			
1982					0-0			0-0
TOTALS			3		2 2		1-0	0-0

STACEY STAPHON (STACEY) DRIVER 5-8, 175, Sophomore, TB, 1VL Griffin, GA 21



At Clemson: Smallest running back at Clemson since Warren Ratchford, but he will give Clemson a spark at the tail-back slot this year ... one of many young backs in the hunt for the starting tailback position ... appeared in five games a year ago at the tailback position and carried the ball only eight times ... also returned a kickoff for 21 yards last season ... had four carries for eight yards against Western Carolina in his most used game of 1982 season ... had a couple of good carries that were called back because of penalties ... looked

good this spring and is listed as one of the top three tailbacks heading into the fall ... had 10 carries for 30 yards in the JV game at Furman last season ... had three kickoff returns for 112 yards in that game, caught a pass and threw a pass ... injured much of spring practice this year, but he did play in the Spring Game ... runs the 40 in 4.55.


In High School: During his final two seasons as a prep player at Griffin High School in Griffin, GA he rushed for 2567 yards and 40 touchdowns ... a two-time all-state selection ... voted a high school All-American as a senior ... named most valuable player and offensive back as a junior ... a three-sport letterwinner while in high school, football three, track three and basketball one ... his cousin, Willie Jordan,

was an all-state defensive back for Clemson from 1975-1978 ... majoring in administrative management ... born 3/4/64 in Griffin, GA.

VARSITY STATISTICS

Year	GP-GS	TC	Yds	Avg	TD	LG	KOR	Yds	Avg
1982									21.0

KELDRICK A. (K.D.) DUNN 6-3, 215, Junior, TE, 2VL Decatur, GA 81



At Clemson: Swift tight end who improved his blocking ability as the season went along ... ended the year on a solid note as he had a season high three catches for 48 yards and a touchdown against Wake Forest in the Mirage Bowl ... also had a TD catch against Duke ... fourth on the team in catches overall ... will enter this year as the first-team tight end ... ACC offensive Lineman-of-the-Week for this performance against Wake Forest in Tokyo ... had his best blocking day against North Carolina when he graded out at 84 percent ...


made a steady grade improvement in blocking as the season went along ... started nine of the 11 games last season at tight end, he has the speed to be a big receiver if the Tigers wish to go that way ... second fastest non-wide receiver or back on the team in the 40 with a time of 4.65, he has run a 4.61 ... "The most improved player on the squad at the end of spring practice 1982" according to Coach Ford ... had a fine spring game that year, including a 66-yard touchdown catch in which he showed his speed and strength ... starting tight end for the J.V. team in 1981 and he had a 19-yard touchdown in the Georgia J.V. game.

In High School: a three-sport letterman at Gordon High School in football, basketball and track ... named to the 1980 DeKalb County all-star team ... selected most valuable player of his 1979 grid squad ... credited with 61 solo tackles and 57 assists his senior season ... as a discus thrower he helped his track team to a third-place finish in the George State Track Meet ... ranked fifth in the state in the discus ... his basketball team went to the state semifinals in 1981 season ... majoring in administrative management ... born 4/28/63 in Fort Hood, TX.

VARSITY STATISTICS

Year	GP-GS	Rec	Yds	Avg	TD	LG
1981	7-0	0	0	0.0	0	0
1982	11-8	8	64	8.0	2	22
TOTALS	18-8	8	64	8.0	2	22

JOSEPH WALTER (JOE) ELLIS 6-4, 249, Junior, OT, 1VL Toms River, NJ 64



right tackle heading into fall workouts ... suffered a left shoulder injury and missed the entire 1982 season ... also sat out this spring as he had surgery on the shoulder on 3-18-83 ... has been given a clean bill of health for 1983 season and will be counted on to take up the slack vacated by graduation of Bob Mayberry and Brian Butcher ... runs the 40 in 5.2 ... played guard his first two seasons at Clemson, he has bulked up a bit to handle the tackle slot ... played in 10 games as a reserve tackle behind

Lee Nanney in 1981 season ... played well in the Orange Bowl in lim-

ited duty ... saw his most action last season against Wake Forest when he was in on 29 plays and graded out at 93 percent ... had a fine average grade of 74.5 in 1981 season ... graded 100 percent for the five plays he was in during the Kentucky game ... did not start a game that year, he did start one as a freshman...began the Duke game at guard in 1980 ... listed as the second team offensive guard coming into fall practice of 1982.


In High School: named to Gold and Silver lists by the Blue Chip Recruiters Report ... prepped at Toms River High School ... honorable mention prep All-American for the 1979 season ... his brother, William, wrestled at Maryland ... majoring in recreation and park administration ... born 10/6/61 in Toms River, NJ.

MIKE EPPLEY (See Page 14).

JAMES FARR (See Page 16).

ROBERT TERRENCE (TERRENCE) FLAGLER 6-1, 191, Sophomore, TB, 1VL Jacksonville, FL

33



At Clemson: Number-two returning rusher off last year's team ... top running back among the freshmen on last year's team with 120 yards ... used his slashing style to average 4.1 yards a carry, the fourth best figure on the team ... played in nine of the 11 games a year ago, missing only the Georgia and Duke contests ... had his best rushing game of the year against Western Carolina when he had six carries for 43 yards, including a 14-yard run ... had six carries for 29 yards the following week against Kentucky ... suffered a thigh bruise the week

of the Duke game and had to miss the entire contest due to injury ... played, but did not carry the ball from scrimmage in the next three games after the injury ... had five carries for 19 yards against Wake Forest in Tokyo ... listed as a reserve tailback coming into the fall ... had a solid spring, but had some fumble problems ... second leading kickoff returner on the team a year ago with a 27-yard average ... has the breakaway speed and size to be a fine running back for the Tigers ... runs the 40 in 4.65.


In High School: The last prep player to sign with the Tigers for 1982 ... one of the most highly recruited backs in the Southeast ... an All-America choice as a senior at Fernandina Beach High School in Fernandina Beach, FL ... also garnered All-Southeastern, all-state, all-county, all-metro and all-conference honors as well ... in one game during his senior season he rushed for 408 yards and an amazing seven touchdowns ... held the football scoring title as both a junior and senior ... in those last two prep seasons he carried the ball 246 times for 2,969 yards and 31 touchdowns ... a two-sport letterwinner while in high school, three each in football and basketball ... his two brothers were both athletes at Bethune Cookman College in Daytona Beach, FL, one was a basketball player and the other, like Terrence, played football ... averaged over 20 per game on the hardcourt ... majoring in industrial education ... born 9/24/64 in New York, NY.

VARSITY STATISTICS

 Year
 GP-GS
 Att
 Yds
 Avg
 TD
 LG
 KOR Yds
 Avg
 LG

 1982
 9-0
 29
 120
 4.1
 0
 14
 4
 108
 27.0
 34


KENNETH CHARLES (KENNY) FLOWERS 6-0, 190, Freshman, TB Daytona Beach, FL



At Clemson: A good bet to be Clemson's starting tailback in 1983 ... a tight race was held this past spring, but many feel Flowers gives the best combination of speed and strength ... runs the 40 in 4.45, which ties for the fourth fastest time on the team ... a good blocker and smart player who is the best all-around back among the tailbacks ... red-shirted last season at Clemson, so he still has four years of eligibility remaining ... had many solid scrimmages this past spring when he was the leading rusher among the tailbacks.

In High School: Carried the ball 116 times for 777 yards and 13 TD's during the senior campaign at Spruce Creek High School in Daytona Beach, FL ... amassed 78 points, including 10 extra points during his final prep season ... an all-around player in that he also racked up 63 total tackles and six interceptions as a senior ... a three-time MVP and best offensive back selection ... recipient of all-state and all-conference honors as well ... a seven-time letterman, three in football and four in track ... majoring in industrial education ... born 3/14/64 in Daytona Beach, FL.

KEVIN WAYNE (KEVIN) GEMAS 6-1, 215, Junior, LB Plymouth, WI 95



At Clemson: Walk-on linebacker who has earned a place on the varsity ... listed as a third-team linebacker coming into the fall ... red-shirted the 1982 season ... started his Clemson career at middle guard as a 200-pounder ... gained 15 pounds and has retained his agility to become a more effective linebacker ... played in two games in limited action in the 1981 season ... saw extensive action this past spring and made two tackles in the 1983 Spring Game ... will be counted on for reserve linebacker strength this year as it is a


young group of backers ... runs the 40 in 5.15 ... only Donald Igwebuike has come a farther distance to Clemson among the Tiger gridders.

In High School: attended Plymouth Comprehensive High School in Wisconsin where he played for David Beaver his senior season ... an all-conference and all-area selection, he also served as captain of his high school team ... lettered two years in football and two years in basketball ... his high school football team won the state championship ... his father, Wayne, attended Clemson University in the mid-fifties and was a member of the football and baseball teams, but never lettered ... majoring in administrative management at Clemson ... born 7/8/62 in Long Beach, CA.



44





At Clemson: Another challenger for the starting tailback position ... served as a reserve running back in 10 games a year ago ... carried the ball in six of the 10 games he played in ... had his best outing against Duke when he had six carries for 29 yards ... had six carries for 24 yards the week before at Virginia ... picked up 19 yards in three carries against South Carolina in the final home game ... led the team in kickoff returns last year with 172 yards in nine returns, almost a 20-yard average ... one of the quickest backs on the team, he has

been clocked at 4.4 in the 40, the second fastest time on the team, and tied with Kevin Mack for the best time among backs ... participated with Clemson track team this past spring, he was a competitor for Clemson in the ACC meet in the 100 meters...

In High School: Named to both the Adidas and the Prep All-American squads ... voted North Carolina Player-of-the-Year as a senior ... selected to play in the East/West All-Star as well as the Shrine Bowl games ... an all-county selection ... his team won the state 4-A championship last season ... gained over 2,000 yards rushing and 29 TD's last season ... a three-sport letterwinner while in high school, football, basketball and track ... majoring in financial management ... born 12/17/63 in Charlotte, NC.

VARSITY STATISTICS

 Year
 GP-GS
 Att
 Yds Avg
 TD
 LG KOR Yds Avg
 LG


 1982
 10-0
 19
 71
 3.7
 0
 13
 9
 172
 19.1
 32

DALE HATCHER (See Page 17).

BRANT TODD (TODD) HENIFORD 6-3, 205, Freshman Loris, SC 2

At Clemson: One of two quarterbacks who entered Clemson in January of 1983 ... listed as the fourth-team quarterback heading into the fall workouts, he had a good spring ... played for Orange team in the Spring Game and attempted only two passes ... showed the ability to run the option ... strong player as a runner and possesses a strong arm ... In his first year with the Tigers, he still has four seasons of eligibility remaining, as does quarterback classmate Dean Riede.

In High School: Offensive Player-of-the-Year in his area in 1981 ... captain of the football and basketball teams in 1981 ... earned a total of 10 letters in high school, four each in football and baseball, and two in basketball ... another in a long line of Henifords to come to Clemson, his brother Mark played football at Clemson in the seventies and his sister Darra was a cheerleader at Clemson ... completed 90 of 150 passes his senior year of high school for a 60 percent figure with only three interceptions and 12 TDs ... majoring in mathematical sciences at Clemson ... born 3/13/64 in Conway, SC.



JERRY DEAN (DEAN) HERMAN

6-6, 260, Sophomore, DT

Wise, VA


At Clemson: Red-shirted the 1982 season to gain another year of eligibility and to recuperate from a broken arm that forced him to miss spring practice in 1982 ... played this spring at offensive tackle and is listed as a reserve offensive tackle entering the fall of 1983 ... worked on the weights very hard this year and had some of the better strength figures ... had the second best leg strength figure at 720 pounds and the fifth best leg strength power quotient ... an outstanding student, he earned a 3.0 GPA in the classroom in the spring

semester of last year ... listed behind Reid Ingle at left tackle coming into fall practice ... played defense in 1981 as a reserve defensive tackle ... played in two games, the Virginia and Wake Forest contests ... is one of four married players on the team.

In High School: Selected to the All-Southwest Virginia team as a defensive tackle by the Kingsport Times in 1980 ... played in the Virginia All-Star game ... named to the All-Lonesome Pine District football team ... a two-sport letterman at J.J. Kelly High School, four in football and three in basketball ... on the hardcourt he was named to the all-district team two seasons in a row ... participated in the Coal Classic Basketball Tournament two years ago ... a two-time Lonesome Pine District all-tournament selection ... named most valuable player in that tourney ... majoring in industrial education ... born 9/22/62 in San Bernardino, CA.

ALEXANDER (DUKE) HOLLOMAN 6-2, 205, Junior, TB Myrtle Beach, SC

46



At Clemson: Reserve running back who can play both tailback and fullback ... holds down a reserve fullback position coming into this fall ... missed most of the 1982 season as he recovered from an injury ... injured his right shoulder and had surgery on May 3, 1982 ... participated this past spring and played well ... had four carries for 13 yards in the 1983 Spring Game ... did not play in any game last season ... brother of highly recruited Clemson freshman Bo Holloman ... runs the 40 in 4.75 ... reserve tailback in 1981 ... red-shirted due

to knee injury in 1980 ... saw extensive playing time in the romp over Wake Forest as he gained 49 yards in only nine carries and scored his first career touchdown on a three-yard run ... had 11 carries for 63 yards for the season, a fine 5.7 yard average ... his longest run of the season was a 12-yard dash against the Demon Deacons ... had one kickoff return for 19 yards in the Wake Forest game.

In High School: An all-around performer in high school, he played both defensive back and tailback ... rushed for 900 yards as a senior and picked off 17 passes during his prep career ... cousin of former Clemson defensive back Eddie Geathers ... Myrtle Beach High School won the conference title the four years he was there ... majoring in industrial education ... born 12/6/62 in Conway, SC.

VARSITY STATISTICS

	GP-GS	Att	Yds	Avg	TD	LG
1981	4-0	11	63	5.7	1	12






At Clemson: Expected to fight for the starting left tackle position ... a veteran tackle who is in his fifth season at Clemson ... has had to battle injury problems throughout his career ... played in nine of the 11 games last year at tackle ... had his best coaches' film grade against Virginia when he had an 86 percent for his 31 plays of action ... one of the strongest players on the team, he has the second best overall strength figure on the team at 1105 pounds ... bench presses 400 pounds, the fifth best figure on the team ... has a leg strength figure

of 705, the fourth best total on the team ... runs the 40 in 5.4 seconds ... red-shirted 1981, then suffered a knee injury in the spring of 1982, so he did not see much competition in 1981-82 ... was slated to back up Lee Nanney before decision to red-shirt in 1981 ... appeared in nine games in 1980 as a substitute ... saw action in seven games in 1979 as Gary Brown's backup.

In High School: One of the most highly recruited players in the state in 1978 ... named to All-America prep teams of Adidas and Scholastic Coach ... all-state and all-region ... his high school team had a three-year record of 31-4 ... played for Bill Carr at Spartanburg High School ... follows in the footsteps of his father and two uncles who played at Clemson in the 1940s and early 1950s ... father, Billy, lettered in 1954-55-56 and then played seven years of pro ball with Montreal, San Diego, and Boston ... majoring in textile technology ... born 9/12/61 in San Diego, CA.

DONALD IGWEBUIKE 5-9, 172, Junior, PK, 2VL Anambra, Nigeria 18



At Clemson: One of the finest kickoff and long distance field goal men in Clemson history ... has kicked the longest field goal in the ACC the last two seasons, a 52-yarder against Wofford in 1981 and a 55-yarder against N.C. State in 1982 ... converted three of four field goals last year ... injured a hamstring on the boot at N.C. State and it limited his effectiveness at mid-season ... over the last two seasons he has kicked off 114 times (57 each season), and only 54 of them have been returned ... in other words, about half of his kickoffs

have been non-returnable in his Clemson career ... played football and soccer at Clemson last fall, but his soccer play was limited as he appeared in only five games ... up in the air as to whether he will play both sports in 1983 ... played in NCAA soccer tournament and in the National Championship football game in fall of 1981 ... with the return of Bob Paulling, Igwebuike probably will continue his same capacity, but is the best reserve field goal man in the nation ... does not know what it is like to play for a loser, the Clemson football and soccer teams he has been a part of have a combined record of 69-8-4, a winning percentage of 87.6 ... his career high three field goals were the margin of victory in the 1982 Orange Bowl, he hit from 41, 37 and 36 yards ... holds the distinction of being the first athlete in Clemson history to letter for two Top 10 athletic teams in the same season ... leading field goal kicker on the Tigers' number-one ranked football team and starting midfield and sixth leading scorer on Clemson's number-eight

ranked soccer team that fall ... outstanding kickoff man for the Tigers that season; only 28 of his 57 kickoffs were returned and opponents only averaged 18.7 yards per return ... kicked two field goals in a game twice that season, against Georgia and against Virginia ... hit from 39 and 29 yards against the Bulldogs in that important victory ... had four goals and three assists for Clemson's 18-2 soccer team that year ... had his best combined weekend of athletics in the second weekend in October ... on Saturday he kicked two field goals in the football win over Virginia, then the next day scored two goals in a soccer triumph over South Carolina ... the second athlete at Clemson to play both soccer and football at the same time, Obed Ariri was the other player to do it (1979) ... came to Clemson to play soccer, but gave football a try too after Ariri left ... had dreams of playing with two national championship teams in the same season, but the Tiger soccer team was upset in the round of 16 in the NCAA soccer playoffs in 1981 ... majoring in administrative management ... runs a 4.78 in 40-yard dash ... born 12/27/60 in Anambra, Nigeria.


FOO	TAI	1 0	TAT	CTI	00
F00	IAL	L 5	IAI	1511	62

Year	0-20	21-29	30-39	40-49	+ 50	Tot	LK	Xpts	Pts
1981	0-0	2-2	6-7	1-4	1-4	10-17	52	1-1	31
1982			1-1	1-2	1-1	3-4	55	0-0	9
TOTALS	0-0	2-2	7-8	2-6	2-5	13-21	55	1-1	40

SOCCER STATISTICS

Year	GP-GS	Shots	Ast.	Goals
1980	17-16	36	8	2
1981	16-13	21	3	4
1982	5-4	8	1	1
TOTAL	38-33	75	12	7

REID PHILLIP (REID) INGLE 6-6, 260, Junior, OT, 1VL Calhoun, GA 59




At Clemson: Listed as Clemson's starting left offensive tackle heading into fall practice ... served as a top reserve tackle behind Bob Mayberry last season ... played in every game as a reserve behind the NFL draftee ... saw his most action against Duke when he graded out at 85 percent for 30 plays ... one of the most intelligent players on the team, he had a 3.25 GPA in the classroom in the spring semester last year ... had a solid and healthy spring and that is a major reason he has risen to his present status ... runs the 40 in 5.3 ... red-shirted

in the 1981 season ... backup tackle most of the 1982 spring but suffered a knee injury that forced him to miss the spring game ... underwent surgery to correct a chronically dislocated shoulder after the 1980 season was over ... listed third on the depth chart at the end of the 1981 spring ... saw limited action with the varsity in 1980 and played mostly with the junior varsity.

In High School: Played three years at center on the basketball team ... all-state choice in football ... a three-year hurler of the discus for the track team ... majoring in industrial education ... born 9/7/62 in Denver, CO.






At Clemson: Strong, strong safety who will provide reserve depth this season ... red-shirted the 1982 season ... one of the strongest players on the team for his size, he acutally has the best overall power quotient on the team at 703.29, even a better figure than William Perry ... fifth on the team in bench press power quotient and second in leg power quotient ... has moved around the secondary the last couple of years, Don Denning thinks he has found a home in the secondary at strong safety ... appeared briefly with the varsity in 1981, he was

a starter for the JV team that year ... runs the 40 in 4.65.

In High School: Played at Pickens High School for his father, Bill Isaacs ... an all-state, all-area and all-conference choice his senior season ... won four letters in football, three basketball and three in tennis ... his football team won the 1979 Western AAA Conference Championship in 1979 and finished second in the Upstate Championship in 1980 ... also participated in the Shrine Bowl ... his father played football at Appalachian State ... had 138 tackles and 10 interceptions his senior season ... majoring in mathematical sciences at Clemson ... born 6/14/63 in Lenoir, NC.

JOHN (MIKE) JOLLAY 6-2, 200, Freshman, LB Tucker, GA 91




At Clemson: Linebacker who redshirted last season ... will look to gain experience this season as reserve linebacker ... should be one of six linebackers that red-shirted 1982 season who will see time with the Tigers this fall ... had a solid spring and made three tackles in the Spring Game ... runs the 40 in 5.1.

In High School: named to the DeKalb County all-star squad ... for the 1981 season he was selected as the county's Defensive Player-of-the-Year ... voted most valuable player as well as most

valuable defensive back during his senior campaign ... during four weeks of his final prep season he was selected as the DeKalb County Defensive Player-of-the-Week ... had 69 tackles, two interceptions, and two fumble recoveries that season ... a three-sport letterwinner at Shamrock High School in football, wrestling and track ... majoring in secondary education ... born 1/4/64 in Altanta, GA...

KEVIN MACK (See Page 18).

MISCELLANEOUS RE	CORDS	
Visiting Record Against ACC Teams		
at Durham, NC	7-8-0	(.466)
at Atlanta, GA	7-34-2	(.186)
at College Park, MD	7-8-1	(.469)
at Chapel Hill, NC	8-6-1	(.567)
at Raleigh, NC	10-9-0	(.526)
at Charlottesville, VA	9-0-0	(1.000)
at Winston-Salem, NC	10-6-1	(.618)
Overall	58-71-1	(.451)



E. JEFFERSON (JEFF) LYTTON

6-3, 245, Sophomore, OG


Blue Ash, OH

At Clemson: Untility offensive lineman who could play offensive guard or center this season ... played center as a freshman and at practice last year when he red-shirted the season ... moved to offensive guard this past spring and was running at second string much of the time ... listed as third-team offensive guard coming into the season ... saw time at guard and center during this past spring ... did not play in a varsity game as a freshman, but saw action in JV competition ... runs the 40 in 5.03, the third best time among the offensive

guards ... he has run it in 4.95.

In High School: An honorable mention all-state selection as determined by United Press International ... a protege of present University of Notre Dame Head Coach Gerry Faust, he prepped at Cincinnati's Moeller High School ... a member of the 1977, 78 and 1980 high school national championship teams ... earned nine letters as a high school athlete, four each in football and wrestling and one in track ... as a grappler he was rated the number-two heavyweight in the state by the Cincinnati Post in 1981 ... won the league heavyweight title his last season ... set a school record for most pins as a senior ... majoring in industrial education ... born 6/10/63 in Hamilton, OH.

TERENCE BERNARD (TERENCE) MACK 6-3, 200, Freshman, DE Winnsboro, SC



At Clemson: One of the most versatile athletes on the team, he could be the team's next Andy Headen ... spent last year as a red-shirted quarterback, he moved to defensive end this spring ... like Headen he is trying to make the transition from quarterback to defensive end ... played that position in the spring game and made three tackles ... listed as a reserve "bandit end" behind Roy Brown heading into the fall workouts ... also could see some time with the secondary and the special teams ... too good an athlete to keep out of the lineup

... runs the 40 in 4.8, the ninth best figure on the team among the non-backs and receivers.

In High School: named state AAA Back-of-the-Year as a senior, received the same award from the Easley Greenwave Booster Club ... an all-state and an all-conference selection ... named to the 1981 Shrine Bowl team ... voted MVP and Best Defensive Back by his team ... his Winnsboro High School team went to the finals of the state playoffs his last season ... owns school records for most interceptions, most touchdown passes thrown and best passing percentage ... earned six letters as a prepster, three each in football and basketball ... brother, Dwayne, plays basketball at Newberry College ... an administrative management major at Clemson ... born 9/9/64 in Winnsboro, SC.




At Clemson: Red-shirted the 1982 season at Clemson after transferring from the University of Florida where he played for former Clemson coach Charley Pell ... should help Clemson in the offensive line ... worked at offensive tackle most of last spring and will help the Tigers in that area ... also capable of playing defense ... played as a reserve for Florida in 1981 season ... transferred to Clemson in August of 1982 and sat out last year due to the transfer rule ... had a solid spring in the line according to Clemson offensive coaches ... runs the

40 in 5.2

In High School: an all-state choice in Florida for Corky Rogers ... also a starter on district championship team in football and a conference championship team in track ... lettered in football, basketball and track during his career in high school ... majoring in administrative management at Clemson ... born 3/16/62 in Jacksonville, FL.

CARY JOHN (CARY) MASSARO 6-5, 235, Senior, C, 3VL Canonsburg, PA

52



At Clemson: Entering his second season as Clemson's starting center ... second highest graded lineman over the last five games of the season last year ... finished very strong, he was one of the reasons the Clemson offensive line improved so much over the course of the season ... had his best game against North Carolina when he graded at 86 percent ... played 85 percent of the plays in eight of the 11 games last season ... also played well against Virginia when he had an 85 percent grade from the coaches ... started every game with

the exception of the Western Carolina contest last season, he did play as a reserve in that one because of an injury ... when Clemson went on its hot streak offensively at midseason many of the important plays went right over Massaro in the middle of the line ... joins James Farr as the only seniors scheduled to start on the Clemson offensive line this season ... runs the 40 in 5.2 ... second-team center for the Tigers' National Championship team, Massaro learned the tools of the trade behind all-conference center Tony Berryhill ... played in eight games as center in 1981 and got into a couple more with the special teams ... saw his most action against Wake Forest when he took part in 23 plays and graded out at 87 percent, his highest marks of the season ... saw action in 22 plays of the Wofford game ... saw limited action in first three years at Clemson because of knee injuries ... received another year of eligibility because of knee problems in 1979 ... played in one game that year and got into five games in 1980 ... did earn a letter in 1980 before missing the last six games as he strained a knee while sitting on a floor in a dorm during a team meeting in the middle of the 1980 season.

In High School: Played both offense and defense in high school ... played for Tom Olzewski at Canon-McMillan High School ... majoring in industrial education ... born 4/22/61.



Folkston, GA

ELDRIDGE D. (ELDRIDGE) MILTON

6-3, 220, Sophomore, LB, 1VL

At Clemson: Red-shirted linebacker who will challenge for starting berth this season ... listed as second team weak side linebacker behind Keith Williams coming into the fall workouts, he will see much action this year ... covers the pass very well as he is one of the swiftest players on the team ... tied for second among non-backs and receivers on the team in the 40 with a time of 4.65 ... has also played defensive end in his career and could see action at that position in certain situations this season ... starting linebacker for the White team in the

Spring Game this year and had four tackles ... one of many young linebackers who must have a solid year for the Tiger defense to be successful ... got into six games in 1981 and made three tackles ... In High School: A solid two-way performer in high school who was instrumental in guiding his Charlton County High School team to a number-two finish in the Georgia State Championships. . .named Most Valuable Player, Best Back and Best Defensive Lineman by the Charlton County Herald. . .a three-sport letterman while in high school, four in football, two in basketball and two in track ... majoring in industrial education ... born 12/8/62 in Folkston, GA.

ASHLEY THURMAN (ASHLEY) McLAMB 6-4, 225, Sophomore, TE Little River, SC

86



At Clemson: Walk-on tight end who moved to third-team status at the end of last spring ... dressed for every home game a year ago and got into two contests, but did not have a pass thrown his way ... made the travel roster by season's end ... a solid blocker who will be a threat to a pass receiver ... should see action in double tight-end situations this season.

In High School: Named an all-area performer during his career at North Myrtle Beach High School where he played with Clemson teammate Randy

Vereen ... lettered two years in football and three seasons in basket-ball ... majoring in management at Clemson ... born 11/5/62 in Little River, SC, he will celebrate his 21st birthday this year the day Clemson plays North Carolina.

CU vs. Ranked Teams Since 1978 (9-4)							
Date	Opponent	Rank	Site	W-L	Score		
11-18-78	Maryland	11	Α	W	28-24		
12-30-78	Ohio State	20	N	W	17-15		
11-3-79	Wake Forest	14	Н	W	31-0		
11-24-79	South Carolina	19	Α	L	9-13		
12-31-79	Baylor	19	N	L	18-24		
11-8-80	North Carolina	14	Н	L	19-24		
11-22-80	South Carolina	14	Н	W	27-6		
9-19-81	Georgia	4	Н	W	13-3		
11-7-81	North Carolina	8	Α	W	10-8		
1-1-82	Nebraska	4	N	W	22-15		
9-6-82	Georgia	7	Α	L	7-13		
11-6-82	North Carolina	18	Н	W	16-13		
11-13-82	Maryland	16	Α	W	24-22		





At Clemson: Football — Two-sport athlete at Clemson, who has played three different positions and started at two spots in his football career ... played safety and cornerback his first two seasons, wide receiver for most of last year, and will go back to cornerback this season ... played in all 11 games last season, one at cornerback and 10 at wide receiver ... had his only start against Duke ... a deep threat last year because of his speed, he is the fastest player on the Clemson team with a 4.35 in the 40 ... caught two bombs a year ago, a 33-

yarder for a touchdown at Virginia and a 35-yarder against Duke in Memorial Stadium the very next week ... also caught one pass each against Kentucky and Maryland ... more at home in the secondary, the position he played against Georgia in the opener last year ... made two tackles as a reserve in the nationally televised opener ... moved to the secondary this past spring on the depth chart, but he did not work with the Tigers this past spring because of his competition with the Tiger track team ... a reserve defensive back on Clemson's 1981 team, he will always be remembered for his blocked punt against South Carolina that swayed the mementum of the game ... named State Defensive Back-of-the-Week for his efforts against the Gamecocks ... also had big interception in the endzone in the Georgia game on the Bulldogs' last offensive series ... had a season high five tackles in that game and graded out at 99 percent for his 28 plays ... that is still his career high for tackles in a game ... saw his most action against Duke that year with 30 plays ... played in eight of the 11 games in the secondary in his rookie season ... also returned kickoffs that year ... had six returns for 115 yards, second best figure on the team ... actually started two games his rookie year, the Maryland and South Carolina games ... played cornerback behind Anthony Rose that year ... only active player on the Clemson team who has intercepted a pass, blocked a punt, returned a punt, returned a kickoff, caught a pass and recorded a tackle for loss.

Track – had an injury-plagued junior season in track ... pulled a hamstring early in the season that stayed with him the whole spring ... pulled it again in the ACC championships held at Clemson, he finished seventh in the 100 and pulled up in the 200 ... did regroup to run anchor leg on 4x100 relay team that finished second in the conference and qualified for the NCAA meet in Houston ... has now run in the NCAA meet the last two seasons ... ran the anchor leg as a sophomore on that same 4x100 relay team that won the ACC title ... all-conference in track as a sophomore, he was second in the championships in the 100 (10.41) and the 200 (21.13) ... has two more seasons of track eligibility remaining.

In High School: played at Chase High with his brother, former Clemson running back Chuck McSwain ... played defensive back and wide receiver for John Keeter in high school ... majoring in industrial education at Clemson ... born 1/28/62 in Caroleen, NC.

		CONTRACTOR OF THE PARTY OF THE
		COTION
VADCITY	SIAI	
VARSITY	SIAI	131100

					SIAIIS				
Year	GP-GS	Tot	Hits	Ast	TL-Yds	PBU	Int-Yds	KOR-Yds	BK
1980	8-2		13	3		1	0-0	6-115	0
1981	12-0	26	20	6	1-1	1	1-0	0-0	1
1982	11-1				0-0	1	0-0	0-0	0
TOTAL	31-3		34		1-1	3	1-0	6-115	1
Note: Als				10000000	70 yards	s and	one pun	t return for	28

At Clemson: A third freshman on this year's roster who entered Clemson in January of 1983 ... Dean Riede and Todd Heniford are the other two ... listed as the third-team center coming into this fall's workouts ... had a solid spring practice and will challenge Dale Swing for time as the reserve center this year ...

In High School: An all-state and all-conference center at T.L. Hanna High School in nearby Anderson, SC ... the most valuable lineman for his Hanna High team in 1981 ... earned two letters in football and three in track during his prep career ... his track team won the state championship in 1980 and 1981 ... played football for Jim Fraser in high school ... had 95 tackles his senior season and was named Anderson Independent Lineman-of-the-Week during his senior season for his performance against Westside ... majoring in administrative management ... born 1/8/64 in Anderson, SC.

ANTHONY JAMES (ANTHONY) PARETE 6-0, 190, Junior, OB, 2VL Jacksonville, FL

17



JAMES ERIC (ERIC) NIX

6-4, 245, Freshman, C

Anderson, SC

At Clemson: Will challenge Mike Eppley for the starting quarterback position this fall ... Clemson's number-three QB last year but he saw an awful lot of action, probably more than any third-stringer in Clemson history ... hit 67 percent of his passes in the five games he saw action in at quarterback ... had his best game against Duke when he hit 3-3 passes for 83 yards and two touchdowns ... actually threw more TD passes than ACC MVP Ben Bennett in that game ... hit 2-4 for 38 yards against Kentucky, and was 1-2 for 20 yards

against South Carolina ... also served as the holder on extra points and field goals so he got into every game last year ... the top quarterback in drills this past spring as Eppley sat out to recover from surgery ... an excellent student, like Eppley he had over a 3.0 in the spring semester last year ... runs the 40 in 4.7, the best time among quarterbacks on the team ... also an excellent runner with the option, he might be the best all-around QB on the Clemson team ... number-three quarterback in 1981 ... had a fine spring practice of 1982 and quarterbacked the Orange to a 16-14 victory over the White ... participated in every game as the holder for Donald Igwebuike and Bob Paulling in 1981 ... played quarterback in 3 games, as he played in the closing stages against Kentucky, USC and Wake Forest ... had two carries for 13 yards against Wake Forest ... sat out the 1980 season with a broken hip ... suffered the injury in a preseason scrimmage that fall and was shelved for the season ... came back to have a good spring practice in 1981 ... held the third-team spot all season.

In High School: a Centenary High School All-American during his final campaign as a prepster ... voted Most Valuable Defensive Back in 1977 and Most Valuable Offensive Player his junior and senior seasons ... his father, Joe, received a football scholarship from Purdue ... Anthony lettered in football three years and baseball four years during his high school career ... majoring in industrial education ... born 2/21/62 in Jacksonville, FL.


VARSITY STATISTICS

	V /	411011						
Year	GP-GS	Att	Com	Int	Yds	Pct	TD	LG
	12-0	0	0	0	0	.000	0	0
1981					141	.667		42
1982	11-0	9	6	0				
TOTALS	23-0	9	6	0	141	.667	2	42



		RUSHII	TOTAL OFFENSE					
Year	Att	Yds	Avg	TD	LG	Plays	Yds	Yds/Game
1981	5	7	1.2	0	7	5	7	0.5
1982	7	29	4.1	1	14	17	170	17.0
TOTALS	12	36	3.0	1	14	22	177	7.6

ROBERT JEFFREY (JEFF) PARKER 6-3, 180, Sophomore, QB Gordo, AL 10



At Clemson: Red-shirted the 1982 season because of a knee injury ... suffered the injury in August of 1982 preparing for the season and had right knee operation on August 30, 1982 ... had light work this past spring, but did not have any major contact ... JV quarterback in the fall of 1982 ... missed most of spring of 1982 with a back injury so he has not had a healthy stay at Clemson so far ... played in the Georgia JV game of 1981 and hit 7-13 passes for 154 yards, including a 74-yard bomb to Richard Butler ... fourth-string quarterback for the

1981 team ... runs the 40 in 5.2, that time during last spring when he was still recuperating from the knee injury.

In High School: Selected area most valuable player and best offensive player in 1980 by the Tuscaloosa News ... an honorable mention All-American ... three-sport letterman at Gordo High School, three each in football and basketball, and two in baseball ... during his final campaign on the gridiron he rushed for 1000 yards and 14 touchdowns ... in the passing department he racked up 15 touchdowns for approximately 1000 yards ... as a senior, he captained the high school basketball team and was named most valuable player of the squad two years in a row ... majoring in engineering technology ... born 12/8/62 in Tuscaloosa, AL.

BOB PAULLING (See Page 19). WILLIAM PERRY (See Page 20). EDGAR PICKETT (See Page 21).

REGINALD LECARNO (REGGIE) PLEASANT 5-10, 175, Junior, CB, 1VL Pinewood, SC

29



At Clemson: made a swift rise from prep team to starter status last year ... started the last six games at cornerback and is slated to be a frontline player in the secondary this season ... moved into the starting lineup in the Duke game after Ronald Watson had been injured at Virginia ... had a tackle for a seven-yard loss on a Ben Bennett screen pass that helped stop a Duke drive and give Clemson momentum ... had a season-high six tackles, an interception and a fumble recovery in the win at Maryland for his best all-around effort of the sea-

son ... had a 107 grade from the coaches for that game ... had at least four tackles in seven of the last eight games a year ago ... had two pass deflections at N.C. State ... solid player against the run and a sticky pass defender ... runs the 40 in 4.50 which tied for the seventh best figure on the team ... played exclusively for the JV team in 1981

and was a third-team left corner coming into last season ... he leapfrogged all the way to the first team by midseason ... had an interception against Georgia in a JV game in 1980...


In High School: Played for James Gist at Furman High School in Sumter, SC ... a three-sport letterwinner ... won four letters in football and basketball, three in track ... made the all-conference and all-area teams in football his senior year ... won the best back award both his junior and senior years ... chosen as the most valuable all-around player his senior campaign ... majoring in engineering technology ... born 5/2/62 in Sumter, SC.

VARSITY STATISTICS

Year	GP-GS	Tot	Hits	Ast	TL-Yds	PBU	CF-RF	Int-Yds
1981	3-0	0	0	0	0-0	0	0-0	0-0
1982	11-6	35	22	13	1-7	3	0-1	1-1
TOTALS	14-6	35	22	13	1-7	3	0-1	1-1

RODNEY GILLISON (ROD) QUICK 6-3, 210, Freshman, FB Charleston, SC

36




At Clemson: One of 14 red-shirted signees from the class of '82, he still has four years to play with the Tigers ... will give reserve strength at the fullback position this season ... played in the Spring Game with the White team ... runs the 40 in 4.75, one of the faster times on the team for a player his size.

In High School: Named to the all-state, all-area and all-conference teams in both football and basketball ... his basketball team was the state runnerup in 1982 ... as a free safety in his sophomore season he once gained 201 yards

in 16 carries and had two TD's ... that same game he also had nine receptions ... during his final prep season as a tailback he gained 1,025 yards and scored 11 TD's ... a four-sport letterwinner at North Charleston High School; track (4), football and basketball, (3 each) and baseball, (1) ... majoring in industrial education ... born 7/6/64 in Charleston, SC.

BRIAN JOHN (BRIAN) RABER 6-4, 220, Freshman, LB Dahlonega, GA

93




At Clemson: Reserve linebacker who also serves as heavyweight on the Clemson wrestling team ... red-shirted the grid sport last year, but participated with the wrestlers ... listed as a third-team weakside linebacker coming into the fall ... had a 6-5 wrestling record for Clemson, 2-0 in the ACC ... had three pins, including one that took only 37 seconds, one of the fastest in Clemson history ... runs the 40 in 4.90.

In High School: Selected to the Georgia All-State Football Squad in 1981 ... named Most Valuable Player in both

1980 and 1981 ... he set the fastest pin record (:06) in the state in 1981 ... a two-time MVP on the grappling mat ... named Outstanding Wrestler in the 1982 Southeast Regional Freestyle Tournament ... selected as the Georgia Class AA Wrestler for 1982 ... during his last two wrestling seasons at Lumpkin County High School his squad captured the number-one and number-two spots in the state championship respectively ... president of his senior class ... majoring in financial management ... born 9/14/63 in Lewisburg, PA.





At Clemson: Most experienced of the freshmen linemen from last year's team ... played more plays than any other freshman on the team a year ago and earned a letter as a backup guard behind Brian Butcher ... should challenge Andy Cheatham for the starting right guard position this year ... graded out at 87 percent against Virginia and was named ACC Rookie-of-the-Week for his performance as Clemson gained over 400 yards on the ground ... saw action in 10 of the 11 games a year ago and averaged 10 plays per game with a high of

35 against Virginia ... should be one of Clemson's top offensive linemen before he is finished ... runs the 40 in 4.92, one of the top offensive linemen figures on the team ... came to Clemson as a center...

In High School: Named to several all-star teams including Centenary Prep All-America, CSRA All-Stars, National High School Athletic Coaches Association (honorable mention), and all-state ... voted best lineman in 1980 ... a two-sport letterwinner, four in football and one in track ... majoring in industrial education at Clemson ... born 8/17/64 in Thomson, GA.


DEAN JEFFREY (DEAN) RIEDE 6-6, 225, Freshman, QB Newnan, GA

25

At Clemson: Entered Clemson in January of 1983 as a quarterback ... had a solid spring workout and is listed as the third-team quarterback heading into the fall sessions ... worked for the White team in the Spring Game and had a solid performance ... hit on two passes for 21 yards through the air and quarterbacked about eight series overall ... would be tallest quarterback in Clemson history if he makes it with the Tigers ... handles the ball well for his size and has a good arm ...

In High School: Had an impressive career at Newnan High School in Georgia where he played for Max Bass ... graduated in spring of 1982 and sat out the first semester at home ... played four years of football and one season of track at Newnan High ... has a brother, Brian, who is a student trainer for the football team at Georgia Tech ... majoring in administrative management at Clemson ... born 7/25/64 in Cincinnati, Ohio.

EDWIN RAYNARD (CHUCKIE) RICHARDSON 6-3, 225, Junior, LB, 2VL Thomasville, NC 56



At Clemson: The old man of the linebacking corps even though he is only a junior ... only one of the top six linebackers listed entering the fall who has played in a game at linebacker for Clemson ... finished the 1982 season very strong, he led Clemson in tackles against Wake Forest in the Mirage Bowl with 10 ... also had two passes broken up and a caused fumble in his best game as a Clemson Tiger ... got his chance when both Johnny Rembert and Otis Lindsey went down with injuries ... had seven tackles at Virginia with a

caused fumble, a pass deflection and a tackle for loss ... had six stops


apiece against Duke and Maryland ... had 21 of his 40 tackles for the season over the last three games ... came on strong when he got a chance to play, he should continue to get the chance this fall ... will battle freshman Henry Walls for starting berth at the strongside linebacker slot ... runs the 40 in 4.98 ... started at linebacker for Orange team and made three tackles in the 1981 spring game ... second-team linebacker most of 1980 year who lettered and was a valuable member of the special teams ... had 11 tackles for the season, including a season high of three against South Carolina ... played 17 plays against Rice, his most action of the season ... participated in nine of the 11 games, the only contests he missed were against North Carolina State and North Carolina ... had an emergency appendectemy his freshman year.

In High School: A member of Coach Allen Brown's undefeated Thomasville High School team of 1979 ... named to the East/West All-Star team his senior season ... started at linebacker for three years in high school and his teams were 29-4 during this time ... lettered three years each in football and track ... majoring in industrial education ... born 11/9/61 in Thomasville, NC.

VARSITY STATISTICS

Year	GP-GS	Tot	Hits	Ast	TL-Yds	PBU	CF-RF	Sks-Yds
1980	9-0	11	5	6	0-0	0	0-0	0-0
1982								1-2
TOTALS						4	2-0	1-2

JAMES THOMAS (JIM) RIGGS 6-5, 235, Freshman, TE Laurinburg, NC 82




At Clemson: One of the finest all-around young players on the team, Danny Ford will find a place for this freshman to see action ... came to Clemson as a defensive end and worked there while red-shirting last year ... worked at the "bandit end" some this spring, then moved to tight end the last half of the spring and looked solid ... the leading receiver in the Spring Game ... should battle K.D. Dunn for the starting tight end position ... quick for his size and position, he runs the 40 in 4.65, tied for the second-best figure on the team

among non-backs and non-receivers ... regarded as one of the most talented of the freshman red-shirts from last season...

In High School: Recipient of Adidas and Carnation All-America honors ... also named to all-state, all-region and all-conference teams ... selected to play in both the Shrine and East-West All-Star games ... accumulated 84 tackles and 26 sacks during his senior season at Scotland High School in Laurinburg, NC ... a two-time football letterman ... majoring in administrative management ... born 9/29/63 in Fort Knox, KY.

Clemson In Orange Pants (8-0)

Date	Site	W-L	Score	Opponent
11-22-80	Н	W	27-6	South Carolina
9-19-81	Н	W	13-3	Georgia
11-14-81	Н	W	21-7	Maryland
1- 1-82	N1	W	22-15	Nebraska
10- 2-82	Н	W	24-6	Kentucky
11- 6-82	Н	W	16-13	North Carolina
11-20-82	Н	W	24-6	South Carolina
11-27-82	N2	W	21-17	Wake Forest
N1 - Orange	Bowl, Mia	mi, FL		
N2 - Mirage				



At Clemson: Clemson's best lineman in the N.C. State game last year ... had a career high 10 tackles, two for losses, a quarterback sack and a fumble recovery in the important ACC win in Raleigh last year ... got off to a slow start a year ago as he worked his way back into the lineup after taking a year off because of knee surgery ... made 31 of his 42 tackles last year over the last five games of the season ... had 24 over a three-game period (N.C. State, North Carolina and Maryland) ... had sacks against Western Carolina, N.C. State and South


Carolina ... batted away three passes last year, high among Clemson defensive linemen ... slated to start at left defensive tackle heading into the fall workouts ... has the seventh best overall strength figure on the team at 1050 and can bench press 385 pounds ... in his fifth season at Clemson, he played along side Jim Stuckey in some situations as a freshman ... runs the 40 in 4.95, one of the best times for defensive linemen on the team ... started against Maryland and North Carolina last season, and played in every game ... red-shirted 1981 season because of knee injury that required surgery ... was challenging for starting slot before injury ... played middle guard most of 1980 but moved back to tackle, the position he played as a freshman, for 1982 season ... started off and on in 1980, he started five games at middle guard overall ... split time in the middle with Charlie Bauman, but by the end of the season, Robinson was playing the most ... averaged over 50 plays per game over the last four contests of the season ... also averaged six tackles per contest over the last four games of the season ... had a high of nine tackles against Maryland, his last starting assignment of the season ... had three contests in which he had seven tackles (Duke, N. Carolina, and S. Carolina) ... had his best all-around game against the Blue Devils when he had seven stops, including two for minus yardage, and one pass broken up ... played almost the entire Wake Forest game when he was in on 74 plays ... played as a reserve tackle on the 1979 team, but did get into all 12 games ... had seven tackles as a freshman, but three were for losses...

In High School: Came to Clemson after an outstanding career at St. John's High under Head Coach Robert Biggerstaff ... played in the North-South All-Star game after his senior year ... all-area and Lineman-of-the-Year by the Palmetto Touchdown Club his final season ... all-conference three straight years ... state champion heavyweight wrestler as a senior and runnerup as a junior ... earned 10 letters in high school in four sports ... majoring in industrial education ... nicknamed "Sugar Bear" or "J.R." by his teammates ... born 3/7/60 in Charleston, SC.

VARSITY STATISTICS

Year	GP-GS	Tot	Hits	Ast	TL-Yds	PBU	CF-RF	Sks-Yds
1979	12-0	7	5	2	3-15	0	0-0	1-6
1980	11-5	47	33	14	5-23	2	0-0	2-12
1982	11-2	42	28	14	4-22	3	0-2	3-20
TOTALS	34-7	96	66	30	12-60	5	0-2	6-38

•	RING QUARTERS	SISCO	IS' HIGHE	PPONEN	0
D	Site, Opp., Score	4th Q	3rd Q	2nd Q	1st Q
11/9	a-Tulane (13-54)		28		
11/18	a-N.C. State (17-42)			28	
10/9	a-Miami (F.) (7-39)	26			
11/1	a-W. Forest (35-33)	26			
11/20	a-GA Tech (6-41)				25
10/11	a-Auburn (0-51)			23	
11/15	a-N. Carolina (15-32)			22	



6-5, 240, Freshman, OT

Candler, NC

CHARLES DAVID (CHUCK) SANFORD, JR.


At Clemson: Red-shirted offensive tackle who will challenge for reserve action this season ... one of 14 signees who sat out the year ... came to Clemson as a guard or tackle and is capable of playing either position ... runs the 40 in 5.15.

In High School: An honorable mention Adidas All-American ... named to the All-Western North Carolina, all-county and all-conference teams ... selected as Lineman-of-the-Year for Buncombe County ... the only person to make all-conference on both offense and de-

fense in 1981 ... as a prepster at Enka High School (NC), he lettered in two sports, football and track ... majoring in industrial education ... born 4/16/64 in Asheville, NC.

JIM SCOTT (See Page 22).

JODY ADDISON (JODY) SEASE 6-3, 240, Sophomore, OG Salem, VA 77




At Clemson: Starting offensive guard for the JV team last year, he did not get into a varsity contest ... listed as a third-team offensive guard behind Andy Cheatham and Steve Reese coming into the fall ... showed some promise in the spring at guard, he had a busy spring as he also put the shot for the Clemson track team ... nearly earned some points for the Tigers in the ACC meet, he came in seventh with a throw of 51' 53/4" ... runs the 40 in 5.25...

In High School: Named to numerous all-star teams including, All-Metro Foot-

ball, Adidas honorable mention and offensive Lineman-of-the-Year for 1981 by the **Salem Times Register** ... captured the state AAA shotput championship .. holds school record in both the shotput (61'31/4") and the discus (157'4") ... named 1981 Metro field event Performer-of-the-Year ... earned three letters each in football and track ... father, Tom, played football at Clemson from 1954-57 ... majoring in administrative management ... born 1/3/64 in Clinton, SC.

1st Q	2nd Q	3rd Q	4th Q	Site, Opp., Score	Date
	35			h-Wake Forest (82-24)	10/31/8
	28			h-Presbyterian (55-0)	9/23/50
		28		a-Boston Co. (35-14)	11/11/50
			28	h-Auburn (34-0)	11/24/5
			28	h-Furman (42-14)	11/26/6
	27			h-Presbyterian (76-0)	9/22/4
		27		a-Virginia (47-0)	9/26/5
			27	h-Duke (39-22)	10/19/5
		26		h-Presbyterian (76-0)	9/22/4
26				h-Presbyterian (53-13)	9/20/5
		26		h-The Citadel (59-0)	11/27/5






At Clemson: Clemson's other starting strong safety ... started three games at that position in 1982, but he and Tim Childers virtually split the time for the season ... started only one game in 1981, but had only three less tackles and only one less pass deflection than Tim Childers, the first-team safety ... got a starting nod against Duke in 1981 when Childers was sidelined with an injury ... played in 11 games, missing only the N.C. State contest due to the flu ... had his best game of the year against Virginia when he had five unassisted

tackles, two tackles for loss of 14 yards, one of which was a sack for 11 yards, and an interception that he returned for eight yards ... got a coaches grade of 110 percent for his efforts against the Wahoos ... got a grade of 95 against Kentucky and 90 versus the Deacons ... recovered a fumble against Georgia ... started his career with a mid-air recovery of a Rice fumble and he returned it eight yards ... saw most of his action in 1980 against Virginia Tech when he went in for Anthony Rose, who had been injured ... Suttle was in on 56 plays that game and had three tackles, including one for loss ... played in all 11 games in 1980 to earn a letter his rookie season.

In High School: An honorable mention All-American at Lafayette High School. . .a first-team all-state choice. . .member of the 1979 state championship track team. . .lettered three times each in basket-ball and track, but only two years in football. . .has a brother who played for Tennessee. . . majoring in industrial education ...born 2/3/62 in Lafayette, GA.

Varsity Statistics												
Year	GP-GS	Tot	Hits	Ast	TL-Yds	PBU	Sks-Yds	Int-Yds				
1980	11-0	9	7	2		0	0-0	1-4				
1981	11-1	38	31	7	2-14	4	1-11	1-8				
1982	11-3	36	27	9	3-20	5	0-0	0-0				
TOTALS		83	65	18	6-37	9	1-11	2-12				

JOSEPH WILLIAM (JOE) SWINFORD 6-0, 209, Junior, DE Bishopville, SC 90



At Clemson: Red-shirted defensive end who is listed as the second-team bandit end coming into the fall ... worked at that position last spring extensively and looked good ... backup to Roy Brown coming into the fall ... transferred to Clemson from Lees-McRae Junior College where he spent the 1980 and 1981 seasons ... has two years left at Clemson ... played at Lees-McRae for Clyde Campbell.

In High School: all-conference gridder for two seasons at York High School for Head Coach Jerry Lewis ... all-confer-

ence one season as a defensive end and one season as a running back ... also named MVP of his football team as a senior ... earned eight letters in high school, three in football, four in baseball and one in wrestling ... majoring in administrative management at Clemson ... born 11/23/61.



6-4, 240, Junior, C, 1VL

Lexington, NC

ROY DALE (DALE) SWING, JR.

At Clemson: Backup center who played in every game last year and started the Western Carolina contest ... played considerable time against Boston College as a reserve when Massaro went out with an injury ... graded at 80 percent for his work against Western Carolina as he was in on 55 plays, the most action of his career ... one of the strongest players on the team, he can bench press 410 pounds, fourth best figure on the team ... also fourth in overall strength and third in power quotient ... again listed as Massaro's backup com-

ing into the season, he will see a lot of action because of his experience ... runs the 40 in 5.15 ... did a fine job in 1982 Spring Game, Coach Ford cited his fine play against William Perry in the Orange-White game during his postgame press conference ... saw his only action in the Wake Forest game in 1981.

In High School: a 1980 Associated Press All-State selection ... named to the all-county and All-Central Carolina Conference teams as well ... recipient of the Lexington Dispatch Athlete-of-the-Week award ... selected as most valuable blocker by his Central Davidson Senior High School teammates his last season ... co-captained the team during his senior year ... a three-sport letterman as a prepster, football (two), track (two), and wrestling (one) ... majoring in industrial management ... born 11/23/62 in Lexington, NC.

GUY MORRELL (GUY) VARN 5-11, 175, Senior, DB Martinsville, VA 13



At Clemson: Walk-on who has become an important member of the special teams ... second member of this family to help Clemson, his brother, Rex, was an all-conference gridder for the Tigers in the late seventies ... his grandfather, however, was Rex Enright, a former coach at South Carolina ... played in eight games a year ago and had three tackles on special teams, two of which came against Virginia when he saw action in the secondary in addition to the special teams ... made the most of his time in front of the hometown fans

... listed as a reserve free safety coming into this season behind Ronald Watson and Billy Davis, but will make his biggest contributions on the special teams ... runs the 40 in 4.8 ... in his fourth season on the team ...

In High School: an All-Piedmont selection in football and baseball at Martinsville High School under Dick Hensley ... played at the same high school as his brother ... won three letters in football and four in baseball ... his football team won one conference title during his career ... majoring in industrial management at Clemson ... born 9/25/61 in Seaford, Delaware.






At Clemson: Sparkplug all-purpose performer who played both offense and defense last year ... played defense with the varsity as a cornerback and offense as a tailback and kick-returner ... will play cornerback with the Tigers this year and is listed as a third-team right corner coming into the fall ... played in two games last season as a reserve cornerback with the varsity, the second leading rusher for the JV as a tailback ... had a big thrill when he went 93 yards with a kickoff return in the JV game at Furman ... had 10 carries for 31 yards in

that game ... runs the 40 in 4.7 ... one of the stronger players on the team for his size, he has third best bench power quotient on the team at 251.74 ... reserve running back who led Tigers in rushing with 46 yards in seven carries in the Georgia JV game in 1981 ... got into three games at tailback with 1981 varsity and had six carries for 26 yards, all against Wake Forest ... had a long run of eight yards in that contest. In High School: An all-state, all-conference and all-area choice at North Myrtle Beach High under Harold Dunlop ... named the team's most valuable player his senior season ... also starred on the track team for three years ... majoring in administrative management ... born 6/14/63 in Germany, as his father was in the Air Force.


HENRY JEROD (HENRY) WALLS 6-2, 205, Freshman, LB Southmont, NC 55



At Clemson: Cousin of Clemson defensive end, Edgar Pickett, and high school teammate of center, Dale Swing ... Battled the entire spring with Eldridge Milton for the starting strongside linebacker slot, he appears to have won the job entering the fall practice ... one of the quicker and more aggressive young linebackers Clemson has had in recent years, he and Keith Williams could be a nice duo for the next four years ... the leading tackler for both teams in last spring's Orange & White game with 11 tackles ... also recovered a fumble in

that game ... red-shirted last season at Clemson, he would have wasted a year playing behind Rembert, Triplett and Lindsey .. runs the 40 in 4.85.

In High School: led his Central Davidson squad in rushing yardage with 1,100 ... led county in tackles (first hits) with 159 ... an honorable mention Prep and Adidas All-American ... a two-time all-conference selection ... named to the all-county team as a senior ... selected to play in the East/West Shrine Bowl ... voted MVP in both football and basketball by his team ... paced both the school and the county in scoring in basketball and football ... earned a total of eleven letters while in high school, four each in football and track and three in basketball ... nicknamed Herky in high school and E.T. at Clemson ... majoring in industrial education ... born 2/13/64 in Lexington, NC...



JOHN TATUM (JOHN) WATSON


6-4, 253, Sophomore, OT

Bamberg, SC

At Clemson: Top returning student among the football players last semester, he earned a 4.0 in the classroom, and was a dean's list student for the year ... played in four games as a reserve tackle last year, but he did not earn a letter ... will serve as a reserve offensive tackle this year, he came to Clemson as a defensive lineman, but moved to offense when he arrived at Clemson; ... he and Steve Reese were only offensive linemen among the signees not to red-shirt this past season ... runs the 40 in 5.15...

In High School: Named to the North-South All-Star squad for 1982 ... an all-state, all-conference and all-area selection ... named to the All-Low Country team by the Charleston News & Courier ... during his final prep grid season he racked up 95 solo tackles and 21 assists and was named most valuable defensive lineman by his team ... a three-year starter for Coach Leon Maxwell at Bamberg-Erhardt High School ... earned several letters while in high school, four in football, two in track, and one in tennis ... father, Michael, was a swimmer for the Tigers in 1949 and uncle John Tandy, played football for North Carolina from 1946-48 ... majoring in industrial education ... born 7/18/64 in Bamberg, SC.

RONALD STEVE (RONALD) WATSON 5-11, 175, Junior, FS, 2VL Jefferson, GA 31



At Clemson: Slated as Terry Kinard's replacement at free safety heading into the fall, he will have to fight off challenge of Billy Davis to hold the slot ... will hold it based on his spring performance, he was named the top defensive player of the spring by the coaches ... made the move to safety this past spring after playing cornerback last season ... started the first five games of the year at cornerback before his playing time was cut short by a knee injury that required surgery ... injured in the first half at Virginia and had scope surgery on his left

knee on October 12, 1982 ... made a swift recovery and was back playing in four weeks ... missed three games with the injury ... had three tackles against Georgia in his first career start on national television, including a tackle for loss ... had a season high four stops against Boston College ... solid all-around athlete who might be even better as a free safety ... ran the 40 in 4.65 last spring, he has run a 4.55 ... most improved player on defense on the Clemson team according to Coach Ford at the end of 1982 spring practice ... had an interception and a couple of pass deflections in the 1982 Spring Game ... played safety as a freshman ... played against Kentucky, Virginia and Wake Forest in 1981.


In High School: An all-state running back on Coach Jim Stoudmire's Jefferson High School team ... captained his grid squad as both a junior and a senior ... rushed for over 3000 yards during his prep career ... credited with over 300 tackles in four seasons, a mark which was second best in school's history ... four-time recipient of his cage squad's hustler award ... captained his basketball team as a senior ... a record holder on his school's track team ... earned 12 letters as



Varsity Statistics

Year	GP-GS	Tot	Hits	Ast	TL-Yds	PBU	Int-Yds
1981	3-0	3	0	3	0-0	0	0-0
1982	8-5	15	10	5	2-4	3	0-0
TOTALS	11-5	18	10	8	2-4	3	0-0

JEFFREY LAMAR (JEFF) WELLS 6-4, 220, Junior, DE, 2VL Rome, GA 88



At Clemson: Split last season between offense and defense, he played the first five contests on offense as a tight end and the last six games on defense as a defensive end ... moved to tight end at the beginning of spring practice of 1983 and moved back to defensive end behind Edgar Pickett by the end of the spring ... should stay at defensive end this year ... played in every game in 1982 and made eight tackles from the end position ... had a great 1983 Spring Game as he had nine tackles, the second most for the White team ... that per-

formance convinced the coaches to leave him at defensive end ... saw limited action on defense, but still had two fumble recoveries, one against Duke and another against Wake Forest ... had four tackles in the Wake Forest game as he was in for 25 plays, his most action of the year on defense ... did not catch a pass as a tight end, he was never thrown one, either ... solid blocker who came into the game for short yardage situations ... runs the 40 in 4.85 ... sat out 1981 season with an illness ... was not at school entire year, but came back for summer school ... superior blocking tight end who started five games in 1980, started first two, last two and Virginia game at midseason. . .did not catch a pass, Tigers threw his way only twice ... two-year high school teammate of defensive end Ray Brown...

In High School: Selected to play in the North/South High School All-Star game ... named to numerous all-star teams as offensive end and as linebacker ... had four interceptions his senior year ... his play was limited by ankle injury ... captain and MVP of his East Rome High School team ... once had a career high 18 tackles in a single game and led team in tackles with 93 ... lettered in four sports; football, basketball, baseball and track ... majoring in recreation and park administration ... born 4/27/62 in Rome, GA.

VARSITY STATISTICS


	VARSITY STATISTICS										
Year	GP-GS	Tot	Hits	Ast	TI-Yds	PBU	CF-RF				
1980	11-5			play	ed offense	е					
1982	11-0	8	3	5	0-0	0	0-2				
TOTALS	22-5	8	3	5	0-0	0	0-2				

HIGHEST SCORING QUARTERS BY BOTH TEAMS (Clemson Scoring First in Parenthesis)

1st Q	2nd Q	3rd Q	4th Q	Site, Opp., Score	Date
istu	Zilo G	0.00	42 (27-15)	h-Duke (39-22)	10/19/68
42 (35-7)				h-Wake Forest (82-24)	10/31/81
42 (55-1)	37 (23-14)			h-N. Carolina (37-29)	10/11/73
	07 (20 11)		36 (28-8)	h-Furman (42-14)	11/26/60
			35 (9-26)	a-W. Forest (35-33)	11/1/80
			34 (21-13)	a-Furman (40-20)	11/26/55
			34 (20-14)	a-W. Forest (20-36)	9/17/70
			33 (7-26)	a-Miami (F.) (7-39)	10/9/53
			31 (19-12)	h-Boston Col. (34-12)	11/22/58
	31 (17-14)			a-Duke (30-35)	10/19/67
	31 (14-17)			a-Auburn (21-43)	10/14/67
	51(1417)		30 (14-16)	100 001	10/26/74
	29 (7-22)			a-N. Carolina (15-32)	11/15/69
	20 (1 22)		29 (21-8)	a-Maryland (24-11)	10/31/70
			29 (15-14)	" '00 00)	11/21/70

BRAXTON GERALD (BRAXTON) WILLIAMS 6-2, 220, Senior, FB, 1VL Greensboro, NC






At Clemson: Reserve fullback who played both running back positions last year ... saw action in five games and gained nine yards ... had a good spring and averaged over four yards per rush in the spring scrimmages ... second-team fullback heading into this fall, he was the third-team tailback heading into last fall ... red-shirted the 1981 season after transferring from Butler County Community College in Eldora, KS ... runs the 40 in 4.60, good speed for a back his size, and it gives Clemson two fullbacks who can hit the hole quickly...

In High School: rushed for over 1000 yards per season last three years of high school and two years of Junior College ... as a JUCO player he received all-conference honors in both 1979 and 1980 ... also named outstanding back during the same two seasons ... in 1980 he was named Most Valuable Player of his team ... while in high school he earned all-county as well as all-city honors ... selected to play in the North-South All-Star game that same year ... a nine-sport letterman at James B. Dudley High School, three in football, three in basketball and three in track ... in the latter, he received all-conference and all-district honors ... his brother Donald played football at North Carolina Central University from 1973-77 while a younger brother, Tim, will play for North Carolina A&T this season ... majoring in industrial education ... born 7/21/61 in Greensboro, NC.

GLENN KEITH (KEITH) WILLIAMS 6-4, 220, Freshman, LB Swansea, SC

57




At Clemson: Might be the best of the young linebackers who will have to come right in and play a big role in this season ... red-shirted the 1982 season ... slated to start at weakside linebacker this fall ... has the speed and agility to be an excellent backer for the Tigers ... started for the Orange team in the Spring Game and had five tackles, including one for minus yardage ... one of the fastest defensive players Clemson has had in years, he runs the 40 in 4.55, best on the team for non-backs and non-receivers, and the fastest time ever

recorded for a Clemson linebacker.

In High School: An all-conference football and basketball selection for two years ... his St. Matthew's High School basketball squad played in the 1982 State Basketball Playoffs ... a seven-time letterwinner as a prepster, three each in football and basketball, two in track and one baseball ... majoring in industrial education ... born 4/30/64 in Swansea, SC.






At Clemson: Versatile reserve cornerback who red-shirted the 1982 season ... will see action as cornerback behind Ty Davis on the left side this year ... had a fine spring and made improvement ... came to Clemson as a fullback, but moved to the secondary early last fall ... runs the 40 in 4.55, one of the best times in the secondary and among the signess in the class of '82.

In High School: As a senior at St. Matthews High School in Adairsville, GA, he rushed for 1,102 yards on 170 carries ... voted Most Valuable Player in

three sports, football, track and baseball ... a speedster in that he holds his school's 100-yard dash record ... with the 440-yard relay team he was second in the state ... in baseball he owned a .444 batting average ... named to several all-star teams ... garnered nine letters as a prepster ... nicknamed Horse in high school ... majoring in liberal arts ... born 4/2/64 in Cartersville, GA.


RAY WENDELL (RAY) WILLIAMS 5-10, 185, Freshman, WR Fayetteville, NC 45



At Clemson: Mr. Red-shirt at Clemson last year, he is a two-sport athlete who red-shirted his rookie football and baseball seasons ... will challenge for starting wide receiver position with Danny Ford's football team this fall ... had an excellent spring practice at wide receiver and was the top receiver in a number of scrimmages ... runs the 40 in 4.6, he gets a good start off the line of scrimmage and on the basepaths ... listed as second team wide receiver behind Kendall Alley coming into the fall ... should challenge for a starting outfield

position on the Tiger baseball team next spring.

In High School: All-state selection on the gridiron ... led his team in receptions for three years ... led baseball conference while at Reid Ross Senior High in steals the three years he lettered in baseball ... swiped 26, 38, and 49 bases in his career ... caught stealing only twice in 115 attempts ... all-conference and team MVP for three straight seasons ... at one point he had a consecutive-game hitting streak of 42 ... hit safely in 57 of 58 games ... led league in batting with a .480 average in 1981 and a lofty .510 in 1982 ... had a career average of .440 ... hit a home run in his first varsity at bat and also his last one four years later ... voted the state of North Carolina's top baseball player in 1981 and 1982 ... lettered three years in football and two in basketball ... bats and throws right ... majoring in industrial education ... born 8/4/64 in Fayetteville, NC.



6-4, 225, Junior, C, 2VL

Hixson, TN

At Clemson: Has seen action in every game over the last two seasons as Clemson's snapper on extra points and field goals ... over the last two years Bob Paulling has missed only one extra point and Williams' fine work is one of the reasons ... has not had a bad snap on a field goal or extra point situation in two seasons and has had only two bad snaps in punting situations ... not a bad percentage considering he has had an even 100 snaps on punts and 115 snaps for placement in his two seasons ... came out of nowhere to handle the

snapping duties as a freshman for the National Champions of 1981 ... walked on for the job originally, he has certainly earned a scholar-ship ... has also played center in scrimmage situations over the last couple of seasons.

SCOTT RUSSELL (SCOTT) WILLIAMS

In High School: Played three years of high school football and three years of track ... won the specialty team award his senior season of high school ... played at Baylor High School for Red Etter ... runs the 40 in 4.95, one of the better times on the offensive line ... a fine student in building science management ... born 10/16/63 in Hixson, TN.

TOP 40 TIMES March 3, 1982

ren	J, I	902
	(200)	Backs

Overall Top 10		Non Receivers	
1. Rod McSwain, DB	4.35	1. Keith Williams, LB	4.55
2. Steve Griffin, RB	4.40	2. K.D. Dunn, TE	4.65
Kevin Mack, RB	4.40	3. Jim Riggs, TE	4.65
4. Ty Davis, DB	4.45	Eldridge Milton, LB	4.65
Pat Charleston, WR	4.47	5. Caulder Settles, DE	4.70
Kenny Flowers, RB	4.45	6. Craig Crawford, DE	4.71
7. Shelton Boyer, WR	4.50	7. Edgar Pickett, DE	4.75
Sebo Browning, WR	4.50	Roy Brown, DE	4.75
Reggie Pleasant, DB	4.50	9. Terry Mack, DE	4.80
10. Keith Williams, LB	4.55	10. Henry Walls, LB	4.85
Stacy Driver, RB	4.55		
Top 10 Interior Lineman			

1 op 10 Interior Lineman

1.	James Farr, OG	4.86
2.	Ray Brown, DT	4.92
	Steve Reese, OG	4.92
4.	Andy Cheatham, OG	4.95
	James Robinson, DT	4.95
6.	Jim Scott, DT	4.97
	Jim Lytton, C	5.03
8.	William Perry, MG	5.05
9.	Dale Swing, C	5.15
	John Watson, OT	5.15

40-Yard Dash Superlatives

Top Defensive Back: Rod McSwain, 4.35

Top Offensive Back: Kevin Mack & Steve Griffin, 4.4

Top Offensive Lineman: K.D. Dunn, 4.65

Top Interior Offensive Lineman: James Farr, 4.86
Top Interior Defensive Lineman: Ray Brown, 4.92

Top Linebacker: Keith Williams, 4.55

Top Wide Receiver: Shelton Boyer, 4.50

Saba Browning 4.56


Sebo Browning, 4.50 Pat Charleston, 4.45




Veteran Tiger Reserves



BRUCE BACON




RICHARD BURTON




MARK CALHOON




GLENN CHAPPELEAR




RICHARD DAVIES




JOHN DUNCAN




TONY DUNCAN




ALLY FUQUA




BERT GODWIN




DON INMAN




HUNTER JENKINS




ANTHONY JOHNSON



CRAIG KIRKLAND




JAY LUNDSTROM




TODD SCHONHAR



JOHN SCHURLKNIGHT



JOE SWINFORD



KEN YOW



1983 Signees

RANDALL EARL (RANDY) ANDERSON, QB 6-5, 185, Freshman from Cowpens, SC

Three-sport all-conference at nearby Broome High School who will challenge for backup role at quarterback for the Tigers this season ... made some All-America teams on the gridiron and was an all-state, all-district and all-conference performer ... Player-of-the-Year in the conference last season ... led Broome to 21-5 ledger his two years as the starting quarterback, including the Upper State championship his junior season ... led the South Carolina Shrine Bowl team to victory this past year by passing for nearly 200 yards ... hit 221 of 449 passes for 3,573 yards during his career, all school records ... also threw for 32 TDs in his career, including 20 as a senior ... also scored 11 TDs rushing ... on the basketball court he was an all-conference player with over 1,000 career points and a 20-point average as a senior ... hit 14 home runs and hit .350 in his baseball career as he was also all-conference in baseball ... born 2/10/65 in Spartanburg, SC.

KEVIN LAMAR (K.B.) BRADY, QB 5-11, 185, Freshman from Clarkston, GA

A two-sport letterwinner (football and baseball) at Douglas High School in Atlanta, GA ... as a sophomore his grid squad won the regional championship ... voted the most athletic by his peers at Douglas High ... twice during his junior grid campaign he was named Player-of-the-Week by local Atlanta area radio stations ... an honorable mention selection for the Metro Atlanta Baseball All-Star squad ... named to the Atlanta Braves 400 Club All-Star team ... a cousin, Ronald O'Neal, played football for Auburn in 1981 and 1982 ... born on 8/24/65 in Atlanta, GA.

LAWRENCE (LAWRENCE) BRUNSON, LB 6-2, 210, Freshman from Lake View, SC

Selected to the All-State team by the **Greenville News-Piedmont** ... 1982 Class A Lineman-of-the-Year ... named to the All-Low Country team by the **Charleston Post Courier** ... selected to the 1982 Shrine Bowl squad ... voted MVP of his Lake View High School squad by his peers ... a three-time all-conference selection in basketball ... runs the 40 in 4.7 ... a two-sport letterwinner as a prepster as he earned four letters each in football and basketball ... born 1/22/65 in Mullins, SC.

REGINALD ANTONIO (REGGIE) BURTON, DB 6-2, 200, Freshman from Lake View, SC

Named to the all-state football and basketball squads as a senior ... twice named to the all-conference squads in each of those sports ... his Lake View High School cage squad won the state championship in 1981-82 ... for his efforts on that championship team he was named MVP of the tournament ... his grid squad also won the state championship in 1981 and at that time they were boasting a 26-game win streak ... selected to play in the Shrine Bowl ... earned seven letters while at Lake View, three in football and four in basketball ... born 1/9/65 in Mullins, SC.

ROBERT LUTHER (ROB) CHAPMAN, JR. C 6-7, 245, Freshman from Spartanburg, SC

All-conference athlete in football and track last year at Broome High School ... teamed with Randy Anderson, also a freshman on Clemson football team, to help Broome to 21-5 record over the last couple of seasons and the 1981 Upper State championship ... a member of the

Orlando Sentinel All-South team and a South Carolina Shrine Bowl player ... also an all-area and all-state performer last season in football ... had a fine all-conference season in track with the throwing events ... father played football at Wofford College between 1947 and 1949 ... born 7/5/65 in Spartanburg, SC.

DELTON DWAYNE (DELTON) HALL 6-2, 183, Freshman from Greensboro, NC

A standout in both track and football at Grimsley High ... has great speed, so should be of help in the secondary ... named to the North squad in the 1982 Shrine Bowl ... participated in the Keebler International Track meet this past spring ... won the North Carolina state title in the 400 meter dash with a time of 46.1 seconds ... had the most individual wins in the district in track in 1983 ... was the Greensboro area MVP in track this past season ... played football for Dick Knox while at Grimsley ... named his high school's Athlete-of-the-Year for the 1982-83 academic year .. majoring in industrial arts at Clemson ... born 1/16/65 in Greensboro, NC.

JAMES BO (BO) HOLLOMAN, DB 6-2, 185, Freshman from Myrtle Beach, SC

A standout defensive backfield player who could contribute immediately to the Clemson program ... named to the **Parade** Magazine prep All-American team, only **Parade** A-A among incoming freshmen ... named to the all-state, all-area, and all-conference teams both his junior and senior years ... played for Doug Shaw at Myrtle Beach High where he was team MVP and two-time team Defensive Back-of-the-Year ... set the school record for tackles his senior year with 126 stops ... had 10 interceptions last season and an incredible 23 for his career ... lettered four years in football and one in basketball ... brother Duke, is a junior tailback for the Tigers ... Bo is a cousin of former Tiger defensive back Eddie Geathers (1976-80) ... will be majoring in industrial education when he enrolls in the fall ... born 2/2/65 in Myrtle Beach, SC.

JOHN ANTHONY (JOHN) JANSEN, DT 6-5, 235, Freshman from Conyers, GA

Recipient of a National Football Foundation Scholar-Athlete Award ... also received the Robert Reid Memorial Award which is given by his county to the outstanding student-athlete ... team captain and defensive MVP of his Heritage High School squad as a senior ... selected to the Atlanta Metro High School All-Star football squad during his final prep campaign ... a three-sport letterwinner as a prepster, three in football, two in wrestling and one in track ... born 4/11/65 in Denver, Colorado.

QUINTIN ANDRE (QUINTIN) KLUTZ, DT 6-4, 215, Freshman from Kannapolis, NC

Once had three touchdown receptions in only half of a game ... a member of four conference teams, two in football and two in basketball ... an all-state, all-county, all-conference and all-district selection as a senior gridder ... runs the 40 in 4.8 ... member of his A.L. Brown High School Hall of Fame and recipient of the Most Improved Award as a senior ... an all-conference high jumper as a freshman ... a three-sport letterwinner as a prepster, three in football, two in basketball and one in track ... born 11/20/64 in Concord, NC.



DWAYNE VINCENT (DWAYNE) MEADOWS, DE 6-3, 220, Freshman from Spartanburg, SC

An honorable mention All-American ... also garnered all-region, allarea and all-state honors ... named to the Shrine Bowl squad ... voted Most Valuable Lineman and team captain by his peers as a senior ... his Spartanburg High School grid squad won the Upper State Championship during his final prep campaign ... a two-sport letterwinner in high school as he lettered in both football and track ... born 10/26/65 in Spartanburg, SC.

MICHAEL DEAN (MICHAEL) PERRY, DT 6-2, 265, Freshman from Aiken, SC

"Little" brother of Clemson middle guard William Perry ... followed in the tradition of his brothers and became a standout defensive lineman ... played for Gary Smaller at South Aiken High where he was named to the all-conference and all-district teams for three straight years ... set the South Aiken records for most tackles in a game and in a season ... lettered three years in football as a prepster ... enrolled at Clemson in summer school and has already picked up the nickname "P2" in reference to his brother ... majoring in business ... born 8/27/65 in Aiken, SC

JONATHAN MARSHALL (PETE) PETERSON, OT 6-5, 250, Freshman from Duluth, GA

An all-state as well as an all-county selection as a senior ... once named Gwinett County Offensive Lineman-of-the-Week for his performance on his Duluth High School squad ... selected as team captain for his final grid season ... a member of the 1980 football state runner-up squad Class AA ... recipient of seven letters as a prepster, three in football, two in basketball and two in track ... comes from an athletic family as he has a brother who played football at Presbyterian, and two cousins who played professional football, Darris McCord (Detroit Lions) and Lou Kirouac (Atlanta Falons).

JOHN WILLIAM (JOHN) PHILLIPS, LB 6-5, 225, Freshman from Spruce Pine, NC

Two-time recipient of all-state and all-conference honors ... he was named to both the offensive and defensive all-conference squads as he played on both the offensive line and defensive line ... selected as the Most Valuable Athlete and the Most Valuable Wrestler for two years in a row by his peers at Mitchell High School in Spruce Pine, NC ... during his final grid campaign he was named Western North Carolina Lineman-of-the-Year ... he was also recipient of the Golden Helmet Football Award in his senior year ... a member of the 1982-83 all-state wrestling team ... his team finished fourth in state wrestling tournament during his senior year ... a member of both the East-West and the Shrine Bowl teams for 1982 ... a three-sport letterwinner as a prepster in that he lettered in football, wrestling and track ... born 9/29/65 in Spruce Pine, NC.

JAMES BRIAN (JIM) REDDING, OT 6-6, 265, Freshman from Parkside, PA

An honorable mention All-American ... top 100 selection according to Athlon ... named to the all-state, all-conference and all-area teams as a prepster ... selected to the Delaware County Hero Bowl Squad and the Coaches' Big 33 All-State squad during his final grid campaign ... a solid blocker who was often double-teamed in high school ... runs the 40 in 4.8 ... a four-time letterwinner in football at Sun Valley High School ... born 7/17/65 in Chester, PA.

TERRANCE LAMAR (TERRANCE) ROULHAC, WR 6-0, 185, Freshman from West Jacksonville, FL

One of the top five blue chippers in the state of Florida ... named to the All-Deep South team as a senior ... recommended for **America's Outstanding Names and Faces** ... an all-state, all-conference and all-city choice as a senior ... voted Defensive Player-of-the-Year and State Player-of-the-Year during his final prep campaign ... also received all-state, all-conference and all-city honors in track ... runs the 100 in 9.5 ... as a junior he averaged 28.5 yards/reception ... named Most Outstanding Athlete of the Year by his peers at William M. Raines High School in Jacksonville, FL ... lettered in three sports as a prepster, football, baseball and track ... born 8/29/65 in Jacksonville, FL.

KENNETH EUGENE (KENNY) SETZEKORN, DE 6-5, 220, Freshman from Kennesaw, GA

Recipient of all-state, all-region and all-conference as a prepster ... owned a starting berth on both offense and defense on his Sprayberry High School grid squad since his sophomore year ... during his final season he was honored by the Atlanta Touchdown Club as Lineman-of-the-Week ... named to the all-county and all-region all-star squads ... a three-sport letterwinner in high school as he lettered three times each in football, basketball and track ... in the latter he qualified for the state track meet (discus) ... runs the 40 in 4.75 ... average 12 ppg and 9 rpg on the cage squad ... born 7/10/65 in Mount Vernon, IL.

TONY JEFFERSON (TONY) STEPHENS, DT 6-3, 265, Freshman from Walterboro, SC

An all-state, all-region, and All-Low County selection as a prepster ... best defensive lineman on his Walterboro High School squad his last two seasons ... named Lineman-of-the-Year by the **Walterboro Press** ... named MVP of his grid squad for his performance during his final prep campaign ... also voted school's most outstanding athlete by his peers as a senior ... a two-sport letterwinner as he earned three letters in football and four in track ... in the latter he also received numerous all-state, all-county and all-region honors ... as a junior he was named to an honorable mention All-America track team ... twice won the state shot put championship and as a senior he also garnered the state's discuss championship ... named to the Shrine Bowl team ... born 12/13/64 in Walterboro, SC.

KENNETH NEAL (NEAL) TURLINGTON, T 6-4, 260, Freshman from Fayetteville, NC

Selected to the all-city, all-conference, all-county and all-state teams as a senior ... named to the 1982 Shrine Bowl squad ... a 1983 East-West All-Star squad selection .. his Fayetteville High School grid team twice captured the conference championship ... a two-sport letterwinner as a prepster in that he earned three monograms in football and two in baseball ... a 1982 all-conference pitcher ... his father played football at North Carolina between 1955-1958 ... born 8/2/64 in Dunn, NC.

DUANE EVERETT (DUANE) WALKER, LB 6-2, 225, Freshman from Forest Park, GA

An all-county selection for three straight years ... recipient of MVP and Most Valuable Defensive Player honors on his Forest Park High School Squad ... a solid tackler as he tallied 183 stops during his final prep campaign ... a three-sport letterwinner as he earned three monograms each in football and track and one baseball ... born 10/21/64 in Charleston, SC.



Strength Training

One of the major reasons behind Clemson's competitive edge in all sports is the highly-developed strength and conditioning program. In just eight years, the program has come from a few dead weights and store-bought weight bench to one of the finest and most well-equipped facilities in the nation.

The recently-expanded strength training room contains nearly three-quarters of a million dollars of CAM II machines for quickness and muscle-fiber development, Nautilus machines for strength and flexibility and numerous free weights which also aid in strength development. The facility was designed not only for the football team's training, but for all 17 of Clemson's varsity sports and the cheerleaders.

Each sport has its own program with the weights that will exercise all groups of muscles that are used in the sport over a period of three workouts in five days. The program for basketball is designed for each individual, but the football regimen is broken down by positions. There are specific programs for linemen, offensive and defensive backs, quarterbacks, kickers, and receivers.

Entering his first year as director of the strength program is Sam Colson, who resigned his position as men's track coach last spring to move into the weight room. Colson is well-versed in conditioning, as he was an All-American at Kansas in the javelin, one of the most physically demanding specialities in sports. This knowledge of training plus Colson's ability to teach made him the logical choice to succeed George Dostal, who left Clemson for the Atlanta Falcons of the NFL.

In the past, the emphasis in the strength program was building bulk and mass on the athletes and overall strength totals have been rising steadily. However, Clemson has now reached a level with the football team where better pure athletes, not just better football players, are being recruited (10 Clemson football players participated in other varsity sports in 1982-83). With this change in the quality of athletes, the strength program will make a lateral shift to include more total body conditioning.

The new overall strength program will include more flexilibity drills and running, and will also build stamina, in addition to making the athletes as strong as possible. This new emphasis in the program, was the reason the overall team strength did not increase in 1983 as much as it has in past seasons.

Clemson has placed four football players on the All-America Strength Team over the past two years, which places Clemson among the nation's leaders in that category. Clemson has reached new levels of athletic prowess due to its strength program, and that is a trend that should continue for many years to come.



STRONG STATS

OVERALL STRENGTH

LEG STRENGTH

NAME	YR POS	WEIGHT	NAME	YR POS	WEIGHT
1. William Perry*	Jr. MG	1330	1. William Perry	Jr. MG	890
2. Andy Cheatham	Jr. OG	1105	2. Dean Herman	So. OT	720
Alex Hudson	Sr. OT	1105	3. Andy Cheatham	Jr. OG	705
Dale Swing	Jr. C	1075	Alex Hudson	Sr. OT	705
David Clayton	So. OT	1070	Hunter Jenkins	Sr. FB	700
6. James Farr	Sr. OG	1060	6. Jim Scott	Sr. DT	675
7. James Robinson	Sr. DT	1050	7. James Robinson	Sr. DT	665
8. William Deaven	Sr. MG	1035	Dale Swing	Jr. C	665
9. Jim Scott	Sr. DT	1020	9. William Devane	Sr. MG	660
10. Jeff Cruce	Jr. OT	1010	10. David Clayton	So. OT	650
*new sch	nool record		Cary Massaro	Sr. C	650

STRENGTH POWER QUOTIENT

NAME	YR POS	WEIGHT
 Mike Issacs 	Jr. SS	703.29
2. William Perry	Jr. MG	667.66
3. Dale Swing	Jr. C	660.05
4. Andy Cheatham	Jr. OG	657.47
Richard Burton	So. LB	651.00
6. James Farr	Sr. OG	648.72
7. Hunter Jenkins	Jr. FB	644.62
8. Jeff Suttle	Sr. SS	641.95
9. Alex Hudson	Sr. OT	639-79
10. Mark Calhoon	So. SS	634.55

LEG POWER QUOTIENT

NAM	ME	YR	POS	QUOT.
1.	Hunter Jenkins	Jr.	FB	467.60
2.	Mike Issacs	Jr.	SS	453.39
3.	William Perry	Jr.	MG	446.78
4.	Jeff Suttle	Sr.	SS	433.75
5.	Dean Herman	So.	OT	428.40
6.	Mark Calhoon	So.	SS	425.32
7.	John Duncan	Jr.	CB	424.44
8.	Tim Childers	Sr.	SS	423.34
9.	Andy Cheatham	Jr.	OG	419.47
10.	Ken Yow	Jr.	CB	408.32

BENCH PRESS

NAME	YR POS	WEIGHT
 James Farr 	Sr. OG	440
William Perry	Jr. MG	440
David Clayton	So. OT	420
4. Dale Swing	Jr. C	410
Richard Burton	So. LB	400
Andy Cheatham	Jr. OG	400
Alex Hudson	Sr. OT	400
8. James Robinson	Sr. DT	385
9. Jeff Cruce	Jr. OT	380
10. William Devane	Sr. MG	375
Edgar Pickett	Sr. DE	375
Jim Scott	Sr. DT	375

BENCH POWER QUOTIENT

NAME	YR POS	QUOT.
1. James Farr	Sr. OG	269.28
2. Richard Burton	So. LB	260.40
Dale Swing	Jr. C	251.74
Randy Vereen	Jr. CB	251.74
Mike Issacs	Jr. SS	249.90
6. Anthony Johnson	So. FS	248.50
7. Duke Holloman	So. FB	240.53
8. David Clayton	So. OT	238.14
9. Andy Cheatham	Jr. OG	238.00
10. Sebo Browning	Fr. WR	236.51



Clemson University

ABOUT THE UNIVERSITY

Brief History

Clemson University has been a land-grant, state-assisted institution since its founding in 1889. It was then that the General Assembly of South Carolina accepted the bequest of Thomas Green Clemson, which set aside the bulk of the Clemson estate for the founding of a technical and scientific institution. Clemson College formally opened in July 1893 with an enrollment of 446 students.

In 1955 the college changed from "military" to "civilian" status for students and became coeducational. Clemson awarded its first Doctor of Philosophy degree in 1960 to a student in plant pathology. In 1964, in recognition of expanded academic offerings and research pursuits, the legislature formally changed the college's name to Clemson University.

Administration

The University is governed by a board of 13 members, including six elected by the state legislature and seven self-perpetuating life members, in accord with the will of Thomas G. Clemson. The board is primarily responsible for setting policy and approving budgets and expenditures. The University's day-to-day operations are administered by its president; vice presidents for academic affairs, business and finance, and student affairs; and the president's executive staff.

Campus

The University campus, located on the former plantation of statesman John C. Calhoun, consists of 600 acres and represents an investment of approximately \$270 million in academic and administrative buildings, student, staff and faculty housing, service facilities and equipment - 77 percent of which have been constructed since 1950. While offering these excellent modern facilities, the University retains its air of tradition through such landmarks as Fort Hill, the home of the Calhouns and Clemsons; Tillman Hall with its clock tower, the statue of Thomas Clemson, and the Outdoor Theater.

The campus is surrounded by 20,860 acres of University farms and woodlands devoted to research in forestry, agriculture, and agricultural engineering. In addition, 9,698 acres throughout the state are devoted to Agricultural Experiment Station research and 4-H Club work, for a total of 31,195 real estate acres.

School Colors and Nickname

The late William J. Latimer, 1906 graduate of Clemson College, did some extensive research on the football program at his alma mater, and offered the following in regard to the school's nickname and colors:

Professor Walter Merritt Riggs, who coached Clemson's first varsity football team in 1896, and who also served as head coach again in 1899, is said to have "planted the seed" for the school's grid program.

In referring to the players from that first team, Latimer said, "Due to the lack of helmets and head protection they (the players) wore long hair. These long manes might have gained them the name of Lions had it not been for the orange and purple striped jerseys and stockings that resembled tigers. The latter nickname seemed to stick."

Latimer then observed about John Heisman's 1900 Clemson team: "They had been called Tigers early in their career. And Clemson used the insignia of a Tigers' head with bared fangs, with the motto 'Eat Em Up Clemson' before Heisman's day."

Latimer's finding are substantiated by the fact that Riggs had played football at Auburn (nicknamed Tigers) and that its colors were orange and blue.

The official colors of the school are Northwest Purple and Burnt Orange, with the predominant colors on today's athletic uniforms being orange and white.

Joe Sherman '34, former Clemson sports publicist, news bureau director, and director of Clemson's alumni relations, offered the following in his book, **The Clemson Tigers**, which was published in 1976:

"It is extremely doubtful that anyone can tell you with certainty how the Clemson colors swung from purple (and a rather pale purple, at that) and gold to what for several years was described as Northwestern purple and burnt orange.

"But that the colors have changed, unofficially if not officially, is a fact and there is a story about it that is probably as good as any other explanation.

"It says that in the early years of Jess Neely's tenure, he found it almost possible to get uniforms in purple and gold that would be 'color fast.' In other words, between constant exposure to both the weather and the washing machines, the purple and gold faded markedly and became difficult, if not impossible, to recognize for what they were supposed to be.

"So, working with professional color people in the school of textiles and with sporting goods manufacturers, Neely finally arrived at deeper colors (a slightly deeper purple and a gold that became orange) that were more color fast in that they held up better under the rays of the sun, the agitations of the washing machines and the carry-over from season to season."

Still, most people believe that the purple and orange are the true colors.

The Tiger Paw

Throughout the United States, there are many universities that sport a Tiger as their mascot. Very obviously, a Tiger is a Tiger no matter how you portray the caricature. However, 13 years ago, Clemson came up with a logo that separates this University from all the other Tiger-loving universities in America. The Tiger Paw was born in 1970, and Clemson has stood out ever since.

The birth of the Tiger Paw, which now greets every opposing team on the highways to Clemson, actually came about as a bit of an accident. In 1970, then President R.C. Edwards wanted to "upgrade the image of the University." Consequently, Henderson Advertising was contracted to do just that.

The agency began by writing to all the schools in the United States who had a Tiger as their mascot. The schools all sent pictures of their official Tiger.

After viewing all the Tigers in America, it was decided that a Tiger was a Tiger. There was absolutely nothing distinctive about a Tiger. So, after several weeks, an astute ad agent came up with the idea of a Tiger Paw. Without realizing what he had done, that agent kicked off an idea that soon made Clemson one of the most distinctive Tiger schools in the country.

The first order of business was to find a design for the Tiger Paw.

A request went out to the Museum of Natural History in Chicago to get a plaster of paris mold of a tiger's paw. Probably for someone's great personal risk, a mold was made and sent to Greenville.

The idea of the Tiger Paw has mushroomed so much at Clemson that the symbol now appears on the Clemson football helmets, all the athletic uniforms, and every Clemson souvenir imaginable. Glasses, shirts, pants, underwear, napkins, cards, stationery, and even political ads have all utilized the Tiger Paw.

Clemson recently has applied for registration of The Paw with the U.S. Patent and Trademark Office as a part of its new marketing program. It will take two or three years for the patent to be issued.

Along with the many entrepreneurs who have taken advantage of the Tiger Paw to sell their products, some other universities such as Ohio University have begun using the Tiger Paw as its symbol recently. Furthermore, other schools have taken their cue from the Tiger Paw and have begun using paw imprints of wildcats and other animals as their school symbols.

The Tiger Paw has been a very successful and widely used representation of Clemson Unversity and especially its varsity sports. The distinctive logo is one of the most recognized symbols in the South, and by far the most distinctive form of a Tiger mascot in the country. It's hard to believe that if R.C. Edwards hadn't wanted to upgrade the image of Clemson University, Clemson fans would not have anything to paint on their faces at football games.



Head Coach Danny Ford

No one has a better two-year record in major college football (21-1-1) and most of the credit for this impressive mark has to go to Head Coach Danny Ford. In 1982, Ford took Clemson to its ninth Atlantic Coast Conference Championship and in 1981, he guided the Tigers to the pinnacle of college football with a National Championship.

Ford deservedly was named National Coach-of-the-Year in 1981 by United Press International, the American Football Coaches' Association, the Football Writers of America, and the Washington Touchdown Club, in addition to many other local football clubs. Ford was also the youngest head coach (33) ever to take a team to a national championship.

Ford is also the youngest fifth-year coach in Division I of the NCAA, but the now 35-year-old Gadsden, Alabama native has been associated with more winning teams and programs than most coaches come in contact with in a lifetime. Including his years as a player at Alabama under the late Bear Bryant, Ford has been associated with college football for the last 16 years. Fifteen of those clubs have had winning records and 11 have gone to bowl games. Additionally, the 16 teams have had a record of 132-48-4, a .728 winning percentage.

Ford has brought his winning attitude to Clemson University. Now in his fifth full season as a head coach, Ford has led the Tigers to a 36-10-1 record and three bowl games since taking over on December 10, 1978. That was a fine day in Clemson athletics because the University announced that Charley Pell had relinquished the head coaching duties of the 1978 Gator Bowl to Ford. Nearly 40 years after hiring 31-year-old Frank Howard, Clemson had hired a gifted 30-year-old to lead the Tiger forces on the gridiron.

Ford conquered all kinds of adversity in leading the Tigers to a nationally televised 17-15 triumph over perennial power Ohio State in the Gator Bowl in his very first game as head coach. Few mentors in NCAA history have made such a celebrated and successful beginning.

With this list of accomplishments, it is little wonder that the Student Affairs Committee of the Clemson Board of Trustees only considered one name as Charley Pell's successor. Danny Ford not only had the backing of Pell, but also from the members of the Clemson football team. He was then assistant head coach and offensive line coach for the Tigers. After two meetings between Ford and the committee on the morning of December 5, 1978, it was the unanimous opinion of the committee that Ford should be named Clemson's 21st head coach.

Ford began his association with college football in 1967 when he started for Bear Bryant at Alabama as Ken Stabler's sophomore tight end. He played three years for Bryant, (including three wins against Clemson) and was an All-Southeastern Conference choice, All-SEC academic selection and team captain during his senior season.

After receiving his B.S. degree in industrial arts in 1970, Ford remained at Alabama as a graduate assistant for the 1970 and 1971 seasons. Upon earning a master's degree in special education in 1971, he was made a full time assistant under Bryant for the 1972 and 1973 seasons. The Tide went to four more postseason games while Ford was on Bryant's staff.

Clemson's current head man then accepted a position as an assistant coach on Jimmy Sharpe's staff at Virginia Tech. He remained in Blacksburg for three seasons (1974 to 1976), before he was beckoned to Clemson by Charley Pell, who had just been named the Tiger's head coach. Pell and Ford had served together on the VPI staff for two seasons.

And only 23 games later, Ford became head coach of the Tigers at age 30, the youngest Division I head coach in the country.

YEARS AT CLEMSON: 7th. Joined staff on January 3, 1977 from Virginia Tech. Became head coach on December 10, 1978.

RESPONSIBILITIES: Directing and supervising entire football program

PREVIOUS COACHING EXPERIENCE: College - Graduate assistant at Alabama (1970-71); Assistant at Alabama (1972-73); Assistant at Virginia Tech (1974-75-76); Assistant at Clemson (1977-78).



Danny Ford and Bud Wilkinson both won the National Championship before their 35th birthday.

PLAYING EXPERIENCE: High School: Lettered three years in football and basketball, Gadsden High, AL, College - Lettered three years in football at Alabama, as tight end the first two years, and an offensive tackle as a senior.

EDUCATION: Graduated from Gadsden High, Gadsden, AL in 1966; B.S. in Industrial Arts from Alabama in 1970; MA in Special Education from Alabama in 1971.

PERSONAL DATA: Born Danny Lee Ford in Gadsden, AL on April 2, 1948; Married Deborah Anderson of Attalla, AL on January 23, 1970; Children (3) Jennifer Renee (3/15/73), Ashleigh Lynn (8/13/75) and Mary Elizabeth (4/24/81).

BOWL PARTICIPATION: As a player - 1968 Cotton, 1968 Gator, 1969 Liberty, 1969 Blue-Gray Shrine Game; As a coach - 1970 Astro-Bluebonnet Bowl, 1971 Orange Bowl, 1973 Cotton Bowl, and 1973 Sugar Bowl as Alabama assistant; 1977 Gator Bowl as Clemson assistant; 1978 Gator Bowl, 1979 Peach Bowl and 1982 Orange Bowl as Clemson head coach.

OTHER HIGHLIGHTS: Captain of both football and basketball teams in high school. All-SEC first team as OT at Alabama as a senior in 1969. Also All-SEC academic as senior. Served as team captain of 1969 Alabama team. Youngest Division I head coach in the country when he took over at Clemson in 1978 at age 30. Youngest coach to direct a team to a National Championship (33).

Through the Years With Danny Ford

SEASON	SCHOOL	PLAYER OR COACH	RECORD	BOWL
1967	Alabama	Player	8-2-1	Cotton
1968	Alabama	Player	8-3	Gator
1969	Alabama	Player	6-5	Liberty
1970	Alabama	Gr. Assistant	6-5-1	Bluebonnet
1971	Alabama	Gr. Assistant	11-1	Orange
1972	Alabama	Asst. Coach	10-2	Cotton
1973	Alabama	Asst. Coach	11-1	Sugar
1974	Va. Tech	Asst. Coach	4-7	
1975	Va. Tech	Asst. Coach	8-3	
1976	Va. Tech	Asst. Coach	6-5	
1977	Clemson	Asst. Coach	8-3-1	Gator
1978	Clemson	Asst. Head Coach	11-1	Gator
1979	Clemson	Head Coach	8-4	Peach
1980	Clemson	Head Coach	6-5	
1981	Clemson	Head Coach	12-0	Orange
1982	Clemson	Head Coach	9-1-1	



Assistant Coaches

TOM HARPER (Kentucky '53)



YEARS AT CLEMSON: 3rd. Joined staff on February 2, 1981 from Virginia Tech where he served as defensive coordinator and defensive line coach.

RESPONSIBILITIES: Assistant head coach and defensive line coach. Recruit the immediate Clemson and northeast Georgia areas and the areas of Maryland and Virginia.

PREVIOUS COACHING EXPERIENCE:

Graduate assistant coach at Kentucky following graduation. Head coach at Manuel High in Louisville, KY (1958-64). Assistant coach at Eastern Kentucky (1965). Assistant at Ok-

lahoma State (1966-68). Defensive coordinator at Wake Forest (1969-71). Head coach at Wake Forest (1972). Defensive coordinator with Jacksonville Sharks of the World Football League (1973). Defensive coordinator at Iowa State (1974-75). Defensive coordinator at North Carolina (1976-77). Defensive coordinator at Virginia Tech (1978-80).

PLAYING EXPERIENCE: High School - played football, basketball, and track at Madisonville (KY) High School in 1948-50. Lettered in all three sports during his career. College - Earned three varsity letters in football (1951-53) at the University of Kentucky as a tackle.

EDUCATION: Graduated from Madisonville High School in 1951. Earned a BA from the University of Kentucky in Education in 1955 and an MA in Education Administration from the same institution in 1958.

PERSONAL DATA: Born Thomas Harper on August 23, 1932 in Piqua, Ohio. Married Coral Evans of Logan, West Virginia in December of 1955. Children (5): Evans (25), Crae (23), Tom Jr. (18), J.C. (17), and Dude (11).

BOWL PARTICIPATION: As a Player - Cotton Bowl of 1952. As a Coach - the 1976 Peach Bowl, 1977 Liberty Bowl, 1981 Peach Bowl, and 1982 Orange Bowl.

NELSON STOKLEY (LSU'68)



YEARS AT CLEMSON: 4th. Joined staff on January 18, 1980 after working as an offensive coordinator at Virginia Tech in 1976 and 1977. Worked in private business in 1978 and 1979.

RESPONSIBILITIES: Coach the quarterbacks and recruit Atlanta and south Georgia.

PREVIOUS COACHING EXPERIENCE:
College - Head freshman coach at LSU, had
8-2 record (1968-69). Offensive backfield
coach at LSU (1970-73). Backfield coach at
Virginia Tech (1974-75). Offensive coordinator at Virginia Tech (1976-77).

EDUCATON: Graduated from Crowley (LA) High School in 1963 - Earned a B.S. degree in accounting from LSU in 1968.

PLAYING EXPERIENCE: Lettered in football, basketball and track at Crowley High (1960-63) Earned three letters in football at LSU as a quarterback (1965-67).

PERSONAL DATA: Born Nelson Ray Stokley on March 12, 1944 in Kennedy, TX. Married the former Jane Elise Hamic of Crowley, LA on Feb. 24, 1967. Children: (3) Jamie Elise (2/24/69), Shawn Elizabeth (2/25/71), Brandon Ray (6/7/76).

BOWL PARTICIPATION: As a Player - 1965 Cotton Bowl, 1967 Sugar Bowl. As a Coach - 1970 Orange Bowl, 1971 Sun Bowl, 1972 Orange Bowl and 1982 Orange Bowl.

only athlete in history of school to be named outstanding athlete three straight years. Southeastern Conference Sophomore-of-the-Year in 1965. MVP of LSU football team and an All-SEC choice in 1967 when he played quarterback. Recipient of the Corbett Award as outstanding athlete in state of Louisiana in 1967. Still holds many LSU passing and total offense records. Played in 1965 Cotton Bowl when LSU upset Arkansas and ended Razorbacks' 22-game unbeaten streak. Played in 1967 Sugar Bowl when LSU ended Wyoming's unbeaten season.

DON DENNING (Presbyterian '60)



YEARS AT CLEMSON: 3rd. Joined staff on July 1, 1981 from Memphis State.

RESPONSIBILITIES: Coach the deep secondary and recruit north Georgia.

PREVIOUS COACHING EXPERIENCE:

High School - Assistant at Douglas County High School (GA) for three years (1961-63); Head Coach at Douglas County (1964); Head Coach at Dublin High School (GA) for four years (1965-68). College - Defensive coordinator and Assistant Athletic Director at Western Carolina (1969-73); Assistant at Memphis State (1976-77); Head Coach at

Delta State University (1978); Assistant Head Coach at Memphis State University (1979-80); Administrative Assistant at Clemson University (1981); Assistant Coach-Secondary at Clemson (1982).

PLAYING EXPERIENCE: High School - Earned letters in football, basketball, baseball and track at Sandersville High School in Sandersville, GA. College- played football at Presbyterian College in Clinton, SC

EDUCATION: Graduated from Sandersville High School in Sandersville, GA in 1956. Earned a BA in Mathematics from Presbyterian College in 1960. Received a Master's degree in School Administration from Western Carolina University in 1969.

PERSONAL DATA: Born Donald Lewis Denning on June 1, 1938 in Garden, GA. Married Toni Garrett of Sandersville, GA on May 30, 1959. Children (1) Lori Lyn (3/17/60) - married name Lori Faris.

BOWL PARTICIPATION: As a Coach, 1982 Orange Bowl with Clemson.

OTHER HIGHLIGHTS: An all-state high school football player who captained both the football and basketball teams during his career. Coached Douglas County High School to the Georgia State AA High School championship (15-0-1) in 1964. Won regional titles at Dublin High in 1965, 66, and 69. Served a first Lieutenant in the U.S. Army his first two years out of Presbyterian.



LES HERRIN (Western Carolina '71)



YEARS AT CLEMSON: 3rd. Joined staff on February 9, 1981 from Appalachian State where he was defensive coordinator.

RESPONSIBILITIES: Coach linebackers and recruit the lower part of South Carolina.

PREVIOUS COACHING EXPERI-

ENCE: Assistant at R/S Central High in Rutherfordton, NC (1972-74). Assistant at Lexington Senior High in Lexington, NC (1975-76). Athletic Director and Head Coach at Central Davidson High School in Lexington, NC where his

teams were 29-6 and conference champions all three years (1977-79).

EDUCATION: Graduated from Waycross High School in Waycross, GA in 1966 - Earned a B.A. degree in Education from Western Carolina in 1971. Earned a Master's degree in Health and Physical Education the following year.

PLAYING EXPERIENCE: Lettered three years in football and baseball and two in basketball at Waycross (GA) High School. Lettered four years in football in college.

PERSONAL DATA: Born Les Herrin in Waycross, GA on February 18, 1948. Married Shirley Andrews of Hillsborough, NC on August 15, 1970. Children: (1) Deke (8-31-75).

OTHER HIGHLIGHTS: Captain and most valuable player of his high school team in 1966. Also named the school's most versatile athlete in 1966. Captain at WCU in 1970 and named MVP of the defense in 1970. Named team MVP in 1971.

LARRY VAN DER HEYDEN (Iowa State '62)



YEARS AT CLEMSON. 5th. Joined staff on Jan 5, 1979 from Memphis State.

RESPONSIBILITIES: Coach the offensive line. Recruit upper South Carolina, Charlotte, western North Carolina and Pennsylvania area.

PREVIOUS COACHING EXPERIENCE: High School - Assistant at Lake City H.S., (lowa) 1 year, (1963). College - Graduate assistant at Iowa State, 1 year (1964); Defensive line at Iowa State 2 years (1965-1967); Assistant at Drake University 1 year (1968-1969); Offensive Coordinator at Indiana

State 3 years (1969-1973); assistant at East Carolina 1 year (1973-1974); assistant at Virginia 1 year (1974-1975); Offensive Coordinator at Memphis State 3 years (1975-1978).

PLAYING EXPERIENCE: High School - Earned three letters in both football and baseball at Moline High in Moline, Illinois. Earned three letters in both football and baseball at lowa State.

EDUCATION: Graduated from Moline Senior High in Moline, Illinois in 1957. Earned a Physical Education degree from Iowa State in 1962; received Masters from Iowa State in Education in 1968.

PERSONAL DATA: Born Larry Camiel Van Der Heyden on June 6, 1939 in Brazil, Iowa. Married Lois Jean Plecher of Winter Haven, Florida on April 28, 1961. Children: (2) Mike (12/23/62), Laurann (12/3/64).

BOWL PARTICIPATION: As a coach 1979 Peach Bowl and 1982 Orange Bowl.

OTHER HIGHLIGHTS: An all-state high school football player. A member of the Big Eight all-conference football team in 1961. Won the Reuben Miller Award for Most Valuable Player on and off the field at lowa State (1961). Captain of the lowa State baseball team (1961).

LAWSON HOLLAND (Clemson '75)



YEARS AT CLEMSON: 5th. Joined staff on June 14, 1979 from Douglas Byrd (NC) High School.

RESPONSIBILITIES: Coach receivers. Recruit central N.C., Virginia and Washington, D.C.

PREVIOUS COACHING EXPERIENCE:

High School - Head Coach at Douglas Byrd High School in Fayetteville, NC, (1978). College - Assistant at Duke, 1 yr., (1977).

PLAYING EXPERIENCE: High School - Earned three letters in football at Mooresville (NC) High School. College - Played quarter-

back for four years at Clemson (1970-73).

EDUCATION: Graduated from Mooresville (NC) High School in 1970. Earned a B.A. in Secondary Education at Clemson in 1975.

PERSONAL DATA: Born Ben Lawson Holland, Jr., in Mooresville, NC on September 29, 1952. Married Cathy Pool 5/30/81.

BOWL PARTICIPATION: As a Coach - 1979 Peach Bowl and 1982 Orange Bowl.

OTHER HIGHLIGHTS: A three sport star at Mooresville High. Lettered nine times in football, basketball, and baseball. Was all-conference in all three. Received the R. Earle Caldwell Award as a senior for outstanding leadership, scholastic achievement, and athletic ability.

WOODY McCORVEY (Alabama State '72)



YEARS AT CLEMSON: 1st. Joined staff on July 13, 1983 from Alabama A&M.

RESPONSIBILITIES: Coach Tight ends.

PREVIOUS COACHING EXPERIENCE:

High School - Assistant at Tate High School, Gonzalez, FL, for six years (1972-1977). College - Backfield coach at North Carolina Central (1978); Offensive coordinator at Alabama A&M for four years (1979-1982).

PLAYING EXPERIENCE: High School -Earned two letters each in football and basketball at Escambia County Training School in Atmore, AL. College - lettered four years in

football at Alabama State.

EDUCATION: Graduated from Escambia County Training School in Atmore, AL, in 1968. Earned a BS in Physical Education from Alabama State in 1972. Received a Master's Degree in Health, Leisure, and Sports at the University of West Florida in 1977.

PERSONAL DATA: Born Woodrow McCorvey in Grove Hill, AL, on September 30, 1950. Married B. Ann Brown on August 8, 1969. Children (1) Marlon (12/12/70).

OTHER HIGHLIGHTS: Voted "Most Likely to Succeed" of his high school class. Guided the Alabama A&M offense to Top 20 rankings in total offensive, passing offense, rushing offense, and scoring offense during his tenure there.



CHUCK REEDY (Appalachian State '71)



YEARS AT CLEMSON: 6th. Joined staff on July 5, 1978 from Kentucky.

RESPONSIBILITIES: Coach running backs and recruit southeast South Carolina, south Georgia and Florida.

PREVIOUS COACHING EXPERIENCE:
High School - Assistant at Appling County
High in Baxley, GA, 2 years, (1971-72); Assistant at Baker County High in MacClenny,
FL, 1 year, (1973); Head Coach at Baker
County High, MacClenny, FL, 4 years, (197477). College - Graduate assistant at Kentucky for the spring of 1978.

PLAYING EXPERIENCE: High School - Earned seven letters in football, basketball, and track at St. Augustine (FL) High. Earned two football letters from Appalachian State.


EDUCATION: Graduated from St. Augustine (FL) High in 1967. Earned a degree in Health and Physical Education from Appalachian State in 1971.

PERSONAL DATA: Born Charles Fredrick Reedy in St. Augustine, FL on May 31, 1949. Marital Status: Married Janet Wynne Dobson of Sanderson, FL on March 16, 1979. Children: (1) Kristina Marie (6-15-69).

BOWL PARTICIPATION: As a Coach - 1978 Gator Bowl; 1979 Peach Bowl, 1982 Orange Bowl.

OTHER HIGHLIGHTS: Posted a 29-13 record as a prep head coach at Baker County High in MacClenny, FL Named Conference Coach of the Year following first year there with a 10-1 season record. Also coached track and was conference coach of the year for three straight years (1974-75-76). An All-conference selection in football as a prepster.

DON WADE (Clemson '52)



YEARS AT CLEMSON: 16th. Joined staff on March 1, 1983 from Tennessee Tech University, Cookville, TN. Served as assistant Coach at Clemson, 1953-1968.

RESPONSIBILITIES: Administrative Assistant.

PREVIOUS EXPERIENCE: Served as Athletic Director at Tennessee Tech, 1974-1980. Head Football Coach at Tennessee Tech, 1968-1974. Was an Assistant Coach at Clemson, 1953-1968. Assistant Coach at Waynesboro High School in Waynesboro, GA, 1952-1953.

EDUCATION: Earned a B.S. degree in Education from Clemson in 1952. Received a Master's degree in Administration from Tennessee Tech in 1977.

PLAYING EXPERIENCE: Lettered in football at Lenoir City High School in Lenoir City, TN. Earned letters in football at Clemson as a linebacker (1948-52).

PERSONAL DATA: Born James Donald Wade on August 10, 1928 in Tyronza, Arkansas. Married the former Barbara Henderson of Clemson on December 2, 1949. Children: (3) Daughters - Donna, Beth and Son - Clint. Two grandchildren.

BOWL PARTICIPATION: As a player - 1951 Orange Bowl, 1953 Gator Bowl. As a Coach - 1957 Orange Bowl, 1959 Sugar Bowl, 1959 Bluebonnet Bowl, 1972 Grantland Rice Bowl.

OTHER HIGHLIGHTS: Served in the 11th Airborne Division of the U.S. Army, 1946-1948.

TOMMY WEST (Tennessee '75)



YEARS AT CLEMSON: 2nd year. Joined staff on July 10, 1982 from Appalachian State University

RESPONSIBILITIES: Coach defensive ends and recruits middle and south Georgia.

Appalachian State University, (1980-1981). University of Mississippi, (1979). White County High School, (Sparta, TN) (1978). Graduate Assistant at University of Tennessee, (1977).

PLAYING EXPERIENCE: Lettered in football, basketball and baseball at Gainesville

High in Gainesville, GA (1969-72). Earned three letters in football and baseball at University of Tennessee (1973-1975). Drafted by the Tampa Bay Bucaneers in 1976 as a linebacker.

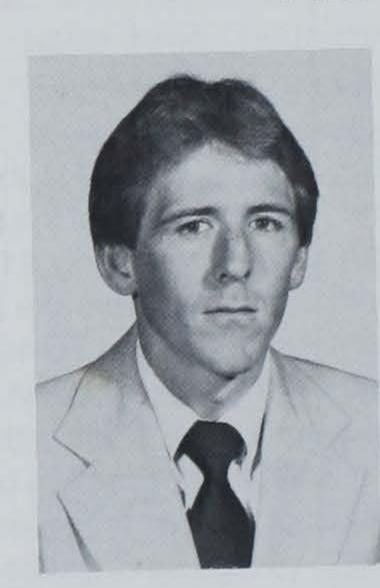
EDUCATION: Graduated from Gainesville, GA in 1972. Earned B.S. degree in Health Education from Tennessee in 1975.

PERSONAL DATA: Born Thomas Cleveland West on July 31, 1954 in Carrollton, GA. Married the former Lindsay Watkins of Forest City, NC on July 5, 1982. Lindsay is a graduate of Appalachian State University with a BS degree in Elementary Education, 1981.

BOWL PARTICIPATION: As a Player - 1972 Astro-Bluebonnet Bowl; 1973 Gator Bowl; 1974 Liberty Bowl.

OTHER HIGHLIGHTS: Played in Georgia North-South All-Star Game in 1972. Named All-American in Football in 1972. Drafted in 1972 by the Chicago Cubs in the second round while a senior in high school. All SEC in football and baseball at University of Tennessee, 1975. Co-captain of 1975 Tennessee football team. Played in the Blue-Gray All Star Game, Montgomery, AL, 1975.

RICK WHITT (Catawba '76)



YEARS AT CLEMSON: 4th. Joined staff on July 1, 1980 from Central Davidson High School in Lexington, NC.

RESPONSIBILITIES: Coach strong safeties and bandits (defensive end)

PREVIOUS COACHING EXPERIENCE: High School - Assistant at Central Davidson High School in Lexington, NC for three years (1977-79).

PLAYING EXPERIENCE: Earned two letters at Cheraw High School in Cheraw, SC. Earned three letters as a defensive back at Catawba College in North Carolina.

EDUCATION: Graduated from Cheraw High School in 1972. Graduated with a BA Degree in Health and Physical Education from Catawba College in 1976.

PERSONAL DATA: Born Richard Clinton Whitt in Radford, VA on June 8, 1954. Married Mary Allison Quinn on December 3, 1977. Mary graduated from Catawba College in 1977 with a BA in Health and Physical Education. Currently working on Masters in Learning Disabilities at Clemson.

BOWL PARTICIPATION: As a Coach - Orange Bowl 1982 with Clemson.

OTHER HIGHLIGHTS: All-conference defensive back at Cheraw High School. Started for three seasons for Catawba at strong safety.



The Golden Anniversary of IPTAY




On July 1, 1983, IPTAY began its 50th year of Service to Clemson University. From a modest beginning as a secret organization, IPTAY has grown into one of the largest athletic scholarship fund raising groups in America. But the success we now enjoy at Clemson did not just happen.

It was during the summer of 1934 that Dr. Rupert H. Fike, a physician from Atlanta, Georgia, had the idea to begin a secret organization, a "fraternity" of sorts, that would raise funds for athletic scholarships for Clemson. On August 20, he recruited eight other gentlemen to meet with him at his home in Atlanta. Meeting with Dr. Fike were: George Suggs, Gene Cox, E.C. Hutchens, Bill Dukes, J.R. Pennell, George Klugh, Milton Berry and Jack Mitchell. Together these men drafted the constitution, created the ritual, and developed the codes and symbols that only initiated IPTAY members knew. Parts of the ritual included a pocket piece with symbols, a secret hand shake, and unusual greetings. Different titles included: Exalted Bengal Tiger (Executive Secretary), Exalted IRYAAS (Head Coach), Bengal Tiger (President), Persian Tiger (Vice President), and Sumaira Tiger (Secretary-Treasurer). Some of the anacronyms used were: "GOCAMS" (Giving our Clemson all my support), "IRYAAS" (I received yours and acknowledge same), and IPTAY (Industry, Preserverance, Temperance, Assistance, Youthfulness), as well as I Pay Ten A Year.

But IPTAY has not succeeded because of secret symbols and initiations. It was only a secret organization for 4 years. From its beginning with 162 charter members, IPTAY continued to grow until, in 1954, Dr. Fike realized a need for reorganization. A complete revamping of the club took place, and it was decided to have a board of directors composed of nine people. Three of these would be appointed by the Chairman of the Athletic Council, with the remaining six being elected to represent the six congressional districts. In 1950, Gene Willimon had been hired as Executive Secretary and would be joined by three officers, a President, a Vice President and a Secretary-Treasurer, that would be elected from and by the Board of Directors. The first IPTAY Board of Directors was comprised of Calhoun Lemon, Vic Chapman, R.C. Edwards, Paul Quattlebaum, W.G. DesChamps, Harper Gault, Edgar Rosamond, and J.O. Freeman. The main objective of the directors was to create more interest in IPTAY and Clemson University. In 1958, IPTAY Representatives were appointed for the first time and this group now numbers over 500 strong and donates untold volunteer hours promoting Clemson.

As the years passed, the numbers continued to grow. There were 5,200 members in 1954 which became 10,000 in 1959 and now number



Rupert Fike



Joe Turner

over 18,000 for the 1983 year. In 1936, Jess Neely said that the sky would be the limit if IPTAY could raise only \$19,000. Thanks to the leadership of people like Gene Willimon, George Bennett, and Joe Turner, IPTAY crossed \$1 milion in 1977, \$2 million in 1979, \$3 million in 1981, \$4 million in 1982, with \$5 million for the 1983 year. The total program has been in the Top 20 for four of the last five years, and with this type of support, it is no wonder that IPTAY has had twenty consecutive record breaking years.

But what is IPTAY? By constitutional definition, IPTAY is a non-profit, tax exempt organization with the primary goal of providing scholarships for student athletes at Clemson University; it is self-supporting. But IPTAY is much more than numbers. IPTAY is 19,000 people who believe that Clemson deserves only the best. And, these people are willing to work unselfishly to make and keep Clemson number one. Athletic Director Bill McLellan believes, "Without a doubt, the unprecedented period of growth in Clemson athletics since 1954 would not have been possible without the support of IPTAY."


In an article written for the Alumni News in 1963 President R.C. Edwards observed, "It is utterly impossible to measure in a material sense all that IPTAY has meant to Clemson in the past generation. It would be equally difficult to predict

all that IPTAY can and will contribute in the years that lie ahead." IPTAY gives scholarships to athletes and that continues to be IPTAY's primary function. In recent years the scholarship program has been expanded, but IPTAY has maintained Dr. Fike's primary purpose of promoting a finer Clemson University through a first class athletic program. Areas of improvement have included lights for Riggs field, funds for the master transportation system, permanent seating for baseball, computer learning aids for the Department of Education, travel funds for the band, and provided the seed grant for the Fine Arts Center. It is through the commitment of IPTAY members that the North Stands Addition became a reality to make Death Valley the finest stadium in the Southeast."

We are completing the first fifty years of a long journey. But where will IPTAY be fifty years down the road? "The key to Clemson's success has been and will continue to be people," according to Joe Turner, Executive Secretary of IPTAY, "If we have unlocked a unique quality on Saturdays at Death Valley or in Littlejohn, it is because of the love and sincerity of the people who support the Tigers. It is this commitment that has taken Clemson through the first 50 years and will certainly keep Clemson "Number One" through the next fifty years."



University President



DR. BILL ATCHLEY,University President

Dr. Bill Lee Atchley possesses a list of credentials that is impressive and noteworthy. He boasts a history of involvement that, not only includes his professional career, but also extends beyond the campus. This background of involvement at the highest level and his background as an administrator were the deciding factors in his selection as the new Clemson president when Dr. R.C. Edwards retired in 1979 after 22 years of guiding the University.

Dr. Atchley is not one to rest on his laurels, however, as he has initiated plans for a major energy research and development center at the University to serve the entire state and he has unveiled plans for a \$25 million, privately funded campaign to endow the Strom Thurmond Center for Excellence in Government and Public Service. In addition, Dr. Atchley has initiated Clemson's "Challenge to Greatness" program, which will raise \$89 million for the University's Centennial celebration in 1989, and he has established the Clemson Medallion, an award which recognizes individuals who have rendered "notable and significant service and support to Clemson and who exeplify the dedication and foresight of its founder."

Dr. Atchley came to Clemson from West Virginia University where he was dean of the College of Engineering beginning in 1975. Under his direction, the engineering department achieved its highest enrollment in the history of the school, and became the largest research department at West Virginia. The engineering department received several grants from the federal government in the fields of energy research, occupational health and safety research, and personal rapid transit research due to Atchley's guidance.

While at West Virginia, President Atchley used his knowledge in the engineering field to work on some of the problems facing our country today. He served as the chairman of Governor's Commission on Energy, Economy, and Environment as well as acting as the science and technology advisor for the West Virginia House of Representatives and Senate. Atchley also served in a similar capactiy for West Virginia Governors

Rockefeller and Moore. Another committee that Atchley chaired was the state environmental committee.

President Atchley has received many honors stemming from his work in engineering. He was named to the list of Who's Who in Engineering Education and is a member of the Academy of Sciences and the Outstanding Educators of America.

He even found the time to serve as the chairman of the American Society for Engineering Education in the Midwest, became a member of the American Society for Civil Engineers, and sat on the West Virginia Board of Registration for Professional Engineers. Presently, Atchley is a member of the board of directors of the American Federal Savings and Loan Association.


Prior to his tenure at West Virginia, Atchley taught at the University of Missouri at Rolla from 1957-1975. He earned his undergraduate degree in civil engineering at Missouri in 1957 and finished his masters work in the same field in 1959 at Missouri. President Atchley then received his doctorate at Texas A&M in 1965.

A very active sports enthusiast, Atchley has a superior knowledge of athletics. His expertise is especially proficient in baseball, a sport he played professionally in the fifties with the New York Giants organization.

President Atchley and his wife, the former Pat Limbaugh, have three children. Julia is a 24-year-old graduate of Southeast Mississippi University with a major in special education. Pam is a 21-year-old senior at Clemson, while David is a 17-year-old senior at nearby Daniel High School.



Athletic Director



BILL McLELLAN, Athletic Director

Clemson Athletic Director Bill McLellan joined a select group of Clemson graduates in the summer of 1982, as he was named a Distinguished Alumnus of Clemson University. It is an honor richly deserved for a man who has done much to significantly improve the standing of the Clemson Athletic Department and the University as a whole on a regional and national spectrum.

In the last decade Clemson's sports program has made a swift rise on the national scene and McLellan's administrative ability is a primary reason. The Tigers have been ranked in the top 36 in the nation the past seven years and overall, four of the last five years Clemson athletics have been ranked in the Top 5 in the nation.

In a sense, Clemson's athletic program has grown as McLellan grew into his role as athletic director. The result is one of the best athletic facilities in the country. "We've been forerunners in a lot of ways, and we've shown that we put what we earn back into our facilities," said McLellan.

Only the third man to own the title of athletic director at Clemson over the last 48 years, McLellan was elevated to his present position February 4, 1971, following what had been more than a decade of service to the University's athletic organization.

A native of Hamer, S.C. the 49-year old McLellan graduated from Dillon High School and entered Clemson where he earned a pair of football letters, and was a member of the Tigers' 1952 Gator Bowl team.

He joined the athletic staff May 1, 1958, from Clemson's Department of Agricultural Economics and Seed Certification where he had spent one year as assistant agronomist and two years as assistant economist.

Although carrying the title of assistant business manager, McLellan had been credited with handling the majority of the department's athletic business and operation long before his appointment into his present role.

In 1966, McLellan was named assistant athletic director and two years later was appointed associated athletic director.

The Tigers can boast of the finest athletic facilities in not only the Atlantic Coast Conference, but in the South as well.

The modern and spacious Jervey Athletic Center is one of the most complete facilities in America, and this complex serves as the home for Clemson's 17 sports - 11 men's and 6 women's.

The basketball Tigers play before packed crowds in attractive Littlejohn Coliseum, and many of the Clemson games are telecast on either regional or national networks.

And the football Tigers, after averaging better than 63,000 attendance at home last fall, play in a remodeled Memorial Stadium this year that will hold some 80,000 people in 1983. The stadium has increased in capacity by 70 percent since 1977.

McLellan earned a BS degree from Clemson in agronomy in '54 and a master's in agricultural economics in '56. He is married to the former Ann Rogers of Fork, S.C. They have four children - Suzy, a graduate of Winthrop College, Cliff and Bill, graduates of Clemson and Arch Anna, a junior at Winthrop.



Bill McLellan has served Clemson as a player, coach and administrator.



Athletic Staff

BOBBY ROBINSON, Director of Athletic Programs



An organization as large as the Clemson Athletic Department requires a multi-million dollar budget and the responsibility for making the business decisions falls on the shoulders of Director of Athletic Programs Bobby Robinson. Robinson came to Clemson in 1973, and has done an outstanding job as Clemson's financial success in all areas has occurred under his guidance.

Robinson's responsibilities include the budgeting and administration of Clemson's football and basketball teams, making travel arrangement's,

administering the grant-in-aid program, hiring athletic department personnel, arranging contracts for the department, and handling all purchases.

Robinson graduated from Furman University in 1968 with a BS degree in business and political science. He was a member of the varsity golf team and the president of the Sigma Alpha Epsilon fraternity chapter at Furman.

Robinson worked in his family's business in Columbia after graduation, and in 1970, was hired to work in the Office of Student Affairs at Clemson. In 1973, he moved to the athletic department and was named assistant to the athletic director in charge of business operations. In 1980, he was elevated to his present position.

Robinson is also the former golf coach of the Tigers. He gave up the position in 1983, to fully concentrate on his duties as associate athletic director. Before he left, however, Robinson guided the Tiger linksters to a fifth-place national finish, the team's highest ever in 1983. Previously, he had guided the team to two other appearances in the national championships and Clemson's first ACC golf title in 1982.

Robinson was born in Columbia, SC, and graduated from A.C. Flora High School in 1964. While in high school, Robinson lettered in golf, football, basketball and baseball. He was also a member of the National Honor Society and the Key Club.

The 34-year-old Robinson is single.

EARLE AMBROSE, Assistant Athletic Director



The Firemen's Fund Agent in the Clemson Athletic Department is Earle Ambrose, as he is a man who wears many hats. In his role as assistant athletic director, Ambrose is responsibile for negotiating numerous contracts for the department, assisting the athletic director in administrative functions, and overseeing the ticket and parking operations for all Clemson sports. As pilot for the athletic department, Ambrose ferrys teams to events, carrys coaches on recruiting trips, and retrieves stolen planes from the Bahamas, as he was

called on to do in the summer of 1983, as one of the department's planes was taken from its hangar.

Ambrose came to Clemson in 1973 to assume direction of the ticket office. He was promoted to the position of assistant to the athletic director in 1979 after serving as ticket manager for six years. During his tenure as ticket manager, sales skyrocketed 48 percent. Ambrose has been an outstanding addition to the department and he continues to aid in the smooth distribution of tickets to Clemson sporting events.

Ambrose joined the Air Force at the age of 18 and he spent 30 years in the service prior to coming to Clemson. He saw combat duty in World War II and he traveled extensively while rising to the rank of colonel.

Ambrose graduated from Greenville High School in his native Greenville in 1942. The 58-year-old Ambrose is married to the former Betty Bradley, the sister of Clemson Sports Information Director Bob Bradley. The Ambroses have two daughters, Jane and Ann, and a son, Skip.

BOB BRADLEY, Sports Information Director



The last few years have seen Clemson athletics rise to a new position of public awareness, and keeping the Tigers in the minds of media and the public alike is the job of Bob Bradley. A recognized leader in his profession, Bradley has received every conceivable award and has become one of the most respected men in the sports information field.

The knowledgable and personable Bradley was elected president of CoSIDA, the national organization of sports information directors, during

1974-75. He received the Arch Ward Award as CoSIDA Man-of-the-Year in 1976 and he was also elected by his peers to the organizations' Hail of Fame. Under Bradley's direction, the Clemson Sports Information Department has won a total of 33 national and state awards for their brochures and press guides in the last five years. During 1979-80, Clemson won nine awards for its work, which was the second highest total among Division I schools that year. The SID office won six awards each in 1980-81 and 1982-83 and garnered a total of nine in 1981-82. Included in the nine awards in 1981-82 were six national award-winning press guides, more than any other school in the country.

Several student assistants who worked under Bradley have gone on to full-time positions in the sports information field, an indication of Bradley's dedication to sports information. Additionally, Bradley was honored this past spring by the South Carolina Athletic Hall of Fame for his special contributions to athletics.

During his college days at Clemson, Bradley was the editor of The Tiger, the student newspaper. In addition to his task of being editor and sports editor of that weekly publication, Bradley also worked for the Greenville News-Piedmont on both a full and part-time basis. Bradley graduated from Clemson in 1951 with a BS degree in textile manufacturing. He served in the Air Force for four years.

The 58-year-old Bradley was born in Randleman, NC, and is a graduate of Greenville (SC) Senior High. Bradley is married to the former Louise Madewell of Dallas, TX. The Bradleys have two children, Dorma, who is married and has one child, Amanda, and Robert, a sportswriter for the Anderson Independent.

JOE WHITE, Academic Advisor



While each sport has a coach in the field, Joe White is the coach for all Clemson athletes in the classroom. As the academic advisor, White's job is to ensure that each of the nearly 400 Tiger athletes make reasonable progress toward a degree in their respective major fields of study.

The 37-year-old White is entering his third year as academic advisor. He came to Clemson in the spring of 1981 from Virginia Tech where he had served in a similiar capacity for five years.


A native of Elizabeth City, NC, White received his BS degree in physical education from Campbell College in 1968. After graduation, he taught physical education and coached in the public school system in Fayetteville, NC, until 1971.

White joined the VPI coaching staff as JV secondary coach in 1972, and was promoted to head JV coach in 1975. He was named academic advisor in 1976.

In addition to his duties as academic advisor at Virginia Tech, White was in charge of the football program for the Hokie all-sports camp for three summers. He also worked as a counselor for the school's basketball camp in 1980.

White is married to the former Joyce Davies of Gastonia, NC. They met in college while he was playing baseball and she was a cheer-leader for the Camels. The Whites are the parents of two children, Michelle (7/28/73) and Chris (5/25/77).

ALLISON DALTON, Assistant Athletic Director for Marketing and Media Relations



The Clemson Tiger Paw is one of the most universally recognized symbols in college athletics, and the man responsible for licensing its use is Allison Dalton. Dalton is entering his fifth year as promotions director and his first as assistant athletic director.

During his tenure, Dalton has been responsible for getting the Tiger Paw copyrighted, which will eliminate any use of the symbol for commercial gains and he oversees the high successful Orange Aids marketing program. As assistant AD, Dalton will will continue to


handle the athletic department's marketing efforts and will oversee the operation of the sports information office.

Dalton, who earned both his bachelor's (1960) and master's (1964) from Clemson in industrial management, served as state campaign co-ordinator for U.S. Senator Strom Thurmond for a year prior to becoming manager of the Clemson House Hotel, a capacity he served in until coming to the athletic department in the fall of 1979.

After receiving his undergraduate degree, he served two years in the U.S. Army as assistant printing control officer at Fort Bliss, TX, and he was discharged as a first lieutenant. Following his master's degree, Dalton was a management trainee and staff assistant for Karastan Mills for two years and was then in partnership with his brother in the furniture and carpet business.

Dalton is married to the former Carolyn Jones of Pickens, SC, and the Daltons are the parents of two children, Brett (4-10-66) and CeCe (3-8-68).

DWIGHT RAINEY, Assistant Athletic Director for Non-Revenue Sports



Clemson's major sports such as football and basketball have become names on the national scene, but just as dramatic has been the Tigers' arrival in non-revenue sports such as soccer and track. Dwight Rainey, who is entering his first year as an assistant athletic director, will be responsible for all areas of these rapidly growing and improving sports.

Rainey, 38, comes to the Clemson administration from the basketball office, where he served as Head Coach Bill Foster's top assistant for the past

eight years. While with the basketball program, Rainey was responsible for recruiting, scheduling, on-the-floor instruction and administrative tasks. Clemson's basketball schedule was ranked among the top 25 hardest schedules in the country while Rainey was in charge of that task.


Rainey was the first assistant hired by Bill Foster upon the head coach's appointment as Clemson, and Rainey had spent nearly one-third of his life in association with Foster. That time included his career as a player and an assistant coach.

He prepped at Clarkston (Ga.) High School where he was a standout athlete, earning letters in basketball, baseball, and golf. He earned a spot on the Georgia All-Star basketball team and led the South squad with a 16-point performance to walk away with the most valuable player honors.

His performance landed him a scholarship at Shorter College (Rome, Ga.) where his association with Foster began. During his stay at Shorter, he paced the Hawks to a 94-23 slate and was a Converse All-America selection as a senior. He was ranked as the eighth-best free throw shooter in the country as a senior.

His coaching debut was made as a Foster assistant at the University of North Carolina at Charlotte where he spent five seasons with the 49ers before coming to Clemson.

SAM COLSON, Strength Training Director



Sam Colson is entering his first year as strength and conditioning coach for the Tigers and he inherits one of the finest programs and most complete weight facilities in the nation. Colson relinquished the reins of the men's track program last May to take his new position when George Dostal left for a similiar position with Atlanta of the NFL.

Colson is no stranger to strength training, as conditioning was a vital part in his success as a standout javelin thrower at Kansas and as he guided the Tiger track team from mediocrity to the

respected program it is now.

As a competitor at Kansas, Colson was a three-time All-American and was NCAA Champion in 1973. He was also a three-time AAU All-American and he was the 1974 AAU National Champion. Colson was the top United States entry in the 1976 Olympics in Montreal, where he was fifth with a throw of 282-4. Colson's best throw came at the US-USSR dual meet in Durham, NC, where he took top honors in 1974. Colson was also named to the Jayhawk Hall of Fame for his accomplishments at Kansas.

Colson, a native of Mankato, KS, came to Clemson in 1974 to complete work on his master's degree in education. He served as an assistant track coach while completing his studies and was named head track coach in 1977.

During his stint as the head coach, Colson's men's cross country



teams captured ACC championships four times, including three straight starting in 1980, and finished in the top 25 teams nationally five out of six years. The women's cross country program grew from fifth in the conference in 1979 to fifth in the nation in 1982. On the track, Colson's teams claimed one ACC title outright and shared another, and 31 Clemson athletes were named All-American.

Colson, 33, is married to the former Cathy Roberto of Concord, CA, and the Colsons are the parents of one son, Nathaniel Howe (5-18-83).

BOBBY DOUGLAS, Equipment Manager



Making sure that Clemson's athletic teams dress as well as they play is the responsiblity of Equipment Manager Bobby Douglas. Douglas takes great pride in the appearance of the Tigers on game days and he also strives to insure the player's safety by keeping the equipment in good working order. Douglas is also responsible for the associated athletic equipment such as football, basketballs, baseball bats, and track hurdles.

Douglas assumed his present job on July 16, 1982, when former equipment


manager Len Gough was named assistant executive secretary of IPTAY. Douglas has served as the assistant equipment manager since December 1978.

Packing and planning for extended road trips has become one of Douglas' specialties, as the Clemson football team went to four bowls in a period of five years and in 1982, traveled to Tokyo, Japan for the Mirage Bowl. The Tiger basketball team is also a frequent traveler, as the team regularly makes trips to Christmas tournaments.

Douglas, born on September 9, 1955, is a 1974 graduate of Toms River High school in New Jersey. He ran cross country, indoor and outdoor track and was a three-year letterman in each sport. He came to Clemson on a track scholarship and ran with the team his freshman year. He went into managing at Clemson as a student in his junior year. During his sophomore year he served as co-Sports editor of the Tiger, the Clemson student newspaper.

Douglas, a native of Montclair, NJ, received his bachelor's degree in industrial education from Clemson in December of 1978 and became assistant equipment manager almost immediately.

VAN HILDERBRAND, Ticket Manager



Seats at Clemson football and basketball games have become very sought-after commodities in the last few years, and it is Van Hilderbrand's job to ensure the smooth distribution of tickets to all Tiger sporting events. In the four years since Hilderbrand took the job as ticket manager, Hilderbrand has distributed more season tickets than ever before for football and basketball.

The demand for tickets has risen as Clemson's athletic teams have continued to win and Hilderbrand has continually met the challenge of finding

places for both fans and students to sit. Hilderbrand will also have the added challenge of handling requests for tickets in the new 15,000 seat addition to Memorial Stadium in 1983.

Hilderbrand, a native of Clover, SC, began working in the ticket office as an undergraduate when he enrolled at Clemson in 1970. He graduated in 1974 with a BS in recreation and park administration.

Hilderbrand worked as athletic supervisor for the Greenwood Recreation Department for two years after graduation, and in 1976, he returned to Clemson as assistant ticket manager. Three years later, he was named to his present position.

Hilderbrand attended Clover Senior High School, where he was a

four-year letterman in basketball and a three-year letterman in baseball. Hilderbrand, 31, is married to the former Diane Harris of Clover. The Hilderbrands have one son, Van, Jr., who was born December 31, 1979, the same day Clemson played in the Peach Bowl.

FRED HOOVER, Assistant Athletic Director



One of the most rapidly changing areas in athletics is the field of sports medicine, and keeping Clemson on the frontier is Fred Hoover. Now in his 23rd year as trainer for the Tigers, the 53-year-old Hoover is responsible for the prevention, treatment and rehabilitation of injuries to Clemson's athletes. In addition, Hoover, who was named assistant athletic director in the summer of 1983, is responsible for purchasing of athletic equipment, supervising the medical staff, making travel arrangements, and directing the training table.

A native of Jacksonville, FL, Hoover graduated with a BS degree in physical education from Florida State in 1953. He later served as trainer at his alma mater for two stints, 1952-53 and from 1957-58, before coming to Clemson in 1959.

Professionally, "Doc" Hoover has held just about every administrative post with the National Athletic Trainers Association, including national president, and he is an affiliate member of the American Orthopedic Society for Sports Medicine. In 1981, Hoover was enshrined in the Citizens Savings-Helms Athletic Foundation Hall of Fame for his work. In the spring of 1982, he was named a consultant to the South Carolina Medical Association - Medical Aspects of Sports Committee. He is also a member of the Clemson Hall of Fame.

Hoover is married to the former Elva Cook of Mt. Vernon, IL, and the Hoovers have two children--Catherine, a Clemson graduate who is married, and Bryan, a senior at Clemson.

JOE TURNER, Executive Secretary of IPTAY



For the past four years, Clemson's IPTAY club has been recognized as the number-one athletic scholarship fundraising organization in America and Executive Secretary Joe Turner has been one of the prime movers in IPTAY's growth.

IPTAY received a record 2.9 million dollars in 1979-80, Turner's first year as executive director, and after hitting the three and four million dollar mark in succeeding years, IPTAY raised a total of 5.0 million dollars for 1982-83. Turner has also been largely responsible for

maintaining IPTAY's 20-year record of increasing yearly contributions.

Turner graduated from Clemson with a BS degree in industrial management in 1971, and while he was an undergraduate, he was a Dean's List student. He was a member of the Blue Key and Tiger Brotherhood honorary fraternities and he was named to Who's Who in American Colleges and Universities.


Turner's professional service to Clemson began in 1971 when he took the position of associate director of alumni relations. During his tenure with the Alumni Association, Turner completed work on his master's degree in management. He was named executive secretary of IPTAY in 1979.

The 34-year-old Turner is a native of Williston, SC, and he graduated from Williston-Elko High School in 1967. He is married to the former Cathy Anne Campbell of Gadsden, AL, and the couple has two sons, Joseph Jackson, Jr. (7/13/76) and Tate (3/2/81), and one daughter, Anne (12/17/78).







Tim Bourret Assoc. SID




Rick Brewer Asst. Ticket Mgr.



Len Gough Asst. Exec. Sec. IPTAY



Dr. Jud Hair Team Physician



Bert Henderson Asst. Trainer



Frank Howard Legend



Les Jones Dir. of Facilities



Kim Kelly-Bishop Asst. SID



June Roach Football Secretary



Larry Sutton Asst. Trainer



Elaine Swearingen Football Secretary



Paul Wessinger Asst. Equip. Mgr.



Joann West Assoc. Ticket Mgr.

YEARLY ATTENDANCE

YEARLY ATTENDANCE												
Games n Played	Season Attend.	Average Attend.	Home Games	Home Attend.	Avg. Home Attend.	Season	Games Played	Season Attend.	Average Attend.	Home Games	Home Attend.	Avg. Home Attend.
9	100,500	11,167	3	25,500	8,500	1960	10	247,780	24,778	5	141,080	28,286
10	147,500	14,750	2	18,000	9,000	1961	10	310,000	31,000	5	132,000	26,400
9	126,000	14,000	2	20,000	10,000	1962	10	291,640	29,164	5	158,000	31,600
9	115,000	12,777	2	17,000	8,500	1963	10	318,587	31,859	4	103,496	25,874
10	100,500	10,050	3	23,500	7,833	1964	10	260,725	26,073	4	112,000	28,000
8	65,000	8,125	2	7,500	3,750	1965	10	333,736	33,374	4	113,000	28,250
9	79,000	8,777	2	13,500	6,750	1966	10	355,286	35,529	4	146,237	36,559
10	138,986	13,899	4	38,000	9,500	1967	10	389,618	38,962	5	206,275	41,255
9	155,500	17,277	3	44,000	14,666	1968	10	386,432	38,643	4	147,434	36,859
9	149,000	16,556	3	37,000	12,338	1969	10	339,936	33,994	4	136,252	34,063
11	216,614	19,692	4	66,500	16,625	1970	11	367,347	33,395	6	205,376	34,229
10	188,996	18,899	5	79,000	15,800	1971	11	398,222	36,200	5	154,741	30,948
10	248,606	24,861	4	81,000	20,250	1972	11	398,732	36,248	5	192,456	38,491
10	242,843	24,284	3	44,500	14,833	1973	11	411,477	37,407	6	188,500	31,417
9	189,161	21,017	2	44,000	22,000	1974	11	440,384	40,034	6	251,424	41,904
9	192,960	21,400	4	76,000	19,000	1975	11	487,436	44,312	5	195,873	39,174
10	197,500	19,750	4	51,500	12,875	1976	11	459,845	41,804	5	221,486	44,297
10	211,711	21,177	5	98,000	19,600	1977	12	580,067	43,339	5	235,152	47,030
5 11	301,552	27,413	4	71,000	17,750	1978	12	599,793	49,983	6	321,763	53,627
7 10	213,000	21,300	4	73,000	18,250	1979	12	641,109	53,426	6	353,576	58,929
3 11	352,000	32,000	5	121,000	24,200	1980	11	567,436	58,282	6	369,770	61,628
11	357,856	32,532	4	119,000	29,750	1981	12	683,871	56,989	6	371,152	61,859
						1982	11	592,902	53,900	6	380,679	63,446
100000000000000000000000000000000000000	Played 9 10 9 10 9 10 9 11 10 10 10 10 10 11 10 11 10 11 11 11	In Played Attend. 9 100,500 10 147,500 9 126,000 9 115,000 10 100,500 8 65,000 9 79,000 10 138,986 9 149,000 11 216,614 10 188,996 10 242,843 10 242,843 10 197,500 11 301,552 10 213,000 11 352,000	In Played Attend. Attend. 9 100,500 11,167 10 147,500 14,750 9 126,000 14,000 9 115,000 12,777 10 100,500 10,050 8 65,000 8,125 9 79,000 8,777 10 138,986 13,899 10 138,986 13,899 11 216,614 19,692 10 188,996 18,899 10 248,606 24,861 10 242,843 24,284 2 9 189,161 21,017 3 9 192,960 21,400 4 10 197,500 19,750 4 10 197,500 19,750 5 11 301,552 27,413 6 11 301,552 27,413 7 10 213,000 21,300 8 11 352,00	In Played Attend. Attend. Games 9 100,500 11,167 3 10 147,500 14,750 2 9 126,000 14,000 2 9 115,000 12,777 2 10 100,500 10,050 3 8 65,000 8,125 2 9 79,000 8,777 2 10 138,986 13,899 4 9 155,500 17,277 3 9 149,000 16,556 3 11 216,614 19,692 4 10 188,996 18,899 5 10 248,606 24,861 4 10 242,843 24,284 3 2 9 192,960 21,400 4 3 9 192,960 21,400 4 4 10 197,500 19,750 4 5 11 30	Games on Played Season Attend. Average Attend. Home Games Attend. 9 100,500 11,167 3 25,500 10 147,500 14,750 2 18,000 9 126,000 14,000 2 20,000 9 115,000 12,777 2 17,000 10 100,500 10,050 3 23,500 8 65,000 8,125 2 7,500 9 79,000 8,777 2 13,500 10 138,986 13,899 4 38,000 10 138,986 13,899 4 38,000 10 149,000 16,556 3 37,000 10 188,996 18,899 5 79,000 10 188,996 18,899 5 79,000 10 248,606 24,861 4 81,000 10 197,500 19,750 4 51,500 10 211,711 </td <td>Games Played Season Attend. Average Attend. Home Games Home Attend. Avg. Home Attend. 9 100,500 11,167 3 25,500 8,500 10 147,500 14,750 2 18,000 9,000 9 126,000 14,000 2 20,000 10,000 9 115,000 12,777 2 17,000 8,500 10 100,500 10,050 3 23,500 7,833 8 65,000 8,125 2 7,500 3,750 9 79,000 8,777 2 13,500 6,750 10 138,986 13,899 4 38,000 9,500 10 138,986 13,899 4 38,000 9,500 10 149,000 16,556 3 37,000 12,338 11 216,614 19,692 4 66,500 16,625 10 188,996 18,899 5 79,000 15,800 <</td> <td>Games of Played Season Attend. Average Attend. Home Games Attend. Avg. Home Attend. Season Beason Attend. Season Beason Attend. Season Beason Be</td> <td>Games Played Attend. 9 100,500 11,167 3 25,500 8,500 1960 10 10 10 147,500 14,750 2 18,000 9,000 1961 10 9 126,000 14,000 2 20,000 10,000 1962 10 9 115,000 12,777 2 17,000 8,500 1963 10 10 100,500 10,050 3 23,500 7,833 1964 10 8 8 65,000 8,125 2 7,500 3,750 1965 10 10 138,986 13,899 4 38,000 9,500 1967 10 10 138,986 13,899 4 38,000 9,500 1967 10 10 138,986 13,899 4 38,000 14,666 1968 10 10 138,986 13,899 4 66,500 14,666 1968 10 10 10 10 10 10 10 10 10 10 10 10 10</td> <td> Games Played Attend. Average Attend. Attend. Attend. Season Attend. Played Attend. Season Attend. 9 100,500 11,167 3 25,500 8,500 1960 10 247,780 10 147,500 14,750 2 18,000 9,000 1961 10 310,000 9 126,000 14,000 2 20,000 10,000 1962 10 291,640 9 115,000 12,777 2 17,000 8,500 1963 10 318,587 2 10 100,500 10,050 3 23,500 7,833 1964 10 260,725 3 8 65,000 8,125 2 7,500 3,750 1965 10 333,736 9 79,000 8,777 2 13,500 6,750 1966 10 355,286 10 138,986 13,899 4 38,000 9,500 1967 10 389,618 6 9 155,500 17,277 3 44,000 14,666 1968 10 386,432 7 9 149,000 16,556 3 37,000 12,338 1969 10 339,936 11 216,614 19,692 4 66,500 16,625 1970 11 367,347 367,3</td> <td> Games Played Attend. Attend. Attend. Games Attend. Attend. Season Played Attend. Season Played Attend. Season Attend. Season Played Attend. Season Attend. Season Played Attend. Season Season Played Attend. Season Season Played Attend. Season Seaso</td> <td> Games Attend. Attend. Attend. Attend. Season Attend. Season Attend. Attend. Attend. Season Attend. Attend. </td> <td> Games Played Attend. Average Attend. Attend. Attend. Attend. Attend. Season Played Attend. Attend. </td>	Games Played Season Attend. Average Attend. Home Games Home Attend. Avg. Home Attend. 9 100,500 11,167 3 25,500 8,500 10 147,500 14,750 2 18,000 9,000 9 126,000 14,000 2 20,000 10,000 9 115,000 12,777 2 17,000 8,500 10 100,500 10,050 3 23,500 7,833 8 65,000 8,125 2 7,500 3,750 9 79,000 8,777 2 13,500 6,750 10 138,986 13,899 4 38,000 9,500 10 138,986 13,899 4 38,000 9,500 10 149,000 16,556 3 37,000 12,338 11 216,614 19,692 4 66,500 16,625 10 188,996 18,899 5 79,000 15,800 <	Games of Played Season Attend. Average Attend. Home Games Attend. Avg. Home Attend. Season Beason Attend. Season Beason Attend. Season Beason Be	Games Played Attend. 9 100,500 11,167 3 25,500 8,500 1960 10 10 10 147,500 14,750 2 18,000 9,000 1961 10 9 126,000 14,000 2 20,000 10,000 1962 10 9 115,000 12,777 2 17,000 8,500 1963 10 10 100,500 10,050 3 23,500 7,833 1964 10 8 8 65,000 8,125 2 7,500 3,750 1965 10 10 138,986 13,899 4 38,000 9,500 1967 10 10 138,986 13,899 4 38,000 9,500 1967 10 10 138,986 13,899 4 38,000 14,666 1968 10 10 138,986 13,899 4 66,500 14,666 1968 10 10 10 10 10 10 10 10 10 10 10 10 10	Games Played Attend. Average Attend. Attend. Attend. Season Attend. Played Attend. Season Attend. 9 100,500 11,167 3 25,500 8,500 1960 10 247,780 10 147,500 14,750 2 18,000 9,000 1961 10 310,000 9 126,000 14,000 2 20,000 10,000 1962 10 291,640 9 115,000 12,777 2 17,000 8,500 1963 10 318,587 2 10 100,500 10,050 3 23,500 7,833 1964 10 260,725 3 8 65,000 8,125 2 7,500 3,750 1965 10 333,736 9 79,000 8,777 2 13,500 6,750 1966 10 355,286 10 138,986 13,899 4 38,000 9,500 1967 10 389,618 6 9 155,500 17,277 3 44,000 14,666 1968 10 386,432 7 9 149,000 16,556 3 37,000 12,338 1969 10 339,936 11 216,614 19,692 4 66,500 16,625 1970 11 367,347 367,3	Games Played Attend. Attend. Attend. Games Attend. Attend. Season Played Attend. Season Played Attend. Season Attend. Season Played Attend. Season Attend. Season Played Attend. Season Season Played Attend. Season Season Played Attend. Season Seaso	Games Attend. Attend. Attend. Attend. Season Attend. Season Attend. Attend. Attend. Season Attend. Attend.	Games Played Attend. Average Attend. Attend. Attend. Attend. Attend. Season Played Attend. Attend.

Paws For Pushups

Of all the colorful sidelights to Tiger football – running down the Hill, pep rallies, Tigerama – the antics of that sideline showman, the Tiger, stand out. It has been nearly 30 years since the human Tiger first made his appearance in Death Valley and many Tiger stories get better each time they are retold.

The Tiger's tail is a much-sought-after prize at away games, as frequent attempts to claim the trophy have resulted in fight between the student bodies of the opposing schools. Tigers have been seen on goal posts, riding motorcycles, marching in visiting schools' bands, kissing homecoming queens, and generally getting into all kinds of mischief. But, THE Tiger tradition that has gained the most attention is the pushups.

Tiger mascot Zack Mills started a new tradition in the fall of 1978 by doing pushups for every point Clemson scored. This doesn't appear to be so difficult at first glance, but the pushups are done cumulatively. That is, when the gridiron Tigers scored to bring their point total to 17, the mascot Tiger would also do 17 pushups. When the team scored to bring the total to 24, the Tiger would do 24 more pushups, not just seven more. During the 1978 season, Mills established four Tiger pushup records, including the NCAA single season mark of 1,334 pushups in 12 games.

Mills served as the Tiger for two seasons, and in 1980, he turned the stripes of the suit over to Ricky Capps. The rookie Tiger could only manage 600 pushups, as the football Tigers of 1980 were not the scoring machine they had been the two previous years.

In 1981, things picked up, as the on-field Tigers lit up scoreboards to the tune of 338 points in 12 games. Due to the efforts of the National Champions, Capps concluded his senior season with 1,155 pushups, which nearly doubled his 1980 output, and Capps ended his career with 1,755 pushups.

Capps will also be remembered for the setting of the individual game pushup record. On Halloween Day 1981, Clemson scored 82 points



against Wake Forest on the way to setting 11 Clemson records and tying three others, setting four conference records and three stadium records. While the team was running up and down the field, Capps was pumping off a total of 465 pushups, a pushup total that may not be broken.

The mascot from Wake Forest showed how spirited he was when Clemson scored its 76th point. Capps was near the point of exhaustion when the Deacon came to the aid of his fellow mascot. The Deacon did the 76 pushups for the Tiger, as the fans counted the total. Clemson scored again to make their point total 82, and Capps, now sufficiently rested, was able to complete the 82 pushups. Capps was recognized by Tiger Band at the 1982 Orange Bowl, as he was allowed to dot the "i" in Tigers, an honor usually reserved for dignitaries and other big-wigs.

Capps made the symbolic passing of the head to Randy Faile for the 1982 season, and Faile proceeded to bring further honor to the Clemson Tiger as he was named National Universal

Cheerleader Association Mascot-of-the-Year at the national championships in Dallas, TX. Faile, a native of Aiken, SC, also was the first Tiger to perform overseas, as he worked off 72 pushups in the Mirage Bowl in Japan. Faile will be among the returning lettermen this fall, looking to add to his career total of 954 pushups in his senior season.

While it appears that the man inside makes the Tiger what he is, the suit is also a story in itself. The head weighs in at about 20 pounds, while the suit tips the scale at 45 pounds. The stripes are lined and quilted, which makes for a lot of weight loss to the Tiger's soul during a ball game. Mills, Capps, and Faile all report shedding up to 12 pounds in a single game, and to keep the suit from smelling like the inside of an old sweatsock, it must be cleaned three times a football season.

The legend of the Clemson Tiger continues to grow, and the question, 'Who is that masked man?' will be heard more and more frequently in the coming years.

Faile's Quarter-by-Quarter Pushups in 1982

	All-Time Pushup Records
First Quarter:	42 by Zack Mills vs. South Carolina (1978)
Second Quarter:	175 by Ricky Capps vs. Wake Forest (1981)
Third Quarter:	187 by Ricky Capps vs. Wake Forest (1981)
Fourth Quarter:	109 by Zack Mills vs. The Citadel (1978)
Single Game:	465 by Ricky Capps vs. Wake Forest (1981)
Away Game:	251 by Zack Mills vs. Wake Forest (1978)
Home Game:	465 by Ricky Capps vs. Wake Forest (1981)
Overseas Game:	72 by Randy Faile vs. Wake Forest (1982)
Bowl Game:	62 by Ricky Capps vs. Nebraska (1981)
Season:	1,334 by Zack Mills (1978)
Career:	1,801 by Zack Mills (1978-79)

	1st	2nd	3rd	4th	Total
Georgia	7	0	0	0	7
Boston College	7	14	0	17	38
Western Carolina	9	9	36	0	54
Kentucky	7	14	21	24	66
Virginia	7	116	89	0	212
Duke	7	63	35	91	196
N.C. State	21	45	69	0	135
North Carolina	3	23	16	0	42
Maryland	7	14	21	24	66
South Carolina	7	14	0	45	66
Wake Forest	32	0	19	21	72
TOTALS	114	312	306	222	954

Clemson Hall of Fame

Name	Sport(s)	Years In Sports	Year Inducted	Major Accomplishments
Rusty Adkins	Baseball	1965-67	1977	Clemson's only 3-time baseball All-American
F.E. Armstrong	Football	1918-20	1978	5-year letterman, 3-time co-captain
Stumpy Banks	Football	1915-19	1975	All-State 3 years, All-Southern 1919, 2-time Capt.
Joe Net Berry	Football	1934-36	1981	Honorable Mention All-American, capt. of 1936 team.
Joe Blalock	Football	1939-41	1973	Two-time All-American in football
	Basketball	1940-41		
Shad Bryant	Football	1937-39	1979	Clemson's all-time kick returner, All-
				Southern Conference in 1939
Jackie Calvert	Track	1949-51	1977	All-American football safety in 1950
	Football	1948-50		
Ty Cline	Baseball	1959-60	1978	All-American in 1969, .336 career average
Roger Collins	Soccer	1969-70	1978	Two-time All-American in track, All-ACC in soccer
riogor comino	Track	1968-70	1070	TWO time All Minerical Intrack, All Accountsocces
Fred Cone	Football	1948-50	1973	Clemson's first 2,000-yard rusher,
i ica conc	1 Ootball	1340-30	1373	3rd all-time leading scorer.
Russell Dorn	Boxing	1937-38	1979	
John Dunkelberg	Track			Two-time Southern Conference boxing champ.
		1958-60	1976	6 letters, set two ACC track records.
R.H. Fike	President IPTAY	1934-54	1978	Founder of IPTAY
Mac Folger	Football & Track	1934-36	1975	Led Clemson in rushing & scoring in 1936.
George Fritts	Football	1939-41	1977	3-year starter in football and track,
D-1	Track	1940-42		All-South in football.
Bobby Gage	Football	1945-48	1976	All-American safety in 1948.
Rusty Gerhardt	Baseball	1969-71	1982	All-American pitcher.
Mutt Gee	Football	1914-17	1975	All-State (1916-17), All-Southern (1917)
Frank Gillespie	Baseball	1943, 47-49	1977	3-sport letterman, Southern Conference Athlete
	Football	1946-48		of the Year, President of Senior Class.
	Basketball	1947-49		
R.G. Hamilton	Football	1896	1981	First Clemson football captain.
John Heisman	Football	1900-03	1981	Coached Clemson to first undefeated season and
				won 83 percent of his games.
Douglas Hoffman	Baseball	1957-59	1980	All-American, MVP of NCAA regional in baseball
	Basketball	1956-59		
P.B. Holtzendorff	Swimming, Tennis	1938-41	1976	Tennis & Swimming captain in 1941, led Clemson
				to Southern Conference swim title in 1939.
Fred Hoover	Trainer	1958-Present	1982	National Hall of Fame trainer.
Frank Howard	Football & AD	1940-71	1973	Coached Clemson to 6 bowls, 6 ACC titles and 165 wins.
Bob Hudson	Football	1947-50	1980	Four-year letterman in football & track.
	Track	1948-51		. our your rottormarmirootban a traon.
Frank Jervey	Benefactor	1914-83	1975	Mr. Clemson, served athletic dept. in various
			.0,0	advisory and economic capacities.
Robert Jones	Basketball	1927-29	1974	All-South Atlantic end as player, football &
	Football	1928-30	1074	golf coach for 39 years.
	Football Coach	1931-69		guir cuacifiui 35 years.
Joe Landrum	Baseball	1946-47	1974	Clampon's first baseball All American (1017)
Bull Lightsey	Football	1917-20	1976	Clemson's first baseball All-American (1947)
Randy Mahaffey	Basketball	1965-67	1975	Two-time All-Southern Conference lineman.
Bill Mathis	Football	1957-59		Three-time Academic All-ACC
Ray Mathews	Baseball	1957-59	1979	Started on 3 bowl teams, played 11 years pro football
ay mamows	Football		1978	Ranks in top 4 in 5 offensive football categories,
John Maxwell		1947-50	1074	Top 5 in Pittsburgh Steeler history in receiving.
Banks McFadden	Football	1902-03	1974	Led Clemson to 10-2 record in two years.
Dariks Micr addell	Track, Football	1937-40	1973	Named Nation's Most Versatile Athlete in 1939-40.
Horman MaCaa	Basketball	1001.00	4070	First two-sport All-American in Clemson history.
Herman McGee	Trainer	1934-80	1976	National Training Hall of Fame, served Clemson 46 years.
Dr. Lee Milford	Chairman Athletic	1930-54	1981	Chairman of Athletic Council for 25 years.



Jess Neely	Football & AD	1931-39	1979	Head Football Coach, took Clemson to first
			1071	major bowl, 1940 Cotton Bowl.
Rock Norman	Track	1940-57	1974	Built foundation of Track program as coach 17 years.
	Basketball	1941-46	1070	All A in 4054 in bosoball
Billy O'Dell	Baseball	1952-54	1973	All-American in 1954 in baseball.
Harry Olszewski	Football	1965-67	1980	Concensus All-American in 1967.
Suzie Owens	Football	1919-20	1980	Captain of baseball, top offensive
	Baseball	1920-21		lineman in football.
Choppy Patterson	Basketball	1959-63	1981	First team All-ACC 1960, 2nd team (1961).
D.K. Pressley	Football	1926-28	1978	Captain of 1928 team, All-Southern Conference.
Flint Rhem	Baseball	1920-23	1979	Pitched 12 seasons in major leagues, 20-game winner.
R.R. Ritchie	Administrator	1955-71	1980	Chairman of Athletic Council for 17 years.
Rick Robbins	Academics	1967-80	1982	13-year Academic Advisor.
Wallace Roy	Track	1924-26	1977	Track All-American in 1925, Best Athlete
	Football	1925-26		in State in 1926.
	Basketball	1925-26		
William Schilletter	Football	1911-14	1973	Captain of 1914 team, 4-year letterman.
Bob Sharpe	Football	1938-40	1982	Team captain, 1940.
Glenn Smith	Football	1955-58	1982	All-Southern receiver
Hoke Sloan	Tennis	1930-59	1977	Built foundation of Clemson tennis,
IONG OIGGIT				charter member of IPTAY.
Glenn Smith	Football	1949-51	1982	All-Southern receiver.
John Snee	Basketball	1949-52	1976	All-Southern, 1952, led team in scoring 3 years.
	Baseball	1957-59	1979	All-NCAA regional (1958-59),
Hal Stowe				All-College World Series (1959)
Charlie Maters	Football	1967-69	1981	Winner of Frank Howard Award (1970), played on
Charlie Waters	1 00104			two Super Bowl Champions with Dallas.
LIM/-U-	Football	1954-56	1974	All-American running back in 1957.
Joel Wells	Football	1957-59	1981	Academic All-American, 1957.
Harvey White	Football	1936-38	1975	All-South in 1937, all-state 1937 and 1938.
Charles Wood, Jr.	Football	1948-50	1980	All-South in 1950.
Stephen Wyndham		1962-64	1982	Four-time ACC Champion.
Jimmy Wynn	Track	1953-57	1974	Clemson's first All-ACC player, 2nd ranked
Bill Yarborough	Basketball	1333-37	, , ,	all-time scorer.
	Destable	1955-58	1982	First-team All-ACC.
Vince Yockel	Basketball	1900-00	1002	

Tiger Radio Network

While the Clemson football team has reached many milestones over the last couple years, "The Voice of the Tigers" has also reached some significant plateaus. Last year Jim Phillips broadcasted his 175th Clemson football game and his 400th Tiger basketball game. His voice is synonomous with Clemson athletics.

Since 1968 Phillips has described the action with his staccato and accurate style. Five times the Sportscaster-of-the-Year in the state of South Carolina, Phillips is regarded as one of the best in the South.

Dedication is also one of his watchwords. This was never more evident than at the 1982 Western Carolina football game when he broadcast the contest just five days after disc surgery. He did the game standing up with a walker the entire contest, but radio listeners never knew the difference.

He is equally versed and successful in his account of Clemson basketball and baseball playoff games. In 1982-83 his streak of 386 straight basketball broadcasts was broken when he could not be in two places at the same time. He missed the basketball season opener in Anchorage, AL, as he was describ-

ing the Clemson Tiger football team's ACC championship clinching victory in Tokyo, Japan. But, he did not miss another game the rest of the season and has now broadcast 414 Clemson basketball games in the 16 years he has been associated with the network.

The former President of the Atlantic Coast Conference Sportswriter Association also serves as host of Clemson football and basketball coaches shows on radio and television. He was also a veteran of a dozen years as Sports Director at WFBC-TV.


A native of Youngstown, OH, Phillips is also the sports director of WFBC-radio in Greenville, SC, where he hosts a successful sports talk show that airs five nights a week.

Prior to coming to Greenville, Phillips did play-by-play for Kent State University in both football and basketball for two years. During that period, he was the sports and program director for WFAH radio in Alliance, OH. He also free-lanced a late night sports show on WJAN-TV in Canton, OH.

Tim Bourret will handle the color commentary for the Tiger football network. Clemson's associate sports information director has worked with Phillips on Tiger basketball games the last four years, and this will be his second year on football broadcasts. Bourret holds an undergraduate degree in Finance and a master's degree in communications from the University of Notre Dame. Over the

last five years 33 of his press guides and programs have won national awards.

WFBC AM/FM, headed by general manager Bruce Buchanan, will again be the flagship station for the Clemson Network, with as many as 70 stations to air the Clemson games for 1983. The network will be handled through the office of Greg Anderson at WFBC in Greenville. Any questions regarding the network should be directed at Greg at (803) 271-9200 or Allison Dalton, Clemson assistant athletic director, at (803) 656-2101.



1982 Honors

1982 Clemson Football Honors, **Awards and Accomplishments**

TEAM

Ranked 8th in Final AP Poll Best Two-year record in Division 1-A (21-1-1 tied with SMU) Most ACC players-of-the-week (12) Atlantic Coast Conference Champions Third most NFL draft picks in the nation (10 selections)



CLIFF AUSTIN, TB

All-ACC AP All-ACC All-State

Football News Honorable Mention All-American State Fair Association MVP vs. South Carolina Played in Blue-Gray Game ACC Offensive Back-of-the-Week vs. Kentucky ACC Offensive Back-of-the-Week vs. Duke State Offensive Back-of-the-Week vs. Kentucky State Offensive Back-of-the-Week vs. Duke

State Offensive Back-of-the-Week vs. South Carolina Set Clemson Single Season Rushing Yardage Record (1064)

Third round draft pick of New Orleans Saints

DAN BENISH, DT

Football News Honorable Mention All-American Preseason All-ACC Selected for Hula Bowl ACC Defensive Lineman-of-the-Week vs. Georgia ACC Defensive Lineman-of-the-Week vs. Virginia State Defensive Lineman-of-the-Week vs. Georgia State Defensive Lineman-of-the-Week vs. Virginia

BRIAN BUTCHER, OG

State Offensive Lineman-of-the-Week vs. Maryland 11th round draft pick of Minnesota Vikings

TIM CHILDERS, SS

Football News Honorable Mention All-American

K. D. DUNN, TE

ACC Offensive Lineman-of-the-Week vs. Wake Forest

JAMES FARR, OG

All-State

Football News Honorable Mention All-American Hardee's Lineman-of-the-Game vs. South Carolina State Offensive Lineman-of-the-Week vs. North Carolina

JOE GLENN, DE

ESPN Player-of-the-Game for Clemson

DALE HATCHER, P

All-State

Preseason All-ACC

Set Clemson single-game punting record vs. Kentucky (55.3)

ANDY HEADEN, DE

All-ACC AP All-ACC

All-State

Football News Honorable Mention All-American ACC Defensive Lineman-of-the-Week vs. N.C. State 8th round draft pick of New York Giants

DONALD IGWEBUIKE, PK

Preseason All-ACC

Kicked longest field goal in ACC in 1982 (55 yards at N.C. State)

HOMER JORDAN, QB

MVP of Mirage Bowl

Football News Honorable Mention All-American Preseason All-ACC

TERRY KINARD, FS

Chevrolet National Defensive Player-of-the-Year State of South Carolina Player-of-the-Year

Schlitz Most Valuable Player-of-the-Year

3rd in voting for ACC Player-of-the-Year

Unanimous & Consensus All-American

Named State Amateur Athlete of Year by South Carolina Hall of Fame

1st Team AP All-American

1st Team UPI All-American

1st Team Kodak/AFCA All-American

1st Team Football Writers All-American

1st Team The Sporting News All-American

1st Team Football News All-American

1st Team Walter Camp All-American

1st Team College & Pro Football Newsweekly All-American

1st Team MasterCard/FN Senior All-American

1st Team NEA All-American

Playboy Preseason All-American

All-ACC

AP All-ACC

All-State

Preseason All-ACC

Selected for Hula Bowl

Selected for Senior Bowl

(Voted Outstanding Defensive Player of Game)

Chevrolet Player-of-the-Game vs. Maryland

ACC Defensive Back-of-the-Week vs. Western Carolina

ACC Defensive Back-of-the-Week vs. Maryland

State Defensive Back-of-the-Week vs. North Carolina

State Defensive Back-of-the-Week vs. Maryland

Tied ACC Career Interception Record (17)

Set Clemson Career Interception Record (17)

First round draft pick of New York Giants (10th pick overall)

OTIS LINDSEY, LB

Strength Team All-American

FRANK MAGWOOD, WR

AP All-ACC

Preseason All-ACC

Chevrolet Player-of-the-Game vs. Boston College

12th round draft pick of New York Giants

BOB MAYBERRY, OT

Football News Honorable Mention All-American
Preseason All-ACC
11th round draft pick of Seattle Seahawks

JEFF McCALL, FB

Chevrolet Player-of-the-Game vs. Virginia 7th round draft pick of Los Angeles Raiders

CHUCK McSWAIN, TB

ESPN Player-of-the-Game vs. NC State Number-three ranked rusher in Clemson history 5th round draft pick of Dallas Cowboys

BOB PAULLING, PK

AP All-ACC

WILLIAM PERRY, MG

OPI Honorable Mention All-American
Football News Honorable Mention All-American
Sophomore defensive player of the year by Football News
All-ACC
AP All-ACC
All-State
Preseason All-ACC
Chevrolet Player-of-the-Game vs. Georgia

STEVE REESE, OG

ACC Rookie-of-the-Week vs. Virginia

JOHNNY REMBERT, LB

The Sporting News Honorable Mention All-American
All-ACC
AP All-ACC
All-State
Selected for Blue-Gray Game (withdrew because of injury)
Selected for Senior Bowl (withdrew because of injury)
ACC Defensive Lineman-of-the-Week vs. Duke
ACC Defensive Lineman-of-the-Week vs. North Carolina
4th round draft pick of New England Patriots

JAMES ROBINSON, DT

State Defensive Lineman-of-the-Week vs. NC State



Johnny Rembert (90) and Terry Kinard (43) were both All-Americans on Clemson's defense last year.

DANNY TRIPLETT, LB

Football News Honorable Mention All-American
Played in Blue-Gray Game
ACC Defensive Back-of-the-Week vs. South Carolina
11th round draft pick of Los Angeles Rams

STARTING LINEUPS FOR 1982

	Georgia	BOSTON	WESTERN	KENTUCKY	Virginia	DUKE	N.C. State	NORTH	Maryland	SOUTH	Wake Forest
OFFENSE TE LT LG C RG RT SE FLK RB QB TB FB PK	Diggs G. Brown Farr Massaro Butcher Mayberry Stockstill Magwood Jordan Austin McCall Paulling	Dunn G. Brown Farr Massaro Butcher Mayberry Stockstill Magwood Jordan C. McSwain Mack Igwebuike	Dunn G. Brown Farr Swing Butcher Mayberry Stockstill Magwood Jordan Austin McCall Paulling	Dunn G. Brown Farr Massaro Butcher Mayberry Stockstill Alley Eppley Austin Mack Paulling	Dunn G. Brown Farr Massaro Butcher Mayberry Magwood C. McSwain Jordan Austin Mack Paulling	Dunn G. Brown Farr Massaro Butcher Mayberry Stockstill R. McSwain Eppley Austin McCall Paulling	Dunn G. Brown Farr Massaro Butcher Mayberry Magwood C. McSwain Eppley Austin McCall Paulling	Dunn G. Brown Farr Massaro Butcher Mayberry Stockstill Magwood Eppley Austin McCall Paulling	Dunn G. Brown Farr Massaro Butcher Mayberry Stockstill Magwood Eppley Austin McCall Paulling	Diggs G. Brown Farr Massaro Butcher Mayberry Stockstill Magwood Jordan Austin McCall Paulling	Diggs G. Brown Farr Massaro Butcher Mayberry Stockstill Magwood Jordan C McSwain McCall Paulling
DEFENSE LE LT MG RT RE RLB LLB LC RC SS FS	Glenn Benish Perry R. Brown Headen Rembert Triplett Arrington Watson Childers Kinard	Glenn Benish Devane Scott Headen Rembert Triplett Arrington Watson Childers Kinard Hatcher	Glenn Benish Perry Scott Headen Lindsey Triplett T. Davis Watson Suttle Kinard Hatcher	Pickett Benish Devane Scott Headen Rembert Lindsey T. Davis Watson Childers Kinard Hatcher	Pickett Benish Perry Scott Headen Rembert Lindsey T. Davis Pleasant Suttle Kinard Hatcher	Pickett Anthony Devane Scott Headen Rembert Lindsey T. Davis Pleasant Childers Kinard Hatcher	Pickett Anthony Perry Scott Headen Rembert Lindsey T. Davis Pleasant Childers Kinard Hatcher	Pickett Robinson Perry Scott Headen Rembert Lindsey T. Davis Pleasant Childers Kinard Hatcher	Pickett Robinson Perry Scott Headen Rembert Richardson T. Davis Pleasant Suttle Kinard Hatcher	Glenn Benish Devane Scott Headen Rembert Triplett T. Davis Pleasant Childers Kinard Hatcher	Pickett Benish Perry Scott Headen Richardson Triplett T. Davis Pleasant Childers Kinard Hatcher



Hatcher

Hatcher

1982 Individual Weekly Stats

RUSHING	Aust TC-Yds		C. McSwain		-Yds-TD	Mac TC-Yds		Flagler TC-Yds-TD		Ariffin -Yds-TD	Clems TC-Yds		Opponent TC-Yds-TD
Georgia	9-29-	-0	3-7-0	9	-35-0	10-43	-0	DNP		DNP	40-129	-1	48-94-0
Boston Col.	20-94-	7	15-54-1		-37-1	3-3-		3-12-0	-	1-1-0	64-218	-2	35-101-1
W. Carolina	19-97-		10-29-2		-20-0	2-4-		6-43-0		2-0-0	54-216		30-90-1
Kentucky	18-116		8-33-0		-15-0	10-55		6-29-0		0-0-0	53-272		29-14-0
Virginia	15-105		6-103-1		103-1	1-2-		7-16-0		-24-0	67-419		39-126-0
Duke	27-260		15-58-0		-17-1	DNI		DNP		-29-0	63-393		25-58-1
			14-129-1		-23-2					and the same of th	The last transfer of		
N.C. State	25-109					5-8-		0-0-0		0-0-0	59-259		41-148-2
N. Carolina	24-82-		19-77-0		1-2-0	5-17		0-0-0		0-0-0	57-176		35-109-0
Maryland	17-55-		12-41-1		-20-1	8-31		0-0-0		0-0-0	54-164		30-53-2
S. Carolina	23-117		14-32-1		-26-0	4-11		2-1-0		-19-0	62-209		43-145-0
Wake Forest	DNF		15-78-0		-35-0	4-19		5-19-0		1-0-0	45-149		45-148-0
TOTALS	197-1064		131-641-7		333-4	52-193		24-120-0		-71-0	618-2064		400-1068-7
RECEIVING Game	Stocks TC-Yds-		Magwood TC-Yds-TD		Alley -Yds-TD	Dun TC-Yds		Diggs TC-Yds-TD		-Yds-TD	C. McSi		R. McSwain TC-Yds-TD
Georgia	4-22-	0	3-54-0	()-0-0	1-9-	0	0-0-0	2	-14-0	3-28-	0	0-0-0
Boston Col.	5-25-	0	6-103-0	2	-24-0	0-0-	0	0-0-0		0-0-0	0-0-0		0-0-0
W. Carolina	2-22-		2-48-0)-0-0	0-0-		2-29-0		0-0-0	0-0-0		0-0-0
Kentucky	3-26-		2-23-0		-22-0	2-16	7.	0-0-0		0-0-0	0-0-0		1-8-0
Virginia	0-0-0		0-0-0)-0-0								
-						0-0-	2.	0-0-0		-20-0	0-0-0		1-33-1
Duke	0-0-0		2-51-1		-14-0	1-6-		0-0-0		0-0-0	0-0-0		1-35-0
N.C. State	1-8-0		2-32-0		-22-0	0-0-	21	0-0-0		0-0-0	0-0-0		0-0-0
N. Carolina	1-15-		4-64-1)-0-0	0-0-		1-4-0		0-0-0	1-7-0		0-0-0
Maryland	2-15-		0-0-0	2	-32-0	1-3-	0	0-0-0		1-8-0	0-0-0	0	1-3-0
S. Carolina	3-73-	0	1-18-0	1	-20-0	0-0-0)-	3-37-0	1	-13-0	0-0-0	0	0-0-0
Wake Forest	4-41-	0	2-21-0		-9-0	3-48	-1	1-25-0	1	-10-0	0-0-0)	0-0-0
TOTALS	25-247	-0	24-414-2	9-	143-0	8-64	-2	7-95-0	6	-65-0	4-35-	0	4-79-1
PASSING Game			ordan -I-Yds-TD		Eppley A-C-I-Yds-T	D		arete I-Yds-TD		Clemson A-C-I-Yds-TD			oponents C-I-Yds-TD
Georgia		28-15	-4-120-0		DNP		D	NP*	2	8-15-4-120	0-0		9-1-147-0
Boston Col.		25-13	-1-152-0		DNP			NP*		5-13-1-15			8-2-242-1
W. Carolina			-1-86-0		2-1-0-15-	0		-0-0-0		16-8-1-101			0-3-250-0
Kentucky			DNP		13-9-0-95-			0-38-0				2200	
Virginia									,	7-11-0-13		Tax Carlo	6-2-246-1
			-0-53-1		3-1-0-20-			-0-0-0		7-3-0-73			1-1-123-0
Duke			DNP		6-3-1-44-			0-83-2		9-6-1-127			7-3-294-1
N.C. State			DNP		10-6-1-87-	-		NP.		10-6-1-87	-0	33-2	2-1-246-2
N. Carolina			DNP		18-7-1-90-	1	D	NP*		18-7-1-90-	-1	38-2	2-2-280-1
Maryland		7-4	-0-38-0		8-4-0-29-	0	D	NP*		15-8-0-67-	-0	39-2	4-2-279-1
S. Carolina		8-5-	0-106-0		5-3-1-35-	0	2-1-	0-20-0	1	15-9-1-161	-0	22-1	12-1-83-0
Wake Forest		14-9-	1-119-1		4-3-1-35-	0	D	NP*	1	8-12-2-154	4-1	32-1	7-2-299-2
TOTALS		100-55	-7-674-2	6	9-37-5-450)-1	9-6-0	0-141-2	178	-98-12-126	65-5		3-20-2489-9
*Indicates that Pa	arete did not	get into the	game as a q	uarterback	, but was th	ne holder or	n extra poin	ts and field					
TACKLES Game	GA Hits-Tot	BC Hits-Tot	WCU Hits-Tot	KEN Hits-Tot	VA Hits-Tot	DUKE Hits-Tot	NCSU Hits-Tot	UNC	MD	USC	WF	TOT	
Kinard	3-5	6-6	5-9	9-12	3-3	2-4	7-7	Hits-Tot 7-12	Hits-Tot 11-13	Hits-Tot 5-9	Hits-Tot 4-9	62-8	
Rembert	3-4	1-6	5-7	4-4	2-4	6-10	6-9	4-8	6-11	0-1	DNP	37-6	
Childers	2-2	1-1	0-1	4-6	3-6	4-7	5-6	4-7	3-6	5-7			
Lindsey	2-4	1-4	4-5	5-8	5-8	8-10	7-9				3-8	34-5	
Scott	0-2	4-4		1-4				6-7	DNP	DNP	DNP	38-5	
	4-4		1-5		5-5	2-6	3-6	2-3	3-7	4-4	3-7	28-5	
Parry		3-3	2-2	3-5	2-4	3-5	3-5	1-4	5-9	2-4	2-7	30-5	
Perry		2-4	1-1	1-2	5-7	5-6	4-8	2-5	3-7	1-3	1-3	27-5	
Headen	2-5			CARTES	DNP	DNP	DNP	4-6	3-8	7-9	4-8	32-5	0
Headen Triplett	2-5 5-8	4-6	5-5	DNP					0.4	0.4	5-9	23-5	0
Headen Triplett Benish	2-5 5-8 4-10	4-6 2-2	1-4	2-5	9-12	DNP	DNP	DNP	0-4	0-4	9:0	N- W W	~
Headen Triplett Benish Devane	2-5 5-8	4-6				DNP 2-4	DNP 3-5	DNP 3-4	1-3	1-3	4-8	27-4	
Headen Triplett Benish Devane Robinson	2-5 5-8 4-10	4-6 2-2	1-4	2-5	9-12								5
Headen Triplett Benish Devane Robinson C. Richardson	2-5 5-8 4-10	4-6 2-2 1-1	1-4 2-2	2-5	9-12 3-6	2-4	3-5	3-4	1-3	1-3 4-4	4-8 0-3	27-4 28-4	5
Headen Triplett Benish Devane Robinson	2-5 5-8 4-10	4-6 2-2 1-1	1-4 2-2 3-3	2-5 1-1 1-3	9-12 3-6 1-1	2-4 3-3 2-6	3-5 7-10 0-0	3-4 6-7 0-3	1-3 3-7 1-5	1-3 4-4 5-6	4-8 0-3 5-10	27-4 28-4 21-4	5 2 0
Headen Triplett Benish Devane Robinson C. Richardson	2-5 5-8 4-10	4-6 2-2 1-1 0-1	1-4 2-2 3-3 1-1 5-7	2-5 1-1 1-3 1-2 3-4	9-12 3-6 1-1 6-7 1-2	2-4 3-3 2-6 0-2	3-5 7-10 0-0 2-3	3-4 6-7 0-3 2-3	1-3 3-7 1-5 1-4	1-3 4-4 5-6 6-7	4-8 0-3 5-10 5-7	27-4 28-4 21-4 25-3	5 2 0 9
Headen Triplett Benish Devane Robinson C. Richardson T. Davis	2-5 5-8 4-10 6-8	4-6 2-2 1-1 0-1	1-4 2-2 3-3 1-1 5-7 2-4	2-5 1-1 1-3 1-2 3-4 3-3	9-12 3-6 1-1 6-7 1-2 3-4	2-4 3-3 2-6 0-2 1-1	3-5 7-10 0-0 2-3 5-6	3-4 6-7 0-3 2-3 2-3	1-3 3-7 1-5 1-4 2-5	1-3 4-4 5-6 6-7 0-3	4-8 0-3 5-10 5-7 1-4	27-4 28-4 21-4 25-3 23-3	5 2 0 9 7
Headen Triplett Benish Devane Robinson C. Richardson T. Davis Pickett Suttle	2-5 5-8 4-10 6-8	4-6 2-2 1-1 0-1 0-0 1-1 7-7	1-4 2-2 3-3 1-1 5-7 2-4 2-3	2-5 1-1 1-3 1-2 3-4 3-3 3-3	9-12 3-6 1-1 6-7 1-2 3-4 2-2	2-4 3-3 2-6 0-2 1-1 2-2	3-5 7-10 0-0 2-3 5-6 1-1	3-4 6-7 0-3 2-3 2-3 4-5	1-3 3-7 1-5 1-4 2-5 4-5	1-3 4-4 5-6 6-7 0-3 0-4	4-8 0-3 5-10 5-7 1-4 1-2	27-4 28-4 21-4 25-3 23-3 27-3	5 2 0 9 7 6
Headen Triplett Benish Devane Robinson C. Richardson T. Davis Pickett Suttle Pleasant	2-5 5-8 4-10 6-8 3-3 1-2 0-0	4-6 2-2 1-1 0-1 0-0 1-1 7-7 0-0	1-4 2-2 3-3 1-1 5-7 2-4 2-3 0-2	2-5 1-1 1-3 1-2 3-4 3-3 3-3 3-4	9-12 3-6 1-1 6-7 1-2 3-4 2-2 3-4	2-4 3-3 2-6 0-2 1-1 2-2 2-2	3-5 7-10 0-0 2-3 5-6 1-1 3-5	3-4 6-7 0-3 2-3 2-3 4-5 2-4	1-3 3-7 1-5 1-4 2-5 4-5 2-6	1-3 4-4 5-6 6-7 0-3 0-4 4-4	4-8 0-3 5-10 5-7 1-4 1-2 3-4	27-4 28-4 21-4 25-3 23-3 27-3 22-3	5 2 0 9 7 6 5
Headen Triplett Benish Devane Robinson C. Richardson T. Davis Pickett Suttle Pleasant Glenn	2-5 5-8 4-10 6-8 3-3 1-2 0-0 2-2	4-6 2-2 1-1 0-1 0-0 1-1 7-7 0-0 1-1	1-4 2-2 3-3 1-1 5-7 2-4 2-3 0-2 3-4	2-5 1-1 1-3 1-2 3-4 3-3 3-3 3-4 1-1	9-12 3-6 1-1 6-7 1-2 3-4 2-2 3-4 1-1	2-4 3-3 2-6 0-2 1-1 2-2 2-2 DNP	3-5 7-10 0-0 2-3 5-6 1-1 3-5 0-0	3-4 6-7 0-3 2-3 2-3 4-5 2-4 1-1	1-3 3-7 1-5 1-4 2-5 4-5 2-6 2-5	1-3 4-4 5-6 6-7 0-3 0-4 4-4 2-2	4-8 0-3 5-10 5-7 1-4 1-2 3-4 3-7	27-4 28-4 21-4 25-3 23-3 27-3 16-2	5 2 0 9 7 6 5 4
Headen Triplett Benish Devane Robinson C. Richardson T. Davis Pickett Suttle Pleasant Glenn Arrington	2-5 5-8 4-10 6-8 3-3 1-2 0-0 2-2 3-3	4-6 2-2 1-1 0-1 0-0 1-1 7-7 0-0 1-1 3-3	1-4 2-2 3-3 1-1 5-7 2-4 2-3 0-2 3-4 1-1	2-5 1-1 1-3 1-2 3-4 3-3 3-4 1-1 2-6	9-12 3-6 1-1 6-7 1-2 3-4 2-2 3-4 1-1	2-4 3-3 2-6 0-2 1-1 2-2 2-2 DNP 3-4	3-5 7-10 0-0 2-3 5-6 1-1 3-5 0-0 0-3	3-4 6-7 0-3 2-3 2-3 4-5 2-4 1-1	1-3 3-7 1-5 1-4 2-5 4-5 2-6 2-5 0-0	1-3 4-4 5-6 6-7 0-3 0-4 4-4 2-2 0-0	4-8 0-3 5-10 5-7 1-4 1-2 3-4 3-7 0-0	27-4 28-4 21-4 25-3 23-3 27-3 22-3 16-2 14-2	5 2 0 9 7 6 5 4 2
Headen Triplett Benish Devane Robinson C. Richardson T. Davis Pickett Suttle Pleasant Glenn	2-5 5-8 4-10 6-8 3-3 1-2 0-0 2-2	4-6 2-2 1-1 0-1 0-0 1-1 7-7 0-0 1-1	1-4 2-2 3-3 1-1 5-7 2-4 2-3 0-2 3-4	2-5 1-1 1-3 1-2 3-4 3-3 3-3 3-4 1-1	9-12 3-6 1-1 6-7 1-2 3-4 2-2 3-4 1-1	2-4 3-3 2-6 0-2 1-1 2-2 2-2 DNP	3-5 7-10 0-0 2-3 5-6 1-1 3-5 0-0	3-4 6-7 0-3 2-3 2-3 4-5 2-4 1-1	1-3 3-7 1-5 1-4 2-5 4-5 2-6 2-5	1-3 4-4 5-6 6-7 0-3 0-4 4-4 2-2	4-8 0-3 5-10 5-7 1-4 1-2 3-4 3-7	27-4 28-4 21-4 25-3 23-3 27-3 16-2	5 2 0 9 7 6 5 4 2 9

1982 Clemson Football Stats

(9-1-1 Overall, 6-0 in ACC)

TEAM STATISTICS	CLEM	OPP	RUSHING	GP-GS	TC G	AIN LOST	NET	AVG TD	LG
TOTAL OFFENSE	3869	3557	Austin, TB	10-9	197 10	091 27	1064	5.4 14	47
Total Plays	796	776	C. McSwain, TB	11-4	131	679 38	641	100000	82
Yards Per Play	4.9	4.6	McCall, FB	11-8	79	334 1	333	2.20	1 16
Yards Per Game	354.2	323.4	Mack, FB	10-3	52	203 10	193	3.7 2	2 19
NET YARDS RUSHING	2604	1068	Flagler, TB	9-0	29	122 2	120		14
Attempts	618	400	Griffin, TB	10-0	19	72 1	71	3.7	0 13
Yards Per Rush	4.2	2.7	Eppley, QB	9-5	44	135 66	69	1.6 (0 11
Yards Per Game	236.7	97.1	Jordan, QB	7-6	45	119 51	68	1.5	1 13
PASSING YARDS	1265	2489	Parete, QB	11-0	7	37 8	29	4.1	1 14
Attempts	178	376	Driver, TB	5-0	8	18 0	18	2.3	0 4
Completions	98	208	B. Williams, FB	5-0		9 0	9	1.8	0 3
Had Intercepted	12	20	Duncan, QB	1-0		0 2	-2	-2.0	0 -2
	.551	.553	R. McSwain, WR	11-1		0 9	-9	-9.0	09
Completion Percentage	12.9	12.0				2819 215	2604	4.2 2	9 82
Yards Per Attempt	115.0	226.3	CLEMSON				1068		7 28
Yards Per Game	2032	2189	Opponents	1	1 400 1	507 439	1000	2.1	/ 20
PUNTING YARDS	51	58				DAAD INIT	VDC	PCT T	D LG
Number of Punts	39.9	37.7	PASSING	GP-GS	ATT CO	OMP INT	YDS		
Average Punt	39.9	37.7	Jordan	7-6	100	55 7	674		2 51
Had Blocked	00 1	. 35.0	Eppley	9-5	69	37 5	450		1 33
Net Punting	38.1		Parete	11-0	9	6 0	141	.667	2 42
PUNT RETURN YARDS	160	87	CLEMSON	11	178	98 12	1265	.551	5 51
Number of Returns	24	9		44	376	208 20			9 85
Average Return	6.7	9.7	Opponents		370	200 20			
INTERCEPTION RETURN YARDS	261	94	DECEMBIC	GP-GS	REC	YDS	AVO	G TD	LG
Number of Interceptions	*21	12	RECEIVING		0.00				51
Average Return	12.4	7.8	Stockstill, WR	11-8	25	247	9.		
TOTAL RETURN YARDS	421	181	Magwood, WR	11-10		414	17.		42
KICKOFF RETURN YARDS	312	545	Alley, WR	11-1	9	143	15.		22
Number of Returns	17	27	Dunn, TE	11-9	8	64	8.		22
Average Return	18.4	20.2	Diggs, TE	11-2	7	95	13.		
TOTAL FIRST DOWNS	210	207	McCall, FB	11-8	6	65	10.		
By Rushing	136	72	C. McSwain, TB	11-4	4	35	8.	8 0	
	58	118	R. McSwain, WR	11-1	4	79	19.	8 1	33
By Passing	16	17	Mack, FB	10-3	4	40	10.	0 0	20
By Penalty	82-724	80-743	Austin, TB	10-9	3	15	5.	0 0	7
PENALTIES	20-12	35-15	Butler, WR	10-0	2	30	15.	0 0	21
FUMBLES TOTAL TURNOVERS	24	36	Crite, WR	11-0	1	34	34	.0 0	34
TOTAL LURNOVERS			Olito, TTI						
	26-279	17-95		3-0	1	4	4	.0 0	4
QBSACKSBY	36-279	17-95	Bethea, WR	3-0	1 08				
	36-279	17-95	Bethea, WR CLEMSON	11	98	1265	12	9 5	51
QB SACKS BY *Includes 83-yard fumble Return	36-279 70-163	17-95 58-166	Bethea, WR		98 208			9 5	51
QB SACKS BY *Includes 83-yard fumble Return THIRD DOWN CONVERSIONS			Bethea, WR CLEMSON Opponents	11	208	1265	12 12	9 5	51 85
QB SACKS BY *Includes 83-yard fumble Return THIRD DOWN CONVERSIONS Percentage	70-163	58-166	Bethea, WR CLEMSON	11 11	208 ts	1265 2489	12 12 s	9 5	51 85 pts
*Includes 83-yard fumble Return THIRD DOWN CONVERSIONS Percentage TIME OF POSSESSION	70-163 .429 342:49	58-166 .349	Bethea, WR CLEMSON Opponents RETURNS	11 11 Punt No-Yds	208 ts s-LG	1265 2489 Kickoff	12 12 s	9 5 0 9	51 85 epts s-LG
QB SACKS BY *Includes 83-yard fumble Return THIRD DOWN CONVERSIONS Percentage	70-163 .429	58-166 .349 317:11	Bethea, WR CLEMSON Opponents RETURNS B. Davis	11 11 Pun	208 ts s-LG	1265 2489 Kickoff	12 12 s	9 5 0 9 Interce No-Yds	51 85 epts -LG
*Includes 83-yard fumble Return THIRD DOWN CONVERSIONS Percentage TIME OF POSSESSION	70-163 .429 342:49	58-166 .349 317:11 28:40	Bethea, WR CLEMSON Opponents RETURNS B. Davis Kinard	11 11 Punt No-Yds	208 ts s-LG	1265 2489 Kickoff	12 12 s	9 5 0 9 Interce No-Yds 3-20- 6-3-	51 85 pts - LG -20
QB SACKS BY *Includes 83-yard fumble Return THIRD DOWN CONVERSIONS Percentage TIME OF POSSESSION Minutes/Game	70-163 .429 342:49	58-166 .349 317:11	Bethea, WR CLEMSON Opponents RETURNS B. Davis Kinard Rembert	11 11 Punt No-Yds	208 ts s-LG	1265 2489 Kickoff No-Yds-	12 12 s LG	9 5 0 9 Interce No-Yds	51 85 pts - LG -20
*Includes 83-yard fumble Return THIRD DOWN CONVERSIONS Percentage TIME OF POSSESSION Minutes/Game PUNTING No-Yds Avg - 20 +	70-163 .429 342:49 31:20 50 HB RET	58-166 .349 317:11 28:40	Bethea, WR CLEMSON Opponents RETURNS B. Davis Kinard Rembert Griffin	11 11 Punt No-Yds	208 ts s-LG	1265 2489 Kickoff	12 12 s LG	9 5 0 9 Interce No-Yds 3-20- 6-3- 6-128	51 85 pts -20 3 3-43
*Includes 83-yard fumble Return THIRD DOWN CONVERSIONS Percentage TIME OF POSSESSION Minutes/Game PUNTING No-Yds Avg - 20 + Hatcher 46-1871 40.7 21	70-163 .429 342:49 31:20 50 HB RET 8 1 9-87	58-166 .349 317:11 28:40 LP NET 63 38.8	Bethea, WR CLEMSON Opponents RETURNS B. Davis Kinard Rembert Griffin Childers	11 11 Punt No-Yds	208 ts s-LG	1265 2489 Kickoff No-Yds-	12 12 s LG	9 5 0 9 Interce No-Yds 3-20- 6-3-	51 85 pts -20 3 3-43
*Includes 83-yard fumble Return THIRD DOWN CONVERSIONS Percentage TIME OF POSSESSION Minutes/Game PUNTING No-Yds Avg - 20 + Hatcher 46-1871 40.7 21 Hendley 4-171 42.8 1	70-163 .429 342:49 31:20 50 HB RET	58-166 .349 317:11 28:40	Bethea, WR CLEMSON Opponents RETURNS B. Davis Kinard Rembert Griffin Childers Driver	11 11 Punt No-Yds	208 ts s-LG	1265 2489 Kickoff No-Yds-1	12 12 s LG	9 5 0 9 Interce No-Yds 3-20- 6-3- 6-128	51 85 pts -20 3 3-43
*Includes 83-yard fumble Return THIRD DOWN CONVERSIONS Percentage TIME OF POSSESSION Minutes/Game PUNTING No-Yds Avg - 20 + Hatcher 46-1871 40.7 21 Hendley 4-171 42.8 1 TEAM 1-0	70-163 .429 342:49 31:20 50 HB RET 8 1 9-87 0 0 0-0	58-166 .349 317:11 28:40 LP NET 63 38.8 49 42.8	Bethea, WR CLEMSON Opponents RETURNS B. Davis Kinard Rembert Griffin Childers Driver Flagler	11 11 Punt No-Yds	208 ts s-LG	1265 2489 Kickoff No-Yds-1 9-172-3 4-108-3	12 12 32 34	9 5 0 9 Interce No-Yds 3-20- 6-3- 6-128	51 85 pts -20 3 3-43
*Includes 83-yard fumble Return THIRD DOWN CONVERSIONS Percentage TIME OF POSSESSION Minutes/Game PUNTING No-Yds Avg - 20 + Hatcher 46-1871 40.7 21 Hendley 4-171 42.8 1 TEAM 1-0 CLEMSON 51-2032 39.9 22	70-163 .429 342:49 31:20 50 HB RET 8 1 9-87 0 0 0-0 8 1 9-87	58-166 .349 317:11 28:40 LP NET 63 38.8 49 42.8	Bethea, WR CLEMSON Opponents RETURNS B. Davis Kinard Rembert Griffin Childers Driver Flagler B. Williams	11 11 Punt No-Yds	208 ts s-LG	1265 2489 Kickoff No-Yds-1	12 12 32 34	9 5 0 9 Interce No-Yds 3-20- 6-3- 6-128	51 85 pts -20 3 3-43
*Includes 83-yard fumble Return THIRD DOWN CONVERSIONS Percentage TIME OF POSSESSION Minutes/Game PUNTING No-Yds Avg - 20 + Hatcher 46-1871 40.7 21 Hendley 4-171 42.8 1 TEAM 1-0	70-163 .429 342:49 31:20 50 HB RET 8 1 9-87 0 0 0-0	58-166 .349 317:11 28:40 LP NET 63 38.8 49 42.8	Bethea, WR CLEMSON Opponents RETURNS B. Davis Kinard Rembert Griffin Childers Driver Flagler B. Williams T. Davis	11 11 Punt No-Yds	208 ts s-LG	1265 2489 Kickoff No-Yds-1 9-172-3 4-108-3	12 12 32 34	9 5 0 9 Interce No-Yds 3-20- 6-3- 6-128 1-83	51 85 pts -20 3 3-43
Includes 83-yard fumble Return THIRD DOWN CONVERSIONS Percentage TIME OF POSSESSION Minutes/Game PUNTING No-Yds Avg - 20 + Hatcher 46-1871 40.7 21 Hendley 4-171 42.8 1 TEAM 1-0 CLEMSON 51-2032 39.9 22	70-163 .429 342:49 31:20 50 HB RET 8 1 9-87 0 0 0-0 8 1 9-87	58-166 .349 317:11 28:40 LP NET 63 38.8 49 42.8 63 38.1 66 35.0	Bethea, WR CLEMSON Opponents RETURNS B. Davis Kinard Rembert Griffin Childers Driver Flagler B. Williams T. Davis Learn	11 11 Punt No-Yds	208 ts s-LG	1265 2489 Kickoff No-Yds-1 9-172-3 4-108-3	12 12 32 34	9 5 0 9 Interce No-Yds 3-20- 6-3- 6-128 1-83	51 85 pts -20 3 -43 -83
Includes 83-yard fumble Return THIRD DOWN CONVERSIONS Percentage TIME OF POSSESSION Minutes/Game PUNTING No-Yds Avg - 20 + Hatcher 46-1871 40.7 21 Hendley 4-171 42.8 1 TEAM 1-0 CLEMSON 51-2032 39.9 22 Opponents 58-2189 37.7 11	70-163 .429 342:49 31:20 50 HB RET 8 1 9-87 0 0 0-0 8 1 9-87	58-166 .349 317:11 28:40 LP NET 63 38.8 49 42.8	Bethea, WR CLEMSON Opponents RETURNS B. Davis Kinard Rembert Griffin Childers Driver Flagler B. Williams T. Davis Learn Pleasant	11 11 Punt No-Yds	208 ts s-LG	1265 2489 Kickoff No-Yds-1	12 12 32 34 1	9 5 0 9 Interce No-Yds 3-20- 6-3- 6-128 1-83	51 85 -20 3 -43 -83
Includes 83-yard fumble Return THIRD DOWN CONVERSIONS Percentage TIME OF POSSESSION Minutes/Game PUNTING No-Yds Avg -20 + Hatcher 46-1871 40.7 21 Hendley 4-171 42.8 1 TEAM 1-0 CLEMSON 51-2032 39.9 22 Opponents 58-2189 37.7 11	70-163 .429 342:49 31:20 50 HB RET 8 1 9-87 0 0 0-0 8 1 9-87 7 0 24-160	58-166 .349 317:11 28:40 LP NET 63 38.8 49 42.8 63 38.1 66 35.0	Bethea, WR CLEMSON Opponents RETURNS B. Davis Kinard Rembert Griffin Childers Driver Flagler B. Williams T. Davis Learn Pleasant Dunn	11 11 Punt No-Yds	208 ts s-LG	1265 2489 Kickoff No-Yds-1 9-172-3 4-108-3	12 12 32 34 1	9 5 0 9 Interce No-Yds 3-20- 6-3- 6-128 1-83- 2-26 1-0- 1-1-	51 85 -20 3 3-43 -83
Includes 83-yard fumble Return THIRD DOWN CONVERSIONS Percentage TIME OF POSSESSION Minutes/Game PUNTING No-Yds Avg - 20 + Hatcher 46-1871 40.7 21 Hendley 4-171 42.8 1 TEAM 1-0 CLEMSON 51-2032 39.9 22 Opponents 58-2189 37.7 11 TEAM SCORING TOTAL POINTS	70-163 .429 342:49 31:20 50 HB RET 8 1 9-87 0 0 0-0 8 1 9-87 7 0 24-160 CLEM	58-166 .349 317:11 28:40 LP NET 63 38.8 49 42.8 63 38.1 66 35.0 OPP	Bethea, WR CLEMSON Opponents RETURNS B. Davis Kinard Rembert Griffin Childers Driver Flagler B. Williams T. Davis Learn Pleasant	11 11 Punt No-Yds	208 ts s-LG	1265 2489 Kickoff No-Yds-1 9-172-3 4-108-3 1-11-1	12 12 32 34 1	9 5 0 9 Interce No-Yds 3-20- 6-3- 6-128 1-83 1-0- 1-1-	51 85 -20 3 -43 -83
Includes 83-yard fumble Return THIRD DOWN CONVERSIONS Percentage TIME OF POSSESSION Minutes/Game PUNTING No-Yds Avg - 20 + Hatcher 46-1871 40.7 21 Hendley 4-171 42.8 1 TEAM 1-0 CLEMSON 51-2032 39.9 22 Opponents 58-2189 37.7 11 TEAM SCORING TOTAL POINTS Points Per Game	70-163 .429 342:49 31:20 50 HB RET 8 1 9-87 0 0 0-0 8 1 9-87 7 0 24-160 CLEM 289	58-166 .349 317:11 28:40 LP NET 63 38.8 49 42.8 63 38.1 66 35.0 OPP 147	Bethea, WR CLEMSON Opponents RETURNS B. Davis Kinard Rembert Griffin Childers Driver Flagler B. Williams T. Davis Learn Pleasant Dunn	11 11 Punt No-Yds	208 ts s-LG)-25	1265 2489 Kickoff No-Yds-1 9-172-3 4-108-3 1-11-1	12 12 32 34 1	9 5 0 9 Interce No-Yds 3-20- 6-3- 6-128 1-83 1-0- 1-1-	51 85 pts -20 3 -43 -83
Includes 83-yard fumble Return THIRD DOWN CONVERSIONS Percentage TIME OF POSSESSION Minutes/Game PUNTING No-Yds Avg - 20 + Hatcher 46-1871 40.7 21 Hendley 4-171 42.8 1 TEAM 1-0 CLEMSON 51-2032 39.9 22 Opponents 58-2189 37.7 11 TEAM SCORING TOTAL POINTS Points Per Game Touchdowns	70-163 .429 342:49 31:20 50 HB RET 8 1 9-87 0 0 0-0 8 1 9-87 7 0 24-160 CLEM 289 26.3	58-166 .349 317:11 28:40 LP NET 63 38.8 49 42.8 63 38.1 66 35.0 OPP 147 13.4	Bethea, WR CLEMSON Opponents RETURNS B. Davis Kinard Rembert Griffin Childers Driver Flagler B. Williams T. Davis Learn Pleasant Dunn M. Richardson	11 Pun No-Yds 24-160	208 s-LG 0-25	1265 2489 Kickoff No-Yds-1 9-172-3 4-108-3 1-11-1	12 12 32 34 1	9 5 0 9 Interce No-Yds 3-20- 6-3- 6-128 1-83 1-0- 1-1-	51 85 -20 3 -43 -83 -26 0 1
*Includes 83-yard fumble Return THIRD DOWN CONVERSIONS Percentage TIME OF POSSESSION Minutes/Game PUNTING No-Yds Avg - 20 + Hatcher 46-1871 40.7 21 Hendley 4-171 42.8 1 TEAM 1-0 CLEMSON 51-2032 39.9 22 Opponents 58-2189 37.7 11 TEAM SCORING TOTAL POINTS Points Per Game Touchdowns By Rushing	70-163 .429 342:49 31:20 50 HB RET 8 1 9-87 0 0 0-0 8 1 9-87 7 0 24-160 CLEM 289 26.3 35	58-166 .349 317:11 28:40 LP NET 63 38.8 49 42.8 63 38.1 66 35.0 OPP 147 13.4 17	Bethea, WR CLEMSON Opponents RETURNS B. Davis Kinard Rembert Griffin Childers Driver Flagler B. Williams T. Davis Learn Pleasant Dunn M. Richardson CLEMSON	11 Pun No-Yds 24-160 9-87	208 s-LG 0-25 7-37	1265 2489 Kickoff No-Yds-1 9-172-3 4-108-3 1-11-1	12 12 32 34 1	9 5 0 9 Interce No-Yds 3-20- 6-3- 6-128 1-83- 1-0- 1-1- 1-0- 12-94	51 85 -26 -26 0 1 -83 -47
*Includes 83-yard fumble Return THIRD DOWN CONVERSIONS Percentage TIME OF POSSESSION Minutes/Game PUNTING No-Yds Avg - 20 + Hatcher 46-1871 40.7 21 Hendley 4-171 42.8 1 TEAM 1-0 CLEMSON 51-2032 39.9 22 Opponents 58-2189 37.7 11 TEAM SCORING TOTAL POINTS Points Per Game Touchdowns By Rushing By Passing	70-163 .429 342:49 31:20 50 HB RET 8 1 9-87 0 0 0-0 8 1 9-87 7 0 24-160 CLEM 289 26.3 35 29	58-166 .349 317:11 28:40 LP NET 63 38.8 49 42.8 63 38.1 66 35.0 OPP 147 13.4 17 7	Bethea, WR CLEMSON Opponents RETURNS B. Davis Kinard Rembert Griffin Childers Driver Flagler B. Williams T. Davis Learn Pleasant Dunn M. Richardson CLEMSON	11 Pun No-Yds 24-160	208 s-LG 0-25 7-37	1265 2489 Kickoff No-Yds-1 9-172-3 4-108-3 1-11-1	12 12 32 34 1	9 5 0 9 Interce No-Yds 3-20- 6-3- 6-128 1-83 1-0- 1-1-	51 85 -26 -26 0 1 -83 -47
*Includes 83-yard fumble Return THIRD DOWN CONVERSIONS Percentage TIME OF POSSESSION Minutes/Game PUNTING No-Yds Avg - 20 + Hatcher 46-1871 40.7 21 Hendley 4-171 42.8 1 TEAM 1-0 CLEMSON 51-2032 39.9 22 Opponents 58-2189 37.7 11 TEAM SCORING TOTAL POINTS Points Per Game Touchdowns By Rushing By Passing By Passing By Return	70-163 .429 342:49 31:20 50 HB RET 8 1 9-87 0 0 0-0 8 1 9-87 7 0 24-160 CLEM 289 26.3 35 29	58-166 .349 317:11 28:40 LP NET 63 38.8 49 42.8 63 38.1 66 35.0 OPP 147 13.4 17 7	Bethea, WR CLEMSON Opponents RETURNS B. Davis Kinard Rembert Griffin Childers Driver Flagler B. Williams T. Davis Learn Pleasant Dunn M. Richardson CLEMSON Opponents SCORING	11 Pun No-Yds 24-160 9-87	208 s-LG 0-25 7-37	1265 2489 Kickoff No-Yds-1 9-172-3 4-108-3 1-11-1 1-0-0 17-312- 27-545-	12 12 32 34 1	9 5 0 9 Interce No-Yds 3-20- 6-3- 6-128 1-83- 1-0- 1-1- 1-0- 12-94	51 85 -26 -26 0 1 -83 -47
*Includes 83-yard fumble Return THIRD DOWN CONVERSIONS Percentage TIME OF POSSESSION Minutes/Game PUNTING No-Yds Avg - 20 + Hatcher 46-1871 40.7 21 Hendley 4-171 42.8 1 TEAM 1-0 CLEMSON 51-2032 39.9 22 Opponents 58-2189 37.7 11 TEAM SCORING TOTAL POINTS Points Per Game Touchdowns By Rushing By Passing By Passing By Return Field Goals	70-163 .429 342:49 31:20 50 HB RET 8 1 9-87 0 0 0-0 8 1 9-87 7 0 24-160 CLEM 289 26.3 35 29 5 1	58-166 .349 317:11 28:40 LP NET 63 38.8 49 42.8 63 38.1 66 35.0 OPP 147 13.4 17 7 9 1	Bethea, WR CLEMSON Opponents RETURNS B. Davis Kinard Rembert Griffin Childers Driver Flagler B. Williams T. Davis Learn Pleasant Dunn M. Richardson CLEMSON Opponents SCORING Austin, TB	11 Pun No-Yds 24-160 9-87	208 ts s-LG 0-25 7-37 (R-P-F	1265 2489 Kickoff No-Yds-1 9-172-3 4-108-3 1-11-1 1-0-0 17-312- 27-545-	12 12 13 32 34 35	9 5 0 9 Interce No-Yds 3-20- 6-3- 6-128 1-83- 1-0- 1-1- 1-0- 12-94	51 85 -26 -26 0 1-83 -47
*Includes 83-yard fumble Return THIRD DOWN CONVERSIONS Percentage TIME OF POSSESSION Minutes/Game PUNTING No-Yds Avg - 20 + Hatcher 46-1871 40.7 21 Hendley 4-171 42.8 1 TEAM 1-0 CLEMSON 51-2032 39.9 22 Opponents 58-2189 37.7 11 TEAM SCORING TOTAL POINTS Points Per Game Touchdowns By Rushing By Passing By Passing By Return Field Goals Safeties	70-163 .429 342:49 31:20 50 HB RET 8 1 9-87 0 0 0-0 8 1 9-87 7 0 24-160 CLEM 289 26.3 35 29 5 1 15-19 1	58-166 .349 317:11 28:40 LP NET 63 38.8 49 42.8 63 38.1 66 35.0 OPP 147 13.4 17 7 9 1 10-17	Bethea, WR CLEMSON Opponents RETURNS B. Davis Kinard Rembert Griffin Childers Driver Flagler B. Williams T. Davis Learn Pleasant Dunn M. Richardson CLEMSON Opponents SCORING Austin, TB Paulling, PK	11 Pun No-Yds 24-160 9-87	208 ts s-LG 0-25 7-37 (R-P-F	1265 2489 Kickoff No-Yds-1 9-172-3 1-21-2 4-108-3 1-11-1 1-0-0 17-312-2 27-545-1 PA	12 12 13 32 34 35	9 5 0 9 Interce No-Yds 3-20- 6-3- 6-128 1-83 1-0- 1-1- 1-0- 21-261 12-94	51 85 -26 -26 0 1 -26 0 1 -83 -47
*Includes 83-yard fumble Return THIRD DOWN CONVERSIONS Percentage TIME OF POSSESSION Minutes/Game PUNTING No-Yds Avg - 20 + Hatcher 46-1871 40.7 21 Hendley 4-171 42.8 1 TEAM 1-0 CLEMSON 51-2032 Opponents 58-2189 37.7 11 TEAM SCORING TOTAL POINTS Points Per Game Touchdowns By Rushing By Passing By Return Field Goals Safeties PAT-Kick	70-163 .429 342:49 31:20 50 HB RET 8 1 9-87 0 0 0-0 8 1 9-87 7 0 24-160 CLEM 289 26.3 35 29 5 1	58-166 .349 317:11 28:40 LP NET 63 38.8 49 42.8 63 38.1 66 35.0 OPP 147 13.4 17 7 9 1 10-17 0	Bethea, WR CLEMSON Opponents RETURNS B. Davis Kinard Rembert Griffin Childers Driver Flagler B. Williams T. Davis Learn Pleasant Dunn M. Richardson CLEMSON Opponents SCORING Austin, TB Paulling, PK C. McSwain, TB	11 Pun No-Yds 24-160 9-87	208 ts s-LG 0-25 7-37 (R-P-F	1265 2489 Kickoff No-Yds-1 9-172-3 1-21-2 4-108-3 1-11-1 1-0-0 17-312-2 27-545-1 PA -0 32-0	12 12 13 32 34 35	9 5 0 9 Interce No-Yds 3-20- 6-3- 6-128 1-83 1-0- 1-1- 1-0- 21-261 12-94	51 85 -26 -26 0 1 -26 0 1 -83 -47
*Includes 83-yard fumble Return THIRD DOWN CONVERSIONS Percentage TIME OF POSSESSION Minutes/Game PUNTING No-Yds Avg - 20 + Hatcher 46-1871 40.7 21 Hendley 4-171 42.8 1 TEAM 1-0 CLEMSON 51-2032 39.9 22 Opponents 58-2189 37.7 11 TEAM SCORING TOTAL POINTS Points Per Game Touchdowns By Rushing By Passing By Return Field Goals Safeties PAT-Kick PAT-Pass	70-163 .429 342:49 31:20 50 HB RET 8 1 9-87 0 0 0-0 8 1 9-87 7 0 24-160 CLEM 289 26.3 35 29 5 1 15-19 1 32-32 0-0	58-166 .349 317:11 28:40 LP NET 63 38.8 49 42.8 63 38.1 66 35.0 OPP 147 13.4 17 7 9 1 10-17 0 13-13	Bethea, WR CLEMSON Opponents RETURNS B. Davis Kinard Rembert Griffin Childers Driver Flagler B. Williams T. Davis Learn Pleasant Dunn M. Richardson CLEMSON Opponents SCORING Austin, TB Paulling, PK C. McSwain, TB McCall, FB	24-160 No-Yds 24-160 9-87 TDS 14	208 ts s-LG 0-25 7-37 (R-P-F 14-0	1265 2489 Kickoff No-Yds-1 9-172-3 1-21-2 4-108-3 1-11-1 1-0-0 17-312-2 27-545-1 RET) PA	12 12 13 32 34 35	9 5 0 9 Interce No-Yds 3-20- 6-3- 6-128 1-83 1-0- 1-1- 1-0- 21-261 12-94	5 85 85 85 85 85 85 85 85 85 85 85 85 85
*Includes 83-yard fumble Return THIRD DOWN CONVERSIONS Percentage TIME OF POSSESSION Minutes/Game PUNTING No-Yds Avg - 20 + Hatcher 46-1871 40.7 21 Hendley 4-171 42.8 1 TEAM 1-0 CLEMSON 51-2032 Opponents 58-2189 37.7 11 TEAM SCORING TOTAL POINTS Points Per Game Touchdowns By Rushing By Passing By Return Field Goals Safeties PAT-Kick	70-163 .429 342:49 31:20 50 HB RET 8 1 9-87 0 0 0-0 8 1 9-87 7 0 24-160 CLEM 289 26.3 35 29 5 1 15-19 1 32-32	58-166 .349 317:11 28:40 LP NET 63 38.8 49 42.8 63 38.1 66 35.0 OPP 147 13.4 17 7 9 1 10-17 0 13-13 1-3	Bethea, WR CLEMSON Opponents RETURNS B. Davis Kinard Rembert Griffin Childers Driver Flagler B. Williams T. Davis Learn Pleasant Dunn M. Richardson CLEMSON Opponents SCORING Austin, TB Paulling, PK C. McSwain, TB McCall, FB Magwood, WR	24-160 24-160 9-87 TDS 14	208 ts s-LG 0-25 7-37 (R-P-F 14-0 4-0	1265 2489 Kickoff No-Yds-1 9-172-3 1-21-2 4-108-3 1-11-1 17-312-2 27-545-1 27-545-1 27-0 -0 -0	12 12 13 32 34 35	9 5 0 9 Interce No-Yds 3-20- 6-3- 6-128 1-83 1-0- 1-1- 1-0- 21-261 12-94	51 85 -20 3-43 -26 0 1 -26 0 1 -83 -47 TI
Includes 83-yard fumble Return THIRD DOWN CONVERSIONS Percentage TIME OF POSSESSION Minutes/Game PUNTING No-Yds Avg - 20 + Hatcher 46-1871 40.7 21 Hendley 4-171 42.8 1 TEAM 1-0 CLEMSON 51-2032 39.9 22 Opponents 58-2189 37.7 11 TEAM SCORING TOTAL POINTS Points Per Game Touchdowns By Rushing By Passing By Passing By Return Field Goals Safeties PAT-Kick PAT-Pass PAT-Run	70-163 .429 342:49 31:20 50 HB RET 8 1 9-87 0 0 0-0 8 1 9-87 7 0 24-160 CLEM 289 26.3 35 29 5 1 15-19 1 32-32 0-0	58-166 .349 317:11 28:40 LP NET 63 38.8 49 42.8 63 38.1 66 35.0 OPP 147 13.4 17 7 9 1 10-17 0 13-13 1-3	Bethea, WR CLEMSON Opponents RETURNS B. Davis Kinard Rembert Griffin Childers Driver Flagler B. Williams T. Davis Learn Pleasant Dunn M. Richardson CLEMSON Opponents SCORING Austin, TB Paulling, PK C. McSwain, TB McCall, FB Magwood, WR Mack, FB	24-160 9-87 TDS 14	208 ts 5-LG 0-25 7-25 7-37 (R-P-F 14-0 7-0 4-0 0-2 2-0	1265 2489 Kickoff No-Yds-1 9-172-3 1-21-2 4-108-3 1-11-1 1-0-0 17-312-2 27-545-1 27-545-1 27-0 -0 -0	12 12 13 32 34 35	9 5 0 9 Interce No-Yds 3-20- 6-3- 6-128 1-83 1-0- 1-1- 1-0- 21-261 12-94	51 85 -20 3-43 -83 -26 0 1 0 1-83 -47
Includes 83-yard fumble Return THIRD DOWN CONVERSIONS Percentage TIME OF POSSESSION Minutes/Game PUNTING No-Yds Avg - 20 + Hatcher 46-1871 40.7 21 Hendley 4-171 42.8 1 TEAM 1-0 CLEMSON 51-2032 39.9 22 Opponents 58-2189 37.7 11 TEAM SCORING TOTAL POINTS Points Per Game Touchdowns By Rushing By Passing By Passing By Return Field Goals Safeties PAT-Kick PAT-Pass PAT-Run SCORING BY QUARTERS	70-163 .429 342:49 31:20 50 HB RET 8 1 9-87 0 0 0-0 8 1 9-87 7 0 24-160 CLEM 289 26.3 35 29 5 1 15-19 1 32-32 0-0 0-3	58-166 .349 317:11 28:40 LP NET 63 38.8 49 42.8 63 38.1 66 35.0 OPP 147 13.4 17 7 9 1 10-17 0 13-13 1-3 0-1	Bethea, WR CLEMSON Opponents RETURNS B. Davis Kinard Rembert Griffin Childers Driver Flagler B. Williams T. Davis Learn Pleasant Dunn M. Richardson CLEMSON Opponents SCORING Austin, TB Paulling, PK C. McSwain, TB McCall, FB Magwood, WR Mack, FB Dunn, TE	24-160 9-87 TDS 14	208 ts s-LG 0-25 7-25 7-37 (R-P-F 14-0 4-0 0-2	1265 2489 Kickoff No-Yds-1 9-172-3 1-21-2 4-108-3 1-11-1 1-0-0 17-312-2 27-545-1 27-545-1 27-0 -0 -0	12 12 13 32 34 35	9 5 0 9 Interce No-Yds 3-20- 6-3- 6-128 1-83 1-0- 1-1- 1-0- 21-261 12-94	51 85 -20 3-43 -83 -26 0 1 0 1-83 -47
Includes 83-yard fumble Return THIRD DOWN CONVERSIONS Percentage TIME OF POSSESSION Minutes/Game PUNTING No-Yds Avg - 20 + Hatcher 46-1871 Hendley 4-171 TEAM 1-0 CLEMSON 51-2032 39.9 22 Opponents 58-2189 37.7 11 TEAM SCORING TOTAL POINTS Points Per Game Touchdowns By Rushing By Passing By Passing By Return Field Goals Safeties PAT-Kick PAT-Pass PAT-Run SCORING BY QUARTERS Clemson 88	70-163 .429 342:49 31:20 50 HB RET 8 1 9-87 0 0 0-0 8 1 9-87 7 0 24-160 CLEM 289 26.3 35 29 5 1 15-19 1 32-32 0-0 0-3	58-166 .349 317:11 28:40 LP NET 63 38.8 49 42.8 63 38.1 66 35.0 OPP 147 13.4 17 7 9 1 10-17 0 13-13 1-3 0-1	Bethea, WR CLEMSON Opponents RETURNS B. Davis Kinard Rembert Griffin Childers Driver Flagler B. Williams T. Davis Learn Pleasant Dunn M. Richardson CLEMSON Opponents SCORING Austin, TB Paulling, PK C. McSwain, TB McCall, FB Magwood, WR Mack, FB Dunn, TE Igwebuike, PK	24-160 9-87 TDS 14	208 ts s-LG 0-25 7-37 (R-P-F 14-0 7-0 4-0 0-2 2-0 0-2	1265 2489 Kickoff No-Yds-1 9-172-3 1-21-2 4-108-3 1-11-1 1-0-0 17-312-2 27-545-1 RET) PA -0 -0 -0 -0 -0 -0	12 12 13 32 34 35	9 5 0 9 Interce No-Yds 3-20- 6-3- 6-128 1-83 2-26- 1-0- 1-1- 1-0- 21-261 12-94 12-15	51 85 -20 3-43 -83 -26 0 1 0 1-83 -47
Includes 83-yard fumble Return THIRD DOWN CONVERSIONS Percentage TIME OF POSSESSION Minutes/Game PUNTING No-Yds Avg - 20 + Hatcher 46-1871 40.7 21 Hendley 4-171 42.8 1 TEAM 1-0 CLEMSON 51-2032 39.9 22 Opponents 58-2189 37.7 11 TEAM SCORING TOTAL POINTS Points Per Game Touchdowns By Rushing By Passing By Passing By Return Field Goals Safeties PAT-Kick PAT-Pass PAT-Run SCORING BY QUARTERS Clemson 88	70-163 .429 342:49 31:20 50 HB RET 8 1 9-87 0 0 0-0 8 1 9-87 7 0 24-160 CLEM 289 26.3 35 29 5 1 15-19 1 32-32 0-0 0-3	58-166 .349 317:11 28:40 LP NET 63 38.8 49 42.8 63 38.1 66 35.0 OPP 147 13.4 17 7 9 1 10-17 0 13-13 1-3 0-1	Bethea, WR CLEMSON Opponents RETURNS B. Davis Kinard Rembert Griffin Childers Driver Flagler B. Williams T. Davis Learn Pleasant Dunn M. Richardson CLEMSON Opponents SCORING Austin, TB Paulling, PK C. McSwain, TB McCall, FB Magwood, WR Mack, FB Dunn, TE Igwebuike, PK Jordan, QB	24-160 9-87 TDS 14	208 ts s-LG 0-25 7-37 (R-P-F 14-0 7-0 4-0 0-2 2-0 0-2 1-0	1265 2489 Kickoff No-Yds-1 9-172-3 1-21-2 4-108-3 1-11-1 1-0-0 17-312-2 27-545-3 RET) PA -0 -0 -0 -0 -0 -0	12 12 13 32 34 35	9 5 0 9 Interce No-Yds 3-20- 6-3- 6-128 1-83 2-26- 1-0- 1-1- 1-0- 21-261 12-94 12-15	51 85 -20 3-43 -83 -26 0 1 0 1-83 -47
Includes 83-yard fumble Return THIRD DOWN CONVERSIONS Percentage TIME OF POSSESSION Minutes/Game PUNTING No-Yds Avg - 20 + Hatcher 46-1871 Hendley 4-171 TEAM 1-0 CLEMSON 51-2032 39.9 22 Opponents 58-2189 37.7 11 TEAM SCORING TOTAL POINTS Points Per Game Touchdowns By Rushing By Passing By Passing By Return Field Goals Safeties PAT-Kick PAT-Pass PAT-Run SCORING BY QUARTERS Clemson 88	70-163 .429 342:49 31:20 50 HB RET 8 1 9-87 0 0 0-0 8 1 9-87 7 0 24-160 CLEM 289 26.3 35 29 5 1 15-19 1 32-32 0-0 0-3	58-166 .349 317:11 28:40 LP NET 63 38.8 49 42.8 63 38.1 66 35.0 OPP 147 13.4 17 7 9 1 10-17 0 13-13 1-3 0-1	Bethea, WR CLEMSON Opponents RETURNS B. Davis Kinard Rembert Griffin Childers Driver Flagler B. Williams T. Davis Learn Pleasant Dunn M. Richardson CLEMSON Opponents SCORING Austin, TB Paulling, PK C. McSwain, TB McCall, FB Magwood, WR Mack, FB Dunn, TE Igwebuike, PK Jordan, QB R. McSwain	24-160 9-87 TDS 14	208 ts s-LG 0-25 7-25 7-37 (R-P-F 14-0 7-0 4-0 0-2 2-0 0-2 1-0 0-1	1265 2489 Kickoff No-Yds-1 9-172-3 1-21-2 4-108-3 1-11-1 1-0-0 17-312- 27-545- RET) PA -0 -0 -0 -0 -0 -0 -0	12 12 13 32 34 35	9 5 0 9 Interce No-Yds 3-20- 6-3- 6-128 1-83 2-26- 1-0- 1-1- 1-0- 21-261 12-94 12-15	51 85 -20 3-43 -83 -26 0 1 0 1-83 -47
Includes 83-yard fumble Return THIRD DOWN CONVERSIONS Percentage TIME OF POSSESSION Minutes/Game PUNTING No-Yds Avg - 20 + Hatcher 46-1871 40.7 21 Hendley 4-171 42.8 1 TEAM 1-0 CLEMSON 51-2032 39.9 22 Opponents 58-2189 37.7 11 TEAM SCORING TOTAL POINTS Points Per Game Touchdowns By Rushing By Passing By Passing By Return Field Goals Safeties PAT-Kick PAT-Pass PAT-Run SCORING BY QUARTERS Clemson 88 Opponents 30	70-163 .429 342:49 31:20 50 HB RET 8 1 9-87 0 0 0-0 8 1 9-87 7 0 24-160 CLEM 289 26.3 35 29 5 1 15-19 1 32-32 0-0 0-3	58-166 .349 317:11 28:40 LP NET 63 38.8 49 42.8 63 38.1 66 35.0 OPP 147 13.4 17 7 9 1 10-17 0 13-13 1-3 0-1	Bethea, WR CLEMSON Opponents RETURNS B. Davis Kinard Rembert Griffin Childers Driver Flagler B. Williams T. Davis Learn Pleasant Dunn M. Richardson CLEMSON Opponents SCORING Austin, TB Paulling, PK C. McSwain, TB McCall, FB Magwood, WR Mack, FB Dunn, TE Igwebuike, PK Jordan, QB R. McSwain Parete, QB	24-160 9-87 TDS 14	208 ts s-LG 0-25 7-37 (R-P-F 14-0 7-0 4-0 0-2 2-0 0-2 1-0 1-0	1265 2489 Kickoff No-Yds-1 9-172-3 1-21-2 4-108-3 1-11-1 1-0-0 17-312-2 27-545-3 RET) PA -0 -0 -0 -0 -0 -0 -0 -0 -0	12 12 13 32 34 35	9 5 0 9 Interce No-Yds 3-20- 6-3- 6-128 1-83 2-26- 1-0- 1-1- 1-0- 21-261 12-94 12-15	51 85 -20 3-43 -83 -26 0 1 0 1-83 -47
*Includes 83-yard fumble Return THIRD DOWN CONVERSIONS Percentage TIME OF POSSESSION Minutes/Game PUNTING No-Yds Avg - 20 + Hatcher 46-1871 40.7 21 Hendley 4-171 42.8 1 TEAM 1-0 CLEMSON 51-2032 39.9 22 Opponents 58-2189 37.7 11 TEAM SCORING TOTAL POINTS Points Per Game Touchdowns By Rushing By Passing By Passing By Return Field Goals Safeties PAT-Kick PAT-Pass PAT-Run SCORING BY QUARTERS Clemson 88 Opponents 30 QUARTERBACKS' TOTAL OFFENSI	70-163 .429 342:49 31:20 50 HB RET 8 1 9-87 0 0 0-0 8 1 9-87 7 0 24-160 CLEM 289 26.3 35 29 5 1 15-19 1 32-32 0-0 0-3 99 67 43 30	58-166 .349 317:11 28:40 LP NET 63 38.8 49 42.8 63 38.1 66 35.0 OPP 147 13.4 17 7 9 1 10-17 0 13-13 1-3 0-1	Bethea, WR CLEMSON Opponents RETURNS B. Davis Kinard Rembert Griffin Childers Driver Flagler B. Williams T. Davis Learn Pleasant Dunn M. Richardson CLEMSON Opponents SCORING Austin, TB Paulling, PK C. McSwain, TB McCall, FB Magwood, WR Mack, FB Dunn, TE Igwebuike, PK Jordan, QB R. McSwain Parete, QB Rembert, LB	24-160 9-87 TDS 14	208 ts s-LG 0-25 0-25 7-37 (R-P-F 14-0 0-2 2-0 0-2 1-0 0-1 1-0 0-0	1265 2489 Kickoff No-Yds-1 9-172-3 1-21-2 4-108-3 1-11-1 1-0-0 17-312-2 27-545-3 RET) PA -0 -0 -0 -0 -0 -0 -0 -0 -0 -0	12 12 13 32 34 35	9 5 0 9 Interce No-Yds 3-20- 6-3- 6-128 1-83 2-26- 1-0- 1-1- 1-0- 21-261 12-94 12-15	5 85 85 85 85 85 85 85 85 85 85 85 85 85
*Includes 83-yard fumble Return THIRD DOWN CONVERSIONS Percentage TIME OF POSSESSION Minutes/Game PUNTING No-Yds Avg - 20 + Hatcher 46-1871 40.7 21 Hendley 4-171 42.8 1 TEAM 1-0 CLEMSON 51-2032 39.9 22 Opponents 58-2189 37.7 11 TEAM SCORING TOTAL POINTS Points Per Game Touchdowns By Rushing By Passing By Passing By Return Field Goals Safeties PAT-Kick PAT-Pass PAT-Run SCORING BY QUARTERS Clemson 88 Opponents 30 QUARTERBACKS' TOTAL OFFENSI Plays Yds	70-163 .429 .342:49 .31:20 50 HB RET 8 1 9-87 0 0 0-0 8 1 9-87 7 0 24-160 CLEM 289 26.3 35 29 5 1 15-19 1 32-32 0-0 0-3 99 67 43 30 E Yds/P TI	58-166 .349 317:11 28:40 LP NET 63 38.8 49 42.8 63 38.1 66 35.0 OPP 147 13.4 17 7 9 1 10-17 0 13-13 1-3 0-1	Bethea, WR CLEMSON Opponents RETURNS B. Davis Kinard Rembert Griffin Childers Driver Flagler B. Williams T. Davis Learn Pleasant Dunn M. Richardson CLEMSON Opponents SCORING Austin, TB Paulling, PK C. McSwain, TB McCall, FB Magwood, WR Mack, FB Dunn, TE Igwebuike, PK Jordan, QB R. McSwain Parete, QB Rembert, LB Team	24-160 9-87 TDS 14	208 ts s-LG 0-25 0-25 7-37 (R-P-F 14-0 7-0 4-0 0-2 2-0 0-2 1-0 0-1 1-0 0-0 1 Safety	1265 2489 Kickoff No-Yds-1 9-172-3 1-21-2 4-108-3 1-11-1 1-0-0 17-312- 27-545- RET) PA -0 -0 -0 -0 -0 -0 -0 -0 -0 -	12 12 32 34 35 37 37	9 5 0 9 Interce No-Yds 3-20- 6-3- 6-128 1-83- 2-26- 1-0- 1-1- 1-0- 21-261 12-94 FG-FGA 12-15	5 85 85 85 85 85 85 85 85 85 85 85 85 85
*Includes 83-yard fumble Return THIRD DOWN CONVERSIONS Percentage TIME OF POSSESSION Minutes/Game PUNTING No-Yds Avg - 20 + Hatcher 46-1871 40.7 21 Hendley 4-171 42.8 1 TEAM 1-0 CLEMSON 51-2032 39.9 22 Opponents 58-2189 37.7 11 TEAM SCORING TOTAL POINTS Points Per Game Touchdowns By Rushing By Passing By Passing By Return Field Goals Safeties PAT-Kick PAT-Pass PAT-Run SCORING BY QUARTERS Clemson 88 Opponents 30 QUARTERBACKS' TOTAL OFFENSI Plays Yds Jordan 145 742	70-163 .429 .342:49 .31:20 50 HB RET 8 1 9-87 0 0 0-0 8 1 9-87 7 0 24-160 CLEM 289 26.3 35 29 5 1 15-19 1 32-32 0-0 0-3 99 67 43 30 E Yds/P TI 5.1	58-166 .349 317:11 28:40 LP NET 63 38.8 49 42.8 63 38.1 66 35.0 OPP 147 13.4 17 7 9 1 10-17 0 13-13 1-3 0-1	Bethea, WR CLEMSON Opponents RETURNS B. Davis Kinard Rembert Griffin Childers Driver Flagler B. Williams T. Davis Learn Pleasant Dunn M. Richardson CLEMSON Opponents SCORING Austin, TB Paulling, PK C. McSwain, TB McCall, FB Magwood, WR Mack, FB Dunn, TE Igwebuike, PK Jordan, QB R. McSwain Parete, QB Rembert, LB Team CLEMSON	24-160 9-87 TDS 14	208 ts s-LG 0-25 0-25 7-37 (R-P-F 14-0 7-0 4-0 0-2 2-0 0-2 1-0 0-1 1-0 0-0 1 Safety 29-5	1265 2489 Kickoff No-Yds-1 9-172-3 1-21-2 4-108-3 1-11-1 1-0-0 17-312- 27-545- RET) PA -0 -0 -0 -0 -0 -0 -1 1 32- 21	12 12 13 32 34 35 37 32	9 5 0 9 Interce No-Yds 3-20- 6-3- 6-128 1-83 2-26 1-0- 1-1- 1-1- 12-94 12-94 12-15	5 88 9ts -20 3 -43 -26 0 1 0 83 -47 T 8 6 4 2 1 1 1 1
*Includes 83-yard fumble Return THIRD DOWN CONVERSIONS Percentage TIME OF POSSESSION Minutes/Game PUNTING No-Yds Avg - 20 + Hatcher 46-1871 40.7 21 Hendley 4-171 42.8 1 TEAM 1-0 CLEMSON 51-2032 39.9 22 Opponents 58-2189 37.7 11 TEAM SCORING TOTAL POINTS Points Per Game Touchdowns By Rushing By Passing By Passing By Return Field Goals Safeties PAT-Kick PAT-Pass PAT-Run SCORING BY QUARTERS Clemson 88 Opponents 30 QUARTERBACKS' TOTAL OFFENSI Plays Yds Jordan 145 742 Eppley 113 519	70-163 .429 342:49 31:20 50 HB RET 8 1 9-87 0 0 0-0 8 1 9-87 7 0 24-160 CLEM 289 26.3 35 29 5 1 15-19 1 32-32 0-0 0-3 99 67 43 30 E Yds/P TI 5.1 4.6	58-166 .349 317:11 28:40 LP NET 63 38.8 49 42.8 63 38.1 66 35.0 OPP 147 13.4 17 7 9 1 10-17 0 13-13 1-3 0-1 OR Yds/G 3 106.0	Bethea, WR CLEMSON Opponents RETURNS B. Davis Kinard Rembert Griffin Childers Driver Flagler B. Williams T. Davis Learn Pleasant Dunn M. Richardson CLEMSON Opponents SCORING Austin, TB Paulling, PK C. McSwain, TB McCall, FB Magwood, WR Mack, FB Dunn, TE Igwebuike, PK Jordan, QB R. McSwain Parete, QB Rembert, LB Team	24-160 9-87 TDS 14	208 ts s-LG 0-25 0-25 7-37 (R-P-F 14-0 7-0 4-0 0-2 2-0 0-2 1-0 0-1 1-0 0-0 1 Safety	1265 2489 Kickoff No-Yds-1 9-172-3 1-21-2 4-108-3 1-11-1 1-0-0 17-312- 27-545- RET) PA -0 -0 -0 -0 -0 -0 -1 1 32- 21	12 12 32 34 35 37 37	9 5 0 9 Interce No-Yds 3-20- 6-3- 6-128 1-83- 2-26- 1-0- 1-1- 1-0- 21-261 12-94 FG-FGA 12-15	51 85 -20 3-43 -26 0 1 0 1-83 -47 T 8 6 4 2 1 1 1 1
Includes 83-yard fumble Return THIRD DOWN CONVERSIONS Percentage TIME OF POSSESSION Minutes/Game PUNTING No-Yds Avg - 20 + Hatcher 46-1871 40.7 21 Hendley 4-171 42.8 1 TEAM 1-0 CLEMSON 51-2032 39.9 22 Opponents 58-2189 37.7 11 TEAM SCORING TOTAL POINTS Points Per Game Touchdowns By Rushing By Passing By Return Field Goals Safeties PAT-Kick PAT-Pass PAT-Run SCORING BY QUARTERS Clemson 88 Opponents 30 QUARTERBACKS' TOTAL OFFENSI Plays Yds Jordan 145 742	70-163 .429 342:49 31:20 50 HB RET 8 1 9-87 0 0 0-0 8 1 9-87 7 0 24-160 CLEM 289 26.3 35 29 5 1 15-19 1 32-32 0-0 0-3 99 67 43 30 E Yds/P TI 5.1 4.6	58-166 .349 317:11 28:40 LP NET 63 38.8 49 42.8 63 38.1 66 35.0 OPP 147 13.4 17 7 9 1 10-17 0 13-13 1-3 0-1 OR Yds/G 3 106.0 1 57.7	Bethea, WR CLEMSON Opponents RETURNS B. Davis Kinard Rembert Griffin Childers Driver Flagler B. Williams T. Davis Learn Pleasant Dunn M. Richardson CLEMSON Opponents SCORING Austin, TB Paulling, PK C. McSwain, TB McCall, FB Magwood, WR Mack, FB Dunn, TE Igwebuike, PK Jordan, QB R. McSwain Parete, QB Rembert, LB Team CLEMSON	24-160 9-87 TDS 14	208 ts s-LG 0-25 0-25 7-37 (R-P-F 14-0 7-0 4-0 0-2 2-0 0-2 1-0 0-1 1-0 0-0 1 Safety 29-5	1265 2489 Kickoff No-Yds-1 9-172-3 1-21-2 4-108-3 1-11-1 1-0-0 17-312- 27-545- RET) PA -0 -0 -0 -0 -0 -0 -1 1 32- 21	12 12 13 32 34 35 37 32	9 5 0 9 Interce No-Yds 3-20- 6-3- 6-128 1-83 2-26 1-0- 1-1- 1-1- 12-94 12-94 12-15	51 85 -20 3-43 -83 -26 0 1 0 1-83 -47 TI 8 6 4 2 1 1 1

FGS	0-29	30-39	40-49	50-60	TOT	LK
Paulling	3-3	3-4	6-7	0-1	12-15	48
Igwebuike		1-1	1-2	1-1	3-4	55
TOTALS	3-3	4-5	7-9	1-2	15-19	55
Note: 31 of Igw 3-4.			were no		d, Paulling	g was

	DELE	ICN:	VES	AIC	15		
PLAYER	GP-GS	Tot	Hits	Ast	TL-YDS	Sacks	PBU
Kinard, FS	11-11	89	62	27	1-1	VIII NEED	12
Rembert, LB	10-9	64	37	27	8-23	1-2	5
Childers, SS	11-8	57	34	23	3-20	1-9	6
Lindsey, LB	8-6	55	38	17	1-1		1
Scott, DT	11-10	53	28	25	8-47	6-44	3
Perry, MG	11-7	52	30	22	9-66	5-38	
Headen, DE	11-11	51	27	24	2-33	2-33	7
Triplett, LB	7-5	50	32	18	6-21	2-15	1
Benish, DT	8-7	50	23	27	6-33	3-29	1
Devane, MG	11-4	45	27	18	3-16	2-15	1
Robinson, DT	11-2	42	28	14	4-22	3-20	3
C. Richardson, LB	11-2	40	21	19	2-4	1-2	4
T. Davis, CB	11-9	39	25	14	2-4	1-3	4
Pickett, DE	11-7	37	23	14	10-62	6-45	
Suttle, FS	11-3	36	27	9	3-20		5
Pleasant, CB	11-6	35	22	13	1-7		3
Glenn, DE	10-4	24	16	8	2-17	2-17	1

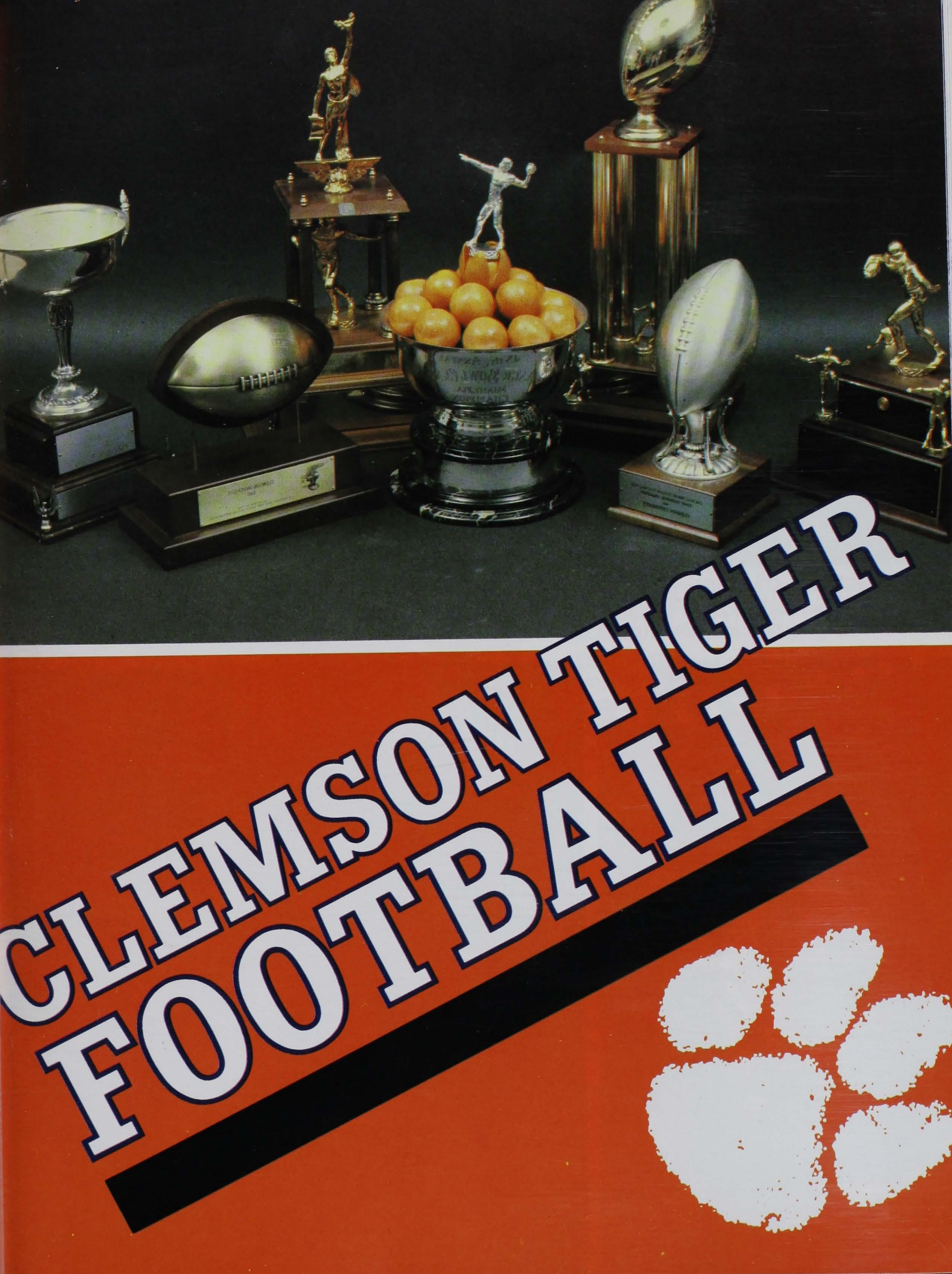
Arrington, DB	11-2	22	14	. 8			1
Roy Brown, DE	11-0	19	11	8			
Ray Brown, DT	7-1	17	8	9	1-2		
B. Davis, FS	11-0	15	9	6	1		1
Watson, DB	8-5	15	10	5	2-4		3
M. Richardson, DE	11-0	14	10	4			
Anthony, DT	11-2	14	7	7	1-7	1-7	1
Learn, CB	10-0	14	9	5	1-2		3
Donaldson, SS	9-0	9	3	6			
Wells, DE	11-0	8	3	5			
Noelte, DE	4-0	5	4	1			
Martin, SS	11-0	4	2	2			
Meeks, DT	7-0	4	2	2	2-8		
Varn, DB	8-0	3	2	1			
Sealy, DB	8-0	3	2	1			
R. McSwain, CB	11-0	2	1	1			1
Bailey, DT	4-0	2	1	1			
Vereen, CB	1-0	1	1	0			


TOTALS 11 989 599 390 78-419 36-279 65

Fumble Recoveries – (15) Benish 2, Childers 2, T. Davis 2, Robinson 2, Perry, Wells, Ray Brown, Kinard, Pleasant, Triplett, Headen all with 1 each.


Caused Fumbles – (24) Headen 4, Perry 3, Rembert 2, Childers 2, Devane 2, C. Richardson 2, Pickett 1, Lindsey 1, Suttle 1, Arrington 1, Anthony 1, Kinard 1, Donaldson 1 and Triplett 1.

Category	Georgia	ВС	W Carolina	Kentucky	Virginia	Duke	NCS	UNC	MD	USC	W Forest
Total Offense	249 241	370 343	317 340	405 232	492 249	520 352	346 394	266 389	231 342	370 228	303 447
Total Plays	68 65	89 70	70 74	70 68	74 72	72 69	69 74	75 73	69 69	77 65	63 77
Yds. Per Play	3.7	4.9 4.2	4.5 4.6	5.8 3.4	6.6 3.4	7.2 5.1	5.0 5.3	3.5 5.3	3.3 5.0	4.8 3.5	4.8
Rushing Yds.	129 94	218	233	272 (– 14)	419 126	393 58	259 148	176 109	164 63	209 145	6.2 149 148
Rushing Att.	40 48	64 35	54 30	53 29	67 39	63 25	59 41	57 35	54 30	62 43	45 45
Passing Yds.	120 147	152 242	101 250	133 246	73 123	127 294	87 246	90	67 279	161	154
Passing Att.	28 17	25 35	16 44	17 39	7 33	9	10 33	18 38	15 39	15 22	18
Pass Comp.	15 9	13 18	8 20	11 26	3 11	6 27	6 22	7 22	8 24	9	12 17
Had Intercepted	4	1 2	1 3	0 2	0	1 3	1	1 2	0	1	2
% Comp.	.536 .529	.520 .514	.500 .454	.647 .667	.429	.667	.600	.389	.533	.600 .545	.667
First Downs	14 10	20 19	17 17	22 19	23 14	26 24	17 23	18 23	16	19	18
Total TDs	1	2 2	2	3	6	7 2	5 4	1	3	3	2
Rushing TDs	1 0	2	2	3	5 0	4	5 2	0	3	3	1 0
Passing TDs	0	0	0	0	1 0	2	0	1	0	0	1 2
Time of Poss.	28:16 31:54	34:37 25:23	27:49 32:11	30:51 29:09	32:02 27:58	33:04 26:56	30:15 29:45	33:32 26:28	31:01 28:59	34:00 26:00	32:40 27:20
3rd Down Conv.	3-15 3-17	10-21 7-15	5-13 4-17	8-14 2-14	8-16 6-18	7-11 6-12	6-14 5-13	8-17 5-11	7-15 5-11	4-15 4-15	4-11 11-20
Punts (avg)	8-32.3 6-39.4	6-39.2 6-47.0	2-37.0 5-33.4	3-55.3 6-42.0	4-48.5 8-43.0	3-42.0 4-40.8	5-39.0 5-28.4	4-44.5 3-36.7	7-37.8 5-36.2	5-40.2 6-39.5	3-36.7 2-28.0
Turnovers	4 2	3	5 4	2 2	0 2	2 4	2 3	1 4	0 5	1	4 5
Penalties	5-25 5-45	6-50 6-58	4-29 9-51	9-80 8-80	4-29 4-42	14-152 12-132	6-56 13-95	3-23 5-50	6-47 5-42	10-117 5-50	15-116 8-88
Punt Returns	3-(-1) 2-11	4-26 0-0	1-8 0-0	2-8 1-3	5-58 0-0	2-13 0-0	2-4 1-39	1-4 1-23	0-0	3-35 1-5	1-(-5)
KO Returns	0-0 0-0	1-28 2-49	1-11 1-21	1-21 2-53	0-0 3-61	2-44 5-82	3-51 3-66	2-49 3-89	1-20 2-27	2-55 2-25	4-33 4-72
Int-Yds.	1-0 4-3	2-4	4-131 1-13	2-20 0-0	1-0	3-60 1-47	1-0 1-18	2-19 1-10	2-1	1-0	2-26
Sacks by	1-9 3-15	4-37 1-3	2-19 1-5	7-71 1-5	4-26 1-5	2-15 0-0	5-32 3-28	2-16 1-6	3-32 1-7	5-26 3-15	1-6 2-6






1981 NATIONAL CHAMPIONS







Clemson Milestones

Clemson has been among the elite of the Southern football powers for many years. Dating back to the early 1900s when John Heisman coached the Tigers to an undefeated season, Clemson has been synonomous with greatness on the gridiron.

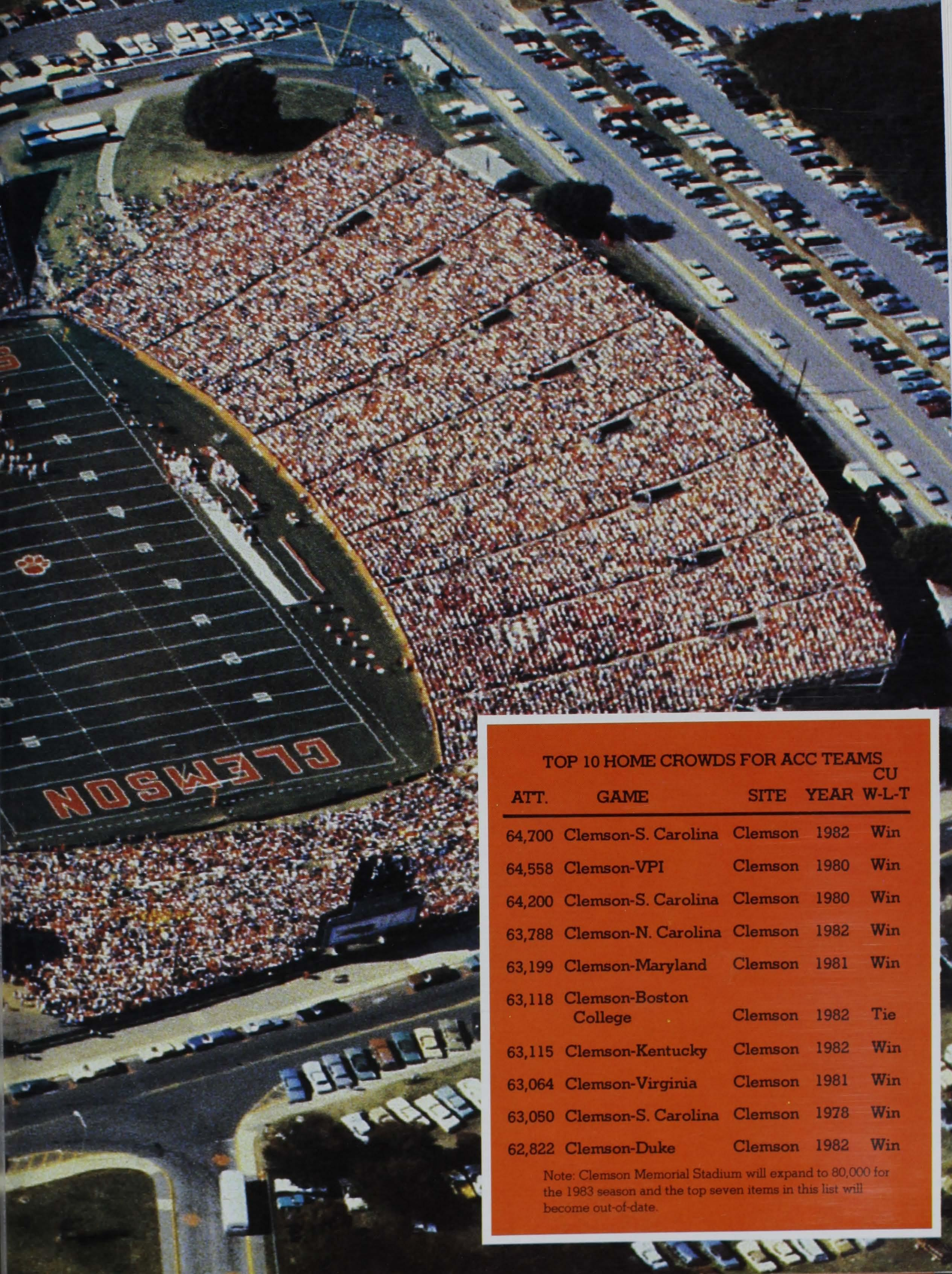
The tradition flourished under Hall of Famers Jess Neely and Frank Howard as Clemson was selected to play in the Sugar, Cotton, and Orange Bowls during their combined tenure. Those gentlemen are two of the reasons Clemson has more ACC championships and more victories than any other conference school.

Danny Ford continued the tradition of excellence in the contemporary era and has brought the Clemson program to unprecedented heights. The list of accomplishments for the Clemson football program through the guidance of college football's youngest national championship head coach is second to none.

In the 1978-82 time frame Clemson had the seventh best winning percentage in the nation on the way to 46 victories and three bowl bids. The Tigers finished in the top 10 in the nation three times, one of only seven teams in the nation that could make that claim. Additionally, there were nine wins over top 20 teams, 13 All-Americans, 39 All-ACC players and 28 television appearances. All of the figures mentioned in the previous statement were high marks for the ACC.

And, most importantly, the team recorded three conference titles and the University's first unanimous National Championship. There is a new kid on the national block and he wears an orange helmet with Tiger Paws.




















Clemson Depth Chart (as of July 1, 1983)

OFFENSE

SE 19 Richard Butler, 6-0, 180, Jr 86 Shelton Boyer, 6-2, 185, Fr 41 Sebo Browning, 5-11, 184, Fr	QB 14 Mike Eppley, 6-2, 185, Jr 17 Anthony Parete, 6-0, 190, Jr 25 Dean Riede, 6-6, 225, Fr	C 52 Cary Massaro, 6-5, 240, Sr 59 Dale Swing, 6-3, 240, Jr 62 Eric Nix, 6-2, 242, Fr
FLK 89 Kendall Alley, 6-0, 182, Sr 45 Ray Williams, 5-9, 178, Fr 10 Pat Charleston, 6-0, 170, Fr	TE 81 K.D. Dunn, 6-3, 215, Jr 82 Jim Riggs, 6-5, 233, Fr 84 Ashley McLamb, 6-3, 230, So	RG 61 Andy Cheatham, 6-4, 250, Jr 63 Steve Reese, 6-3, 250, So RT
TB 48 Kenny Flowers, 6-0, 190, Fr 40 Steve Griffin, 5-10, 178, So 21 Stacy Driver, 5-8, 175, So	LT 59 Reid Ingle, 6-6, 255, Jr 78 Alex Hudson, 6-5, 265, Sr 75 Dean Herman, 6-6, 260, Jr	64 Joe Ellis, 6-4, 249, Jr 54 Jeff Cruce, 6-7, 240, Jr 79 David Clayton, 6-4, 275, So PK
FB 27 Kevin Mack, 6-1, 197, Sr 34 Braxton Williams, 6-2, 220, Sr 46 Duke Holloman, 6-2, 205, So	LG 60 James Farr, 6-4, 240, Sr 73 John Watson, 6-4, 253, So	6 Bob Paulling, 6-2, 188, Sr 18 Donald Igwebuike, 5-9, 172, Jr

DEFENSE

LE 42 Edgar Pickett, 6-3, 230, Sr 88 Jeff Wells, 6-4, 230, Jr 99 Craig Crawford, 6-2, 210, So LT 83 James Robinson, 6-5, 275, Sr 76 Steve Berlin, 6-5, 260, So 70 Rick Bailey, 6-5, 270, Jr MG 66 William Perry, 6-3, 320, Jr 94 William Devane, 6-2, 275, Sr 53 Craig Kirkland, 6-1, 220, So RT 67 Jim Scott, 6-4, 250, Sr 72 Ray Brown, 6-4, 250, Sr 77 Jody Sease, 6-3, 240, Fr	RE 47 Roy Brown, 6-1, 202, Sr 11 Terry Mack, 6-3, 200, Fr SAM 55 Henry Walls, 6-2, 205, Fr 56 Chuckie Richardson, 6-3, 225, Jr 95 Kevin Gemas, 6-1, 215, Jr WIL 57 Keith Williams, 6-4, 220, Fr 87 Eldridge Milton, 6-3, 220, So 93 Brian Raber, 6-4, 220, Fr LC 37 Ty Davis, 6-1, 185, Jr 1 Vandell Arrington, 6-0, 185, Sr 35 Perry Williams, 6-2, 200, Fr	PC 29 Reggie Pleasant, 5-10, 175, Jr 28 Rod McSwain, 6-2, 190, Sr 40 Randy Vereen, 5-10, 175, Jr SS 26 Tim Childers, 6-1, 185, Sr 23 Jeff Suttle, 6-1, 190, Sr 9 Ken Brown, 6-2, 190, Jr FS 31 Ronald Watson, 5-11, 175, Jr 24 Billy Davis, 6-4, 195, Sr 20 Richard Donaldson, 5-10, 173, Jr P 5 Dale Hatcher, 6-2, 199, Jr 6 Bob Paulling, 6-2, 188, Sr
---	---	---

1983 Clemson Football Signees

NAME	POS	BIRTH	HGT	WGT	CL	HOMETOWN	HIGH SCHOOL	Dalton Rivers
Randy Anderson	QB	2/10/65	6-5	185	Fr.	Cowpens, SC	Broome	
Kevin Brady	QB	8/24/65	5-11	185	Fr.	Clarkston, GA	Douglass	Charles Brannon
Lawrence Brunson	LB	1/22/65	6-2	210	Fr.	Lake View, SC	Lake View	Bill Pate Bill Pate
Reggie Burton	DB	1/ 9/65	6-2	200	Fr.		Lake View	Dalton Rivers
Robbie Chapman	OL	7/ 5/65	6-7	245	Fr.		Broome	Dick Knox
Delton Hall	DB	1/16/65	6-1	170	Fr.	Greensboro, NC	Grimsley	Doug Shaw
Bo Holloman	DB	2/2/65	6-1	175		Myrtle Beach, SC	Myrtle Beach	Danny Blue
John Jansen	DL	4/11/65	6-5	235	Fr.	Conyers, GA	Heritage	Bob Boswell
Quintin Klutz	DL	11/20/64	6-4	215	Fr.	Kannapolis, NC	Brown	Fred Keyzer
Dewayne Meadows	DE	10/26/65	6-4	220	Fr.		Spartanburg Courth Aikon	Gary Smaller
Michael Perry	DL	8/27/65	6-2	265	Fr.	Aiken, SC	South Aiken	Cecil Morris
Jon Peterson	OL	5/25/65	6-5	250	Fr.	Duluth, GA	Duluth	Rusty Coggins
John Phillips	LB	9/29/65	6-5	225	Fr.	Spruce Pine, NC	Mitchell Sun Valley	Bob Fithian
Jim Redding	L	7/17/65	6-6	265	-	Parkside, PA	Raines	Freddie Stephens
Terrance Roulhac	WR	8/29/65	6-0	185	Fr.		Sprayberry	John Paty
Kenny Setzekorn	DE	7/10/65	6-5	220	Fr.		Walterboro	Gyles Hall
Tony Stephens	DL	12/13/64	6-3	265	Fr.		Sanford	Len Maness
Neal Turlington	OL	8/ 2/64	6-4	260		Fayetteville, NC	Forest Park	Marcus Trivette
Duane Walker	В	10/21/64	6-1	225	Fr.	Forest Park, GA	O O O O O O O O O O O O O O O O O O O	

1983 Clemson Alphabetical Football Roster

	000 010					C. 10			touil 110	0.01
NO	NAME Adhinan Chale	POS	BIRTH	HGT		CL		HOMETOWN	HIGH SCHOOL	COACH
65 89	Adkison, Chris Alley, Kendall	WR	2/5/63	6-2	275 182	So. Gr.	HS 2VL	Bath, SC Salisbury, NC	Midland Valley North Rowan	Bill Smith Larry Thompson
1	Arrington, Vandell	СВ	12/28/60	6-0	185	Sr.		Norfolk, VA	E.E. Smith	Roy McNeill
80 70	Bacon, Bruce Bailey, Rick	WR	3/17/64	6-2 6-5	180	So.	JV	Columbia, SC	Richland Northeast	Deane Fowble
30	Barnett, David	TB	6/15/62 12/8/62	6-2	270	Jr. Fr.	RS	Melbourne, FL Summerville, SC	Eau Gaille Berkeley	Larry Canaday Gerald Moody
76	Berlin, Steve	DT	11/20/62	6-5	242	So.	SQ	Bethel Park, PA	Bethel Park	Bob King
38 86	Bethea, Fitzhugh Boyer, Shelton	WR	3/29/62 4/22/64	5-9 6-2	170 185	Sr. Fr.	SQ	Dillon, SC	Dillon	Paul Chapman
9	Brown, Ken	SS	5/31/62	6-2	190	Jr.	RS 2VL	Charlotte, NC Hartwell, GA	West Charlotte Hart County	Bruce Hardin Don Elam
72	Brown, Ray	DT	8/28/61	6-4	250	Sr.	3VL	Rome, GA	East Rome	Jerry Sharp
47	Browning Sebo	DE WR	7/30/61	6-1	202	Sr.		Myrtle Beach, SC	Myrtle Beach	Doug Shaw
8	Browning, Sebo Bullard, Wilbur	WR	8/16/63 1/3/61	5-11 5-11	184	Fr. Sr.	RS	Lithonia, GA Laurel Hill, NC	Lithonia Scotland	Phil Knight Mike Dubis
98	Burton, Richard	LB	1/9/65	5-10	210	So.		Simpsonville, SC	Lake View	Bill Pate
19 32	Butler, Richard	WR	3/17/62	6-0	180	Jr.		Ware Shoals, SC	Ware Shoals	Tommy Davis
39	Calhoon, Mark Chappelear, Glenn	SS CB	5/26/62 8/14/62	6-1 5-10	195 155	So.	JV	Lexington, SC Greenville, SC	Lexington Carolina	Ellis Dantzler Anthony
10	Charleston, Pat	WR	7/23/64	6-0	170	Fr.	RS	Granite Quarry, NC	East Rowen	C.M. Yates
61 26	Cheatham, Andy	OG	5/11/63	6-4	250	Jr.		Mableton, GA	Pebblebrook	Bud O'Hara
79	Childers, Tim Clayton, David	SS	7/25/61 12/27/62	6-1	185 275	Sr. So.		Gaffney, SC Lyman, SC	Gaffney Byrnes	Bob Carlton Jimmy Corne
99	Crawford, Craig	DE	3/23/63	6-2	210	So.		Spring Lake, NC	Pine Forest	Gary Weller
54 32	Cruce, Jeff	OT	4/4/62	6-7	250	Jr.		Lake City, FL	Columbia	Bobby Simmons
1	Danforth, Kenny Davies, Richard	SS	12/5/62 2/6/63	6-1	190 158	So.	SQ	Aiken, SC Matthews, NC	Aiken	Eddie Buck
24	Davis, Billy	FS	12/6/61	6-4	195	Sr.		Alexandria, VA	Mt. Vernon	Bruce Patrick
37	Davis, Tyrone	CB	11/17/61	6-1	185	Jr.		Athens, GA	Cedar Shoals	John Waters
94	Devane, William Donaldson, Richard	MG FS	5/28/62	6-2 5-10	275 173	Sr. Jr.		Jacksonville, NC Fayetteville, NC	Jacksonville Byrd	Ray Durham Bob Sanders
21	Driver, Stacey	ТВ	3/4/64	5-10	175	So.		Griffin, GA	Griffin	Lloyd Bohannon
16	Duncan, John	СВ	3/9/63	5-7	159	Jr.		Mooresville, NC	Mooresville	Seacreast
18 81	Duncan, Tony Dunn, K.D.	SS TE	10/10/64 4/28/63	5-9 6-3	179 215	So. Jr.		Walhalla, SC Decatur, GA	Walhalla Gordon	Larry Lawhorn Randy Smith
64	Ellis, Joe	ОТ	10/6/61	6-4	249	Jr.		Toms River, NJ	Toms River	Robert Fiocco
14	Eppley, Mike	QB	7/22/62	6-2	185	Jr.		Charlotte, NC	Harding	Bruce Hardin
60 33	Farr, James Flagler, Terrence	OG TB	8/10/62 9/24/64	6-4	240 191	Sr. So.		Thomson, GA Fernandina Beach, FL	Thomson Fernandina Beach	Bill Reese Donnie Braddock
48	Flowers, Kenny	ТВ	3/14/64	6-0	190	Fr.	RS	Daytona Beach, FL	Spruce Creek	Terry Manfredi
32	Fuqua, Ally	LB	7/23/64	5-11	211	So.	HS	Nashville, TN	Montgomery Bell	Tommy Owen
95 8	Gemas, Kevin Godwin, Bert	LB	7/8/62 12/10/63	6-1 5-11	215	Jr. So.	SQ	Plymouth, WI Coward, SC	Plymouth Corolina Apadamy	Jim Beaver
44	Griffin, Steve	TB	12/17/63	5-10	178	So.		Charlotte, NC	Carolina Academy S. Mecklenburg	Buddy Wallace James Seacord
5	Hatcher, Dale	P	4/5/63	6-2	195	Jr.		Cheraw, SC	Cheraw	Burney Bourne
2 75	Heniford, Todd Herman, Dean	QB	3/13/64 9/22/62	6-2 6-6	207	So.		Loris, SC	Loris	Allen McNeill
46	Holloman, Duke	FB	12/6/62	6-2	205	So.		Wise, VA Myrtle Beach, SC	J.J. Kelly Myrtle Beach	Al Stecker Doug Shaw
78	Hudson, Alex	ОТ	9/12/61	6-5	265	Sr.	2VL	Spartanburg, SC	Spartanburg	Bill Carr
18 59	Iqwebuike, Donald	PK	12/27/60	5-9	172	Jr.		Anambra, Nigeria	Immaculate Conception	
7	Ingle, Reid Inman, Don	DT PK	3/7/72 3/24/63	6-6 6-1	260 175	Jr. Jr.	SQ	Calhoun, GA Atlanta, GA	Calhoun Pace Academy	Bobby Hoppe John Mayer
22	Isaacs, Mike	SS	6/14/62	5-11	180	Jr.	JV	Pickens, SC	Pickens	Bill Isaacs
39	Jenkins, Hunter	FB	2/20/61	5-11	203	Sr.	JV	Conway, SC	Conway	Jim Ringer
22 91	Johnson, A.J. Jollay, Mike	FS LB	6/10/64	5-9 6-2	179 215	So. Fr.	JV	Moncks Corner, SC Tucker, GA	Berkeley Shamrock	Gerald Moody John Wells
53	Kirkland, Craig	MG	1/16/64	6-1	220	So.	SQ	Lavonia, GA	Hart County	Glen Hendrix
15	Lundstrom, Jay	FS	8/25/63	6-1	190	Jr.	JV	Naples, FL	Lely	Bill Broxson
51 84	Lytton, Jeff McLamb, Ashley	OG TE	6/10/63	6-3 6-3	245	So.	SQ	Blue Ash, OH Little River, SC	Moeller N. Myrtle Beach	Gerry Faust Harold Dunlap
28	McSwain, Rod	СВ	1/28/62	6-2	190	Sr.		Caroleen, NC	Chase	John Keeter
27	Mack, Kevin	FB	8/9/62	6-1	197	Sr.		Kings Mountain, NC	Kings Mountain	Dan Brooks
12 69	Mack, Terence Mann, Wes	DE	9/9/64 3/16/64	6-3 6-5	200	Fr. So.	RS	Winnsboro, SC Jacksonville, FL	Winnsboro Robert E. Lee	Ken Atkerson
52	Massaro, Cary	C	4/22/61	6-5	240	Sr.		Canonsburg, PA	Canon-McMillan	Corky Rogers Tom Olzewski
3	Massey, Gary	WR	9/7/63	6-2	175	So.	JV	Pendleton, SC	Pendleton	Preston Cox
87 62	Milton, Eldridge Nix, Eric	LB	12/8/62	6-3	220	So. Fr.		Folkston, GA	Charlton County	David Stepson
17	Parete, Anthony	QB	2/21/62	6-0	190	Jr.		Anderson, SC Jacksonville, FL	T.L. Hanna Bishop Kenny	Jim Fraser Mike Healy
10	Parker, Jeff	QB	12/8/62	6-3	180	So.	SQ	Gordo, AL	Gordo	Walton Tucker
6 66	Paulling, Bob Perry, William	PK	5/21/61	6-2	188	Sr.		St. Matthews, SC	St. Matthews	Otis Culclasure
42	Pickett, Edgar	MG DE	1/30/62	6-3 6-3	320 230	Jr. Sr.		Aiken, SC Lexington, NC	Aiken Central Davidson	Eddie Buck Les Herrin
29	Pleasant, Reggie	СВ	5/2/62	5-10	175	Jr.		Pinewood, SC	Furman	James Gist
36 93	Quick, Rodney Raber, Brian	FB	7/6/64	6-3	210	Fr.		N. Charleston, SC	N. Charleston	Jack Bunch
63	Reese, Steve	LB	9/14/63 8/17/64	6-4	220	Fr. So.	RS 1VL	Dahlonega, GA Thomson, GA	Lumpkin County Thomson	Larry White Bill Reese
56	Richardson, Chuckie	LB	11/9/61	6-3	225	Jr.	2VL		Thomasville	Allen Brown
25	Riede, Dean	QB	7/25/64	6-6	225	Fr.	HS	Newnan, GA	Newnan	Max Bass
82 83	Riggs, Jim Robinson, James	TE DT	9/29/63 3/4/60	6-5 6-5	233 275	Fr. Sr.	3VL	Laurinburg, NC Charleston, SC	Scotland St. Johns	Mike Dubis Robert Biggerstaf
74	Sanford, Chuck	DT	4/16/64	6-5	240	Fr.	RS	Chandler, NC	Enka	Danny Shook
11	Schonhar, Todd	QB	12/30/63	6-0	195	So.	JV	Easley, SC	Easley	Larry Bagwell
38 67	Schurlknight, John Scott, Jim	CB	1/30/64 4/14/62	5-11	150 250	Fr. Sr.	HS 3VL	St. Stephens, SC Alexandria, VA	St. Stephens Academy Mt. Vernon	Jerry Thrower Bruce Patrick
77	Sease, Jody	OG	1/3/64	5-11	180	So.	JV	Salem, VA	Salem	Wallace Thompso
23	Suttle, Jeff	SS	2/3/62	6-1	190	Sr.	3VL	Lafayette, GA	Lafayette	Bobby Chappell
90 58	Swinford, Joe Swing, Dale	DE	11/23/61 11/23/62	6-0 6-3	210 240	So. Jr.		Bishopville, SC	York Central Davidson	Jerry Lewis
13	Varn, Guy	FS	9/25/61	6-0	175	Sr.		Lexington, NC Martinsville, VA	Central Davidson Fork Union	Kevin Firguin Red Pulliam
40	Vereen, Randy	TB	6/14/63	5-10	175	Jr.	SQ	N. Myrtle Beach, SC	N. Myrtle Beach	Harold Dunlop
55	Walls, Henry Watson, John	LB	1/3/64	6-2	205	Fr.		Southmont, NC	Central Davidson	Kevin Firquin
73 31	Watson, John Watson, Ronald	OT FS	7/18/64 7/19/61	6-4 5-11	253 175	So. Jr.		Bamberg, SC Jefferson, GA	Bamberg Jefferson	Leon Maxwell Jim Stoudimire
88	Wells, Jeff	TE	4/27/62	6-4	230	Jr.		Rome, GA	East Rome	Jerry Sharp
34	Williams, Braxton	FB	7/21/61	6-2	220	Sr.	1VL	Greensboro, NC	Dudley	J.A. McKee
57 35	Williams, Keith Williams, Perry	LB CB	4/30/64	6-4	220	Fr. Fr.	RS RS	Swansea, SC Adairsville, GA	St. Matthews Adairsville	Otis Culclasure Danny Wiseman
45	Williams, Ray	WR	8/4/64	5-9	175	Fr.	RS	Fayetteville, AL	Reid Ross	John Doskal
50	Williams, Scott	C	10/16/63	6-4	225	Jr.	2VL	Hixon, TN	Baylor	Red Eller
85	Yow, Ken	СВ	10/24/63	5-11	182	So.	SQ	Greenwood, SC	Oak Harbor	Duck Dougherty

	Clemson Numerical Roster	
NO	NAME	POS
1	Vandell Arrington	СВ
2	Todd Heniford	QB
3 5	Gary Massey Dale Hatcher	WR P
6	Bob Paulling	PK
7	Don Inman	PK
8	Wilbur Bullard	WR
9	Ken Brown Pat Charleston	SS WR
11	Todd Schonhar	QB
12	Terence Mack	DE
13	Guy Varn	FS
14 15	Mike Eppley Jay Lundstrom	QB FS
16	Tony Duncan	SS
17	Anthony Parete	QB
18 19	Donald Igwebuike Richard Butler	PK WR
20	Richard Donaldson	FS
21	Stacey Driver	TB
22	Mike Isaacs Jeff Suttle	SS
24	Billy Davis	FS
25	Dean Riede	QB
26	Tim Childers	SS
27 28	Kevin Mack Rod McSwain	FB CB
29	Reggie Pleasant	CB
30	David Barnett	TB
31	Ronald Watson	FS
32	Kenny Danforth Terrence Flagler	SS TB
34	Braxton Williams	FB
35	Perry Williams	СВ
36 37	Rodney Quick	FB
38	Tyrone Davis Fitzhugh Bethea	CB WR
39	Hunter Jenkins	FB
40	Randy Vereen	СВ
41	Sebo Browning Edgar Pickett	WR DE
44	Steve Griffin	TB
45	Ray Williams	WR
46	Duke Holloman	FB
47 48	Roy Brown Kenny Flowers	DE TB
50	Scott Williams	C
51	Jeff Lytton	OG
52 53	Cary Massaro Craig Kirkland	C MG
54	Jeff Cruce	OT
55	Henry Walls	LB
56 57	Chuckie Richardson Keith Williams	LB LB
58	Dale Swing	C
59		OT
60	James Farr	OG
61	Andy Cheatham Eric Nix	OG C
63	Steve Reese	OG
64	Joe Ellis	OG
65 66	Chris Adkison William Perry	OT MG
67		DT
69	Wes Mann	DT
70 72	Rick Bailey	DT
73	Ray Brown John Watson	DT OT
74	Chuck Sanford	DT
75	Dean Herman	OT
76 77	Steve Berlin Jody Sease	DT OG
78	Alex Hudson	OT
79	David Clayton	OT
80 81	Bruce Bacon K.D. Dunn	WR TE
82	Jim Riggs	TE
83	James Robinson	DT
84	Ashley McLamb	TE
85 86	Ken Yow Shelton Boyer	CB WR
87		LB
88	Jeff Wells	TE
89 90	Kendall Alley Joe Swinford	WR DE
91	Mike Jollay	LB
93	Brian Raber	LB
94	William Devane	MG
95 98	Kevin Gemas Richard Burton	LB LB
99	Craig Crawford	DE

Is That Spelled Like It Sounds?

Fitzhugh Bethea -Wilbur Bullard -Andy Cheatham -Tim Childers -Jeff Cruce – William Devane –

be-THAY BULL-ard CHEAT-um CHILL-ders rhymes with loose De-VANE

Kevin Gemas -Donald Igwebuike – Mike Jollay – Jeff Lytton -Cary Massaro -

ig-way-BWEE-kay jol-lee LIT-n ma-SAR-o

Anthony Parete -Bryan Raber – Dean Reide – Terrance Roulhac -Jody Sease – Ken Setzekorn -

pa-RET-tee RAY-ber REED-ee ROO-lack cease SET-zee-corn

Clemson Directory

School Clemson University	Defensive Backs Don Denning, Presbyterian '60
Location Clemson, S.C. 29633	Office - Ext. 215
Founded	Home - 803-882-5643
Enrollment (On Campus) 11,618	Linebackers Les Herrin, Western Carolina '7'
Nickname Tigers	Office - Ext. 213
Colors Orange and Purple	Home - 803-882-7464
Stadium Clemson Memorial	Tight Ends Woody McCorvey, Alabama A&M '72
Field Frank Howard (Natural Grass)	Office - Ext. 227
Capacity 73,915 Permanent Seats	Wide Receivers Lawson Holland, Clemson '79
President Dr. Bill Atchley, Missouri '57	Office – Ext. 270
Provost	Home - 803-639-2408
Vice President-Student Affairs Dr. Walter Cox, Clemson '40	Running Backs Chuck Reedy, Appalachian State '7'
Vice President-Business & Finance . Melvin Barnette, Clemson '55	Office - Ext. 210
Faculty Chairman Dr. B. J. Skelton, Clemson '57	Home - 803-882-635
Athletic Department Phone 803-656-2101	Quarterbacks &
Athletic Director H.C. (Bill) McLellan, Clemson '54	Offensive Coordinator Nelson Stokley, LSU '68
Office - Ext. 220	Office - Ext. 201
Home - 803-646-3527	Home - 803-654-484
Associate Athletic Director & Director of	Offensive Line Larry Van Der Heyden, Iowa State '6
Athletic Programs Bobby Robinson, Furman '68	Office - Ext. 20
Office - Ext. 221	Home - 803-654-503
Home - 803-654-4426	Defensive Ends Tommy West, Tennessee '7
Assistant Athletic Director Earle Ambrose	Office - Ext. 22
Office - Ext. 220	Home - 803-654-920
Home - 803-882-4797	Defensive Backs Rick Whitt, Catawba '7
Assistant Athletic Director for	Office - Ext. 21
Non-Revenue Sports Dwight Rainey, Shorter '67	Home - 803-656-213
Office - Ext. 220	Administrative Assistant Don Wade, Clemson '5
Assistant Athletic Director for	Office - Ext. 20
Marketing and Media Relations Allison Dalton, Clemson '60	Home - 803-654-648
Office - Ext. 242, 803-656-2213	Fiorite - 603-634-646
Home - 803-878-4139	Assistant Trainers Larry Sutton, East Tennessee State '75
Assistant Athletic Director &	Office - Ext. 246, 803-656-2113
Head Trainer Fred Hoover, Florida State '53	Home - 803-639-6053
Office – Ext. 246, 803-656-2113	Bert Henderson, Mars Hill '78
Home - 803-654-5271	Office - Ext. 246, 803-656-2113
	Home - 803-882-7003
Sports Information Director Bob Bradley, Clemson '51	Student Trainers Jay Bennett (Gr. Cheraw), Reno Wilson
Office - Ext. 240, 241, 803-656-2114	(Gr. Clinton), Mark Abell (Sr. Greenwood), Bob Easley
Home - 803-654-5419	(Sr. Greenville), Bill Long (Sr. Otto, NC), Chip Wincheste
Associate Sports	(Sr. Easley), Mike Bowman (Jr. Marion, NC), Joel Bullard
Information Director Tim Bourret, Notre Dame '77	(Jr. Lyman), DeWayne Chandler (Jr. Ringold, GA), Robby Corley
Office - Ext. 240, 241, 803-656-2114	(Jr. Greenwood), Danny Moss (Jr. Blacksburg), Tammy
Home - 803-654-2447	Stevenson (Jr. Temple Hills, MD), Randall Balch
Assistant Sports Information	
Director Kim Kelly-Bishop, St. Mary's (Notre Dame, IN) '80	(So. Easley), David Curray (So. Gaffney), Rodney
Office - Ext. 240, 241, 803-656-2114	Foster (So. Greenville), Tracy Heiber (So. Columbia
Home - 803-654-1044	Team Physician Dr. Jud Hair, Medical College of S.C. '52
Student Assistants	Team Orthopedic Surgeon Dr. Roland Knight
Jeff Rhodes (Sr. Charleston) Jill Mixon (Jr. Barnwell),	Medical College of S.C. '52
Al Bynum (Jr. Sumter), Sam Blackman (Sr.	Equipment Manager Bobby Douglas, Clemson '78
Calhoun Falls), Johnny Jones (Gr. Elloree)	Office - Ext. 233, 803-656-2127
Executive Secretary of IPTAY Joe Turner, Clemson '71	Home - 803-654-1901
Office - Ext. 201, 803-656-2115	Assistant Equipment Manager Paul Wessinger, Clemson '80
Home - 803-654-2822	Office - Ext. 233
Assistant Executive Director of IPTAY Len Gough, Clemson '74	Home - 803-654-9565
Office - Ext. 202, 803-656-2115	Student Football Managers Ben Massingill (Sr. Easley)
Home - 803-882-7003	Eric Rivers (Sr. Spartanburg), Jim Weldon (Sr. Florence)
Ticket Manager Van Hilderbrand, Clemson '74	Jeff Wright (Sr. Charlotte, NC), Mark Garrison (Jr. Sandy
Office – Ext. 231, 803-656-2118	Springs), Ricky Steen (Jr. Hartsville), Terry Pait (So
Home - 803-654-1391	Darlington), Ricky Wright (So. Charlotte, NC)
Associate Ticket Manager Joann West	Chad Dalton (Fr. Pickens), Peter Fennell (Fr.
	Chester), James King (Fr. Mansfield, GA), Craig
Office – Ext. 230, 803-656-2118	Peterson (Fr. Winnsboro), Kent Tomberlin (Fr. Asheville, NC)
Home - 803-654-5478 Assistant Ticket Manager Pick Brower Clemson '90	Strength Training Director Sam Colson, Kansas '73
Assistant Ticket Manager Rick Brewer, Clemson '80	Office – Ext. 245
Office - Ext. 231, 803-654-2118	Home - 803-882-7748
Home - 803-654-1062	Strength Training Assistants Fred Roll, Don Telle, Greg Roberts
Academic Advisor Joe White, Campbell '68	Chuck Rose, Carl Martin, Ian Kayser, Jack Harkness
Office - 803-656-2128	Director of Grounds & Facilities Les Jones, Clemson '70
Home - 803-654-2518	Office – Ext. 237
Head Football Coach Danny Ford, Alabama '70	
Office - Ext. 260	Home - 803-639-6490
Assistant Head Coach & Defensive Line . Tom Harper, Kentucky '53	
Tom Trained of the Belleville Com Trained, Inchinately of	
Office - Ext. 211	

1982 In Review

Sept. 6 Clemson at Georgia

(National TV)
Weather: Warm, Clear 75°
Attendance: 82,122

The much-heralded matchup between the first two National Champions of the '80s, Clemson and Georgia, came down to the defenses and breaks. Clemson got the first break in the nationally televised contest when Georgia fumbled at its 11, and three plays later, Tiger quarterback Homer Jordan sneaked in from the six. Georgia got on the board in the second quarter when Dale Carver blocked a punt and Stan Dooley recovered in the end zone. Kevin Butler added two field goals to provide the final margin for the Bulldogs. This was Clemson's first loss since the 1980 season and it marked the fourth consecutive year Georgia failed to score a touchdown after a sustained drive on the Clemson defense. Also, for the third straight year, the team with the better offensive statistics lost the game.

CLEMSON	7	0	0	0	_	7
GEORGIA	0	10	3	0	_	13
C (D	Him or Labor	1.1				8.30

CU-Jordan 6 run (Paulling kick)

UGA-Dooley 2 return of a blocked punt (Butler kick)

UGA-Butler 39 FG UGA-Butler 23 FG

	CU	UGA
First Downs	14	10
Rushes/Yards	40-129	48-94
Passing Yardage	120	147
Total Offense	249	241
Passes	15-28-4	8-16-1
Punts	9-32.3	8-39.4
Fumbles/Lost	0-0	2-1
Penalties/Yards	5-25	5-45

Individual Rushing (Att-Yds)

CU-Mack (10-43), McCall (9-35), Austin (9-29)

UGA-Young (3-28), Walker (11-20), Norris (9-18)

Individual Passing (Comp-Att-Int-Yds-TD-Long)

CU-Jordan (15-28-4-120-0-24)

UGA-Lastinger (8-16-1-140-0-53)

Individual Receiving (Rec-Yds-TD-Long)

CU-Magwood (3-54-0-24), C. McSwain (3-28-0-13), Stockstill (4-22-0-9)

UGA-Kay (1-53-0-53), Junior (2-39-0-27), Williams (2-26-0-17)

Sept. 18 Boston College at Clemson

(Regional TV) Weather: Hazy, Hot, 89° Attendance: 63,118

Clemson first met Boston College in the 1940 Cotton Bowl and the 12 contests have all been close affairs. The 13th meeting followed the pattern, as Clemson escaped with a 17-17 tie. The Tigers opened the game with a consistant ground attack that resulted in short touchdown runs by Chuck McSwain and Cliff Austin. Boston College, however, came back with an 80-yard ground march capped by Troy Stradford's 11-yard run. BC quarterback Doug Flutie completed a 58-yard air drive with a 15-yard pass to TE Chris Schoen to start the fourth quarter and Kevin Snow added a 37-yard field goal to give the Eagles a lead with 11 minutes to go. Clemson came back to tie the game on Donald Igwebuike's 37-yard field goal, but Igwebuike's 43-yard attempt with eight seconds left drifted just left and Clemson had its first tie since 1977 and its first non-decision at home since 1976. After being nationally ranked every week since the third game of the 1981 season, Clemson dropped out of the Top 20 after this game.

BOSTON	0	0	7	10	-	17
CLEMSON	7	7	0	3	-	17

CU-C. McSwain 5 run (Paulling kick)
CU-Austin 7 run (Paulling kick)
BC-Stradford 11 run (Snow kick)

BC-Schoen 17 pass from Flutie (Snow kick) BC-Snow 37 FG

CU-lgwebuike 43 FG

	BC	CU
First Downs	19	20
Rushes/Yards	35-101	64-218
Passing Yardage	242	152
Total Offense	343	370
Passes	18-35-2	13-25-1
Punts	6-47.0	6-39.2
Fumbles/Lost	5-1	2-2
Penalties/Yards	6-58	6-50

Individual Rushing (Att-Yds)

CU-Austin (20-94), C. McSwain (15-54), McCall (10-37)

BC-Strachan (8-32), Stradford (7-27), Biestek (5-17)

Individual Passing (Comp-Att-Int-Yds-TD-Long)

CU-Jordan (13-25-1-152-0-42) UGA-Flutie (18-35-2-242-1-36)

Individual Receiving (Rec-Yds-TD-Long)

CU-Magwood (6-103-0-42), Stockstill (5-25-0-10), Alley (2-24-0-13) BC-Schoen (6-74-1-17), Nizolek (3-66-0-36), Brennan (1-25-0-25)



Clemson and Boston College battled to a 17-17 tie.



Sept. 25 Western Carolina at Clemson

Weather: Cloudy, Warm, 70° Attendance: 61,369

Western Carolina played Clemson close in the 1980 campaign, but few people felt the Catamounts would play well in Death Valley in 1982. However, Western did come prepared and actually led at halftime. In the end, however, Clemson wore the Cats down for a 21-10 win. Bob Paulling kicked a 31-yard field goal to start the scoring, but WCUs Dean Biasucci kicked a 48-yard effort to tie the score. Tim Childers returned a fumble 83 yards, the longest non-scoring fumble return in ACC history, to set up Paulling's second field goal. Clemson came back in the second half with a four-play, 38-yard drive capped by Chuck McSwain's six-yard run. After a Johnny Rembert interception, McSwain carried over from the two for his second touchdown of the game. The win evened the Tigers record at 1-1-1 and Clemson reentered the nation's elite with a 19th place ranking in the UPI poll.

WC	3	7	0	0	_	10
CLEMSON	6	3	12	0	-	21
Paulling 31 FG						

CU—Paulling 31 FG WCU–Biasucci 48 FG

CU-Paulling 26 FG

WCU-James 25 run (Biasucci kick)

CU-Paulling 33 FG

CU-C. McSwain 6 run (Run failed) CU-C. McSwain 2 run (Run failed)

	WCU	CU
First Downs	17	17
Rushes/Yards	30-90	54-216
Passing Yardage	250	101
Total Offense	340	317
Passes	20-44-3	8-16-1
Punts	5-33.4	2-37.0
Fumbles/Lost	1-1	4-4
Penalties/Yards	9-51	4-29

Individual Rushing (Att-Yds)

CU-Austin (19-97), Flagler (6-43), C. McSwain (10-29)

WCU-James (10-42), Dorsey (11-37), Portela (3-14)

Individual Passing (Comp-Att-Int-Yds-TD-Long)

CU-Jordan (7-14-1-86-0-26), Eppley (1-2-0-15-0-15) WCU-Mixon (19-42-3-244-0-42), Kiser (1-1-0-6-0-6)

Individual Receiving (Rec-Yds-TD-Long)

CU-Magwood (2-48-0-26), Diggs (2-29-0-15), Stockstill (2-22-0-15) WCU-Rasheed (5-96-0-42), Kiser (7-89-0-21), West (3-31-0-11)

Oct. 2 Kentucky at Clemson

Weather: Warm, Clear, 82° Attendance: 63,115

The Clemson senior players decided the week before the Home-coming game with Kentucky to bring out the orange pants for the fifth time and the britches did the trick as the Tigers dominated the game from start to finish. The Tiger defense held the Wildcats to minus 14 rushing yards and allowed only one sustained drive. Sophomore Mike Eppley started at quarterback and he drove the Tigers 64 yards in nine plays on the opening drive for the touchdown. Cliff Austin capped it with a five-yard run off tackle. Eppley and Kevin Mack then moved Clemson 94 yards in 11 plays, with Austin scoring his second touchdown on a one-yard blast. The second half picked up where the first ended, as Eppley drove the Tigers 79 yards and Austin scored for the third time on a 10-yard run. Anthony Parete entered in the fourth quarter and he drove Clemson to its final points of the day, a 26-yard Bob Paulling field goal. Kentucky scored its lone points after a 71-yard, 11-play drive late in the fourth quarter.

KENTUCKY 0 0 0 6 - 6 CLEMSON 7 7 7 3 - 24

CU-Austin 5 run (Paulling kick)

CU-Austin 1 run (Paulling Kick)

CU-Austin 10 run (Paulling kick)

CU-Paulling 26 FG

UK-Mangas 2 pass from Adams (Pass failed)

	UN	CU
First Downs	19	22
Rushes/Yards	20-(-14)	53-272
Passing Yardage	246	133
Total Offense	232	405
Passes	26-39-2	11-17-0
Punts	6.42.0	3.55.3
Fumbles/Lost	3-0	4-2
Penalties/Yards	8-80	9-80

HIK

Individual Rushing (Att-Yds)

CU-Austin (18-116), Mack (10-55), C. McSwain (8-33)

UK-Lee (6-25), Henry (3-11), Adams (9-11)

Individual Passing (Comp-Att-Int-Yds-TD-Long)

CU-Eppley (9-13-0-95-0-22), Parete (4-2-0-38-0-34) UK-Jenkins (12-20-2-103-0-21), Martin (13-18-0-141-0-20)

Individual Receiving (Rec-Yds-TD-Long)

CU-Crite (1-34-0-34), Stockstill (3-26-0-16), Magwood (2-23-0-15)

UK-Lee (3-53-0-20), Henry (4-45-0-18), Massie (4-40-0-12)

Oct. 9 Clemson at Virginia

Weather: Continuous Rain, 70° Attendance: 30,971

WTBS brought in portable lights for the first night game ever in Scott Stadium, but Clemson was the major benefactor as the Tigers scored early and often to claim a 48-0 win. This would be one of the most productive offensive nights for Clemson, as three backs went over the 100-yard mark. Cliff Austin scored his first touchdown of the night on a fourth-and-goal situation from the one and he later added another score from the three. Bob Paulling kicked a 48-yard field goal, his career best, while Donald Igwebuike added a 36-yarder with three seconds left in the half. Homer Jordan and Mike Eppley joined the scoring parade, as Jordan arched a perfect 33-yard pass to Rod McSwain. Eppley made a pitch at the last possible instant to set Chuck McSwain free for an 82-yard scoring run. Clemson led 34-0 at the break. The Tigers got their final points on runs by Jeff McCall and Anthony Parete in the second half. With the shutout, Clemson recorded its 22nd win over Virginia in as many tries.

CLEMSON 7 27 14 0 - 48 VIRGINIA 0 0 0 0 - 0

CU-Austin 1 run (Paulling kick)

CU-Paulling 48 FG

CU-R. McSwain 33 pass from Jordan (Paulling kick)

CU-Austin 3 run (Paulling kick)

CU-C. McSwain 82 run (Paulling kick)

CU-Igwebuike 36 FG

CU-McCall 5 run (Paulling kick)

CU-Parete 13 run (Paulling kick)

	CU	UVA
First Downs	23	14
Rushes/Yards	67-419	39-126
Passing Yardage	73	123
Total Offense	492	249
Passes	3-7-0	11-33-1
Punts	4-48.5	8-43.0
Fumbles/Lost	1-0	0-0
Penalties/Yards	4-29	4-42

Individual Rushing (Att-Yds)

CU-Austin (15-105), C. McSwain (6-103), McCall (18-103)

UVA-Rice (9-43), Walker (8-36), Montanez (5-33)

Individual Passing (Comp-Att-Int-Yds-TD-Long)

CU-Jordan (2-4-0-53-1-33), Eppley (1-3-0-20-0-20)

UVA-Schuchts (4-13-1-40-0-11), Eck (7-20-0-83-0-19

Individual Receiving (Rec-Yds-TD-Long)

CU-R. McSwain, (1-33-1-33), Mack (1-20-0-20), McCall (1-20-0-20) UVA-Phelps (2-31-0-17), Griggs (2-19-0-10), Riccio (2-19-0-11)



Oct. 16 Duke at Clemson

Weather: Sunny, 68° Attendance: 62,822

It was a day for the offense to shine as Clemson rolled up 520 yards in total offense and Cliff Austin put his name in the record book as he rushed 260 yards on 27 carries. He broke Don King's standard of 234 set against Fordham in 1952. Duke struck first with an 80-yard air drive, highlighed by Ben Bennett's 42-yard pass to Chris Castor. Mike Eppley drove Clemson 80 yards on the land route and Austin scored from the one, the first of three touchdowns he would score in this game. Austin scored on a 47-yard run in the second quarter and on a four-yard blast in the third period. When Johnny Rembert intercepted his second pass in five plays, and rambled 43 yards for the touchdown, the rout was on. Anthony Parete entered late in the game and tossed a six-yard scoring pass to K.D. Dunn, and a 42-yard bomb to Frank Magwood to close out the scoring for Clemson. Clemson moved back into both wire service polls after this game with the number-20 spot in AP and a 17th-place tally in UPI.

 DUKE
 7
 7
 0
 0
 14

 CLEMSON
 7
 21
 7
 14
 49

DU-Castor 42 pass from Bennett (Tolish kick)

CU-Austin 1 run (Paulling kick)

CU-Austin 47 run (Paulling kick)

CU-Rembert 43 interception return (Paulling kick)

DU-Blunk 1 run (Tolish kick)

CU-McCall 1 run (Paulling kick)

CU-Austin 4 run (Paulling kick)

CU-Dunn 6 pass from Parete (Paulling kick)

CU-Magwood 42 pass from Parete (Paulling kick)

	DU	CU
First Downs	24	26
Rushes/Yards	25-58	63-393
Passing Yardage	294	127
Total Offense	352	520
Passes	27-44-3	6-9-1
Punts	4-40.8	3-42.0
Fumbles/Lost	3-1	1-1
Penalties/Yards	12-132	14-152

Individual Rushing (Att-Yds)

CU-Austin (27-260), C. McSwain (15-58), Griffin (6-29)

DU-Blunk (11-41), Atkinson (4-16), Boone (3-13)

Individual Passing (Comp-Att-Int-Yds-TD-Long)

CU-Eppley (6-3-1-44-0-21), Parete (3-3-0-83-2-42)

DU-Bennett (34-20-2-217-1), Clinkscale (10-7-1-77-0)

Individual Receiving (Rec-Yds-TD-Long)

CU-Magwood (2-51-1-42), R. McSwain (1-35-0-35), Butler (1-21-0-21)

DU-Franks (7-77-0-16), Castor (5-60-1-42), Militello (4-47-0-21)

Oct. 23 Clemson at N.C. State

Weather: Cloudy, Windy, 51° Attendance: 47,300

There was no winner in the second annual Textile Bowl, only a survivor, as Clemson walked away with a 38-29 win over N.C. State. State scored first on a four-yard run by Joe McIntosh after Clemson fumbled the opening kickoff. Clemson scored two possessions later when Jeff McCall carried over from the one after a 50-yard, nine-play drive. After a State fumble Cliff Austin put the Tigers up on a one-yard dive over the middle. Chuck McSwain scored on the first play of the second quarter with a one-yard run to put Clemson up 21-7. State added a 43-yard field goal and after an interception, Tol Avery threw a 17-yard scoring pass to David Davis to pull State within five points. With one second left in the second quarter, Donald Igwebuike kicked a 55-yard field goal, his career best and longest in the ACC in 1982, against the wind to give Clemson a 24-16 lead at intermission. In the third quarter, Austin scored from the 14 and McCall added another touchdown from the one to push the Tigers' lead to 38-16. This marked Clemson's fifth straight win after an 0-1-1 start to the season.

 CLEMSON
 14
 10
 14
 0
 38

 NCS
 7
 9
 7
 6
 29

NCS-McIntosh 4 run (Cofer kick)

CU-McCall 1 run (Paulling kick)

CU-Austin 1 run (Paulling kick)

CU-C. McSwain 1 run (Paulling kick)

NCS-Cofer 43 FG

NCS-D. Davis 17 pass from Avery (pass failed)

CU-Igwebuike 55 FG

CU-Austin 14 run (Paulling kick)

CU-McCall 1 run (Paulling kick)

NCS-McIntosh 4 run (Cofer kick)

NCS-S. Davis 16 pass from Avery (run failed)

	CU	NCS
First Downs	17	23
Rushes/Yards	59-259	41-148
Passing Yardage	87	246
Total Offense	346	394
Passes	6-10-1	22-33-1
Punts	5-39.0	5-28.4
Fumbles/Lost	3-1	5-2
Penalties/Yards	6-56	13-95

Individual Rushing (Att-Yds)

CU-C. McSwain (14-129), Austin (25-109), McCall (8-23)

NCS-McIntosh (20-113), Miller (6-30), Avery (13-4)

Individual Passing (Comp-Att-Int-Yds-TD-Long)

CU-Eppley (6-10-1-87-1-22)

NCS-Avery (22-33-1-246-2-20)

Individual Receiving (Rec-Yds-TD-Long)

CU-Magwood (2-32-0-16), Alley (1-22-0-22), Mack (1-16-0-16)

NCS-McIntosh (5-48-0-14), Jenkins (3-47-0-20), Wall (3-40-0-19)

Nov. 6 North Carolina at Clemson

Weather: Sunny, Clear, 54° Attendance: 63,788

The Clemson-North Carolina showdown in 1981 was the biggest game in the ACC's history with both teams ranked in the Top 10. The 1982 contest was just as exciting and important in determining the league champion. Rod Elkins drove UNC 65 yards to the Clemson 19, on the first series, but on fourth down, he was injured and would not return. He had hit seven straight passes to set up a field goal. Mike Eppley marched Clemson 50 yards in eight plays and Bob Paulling knotted the scorer with a 46-yard effort. Scott Stankavage moved the Heels to the Tiger 20, where Barwick added a 36-yard kick. Clemson then drove 80 yards in 14 plays to score its only touchdown of the game on a five-yard sprint out pass from Eppley to Frank Magwood. After a 33-yard pass from Eppley to Magwood, Paulling added his second field goal, a 42-yarder, and Clemson led 13-6 at the half. After a 23-yard punt return, the Tar Heels moved 55 yards in eight plays to score on Stankavage's three-yard toss to Arnold Franklin to tie the score at 13. Paulling added the final points of the day with a 46-yard field goal. North Carolina moved to the Clemson 15 on its last possession, but two successive incomplete passes gave Clemson the ball, and the Tigers were able to run out the clock for the win.

UNC	3	3	7	0	_	13
CLEMSON	3	10	3	0	_	16
NO D . LOOFO						

UNC-Barwick 36 FG

CU-Paulling kick 46 FG

UNC-Barwick 36 FG

CU-Magwood 5 pass from Eppley (Paulling kick)

CU-Paulling 43 FG

UNC-Franklin 3 pass from Stankavage (Barwick kick)

CU-Paulling 46 FG

aaiiiig ioi a		
	CU	NC
First Downs	23	18
Rushes/Yards	35-109	58-176
Passing Yardage	280	90
Total Offense	389	266
Passes	22-38-2	7-18-1
Punts	3-36.7	4-44.5
Fumbles/Lost	4-2	1-0
Penalties/Yards	5-50	3-23

Individual Rushing (Att-Yds)

CU-Austin (24-82), C. McSwain (19-77), Mack (5-17)

UNC-Bryant (17-86), Anthony (3-35), Colson (2-11)

Individual Passing (Comp-Att-Int-Yds-TD-Long)

CU-Eppley (7-18-1-90-1-33)

UNC-Stankavage (15-31-2-210-1-32), Elkins (7-7-0-70-0-16)

Individual Receiving (Rec-Yds-TD-Long)

CU-Magwood (4-64-1-33), Stockstill (1-15-0-15)

UNC-Smith (4-93-0-32), Harrison (6-89-0-21), Bryant (5-52-0-23)



Nov. 13 Clemson at Maryland

(Regional TV)
Weather: Windy, Cold, 48°
Attendance: 51,750

Maryland is the only conference team with an overall edge in the series over Clemson, but each time the game has been for the ACC championship Clemson has been the victor. Although the 1982 contest only decided a portion of the title, Clemson still prevailed 24-22. On Clemson's first possession, Mike Eppley guided the Tigers on a 16-play, 65-yard land drive. Cliff Austin carried the final five yards for the score. After a short Maryland punt gave Clemson the ball at the Terp 28, it only took seven plays before Chuck McSwain carried over from the one. Maryland then drove 71 yards in 14 plays to get on the scoreboard as Chris Badanjek carried the final yard to make the score 14-7 Clemson at the half. Homer Jordan drove Clemson 42 yards for the third touchdown. Kevin Mack capped the drive with a one-yard plunge. Bob Paulling added a 16-yard field goal as the final quarter began and Clemson led 24-7. Maryland came back in the final period as Boomer Esiason passed 37 yards to Greg Hill. On the Terps' next possession, Esiason passed 70 of the 71 yards of the drive, and Badanjek scored from the one. Maryland had one more opportunity, but Billy Davis ended the threat with an interception and Clemson ran out the clock. Clemson moved back into the Top 10 after this game.

CLEMSON 7 7 7 3 - 24 MARYLAND 0 7 0 15 - 22

CU-Austin 5 run (Paulling kick)

CU-C. McSwain 1 run (Paulling kick)

UM-Badanjek 1 run (Atkinson kick)

CU-Mack 1 run (Paulling kick)

UM-Hill 37 pass from Esiason (Esiason pass to Badanjek)

UM-Badanjek 1 run (Atkinson kick)

	CU	UM
First Downs	16	21
Rushes/Yards	54-164	30-63
Passing Yardage	67	279
Total Offense	231	- 342
Passes	8-15-0	24-39-2
Punts	7-37.8	5-36.2
Fumbles/Lost	1-0	4-3
Penalties/Yards	6-47	5-42
dual Dual 1 (August)		0 12

Individual Rushing (Att-Yds)

CU-Austin (17-55), C. McSwain (12-41), Mack (8-31)

UM-Joyner (15-60), Nash (4-19), Badanjek (5-17)

Individual Passing (Comp-Att-Int-Yds-TD-Long)

CU-Jordan (4-7-0-38-0-20), Eppley (4-8-0-29-0-9)

UM-Esiason (24-39-2-279-1-37)

Individual Receiving (Rec-Yds-TD-Long)

CU-Alley (2-32-0-20), Stockstill (2-15-0-9), McCall (1-8-0-8)

UM-Tice (11-113-0-30, Hill (1-37-1-37), Badanjek (2-31-0-17)

Nov. 20 South Carolina at Clemson

Weather: Cloudy, Mild, 52° Attendance: 66,210

The 80th renewal of the Clemson-South Carolina game had all of the earmarks of an upset, as USC came into the game with a 4-6 record, while Clemson was 7-1-1 with a seven-game winning streak. An inspired South Carolina drove to the Clemson eight-yard line before the Tiger defense and the slippery footing stopped the drive, and Mark Fleetwood kicked a 30-yard field goal to start the scoring. A 51-yard pass from Homer Jordan to Jeff Stockstill moved the Tigers to the USC 9, and Cliff Austin ran off tackle on the next play to score. Mike Eppley engineered an 18-play, 91-yard land drive in the second quarter that consumed seven minutes and 25 seconds, and Chuck McSwain carried the final yard for the points. Near the end of the half, Terry Kinard intercepted his 17th career pass, which tied the ACC career marks for thefts. Austin ran most of an 80-yard drive at the start of the fourth quarter and he closed out his career with a two-yard touchdown run. Austin gained 117 yards on the day and he became Clemson's seventh leading career rusher with 2,139 yards. The Clemson seniors closed out their home careers with a 19-4-1 record for four seasons and the game marked Clemson's third straight win over arch-rival South Carolina.

> USC 3 0 3 0 - 6 CLEMSON 7 7 0 10 - 24

USC-Fleetwood 30 FG
CU-Austin 9 run (Paulling kick)
CU-C. McSwain 1 run (Paulling kick)
USC-Fleetwood 30 FG
CU-Austin 2 run (Paulling kick)

CU-Paulling 44 FG

	USC	CU
First Downs	14	19
Rushes/Yards	43-145	62-209
Passing Yardage	83	161
Total Offense	228	370
Passes	12-22-1	9-15-1
Punts	6-39.5	5-40.2
Fumbles/Lost	0-0	1-0
Penalties/Yards	5-50	10-117

Individual Rushing (Att-Yds)

CU-Austin (23-117), C. McSwain (14-32), McCall (5-26)

USC-Dendy (22-106), West (7-33), Hill (2-5)

Individual Passing (Comp-Att-Int-Yds-TD-Long)

CU-Jordan (5-8-0-106-0-51), Eppley (3-5-1-35-0-14), Parete (1-2-0-20-0-20)

USC-Bradshaw (6-13-0-50-0-16), Beckham (6-9-1-33-0-12)

Individual Receiving (Rec-Yds-TD-Long)

CU-Stockstill (3-73-0-51), Diggs (3-37-0-15), Alley (1-20-0-20)

USC-Corley (4-25-0-15), Dendy (3-22-0-16), Blasingame (3-16-0-5)

Nov. 28 Clemson vs. Wake Forest

(Toyko, Japan - Mirage Bowl) Weather: Clear, 48° Attendance: 80,000

Clemson traveled 8,000 miles to claim its ninth overall ACC title and its third in five years with a 21-17 win over determined Wake Forest. The Tigers donned the orange pants for the eighth time in the sixth annual Mirage Bowl and for the eighth time, the "pants factor" did the trick. After James Farr recovered a fumbled Wake Forest punt, Clemson moved 25 yards in seven plays to score on Kevin Mack's one-yard dive. Wake then drove 71 yards in 12 plays to take the lead on Gary Schofield's two-yard toss to Dan Dougherty and Harry Newsome's conversion. Clemson then drove to the Wake 13, where Bob Paulling kicked a 30-yard field goal. A fumbled kickoff gave Clemson the ball at the Wake 22 and Homer Jordan threw a touchdown pass to K.D. Dunn two plays later. Clemson led 16-7 at halftime. The Deacons took the second half kickoff and drove 77 yards to the Tiger three before Newsome kicked a 20-yard field goal. Clemson took the next drive and worked down to the Wake 26 and Paulling added a 43-yard placement. Wake Forest narrowed the gap with an 85-yard pass-run play from Schofield to Tim Ryan. Clemson got its final points late in the game when Schofield was pinned in the endzone by Jim Scott and William Devane for a safety.

CLEMSON 16 0 3 2 - 21 WFU 7 0 3 7 - 17

CU-Mack 1 run (run failed)

WFU-Dougherty 2 pass from Schofield (Newsome kick)

CU-Paulling 30 FG

CU-Dunn 22 pass from Jordan (Paulling kick)

WFU-Newsome 20 FG

CU-Paulling 43 FG

WFU-Ryan 85 pass from Schofield (Newsome kick)

CU-Safety, Schofield tackled by Scott and Devane in the endzone

	CU	WFU
First Downs	18	23
Rushes/Yards	45-149	45-148
Passing Yardage	154	299
Total Offense	303	447
Passes	12-18-2	17-32-2
Punts	3-36.7	2-28.0
Fumbles/Lost	2-2	5-3
Penalties/Yards	15-116	8-88

Individual Rushing (Att-Yds)

CU-C. McSwain (15-78), McCall (9-35), Mack (4-19)

WFU-Ramseur (27-89),. Dougherty, (10-54), Clemons (2-3)

Individual Passing (Comp-Att-Int-Yds-TD-Long)

CU-Jordan (9-14-1-119-1-25), Eppley (3-4-1-35-0-13)

WFU-Schofield (17-32-2-299-2-85)

Individual Receiving (Rec-Yds-TD-Long)

CU-Dunn (3-48-1-22), Stockstill (4-41-0-13), Diggs (1-25-0-25) WFU-Richmond (6-120-0-26), Ryan (3-112-1-85), Gregg (3-26-0-9)



1982 Statistical Superlatives

CLEMSON TEAM SUPERLATIVES

Highs

SCORING

Touchdowns: 6 vs. Virginia & Duke TDs Passing: 2 vs. Duke

TDs Rushing: 5 vs. Virginia

Field Goals: 3 vs. W. Carolina, N. Carolina First Qtr Points: 16 vs. Wake Forest Fourth Qtr Points: 14 vs. Duke

Total Pts: 49 vs. Duke

OFFENSE

Total Offense: 520 vs. Duke Plays: 89 vs. Boston College Yds Per Play: 7.2 vs. Virginia Rushing Yds: 419 vs. Virginia Rushing Atts: 67 vs. Virginia Yds Per Carry: 6.3 vs. Virginia

Passing Yards: 161 vs. South Carolina Passing Atts: 28 vs. Georgia

Passing Atts: 28 vs. Georgia
Pass Comp: 15 vs. Georgia

Completion %: .667 vs. Duke, Wake Forest

Had Intercepted: 4 vs. Georgia First Downs: 26 vs. Duke

Time of Poss: 34:37 vs. Boston College 3rd Down Conv: 10 vs. Boston College 3rd Down Conv %: .636 vs. Duke Turnovers: 5 vs. Western Carolina Sacks by: 7 vs. Kentucky (71 yards) Punting Avg: 55.3 vs. Kentucky

Lows

SCORING

Touchdowns: 1 vs. Georgia
TDs Passing: 0 vs. many teams
TDs Rushing: 0 vs. North Carolina
Field Goals: 0 vs. Georgia, Duke
First Qtr Points: 6 vs. Western Carolina
Fourth Qtr Points: 0 vs. many teams
Total Points: 7 vs. Georgia

OFFENSE

Total Offense: 231 vs. Maryland Plays: 63 vs. Wake Forest Yds Per Play: 3.3 vs. Maryland Rushing Yards: 129 vs. Georgia Rushing Atts: 40 vs. Georgia Yards Per Carry: 3.2 vs. Georgia Passing Yards: 67 vs. Maryland Passing Atts: 7 vs. Virginia Pass Comp: 3 vs. Virginia Completion %: .428 vs. Virginia Had Intercepted: 0 vs. 3 teams First Downs: 14 vs. Georgia Time of Poss: 27:49 vs. Western Carolina 3rd Down Conv: 3 vs. Georgia 3rd Down Conv %: .176 vs. Georgia Turnovers: 0 vs. Virginia, Maryland Sacks by: 1 vs. Georgia, Wake Forest Punting Avg: 32.3 vs. Georgia

OPPONENT TEAM SUPERLATIVES

Highs

SCORING

Touchdowns: 4 by N.C. State

TDs Passing: 2 by N.C. State, Wake Forest TDs Rushing: 2 by N.C. State, Maryland Field Goals: 2 by Georgia, UNC, S. Carolina First Qtr Points: 7 by Duke, N.C. State, Wake Forest

Fourth Qtr Points: 15 by Maryland Total Points: 29 by N.C. State

OFFENSE

Total Offense: 447 by Wake Forest

Plays: 77 by Wake Forest

Yds Per Play: 6.2 by Wake Forest

Rushing Yards: 148 by N.C. State, Wake Forest

Rushing Atts: 48 by Georgia Yds Per Carry: 3.6 by N.C. State Passing Yards: 299 by Wake Forest Passing Atts: 44 by W. Carolina, Duke

Completions: 27 by Duke

Completion %: .667 by Kentucky (26-39)

by N.C. State (22-33)

Had Inter: 3 by Western Carolina, Duke

First Downs: 24 by Duke

3rd Down Conv: 11 by Wake Forest

3rd Down Conv %: .555 by Wake Forest (11-20)

Turnovers: 5 by Wake Forest, Maryland

Sacks by: 3 by many teams

Punting Average: 47.0 by Boston College

Lows

SCORING

Touchdowns: 0 by Virginia, South Carolina TDs Passing: 0 by many teams

TDs Passing: 0 by many teams
TDs Rushing: 0 by many teams
Field Goals: 0 by many teams
First Qtr Points: 0 by many teams
Fourth Qtr Points: 0 by many teams

Total Points: 0 by Virginia

OFFENSE

Total Offense: 228 by South Carolina Plays: 65 by Georgia, South Carolina Yards Per Play: 3.4 by Kentucky Rushing Yards: -14 by Kentucky Yards Per Carry: -0.5 by Kentucky

Passing Yards: 83 by South Carolina Passing Atts: 17 by Georgia Completions: 9 by Georgia

Completion %: .333 by Virginia (11-33)

Had Int: 1 by many teams First Downs: 10 by Georgia

3rd Down Conv: 3 by Georgia, Kentucky 3rd Down Conv %: .143 by Kentucky (3-14)

Turnovers: 1 by South Carolina

Sacks by: 0 by Duke

Punting Average: 28.0 by Wake Forest



CLEMSON INDIVIDUAL SUPERLATIVES

LONG PLAYS

Run: 82 by Chuck McSwain vs. Virginia

Pass Play: 51 by Jordan to Stockstill vs. South Carolina

TD Play: 82 run by Chuck McSwain vs. Virginia Punt Return: 25 by Billy Davis vs. Virginia

Kickoff Return: 34 by Terrence Flagler vs. South Carolina

Intercept Return: *83 by Tim Childers vs. Western Carolina Punt: 63 by Hatcher vs. Kentucky

*Fumble Return

SCORING

TDs Rushing: 3 by Austin vs. Kentucky, Duke

Field Goal: 55 by Igwebuike vs. N.C. State

TDs Passing: 2 by Parete vs. Duke TDs Receiving: 1 by many players Points: 18 by Austin vs. Kentucky

Field Goals: 3 by Paulling vs. W. Carolina, UNC Field Goal Att: 4 by Paulling vs. W. Carolina, UNC

OFFENSE

Rushing Yds: 260 by Austin vs. Duke Rushing Att: 27 by Austin vs. Duke

Passing Yards: 152 by Jordan vs. Boston College

Passing Atts: 28 by Jordan vs. Georgia
Pass Completions: 15 by Jordan vs. Georgia
Interceptions Thrown: 4 by Jordan vs. Georgia
Receptions: 6 by Magwood vs. Boston College
Reception Yds: 103 by Magwood vs. Boston College

Total Off Yds: 260 by Austin vs. Duke Total Plays: 27 by Jordan vs. Georgia, by Austin vs. Duke

SPECIAL TEAMS

Punt Returns: 5 by B. Davis vs. Virginia Punt Return Yds: 58 by Billy Davis vs. Virginia Kickoff Returns: 3 by Griffin vs. Wake Forest Kickoff Ret Yds: 55 by Flagler vs. S. Carolina

Punts: 8 by Hatcher vs. Georgia

Punting Avg: 55.3 by Hatcher vs. Kentucky

Interceptions: 2 by three players

Int. Ret. Yds: 83 by Childers vs. W. Carolina

DEFENSIVE

Total Tackles: 13 by Kinard vs. Maryland First Hits: 11 by Kinard vs. Maryland

Assists: 5 by many players

Tackles for Loss: 3 by many players

Minus Yds. in TFL: 27 by Pickett vs. Kentucky PBUs: 3 by Kinard vs. North Carolina Fumble Recoveries: 1 by many players Caused Fumbles: 2 by Perry vs. N.C. State Sacks By: 2 by many players

OPPONENTS INDIVIDUAL SUPERLATIVES

LONG PLAYS

Run: 28 by Rice of Virginia

Pass Play: 85 by Schofield to Ryan of Wake Forest TD Play: 85 pass by Schofield to Ryan of Wake Forest

Punt Return: 37 by Byrd of N.C. State
Kickoff Return: 35 by Smith of North Carolina

Int Ret: 47 by Johnstone of Duke Punt: 66 by Sadler of Maryland

Field Goal: 48 by Biasucci of Western Carolina

SCORING

TDs Rushing: 2 by Badansek of Maryland

TDs Passing: 2 by Avery of N.C. State, Schofield of Wake Forest

TDs receiving: 1 by many players
Points: 12 by McIntosh of N.C. State,
Badansek of Maryland
Field Goals: 2 by many players
Field Goal Atts: 4 by Butler of Georgia

OFFENSE

Rushing Yds: 113 by McIntosh of N.C. State
Rushing Atts: 27 by Ramseur of Wake Forest
Passing Yards: 299 by Schofield of Wake Forest
Passing Atts: 42 by Mixon of Western Carolina
Pass Completions: 24 by Esiason of Maryland
Int. Thrown: 3 by Mixon of Western Carolina
Receptions: 11 by Tice of Maryland
Rec Yds: 120 by Richmond of Wake Forest
Total Off Yds: 301 by Schofield of Wake Forest
Total Plays: 47 by Mixon of Western Carolina

SPECIAL TEAMS

Punt Returns: 2 by Gregg of Wake Forest Punt Ret. Yards: 37 by Byrd of N.C. State Kickoff Returns: 3 by three players Kickoff Ret Yds: 66 by Byrd of N.C. State

Punts: 8 by Broadway of Georgia, Walker of Virginia Punting Avg: 47.0 by Nizolek of Boston College

Interceptions: 1 by many

Int Ret Yds: 47 by Johnstone of Duke

Clemson Streaks

Winning Streaks

Overall: 15 Began with 35-7 win at Furman on 11/8/47 and ended with a 33-7 loss at Rice 9/24/49.

At Home: 13 Began with a 3-0 win over Auburn in 1927 and ended with a 0-0 tie with Presbyterian in 1931.

Away from Home: 10 Began with 25-6 win vs. N.C. State in Charlotte on 10/7/39 and ended with a 13-0 loss at Tulane on 11/3/40.

12 Began with 27-0 win over Virginia on 10/10/81 and is still active heading into 1983.

Unbeaten Streaks

In ACC Games:

Overall: 16 Began with 33-20 win over Duquesne at home on 11/12/49 and ended with 21-7 loss at Pacific on 10/13/51.

At Home: 15 Began with 0-0 tie with Presbyterian in 1927 and ended with a 12-0 loss to Ogelthorpe in 1931.

Away from Home: 10 Began with a 25-6 win over N.C. State at Charlotte, NC, on 10/7/39 and ended with a 13-0 loss at Tulane 11/3/40.

10 Began with 28-21 win at Furman on 11/19/49 and ended with a 21-7 loss at Pacific on 10/31/51.

In ACC Games:

12 Began with a 35-10 win over South Carolina at Clemson on 11/26/66 and ended with a 7-3 loss to South

Carolina at Clemson on 11/23/68. Also, Bogan with 27.0 win over Virginia on 10/10/91 and is atill active.

Carolina at Clemson on 11/23/68. Also, Began with 27-0 win over Virginia on 10/10/81 and is still active heading into 1983.



Clemson Memorial Stadium

For the past several years, the old problem of supply and demand has been causing headaches for the Clemson ticket office. With ticket demands going through the roof and only a limited amount of seats, something had to be done. The answer was the new upper deck for Clemson's Memorial Stadium.

For the third time in the last five years an addition has been completed which makes "Death Valley" look even more ominous to visiting opponents. The north stands have been double-decked since the 1982 season, bringing the permanent seating capacity of Memorial Stadium to 73,915.

Stadium Facts...

Most Clemson stadium points:

Southern Conference: 57 points (57-12 over Virignia Military, 1944; 57-2 over Furman, 1950)

Atlantic Coast Conference: 82 points (82-24 over Wake Forest, 1981)

Non-Conference: 76 points (76-0 over Presbyterian, 1945)

Most opponent stadium points:

Southern Conference: 41 points (41-12 by Wake Forest, 1943) Atlantic Coast Conference: 45 points (45-7 by N.C. State, 1975) Non-Conference: 45 points (45-19 by Auburn, 1953)

Last tie game in stadium:

Clemson 17, Boston College 17, 1982

Widest Clemson margin of victory in stadium:

Southern Conference: 55 points (57-2 over Furman, 1950)
Atlantic Coast Conference: 58 points (82-24 over
Wake Forest, 1981)

Non-Conference: 76 points (76-0 over Presbyterian, 1945)

Widest margin of defeat for Clemson in stadium:

Southern Conference: 29 points (41-12 by Wake Forest, 1943) Atlantic Coast Conference: 38 points (45-7 by N.C. State, 1975) Non-Conference: 44 points (44-0 by Auburn, 1970)

Most combined stadium points (both teams):

Southern Conference: 69 points (57-12 over Virginia Military, 1944)
Atlantic Coast Conference: 106 points (82-24 over
Wake Forest, 1981)

Non-Conference: 76 points (76-0 over Presbyterian, 1945;

69-7 over Presbyterian, 1949)

Most stadium games won by Clemson in single season:

6 games (1974, 1978 & 1981)

Most stadium games lost by Clemson in single season:

4 games (1970, 1975)

3 games (1962, 1971, 1973)

Longest stadium unbeaten streak:

13 games (during 1980-81-82 seasons)

Longest stadium winning streak:

10 games (During 1949-50-51-52 seasons) 9 games (During 1957-58-59 seasons)

Longest stadium losing streak:

4 games (1970)

3 games (1962, 1975)

Record stadium crowd: 66,510, South Carolina, 1982

Record stadium conference crowd: 63,788, North Carolina, 1982

Stadium capacity: 73,915. Original stadium built in 1942 to seat 20,000. Addition of 18,000 sideline seats made prior to 1958 season. West end zone seats of 5,658 added prior to 1960 season. South stands double-decked during 1978 season. East end zone seats of 10,000 added prior to 1982 season. North stands double-decked prior to 1983 season, adding 15,000 more seats.

CLEMSON VS. OPPONENTS IN DEATH VALLEY

Team	G	VA/		_	D-4	Clem.	Opp.
Virginia	G 12	W 12	_	-	Pct.	Pts.	Pts.
Furman	11	11	0	0	1.000	316	145
The Citadel	6			0	1.000	347	67
Duquesne	3	6	0	0	1.000	178	22
Virginia Military	1	3	0	0	1.000	128	40
Western Carolina	2	2	0	0	1.000	57	12
Pensacola NAS	2	2	0	0	1.000	38	20
Texas Christian		- 1	0	0	1.000	7	6
	1	1	0	0	1.000	3	0
Georgia Tech	1	1	0	0	1.000	21	17
Rice	1	1	0	0	1.000	19	3
Wofford	1	1	0	0	1.000	45	10
Presbyterian	16	15	1	0	.938	710	66
Virginia Tech	6	5	1	0	.833	127	48
Wake Forest	21	16	5	0	.762	497	278
South Carolina	12	9	3	0	.750	271	152
Boston College	4	2	1	1	.625	99	71
North Carolina	13	8	5	0	.620	260	246
Duke	11	6	4	1	.591	193	159
N.C. State	15	8	7	0	.533	201	178
Tulane	2	1	1	0	.500	34	23
Mississippi St.	1	0	0	1	.500	7	7
Villanova	2	1	1	0	.500	38	14
Kentucky	2	1	1	0	.500	34	19
Georgia	10	4	5	1	.450	119	195
Maryland	15	6	9	0	.400	261	234
Auburn	6	2	4	0	.333	111	145
Alabama	2	0	2	0	.000	23	51
Florida State	1	0	1	0	.000	7	43
G. Washington	1	0	1	0	.000	Ó	7
Texas A&M	1	0	1	0	.000	15	30
Notre Dame	1	0	1	0	.000	17	21
TOTALS	182	124	54	4	.690	4183	2329
(NOTE: Tie game is half game won, half game lost.)							

C	LEMS	ON'S 15 LARG	EST CROWDS	
Attendance	Season	Opponent	Site	Score
82,000	1958	Louisiana State	Sugar Bowl	0-7
78,161	1976	Tennessee	Knoxville	19-21
72,748	1981	Nebraska	Orange Bowl	22-15
72,552	1956	Colorado	Orange Bowl	21-27
72,289	1977	Pittsburgh	Gator Bowl	3-34
72,011	1978	Ohio State	Gator Bowl	17-15
66,334	1974	Tennessee	Knoxville	28-29
65,000	1950	Miami (Fla.)	Orange Bowl	15-14

72,289	1977	Pittsburgh	Gator Bowl	3-34
72,011	1978	Ohio State	Gator Bowl	17-15
66,334	1974	Tennessee	Knoxville	28-29
65,000	1950	Miami (Fla.)	Orange Bowl	15-14
64,558	1980	Virginia Tech	Clemson	13-10
64,200	1980	South Carolina	Clemson	27-6
63,199	1981	Maryland	Clemson	21-7
63,064	1981	Virginia	Clemson	27-0
63,050	1978	South Carolina	Clemson	41-23
62,727	1981	N.C. State	Clemson	17-7
62,573	1979	Georgia	Clemson	12-7

LARGEST HOME CROWDS

Attendance

Principalita	2000011	Opponent	Date	acore
64,558	1980	Virginia Tech	Oct. 4	13-10
64,200	1980	South Carolina	Nov. 22	27-6
63,199	1981	Maryland	Nov. 14	21-7
63,064	1981	Virginia	Oct. 10	27-0
63,050	1978	South Carolina	Nov. 25	41-23
62,727	1981	N.C. State	Oct. 24	17-7
62,573	1979	Georgia	Sept. 22	12-7
62,466	1981	Georgia	Sept. 19	13-3
62,310	1979	Virginia	Oct. 6	17-7
62,288	1980	North Carolina	Nov. 8	19-24



Career Highs

OFFENSIVE CAREER HIGHS

Kendall Alley

Rec: 2 on many occasions Rec Yds: 32 vs. Maryland, 1982 Yds/Rec: 16.0 vs. Maryland, 1982

Wilbur Bullard

Att: 10 vs. North Carolina, 1980 Yds: 44 vs. North Carolina, 1980 Avg: 4.4 vs. North Carolina, 1980 TDS: 1 vs. North Carolina, 1980

Richard Butler

Rec: 1 vs. Duke, 1982 Rec Yds: 21 vs. Duke, 1982

Stacy Driver

Att: 4 vs. W. Carolina, 1982 Yds: 8 vs. W. Carolina, 1982 Avg: 2.5 vs. Duke, 1982

K.D. Dunn

Rec: 3 vs. Wake Forest, 1982 Rec Yds: 48 vs. Wake Forest, 1982 Yds/Rec: 16.0 vs. Wake Forest, 1982 TDS: 1 vs. Duke, Wake Forest, 1982

Mike Eppley

Att: 18 vs. N. Carolina, 1982 Comp: 9 vs. Kentucky, 1982 Yds: 95 vs. Kentucky, 1982 Pct.: .692 vs. Kentucky, 1982 TDS: 1 vs. N. Carolina, 1982 Rushes: 10 vs. Maryland, 1982 Yds: 21 vs. Virginia, 1982 Plays: 26 vs. N. Carolina, 1982 Tot Off: 104 vs. Kentucky, 1982

Terrence Flagler

Att: 7 vs. Virginia, 1982 Yds: 43 vs. W. Carolina, 1982 Avg: 7.2 vs. W. Carolina, 1982

Steve Griffin

Att: 6 vs. Virginia, Duke, 1982 Yds: 29 vs. Duke, 1982 Avg: 6.3 vs. S. Carolina, 1982

Duke Holloman

Att: 9 vs. Wake Forest, 1981 Yds: 59 vs. Wake Forest, 1981 Avg: 6.6 vs. Wake Forest, 1981

Donald Igwebuike

Pts: 9 vs. Nebraska, 1981 FGA: 4 vs. Nebraska, 1981 FGM: 3 vs. Nebraska, 1981 XPtsA: 1 vs. Wofford, 1981 XPtsM: 1 vs. Wofford, 1981

Kevin Mack

Att: 18 vs. Maryland, 1981 Yds: 55 vs. Kentucky, 1982 Avg: 5.5 vs. Kentucky, 1982 TDS: 1 on many occasions Rec: 2 vs. S. Carolina, 1982 Yds: 20 vs. Virginia, 1982

Anthony Parete

Att: 4 vs. Kentucky, 1982 Comp: 3 vs. Duke, 1982 Yds: 83 vs. Duke, 1982 Pct: 1.000 vs. Duke, 1982 TDS: 2 vs. Duke, 1982 Rushes: 3 vs. Kentucky, 1982 Yds: 21 vs. Virginia, 1982 Plays: 7 vs. Kentucky, 1982 Tot Off: 85 vs. Duke, 1982

Bob Paulling

Pts: 11 vs. W. Carolina, 1982 FGA: 3 vs. N. Carolina, 1982 vs. W. Carolina, 1982 FGM: 4 vs. N. Carolina, 1982 vs. W. Carolina, 1982 XPtsA: 7 vs. Wake Forest, 1981 vs. Duke, 1982 XPtsM: 7 vs. Wake Forest, 1981

DEFENSIVE CAREER HIGHS

vs. Duke, 1982

Vandell Arrington

Tot Tackles: 6 vs. Kentucky, 1982 1st Hits: 3 on many occasions PBUs: 1 vs. N.C. State, 1982

Ray Brown

Tot Tackles: 9 vs. Baylor, 1979 1st Hits: 6 vs. S. Carolina, 1979 TL: 1 on many occasions -YDS: 14 vs. S. Carolina, 1979 Sacks: 1 on many occasions

Tim Childers

Tot Tackles: 9 vs. Georgia, 1981 1st Hits: 5 on 3 occasions Int: 1 on many occasions IRY: 83 vs. W. Carolina, 1982 PBUs: 2 vs. Wake Forest, 1981 vs. N.C. State, 1982

Billy Davis

Tot Tackles: 6 vs. S. Carolina, 1981 1st Hits: 6 vs. S. Carolina, 1981 Int: 2 vs. Kentucky, 1982 IRY: 21 vs. Georgia, 1981 PBUs: 1 on many occasions PR: 5 vs. N.C. State, 1981 vs. Virginia, 1982

PRY: 58 vs. Nebraska, 1981 vs. Virginia, 1982

Ty Davis

Tot Tackles:

7 on 3 occasions 1st Hits: 6 vs. S. Carolina, 1982 TL: 2 vs. S. Carolina, 1982 -YDS: 4 vs. S. Carolina, 1982 Int: 1 on 2 occasions

IRY: 26 vs. Wake Forest, 1982 PBUs: 1 on many occasions

Dale Hatcher

Punts: 8 vs. Georgia, 1982 Punt Yds: 306 vs. Kentucky, 1981 55.3 vs. Kentucky, 1982 Punt Avg: -20: 5 vs. Georgia, 1982 + 50: 4 vs. Kentucky, 1981

Rod McSwain

Tot Tackles: 5 vs. Georgia, 1981 4 vs. N. Carolina, 1981 1st Hits; Int: 1 vs. Georgia, 1981 PBUs: 1 on many occasions

William Devane

Tot Tackles: 8 vs. Wake, Forest, 1982

vs. Georgia, 1982 1st Hits: 6 vs. Georgia, 1982 3 vs. Wofford, 1981

TL: -Yds: 15 vs. Duke, 1982 Sacks: 2 vs. Duke, 1982

William Perry

Tot Tackles: 9 vs. Maryland, 1982 1st Hits: 5 on many occasions TL: 3 vs. Wofford, 1981 21 vs. Kentucky, 1982 -Yds: Sacks: 2 on many occasions CF: 2 vs. N.C. State, 1982

Chuckie Richardson

10 vs. Wake Forest, 1982 Tot Tackles: 1st Hits: 6 vs. Virginia, 1982 TL: 1 on many occasions -Yds: 2 on many occasions PBUs: 2 vs. Wake Forest,

James Robinson

Tot Tackles: 10 vs. N.C. State, 1982 7 vs. N.C. State, 1982 1st Hits: 2 vs. N.C. State, 1982 TL:

vs. Duke, 1980 10 vs. N.C. State, 1982

Sacks: 1 on many occasions PBUs: 1 on many occasions

Jim Scott

-Yds:

Tot Tackles: 7 vs. Maryland, 1982

vs. Wake Forest, 1982

1st Hits: 5 vs. Virginia, 1982 TL: 3 vs. Boston College, 1982

-Yds: 14 vs. Boston College, 1982



2 vs. Boston College, 1982 Sacks: PBUs: 1 on many occasions

Jeff Suttle Tot Tackles:

7 vs Boston College, 1982 7 vs. Boston College, 1982 1st Hits:

TL: -Yds: Int:

2 vs. Virginia, 1981

14 vs. Virginia, 1981 1 vs. Rice, 1980 vs. Virginia, 1981

PBUs: 2 vs. S. Carolina, 1981

Ronald Watson

Tot Tackles: 4 vs. Boston College, 1982

1st Hits: TL:

-Yds:

PBUs:

3 vs. Georgia, 1982 1 vs. Georgia, 1982 3 vs. Georgia, 1982 1 on many occasions Jeff Wells

Tot Tackles: 4 vs. Wake Forest, 1982 1st Hits: 2 vs. N. Carolina, 1982 FR: 1 vs. Wake Forest, 1982

Edgar Pickett

Tot Tackles: 6 vs. Tulane, 1981

vs. N.C. State, 1982

1st Hits: 5 vs. N.C. State, 1982 TL: 3 vs. Kentucky, 1982 -Yds: 27 vs. Kentucky, 1982 Sacks: 2 vs. Tulane, 1981

vs. Kentucky, 1982

Reggie Pleasant

Tot Tackles: 6 vs. Maryland, 1982

1st Hits: 4 vs. S. Carolina, 1982 TL: 1 vs. Duke, 1982 -Yds: 7 vs. Duke, 1982 Int: 1 vs. Maryland, 1982 IRY: 1 vs. Maryland, 1982 PBUs: 2 vs. N.C. State, 1982

KEY

XPtsA Extra Points Attempted **XPtsM** Extra Points Made PBUs Passes Broken Up

IRY Interception Return Yardage PR Punt Returns

PRY Punt Return Yardage CF Caused Fumbles

DATE	WESTERN	BOSTON	GEORGIA	GEORGIA TECH	VIRGINIA	DUKE	N.C. STATE	WAKE	NORTH	MARYLAND	SOUTH
Sept. 3	at Clemson 10-21	MORGAN	UCLA		DUKE 17-51	at Virginia 51-17		APPALACHIAN STATE 31-22	at S. Carolina		NORTH
Sept. 10		CLEMSON 17-17		at Alabama 7-45	NAVY 16-20	at Indiana	EAST CAROLINA 33-26	at Va. Tech 13-10	MEMPHIS	at Vanderbilt	MIAMI (OHIO)
Sept. 17	at Wake Forest 10-31	at Rutgers 14-13	at Clemson 13-7	FURMAN	JAMES MADISON 17-21	SOUTH CAROLINA 30-17	THE	WESTERN CAROLINA 31-10	MIAMI (OHIO)	WEST VIRGINIA 18-19	at Duke 17-30
Sept. 24	EAST TENNESSEE 27-25	WEST VIRGINIA 13-20	SOUTH CAROLINA 34-18	at Clemson	at N.C. State 13-16		VIRGINIA 16-13	at Richmond	WILLIAM & MARY	PITTSBURGH	at Georgia 18-34
Oct. 1	at Marshall 42-10	at Temple 17-7	MISS. STATE 29-22	NORTH CAROLINA 0-41	at Maryland 14-45	MIAMI (FL)	at W. Forest 30-0	N.C. STATE 0-30	at Georgia Tech 41-0	VIRGINIA 45-14	SOUTHERN
Oct. 8	at Tennessee Tech 10-17	at Yale	at Ole Miss 33-10	at N.C. State	at Clemson 0-48	at Va. Tech 21-22	GEORGIA	at N. Carolina 7-24	WAKE FOREST 24-7	SYRACUSE 26-3	NOTRE
Oct. 15	FURMAN 6-12		at Vanderbilt 27-13	AUBURN 0-24	VMI 37-6	CLEMSON 14-49	NORTH CAROLINA 9-41	MARYLAND 31-52	at N.C. State 41-9	at Wake Forest 52-31	
Oct. 22	WOFFORD 36-17		KENTUCKY 27-14	at Tenn. Tech 31-21	at W. Forest 34-27	at Maryland 22-49	at Clemson 29-38	VIRGINIA 27-34		DUKE 49-22	at LSU 6-14
Oct. 29	UT- CHAT. 20-0	PENN STATE (Foxboro) 17-52	TEMPLE	at Duke 21-38		GEORGIA	at S. Carolina 33-3	at Clemson 17-21	at Maryland 24-31	NORTH CAROLINA 31-24	N.C. STATE 3-33
lov.5	at The Citadel 20-24	at Army 32-17	Florida (J-ville) 44-0	VIRGINIA 38-32	at Ga. Tech 32-38	at W. Forest 46-26	APPALACHIAN	DUKE 26-46	CLEMSON 13-16	at Auburn 26-56	at Fla. State
lov. 12 17-14	GARDNER- WEBB	at Syracuse	AUBURN 20-13	WAKE FOREST 19-14	NORTH CAROLINA 45-7	N.C. STATE 14-27	at Duke 16-21	at Georgia Tech 21-16	at Virginia 7-45	at Clemson 27-14	NAVY 22-24
lov. 19	APPALACHIAN STATE 26-24	HOLY CROSS 35-10			VIRGINIA TECH 14-21	at N. Carolina 23-17	MARYLAND 6-23		DUKE 17-23	at N.C. State 23-6	CLEMSON 6-24
Nov. 26		ALABAMA (Foxboro) Nov. 25	at GA. Tech 38-18	GEORGIA 18-38							

ACC Information

A LEANING COACI CON ENERGY CITAMINET	ATLANTIC	COAST	CONFERENCE	CHAMPIONS
--------------------------------------	----------	-------	------------	-----------

W//W W						
Year 1953	Team & Bowl Duke	W 4	L 0	T 0	Pts. 105	Opp 27
	Maryland (Orange)	3	0	0	70	6
1954	Duke (Orange)	4	0	0	122	47
1955	Maryland (Orange)	4	0	0	105	26
1956	Duke Clemson	4	0	0	94 50	14 13
1957	(Orange) N.C. State		0			
1958	Clemson	5 5	1	Ó	130 87	60 80
1959	(Sugar) Clemson (Bluebonnet)	6	1	0	181	77
1960	Duke (Cotton)	5	1	0	129	40
1961	Duke	5	1	0	102	43
1962	Duke	6	0	0	134	43
1963	North Carolina (Gator)	6	1	0	107	49
1964	N.C. State	5	2	0	94	117
1965	Clemson	5	2	0	99	76
	N.C. State	5	2	0	_ 97	62
1966	Clemson	6	1	0	162	108
1967	Clemson	6	0	0	118	38
1968	N.C. State (Peach)	6	1	0	170	74
1969	South Carolina (Peach)	6	0	0	130	61
1970	Wake Forest	5	1	0	128	110
1971	North Carolina (Gator)	6	0	0	165	57
1972	North Carolina (Sun)	6	0	0	149	72
1973	N.C. State (Liberty)	6	0	0	197	93
1974	Maryland (Liberty)	6	0	0	198	35
1975	Maryland (Gator)	5	0	0	182	73
1976	Maryland (Cotton)	5	0	0	111	24
1977	North Carolina (Liberty)	5	0	1	131	54
1978	Clemson (Gator)	6	0	0	183	71
1979	N.C. State	5	1.	0	120	96
1980	North Carolina (Bluebonnet)	6	0	0	166	63
1981	Clemson (Orange)	6	0	0	195	56
1982	Clemson	6	0	0	196	95

ACC ALL-TIME FOOTBALL STANDINGS

School	Years	Games	Won-Lost-Tied	Pct.
Clemson	30	174	112- 58-4	.655
Maryland	30	176	108- 65-3	.622
North Carolina	30	188	105- 80-3	.566
N.C. State	30	178	96- 75-7	.559
Duke	30	173	93- 73-7	.558
Wake Forest	30	188	56-127-5	.311
Virginia	29	161	34-126-1	.216
	(Fo	ormer Meml	ber)	
South Carolina	18	114	56- 54 4	509

1982 ALL-ATLANTIC COAST CONFERFENCE TEAM (Chosen by ACC Sportswriters)

OFFENSE

WR-Chris Castor, Duke, Senior WR-Tim Ryan, Wake Forest, Junior

TE-Phil Denfeld, Wake Forest, Senior

T-Dave Pacella, Maryland, Senior

T-Robert Oxendine, Duke, Senior

G-Dave Drechsler, North Carolina, Senior

G-Ron Spruill, North Carolina, Senior

C-Philip Ebinger, Duke, Junior

QB-Ben Bennett, Duke, Junior

RB-Cliff Austin, Clemson, Senior

RB-Robert Lavette, Georgia, Tech, Sophomore

PK-Jess Atkinson, Maryland, Sophomore

DEFENSE

L-William Fuller, North Carolina, Junior

L-William Perry, Clemson, Sophomore

L-Mark Duda, Maryland, Senior

L-Mike Wilcher, North Carolina, Senior

L-Andy Headen, Clemson, Senior

LB-Johnny Rembert, Clemson, Senior

LB-Chris Ward, North Carolina, Senior

B-Terry Kinard, Clemson, Senior

B-Eric Williams, N.C. State, Senior

B-Pat Chester, Virginia, Senior

B-Willie Harris, North Carolina, Junior

P-Harry Newsome, Wake Forest, Sophomore

COACH-OF-THE-YEAR: Bobby Ross, Maryland PLAYER-OF-THE-YEAR: Chris Castor, Duke

ROOKIE-OF-THE-YEAR: Michael Ramseur, Wake Forest

FINAL 1982 ATLANTIC COAST CONFERENCE & POST SEASON FOOTBALL STANDINGS

	CON	NFERE	NCE	GAMES		
TEAM	W	L	Т	PCT	PTS	OPP
Clemson	6	0	0	1.000	196	95
Maryland	5	1	0	.833	222	121
Duke	3	3	0	.500	172	179
UNC	3	3	0	.500	146	100
N.C. State	3	3	0	.500	111	131
Virginia	1	5	0	.167	92	214
W. Forest	0	6	0	.000	91	186
*Georgia Tech						

Not eligible for championship

		ALL	GAME	S		
TEAM	W	L	Т	PCT	PTS	OPP
Clemson	9	1	1	.864	289	147
Maryland	8	4	0	.667	373	220
Duke	6	5	0	.545	307	290
UNC	8	4	0	.667	348	149
N.C. State	6	5	0	.545	206	255
Virginia	2	9	0	.182	208	320
W. Forest	3	8	0	.273	200	322
Ga. Tech	6	5	0	.545	239	286



	CLEMSON'S	
STATISTICAL	CONFERENCE	CHAMPIONS
	TOTAL OFFERIOR	

		TOTAL O	FFENS	E		
Year	Player		Pla	ys	Yds	Yds/P
1957	Harvey White		16	64	1038	6.4
1977	Steve Fuller		34		1900	5.5
1978	Steve Fuller		30	03	2003	6.6
		RUSH	IING			
Year	Player		A		Yds	Avg
1955	Joel Wells		13		782	5.8
1965	Hugh Mauldin		19		664	3.4
1966 1967	Buddy Gore Buddy Gore		18 23		750 1045	4.0
1907	Duddy Gorc		20	.0	1045	4.5
Voor	Player	PUNT	TING No		A	
Year 1954	Joe Pagliei		26		Avg 37.8	
1955	Joe Pagliei		20		39.1	
1961	Eddie Werr		56		40.2	
1962	Eddie Werr	ntz	41		40.7	
1969	Jack Ander		21		40.1	
1970	Jack Ander		35		41.0	
1979 1981	David Sims Dale Hatch		72 40		44.4	
1901	Dale Hatch	CI	40		43.1	
Voor		INTERCE			Vda	TD
Year 1964	Player Jimmy Bell		N ₀		Yds 5	TD 0
1974	Dennis Smith		5		67	0
1977	*Steve Ryan		5		67	0
		SCOF	RING			
Year	Player	SCOF	RING	ГЕ	G	Pst
Year 1959	Player Bill Mathis			Г F		Pst 70
	Bill Mathis Bil McGuirt	TD	PA 7)	
1959 1960 1969	Bill Mathis Bil McGuirt Ray Yauger	TD 11 9 11	PA7 4 0 2	())	70 54 68
1959 1960	Bill Mathis Bil McGuirt	TD 11 9	PA 7	())	70 54
1959 1960 1969 1978	Bill Mathis Bil McGuirt Ray Yauger Lester Brown	TD 11 9 11	PA7 4 0 2 0			70 54 68 117
1959 1960 1969 1978 Year	Bill Mathis Bil McGuirt Ray Yauger Lester Brown	TD 11 9 11 17	PA1 4 0 2 0 CORING XP	ts	FGM	70 54 68 117 TP
1959 1960 1969 1978 Year 1956	Bill Mathis Bil McGuirt Ray Yauger Lester Brown Player *Charlie Bussey	TD 11 9 11 17	PA1 4 0 2 0 CORING XP 12-	ts 18	FGM	70 54 68 117 TP 12
1959 1960 1969 1978 Year 1956 1960	Bill Mathis Bil McGuirt Ray Yauger Lester Brown Player *Charlie Bussey Lon Armstrong	TD 11 9 11 17	PA7 4 0 2 0 ORING XP 12- 24-	ts 18 26	FGM 0 3	70 54 68 117 TP 12 33
1959 1960 1969 1978 Year 1956	Bill Mathis Bil McGuirt Ray Yauger Lester Brown Player *Charlie Bussey	TD 11 9 11 17	PA1 4 0 2 0 CORING XP 12-	ts 18 26 22	FGM 0 3 4	70 54 68 117 TP 12 33 33
1959 1960 1969 1978 Year 1956 1960 1963	Bill Mathis Bil McGuirt Ray Yauger Lester Brown Player *Charlie Bussey Lon Armstrong Frank Pearce	TD 11 9 11 17	PA7 4 0 2 0 ORING XP 12- 24- 21-	ts 18 26 22	FGM 0 3	70 54 68 117 TP 12 33
1959 1960 1969 1978 Year 1956 1960 1963 1978	Bill Mathis Bill McGuirt Ray Yauger Lester Brown Player *Charlie Bussey Lon Armstrong Frank Pearce Obed Ariri	11 9 11 17 KICK SC	PA1 4 0 2 0 ORING XP 12- 24- 21- 42- 18-	ts 18 26 22	FGM 0 3 4 13	70 54 68 117 TP 12 33 33 33 81
1959 1960 1969 1978 Year 1956 1960 1963 1978 1980	Bill Mathis Bil McGuirt Ray Yauger Lester Brown Player *Charlie Bussey Lon Armstrong Frank Pearce Obed Ariri Obed Ariri	TD 11 9 11 17 KICK SC	PA1 4 0 2 0 ORING 12- 24- 21- 42- 18- VING	ts 18 26 22 44 18	FGM 0 3 4 13	70 54 68 117 TP 12 33 33 81 81 87
1959 1960 1969 1978 Year 1956 1960 1963 1978	Bill Mathis Bill McGuirt Ray Yauger Lester Brown Player *Charlie Bussey Lon Armstrong Frank Pearce Obed Ariri	11 9 11 17 KICK SC	PA1 4 0 2 0 ORING XP 12- 24- 21- 42- 18-	ts 18 26 22	FGM 0 3 4 13 23	70 54 68 117 TP 12 33 33 33 81
1959 1960 1969 1978 Year 1956 1960 1963 1978 1980 Year	Bill Mathis Bil McGuirt Ray Yauger Lester Brown Player *Charlie Bussey Lon Armstrong Frank Pearce Obed Ariri Obed Ariri Obed Ariri	TD 11 9 11 17 KICK SC	PA1 4 0 2 0 ORING XP 12- 24- 21- 42- 18- VING Rec	ts 18 26 22 44 18	FGM 0 3 4 13 23	70 54 68 117 TP 12 33 33 81 87
1959 1960 1969 1978 1956 1960 1963 1978 1980 Year 1978	Bill Mathis Bil McGuirt Ray Yauger Lester Brown Player *Charlie Bussey Lon Armstrong Frank Pearce Obed Ariri Obed Ariri Obed Ariri Player Jerry Butler	TD 11 9 11 17 KICK SC 12 10	PA1 4 0 2 0 ORING XP 12- 24- 21- 42- 18- VING Rec 54 53	ts 18 26 22 44 18	FGM 0 3 4 13 23	70 54 68 117 TP 12 33 33 81 87 Rec/G 4.9
1959 1960 1969 1978 1956 1960 1963 1978 1980 Year 1978	Bill Mathis Bil McGuirt Ray Yauger Lester Brown Player *Charlie Bussey Lon Armstrong Frank Pearce Obed Ariri Obed Ariri Obed Ariri Player Jerry Butler	RECEI G 12 10 PASS	PA1 4 0 2 0 ORING XP 12- 24- 21- 42- 18- VING Rec 54 53	ts 18 26 22 44 18	FGM 0 3 4 13 23	70 54 68 117 TP 12 33 33 81 87 Rec/G 4.9
1959 1960 1969 1978 1956 1960 1963 1978 1980 Year 1978 1980	Bill Mathis Bil McGuirt Ray Yauger Lester Brown Player *Charlie Bussey Lon Armstrong Frank Pearce Obed Ariri Obed Ariri Obed Ariri Player Jerry Butler Perry Tuttle	RECEI G 12 10 PASS	PA1 4 0 2 0 ORING 12- 24- 21- 42- 18- VING Rec 54 53	ts 18 26 22 44 18 915	FGM 0 3 4 13 23 TD 3 4	70 54 68 117 TP 12 33 33 81 87 Rec/G 4.9 4.8
1959 1960 1978 1978 1960 1963 1978 1980 Year 1978 1980 Year 1978 1980	Bill Mathis Bil McGuirt Ray Yauger Lester Brown Player *Charlie Bussey Lon Armstrong Frank Pearce Obed Ariri Obed Ariri Obed Ariri Player Jerry Butler Perry Tuttle Player Harvey White Jimmy Addison	RECEI G 12 10 PASS Att (95 174	PA1 4 0 2 0 ORING 12- 24- 21- 42- 18- VING Rec 54 53 ING Comp 46 82	ts 18 26 22 44 18 Yds 864 915	FGM 0 3 4 13 23 Yds 841 924	70 54 68 117 TP 12 33 33 81 87 Rec/G 4.9 4.8
1959 1960 1969 1978 1956 1960 1963 1978 1980 Year 1978 1980 Year 1978	Bill Mathis Bill McGuirt Ray Yauger Lester Brown Player *Charlie Bussey Lon Armstrong Frank Pearce Obed Ariri Obed Ariri Obed Ariri Player Jerry Butler Perry Tuttle Player Harvey White	RECEI G 12 10 PASS Att (95	PA1 4 0 2 0 ORING 12- 24- 21- 42- 18- VING Rec 54 53 SING Comp 46	ts 18 26 22 44 18 Yds 864 915	FGM 0 3 4 13 23 Yds 841	70 54 68 117 TP 12 33 33 81 87 Rec/G 4.9 4.8
1959 1960 1978 1978 1960 1963 1978 1980 Year 1978 1980 Year 1978 1980	Bill Mathis Bil McGuirt Ray Yauger Lester Brown Player *Charlie Bussey Lon Armstrong Frank Pearce Obed Ariri Obed Ariri Obed Ariri Player Jerry Butler Perry Tuttle Player Harvey White Jimmy Addison Homer Jordan	RECEI G 12 10 PASS Att (95 174	PA1 4 0 2 0 ORING 12- 24- 21- 42- 18- VING Rec 54 53 ING Comp 46 82 96	ts 18 26 22 44 18 Yds 864 915 Int 3 10 8	FGM 0 3 4 13 23 Yds 841 924	70 54 68 117 TP 12 33 33 81 87 Rec/G 4.9 4.8
1959 1960 1978 1978 1960 1963 1978 1980 Year 1978 1980 Year 1978 1980	Bill Mathis Bil McGuirt Ray Yauger Lester Brown Player *Charlie Bussey Lon Armstrong Frank Pearce Obed Ariri Obed Ariri Obed Ariri Player Jerry Butler Perry Tuttle Player Harvey White Jimmy Addison Homer Jordan	TD 11 9 11 17 KICK SC 12 10 PASS Att (95 174 174	PA1 4 0 2 0 ORING 12- 24- 21- 42- 18- VING Rec 54 53 ING Comp 46 82 96	ts 18 26 22 44 18 Yds 864 915 Int 3 10 8	FGM 0 3 4 13 23 Yds 841 924	70 54 68 117 TP 12 33 33 81 87 Rec/G 4.9 4.8

^{*}Tied for Championship

TEAM STATISTICAL **CONFERENCE CHAMPIONSHIPS**

	TOTAL O	FFENSE	
Year	Games	Yards	Avg/G
1955	10	3057	305.7
1957	10	3277	327.7
1960	10	3060	306.0
1961	10	3075	307.5
1967	10	3121	312.1
1978	11	4804	436.7

		LICUING		
Year		USHING		
	Games			vg/G
1955	10			20.0
1958	10			25.8
1961	10	17	783 1	78.3
1962	10	20	054 20	05.4
1963	10	19	959 19	95.9
1978	11	33	262 29	96.5
1979	11	20		38.4
	P	ASSING		
Year	Att	Comp	Yds	Yds/G
1957	129	57	1045	104.5
1969	281	133	1755	175.5
1975	208	111	1978	163.5
		ING OFFENS		100.5
Year	Games			
1957				/g.
	10		16 21	
1959	10			5.2
1960	10).7
1961	10	1:	99 19	0.9
1978	11	3	51 31	.9
		ING DEFEN		
Year	Games	Р	ts A	vg
1959	10		96 9	9.6
1968	10	1	79 17	'.9
1978	11	1	16 10).5
1979	11		92 8	3.4
1981	11		90 8	3.2
	TOTA	AL DEFENS	E	
Year	Games	Y	ds Yo	ds/G
1954	10	17	761 17	76.1
1957	10	21	159 21	5.9
1959	10	19		97.1
1960	10			2.1
1963	10			34.7
1965	10			51.5
1978	11			54.2
1979	11			37.5
1981	11			51.5
1001				71.5
Year	Games	ING DEFEN		ds/G
1954				
	10			96.9
1959	10			08.5
1960	10			2.1
1961	10			27.5
1962	10			21.3
1963	10			93.1
1979	11			7.5
	720	NG DEFENS		
Year	Att	Comp	Yds	Avg/G
1957	129	49	597	59.7
1978	209	96	1103	110.3



Frank Howard guided Clemson to six ACC Championships.



FINAL 1982 ACC INDIVIDUAL STATISTICS

			Per		
TOTAL OFFENSE	Plays	Yards	Play	TDR	Game
Bennett, Duke	426	2885	6.8	20	262.3
Schofield, WF	413	2203	5.3	11	220.3
Esiason, Md	369	2231	6.0	20	202.8
Taylor, GaT	308	1831	5.9	5	166.5
Lavette, GaT	280	1208	4.3	19	109.8
Avery, NCS	310	1191	3.8	10	108.3
Bryant, UNC	231	1076	4.7	3	107.6
Austin, Clem	197	1064	5.4	14	106.4
Schuchts, Va	228	1169	5.1	9	106.3
Joyner, Md	178	1039	5.8	7	103.9
Stankavage, UNC	179	1125	6.3	11	102.3
Ramseur, WF	245	966	3.9	8	87.8
			Per		
RUSHING	Plays	Yards	Per Play	TD	Game
Lavette, GaT	Plays 280	Yards 1208		TD 19	Game 109.8
	to the last		Play		
Lavette, GaT	280	1208	Play 4.3	19	109.8
Lavette, GaT Austin, Clem	280 197	1208 1064	Play 4.3 5.4	19 14	109.8 106.4
Austin, Clem Bryant, UNC	280 197 228	1208 1064 1064	Play 4.3 5.4 4.7	19 14	109.8 106.4 106.4
Austin, Clem Bryant, UNC Joyner, Md	280 197 228 177	1208 1064 1064 1039	Play 4.3 5.4 4.7 5.9	19 14 3 7	109.8 106.4 103.9
Austin, Clem Bryant, UNC Joyner, Md Ramseur, WF	280 197 228 177 245	1208 1064 1064 1039 966	Play 4.3 5.4 4.7 5.9 3.9	19 14 3 7 8	109.8 106.4 106.4 103.9 87.8
Austin, Clem Bryant, UNC Joyner, Md Ramseur, WF McIntosh, NCS	280 197 228 177 245 183	1208 1064 1064 1039 966 780	Play 4.3 5.4 4.7 5.9 3.9 4.3	19 14 3 7 8 6	109.8 106.4 106.4 103.9 87.8 78.0
Austin, Clem Bryant, UNC Joyner, Md Ramseur, WF McIntosh, NCS A. Rice, Va	280 197 228 177 245 183 196	1208 1064 1064 1039 966 780 764	Play 4.3 5.4 4.7 5.9 3.9 4.3 3.9	19 14 3 7 8 6	109.8 106.4 106.4 103.9 87.8 78.0 69.5
Austin, Clem Bryant, UNC Joyner, Md Ramseur, WF McIntosh, NCS A. Rice, Va Grayson, Duke	280 197 228 177 245 183 196 136	1208 1064 1064 1039 966 780 764 693	Play 4.3 5.4 4.7 5.9 3.9 4.3 3.9 5.1	19 14 3 7 8 6 6 5	109.8 106.4 106.4 103.9 87.8 78.0 69.5 69.3
Austin, Clem Bryant, UNC Joyner, Md Ramseur, WF McIntosh, NCS A. Rice, Va Grayson, Duke Anthony, UNC	280 197 228 177 245 183 196 136 118	1208 1064 1064 1039 966 780 764 693 697	Play 4.3 5.4 4.7 5.9 3.9 4.3 3.9 5.1 5.9	19 14 3 7 8 6 6 5 6	109.8 106.4 106.4 103.9 87.8 78.0 69.5 69.3 63.4



Billy Davis was fifth in the ACC in punt returns.

SCORING	TD	XPT	FG	Points	PG
Lavette, GaT	19	0	0	114	10.4
Barwick, UNC	0	37	20	97	8.8
Austin, Clem	14	0	0	84	8.4
Atkinson, Md	0	39	16	87	7.9
Castor, Duke	13	0	0	78	7.1
Paulling, Clem	0	32	12	68	6.2
R. Rice, GaT	0	25	12	61	5.5
Badanjek, Md	9	2	0	56	5.1
Morrison, Va	0	23	11	56	5.1
Horton, UNC	9	0	0	54	4.9
Tolish, Duke	0	26	9	53	4.8
Denfield, WF	3	20	5	53	4.8
FIELD COALC					FGs
FIELD GOALS		FGA-FGM		Pct	PG
Barwick, UNC		23-20		.870	1.82
Atkinson, Md		22-16		.727	1.45
Paulling, Clem		15-12		.800	1.09
R. Rice, GaT		21-12		.571	1.09
Morrison, Va		20-11		.550	1.00
Tolish, Duke		16-9		.562	.82
Cofer, NCS		14-8		.571	.73
Denfield, WF		11-5		.455	.45

PASSING			Cmp			Rating
EFFICIENCY	Att.	Cmp.	Pct.	Yards	TD	Points
Bennett, Duke	374	236	63.10	3033	20	142.5
Esiason, Md	314	176	56.05	2302	18	130.2
Stankavage	158	78	49.37	1124	11	122.0
Taylor, GaT Avery, NCS	232 224	135 126	58.19 56.25	1839 1396	3	118.7
Schofield, WF	376	212	56.38	2380	10	112.3
Eppley, Clem	69	37	53.62	450	1	98.7
Schuchts, Va	176	72	40.91	1243	6	96.7
RECEIVING		Cgt	Yards	TD	Avg	PG
		52	725	2	13.9	4.7
Franks, Duke Castor, Duke		49 46	446 952	3 13	9.1	4.5
Grayson, Duke		40	372	0	20.7	4.2
Denfield, WF		42	424	3	10.1	3.8
Ryan, WF		36	580	4	16.1	3.6
Gregg, WF Tice, Md		34 34	405	0	11.9	3.1
Harrison, UNC		30	396 489	3	11.6	3.1
Richmond, WF		29	459	2	15.8	2.7
Dougherty, WF		29	196	2	6.8	2.6
Bryant, UNC		24	249	4	10.4	2.4
PUNTING			No	,	ards	Avg
R. Rice, GaT			42		1789	42.6
Newsome, WF Tolish, Duke			60 46		2554 1899	42.6
J. Walker, Va			74		3020	41.3
Hatcher, Clem			46		1861	40.5
Lowe, UNC			49		1941	39.6
Martinussen, NCS			63		2472	39.2
Sadler, Md			56		2163	38.6
PUNT RETURNS		No	Yard		D	Avg
Westbrook, GaT			233		1	12.3
Gregg, WFBryd, NCS			215 202)	8.0
Chester, Va			128)	7.5 6.7
B. Davis, Clem			160		Ó	6.7
KICKOFF RETURNS		No	Yard	s T	D	Avg
Pounds, GaT			397	()	23.4
Quander, Md			530			23.0
Pittman, Va Clemons, WF			617			20.6
M. Smith, UNC			460 300			20.0
ALL-PURPOSE						
RUNNERS		Rush	Rec	KOD	Varida	Yds.
Lavette, GaT			286	KOR 76	Yards	PG 140.7
Bryant, UNC		1200	249	0	1570 1313	142.7
Grayson, Duke		693	372	152	1217	121.7
Joyner, Md			115	0	1154	115.4
Austin, Clem		22.00	15	0	1079	107.9
Ramseur, WFCastor, Duke		966 17	82 952	41	1089	99.0
McIntosh, NCS			952	0	969 871	88.1 87.1
A. Rice, Va		764	67	0	831	75.5
Clemons, WF		269	46	460	775	70.5
M Smith, UNC		9 697	453 60	300	762 757	69.3 68.8
				Yards		er Game
INTERCEPTIONS		No	1	dille		
INTERCEPTIONS L. Jones, Md		No 7	1		intr	
L. Jones, Md Rembert, Clem		7 6		48 128	intr	.64 .60
L. Jones, Md Rembert, Clem Chester, Va		7 6 6		48	intr	.64
L. Jones, Md Rembert, Clem Chester, Va Kinard, Clem		7 6 6		48 128 125 3	IIILF	.64 .60 .55 .55
Rembert, Clem Chester, Va Kinard, Clem Hill, Duke		7 6 6 4		48 128 125 3 42	IIILF	.64 .60 .55 .55
L. Jones, Md Rembert, Clem Chester, Va Kinard, Clem		7 6 6 4 4		48 128 125 3	IIILF	.64 .60 .55 .55

(Note: A player must appear in 75% of his team's games in order to be ranked.)



FINAL ACC TEAM FOOTBALL STATISTICS

(Bowl Games Not Included)

				uucu	,	
		12.2		Per		Per
TOTAL OFFENSE	Plays	Yar	ds	Play	TD	Game
Duke		499		5.9	38	453.6
N. Carolina		476		5.3	37	433.5
Maryland		460		5.5	43	418.9
Ga. Tech		394		5.0	28	358.6
Clemson		386		4.9	34	351.7
Wake Forest	San San San San	372		4.4	25	338.4
Virginia		364		4.5	25	331.3
N.C. State	766	316	51	4.1	25	287.4
				Per		Per
TOTAL DEFENSE	Plays	Yar	ds	Play	TD	Game
N. Carolina	692	260)2	3.8	16	236.5
Maryland	773	322	29	4.2	22	293.5
Clemson	777	356	0	4.6	16	323.6
N.C. State	808	378	17	4.7	29	344.3
Ga. Tech	770	412	8	5.4	37	375.3
Virginia	843	424	7	5.0	41	386.1
Duke	840	462	3	5.5	37	420.3
Wake Forest	874	494	2	5.7	39	449.3
				Per		Per
RUSHING OFFENSE	Plays	Yard	ds	Play	TD	Game
N. Carolina	635	288	1	4.5	20	261.9
Clemson	618	260	4	4.2	29	236.7
Maryland	516	224	1	4.3	25	203.7
Ga. Tech	527	197	2	3.7	25	179.3
Virginia	523	174	0	3.3	15	158.2
Duke	431	164	1	3.8	15	149.2
N.C. State	511	162	7	3.2	17	147.9
Wake Forest	435	123	1	2.8	14	111.9
				Per		Dor
RUSHING DEFENSE	Plays	Yard	ls	Play	TD	Per Game
Maryland	396	95	9	2.4	12	87.2
Clemson	401	107		2.7	7	97.4
N. Carolina	408	1111	2	2.7	8	101.1
N.C. State	527	184	5	3.5	18	167.7
Virginia	556	2259	9	4.1	24	205.4
Duke	535	2369	9	4.4	23	215.4
Ga. Tech	531	2413	3	4.5	25	219.4
Wake Forest	583	275	1	4.7	25	250.1
						Dov
PASS OFFENSE	Att-Cm	p-Int	Pct	Ya	rds	Per Game
Duke	414-258	3-16	62.3		349	304.5
Wake Forest	404-224		55.4		91	226.5
Maryland	329-184		55.9		867	215.2
Ga. Tech	266-149		56.0		73	179.4
Virginia	292-123		42.1		04	173.4
N. Carolina	226-135		50.8		87	171.5
N.C. State	255-139		54.5		34	139.5
Clemson	178- 98		55.1		65	115.0
						113.0



Clemson held opponents under 100 yards-a-game rushing.

PASS DEFENSE		Att-Cmp-	Int	Pct	Yards		Per Game
N. Carolina		284-141-		49.6	1490		135.5
Ga. Tech		239-129-	12	54.0	1715		155.9
N.C. State		281-147-	7.000	52.3	1942		176.5
Virginia		287-157-		54.7	1988		180.7
Wake Forest Duke		291-151-		51.9	2191		199.2
WW I		305-175-		57.4	2254		204.9
Clemson		377-205- 376-209-		54.4 55.6	2270 2489		206.4 226.3
SCORING OFFENSE	TD	KXP	OXP	FG	SF	Pts	
Maryland	43	39	3	16	1		Avg
N. Carolina	37	37	0	21	0	353	32.1 29.3
Duke	40	30	2	11	0	307	27.9
Clemson	35	32	0	15	1	289	26.3
Ga. Tech	29	26	0	13	0	239	21.7
Virginia	25	23	1	11	0	208	18.9
N.C. State	27	18	0	8	1	206	18.7
Wake Forest	26	22	1	6	1	200	18.2
SCORING DEFENSE	TD	KXP	OXP	FG	SF	Pts	Avg
N. Carolina	17	15	1	6	1	139	12.6
Clemson	17	13	1	10	0	147	13.4
Maryland N.C. State	22	16	2	15	1	199	18.1
Ga. Tech	30	25	1	16	0	255	23.3
Duke	38	33 34	2	9	0	286	26.0
Virginia	42	35	0	8	0	290	26.4
Wake Forest	39	36	1	16	1	320	29.1 29.3
				, 0		ULL	25.0
				No	Vda		Mark
NET PUNTING		No.	Avg.	No Ret.	Yds. Ret.		Net Avg.
NET PUNTING Wake Forest		No .	Avg . 42.6	Ret.	Ret.		Avg.
Wake Forest Duke							Avg. 39.3
Wake Forest Duke Clemson	 	60	42.6	Ret. 20	Ret . 193		Avg.
Wake Forest Duke Clemson N. Carolina	 	60 46 51 49	42.6 41.3	Ret. 20 17	Ret. 193 100		Avg. 39.3 39.1
Wake Forest Duke Clemson N. Carolina Ga. Tech	 	60 46 51 49 46	42.6 41.3 39.8 39.6 42.0	Ret. 20 17 9 22 19	193 100 87		Avg. 39.3 39.1 38.1
Wake Forest Duke Clemson N. Carolina Ga. Tech N.C. State	 	60 46 51 49 46 85	42.6 41.3 39.8 39.6 42.0 37.3	Ret. 20 17 9 22 19 36	Ret. 193 100 87 82 210 228		Avg. 39.3 39.1 38.1 37.9
Wake Forest Duke Clemson N. Carolina Ga. Tech N.C. State Maryland		60 46 51 49 46 85 57	42.6 41.3 39.8 39.6 42.0 37.3 37.9	Ret. 20 17 9 22 19 36 26	Ret. 193 100 87 82 210 228 194		Avg. 39.3 39.1 38.1 37.9 37.5 34.6 34.5
Wake Forest Duke Clemson N. Carolina Ga. Tech N.C. State		60 46 51 49 46 85	42.6 41.3 39.8 39.6 42.0 37.3	Ret. 20 17 9 22 19 36	Ret. 193 100 87 82 210 228		Avg. 39.3 39.1 38.1 37.9 37.5 34.6
Wake Forest Duke Clemson N. Carolina Ga. Tech N.C. State Maryland Virginia		60 46 51 49 46 85 57 75	42.6 41.3 39.8 39.6 42.0 37.3 37.9 40.3	Ret. 20 17 9 22 19 36 26 46	Ret. 193 100 87 82 210 228 194		Avg. 39.3 39.1 38.1 37.9 37.5 34.6 34.5
Wake Forest Duke Clemson N. Carolina Ga. Tech N.C. State Virginia Virginia PUNT RETURNS Ga. Tech		60 46 51 49 46 85 57 75 No .	42.6 41.3 39.8 39.6 42.0 37.3 37.9 40.3	Ret. 20 17 9 22 19 36 26 46	Ret. 193 100 87 82 210 228 194 436		Avg. 39.3 39.1 38.1 37.9 37.5 34.6 34.5 34.5
Wake Forest Duke Clemson N. Carolina Ga. Tech N.C. State Maryland Virginia PUNT RETURNS Ga. Tech Wake Forest		60 46 51 49 46 85 57 75 No . 22 29	42.6 41.3 39.8 39.6 42.0 37.3 37.9 40.3	Ret. 20 17 9 22 19 36 26 46 46	Ret. 193 100 87 82 210 228 194 436		Avg. 39.3 39.1 38.1 37.9 37.5 34.6 34.5 34.5 4vg. 11.9 9.4
Wake Forest Duke Clemson N. Carolina Ga. Tech N.C. State Virginia PUNT RETURNS Ga. Tech Wake Forest Vake Forest N. Carolina		60 46 51 49 46 85 57 75 No. 22 29 43	42.6 41.3 39.8 39.6 42.0 37.3 37.9 40.3	Ret. 20 17 9 22 19 36 26 46 46 rds 62 73 99	Ret. 193 100 87 82 210 228 194 436 TD 1 1 0		Avg. 39.3 39.1 38.1 37.9 37.5 34.6 34.5 34.5 4.5 34.5
Wake Forest Duke Clemson N. Carolina N.C. State Virginia PUNT RETURNS Ga. Tech Wake Forest N. Carolina N. Carolina N. Carolina N. Carolina N. C. State		60 46 51 49 46 85 57 75 No . 22 29 43 29	42.6 41.3 39.8 39.6 42.0 37.3 37.9 40.3	Ret. 20 17 9 22 19 36 26 46 rds 62 73 99 17	Ret. 193 100 87 82 210 228 194 436 TD 1 1 0 0		Avg. 39.3 39.1 38.1 37.9 37.5 34.6 34.5 34.5 4vg. 11.9 9.4 9.3 7.5
Wake Forest Duke Clemson N. Carolina Ga. Tech N.C. State Virginia PUNT RETURNS Ga. Tech Wake Forest N. Carolina N. Carolina N. Carolina Virginia Virginia Virginia Virginia Virginia		60 46 51 49 46 85 57 75 No. 22 29 43 29 19	42.6 41.3 39.8 39.6 42.0 37.3 37.9 40.3 Ya 2 2 3	Ret. 20 17 9 22 19 36 26 46 46 rds 62 73 99 17 28	Ret. 193 100 87 82 210 228 194 436 TD 1 1 0 0 0		Avg. 39.3 39.1 38.1 37.9 37.5 34.6 34.5 34.5 4vg. 11.9 9.4 9.3 7.5 6.7
Wake Forest Duke Clemson N. Carolina Ga. Tech N.C. State Virginia Virginia Wake Forest N. Carolina Virginia Clemson Clemson Clemson Clemson Duke		60 46 51 49 46 85 57 75 No . 22 29 43 29 19 24	42.6 41.3 39.8 39.6 42.0 37.3 37.9 40.3 Ya 2 2 3 2 1	Ret. 20 17 9 22 19 36 26 46 rds 62 73 99 17 28 60	Ret. 193 100 87 82 210 228 194 436 TD 1 1 0 0 0		Avg. 39.3 39.1 38.1 37.9 37.5 34.6 34.5 34.5 4vg. 11.9 9.4 9.3 7.5 6.7 6.7
Wake Forest Duke Clemson N. Carolina Ga. Tech N.C. State Virginia PUNT RETURNS Ga. Tech Wake Forest N. Carolina N. Carolina N. Carolina Virginia Virginia Virginia Virginia Virginia		60 46 51 49 46 85 57 75 No. 22 29 43 29 19	42.6 41.3 39.8 39.6 42.0 37.3 37.9 40.3 Ya 2 2 3 2 1 1	Ret. 20 17 9 22 19 36 26 46 46 rds 62 73 99 17 28	Ret. 193 100 87 82 210 228 194 436 TD 1 1 0 0 0		Avg. 39.3 39.1 38.1 37.9 37.5 34.6 34.5 34.5 4vg. 11.9 9.4 9.3 7.5 6.7
Wake Forest Duke Clemson N. Carolina Ga. Tech N.C. State Virginia PUNT RETURNS Ga. Tech Wake Forest N. Carolina N. Carolina N. C. State N. Carolina N. Carolina Duke		60 46 51 49 46 85 57 75 No. 22 29 43 29 19 24 27 16	42.6 41.3 39.8 39.6 42.0 37.3 37.9 40.3 Ya 2 2 3 2 1 1	Ret. 20 17 9 22 19 36 26 46 rds 62 73 99 17 28 60 66 56	Ret. 193 100 87 82 210 228 194 436 TD 1 1 0 0 0 0 0		Avg. 39.3 39.1 38.1 37.9 37.5 34.6 34.5 34.5 4vg. 11.9 9.4 9.3 7.5 6.7 6.7 6.1 3.5
Wake Forest Duke Clemson N. Carolina N.C. State Maryland Virginia Wake Forest N. Carolina Virginia Clemson Maryland Clemson Maryland Maryland Clemson Maryland Duke KICKOFF RETURNS		60 46 51 49 46 85 57 75 No . 22 29 43 29 19 24 27 16 No .	42.6 41.3 39.8 39.6 42.0 37.3 37.9 40.3 Ya 2 2 3 2 1 1	Ret. 20 17 9 22 19 36 26 46 rds 62 73 99 17 28 60 66 56 rds	Ret. 193 100 87 82 210 228 194 436 TD 1 1 0 0 0 0 TD		Avg. 39.3 39.1 38.1 37.9 37.5 34.6 34.5 34.5 4vg. 11.9 9.4 9.3 7.5 6.7 6.7 6.7 6.1 3.5
Wake Forest Duke Clemson N. Carolina N.C. State Maryland Virginia Wake Forest N. Carolina Virginia Clemson Maryland Maryland KICKOFF RETURNS Maryland Maryland Maryland KICKOFF RETURNS Maryland		60 46 51 49 46 85 57 75 No. 22 29 43 29 19 24 27 16 No. 30	42.6 41.3 39.8 39.6 42.0 37.3 37.9 40.3 Ya 2 2 3 2 1 1	Ret. 20 17 9 22 19 36 26 46 rds 62 73 99 17 28 60 66 56 rds	Ret. 193 100 87 82 210 228 194 436 TD 1 1 0 0 0 TD 0		Avg. 39.3 39.1 38.1 37.9 37.5 34.6 34.5 4vg. 11.9 9.4 9.3 7.5 6.7 6.7 6.1 3.5 Avg. 21.2
Wake Forest Duke Clemson N. Carolina N.C. State Maryland Virginia PUNT RETURNS Ga. Tech Wake Forest N. Carolina N. C. State Virginia Clemson Maryland Duke KICKOFF RETURNS Maryland N. Carolina N. Carolina Clemson Maryland Duke		60 46 51 49 46 85 57 75 No . 22 29 43 29 19 24 27 16 No . 30 21	42.6 41.3 39.8 39.6 42.0 37.3 37.9 40.3 Ya 2 2 3 2 1 1 1	Ret. 20 17 9 22 19 36 26 46 rds 62 73 99 17 28 60 66 56 rds	Ret. 193 100 87 82 210 228 194 436 TD 1 1 0 0 0 0 TD		Avg. 39.3 39.1 38.1 37.9 37.5 34.6 34.5 34.5 4vg. 11.9 9.4 9.3 7.5 6.7 6.7 6.7 6.1 3.5
Wake Forest Duke Clemson N. Carolina N.C. State Maryland Virginia Wake Forest N. Carolina Virginia Clemson Maryland Maryland KICKOFF RETURNS Maryland Maryland Maryland KICKOFF RETURNS Maryland		60 46 51 49 46 85 57 75 No . 22 29 43 29 19 24 27 16 No . 30 21 31	42.6 41.3 39.8 39.6 42.0 37.3 37.9 40.3 Ya 2 3 2 1 1 1	Ret. 20 17 9 22 19 36 26 46 rds 62 73 99 17 28 60 66 56 rds 37 23 98	Ret. 193 100 87 82 210 228 194 436 TD 1 1 0 0 0 TD 0		Avg. 39.3 39.1 38.1 37.9 37.5 34.6 34.5 34.5 Avg. 11.9 9.4 9.3 7.5 6.7 6.7 6.1 3.5 Avg. 21.2 20.1 19.3
Wake Forest Duke Clemson N. Carolina N.C. State Maryland Virginia N. Carolina Clemson Maryland Duke KICKOFF RETURNS Maryland N. Carolina N. Carolina Duke		60 46 51 49 46 85 57 75 No . 22 29 43 29 19 24 27 16 No . 30 21	42.6 41.3 39.8 39.6 42.0 37.3 37.9 40.3 Ya 2 2 3 2 1 1 1	Ret. 20 17 9 22 19 36 26 46 rds 62 73 99 17 28 60 66 56 rds 37 23 98 69	Ret. 193 100 87 82 210 228 194 436 TD 1 1 0 0 0 TD 0 1 0		Avg. 39.3 39.1 38.1 37.9 37.5 34.6 34.5 34.5 Avg. 11.9 9.4 9.3 7.5 6.7 6.7 6.1 3.5 Avg. 21.2 20.1 19.3 19.1
Wake Forest Duke Clemson N. Carolina N.C. State Maryland Virginia Vake Forest N.C. State Virginia N.C. State Virginia N.C. State Virginia Clemson Maryland Duke KICKOFF RETURNS Maryland N. Carolina N. Carolina Duke Virginia Virginia Virginia		60 46 51 49 46 85 57 75 No. 22 29 43 29 19 24 27 16 No. 30 21 31 35	42.6 41.3 39.8 39.6 42.0 37.3 37.9 40.3 Ya 2 2 3 2 1 1 1	Ret. 20 17 9 22 19 36 26 46 rds 62 73 99 17 28 60 66 56 rds 37 23 98	Ret. 193 100 87 82 210 228 194 436 TD 1 1 0 0 0 TD 0		Avg. 39.3 39.1 38.1 37.9 37.5 34.6 34.5 34.5 Avg. 11.9 9.3 7.5 6.7 6.7 6.1 3.5 Avg. 21.2 20.1 19.3 19.1 18.4
Wake Forest Duke Clemson N. Carolina N.C. State Maryland Virginia Vake Forest N. Carolina Clemson Maryland Duke KICKOFF RETURNS Maryland N. Carolina Carolina N. Carolina Clemson N. Carolina Clemson Clemson Clemson Clemson		60 46 51 49 46 85 57 75 No . 22 29 43 29 19 24 27 16 No . 30 21 31 35 17	42.6 41.3 39.8 39.6 42.0 37.3 37.9 40.3 Ya 2 2 3 2 1 1 1 1	Ret. 20 17 9 22 19 36 26 46 rds 62 73 99 17 28 60 66 56 rds 37 23 98 69 12	Ret. 193 100 87 82 210 228 194 436 TD 1 1 0 0 0 TD 0 0 0 1 0 0 0 1 0 0 0 1 0 0 0 0 0 0 0		Avg. 39.3 39.1 38.1 37.9 37.5 34.6 34.5 34.5 Avg. 11.9 9.4 9.3 7.5 6.7 6.7 6.1 3.5 Avg. 21.2 20.1 19.3 19.1
Wake Forest Duke Clemson N. Carolina N.C. State Maryland Virginia N. Carolina Virginia N. Carolina N. Carolina N. Carolina N. Carolina N. Carolina Clemson Maryland Duke KICKOFF RETURNS Maryland N. Carolina Duke Virginia Clemson N. Carolina Clemson N. Carolina Clemson		60 46 51 49 46 85 57 75 No. 22 29 43 29 19 24 27 16 No. 30 21 31 35 17 38	42.6 41.3 39.8 39.6 42.0 37.3 37.9 40.3 Ya 2 2 3 2 1 1 1 1	Ret. 20 17 9 22 19 36 26 46 rds 62 73 99 17 28 60 66 56 rds 37 23 98 69 12 89	Ret. 193 100 87 82 210 228 194 436 TD 1 1 0 0 0 0 0 0 0 0 0 0 0 0 0 0 0 0 0		Avg. 39.3 39.1 38.1 37.9 37.5 34.6 34.5 34.5 4vg. 11.9 9.4 9.3 7.5 6.7 6.7 6.1 3.5 Avg. 21.2 20.1 19.3 19.1 18.4 18.1

TURNOVER MARGIN

Team	Fumble	Turnovers Gained Inter.	Total
Clemson	15	20	35
Maryland	10	20	30
N.C. State	14	16	30
Duke	14	13	27
Georgia Tech	13	12	25
North Carolina	8	10	18
Virginia	9	17	26
Wake Forest	10	14	24

			Turne	overs Lost	
Team	Fumble	Inter.	Total		Difference
Clemson	12	12	24	=	+11
Maryland	9	11	20		+10
N.C. State	19	10	29	=	+ 1
Duke	11	16	27	=	EVEN
Georgia Tech	13	15	28	=	- 3
North Carolina	11	12	23	=	- 5
Virginia	14	18	32	=	- 6
Wake Forest	21	16	37	=	-13



Against All Competition

•	DI I	107		T:	D4-	0
Opponent	Played	Won	Lost	Tied	Pts. 117	Opp. 356
Alabama	14	0	11	0	6	21
Army Auburn	44	11	31	2	356	867
Baylor	1	Ö	1	0	18	24
Bingham	1	1	Ó	Ö	55	0
Boston College	13	7	4	2	262	205
Camp Gordon	4	4	0	0	72	0
Camp Hancock	1	0	1	0	13	66
Camp Sevier	1	1	0	0	65	0
Centre	3	0	3	0	10	63
Charlotte "Y"	7	7	0 5	0	10	120
Citadel Col. of Pacific	33	27	1	0	592	128 21
Colorado	1	0	1	0	21	27
Cumberland	1	Õ	Ó	1	11	11
Davidson	20	11	5	4	239	125
Duke	27	14	12	1	444	419
Duquesne	4	4	0	0	162	53
Elon	1	1	0	0	60	0
Erskine	8	7	1	0	242	19
Florida State	13	3	9	1	161	313
Florida State Fordham	3	0	2	1	35 12	93
Furman	48	34	10	1	1089	12 375
Geo. Washington	5	3	1	1	59	13
Georgia	51	14	34	3	503	893
Georgia Pre-Flight	1	0	1	Ö	6	32
Georgia Tech	47	11	34	2	- 555	996
Guilford	1	1	0	0	122	0
Howard	3	3	0	0	98	0
Jacksonville NAS	1	0	1	0	6	24
Kentucky	9	3	6	0	101	126
Louisiana State	21	12	17	0	100	F 1 1
Maryland Maryville	31	13	17	0	428 35	544
Mercer	7	4	3	0	125	49
Miami (FL)	5	1	4	Ō	28	95
Mississippi	2	0	2	0	7	39
Mississippi State	2	1	0	1	28	14
Missouri	2	2	0	0	58	23
Navy Nebraska	1	1	0	0	15	7
Newberry	6	6	0	0	22 288	15
North Carolina	31	18	12	1	543	531
N.C. State	51	32	18	1	712	553
Notre Dame	2	1	1	0	33	31
Oglethorpe	1	0	1	0	0	12
Ohio State	1	1	0	0	17	15
Oklahoma	2	0	2	0	17	83
Pensacola NAS Pittsburgh	1	0	1	0	/	0
Port Royal	1	1	Ó	0	19	34
Presbyterian	39	32	3	4	1136	139
Rice	7	4	3	0	102	107
Riverside	1	1	0	0	26	0
Sewanee	1	0	1	0	5	11
South Carolina	80	47	30	3	1385	916
Southern Cal. Southwestern	1	1	1	0	0	30
Tennessee	18	5	11	2	33 127	18
Texas A&M	2	0	2	0	15	255 54
Texas Christian	3	2	1	ő	36	21
Tulane	10	4	6	0	146	175
Vanderbilt	4	1	3	0	32	111
Villanova	2	1	1	0	38	14
Virginia Militari	22	22	0	0	615	239
Virginia Military Virginia Tech	12	5	5	2	194	123
Wake Forest	19 48	12 36	6 11	1	297 1062	200
Western Carolina	2	2	0	0	38	573 20
Wofford	12	9	3	ő	229	63
TOTALS	798	433	324	41	13,408	
		100	024	71	10,400	14,416

CLEMSON	l vs. M	AJOR	CON	IFERE	ENCES	
ATLANTIC COAST		CU	CU	1	CU	Орр
	G	Wins	Lost	Tied	Pts	Pts
Duke Georgia Tech	27 47	14 11	12 34	1 2	444	419
Maryland	31	13	17	1	555 428	996 544
North Carolina	31	18	12	1	543	531
N.C. State	51 22	32 22	18	1	712	553
Virginia Wake Forest	48	36	0	1	615 1062	239 573
TOTALS	257	176	104	7	4360	3855
BIG EIGHT						
Colorado	1	0	1	0	21	27
Missouri	2	2	0	0	58	23
Nebraska	1	1	0	0	22	15
Oklahoma	2	0	2	0	17	83
TOTALS	6	3	3	0	118	148
BIG TEN						
Ohio State	1	1	0	0	17	15
PAC-10						
Southern Cal	1	0	1	0	0	30
SOUTHEASTERN						
Alabama	14	3	11	0	117	356
Auburn	44	11	31	2	356	867
Florida	13	3	9	1	161	313
Georgia Kentucky	51 9	14	34 6	3	503 101	893 126
LSU	1	0	1	0	0	7
Mississippi	2	0	2	0	7	39
Mississippi St.	2	1	0	1	28	14
Tennessee	18	5	11	2	127	255
Vanderbilt	158	41	108	9	32 1422	111 2981
TOTALO	130	41	100	9	1422	2901
SOUTHERN						
Citadel	33	27	5	1	592	128
Davidson Furman	20 48	11 34	5 10	4	239 1089	125 375
VMI	12	5	5	2	194	123
Western Carolina	2	2	0	0	38	20
TOTALS	115	79	25	11	2152	771
SOUTHWEST						
Baylor	1	0	1	0	18	24
Rice	7	4	3	0	102	107
Texas A&M	2	0	2	0	15	54
Texas Christian	3	2	1	0	36	21
TOTALS	13	6	7	0	171	206
MAJOR INDEPENDE	NTS	0		0		01
Army Boston College	13	0	4	2	6 262	205
Florida State	3	1	2	0	35	93
Miami (FL)	5	1	4	0	28	95
Navy	1	1	0	0	15	7
Notre Dame	2	1	1	0	33	31
Pittsburgh South Carolina	80	0 47	30	3	3 1385	34 916
Tulane	10	47	6	0	146	175
Virginia Tech	19	12	6	1	297	200
TOTALC				0	0010	4777



TOTALS





WESTERN CAROLINA

September 3 1:00 P.M. Memorial Stadium Clemson, SC

General Information

Stadium: Whitmire (12,000)

First Year of Football: 1931

Press Box Number: 704-227-7171

Turf: AstroTurf

Location: Cullowhee, NC Enrollment: 6,000

President: Dr. H.F. Robinson Colors: Purple and Gold

Conference: Southern Conference
Athletic Director: Bob Waters
Sports Information Director: Stove

Sports Information Director: Steve White

Office Phone: 704-227-7171 Home Phone: 704-293-5785

Asst SID: Steve Surles Home Phone 704-293-9135

SID Mailing Address: WCU Athletic Department, Western Carolina University,

Cullowhee, NC 28723 Head Coach: Bob Waters

Record at School: 81-61-4 (14 years)

Career Record 4-yr Schools: 81-61-4, (14 years)

Football Office Phone: 704-227-7395

Best Time to Contact Coach: Mon-Thur, 9 am - 2 pm

Assistant Coaches: Don Powers, Don Dalton, Mike Hennigan, Don Millwood,

Al DeGraffenreid, Kent Briggs, Steve Hodgin

Lettermen Lost: 14 Lettermen Returning: 31
Starters Lost: 8 Starters Returning: 16

Offensive Formation: Multiple "I" Defensive Formation: Multiple 5-2

Top Graduation Losses: TB Anthony James, QB Ronnie Mixon, FB Mark

Womack, OT Kurt Jolliff, LB Alan Johnson; DT Nathan Williams

Offensive Starters Returning: OB Tim Hill, WR Kristy Kiser, WR Eric Rasheed, OG Charles Stephenson, C Steve Taylor, TE Eddie West

Defensive Starters Returning: DG Mark Buffamoyer, DE Louis Cooper, DB Richard Dukes, DB Tiger Greene, DE Bernard Jones, DT Jim Luther, DB Steve Marshall, LB Ricky Pate

Top Three Rookies: LB Everett Spellman; DL Cedric Hitchcock; QB Kenny Edwards

1982 Statistical Leaders

Rushing	Att	Yds	Avg	TD	Ta	ckles		Tot	TL
Anthony James	176	741	4.2	13	Ala	an Johns	son	115	2
Melvin Dorsey	98	468	4.8	6	Lo	uis Coor	per	109	15
Mark Womack	40	148	3.7	0		rnard Jo		102	12
Ron Edmondson	33	121	3.7	1	Na	than Wi	lliams	86	12
Receiving	Rec	Yds	Avg	TD	Ric	chard Du	ıkes	83	4
Eric Rasheed	38	624	16.4	3	Ma	rk Buffa	moyer	70	6
Kristy Kiser	36	517	14.8	0		eve Mars		59	2
Eddie West	25	284	11.4	0					
Anthony James	22	351	16.0	2					
Passing			Att	Comp	Yds	Pct	TD	Int	
Ronnie Mixon			299	146	2002	.488	6	15	
Juan Portela			18	10	109	.556	1	2	

Series Record vs. Clemson: 0-2 Last Clemson Win: 21-10 in 1982

	1983 Schedule		1982 Results (6-	5)		
Sept. 3	at Clemson	10	at Wake Forest	31	L	
Sept. 17	at Wake Forest	10	TENNESSEE TECH	17	L	
Sept. 24	EAST TENNESSEE	38	MARS HILL	3	W	
Oct. 1	at Marshall	10	at Clemson	21	L	
Oct. 8	at Tennessee Tech	27	at East Tennessee	25	W	
Oct. 15	FURMAN	6	at Furman	12	L	
Oct. 22	WOFFORD	42	MARSHALL	10	W	
Oct. 29	UT-CHATTANOOGA	36	WOFFORD	17	W	
Nov. 5	at The Citadel	20	UT-CHATTANOOGA	0	W	
Nov. 12	GARDNER-WEBB	20	THE CITADEL	24	L	
Nov. 19	APPALACHIAN STATE	26	at Appalachian State	24	W	
			2 12			

Western Carolina Prospectus



Western Carolina coach Bob Waters looks at the upcoming season with guarded optimism due to lack of an experienced quarterback on the depth chart, a lack of depth in some areas, and a difficult early-season schedule. The strengths of the Catamounts will be the skill players on offense, a developing offensive line, a strong defensive front, a talented secondary and a solid kicking game.

Western will open the '83 season without a pair of All-Southern Conference performers in tailback Anthony James and quarterback Ronnie Mixon, but the returning talent is impressive. Leonard Williams and Melvin Dorsey are veteran backs with much playing time while Ron Edmondson and Randy Mosteller were impressive last season as rookies. Western's trademark is the forward pass, and "Mini-Cats" Eric Rasheed (5-8) and Kristy Kiser (5-7) return as starters to continue that tradition of filling the airways.

The defensive front at Western enters the season as possibly the strongest since the school entered the Southern Conference in 1977. End Louis Cooper and Bernard Jones combined for 27 tackles in opponent backfields last season, while Mark Buffamoyer and Jim Luther return as starters in the line.

The kicking game is regarded by many as Western's strongest in many seasons with all-conference Dean Biasucci (17-26 in field goals and 22-24 in extra points) handling the placements and Steve Kornegay (41.0 yard average as a freshman) doing the punting.



DEAN BIASUCCI, PK





September 10 6:00 P.M. Alumni Field Boston, MA

General Information

Location: Chestnut, Hill, Mass.

Enrollment: 8,500

President: Rev. J. Donald Monan, S.J. Press Box Number: 617-969-3838

Colors: Maroon and Gold Conference: Independent Athletic Director: William J. Flynn

Sports Information Direction: Reid P. Oslin Office Phone: 617-969-0100, ext. 3004 Home Phone: 617-826-6661

Asst SID: Paul J. Brazeau Home Phone 617-244-9523

SID Mailing Address: Roberts Center, Boston College, Chestnut Hill, Mass.

02167 Head Coach: Jack Bicknell

Record at Boston College: 13-9-1 (2 years) Career Record 4-yr Schools: 31-44-2, (7 years) Football Office Phone: 617-969-0100, ext. 3010 Best Time to Contact Coach: Mon-Fri, 11 a.m. - 1 p.m.

Assistant Coaches: Pete Carmichael (def. backs); Tom Coughlin (QBs); Orfio Collilouri (def. line); Barry Gallup (Receivers); Mike Godbolt (off. backs); Kevin Lempa (def. ends); Red Kelin (LBs); Mike Maser (off. line)

Lettermen Lost: 21 Starters Lost: 10 Offensive Formation: Multiple

Lettermen Returning: 37 Starters Returning: 14 Defensive Formation: "50"

Stadium: Alumni (32,000)

First Year of Football: 1893

Turf: SuperTurf

Top Graduation Losses: TE Punter Scott Nizolek; C Jack Belcher; WR John Schoen; DT Junior Poles; LB T.J. Fitzpatrick; WS Vic Crawford

Offensive Starters Returning: QB Doug Flutie; TB Troy Stradford; FB Bob

Biestek; RG Glenn Reagan; RT Mark MacDonald, FLK Brian Brennan Defensive Starters Returning: LB Steve DeOssie; LT Rob Swanke; NG Scott

Harrington; RE Paul Shaw; SS Dave Pereira; LC Tony Thruman; RC George Radachowsky

Top Three Rookies: WR Shawn Dombroski, WR Kelvin Martin, DT Jeff Oliver


1982 Statistical Leaders

Rushing	Att	Yds	Avg	TD	Tac	ckles		Tot	TL
Tony Stradford	109	606	5.6	4	Ste	ve DeO	ssie	135	1
Steve Strachan	90	366	4.1	3	T.J	. Fitzpat	trick	122	0
Doug Flutie	90	270	3.0	2	Vic	Crawfo	rd	115	0
Bob Biestek	39	177	4.5	6	Dav	ve Pere	ira	98	3
Receiving	Rec	Yds	Avg	TD	Rus	ss Joyn	er	91	0
Scott Nizolek	39	658	16.8	3	Jur	nior Pole	s	71	0
Paul Zdanek	33	567	17.2	2	Ste	ve Lubi	scher	66	2
Jon Schoen	29	605	20.9	4					
Rich Shrigley	17	269	15.8	0				-	
Passing			Att	Comp	Yds	Pct	TD	Int	
Doug Flutie			347	162	2749	46.7	13	20	
John Loughery			10	9	160	90.0	3	0	

Series Record vs. Clemson: 4-7-2 Last Clemson Win: 34-12 in 1958 Last Boston College Win: 25-14 in 1960 Last BC Win At Clemson: 40-27 in 1949

	1983 Schedule		1982 Results (8	3-3-1)	
Sept. 3	MORGAN STATE	38	Texas A&M	16	W
Sept. 10	CLEMSON	17	Clemson	17	T
Sept. 17	at Rutgers	31	Navy	0	W
Sept. 24	WEST VIRGINIA	17	Temple	7	W
Oct. 1	at Temple	13	West Virginia	20	L
Oct. 8	at Yale	14	Rutgers	13	W
Oct. 29	PENN STATE	32	Army	17	W
Nov. 5	at Army	17	Penn State	52	L
Nov. 12	at Syracuse	34	U Mass	21	W
Nov. 19	HOLY CROSS	20	Syracuse	13	W
Nov. 25	ALABAMA	35	Holy Cross	10	W
		26	Auburn (Tangerine Bowl)	33	L

Boston College Prospectus



An explosive offensive backfield, a battle-tested defense and one of the nation's most challenging schedules are the highlights of the 1983 Boston College football outlook.

"We have the opportunity to be a very good football team in 1983," says thirdyear coach Jack Bicknell. Bicknell, the unanimous choice as District I Coach-ofthe-Year last season, directed the 1982 Eagles to an 8-2-1 regular season record and a berth in the Tangerine Bowl -- Bos-

ton College's first postseason appearance in 40 years.

Bicknell's optimism is well-founded. Heading the list of returning players is one of the premier quarterbacks in the nation - Doug Flutie. Flutie, a 5'10", 175 lbs. junior, passed for a school record 2,749 yards last season and pitched 13 touchdown strikes along the way. He picked up just about every individual honor offered in the region as he helped engineer one of the Eagles' most successful seasons in a generation. After throwing two interceptions in the first half against Clemson last year, Flutie completed 18-35 attempts for the game for 242 yards. The nimble Flutie engineered three scoring drives in the second half and actually had given BC the lead before Clemson came back to tie.

On the defensive side of the ball, senior linebacker Steve DeOssie (6-2, 240 lbs.) is a one-man wrecking crew who will be a strong candidate to joing Flutie on the All-America rosters this season. Playing in only 10 games last year, DeOsssie led the team with 135 tackles -17 of them against Clemson, and 21 more against West Virginia.


The defensive line of the Eagles is a mixture of youth and experience and should be tough against the run, with seniors Rob Swanke (6-2, 255) and Paul Shaw (6-2, 230) returning. Joining DeOssie at linebacker will be senior Ed Von Nessen and a cast of capable replacements. The secondary features three returning starters in Tony Thurman, George Radachowsky and Dave Pereira. Two backups with experience will vie for the fourth spot this fall.

The 1983 Boston College schedule is demanding. National champion Penn State heads up an impressive home schedule that also includes Alabama, Clemson and West Virginia. Traditional Eastern foes Temple, Rutgers, Syracuse, Army, Yale and Holy Cross round out the '83 slate.



STEVE DeOSSIE, LB





September 17 1:00 P.M. **Memorial Stadium** Clemson, SC

General Information

Location: Athens, GA Enrollment: 23.500

President: Dr. Fred C. Davison Colors: Red and Black

Conference: Southeastern Athletic Director: Vince Dooley

Sports Information Director: Claude Felton

Home Phone: 404-769-8288 Office Phone: 404-542-1621

Asst SID: David McGrew Home Phone 404-549-1946 Asst SID: Norm Reilly Home Phone 404-546-6811 SID Mailing Address: PO Box 1472, Athens, GA 30613

Head Coach: Vince Dooley

Record at Georgia: 151-59-6, 18 years Career Record 4-yr Schools: 151-59-6, 18 years

Football Office Phone: 404-542-1307

Best Time to Contact Coach: Mon-Thurs, 11 am - 12 noon

Assistant Coaches: Bill Lewis, George Haffner, Mike Cavan, Alex Gibbs, Ray Goff, Charles Whittemore, Dale Strahm, Steve Greer, Dicky Clark, Bill Hartman (V).

Lettermen Lost: 25 Starters Lost: 11 Offensive Formation: "I"

Lettermen Returning: 37 Starters Returning: 11

Stadium: Sanford (82,122)

First Year of Football: 1892

Press Box Number: 404-542-4091

Turf: Natural Grass

Defensive Formation: "Split 60"

Top Losses: TB Herschel Walker, C Wayne Radloff, TE Norris Brown, T Jimmy Payne, DE Dale Carver, DG Tim Crowe, CB Ronnie Harris

Offensive Starters Returning: QB John Lastinger, OT Jimmy Harper, OT Guy McIntyre, OG Warren Gray, OG James Brown, SE Kevin Harris

Defensive Starters Returning: DT Freddie Gilbert, LB Tommy Thurson, ROV

Terry Hoage, DB Tony Flack, SAF Jeff Sanchez

Top Three Rookies: DL Henry Harris, LB Steve Boswell, OL Jimmy Holton

1982 Statistical Leaders

Rushing	Att	Yds	Avg	TD	Tack	des		Tot TL
Walker	335	1752	5.2	16	Thur	son		134 6
Young	69	390	5.7	3	Hoag	ge		101 11
McCarthy	58	322	5.6	0	Sand	chez		98 0
Norris	49	197	4.0	1	Crov	ve		97 5
Receiving	Rec	Yds	Avg	TD	Carv	er		84 6
Kay	12	175	14.6	2	Gilbe	ert		77 10
K. Harris	10	166	16.6	1	Taylo	or		71 2
Simmons	9	118	13.1	0				
C. Jones	8	86	10.8	0				
Passing			Att	Comp	Yds	Pct	TD	Int
Lastinger			148	62	907	.419	8	9
Williams			7	7 4	71	.571	1	1

Series Record vs. Clemson: 34-14-3 Last Clemson Win: 13-3 in 1981 Last Georgia Win: 13-7 in 1982

Last Georgia Win at Clemson: 41-0 in 1976

1983 Schedule		1982 Results (11	1-1)	
UCLA	13	CLEMSON	7	W
at Clemson	17	BRIGHAM YOUNG	14	W
SOUTH CAROLINA	34	South Carolina	18	W
MISS. STATE	29	Miss. State	22	W
at Ole Miss	33	OLE MISS	10	W
at Vanderbilt	27	VANDERBILT	13	W
KENTUCKY	27	Kentucky	14	W
TEMPLE	34	MEMPHIS STATE	3	W
Florida (Jax)	44	Florida	0	W
AUBURN	19	Auburn	14	W
at Georgia Tech	38	GEORGIA TECH	18	W
	23	Penn State (Sugar Bowl)	27	L
	at Clemson SOUTH CAROLINA MISS. STATE at Ole Miss at Vanderbilt KENTUCKY TEMPLE Florida (Jax) AUBURN	UCLA13at Clemson17SOUTH CAROLINA34MISS. STATE29at Ole Miss33at Vanderbilt27KENTUCKY27TEMPLE34Florida (Jax)44AUBURN19at Georgia Tech38	UCLA at Clemson SOUTH CAROLINA MISS. STATE at Ole Miss at Vanderbilt KENTUCKY TEMPLE Florida (Jax) AUBURN at Georgia Tech 13 CLEMSON 17 BRIGHAM YOUNG 34 South Carolina Miss. State 29 Miss. State 30 OLE MISS 27 VANDERBILT Kentucky 19 Kentucky 19 Auburn 19 Auburn 28 GEORGIA TECH 29 Miss. State 30 OLE MISS 40 VANDERBILT 41 Florida 42 Florida 43 GEORGIA TECH 44 Penn State	UCLA 13 CLEMSON 7 at Clemson 17 BRIGHAM YOUNG 14 SOUTH CAROLINA 34 South Carolina 18 MISS. STATE 29 Miss. State 22 at Ole Miss 33 OLE MISS 10 at Vanderbilt 27 VANDERBILT 13 KENTUCKY 27 Kentucky 14 TEMPLE 34 MEMPHIS STATE 3 Florida (Jax) 44 Florida 0 AUBURN 19 Auburn 14 at Georgia Tech 38 GEORGIA TECH 18 23 Penn State 27

Georgia Prospectus



Georgia's Bulldogs have been the winningest team in America the past three seasons with a 33-3 overall record and 32-1 regular season mark. During that stretch, the Dogs have won three SEC championships, one national championship, been to three consecutive Sugar Bowl games, and finished with national rankings of 1st (1980), 5th (1981), and 4th (1982).


Maintaining that level of success is in serious jeopardy as Vince Dooley looks to

the prospects of 1983. Tops on the list of concerns is the loss of 1982 Heisman Trophy winner Herschel Walker, who is now with the USFL. The Dogs will also have to replace three other key performers on offense and rebuild the heart of the Georgia defense. The other major concern is the status of starting quarterback John Lastinger (6-1, 190, Sr.) who suffered a serious knee injury in the spring game. His rehabilitation will be slow and he's questionable in terms of the early season.

Georgia's offense will have several all-star performers to focus on especially in the offensive line. Five starters return there including tight end Clarence Kay (6-3, 225, Sr.) who Dooley says "is as good as any in the country." OT Guy McIntyre (6-3, 255, Sr.) and OT Jimmy Harper (6-5, 270, Sr.) are both all-star caliber.

The defense lost six regulars; however, returning are four 1982 all star players including All-America roverback Terry Hoage (6-3, 196, Sr.) who led the nation in interceptions last season. Others are All-SEC players safety Jeff Sanchez (6-0, 180, Sr.), linebacker Tommy Thurson (6-2, 215, Sr.), and defensive tackle Freddie Gilbert (6-4, 245, Sr.)

All-SEC Placekicker Kevin Butler returns as a junior after two record-setting seasons to hold down the PAT and field goal chores.



TERRY HOAGE, ROV





September 24 1:00 P.M. Memorial Stadium Clemson, SC

General Information

Location: Atlanta, GA

Enrollment: 11,200
President: Dr. Joseph Pettit, Jr.

Colors: Old Gold, Black & White Conference: Atlantic Coast Athletic Director: Homer Rice

Sports Information Director: Mike Finn
Office Phone: 404-894-5445

Office Phone: 404-894-5445 Home Phone: 404-938-9910

Asst SID: Chicken Yates Home Phone 404-876-3101

Asst SID: Mike Stamus Home Phone TBA

SID Mailing Address: Georgia Tech Athletic Association, Inc. Atlanta, GA 30332

Head Coach: Bill Curry

Record at School: 8-24-1 (3 Years)

Career Record 4-yr Schools: 8-24-1 (3 Years)
Football Office Phone: 404-894-5419

Best Time to Contact Coach: Mon-Fri, 11 am - 12 noon

Assistant Coaches: Keith Colson (wide receivers); Dan Dorazio (off. line); John Guy, (linebackers); Rick Lantz, (def. coordinator); Mac McWhorter (off. line); Larry New (def. line); Dwain Painter (off. coordinator); Rip Scherer (running backs); Rick Smith (def. backs)

Lettermen Lost: 26 Starters Lost: 8

Lettermen Returning: 47
Starters Returning: 16
Defensive Formation: "50"

Stadium: Grand Field (58, 121)

First Year of Football: 1892

Press Box Number: 404-894-5445

Turf: AstroTurf

Offensive Formation: "I", multiple Defensive Formation: "50"

Top Graduation Losses: QB Jim Bob Taylor, OT David Lutz, OT Ellis Gardner,

CB Ted Thurson, SS Sammy Brown

Offensive Starters Returning: SE Mike Harrington, SE Darrell Norton, TE Ken Whisenhunt, OT Derek Gwinn, C Dean Waters, FB Ronny Cone, TB Robert Lavette, FL Jeff Keisler, PK Ron Rice

Defensive Starters Returning: OLB Pat Swilling, OLB Dante Jones, DE Bobby Hodge, NG Donnie Chisholm, ILB Rob Horton, DB Jack Westbrook, DB Mike Travis, P Ron Rice

Top Three Rookies: QB Clint Covington, DB Anthony Harrison, NG David Pasanella

1982 Statistical Leaders

Rushing	Att	Yds	Avg	TD	Ta	ckles		Tot	TL
Robert Lavette	280	1208	4.3	19	Sa	mmy Br	own	113	4
Eddie Fortier	79	353	4.5	2	Ro	b Horton	n	101	1
Cleve Pounds	42	234	5.6	1	Du	ane Wo	od	94	1
Keith Glanton	31	149	4.8	1	Ro	bert Jar	acz	83	8
Receiving	Rec	Yds	Avg	TD	Da	nte Jone	es	82	5
Robert Lavette	25	286	11.7	0	Te	d Thurso	on	76	0
Eddie Fortier	24	196	8.2	0	Во	bby Hod	lge	75	10
Gary Wilkins	19	232	12.2	0			-		
Ken Whisenhunt	15	208	13.9	0					
Passing			Att	Comp	Yds	Pct	TD	Int	
Jim Bob Taylor			232	135	1839	58.2	3	12	
Stu Rogers			30	12	123	40.0	0	3	

Series Record vs. Clemson: 34-11-2 Last Clemson Win: 31-14 in 1977 Last Georgia Tech Win: 33-28 in 1975 Last Georgia Tech Win at Clemson: Never

	1983 Schedule		1982 Results	(6-5)	
Sept. 10	at Alabama	7	ALABAMA	45	L
Sept. 17	FURMAN	36	THE CITADEL	7	W
Sept. 24	at Clemson	24	at Memphis State	20	W
Oct. 1	NORTH CAROLINA	0	at North Carolina	41	L
Oct. 8	at N.C. State	19	at Tulane	13	W
Oct. 15	AUBURN	0	at Auburn	24	L
Oct. 22	at Tennessee	31	TENNESSEE	21	W
Oct. 29	at Duke	21	DUKE	38	L
Nov. 3	VIRGINIA	38	VIRGINIA	32	W
Nov. 12	WAKE FOREST	45	at Wake Forest	7	W
Nov. 26	GEORGIA	18	at Georgia	38	L

Georgia Tech Prospectus



Bill Curry

Despite the presence of quite a few familiar faces, Georgia Tech football takes on a different look this fall. For the first time in almost two decades, Georgia Tech will cease to be an independent in football. Tech becomes eligible for the ACC title and no one could be happier than fourth-year coach Bill Curry. "For the first time in a long time, we are part of a conference," said Curry, whose team posted a turn-around 6-5 mark last fall. "We have a chance to be champions of

something and I expect us to compete for the championship of the ACC this year."

Offensively, Tech will employ a balanced attack which revolves around the I-formation. The key area appears to be the line, where some young, untested players will have to come through. A pair of 1982 starters, seniors Derek Gwinn and Dean Waters are the cornerstones of the rebuilt line at left tackle and center, respectively.

Whomever does the blocking, they won't have to generate too much room in opposing defenses because Robert Lavette, one of the premier runners in the country, doesn't need much daylight to operate.

Lavette utilized his 4.5 40-yard dash speed last fall to lead the ACC in rushing (1,208 yards), all-purpose running (1,570 yards), scoring (10.4 points a game), and touchdowns (19). The latter mark was a school record while his scoring average was the second-best figure in the nation. A bonafide All-America candidate, Curry believes his junior tailback is potential Heisman Trophy material. Lavette's two-year totals of 2,074 rushing yards, 3,132 all-purpose yards and 156 points rank him first nationwide among returning juniors in all three categories. Among all returning players, Lavette rates fourth in career rushing, second in career scoring and second in all-purpose running.


Defensively, Tech should show considerable improvement, especially against the run. Three starters return at linebacker headed by senior Rob Horton, who is the leading returning tackler with 100 hits last fall. Joining Horton will be sophomore Ted Roof, who was named to a freshman All-America team while playing as a reserve last year. Sophomore Pat Swilling and junior Dante Jones return to man the outside linebacking posts.

In the secondary, Jack Westbrook, who led the ACC in punt returns, will be at strong safety, and Mike Travis, another returning starter, will see action at free safety or one of the corners.



ROBERT LAVETTE





October 8 1:00 P.M. Memorial Stadium Clemson, SC

General Information

Location: Charlottesville, Virginia

Enrollment: 16,464

President: Frank L. Hereford, Jr. Colors: Orange and Blue

Conference: Atlantic Coast
Athletic Director: Dick Schultz
Sports Information Director: Richard Murray

Office Phone: 804-924-3011, 3205

Home Phone: TBA

Asst SID: Doyle Smith Home Phone 804-295-0739

SID Mailing Address: PO Box 3785, Charlottesville, VA 22903

Head Coach: George Welsh Record at Virginia: 2-9-0 (First year)

Career Record 4-yr Schools: 57-55-1 (11 years)
Football Office Phone: 804-924-3063; 924-3256
Best Time to Contact Coach: Mon-Thur, 11 am - 12 noon

Assistant Coaches: Nick Gasparato (Offensive Tackles); Ken Mack (Offensive Backs); Art Markos (Defensive Line); Tom O'Brien (Offensive Guards); Bob Petchel (Wide Receivers); Tom Sherman (Quarterbacks); Frank Spaziani (Defensive Secondary); Tony Whittlesey (Linebackers);

Ed Henry (Defensive Ends)

Lettermen Lost: 28 Starters Lost: 6

Offensive Formation: Multiple I, Wing T Lettermen Returning: 36 L Starters Returning: 16

Stadium: Scott (42,000)

First Year of Football: 1888

Press Box Number: 804-296-5910

Turf: AstroTurf

Defensive Formation: Basic 5-2

Top Graduation Losses: FS Pat Chester, TE Kevin Riccio, FLK Henry Johnson, C Grant Scott, OT Dave Sullivan, OG Joe Gulaskey, QB Gordie Whitehead

Offensive Starters Returning: QB Wayne Schuchts, RB Antonio Rice, FB Eric Fears, TE Billy Griggs; SE Billy Smith

Defensive Starters Returning: DB Will Frazier, SS Rich Riccardi, SS Bart Farinholt, LB Charles McDaniel, LB Russ Swan, DE Steve Morse, NG Scott Matteson, LT Ron Mattes, RT Tom Kilgannon, P Jeff Walker

Top Three Rookies: CB Ray Daly, QB Kevin Ferguson, QB Don Majkowski

1982 Statistical Leaders

Rushing	Att	Yds	Avg	TD	Tac	ckles		7	Tot	TL
Antonio Rice	196	764	3.9		Ch	arles Mo	Daniel		09	10000
Quentin Walker	82	449	5.5	3		ss Swar			91	
Barry Word	43	226	5.5	2		Cheste			79	
Derek Jenkins	36	171	4.8	0		eve Mors			73	
Receiving	Rec	Yds	Avg	TD		Reynold			58	
Henry Johnson	21	377	18.0			h Ricca			57	
Kevin Riccio	20	283	14.2	3		ris McM			54	
Nick Merrick	19	418	22.0	3					•	•
Billy Smith	17	288	16.9	0						
Passing			Att	Comp	Yds	Pct	TD	Int		
Wayne Schuchts			176	72	1243	.409	6	13		
Gordie Whitehead			53	24	299	.453	2	3		

Series Record vs. Clemson: 0-22 Last Clemson Win: 48-0 in 1982 Last Virginia Win: None

Last Virginia Win at Clemson: None

	1983 Schedule		1982 Results (2	(-9)	
Sept. 3	DUKE	16	at Navy	20	L
Sept. 10	NAVY	17	JAMES MADISON	21	L
Sept. 17	JAMES MADISON	17	at Duke	51	L
Sept. 24	at N.C. State	13	N.C. STATE	16	L
Oct. 1	at Maryland	0	CLEMSON	48	L
Oct. 8	at Clemson	34	WAKE FOREST	27	W
Oct. 15	VMI	37	VMI	6	W
Oct. 22	at Wake Forest	32	at Georgia Tech	38	L
Nov. 5	at Georgia Tech	14	at UNC	27	L
Nov. 12	NORTH CAROLINA	14	MARYLAND	45	Ĺ
Nov. 19	VIRGINIA TECH	14	at Virginia Tech	21	L

Virginia Prospectus



Head coach George Welsh and his staff enter the 1983 season with far fewer question marks than existed a year ago, as Virginia hopes to improve upon the 2-9 record posted in 1982.

During the disappointing campaign last fall, Welsh's charges lost five games by a touchdown or less, including a three-point loss to N.C. State (16-13), and four-point defeats at the hands of Navy (20-16) and James Madison (21-17). One of Welsh's goals this season, aside from general


team improvement, is achieving a winning record, something only two Virginia teams (1968, 1979) have been able to accomplish since 1952.

First-year tailback Antonio Rice rushed for 764 yards and six touchdowns to finish as the runner-up to Michael Ramseur for the ACC's Rookie-of-the-Year honor. During the latter part of October, Rice was the leading freshman rusher in the nation at the NCAA Division I-A level, and he ended a stellar season as UVa's leading rusher, averaging 69.5 yards per game.

Third-year man Wayne Schuchts who sat out the 1980 season after transferring to UVa from Colgate, came on in the fourth game of the year to win the starting quarterback job, only to suffer a broken rib in the third quarter of the win over VMI. Still, Schuchts' statistical performance – 76-of-176 for 1,243 yards and six touchdowns – is the eighth best year ever for a UVa quarterback, based on passing yardage, and his 320 yards passing against Wake Forest is an all-time single-game UVa mark.

With the return of these two, along with fellow Roanoke *Times* All-State selection Jeff Walker, Charles McDaniel and Jim Dombrowski, experience will be a plus for the Cavs in 1983.

Look for the new crop of first-year men to contribute to the Cavaliers' rising fortunes in 1983, also. "On paper, we had a good recruiting year," comments Welsh. "We got two of the three things I thought were really crucial for us. We recruited three quarterback prospects; all three of them would have a chance to play for us early here. We had about a dozen or so linemen, which we really needed badly.



WAYNE SCHUCHTS, QB



DUKE

October 15 1:30 P.M. Wade Stadium Durham, NC

General Information

Location: Durham, NC Enrollment: 5,700 undergrads President: Terry Sanford

Stadium: Wallace Wade (33,941) Turf: Green Grass

Press Box Number: 919-684-2633 First Year of Football: 1888

Colors: Blue and White Conference: Atlantic Coast Athletic Director: Tom Butters

Sports Information Director: Tom Mickle Office Phone: 919-684-2633 Home Phone: 919-489-5275

Asst SID: Johnny Moore Home Phone 919-471-8830

SID Mailing Address: 306 Finch-Yeager Bldg., Duke University,

Durham, NC 27706 Head Coach: Steve Sloan Record at School: First Season

Career Record 4-yr Schools: 55-55-3 (10 Years)

Football Office Phone: 919-684-2635

Best Time to Contact Coach: Mon-Thur, 10 am - 12 noon

Assistant Coaches: Richard Bell, John Cropp, Tommy Bowden, Miles Aldridge, Rich Como, Monty Crook, Ron McCrone, Rod Broadway, Tommy

Limbaugh

Lettermen Lost: 14 Starters Lost: 8 Offensive Formation: multiple set

Lettermen Returning: 52 Starters Returning: 16 **Defensive Formation: 5-2**

Top Losses: WR Chris Castor, FB Greg Boone, TE Carl Franks, OT Robert

Oxendine, LB Emmett Tilley

Offensive Starters Returning: QB Ben Bennett, C Philip Ebinger, TB Mike

Grayson, WR Mark Militello, OG Ted Million

Defensive Starters Returning: DE Greg Blackwell, DT Bill Smith, NG Reggie Andrews, LB Ralph Alderman, DE Glen Barner, CB Johnny Hill, SS Bill Obremskey, WS Joby Branion, CB Darrell Deaton

Top Three Rookies: OL Craig Owens, TB Mike Peacock, DB John White

1982 Statistical Leaders

Rushing	Att	Yds	Avg	TD	Ta	ckles		Tot	TL
Mike Grayson	136	693	5.1	5	En	nmett Til	ley	116	2
Greg Boone	78	434	5.6	2		alph Alde		81	4
Joel Blunk	98	367	3.7	7	Jo	hnny Hil	1	66	4
Mike Atkinson	35	171	4.9	0	Gr	eg Black	well	54	0
Receiving	Rec	Yds	Avg	TD		by Brani		49	1
Mark Militello	52	725	13.9	2		ris Aren		46	6
Carl Franks	49	446	9.1	3		en Barne		44	0
Chris Castor	46	952	20.7	13					
Mike Grayson	40	372	9.3	0				-	
Passing			Att	Comp	Yds	Pct	TD	Int	
Ben Bennett			374	236	3033	63.1	20	12	
Brent Clinkscale			21	15	192	71.4	0	2	

Series Record vs. Clemson: 12-14-1 Last Clemson Win: 49-14 in 1982 Last Duke Win: 34-17 in 1980

Last Duke Win at Clemson: 34-17 in 1980

	1983 Schedule		1982 Results (6-	-5)		
Sept. 3	at Virginia	25	Tennessee	24	W	
Sept. 10	at Indiana	30	South Carolina	17	W	
Sept. 17	SOUTH CAROLINA	51	VIRGINIA	17	W	
Oct. 1	MIAMI (Fla)	21	NAVY	27	L	
Oct. 8	at Virginia Tech	21	VIRGINIA TECH	22	L	
Oct. 15	CLEMSON	14	Clemson	49	L	
Oct. 22	at Maryland	22	Maryland	49	L	
Oct. 29	GEORGIA TECH	38	Georgia Tech	21	W	
Nov. 5	at Wake Forest	46	WAKE FOREST	26	W	
Nov. 12	N.C. STATE	16	N.C. State	21	L	
Nov. 19	at North Carolina	23	NORTH CAROLINA	17	W	

Duke Prospectus



The 1983 Blue Devils return 52 lettermen and 16 starters from a team that finished 6-5 in 1982, thus achieving the school's first back-to-back winning seasons since 1970 and 1971. However, all is not rosy in the Duke camp - a closer look reveals some major losses among departed starters.

The Atlantic Coast Conference Playerof-the-Year as selected by the ACSWA, Chris Castor, is gone as are two of the best offensive tackles in the ACC, Tim

Bumgarner and All-ACC performer Robert Oxendine. Fullback Greg Boone, who was nominated for the Jacobs Blocking Trophy, and the school's all-time leading receiver among tight ends, Carl Franks, have also departed. Defensively, the main loss is All-ACC linebacker Emmett Tilley.

First-year Duke coach Steve Sloan will welcome back a number of talented players for the fall campaign. Leading the returnees is All-ACC and 1982 Associated Press ACC Player-of-the-Year Ben Bennett. Bennett, who has been chosen as nearly everyone's preseason All-America choice, is the all-time leading passer in the Atlantic Coast Conference and needs only 3,009 yards to become the all-time leading passer in NCAA history. He will be joined by another bona fide All-America candidate, 1982 All-ACC center Philip Ebinger. Beyond those two, the Blue Devils will be depending heavily on tailback Mike Grayson who has led Duke in rushing the past two years, and wide receiver Mark Militello who led the ACC in receiving last year with 52 catches.

On defense, the Blue Devils return their second leading tackler from last year, linebacker Ralph Alderman, along with cornerback Johnny Hill, who intercepted four passes last season, and top-notch defensive lineman Bill Smith.

The kicking game will be handled by Ken Harper and John Tolish. Tolish averaged 41.3 yards per punt last year while scoring 53 points, hitting on 26 of 27 extra points.



BEN BENNETT, QB





October 22 1:00 P.M. Memorial Stadium Clemson, SC

General Information

Stadium: Carter-Finley (45,600)

Press Box Number: 919-737-3393

Turf: Natural Grass

Location: Raleigh, NC Enrollment: 22,795

Chancellor: Dr. Bruce R. Poulton

Colors: Red and White
Conference: Atlantic Coast
Athletic Director: Willis R. Casey
Sports Information Director: Ed Seaman
Office Phone: 919-737-2102

Home Phone: 919-737-2102
Home Phone: 919-829-9186

Asst SID: Mark Bockelman Home Phone TBA

SID Mailing Address: Case Athletics Center, P.O. Box 5187,

Raleigh, NC 27650 Head Coach: Tom Reed Record at School: 0-0

Career Record 4-yr Schools: 34-19-2 (5 Years)

Football Office Phone: 919-737-2114

Best Time to Contact Coach: Mon-Fri, 11 am - 12 noon

Assistant Coaches: Tom Batta, Dana Bible, Jim Bollman, Jack Glowik, Tom

Landsittel, Rich Rachel, Johnny Rodgers, Tyrone Willingham
Lettermen Lost: 23
Lettermen Returning: 47
Starters Lost: 10
Starters Returning: 14
Offensive Formation: I-Formation
Defensive Formation: "50"

Top Losses: OT Doug Howard, OG Earnest Butler, C Jeff Nyce, QB Tol Avery, FB Andre Marks, FL Ken Jenkins, DT David Shelton, DB Dee Dee Hoggard, DB Eric Williams, DB Perry Williams

Offensive Starters Returning: TE Tim Foster, T Joe Milinichik, G A.V.

Richards, TB Joe McIntosh, FL Ricky Wall

Defensive Starters Returning: OLB Frank Bush, T Tod Blackwell, MG Mitch Rushing, ILB Andy Hendel, OLB Vaugham Johnson, DB Don Wilson, OLB Darryl Harris

Top Three Rookies: QB Bob Guidice, DB Moe Ruffin, ILB Pat Teague

1982 Statistical Leaders


Rushing	Att	Yds	Avg	TD	Tac	kles		Tot
Joe McIntosh	183	780	4.3	6	Vai	ughan J	ohnson	167
Mike Miller	89	450	5.1	5		dy Hend		161
Larmount Lawson	53	237	4.4	1	Do	Wilson)	103
Andre Marks	58	219	3.8	3	Fra	nk Bush	1	92
Receiving	Rec	Yds	Avg	TD	Dav	vid Shelf	ton	89
Ricky Wall	23	412	17.9	4	Dar	ryl Harr	is	76
Tim Foster	19	240	12.6	0		d Black		65
Andre Marks	19	27	1.4	0				
Ken Jenkins	18	289	16.1	0				
Passing			Att	Comp	Yds	Pct	TD	Int
Tol Avery			224	126	1396	56.2	8	9
Ron Laraway			31	13	138	41.9	0	1

Series Record vs. Clemson: 18-32-1 Last Clemson Win: 38-29 in 1982 Last N.C. State Win: 24-20 in 1980

Last N.C. State Win at Clemson: 16-13 in 1979

	1983 Schedule		1982 Results (6-	5)	
Sept. 10	EAST CAROLINA	26	FURMAN	0	W
Sept. 17	THE CITADEL	33	EAST CAROLINA	26	W
Sept. 24	VIRGINIA	30	WAKE FOREST	0	W
Oct. 1	at Wake Forest	6	at Maryland	23	L
Oct. 8	GEORGIA TECH	16	at Virginia	13	W
Oct. 15	NORTH CAROLINA	9	at North Carolina	41	L
Oct. 22	at Clemson	29	CLEMSON	38	L
Oct. 29	at South Carolina	33	SOUTH CAROLINA	3	W
Nov. 5	APPALACHIAN STATE	0	at Penn State	54	L
Nov. 12	at Duke	21	DUKE	16	W
Nov. 19	MARYLAND	3	at Miami (FL)	41	L

N.C. State Prospectus



Coach Tom Reed, who comes to N.C. State from the cradle of college coaches, Miami of Ohio, faces a rebuilding job in his first season with the Wolfpack. Reed must find replacement for three departed offensive linemen, including two-year starter Jeff Nyce at center, and quarterback Tol Avery.

Clemson fans remember Avery because he hit 22 of 33 passes against Clemson a year ago as N.C. State scored the most points against Clemson in the

last two seasons, 28. Avery is gone, but most of his receivers are back and the top running back, Joe McIntosh, who has always played well against Clemson.


One major bright spot on the offensive side, however, is that McIntosh will be returning for his junior season. McIntosh has carried over 2,000 yards in his brief career and was ACC Rookie-of-the-Year in 1981. McIntosh averaged 4.3 yards a carry last season, and he is a threat any time he touches the ball due to his 4.6 speed in the 40. Quarterback Ron Laraway, who saw a good bit of game action last year, will assume the starting signal-caller's spot and has some capable receivers in TE Tim Foster and FL Ricky Wall.

The Wolfpack's top two hit men, linebackers Vaughan Johnson (167 total tackles) and Andy Hendel (161 tackles including 15 against Clemson last season) both return to anchor the defense. N.C. State will also count on the line play of seniors Mitch Rushing at middle guard and Todd Blackwell at one of the tackle positions.

The secondary is somewhat suspect, as starters Dee Dee Hoggard, Eric Williams and Perry Williams have all graduated. Reed will have to build a secondary around senior Don Wilson, who was the leading tackler among the defensive backs and third-leading tackler on the team.

The Wolfpack started a pair of freshmen kickers last season in Mike Cofer (placements) and Marty Martinussen (punts) and they did a more than adequate job. Cofer kicked a 43-yard field goal against Clemson last year, so the N.C. State kicking chores are in good hands.

State faces a relatively easy schedule, so Reed's rebuilding effort may go along better than planned, but he has to find consistency at quarterback and the secondary must grow up in a hurry.



JOE McINTOSH, TB



WAKE FOREST

October 29 1:00 P.M. **Memorial Stadium** Clemson, SC

General Information

Location: Winston-Salem, NC

Enrollment: 4,800

President: Dr. James R. Scales

Colors: Old Gold and Black Conference: Atlantic Coast

Athletic Director: Dr. Gene Hooks

Sports Information Director: Phil Warshauer

Office Phone: 919-761-5640 Home Phone: 919-724-6579

Asst SID: Barbara Dery Home Phone 919-765-0305

Asst SID: Bert Woodard Home Phone: TBA

SID Mailing Address: PO Box 7426, Reynolds Station,

Winston-Salem, NC 27109 Head Coach: Al Groh (Virginia '67) Record at School: 7-15 (2 years)

Career Record 4-yr Schools: 7-15 (2 years) Football Office Phone: 919-761-5631 Best Time to Contact Coach: Mon-Fri 12-2 pm

Assistant Coaches: Dennis Haglan, Jack Henry, Bernie Menapace, Bob Pruett, Charlie Rizzo, James Royster, Bill Urbanik, Peter Watson, Ed

Zaunbrecher Lettermen Lost: 14 Starters Lost: 8

Lettermen Returning: 37 Starters Returning: 16 **Defensive Formation:** 5-2

Stadium: Groves (31,500)

First Year of Football: 1888

Turf: Natural Grass

Top Losses: Phil Denfeld, Tommy Gregg, Steve Hammond, Eddie Green,

Henderson Threatt

Offensive Formation: Pro Set

Offensive Starters Returning: QB Gary Schofield, TB Michael Ramseur, FB Dan Dougherty, FL Tim Ryan, SE David Richmond, OG Danny Martin, OT Bobby Morrison, C Michael Nesselt, OG Ken McAllister

Defensive Starters Returning: LF Tony Coates, LB Malcolm Hairston, R Danny Rocco, OLB Pierre Brown, CB Ronnie Burgess, DE Bruce Mark, DE Tim Salley

Top Three Rookies: James Brim, Carl Nesbit, Dave Nolan

1982 Statistical Leaders

Rushing	Att	Yds	Avg	TD	Ta	ckles		Tot	TL	
Michael Ramseur	245	966	3.9	8	Ste	eve Ham	nmond	118	0	
Orman Clemons	73	269	3.7	3	Ma	Icolm H	airston	80	2	
Dan Dougherty	42	146	3.5	1	Joh	nn Piedr	nonte	79	5	
David Chambers	8	29	3.6	0	Ro	nnie Bu	rgess	72	0	
Receiving	Rec	Yds	Avg	TD		nny Roc		67	5	
Phil Denfeld	42	424	10.1	3	Pie	rre Brov	vn	67	3	
Tommy Gregg	34	406	11.9	0	Tor	ny Coate	es	65	4	
Dan Dougherty	29	196	6.8	2				- CHEST		
Passing			Att	Comp	Yds	Pct	TD	Int		
Gary Schofield			376	212	2380	.564	10	15		
Leo Leitner			25	10	77	.400	1	1		

Series Record vs. Clemson: 11-36-1 Last Clemson Win: 21-17 in 1982 Last Wake Forest Win: 20-14 in 1976

Last Wake Forest Win at Clemson: 17-13 in 1961

	1983 Schedule		1982 Results (3	3-8)	
Sept. 3	APPALACHIAN STATE	31	Western Carolina	10	W
Sept. 10	at Virginia Tech	10	Auburn	28	L
Sept. 17	WESTERN CAROLINA	0	N.C. State	30	L
Sept. 24	at Richmond	31	Appalachian State	22	W
Oct. 1	N.C. STATE	13	Virginia Tech	10	W
Oct. 8	at North Carolina	7	North Carolina	24	L
Oct. 15	MARYLAND	31	Maryland	52	L
Oct. 22	VIRGINIA	27	Virginia	34	L
Oct. 29	at Clemson	26	Duke	46	L
Nov. 5	DUKE	7	Georgia Tech	45	L
Nov. 12	at Georgia Tech	17	Clemson	21	L

Wake Forest Prospectus



With sixteen starters returning from last year's squad and an experienced senior class, Deacon Head Coach Al Groh is optimistic about the 1983 season. After finishing a year ago with a 3-8 record Groh feels his Wake Forest squad has benefitted from the additional year of experience.

The most experienced of the team's units is the offense which returns nine starters from a year ago. One of the strongest parts of the team will be the of-

fensive line where senior guard Danny Martin anchors a line which should be much improved over a year ago. Martin, an All-ACC candidate, will be joined by returning starters Ken McAllister (G), Michael Nesselt (C), and Bobby Morrison (T) to give the Deacon offense the ability to run or pass with effectiveness.

The key to the Deacon passing game lies in the arm of senior Gary Schofield, one of the most prolific passers in Atlantic Coast Conference history. All-ACC split end Tim Ryan has been moved to flanker while Chip Richmond will be the other starting split end. Kevin Wieczorek will replace two time All-ACC tight end Phil Denfeld.


Another bright spot in the Deacon offense is the return of a group of talented young running backs led by ACC Rookie-of-the-Year Michael Ramseur. Ramseur will be joined by senior fullback Dan Dougherty as well as sophomore Topper Clemons and freshman Ira McKeller.

The defense should be led by linebacker Malcolm Hairston and strong safety Danny Rocco. Hairston should be improved with a year of experience at linebacker under his belt while Rocco returns for what should be an outstanding senior season.

The play of the defensive line should be improved with veterans Tim Salley, Bruce Mark, Michael Hodgson, and Tony Coates returning. The linebacking corp should also be improved with Steve Litaker joining Hairston as David Phiel and Todd Landis return as the leading candidates at outside linebacker.

The secondary will have several new faces to go along with returning starters Danny Rocco and Ronnie Burgess, who has been shifted to cornerback from free safety.

Sophomore Rory Holt, who saw action as a starter at the end of last season is expected to start at the other cornerback while sophomore Reggie McCummings, a wide receiver as a freshman, is the leading candidate for the starting free safety spot.



GARY SCHOFIELD, QB



NORTH CAROLINA

November 5 1:00 P.M. Kenan Stadium Chapel Hill, NC

General Information

Turf: Grass

Location: Chapel Hill NC Enrollment: 21,465 Chancellor: Chris Fordham Colors: Carolina Blue and White

Press Box Number: 919-966-2530 First Year of Football: 1888

Stadium: Kenan Memorial (49,500)

Conference: Atlantic Coast
Athletic Director: John Swofford
Sports Information Director: Rick Brewer
Office Phone: 919-962-2123

Home Phone: 919-929-2721

Asst SID: Dave Lohse Home Phone 919-967-7272

Asst SID: Monty Woods Home Phone 919-929-6182

SID Mailing Address: PO Box 2126, Chapel Hill, NC 27514

Head Coach: Dick Crum

Record at School: 42-16-1 (5 Years)

Career Record 4-yr Schools: 76-26-2 (9 Years) Football Office Phone: 919-966-2575

Best Time to Contact Coach: Tues p.m., Wed a.m.

Assistant Coaches: Bobby Cale, Bobby Elliott, Dale Evans, Mel Foels, Denny

Marcin, John Matsko, Chuck Priefer, Randy Walker

Lettermen Lost: 19
Starters Lost: 10
Offensive Formation: Multiple-I

Top Leases: OC David Dresheles Dresheles

Top Losses: OG David Drechsler, OG Ron Spruill, TB Kelvin Bryant, QB Rod Elkins, WR Victor Harrison, OLB Mike Wilcher, LB Chris Ward, DB Greg Poole

Offensive Starters Returning: OT Brian Blados, OT Joe Conwell, QB Scott Stankavage, FB Eddie Colson, TE Arnold Franklin, SE Earl Winfield, TB Tyrone Anthony

Defensive Starters Returning: DT William Fuller, OLB Aaron Jackson, LB Bill Sheppard, DB Walter Black, DB Steve Hendrickson, DB Willie Harris Top Three Rookies: RB Harris Barton, DT Mike Johnson, NG Dennis Barron

1982 Statistical Leaders


Rushing	Att	Yds	Avg	TD	Ta	cklers		Tot	TL
Kelvin Bryant	228	1064	4.7	3	Ch	ris Ward	1	134	5
Tyrone Anthony	118	697	5.9	6	Bill	Sheppa	ard	78	5
Ethan Horton	126	576	4.6	7		lie Harri		70	7
Eddie Colson	49	255	5.2	0	Mik	e Wilch	er	68	9
Receiving	Rec	Yds	Avg	TD	Wil	liam Ful	ller	59	13
Victor Harrison	30	489	16.3	3	Jac	k Parry		58	8
Mark Smith	27	479	17.7	5		ry Jame		45	0
Kelvin Bryant	24	249	10.4	4		,			
Ethan Horton	12	156	13.0	2					
Passing			Att	Comp	Yds	Pct	TD	Int	
Scott Stankavage			158	78	1124	.494	11	8	
Rod Elkins			98	54	711	.551	5	3	

Series Record vs Clemson: 18-12-1 Last Clemson Win: 16-13 in 1982 Last UNC Win: 24-19 in 1980

Last UNC Win at Clemson: 24-19 in 1980

	1983 Schedule		1982 Results	(8-4)	
Sept. 3	at South Carolina	6	Pittsburgh	7	L
Sept. 10	MEMPHIS STATE	34	Vanderbilt	10	W
Sept. 17	MIAMI OF OHIO	62	Army	8	W
Sept. 24	WILLIAM & MARY	41	Georgia Tech	0	W
Oct. 1	at Georgia Tech	24	Wake Forest	7	W
Oct. 8	WAKE FOREST	41	N.C. State	9	W
Oct. 15	at N.C. State	24	Maryland	31	1
Oct. 29	at Maryland	13	Clemson	16	i
Nov. 5	CLEMSON	27	Virginia	14	W
Nov. 12	at Virginia	17	Duke	24	L
Nov. 19	DUKE	33	Bowling Green	14	W
		26	Texas (Sun Bowl)	10	W

North Carolina Prospectus



Despite major losses in the offensive front, North Carolina could again challenge for the Atlantic Coast Conference championship this fall. The Tar Heels were 8-4 last year, finishing 13th and 18th in the wire service polls. However, several key players are gone from that team, including All-America guard David Drechsler, All-ACC guard Ron Spruill, Kelvin tailback Bryant, All-ACC linebacker Chris Ward and All-ACC outside linebacker Mike Wilcher.

Still, Coach Dick Crum has the nucleus remaining to field another strong team. Heading the list of returnees for Carolina is All-America defensive tackle William Fuller, a finalist for the Outland Trophy last fall. Other top all-star candidates for the Tar Heels are offensive tackle Brian Blados, place-kicker Brooks Barwick, strong safety Willie Harris, tailback Tyrone Anthony, tailback Ethan Horton and tight end Arnold Franklin. Carolina set a school total offense record last season and the offense again has fine potential if replacements can be found for Drechlser, Spruill and center Steve McGrew.

Scott Stankavage is a capable quarterback and Eddie Colson is a top-flight fullback. The tailback spot is in good hands with Anthony and Horton replacing Bryant. Although three of last year's front five are missing on defense, that unit should again be a solid one. The kicking game figures to be a strong point with the return of punter David Lowe, kickoff man Rob Rogers and Barwick, who made 20 of 23 field goals last season.



TYRONE ANTHONY, TB





November 12 1:00 P.M. **Memorial Stadium** Clemson, SC

General Information

Location: College Park, Maryland

Enrollment: 29,564

President: Dr. John S. Toll

Colors: Red & White, Black and Gold Conference: Atlantic Coast

Athletic Director: Richard "Dick" Dull Sports Information Director: Jack Zane Office Phone: 301-454-2123 Home Phone: 301-322-3295

Asst SID: Patti Flynn Home Phone 301-384-9868 Asst SID: Steve Whelton Home Phone 301-864-6747

SID Mailing Address: P.O. Box 295, College Park, Maryland 20740

Head Coach: Robert J. "Bobby" Ross Record at Maryland: 8-4 (1 Year)

Career Record 4-yr Schools: 32-35 (6 Years) Football Office Phone: 301-454-2125

Best Time to Contact Coach: Wed-Thur, 12 noon - 2 pm

Assistant Coaches: Jim Cavanaugh, George Foussekis, Ralph Friedgen, Joe Krivak, Dennis Murphy, Kick Portee, Gib Romaine, Greg Williams, Jeff

Mann

Lettermen Lost: 24 Starters Lost: 13

Lettermen Returning: 35 Starters Returning: 11

Stadium: Byrd (45,000)

First Year of Football: 1892

Press Box Number: 301-454-3100

Turf: Natural Grass

Offensive Formation: Multiple Pro Defensive Formation: Wide Tackle-6 Top Losses: TE John Tice, OT Dave Pacella, LB Joe Wilkins, LB Mike Muller, DT Mark Duda, DT Gurnest Brown, DG Mike Corvino, DG Frank Kilencik Offensive Starters Returning: WR Greg Hill, LG Ron Solt, C Kevin Glover, RG Len Lynch, FB Dave D'Addio, RB Willie Joyner, QB Boomer Esiason

Defensive Starters Returning: LE J.D. Gross, LH Lendell Jones, RH Clarence

Baldwin

1982 Statistical Leaders

Rushing	Att	Yds	Avg	TD	Ta	ckles		Tot	TL
Willie Joyner	177	1039			Joe	e Wilkin	S	119	5
John Nash	83	434	5.2	4	Eri	c Wilson	า	98	2
Rick Badanjek	62	274	4.4	9		rk Duda		95	
Dave D'Addio	60	272	4.5	3		ke Mulle		81	3
Receiving	Rec	Yds	Avg	TD		ank Kole		71	2
John Tice	34	396	11.6	1		ke Corvi		61	11
Russell Davis	27	445	16.5	5		rone Fu		54	3
Greg Hill	19	331	17.6	7	,				
John Nash	19	178	9.4	1					
Passing			Att	Comp	Yds	Pct	TD	- 1	nt
Boomer Esiason			314	176	2302	.561	18		0
Stan Gelbaugh			9	6	48	.667	0		0

Series Record vs. Clemson: 17-13-1 Last Clemson Win: 24-22 in 1982 Last Maryland Win: 34-7 in 1980

Last Maryland Win at Clemson: 19-0 in 1979

	1983 Schedule		1982 Results (8-4)	
Sept. 10	at Vanderbilt	31	Penn State	39	L
Sept. 17	WEST VIRGINIA	18	West Virginia	19	L
Sept. 24	PITTSBURGH	23	N.C. STATE	6	W
Oct. 1	VIRGINIA	26	Syracuse	3	W
Oct. 8	SYRACUSE	38	INDIANA STATE	0	W
Oct. 15	at Wake Forest	52	WAKE FOREST	31	W
Oct. 22	DUKE	49	DUKE	22	W
Oct. 29	NORTH CAROLINA	31	North Carolina	24	W
Nov. 5	at Auburn	18	MIAMI	17	W
Nov. 12	at Clemson	22	CLEMSON	24	L
Nov. 19	at N.C. State	45	Virginia	14	W
		20	Washington (Aloha Bowl)	21	L

Maryland Prospectus



Bobby Ross, in his first year as the Maryland football coach, installed a new offense that produced 35 school records and led the Atlantic Coast Conference in scoring with 32.1 points a game.

It would seem the loss of 10 lettermen from the offensive unit would create a problem in 1983 but in reality the offense could be improved this fall. Quarterback Boomer Esiason and the entire starting backfield returns. Esiason, one of the top quarterbacks in the nation last fall was

even more impressive in the spring and according to Coach Ross made great improvement. Esiason passed for 2,553 yards and 20 touchdowns in '82 including a 251 yard and two touchdown performance against Washington in the Aloha Bowl.


Willie Joyner rushed for 1039 yards and seven touchdowns as the starting running back and Dave D'Addio returns as the fullback. Sophomore Rick Badanjek has worked at both running back and fullback and scored nine touchdowns as a freshman.

Defensively, the system has been the same for the past decade but seven starters in the eight man front are gone with only J.D. Gross returning as a starter up front. The secondary should be improved with experience and added talent. While the defense will not be the overpowering defense Terrapin fans have become accustomed to, it should be more than adequate. There is a decided lack of experience up front and a lack of depth.

Esiason and offensive guard Ron Solt are All-America candidates, according to Coach Ross. Jess Atkinson carries a streak of 51 consecutive extra point kicks into the season and has scored 147 career points with 63 of 65 PAT's and 28 of 43 field goal attempts.

Outside linebacker J.D. Gross and inside linebacker Eric Wilson should excell along with Lendell Jones in the secondary. Jones had seven pass interceptions last fall including, a Maryland and ACC record, four in the Duke game.

Pete Kock and Tyrone Furman will anchor the defensive line while Kevin Glover has made the move from tackle to center and could excell there.



BOOMER ESIASON, QB





November 19 1:30 P.M. Williams-Brice Stadium Columbia, SC

General Information

Turf: AstroTurf

Location: Columbia, SC Enrollment: 24,671

President: Dr. James B. Holderman

Colors: Garnet and Black
Conference: Independent
Athletic Director: Bob Marcum

Sports Information Director: Tom Price Office Phone: 803-777-5204 Home Phone: 803-787-2395

Asst SID: Jamie Kimbrough Home Phone 803-736-4848

SID Mailing Address: Rex Enright Athletic Center, Rosewood Drive

University of SC, Columbia, SC 29208

Head Coach: Joe Morrison

Record at South Carolina: 0-0 (First year)

Career Record 4-yr Schools: 62-44-5 (10 years)

Football Office Phone: 803-777-4271

Best Time to Contact Coach: Tues-Thur, 11 am - 12 noon

Assistant Coaches: Frank Sadler (Asst. Head Coach); Tom Gadd (Def. Coordinator, Outside Linebacker); William "Tank" Black (Wide Receivers); Tom Kurucz (Tight Ends); Mike Bender (Off. Line); Tom McMahon (Def. Backs); Bill Michael (Inside Linebackers); Jim Washburn (Def. Line)

Lettermen Lost: 14
Starters Lost: 7
Offensive Formation: Veer

Lettermen Returning: 44
Starters Returning: 17
Defensive Formation: Multi-

Defensive Formation: Multiple

Stadium: Williams-Brice (72,400)

Press Box Number: 803-777-2040

First Year of Football: 1892

Top Losses: DT Andrew Provence, DB Harry Skipper, DB Pat Bowen, DB Chuck Finney, QB Gordon Beckham, OB Tim Dyches, C Kenny Gil

Offensive Starters Returning: TE Chris Corley, OT Rusty Russell, OG Cas Danielowski, OG Jim Walsh, SE Chris Wade, FL Ira Hillary, QB Bill Bradshaw, RB Thomas Dendy, FB Dominique Blasingame

Defensive Starters Returning: DB Earl Johnson, DB Troy Thomas, LB Paul Vogel, LB J.D. Fuller, DE Skip Minton, DE Frank Wright, DT Rickey Hagood

Top Three Rookies: QB Mike Hold, DB Rick Rabune, DB Gary Ryan


1982 Statistical Leaders

Rushing	Att	Yds	Avg	TD	Ta	ackles		Tot	TL
Thomas Dendy	140	848	6.1	4	Ar	ndrew Pro	ovence	129	16
Todd Berry	134	577	4.3	3	J.	D. Fuller		121	0
D. Blasingame	56	226	4.0	0	Ri	ckey Had	boog	98	4
Quinton Lewis	52	206	4.0	2		mes Sea		76	4
Receiving	Rec	Yds	Avg	TD		ike Durra	-	65	3
Chris Corley	24	163	6.8	1	Ph	nil Ellis		63	3
Ira Hillary	19	332	17.5	2	Pa	at Bowen		62	0
Chris Wade	14	286	20.4	3					
Todd Berry	14	121	8.6	0					
Passing			Att	Comp	Yds	Pct	TD	Int	
Gordon Beckham			146	63	725	.432	7	12	
Bill Bradshaw			119	58	536	.487	2	5	

Series Record vs. Clemson: 30-47-3 Last Clemson Win: 24-6 in 1982 Last South Carolina Win: 13-9 in 1979 Last USC Win at Clemson: 38-32 in 1970

	1983 Schedule		1982 Results (4	4-7)	
Sept. 3	NORTH CAROLINA	41	PACIFIC	6	W
Sept. 10	MIAMI (OHIO)	30	RICHMOND	10	W
Sept. 17	at Duke	17	DUKE	30	L
Sept. 24	at Georgia	18	GEORGIA	34	L
Oct. 1	SO. CALIFORNIA	37	CINCINNATI	10	W
Oct. 8	NOTRE DAME	23	FURMAN	28	L
Oct. 22	at Louisiana State	6	at Louisiana State	14	L
Oct. 29	N. C. STATE	33	at N.C. State	33	L
Nov. 5	at Florida State	26	FLORIDA STATE	56	L
Nov. 12	NAVY	17	NAVY	14	W
Nov. 19	CLEMSON	6	CLEMSON	24	L

South Carolina Prospectus




A new era in South Carolina football begins as Joe Morrison starts his first season as head coach of the Gamecocks. The task in front of Morrison will not be an easy one, but with 45 total lettermen returning, it could be made much easier. The Gamecocks entertain one of the toughest schedules in football, playing four post-season bowl teams and opponents who won 69 percent of their games in 1982.

Mark Fleetwood, a senior placekicker, returns as one of the team's top All-America candidates. Last season, Fleetwood kicked 19 of 20 extra points and had 17 of 18 field goals. He kicked a school-record 58-yard field goal against Georgia last season and is 27 of 33 in field goals in his two-year career.

Key offensive starters returning include Thomas Dendy, a sophomore running back, Todd Berry, a senior running back, and Cas Danielowski, a senior offensive guard. Dendy gained 848 yards last season on the ground and was named one of the 12 best freshman players by **USA Today.** Berry gained 577 yards last season on the ground including 129 yards against Navy.

Key defensive starters returning include J.D. Fuller, a senior inside linebacker, and Rickey Hagood, a senior middle guard. Fuller was in on 121 tackles last season and also had three interceptions. Fuller has been in double figures in tackles 18 of his 22 games. Hagood, whose enormous size (6-3, 285), makes him one of the stellar defensive linemen on the squad, had 98 tackles last season.



MARK FLEETWOOD, PK

SERIES SCORES WITH 1983 OPPONENTS

	When Clem	son Played W	estern C	arolina
Year	Clemson Was	WC Was	Site	Outcome
1980	1-1-0	1-2-0	Н	Clemson, 17-10
1982	0-1-1	1-2-0	Н	Clemson, 21-10
	(Overall Series: C	lemson 2 wins, We	stern Caro	lina 0 wins)

	When Olean	DI I D		22
		nson Played B	oston C	ollege
Year	Clemson Was	BC Was	Site	Outcome
1939	8-1-0	9-1-0	1	Clemson, 6-3
1941	3-0-0	1-1-0	A	Clemson, 26-13
1942	1-1-1	1-0-0	Α	BC, 14-7
1947	1-0-0	1st Game	A	BC, 32-22
1948	4-0-0	3-1-1	Α	Clemson, 26-19
1949	2-3-1	1-3-1	Н	BC, 40-27
1950	5-0-1	0-6-1	Α	Clemson, 35-14
1951	4-2-0	1-5-0	Н	Clemson, 21-2
1952	1-4-0	3-1-1	Α	Clemson, 13-0
1953	1-0-0	1st Game	Α	Tie, 14-14
1958	6-2-0	6-2-0	Н	Clemson, 34-12
1960	5-3-0	2-5-1	Α	BC, 25-14
1982	0-1-0	1-0-0	Н	Tie, 17-17

(Overall Series: Clemson 7 wins, Boston College 4 wins, 2 Ties)

1-Dallas, TX

	(Overall Series. C	emson / wms, bosto	ii college	4 wins, 2 ries)
	When	Clemson Playe	d Georg	gia
Year	Clemson Was	Georgia Was	Site	Outcome
1897	1st Game	1st Game	Α	Georgia, 24-0
1898	1st Game	1st Game	Α	Georgia, 20-8
1899	4-0-0	1st Game	Α	Georgia, 11-0
1900	3-0-0	2-1-0		Clemson, 39-5
1901	1-0-1	1-2-0		Clemson, 29-5
1902	3-1-0	2-0-1	Н	Clemson, 36-0
1903	1-0-0	1st Game		Clemson, 29-0
1904	1-1-0	1-0-0		Clemson, 10-0
1905	0-0-1	1st Game	Α	Clemson, 35-0
1906	0-0-1	0-1-0		Clemson, 6-0
1907	3-2-0	2-2-1	1	Georgia, 8-0
1908	1-3-0	3-1-0	1	Georgia, 6-0
1909	3-2-0	1-1-2	1	Clemson, 5-0
1910	4-2-0	5-1-0	1	Tie, 0-0
1911	3-2-0	5-1-0	1	
1912	3-2-0	3-1-1	1	Georgia, 23-0
1913	2-2-0	4-1-0		Georgia, 27-7
1914	3-2-1		1	Georgia, 18-15
1915		3-3-0	A	Clemson, 35-13
1916	2-3-2	4-2-2	A	Georgia, 13-0
	1-0-0	1-0-0	2	Georgia, 25-0
1919	6-2-1	4-2-2	Α	Tie, 0-0
1920	4-5-1	7-0-1	А	Georgia, 55-0
1921	1-5-2	6-1-1	A	Georgia, 28-0
1927	5-1-1	6-0-0	А	Georgia, 32-0
1932	3-3-1	1-3-1	Н	Georgia, 32-18
1937	1-2-0	2-0-0	Α	Georgia, 14-0
1944	4-4-0	6-2-0	Α	Georgia, 21-7
1945	1-0-0	1-0-0	Α	Georgia, 20-0
1946	1-0-0	1st Game	Α	Georgia, 35-12
1947	1-4-0	3-3-0	Α	Georgia, 21-6
1954	1-0-0	1-0-0	Α	Georgia, 14-7
1955	2-0-0	1-1-0	Н	Clemson, 26-7
1962	2-1-0	1-1-1	Н	Georgia, 24-16
1963	0-3-0	2-1-1	Н	Tie, 7-7
1964	1-2-0	1-1-1	Α	Georgia, 19-7
1965	2-1-0	3-0-0	Α	Georgia, 23-9
1967	1-0-0	1-0-0	Н	Georgia, 24-17
1968	0-0-1	0-0-1	Α	Georgia, 31-13
1969	1-0-0	1-0-0	Н	Georgia, 30-0
1970	2-0-0	0-1-0	Α	Georgia, 38-0
1971	0-1-0	2-0-0	Н	Georgia, 28-0
1973	1-0-0	0-0-1	A	Georgia, 31-14
1974	1-2-0	2-1-0	Н	Clemson, 28-24
1975	0-3-0	2-1-0	A	Georgia, 35-7
1976	1-0-0	1-0-0	Ĥ	Georgia, 41-0
1977	0-1-0	1-0-0	A	Clemson, 7-6
1978	1-0-0	1-0-0	A	Georgia, 12-0
1979	1-1-0	0-1-0	Н	Clemson, 12-7
1980	1-0-0	2-0-0	A	Georgia, 20-16
1981	2-0-0			
1982	1st Game	2-0-0 1st Game	H	Clemson, 13-3
	Ga: 2 Andorson C.C	1st Game	Α	Georgia, 13-7

(Overall Series: Clemson 14 Wins, Georgia 34 Wins, 3 Ties)

	When Clemson Played Georgia Tech						
Year	Clemson Was	GaTech Was	Site	Outcome			
1898	2-1-0	0-1-0	1	Clemson, 23-0			
1899	1st Game	0-3-0	2	Clemson, 41-5			
1902	1-0-0	0-1-0	Α	Clemson, 44-5			

1903	1-0-0	101 Como		01
1904	3-3-0	1st Game	A	Clemson, 73-0
1905	3-1-1	5-1-0	A	Tie, 11-11
1906	3-0-3	1-0-0	A	Tech, 17-10
1907	3-4-0	4-2-0	3	Clemson, 10-0
1908	1-5-0	3-4-0	A	CLemson, 6-5
1909	4-2-0	5-3-0	A	Tech, 30-6
1910	4-2-1	6-2-0	A	Tech, 29-3
1911	3-4-0	4-3-0	A	Tech, 34-0
1912	4-3-0	5-2-1	A	Tech, 32-0
1913	4-3-0	4-3-1	A	Tech, 23-0
1914	5-2-1	6-2-0	A	Tech, 34-0
1918	1-0-0	5-2-0	A	Tech, 26-6
1919	2-0-0	1st Game	A	Tech, 28-0
1920	3-3-1	3-0-0	A	Tech, 28-0
1921	1-3-1	5-1-0	A	Tech, 7-0
1922	3-1-0	5-1-0	A	Tech, 48-7
1932	1-0-0	4-2-0	A	Tech, 21-7
1933	0-0-1	1st Game	A	Tech, 32-14
1934	1-0-0	1st Game	A	Tech, 39-2
1936	3-3-0	1st Game	A	Tech, 12-7
1937	3-3-0	3-1-1	A	Clemson, 14-13
1943	2-5-0	4-2-0	A	Tech, 7-0
1944	1-0-0	5-3-0	A	Tech, 41-6
1945		1st Game	A	Tech, 51-0
1953	5-2-1	4-4-0	A	Clemson, 21-7
1958	2-3-1	5-1-1	A	Tech, 20-7
1959	5-1-0	4-2-1	A	Tech, 13-0
1962	2-0-0	2-0-0	A	Tech, 16-6
1963	1st Game	1st Game	A	Tech, 26-9
	0-1-0	1-0-0	A	Tech, 27-0
1964	1-1-0	2-0-0	A	Tech, 14-7
1965	2-0-0	0-1-1	A	Tech, 38-6
1966	1-0-0	2-0-0	A	Tech, 14-13
1967	1-1-0	2-0-0	A	Tech, 10-0
1968	0-1-1	1-1-0	A	Tech, 24-21
1969	1-1-0	2-0-0	Α	Clemson, 21-10
1970	2-1-0	3-0-0	A	Tech, 28-7
1971	0-2-0	1-2-0	A	Tech, 24-14
1972	1-2-0	2-1-1	A	Tech, 31-9
1973	1-1-0	0-2-0	Α	Tech, 29-21
1974	0-2-0	1-2-0	Н	Clemson, 21-17
1975	0-2-0	1-1-0	Α	Tech, 33-28
1976	1-1-0	0-2-0	Α	Tie, 24-24
1977	1-1-0	1-1-0	A	Clemson, 31-14

(Overall Series: Clemson 11 Wins, Georgia Tech 34 Wins, 2 Ties)

When Clemson Played Virginia

Year Clemson Was Virginia Was Site Outcome 1955 1-0-0 1st Game Clemson, 20-7 1956 5-1-2 3-6-0 Clemson, 7-0 1957 1-2-0 1-1-1 Clemson, 20-6 1958 1st Game 1st Game Clemson, 20-15 1959 1-0-0 0-1-0 Clemson, 47-0 1960 2-0-0 0-2-0 Clemson, 21-7 1963 0-4-1 1-3-1 Clemson, 35-0 1964 2-4-0 3-3-0 Clemson, 29-7 1965 1-0-0 0-1-0 Clemson, 20-14 1966 1st Game 1-0-0 Clemson, 40-35 1969 1st Game 1st Game Clemson, 21-14 1970 1-0-0 1-0-0 Clemson, 27-17 1971 1-3-0 1-4-9 Clemson, 32-15 1972 1-4-0 3-3-0 Clemson, 37-21 1973 1-3-0 1-3-1 Clemson, 32-27 1974 5-4-0 4-5-0 Clemson, 28-9 1977 3-1-0 0-4-0 Clemson, 31-0 1978 3-1-0 1-4-0 Clemson, 30-14 1979 2-1-0 3-1-0 Clemson, 17-7 1980 3-1-0 2-2-0 Clemson, 27-24

(Overall Series: Clemson 22 Wins, Virginia 0 Wins)

0-4-0

0-4-0

1981

1982

1-Richmond, VA

4-0-0

2-1-1

	When	n Clemson Play	ed Duk	e
Year	Clemson Was	Duke Was	Site	Outcome
1934	1-1-0	1-0-0	A	Duke, 20-6
1935	3-0-0	3-0-0	A	Duke, 38-12
1936	2-1-0	3-0-0	A	Duke, 25-0
1957	5-2-0	5-1-2	A	Duke, 7-6
1959	5-1-0	3-4-0	Н	Clemson, 6-0
1960	3-1-0	3-1-0	Α	Duke, 21-6
1961	1-3-0	3-1-0	A	Clemson, 17-7
1962	2-2-0	3-1-0	H	Duke, 16-0
1963	0-3-1	3-0-1	A	Duke, 35-30
1965	2-2-0	4-0-0	A	Clemson, 3-2
1966	1-2-0	3-1-0	Н	Clemson, 9-6
1967	1-3-0	3-2-0	A	Clemson, 13-7
1968	0-3-1	2-2-0	Н	Clemson, 39-22

1-Augusta, Ga: 2-Anderson, S.C.

Clemson, 27-0

Clemson, 48-0

1969	4-3-0	1-5-1	Α	Duke, 34-27
1970	2-4-0	4-2-0	Н	Duke, 21-10
1971	0-3-0	4-0-0	1	Clemson, 3-0
1972	1-3-0	1-4-9	Н	Duke, 7-0
1973	2-3-0	1-4-0	Α	Clemson, 24-8
1974	2-3-0	4-1-0	Н	Clemson, 17-14
1975	1-4-0	2-3-0	Α	Duke, 25-21
1976	1-3-1	3-2-0	Н	Tie, 18-18
1977	4-1-0	3-2-9	Α	Clemson, 17-11
1978	4-1-0	3-2-0	Н	Clemson, 28-8
1979	4-1-0	2-2-1	Α	Clemson, 28-10
1980	4-1-0	0-5-0	Н	Duke, 34-17
1981	5-0-0	3-2-0	Α	Clemson, 38-10
1982	3-1-1	3-2-0	Н	Clemson, 49-14
1-Norfolk, Va.				

(Overall Series: Clemson 14 Wins, Duke 12 Wins, 1 Tie)

When C	lemson P	layed N	I.C. State
--------	----------	---------	------------

		iemson Played	1 N.C. 51	ate
Year	Clemson Was	NCS Was	Site	Outcome
1899	1-0-0	1-1-2	1	Clemson, 24-0
1902	1st Game	1st Game	Н	Clemson, 11-5
1903	2-0-0	2-2-0		Clemson, 24-0
1904	3-2-0	2-1-2		NCS, 18-0
1906	1-0-1	3-0-3		Tie, 0-0
1926	1-2-0	4-5-0	Н	Clemson, 7-3
1927	1-0-1	1-1-0	Α	NCS, 18-6
1928	3-0-0	1-1-0	2	Clemson, 7-0
1929	3-0-0	0-1-0	2	Clemson, 26-0
1930	3-0-0	1-2-0	3	Clemson, 27-0
1931	0-1-1	1-1-0	3	Clemson, 6-0
1932	1-1-0	2-0-0	A	NCS, 13-0
1933	0-1-1	1-1-0	Н	Clemson, 9-0
1934	2-3-0	2-2-1	A	Clemson, 12-6
1939	1-1-0	1-1-0	3	Clemson, 25-6
1940	2-0-0	2-0-0	3	
1941	2-0-0	1-0-1	3	Clemson, 26-7
1942	1-0-1			Clemson, 27-6
1943	0-1-0	1-0-1	3	NCS, 7-6
1944		1-0-0	3	Clemson, 19-7
	1-1-0	2-0-0	3	Clemson, 13-7
1945	1-1-0	1-1-0	A	Clemson, 13-0
1946	1-1-0	1-0-0	Н	NCS, 14 <u>-</u> 7
1947	1-2-0	1-1-0	Α	NCS, 18-0
1948	1-0-0	0-0-1	Н	Clemson, 6-0
1949	1-1-0	0-1-0	Α	Clemson, 7-6
1950	2-0-0	1-1-0	Н	Clemson, 27-0
1951	2-0-0	1-2-0	Α	Clemson, 6-0
1956	1-0-1	1-1-0	Α	Clemson, 13-7
1957	1-1-0	2-0-0	Н	NCS, 13-7
1958	5-2-0	2-5-1	Α	Clemson, 13-6
1959	2-1-0	1-1-0	Н	Clemson, 23-0
1961	4-5-0	4-5-0	Н	Clemson, 20-0
1962	0-1-0	1-0-0	Α	Clemson, 7-0
1963	0-2-0	2-0-0	Н	NCS, 7-3
1964	1-0-0	1-0-0	Α	NCS, 9-0
1965	1st Game	1st Game	Н	Clemson, 21-7
1966	5-3-0	4-5-0	А	NCS, 23-14
1967	4-4-0	8-1-0	Н	Clemson, 14-6
1968	1-4-1	5-2-0	A	Clemson, 24-19
1971	4-5-0	2-8-0	Н	NCS, 31-23
1972	3-6-0	6-3-1	A	NCS, 42-17
1973	3-3-0	4-2-0	H	
1974	0-1-0	2-0-0		NCS, 29-6
1975	1-5-0	4-3-0	A	NCS, 31-10
1976	1-3-2		Н	NCS, 45-7
1977	5-1-0	2-4-1	A	NCS, 38-21
1978		5-2-0	Н	Clemson, 7-3
1979	5-1-0	5-1-0	A	Clemson, 33-10
	5-1-0	5-2-0	Н	NCS, 16-13
1980	4-2-0	3-3-0	Α	NCS, 24-20
1981	6-0-0	4-2-0	Н	Clemson, 17-7
1982	4-1-1	4-2-0	Α	Clemson, 38-29
I-HOCK H	ill, SC; 2- Florence, SC; 3	3-Charlotte, NC		

1-Rock Hill, SC; 2- Florence, SC; 3-Charlotte, NC
(Overall Series: Clemson 32 Wins, N.C. State 18 Wins, 1 Tie)

When	Clemson	Played	Wake	Fores
	0.0	· iuycu	TTUNC	1 0103

	When clemson Played wake Forest				
Year	Clemson Was	WF Was	Site	Outcome	
1933	1-3-2	0-2-1	1	Clemson, 13-0	
1935	2-0-0	0-3-0	1	Clemson, 13-7	
1936	2-2-0	2-1-0	А	Wake, 6-0	
1937	2-3-1	1-3-0	Н	Clemson, 32-0	
1938	3-1-1	3-3-0	Α	Clemson, 7-0	
1939	5-1-0	6-2-0	Н	Clemson, 20-7	
1940	3-0-0	3-0-0	Н	Clemson, 39-0	
1941	5-1-0	4-3-1	Н	Clemson, 29-0	
1942	2-2-1	2-2-1	Α	Wake, 19-6	
1943	1-3-0	2-3-0	Н	Wake, 41-12	
1944	3-2-0	6-0-0	Α	Wake, 13-7	
1945	6-2-1	2-4-1	Н	Wake, 13-6	
1946	1-2-0	2-0-0		Wake, 19-7	
1947	1-1-0	1-0-0	Н	Wake, 16-14	
			A H	remarks the second	

1948 6-0-0 5-2-0 1949 2-2-1 2-4-0 1950 3-0-1 4-0-1	2 H 2 H	Clemson, 21-14 Wake, 35-21 Clemson, 13-12
1050	2	Wake, 35-21
1950 3-0-1 4-0-1		
3-0-1	н	0101113011, 13-12
1951 3-2-0 5-1-0	171:	Clemson, 21-6
1953 1-3-1 2-3-1	Н	Clemson, 18-0
1954 2-3-0 2-2-1	1	Clemson, 32-20
1955 4-1-0 3-2-1	Н	Clemson, 19-13
1956 2-0-1 1-2-0	Α	Clemson, 17-0
1957 5-3-0 0-8-0	Н	Clemson, 13-6
1958 4-1-0 3-3-0	Н	Clemson, 14-12
1959 6-2-0 5-2-0	Н	Clemson, 33-31
1960 1st Game 1st Game	A	Clemson, 28-7
1961 1-2-0 0-3-0	Н	Wake, 17-13
1962 1-1-0 0-2-0	A	Clemson, 24-7
1963 1-4-1 0-6-0	⁾ . Н	Clemson, 36-0
1964 1-3-0 2-2-0	Α	Clemson, 21-2
1965 4-2-0 2-4-0	Н	Clemson, 26-13
1966 2-3-0 2-4-0	Α	Clemson, 23-21
1967 1st Game 0-1-0	Н	Clemson, 23-6
1968 1st Game 0-1-0	Α	Tie, 20-20
1969 2-2-0 2-3-0	Н	Clemson, 28-14
1970 2-3-0 2-3-0	Α	Wake, 36-20
1971 2-4-0 4-3-0	Н	Clemson, 10-9
1972 2-4-0 1-5-0	A	Clemson, 31-0
1973 3-4-0 1-6-0	Н	Clemson, 35-8
1974 3-4-0 0-7-0	Α	Clemson, 21-9
1975 0-4-0 1-3-0	Н	Clemson, 16-14
1976 1-2-1 2-3-0	Α	Wake, 20-14
1977 6-1-0 1-6-0	Н	Clemson, 26-0
1978 6-1-0 1-7-0	A	Clemson, 51-6
1979 5-2-0 7-1-0	Н	Clemson, 31-0
1980 4-3-0 3-4-0	A	Clemson 35-33
1981 7-0-0 2-5-0	Ĥ	Clemson, 82-24
1982 8-1-1 3-7-0	3	Clemson, 21-17
1-Charlotte, NC; 2-Winston-Salem, NC; 3-Tokyo, J		0.01113011, 21-17

(Overall Series: Clemson 36 Wins, Wake Forest 11 Wins, 1 Tie)

When Clemson Played North Carolina

	When Clemson Played North Carolina			
Year	Clemson Was	UNC Was	Site	Outcome
1897	1-1-0	3-0-0	Α	UNC, 28-0
1901	2-1-1	7-1-0	1	Clemson, 22-10
1903	3-0-0	4-3-0	Α	UNC, 11-6
1907	2-1-0	2-2-1	2	Clemson, 15-6
1915	2-2-2	2-2-1	1	UNC, 9-7
1957	1-0-0	0-1-0	Α	UNC, 26-0
1958	1-0-0	0-1-0	Н	Clemson, 26-21
1959	1st Game	1st Game	Α	Clemson, 20-18
1960	3-3-0	1-5-0	Н	Clemson, 24-0
1961	0-2-0	1-0-0	Α	Clemson, 27-0
1962	2-4-0	2-4-0	Н	Clemson, 17-6
1963	2-4-1	6-1-0	Α	Clemson, 11-7
1964	3-4-0	3-4-0	Н	UNC, 29-0
1965	5-2-0	3-4-0	Α	UNC, 17-13
1966	3-3-0	2-4-0	Н	Clemson, 27-3
1967	2-4-0	1-6-0	Α	Clemson, 17-0
1968	3-4-1	2-6-0	Н	Clemson, 24-14
1969	4-4-0	4-4-0	Α	UNC, 32-15
1970	3-6-0	6-3-0	Н	UNC, 42-7
1971	3-4-0	6-2-0	Α	UNC, 26-13
1972	3-4-0	5-1-0	Н	UNC, 26-10
1973	4-4-0	3-5-0	Α	Clemson, 37-29
1974	4-4-0	5-3-0	Н	Clemson, 54-32
1975	1-7-0	2-6-0	Α	Clemson, 38-35
1976	2-4-2	6-2-0	Н	UNC, 27-23
1977	7-1-0	6-2-0	Α	Tie, 13-13
1978	7-1-0	3-5-0	Н	Clemson, 13-9
1979	6-2-0	5-2-1	Α	Clemson, 19-10
1980	5-3-0	7-1-0	Н	UNC, 24-19
1981	8-0-0	7-1-0	Α	Clemson, 10-8
1982	5-1-1	5-2-0	Н	Clemson, 16-13
1-Charlott	e, NC; 2-Columbia, SC			

(Overall Series: Clemson 18 Wins, North Carolina 12 Wins, 1 Tie)

When	Clemson P	ayed Mar	yland
			•

rear	Clemson Was	Maryland Was	Site	Outcome
1952	1-1-0	2-0-0	Α	Maryland, 28-0
1953	1-0-1	2-0-0	Н	Maryland, 20-0
1954	4-3-0	4-2-1	Α	Maryland, 16-0
1955	6-1-0	8-0-0	Н	Maryland, 25-12
1956	5-0-1	1-6-0	A	Tie, 6-6
1957	4-2-0	3-4-0	Н	Clemson, 26-7
1958	2-0-0	1-1-0	Α	Clemson, 8-0
1959	6-1-0	2-5-0	Н	Maryland, 28-25
1960	3-0-0	1-3-0	Α	Maryland, 19-17
1961	0-1-0	1-0-0	Н	Maryland, 24-21
1962	4-4-0	5-3-0	Α	Clemson, 17-14
1963	3-4-1	2-6-0	Н	Clemson, 21-6
1964	3-5-0	3-5-0	Α	Maryland, 34-0
1965	5-3-0	3-4-0	Н	Maryland, 6-0
1966	4-3-0	4-3-0	Α	Clemson, 14-10
1967	3-4-0	0-6-0	н	Clemson, 28-7



1968	2-4-1	2-5-0	Α	Clemson, 16-0
1969	3-3-0	2-4-0	Н	Clemson, 40-0
1970	2-5-0	1-6-0	A	Clemson, 24-11
1971	3-5-0	2-7-0	Н	Clemson, 20-14
1972	3-5-0	4-4-1	Α	Maryland, 31-6
1973	5-4-0	6-3-0	Н	Maryland, 28-13
1974	2-2-0	2-2-0	Α	Maryland, 41-0
1975	2-7-0	6-2-1	Н	Maryland, 22-20
1976	2-5-2	9-0-0	Α	Maryland, 20-0
1977	1st Game	1st Game	Н	Maryland, 21-14
1978	8-1-0	9-1-0	Α	Clemson, 28-24
1979	1-0-0	1-0-0	Н	Maryland, 19-0
1980	5-4-0	6-3-0	Α	Maryland, 34-7
1981	9-0-0	3-4-1	Н	Clemson, 21-7
1982	6-1-1	7-2-0	Α	Clemson, 24-22
	(Overall Series:	Clemson 13 Wins, Ma	aryland 17	Wins, 1 Tie)

When	Clemson	Played	South	Carolina
wnen	Clemson	Played	South	Carolin

When Clemson Played South Carolina				
Year	Clemson Was	USC Was	Site	Outcome
1896	1-0-0	1st Game	Α	USC, 12-6
1897	1-2-0	1st Game	Α	Clemson, 18-6
1898	1-1-0	1-0-0	Α	Clemson, 24-0
1899	2-0-0	1-0-0	Α	Clemson, 34-0
1900 1902	2-0-0 3-0-0	1-1-0 3-0-0	A	Clemson, 51-0
1909	3-2-0	1-3-0	A	USC, 12-6
1910	3-2-0	4-0-0	A	Clemson, 6-0 Clemson, 24-0
1911	1-2-0	1-1-1	A	Clemson, 27-0
1912	3-1-0	2-2-0	Α	USC, 22-7
1913	1-2-0	1-2-0	Α	Clemson, 32-0
1914	1-2-1	1-4-1	Α	Clemson, 29-6
1915	2-2-1	3-0-0	Α	Tie, 0-0
1916 1917	1-3-0 2-1-0	2-3-0	A	Clemson, 27-0
1918	1-1-0	1-1-0 1st Game	A	Clemson, 21-13
1919	3-2-0	1-3-0	A A	Clemson, 39-0 Clemson, 19-6
1920	3-2-1	2-2-0	A	USC, 3-0
1921	1-2-1	3-0-1	Α	USC, 21-0
1922	2-1-0	3-1-0	Α	Clemson, 3-0
1923	1-1-1	2-2-0	Α	Clemson, 7-6
1924	2-1-0	3-1-0	Α	USC, 3-0
1925	0-3-0	3-1-0	Α	USC, 33-0
1926 1927	2-2-0 2-1-1	3-1-0	A	USC, 24-0
1928	5-0-0	3-1-0 5-0-0	A	Clemson, 20-0
1929	5-0-0	3-1-0	A A	Clemson, 32-0 Clemson, 21,14
1930	5-0-0	3-1-0	A	Clemson, 20-7
1931	1-2-1	1-2-0	A	USC, 21-0
1932	2-2-0	3-1-0	Α	USC, 14-0
1933	1-1-2	1-2-0	Α	USC, 7-0
1934	1-3-0	3-1-0	Α	Clemson, 19-0
1935	3-1-0	2-3-0	Α	Clemson, 44-0
1936 1937	2-3-0 1-3-0	3-2-0	A	Clemson, 19-0
1938	2-1-1	2-2-1 3-2-0	A	Clemson, 34-6
1939	2-1-0	1-3-0	A A	Clemson, 34-12 Clemson, 27-0
1940	4-0-0	0-2-0	A	Clemson, 21-13
1941	4-0-0	1-1-1	Α	USC, 18-14
1942	1-2-1	0-2-1	Α	Clemson, 18-6
1943	1-2-0	2-1-0	Α	USC, 33-6
1944	2-1-0	1-1-1	Α	Clemson, 20-13
1945 1946	3-1-0 1-3-0	2-2-0	A	Tie, 0-0
1947	1-3-0	2-1-0 2-2-0	A	USC, 26-14
1948	3-0-0	2-1-0	A	USC, 21-19 Clemson, 13-7
1949	2-1-0	0-3-0	A	USC, 27-13
1950	3-0-0	2-1-0	Α	Tie, 14-14
1951	3-1-0	2-2-0	Α	USC, 20-0
1952	1-3-0	2-2-0	Α	USC, 6-0
1953 1954	1-2-1	3-1-0	Α	USC, 14-7
1955	2-2-0	2-1-0	A	USC, 13-8
1956	3-1-0 3-0-1	2-2-0 4-1-0	A	Clemson, 28-14
1957	2-2-0	3-1-0	A A	CLemson, 7-0 Clemson, 13-0
1958	4-0-0	2-2-0	A	USC, 26-6
1959	3-1-0	3-1-0	Α	Clemson 27-0
1960	4-3-0	1-5-0	Н	Clemson, 12-2
1961	3-4-0	2-5-0	Α	USC, 21-14
1962	5-4-0	4-4-1	Н	Clemson, 20-17
1963 1964	4-4-1	1-7-1	A	Clemson, 24-20
1965	3-6-0 5-4-0	2-5-2	H	USC, 7-3
1966	5-4-0	4-5-0 1-8-0	A H	USC, 17-16 Clemson, 35-10
1967	5-4-0	5-4-0	A	Clemson, 23-10
1968	4-4-4	3-6-0	Ĥ	USC, 7-3
1969	4-5-0	6-3-0	Α	USC, 27-13
1970	3-7-0	3-6-1	Н	USC, 38-32
1971 1972	4-6-0	6-4-0	A	Clemson, 17-7
1972	3-7-0	4-6-0	Н	Clemson, 7-6
1974	5-5-0 6-4-0	6-4-0	A	USC, 32-20
	0.4.0	4-6-0	Н	Clemson, 39-21

1975	2-8-0	6-4-0	Α	USC, 56-20
1976	2-6-2	6-4-0	Н	Clemson, 28-9
1977	7-2-1	5-5-0	A	Clemson, 31-27
1978	9-1-0	5-4-1	Н	Clemson, 41-23
1979	8-2-0	7-3-0	A	USC, 13-9
1980	5-5-0	8-2-0	н	Clemson, 27-6
1981	10-0-0	6-4-0	Α	Clemson, 29-13
1982	7-1-1	4-6-0	Н	Clemson, 24-6
	(Overall Series: Cler	mson 47 Wins, South	7 7	30 Wine 3 Ties)

The Last Time...

A punt was returned for a touchdown:

Clemson - 85 yards - Don Kelley vs. Maryland, Oct. 31, 1970, at College Park, MD (Clemson 24, Maryland 11).

Opponents - 67 yards - Scott Woerner of Georgia, Sept. 20, 1980, at Athens, GA (Clemson 16, Georgia 20)

A kickoff was returned for a touchdown:

Clemson - 98 yards - Hal Davis vs. Georgia, Oct. 13, 1962 at Clemson (Clemson 10, Georgia 24).

Opponents - 100 yards (102 actual) - Larry Fallen of Virginia Tech, Oct. 7, 1978, at Clemson (Clemson 38, Virginia Tech 7).

An interception was returned for a touchdown:

Clemson - 43 Yards - Johnny Rembert vs. Duke, October 16, 1982 at Clemson (Clemson 49, Duke 14).

Opponents - 87 yards - Dennis Tabron of Duke, Oct. 18, 1980 at Clemson (Clemson 17, Duke 34).

A punt was blocked by:

Clemson - Rod McSwain vs. South Carolina, Nov. 21, 1981, in Columbia, in first quarter (Clemson 29, South Carolina 13).

Opponent - Dale Carver of Georgia, September 6, 1982, in Athens, GA, in the second quarter (Georgia 13, Clemson 7).

A punt was blocked for a touchdown:

Clemson - Rod McSwain vs. South Carolina, Nov. 21, 1981, at Columbia. McSwain blocked a Chris Norman punt with the line of scrimmage at the 28. Johnny Rembert recovered ball in the end zone for a touchdown (Clemson 29, South Carolina 13).

Opponent - Dale Carver of Georgia, September 6, 1982, at Athens, GA. Carver blocked a Dale Hatcher punt with the line of scrimmage at the Clemson 2. Stan Dooley returned it for the score (Georgia 13, Clemson 7).

A safety was scored:

Clemson - Gary Schofield of Wake Forest was tackled in the end zone by Clemson's Jim Scott and William Devane in the fourth quarter, November 26, 1982 at Tokyo, Japan (Clemson 21, Wake Forest 17).

Opponent - Danny Barlow of North Carolina blocked a Dale Hatcher punt through the end zone for a safety, in the second quarter, Nov. 7, 1981, at Chapel Hill (Clemson 10, North Carolina 8).

A fumble was recovered for a touchdown:

Clemson - Smiley Sanders vs. Kentucky, Sept. 11, 1971, at Clemson (Clemson 10, Kentucky 13).

Opponents - Eddie Porter of Georgia Tech, Sept. 28, 1974, at Clemson (Clemson 21, Ga. Tech 17).



Assistant Coaches - All-Time

ADAMS, DWIGHT (Henderson State '58) - Linebackers 1973-75; Defensive Ends 1976-78 AGNEW, F.H. - 1918 ANDERSON, WILLIE (Clemson '75) - Head Jayvee 1977-79; Tight Ends 1979; Defensive Ends 1980; Defensive Line 1981-1982 ANDREWS, MICKEY (Alabama '65) - Def. Coordinator and Def. Backs 1977-78; Def. Backs 1979-80 BAKER, ART (Presbyterian '53) - Freshman 1965; Off. Backs 1966-69. BANKS, B.C. (STUMPY) (Clemson '18) - Backs 1920-21. BARFIELD, DOUG (Southern Mississippi '57) - Off. Backs 1970-71. BASS, TOM (Maryville '60) - Freshman 1967-69; Def. Line 1970-72; Def. Ends 1973-75; Off. Backs 1976; Administrative Assistant 1977-79. BECKISH, LARRY (Wichita State '63) - Off. Ends 1968-70; Freshman 1972; Off. Ends 1973-76. BOWMAN, R.V.T. - Assistant 1896-98. BUGAR, MIKE (Florida State '67) - Def. Ends 1977-79. BUSTLE, RICKY (Clemson '77) - Def. Backs 1979. BURSON, JOE (Georgia '66) - Freshman 1970; Def. Ends 1971-72; Def. Backs 1973-76. CARLTON, BOBBY (Newberry '67) - Freshman 1975. CARSON, JULES (Clemson '14) - Freshman, 1915, 27-30. CARTER, RONNIE (Arkansas A&M '67) - Freshman 1973-74; Off. Line 1975. COHEN, RUSS (Vanderbilt '17) - Def. Backs 1947-55. CONE, FRED (Clemson '51) - Recruiter 1961-72. CONOVER, LARRY - Line 1920. COX, CARY (Clemson '49) - Freshman 1949. COX, WALTER (Clemson '39) - Off. Line 1940, 43, 46-50. CRAIG, JOHNSON - Freshman 1933. DAVIS, JOE (Southwestern) - Ends 1931-39 DENNING, DON (Presbyterian '60) - Recruiting coordinator 1981; Defensive Backs 1982-Present DILLIARD, BILL (Clemson) - Freshman 1937-38. EMORY, ED (East Carolina '60) - Freshman 1973; Off. Backs 1974-75; Off. Line 1976. FORD, DANNY (Alabama '70) - Assistant Head Coach and Offensive Line 1977-78 FOX - 1919-20. FRAZIER, R.A. - 1908. FRITTS, GEORGE (Clemson '42) - Line 1943. GANTT, JOHN W. (Clemson) - Backs 1903-07. GEE, J.B. (Clemson '17) - Line 1927. GETTYS, E.F. (Clemson '22) - Line 1922. GILLIAM, TINK - Freshman 1925-26. GOODALE, B.E. (Big Ben) (Clemson) - Freshman 1922, 25, 29. GRACE, RONNIE (Clemson '62) - Freshman 1968-69; Def. Line 1970. GUYON, JOE (Carlisle Institute) - Line 1928-29. HALLMAN, CURLEY (Texas A&M '69) - Linebackers 1979-80; Defensive Backs 1981. HAMILTON-1922. HARPER, SMOKEY - 1927. HARPER, TOM (Kentucky '53) - Asst. Head Coach and Defensive Line 1981-Present HARVEY, B.C. (Clemson '28) - Line 1928. HEFFNER, PETE - Backs 1930-32. HERRIN, LES (Western Carolina '71) - Linebackers 1981-Present. HINSON, RANDY (Clemson '36) - Freshman 1939-40; 46-48. HOAGLAND, EARL (Purdue) - Off. Backs 1935-36. HOLLAND, JIM (Appalachian State '71) - Freshman 1975. HOLLAND, JOE (Clemson '07) - Backs 1909.

HOLLAND, LAWSON (Clemson '75) - Receivers 1980-Present

JONES, BOB (Clemson '30) - Freshman 1931-39; Off. Ends 1940-65;

HOWARD, FRANK (Alabama '31) - Off. Line 1931-39.

Def. Ends 1965-69.

JORDAN, WHITEY (Clemson '59) - Freshman 1959-64; Off. Ends 1965-67; Off. Coordinator 1968-69; Off. Line 1970; Off. Ends 1971-72. KINES, JOE (Jacksonville State '66) - Linebackers 1977-78 KING, BUDDY (Clemson '73) - Off. Line 1976-1982 KIRK, JERRY (East Tennessee State '63) - Defensive Line 1977 LAYCOCK, JIMMYE (William & Mary '70) - Off. Coordinator and Off. Backs 1977-79. LONG, BOBBY (Clemson '69) - Recruiter 1968-70. MacINTYRE, GEORGE (Miami, Fla. '61) - Def. Backs 1970-72. MAJOR, C.S. (RIP) (Auburn) - Line 1913. MAXWELL, JOHN (Clemson '04) - Backs 1904. MAY, T.E. - Line 1922-24. McFADDEN, BANKS (Clemson '40) - Def. Backs 1941, 1946-49; Freshman 1950-54; Def. Backs 1955-69. McLELLAN, BILL (Clemson '54) - Freshman 1966-69. McLEOD, A.P. (Dizzy) (Furman) - Line 1927. McMILLAN, COVINGTON (Goat) (Clemson '30) - Off. Backs 1937-41; 1946-52; Freshman 1953-64. MOORE, TOM (Citadel '67) - Jayvee 1971-75; Def. Backs '76; Receivers 1977-78. MORRIS, W.G. - 1916-17; 1919. MOSS, C.S. (Clemson) - Freshman 1933. MURPHY - 1912. MURRY, DON (Arkansas A&M '66) - Off. Coordinator and Off. Backs 1973-76. NORMAN, ROCK (Roanoke '15) - Freshman 1940-42; 1946-54. NORWOOD, GORDON (Arkansas '69) - Freshman 1970-72. ORGEL, FRANK (Georgia '61) - Def. Line 1980. OWEN, DUKE (Georgetown '53) - Freshman 1970; Off. Line 1971-75. PADGETT, FRANK (Clemson '21) - Line 1926. PATTON, BOB (Clemson '53) - Freshman 1966. PELL, CHARLEY (Alabama '63) - Assistant Head Coach and Defensive Coordinator 1976. RAMSEY, GEORGE - Backs 1933, 35. REEDY, CHUCK (Appalachian State '71) - Offensive Backs 1978-Present. RICHARDS, CUL - Line 1924-25. ROGERS, TOM (Duke) - Ends 1942. SANDERS, RED (Vanderbilt '26) - Backs 1928-30. SATTERFIELD, STEVE (South Carolina '60) - Freshman 1971; Off. Backs 1972-73. SCHILLETTER, WILLIAM A. (Clemson '15) - Line 1915, 1919. SEGARS, KEN (Clemson) - Freshman 1939. SHAW, ED - Backs 1921. SHIVELY, DOUG (Kentucky '59) - Linebackers 1970-72. SMITH, BOB (Furman '34) - Def. Line 1949-62; Def. Coordinator 1963-69. STEELMAN, HAROLD (Arkansas '55) - Def. Line 1973-76. STOKLEY, NELSON (LSU '58) - Quarterbacks 1980-81; Offensive Coordinator - 1982-Present. SWINGER, BILL (S.C. State '65) - Freshman 1973-75. VAN DER HEYDEN, LARRY (Iowa State '62) - Offensive Line 1979-Present. WADE, DON (Clemson '52) - Freshman 1953-58; Off. Line 1959-67; Administrative Assistant - 1983. WALLER, CHARLEY (Oglethorpe '42) - Off. Backs 1957-65. WARE, BILLY (Clemson '70) - Defensive Backs 1978; Defensive Ends 1979; Administrative Assistant 1980. WEST, TOMMY (Tennessee '73) - Defensive Ends 1982-Present. WHITE, JACK (Alabama '73) - Administrative Assistant 1982. WHITE, W.P. (Clemson '10) - Offensive 1910. WHITT, RICK (Catawba '76) - Defensive Backs 1981-Present. WILD, ORMAND (Clemson '54) - Freshman 1965. WILLIAMS, R.C. (BOB) - 1908.



77.

WISE, CARL (King College '37) - Off. Backs 1955-56.

WRENN, CLYDE (N.C. State '65) - Freshman 1972; Recruiter 1973-



Team Records (Includes Bowl Games)

SEASON

RUSHING

Most Rushes: 741 (1978) Most Yard Rushing: 3469 (1978) Most TD's Rushing: 39 (1978)

FORWARD PASSING

Most Passes Attempted: 302 (1970) Most Passes Completed: 145 (1970) Most Yards Passing: 1798 (1975) Most TD's Passing: 14 (1950)

Most Passes Had Intercepted: 24 (1969)

TOTAL OFFENSE

Most Total Plays: 949 (1978) Most Total Yards: 5134 (1978)

PUNT RETURNS

Most Punts Returned: 53 (1945) Most Yards Returned: 700 (1948)

Most TD's Punt Returns: 2 (1938, 1948, 1954, 1970)

Most TD's By Blocked Punt: 3 (1940, 1948)

KICKOFF RETURNS

Most Kickoff Returns: 57 (1970) Most Yards Returned: 1187 (1970)

INTERCEPTION RETURNS

Most Passes Intercepted: 25 (1951) Most Yards Returned: 361 (1951) Most TD's By Interceptions: 3 (1959)

FIRST DOWNS

Most First Downs: 273 (1978)

Most First Downs Rushing: 192 (1978) Most First Downs Passing: 89 (1969)

PENALTIES

Most Penalties: 94 (1978) Most Yards Penalized: 823 (1978)

FUMBLES

Most Fumbles: 49 (1963)

Most Fumbles Lost: 26 (1963, 1975)

SCORING

Most Points Scored: 368 (12 Games, 1978) Least Points Scored: 19 (9 Games, 1931) Most Times Held Scoreless: 6 (1929-26-31)

Most Field Goals: 23 (1980)

DEFENSE

Best Total Defense: 1533 (10 Games, 1939)

Least Yards Rushing by Opponents: 904 (10 Games, 1941) Least Yards Passing by Opponents: 449 (10 Games, 1939)

Most Points by Opponents: 381 (11 Games, 1975) Least Points by Opponents: 4 (7 Games, 1906) Most Times Held Opponents Scoreless: 7 (1928)

OTHER

Most Wins: 12 (1981) Most Ties: 3 (1906) Most Losses: 9 (1975)

GENERAL

Consecutive Wins

One Season: 12 - 1981 11 - 1948 10 - 1978

9-1982

Consecutive Seasons: 15 - 1947-48-49

13 - 1939 - 40 13 - 1980-81

Consecutive Games Without Defeat

16 - 1949-51-51 (2 ties)

15 - 1947-48-49 (Oties)

Most Wins in Season

12 - 1981 (12-0)

11 - 1948 (11-0)

10 - 1978 (11-1)

9 - 1950 (9-0-1)

9 - 1959 - (9-2)

9-1982-(9-1-1)

Consecutive Shutouts

Season: 6 - 1928

Consecutive Seasons: 6 - 1902-03

SINGLE GAME

RUSHING

Most Rushes: 78 vs. Duke, 1979

Most Yards Rushing: 536 vs. Wake Forest, 1981 Most TD's Rushing: 11 vs. Presbyterian, 1945

FORWARD PASSING

Most Passes Attempted: 48 vs. North Carolina, 1965; 48 vs. Florida State, 1970

Fewest Passes Attempted: 0 vs. South Carolina, 1956 Most Passes Completed: 25 vs. Florida State, 1970

Fewest Passes Completed: 0 vs. George Washington, 1938;

Presbyterian, 1942; South Carolina, 1943-44-52-56;

Fordham, 1952; VPI, 1956

Most Yards Passing: 354 vs. Duke, 1963 Fewest Yards Passing: -1 vs. Maryland, 1956

Most Passes Had Intercepted: 7 vs. South Carolina, 1945

Most TD Passes: 4 vs. Auburn, 1947

TOTAL OFFENSE

Most Total Offense: 756 vs. Wake Forest, 1981

PUNTING

Most Punts: 17 vs. South Carolina, 1943

PUNT RETURNS

Most Punts Returned: 11 vs. George Washington, 1941

Most Yards Returned: 167 vs. Maryland, 1970

KICKOFF RETURNS

Most Kickoff Returns: 10 vs. Georgia Tech, 1944 Most Yards Returned: 198 vs. Florida, 1952

INTERCEPTIONS RETURNED

Most Passes Intercepted: 6 vs. South Carolina, 1971 Most Yards Returned: 143 on 4 Returns vs. Maryland, 1970

FIRST DOWNS

Most First Downs Rushing: 27 vs. Presbyterian, 1957;

27 vs. Wake Forest, 1981 Most First Downs Passing: 17 vs. North Carolina

Most Total First Downs: 35 vs. Wake Forest, 1981 Fewest Total First Downs: 1 vs. South Carolina, 1943

PENALTIES

Most Penalties: 14 vs. Furman, 1964; 14 vs. Wake Forest, 1977;

14 vs. Virginia, 1980

Most Yards Penalized: 180 vs. Furman, 1964

FUMBLES

Most Fumbles: 14 vs. Presbyterian, 1953

Most Fumbles Lost: 5 vs. Wake Forest, 1950; Boston College, 1953; Presbyterian, 1953; Auburn, 1954; Maryland, 1957; Wake Forest, 1963; Maryland, 1974; Tulane, 1975; Wake Forest, 1975

Most Opponent Fumbles Recovered: 6 vs. Duke, 1965

SCORING

Most Points Scored: 122 vs. Guilford, 1901 Greatest Victory Margin: 122-0 vs. Guilford, 1901 Greatest Defeat Margin: 7-74 vs. Alabama, 1931



Individual Records (Includes Bowl Games)

RUSHING

MOST RUSHES

Game: 36, Jim Shirley vs. N.C. State, 1951; Ray Yauger vs. Wake Forest, 1969 Season: 230, Buddy Gore, 1967 Career: 600, Buddy Gore, 1966-67-68

MOST YARDS RUSHING

Game: 260, Cliff Austin vs. Duke, 1982 Season: 1064, Cliff Austin, 1982 Career: 2571, Buddy Gore, 1966-67-68

100 YARD GAMES

Season: 5 by Fred Cone (1950) by Lester Brown (1978), Cliff Austin (1982) Career: 11 by Buddy Gore (1965-67)

BEST RUSHING AVERAGE

Game: 30.4, Ken Moore vs. The Citadel, 1954 (5 for 152) Season: 7.2, Billy Poe, 1945 (53 for 380) Career: 3 years: 5.92, Jackie Calvert, 1948-49-50 (194 for 1149) 4 years: 5.69, Ray Matthews, 1947-48-49-50 (331 for 1886)

YARDS RUSHING BY A QUARTERBACK

Game: 140 by Mike O'Cain vs. N.C. State, 1976 Season: 649 by Steve Fuller, 1978 Career: 1,737 by Steve Fuller, 1975-78

FORWARD PASSING

MOST PASSES ATTEMPTED

Game: 48, Tommy Kendrick vs. Florida State, 1970 Season: 267, Tommy Kendrick, 1970 Career: 644, Tommy Kendrick, 1969-70-71

MOST PASSES COMPLETED

Game: 25, Tommy Kendrick vs. Florida State, 1970 Season: 133, Tommy Kendrick, 1970 Career: 303, Tommy Kendrick, 1969-70-71

MOST YARDS PASSING

Game: 323, Thomas Ray vs. North Carolina, 1965 Season: 1655, Steve Fuller, 1977 Career: 4359, Steve Fuller, 1975-76-77-78

MOST TOUCHDOWN PASSES

Game: 4, Bobby Gage vs. Auburn, 1947 Season: 11, Bobby Gage, 1947; Harvey White, 1957 Career: 24, Bobby Gage, 1945-46-47-48; Tommy Kendrick, 1969-70-71

LONGEST SCORING PASS

97 yards, Mark Fellers to Craig Brantley vs. Virginia, 1974

BEST PERCENTAGE OF COMPLETIONS

Career:

4 years: .522, Homer Jordan, 1979-80-81-82 (250 completions on 479 attempts)

Game: (Min. 9 comp.) 1.000 (9-9) by Steve Fuller vs. The Citadel, 1978 (Min. 10 comp.) .786 (11-14) by Willie Jordan vs. Duke, 1975 (Min. 15 comp.) .689 (20-29) by Homer Jordan

vs. Maryland, 1981 Season: (Min. 40 comp.) .583 by Joe Berry in 1935 (42-72)

(Min. 80 comp.) .554 by Jimmy Addison in 1966 (103-186)

MOST PASSES HAD INTERCEPTED

Game: 5, Don King vs. Auburn, 1953 Season: 20, Tommy Kendrick, 1969 Career: 42, Tommy Kendrick, 1969-70-71

TOTAL OFFENSE

MOST OFFENSIVE PLAYS

Game: 53, Tommy Kendrick vs. Florida State, 1970

Season: 383, Steve Fuller, 1977

Career: 1089, Steve Fuller, 1975-76-77-78

MOST YARDS RUN AND PASS

Game: 374, Bobby Gage vs. Auburn, 1947 Season: 2164, Steve Fuller, 1978 Career: 6096, Steve Fuller, 1975-76-77-78

BEST AVERAGE, RUN AND PASS, CAREER

3 years: 5.91, Jimmy Addison, 1965-66-67 (79 rushes, 202 completions for 2788 yards) 4 years: 6.32, Bobby Gage, 1945-46-47-48 (316 rushes, 123 completions for 3757 yards)

PASS RECEIVING

MOST PASSES CAUGHT

Game: 11, Phil Rogers vs. North Carolina, 1965

Season: 58, Jerry Butler, 1978

Career: 150, Perry Tuttle, 1978-79-80-81

MOST YARDS GAINED

Game: 163, Jerry Butler vs. Georgia Tech, 1977 Season: 915, Perry Tuttle, 1980

Career: 2534, Perry Tuttle, 1978-79-80-81

YARDS PER RECEPTION

Game: (Min. 5 rec.) 32.6 by Jerry Butler (7-161) vs. Georgia Tech, 1977; Perry Tuttle (7-161) vs. Wake Forest, 1981 Season: (Min. 10 rec.) 30.7 by Whitey Jordan (12-369) in 1957 Career: (Min. 25 rec.) 28.0 by Craig Brantley (27-155), 1973-75

MOST TOUCHDOWN PASSES CAUGHT

Game: 3, Dreher Gaskin vs. Auburn, 1953

Season: 8, Perry Tuttle, 1981 Career: 18, Glenn Smith, 1949-50-51



Cliff Austin set a single game rushing record vs Duke in 1982.



INTERCEPTIONS

MOST INTERCEPTIONS

Game: 3, Kit Jackson vs. Wake Forest, 1965

Season: 7, Fred Knoebel, 1951 Career: 17, Terry Kinard, 1979-82

MOST YARDS INTERCEPTION RETURNS

Game: 100 (102 actual) Don Kelley vs. Duke, 1970 Season: 156, Don Kelley on 3 interceptions, 1970

Career: 275, Rex Varn on 10 interceptions, 1976-77-78-79

LONGEST INTERCEPTION RETURN

100 yards (102 actual), Don Kelley vs. Duke, 1970

PUNTING

MOST PUNTS

Game: 13, Marion Butler vs. Wake Forest, 1942

Season: 81, David Sims, 1979

Career: 197, David Sims, 1977-78-79-80

BEST PUNTING AVERAGE

Game: 55.3 yards, Dale Hatcher, 3 punts vs. Kentucky, 1982

Season: 43.9 yards, David Sims, 81 punts, 1979

Career: 42.0 yards, Banks McFadden, 111 punts, 1937-38-39

LONGEST PUNT

81 yards, Mitch Tyner vs. Texas A&M, 1973

TOTAL PUNTING YARDS

Game: 504 by Banks McFadden vs. Tulane, 1939

Season: 3,468 by David Sims, 1979 Career: 8,126 by David Sims, 1977-80

MOST PUNTS BLOCKED

2, Wingo Avery vs. The Citadel, 1954

PUNT RETURNS

MOST PUNT RETURNS

Game: 10, Shad Bryant vs. Furman, 1939

Season: 34, Billy Davis, 1981

Career: 88, Marion Butler, 1941-42-43-45

MOST YARDS PUNT RETURNS

Game: 167, Don Kelley on 4 returns vs. Maryland, 1970

Season: 487, Shad Bryant on 27 returns, 1938 Career: 779, Shad Bryant, 1937-38-39

LONGEST PUNT RETURN

100 yards (108 actual), Richie Luzzi vs. Georgia, 1968

KICKOFF RETURNS

MOST KICKOFF RETURNS

Game: 7, John Shields vs. Alabama, 1969

Season: 28, Bob Bosler, 1970

Career: 44, Warren Ratchford, 1974-76-77-78

MOST YARDS KICKOFF RETURNS

Game: 160, John Sheilds vs. Alabama, 1969

Season: 568, Bob Bosler, 1970

Career: 968, Warren Ratchford on 44 returns, 1974-76-77-78

LONGEST KICKOFF RETURN

99 yards, Bill Mathis vs. Georgia Tech, 1959

SCORING

MOST POINTS SCORED

Game: 33, Maxcy Welch vs. Newberry, 1930

Season, 102, Lester Brown, 1978 Career: 288, Obed Ariri, 1977-78-79-80

MOST TOUCHDOWNS

Game: 5, Maxcy Welch vs. Newberry, 1930

Season: 17, Lester Brown, 1978

Career: 31, Lester Brown, 1976-77-78-79

MOST TOUCHDOWNS RUSHING


(Same As For Most Touchdowns)

MOST TOUCHDOWNS RUN AND PASS

Game: 5, Bobby Gage vs. Auburn, 1947; Maxcy Welch vs. Newberry, 1930

Season: 19, Mark Fellers, 1974

Career: 44, Steve Fuller, 1975-76-77-78



Terry Kinard is Clemson's all-time interception leader.

LONGEST SCORING LATERAL

65 yards, Don Willis to Shad Bryant vs. George Washington, 1938

LONGEST RUN OF FUMBLE RECOVERY 83 Yards, Tim Childers vs. Western Carolina, 1982

MOST POINTS AFTER TOUCHDOWNS MADE

Game: 9, Tommy Chandler vs. Presbyterian, 1949 Season: 44 (of 46), Obed Ariri, 1978

Career: 99 (of 103), Obed Ariri, 1977-78-79-80

MOST CONSECUTIVE EXTRA POINTS

36, Bob Paulling, 1979 and 1981

MOST FIELD GOALS

Game: 4, Obed Ariri vs. Wake Forest, 1977; Obed Ariri vs. North Carolina, 1979; Obed Ariri vs. N.C. State, 1980; Obed Ariri vs. Wake Forest, 1980 Season: 23, Obed Ariri, 1980 (NCAA Record) Career: 63, Obed Ariri, 1977-78-79-80 (NCAA Record)

MOST KICK SCORING POINTS

Game: 15 vs. Wake Forest (1978 & 1980) by Obed Arir

Season: 87 by Obed Ariri, 1980

Career: 288 by Obed Ariri, 1977-78-79-80

MOST MULTIPLE FIELD GOAL GAMES

Season: 8 by Obed Ariri, 1980

Career: 17 by Obed Ariri, 1977-78-79-80

MOST CONSECUTIVE FIELD GOALS KICKED

Season: 14 by Obed Ariri, 1980

CONSECUTIVE GAMES KICKING A FIELD GOAL

Career: 14 by Obed Ariri, 1979-80 (Tied NCAA Record)

LONGEST FIELD GOAL MADE

57 yards, Obed Ariri vs. Wake Forest, 1977



Individual Records by Class

MOST YARDS RUSHING

As A Freshman

Ken Callicutt - 505 (1973) Buck George - 453 (1951) Chuck McSwain - 443 (1979) Harold Goggins - 389 (1975)

As A Sophomore

Ken Callicutt - 809 (1974) Ray Yauger - 760 (1968) Buddy Gore - 750 (1966) Warren Ratchford - 676 (1976)

Ray Mathews - 646 (1948) Fred Cone - 635 (1948) Harold Goggins - 591 (1976) Lawrence Gressette - 590 (1951)

As A Junior

Buddy Gore - 1,045 (1967) Lester Brown - 1,002 (1978) Ray Yauger - 968 (1969) Cliff Austin - 824 (1981) Joel Wells - 782 (1955)

Ray Mathews - 728 (1949) Billy Hair - 698 (1951) Fred Cone - 692 (1949) Chuck McSwain - 692 (1981) Marvin Sims - 685 (1978)

As A Senior

Cliff Austin - 1,064 (1982) Fred Cone - 845 (1950) Joel Wells - 803 (1956)

Buddy Gore - 776 (1968) Wade Hughes - 761 (1972) Marvin Sims - 743 (1979)

MOST YARDS PASSING

As A Freshman

Willie Jordan - 728 (1975)

Steve Fuller - 354 (1975)

As A Sophomore

Tommy Kendrick - 1,446 (1969) Homer Jordan - 1,311 (1980) Harvey White - 841 (1957)

Steve Fuller - 835 (1976) Jim Parker - 736 (1961) Don King - 706 (1953)

As A Junior

Steve Fuller - 1,655 (1977) Homer Jordan - 1,630 (1981) Jimmy Addison - 1,491 (1966)

Tommy Kendrick - 1,407 (1970) Billy Hair - 1,004 (1951) Bobby Gage - 1,002 (1947)

As A Senior

Steve Fuller - 1,515 (1978) Ken Pengitore - 1,370 (1973) Billy Lott - 1,184 (1979)

Tommy Kendrick - 1,040 (1971) Thomas Ray - 1,019 (1965) Billy Ammons - 1,006 (1968)

MOST TOTAL OFFENSE

As A Freshman

Willie Jordan - 951 (1975) Don King - 688 (1952)

Ken Callicutt - 505 (1973) Steve Fuller - 502 (1975)

As A Sophomore

Homer Jordan - 1,683 (1980) Steve Fuller - 1,338 (1976) Tommy Kendrick - 1,335 (1969) Billy Hair - 1,217 (1950) Harvey White - 1,038 (1957) Jim Parker - 975 (1961)

As A Junior

Homer Jordan - 2,116 (1981) Steve Fuller - 2,092 (1977)

Billy Hair - 1,702 (1951) Bobby Gage - 1,504 (1947)

As A Senior

Steve Fuller - 2,164 (1978) Ken Pengitore - 1,941 (1973) Billy Lott - 1,569 (1969)

Jackie Calvert - 1,271 (1950) Bobby Gage - 1,230 (1948) Mark Fellers - 1,227 (1974)

MOST RECEPTIONS

As A Freshman

Perry Tuttle - 9 (1978)

Steve Gibbs - 7 (1974)

As A Sophomore

Perry Tuttle - 36 (1979) Phil Rogers - 36 (1965) Jerry Butler - 33 (1976)

Glenn Smith - 25 (1949) John McMakin - 24 (1969) Jerry Gaillard - 21 (1979) As A Junior

Perry Tuttle - 53 (1980) Jerry Butler - 47 (1977)

Phil Rogers - 42 (1966) John McMakin - 40 (1970)

Jerry Butler - 58 (1978) Perry Tuttle - 52 (1981) Charlie Waters - 44 (1969) As A Senior

Glenn Smith - 39 (1951) John McMakin - 29 (1971) Phil Rogers - 28 (1967)

MOST YARDS RECEIVING

As A Freshman

Perry Tuttle - 192 (1978)

Steve Gibbs - 90 (1974)

Perry Tuttle - 544 (1979) Jerry Butler - 484 (1976)

As A Sophomore Phil Rogers - 466 (1965) Glenn Smith - 446 (1949)

As A Junior

As A Senior

Perry Tuttle - 915 (1980) Jerry Butler - 824 (1977) Phil Rogers - 574 (1966)

John McMakin - 532 (1970) Glenn Smith - 498 (1950) Charlie Waters - 411 (1968)

Jerry Butler - 908 (1978) Perry Tuttle - 883 (1981)

Glenn Smith - 632 (1951) Don Kelley - 505 (1971)

Charlie Waters - 738 (1969) Craig Brantley - 475 (1975)

LEADING SCORERS

As A Freshman

Willie Jordan - 41 (1975)

Chuck McSwain - 36 (1979)

As A Sophomore

Obed Ariri - 86 (1978) Ray Mathews - 78 (1948)

Bill McGuirt - 54 (1960) Lester Brown - 54 (1977)

As A Junior

Lester Brown - 102 (1978) Ray Yauger - 68 (1969) Bob Paulling - 68 (1982)

Fred Cone - 92 (1950)

Obed Ariri - 87 (1980)

Cliff Austin - 84 (1982)

Charlie Timmons - 77 (1941)

Maxcy Welch - 64 (1930) Obed Ariri - 62 (1979) Fred Cone - 55 (1949)

As A Senior

Bill Mathis - 70 (1959) Smiley Sanders - 60 (1973) Steve Fuller - 60 (1978)

TOUCHDOWN RESPONSIBILITY

As A Freshman

Willie Jordan - 7 (1975)

Chuck McSwain - 6 (1979)

As A Sophomore

As A Junior

Ray Mathews - 15 (1948) Billy Hair - 13 (1950)

Harvey White - 12 (1957) Steve Fuller - 11 (1976)

Bobby Gage - 17 (1948) Lester Brown - 17 (1978)

Homer Jordan - 15 (1981)

As A Senior

Mark Fellers - 19 (1974) Steve Fuller - 17 (1978)

Fred Cone - 15 (1950) Ken Pengitore - 14 (1973) Cliff Austin - 14 (1982)



All-Time Individual Career Records

16. Lester Brown 505

19. Lowndes Shingler...... 387

21. Jackie Calvert...... 395


22. Thomas Ray...... 437

24. Mike O'Cain...... 416

	CAREER RUSHING LEADERS								
		TC	YG	NYG	AVG	TD			
1	. Buddy Gore	600	2667	2571	4.29	15			
2	. Ray Yauger	555	2508	2439	4.39	16			
3	Chuck McSwain	483	2429	2320	4.80	23			
4	Ken Callicutt	492	2304	2256	4.59	11			
5.	Lester Brown	505	2329	2228	4.45	31			
6.	Fred Cone	466	2252	2172	4.66	30			
7.	Cliff Austin	423	2188	2139	5.06	27			
8.	Joel Wells	383	2031	1937	5.06	16			
9.	Ray Mathews	331	2201	1886	5.70	20			
10.	Steve Fuller	535	2229	1737	3.20	22			
11.	Billy Hair	321	2019	1579	4.92	15			
12.	Charlie Timmons	415	1609	1545	3.72	15			
13.	Marvin Sims	316	1542	1541	4.88	4			
	Warren Ratchford	292	1587	1470	5.00	4			
	Smiley Sanders		1480	1411	4.14	13			
16.	Harold Goggins	283	1399	1377	4.90	6			
17.			1714	1309	4.14	8			
	Buck George		1412	1280	5.33	9			
19.	Tracy Perry	296	1249	1219	4.10	5			
20.	Pat Crain	339	1218	1191	3.51	10			
21.	Jeff McCall	288	1166	1157	4.02	11			
22.	Hugh Mauldin	301	1197	1152	3.83	8			
23.	Jackie Calvert	194	1403	1149	5.92	12			
24.			1163	1133	4.32	9			
25.	Doug Cline	259	1126	1117	4.31	9			
26.	Wade Hughes	264	1104	1091	4.13	5			
27.	Butch Butler	233	1300	1075	4.61	10			
28.	Hal Davis	194	1045	1024	5.28	8			
29.	Rudy Hayes	242	1022	1015	4.19	2			
	George Usry		1070	1013	4.71	9			
31.	Banks McFadden	169	1044	994	-5.88	10			
32.	Sid Tinsley	215	1123	977	4.54	10			
33.	Bill Mathis	216	1000	975	4.51	12			
	Homer Jordan	380	1420	971	2.56	11			
		180	995	916	5.09	8			
	Shad Bryant		981	902	6.18	9			
37.	Ken Pengitore	347	1302	898	2.59	8			
38.	Jacky Jackson	207	903	872	4.21	11			

CAREER PASSING LEADERS

			7001140	LLADE	-110		
		ATT	COMP	INT	YDS	PCT	TD
1.	Steve Fuller	554	287	21	4359	51.8	22
2.	Tommy Kendrick	644	303	42	3893	47.0	24
3.	Homer Jordan	479	250	27	3643	52.2	15
4.	Jimmy Addison	393	202	27	2616	51.4	16
5.	Bobby Gage	278	123	27	2448	44.2	24
6.	Ken Pengitore	356	154	18	2412	43.3	11
7.	Harvey White	289	145	12	2103	50.2	18
8.	Don King	318	134	37	2077	42.1	14
9.	Jim Parker	282	126	24	1895	44.7	7
10.	Billy Hair	295	116	28	1885	39.3	15
11.	Thomas Ray	279	112	24	1655	40.1	7
12.	Lowndes Shingler	238	104	15	1517	43.7	9
13.	Billy Lott	198	105	7	1376	53.5	5
14.	Mike O'Cain	182	91	9	1291	50.0	6
15.	Joe Anderson	205	89	15	1126	43.4	3
16.	Billy Ammons	191	83	17	1110	43.5	5
17.	Mark Fellers	124	58	7	943	46.8	12



Steve Fuller is Clemson's passing and total offense leader.

	PLAYS	RUSH	PASS	TOTAL
1.	Steve Fuller 1089	1737	4359	6096
2.	Homer Jordan 859	971	3643	4614
3.	Bobby Gage 594	1309	2448	3747
4.	Billy Hair 616	1579	1885	3464
5.	Tommy Kendrick 794	-484	3893	3409
6.	Ken Pengitore 703	898	2412	3310
	Ray Mathews 449	1886	907	2793
8.	Jimmy Addison 472	172	2616	2788
9.	Don King 574	684	2077	2761
10.	Harvey White 483	489	2103	2592
11.	Buddy Gore 601	2571	0	2571
12.	Ray Yauger 560	2439	50	2489
13.	Jim Parker 449	518	1895	2413
	Ken Callicutt	2256	99	2355
15.	Chuck McSwain 483	2320	0	2320
40				2020

CAR	FER R	FCFIV	/ING I	FADERS

CAREER RECEIVING LEADERS					
		NO.	YDS	AVG	
1.	Perry Tuttle	150	2534	16.9	
	Jerry Butler		2223	16.0	
3.	Phil Rogers	106	1469	13.9	
	John McMakin		1255	13.5	
	Glenn Smith		1576	17.9	
6.	Charlie Waters	68	1166	17.4	
	Jerry Gaillard		831	12.6	
8.	Bennie Cunningham		1044	16.3	
9.	Joey Walters		963	16.3	
	Wayne Bell		883	16.3	
	Frank Magwood		920	18.1	
	Edgar McGee		614	12.2	
	Ray Yauger		328	7.3	
	Jeff Stockstill		454	11.4	
15.	Gary Barnes		619	15.9	
	Gordy Bengel	39	601	15.4	
17.	Joe Blalock	38	773	20.4	
	Eddis Freeman		654	17.7	
19.	Bill Mathis	35	602	17.3	
	Lou Fogle	35	439	12.5	
	George Usry		394	11.6	
	Dwight Clark		571	17.3	
	Sam Anderson	31	403	13.0	
24.	Scott Jackson		467	15.6	
	Harry Pavilack	30	448	14.9	

CAREER PASS INTERCEPTIONS LEADERS

			NO	YDS	AVG	TD
	1.	Terry Kinard	17	147	8.6	0
	2.	Fred Knoebel	15	122	8.1	0
	3.	Eddie Geathers	12	114	9.5	0
	4.	Pete Cook	11	129	11.7	0
	5.	Ray Mathews	10	131	13.1	0
		Bobby Gage	10	97	9.7	0
		Steve Ryan		107	10.7	0
		Rex Varn	10	275	27.5	2
	9.	Dennis Smith	9	102	11.3	1
		Ben Anderson	9	76	8.4	0
8	11.	Archie Baker	8	79	9.8	1
		Peanut Martin		50	6.3	0
		Johnny Rembert	8	143	17.9	1
	14.	Bobby Johnson		73	10.4	1
		Randy Scott		29	4.1	0
		Hollis Hall		55	7.9	0
	17.	Don Kelley	6	178	29.7	1
		Richie Luzzi		85	14.2	0
		Dale Henry	6	74	12.3	0
		Phil Marion		54	9.0	0
		Bob Craig		39	6.5	0



H	larry Pavilack	6	31	5.2	
K	Gt Jackson		28	4.7	1
J	immy Catoe		24	4.0	0
25. L	arry Hefner	5	104	20.8	0
F	rank Liberatore	5	86	17.2	0
L	ynn Carson	5	65	13.0	0
	ackie Calvert		59	11.8	0
В	illy Davis	5	52	10.7	0
	Vayne Page	5	35	7.0	0
R	onnie Smith	5	35	7.0	0
В	utch Butler	5	31	6.2	0

CAREER PUNT RETURN LEADER	CAREER	PUNT	RETURN	LEADER
---------------------------	--------	------	--------	--------

			Cille LL	TULITO	
		NO	YDS	AVG	TD
1.	Shad Brayant		779	12.0	1
2	Don Kelley	56	632	11.3	,
3.	Willie Jordan		569	10.5	2
4.	Billy Davis		472	6.7	0
5.	Streak Lawton		456	17.5	0
6.	Richie Luzzi		441	7.9	2
7.	Bobby Gage		439	11.3	1
8.	Jackie Calvert		433	13.2	1
9.	Hugh Mauldin	32	336	10.5	0
	George Usry		336	9.6	0
11.	Frank Liberatore		325	11.2	0
	1 11 01		288	8.0	2
13.	U. A. V.		246	12.3	0
14.	Don King		229	10.0	0
	Bob Morgan		222	11.7	0

CAREER KICKOFF RETURN LEADERS

		NO	YDS	AVG	TD
1.	Warren Ratchford	44	968	22.0	0
2.	William Scott	36	723	20.1	0
3.	John Shields	30	647	21.6	0
4.	Buddy Gore	26	637	24.5	0
5.	Willie Jordan	29	610	21.0	0
6.	Jacky Jackson	27	578	21.4	0
7.	Bob Bosler		568	19.6	0
8.	David Thomas	23	522	22.7	0
9.	Jay Washington	25	514	20.6	0
10.	Bobby Gage	21	491	23.4	1
11.	Dennis Goss	21	461	22.0	0
12.	Mack Matthews	23	458	19.9	0
13.	Andy Headen	22	409	18.6	0
14.	Joel Wells	19	390	20.5	0
15.	Hal Davis	17	294	17.3	0

CAREER SCORING LEADERS

	TC		FGM×FGA	TP
1.	Obed Ariri		63x97	288
2.	Lester Brown 32		0	192
3.	Fred Cone		0	189
4.	Ray Mathews 28		0	168
5.	Cliff Austin	0	0	162
6.	Ray Yauger 23		0	140
7.	Chuck McSwain 23		0	138
	Eddie Seigler		30x60	134
	Steve Fuller 22		0	134
10.	Charlie Timmons 15		0	129
11.	Bill Mathis 20		0	126
12.	Glenn Smith		0	108
13.			0	102
	Perry Tuttle		0	102
15.	The state of the s		0	96
16.	Ron Scrudato	2	0	92
17.			0	90
18.	Mac Folger 14		0	84
	Jackie Calvert 14	0	0	84
20.	Bill McGuirt	0	0	78
21.	Lon Armstrong 0	53x59	7x15	74
	Joe Pagliei	2x2	0	74
23.	Frank Pearce 0	43x49	10x18	73
24.	Charles Radcliff 0	72x96	0	72
	Jacky Jackson 12	0	0	72
	John McMakin 12	0	0	72
	Bob Spooner 12	0	0	72
28.	George Ursy 11	4	0	70
29.	Bobby Gage 11	1x1	0	67
30.	Joe Blalock 11	0	0	66
	Don King 10	6x11	0	66
	Jack Miller 3	45	1	66
	Ken Callicutt	0	0	66
	Jerry Butler 11	0	0	66
35.	Bob Burgess 0	50x57	5x16	65
36.	Mike O'Cain	4	0	64

CAREER TOUCHDOWN RESPONSIBILITY LEADERS

	RU	SH	PASS	OTHER*	TOTAL
, i	1. Steve Fuller	22	22	0	44
- 4	2. Ray Mathews	20	11	0	94
- 5	3. Bobby Gage	8	24	8	39
4	Lester Brown	24	24	3	35
	Frad Cana	31	0	1	32
	5. Fred Cone	30	0	1	31
	Billy Hair	15	15	1	21
7	7. Cliff Austin	27	0	0	31
8	B. Homer Jordan	11	**	U	27
	Harvey White	11	15	0	26
41	Harvey White	. /	18	0	25
11). Don King	10	14	0	24
	Hay Yauger	16	1	7	24
	Tommy Kendrick	0	24	,	24
100	The state of the s	1 100	64	- 0	24

* - Includes punt return, kickoff return, pass receiving, interception return, and fumble return.

SINGLE SEASON	RUSHING	FADERS	
NO	YDS	AVG	TD
1. Cliff Austin '82 197	1064	5.4	14
2. Buddy Gore '67 230	1045	4.5	9
3. Lester Brown '78 202	1022	5.1	17
4. Ray Yauger '69 223	968	4.3	17
5. Fred Cone '50 184	845	4.6	14
6. Cliff Austin '81 163	824	5.1	14
7. Ken Callicutt 161	309	5.0	9
8. Joel Wells '56 174	803		4
9. Joel Wells '55 135	782	4.6	8
10. Buddy Gore '68 184	776	5.8	5
11. Wade Hughes '72 177		4.2	3
12. Ray Yauger '68 149	761	4.3	4
13. Buddy Gore '66 186	760	5.1	6
14. Marvin Sims '79 158	750	4.0	4
15. Ray Mathews '40	743	4.7	1
15. Ray Mathews '49 118	728	6.2	7

SINCLE	CEACONE	ACCINIO	LEADERO
SHACE	SEASON F	ASSING	LEADERS

				IN A SOL DON SOLD	ADLING		
		ATT	COMP	INT	PCT	YDS	TD
	Steve Fuller '77		106	8	51.7	1655	8
2.	Homer Jordan '81	196	107	9	54.6	1630	9
3.	Steve Fuller '78	187	101	4	54.0	1515	7
	Jimmy Addison '66		103	14	55.4	1491	10
5.	Tommy Kendrick '69	227	107	20	47.1	1457	10
6.	Tommy Kendrick '70	267	133	10	49.8	1407	8
7.	Ken Pengitore '73	188	82	8	43.6	1370	8
8.	Homer Jordan '80	172	85	8	49.4	1311	4
	Billy Lott '79		90	7	51.7	1184	7
10.	Tommy Kendrick '71	152	64	12	42.1	1040	6
11.	Thomas Ray '65	175	74	12	42.3		0
12	Billy Ammons '68	162	74			1019	4
10	Dilly Hariantonia do	102	2000	14	45.7	1006	5
	Billy Hair '51		67	12	40.9	1004	8
14.	Bobby Gage '47	109	47	13	43.1	1002	10
15.	Jimmy Addison '67	174	82	10	47.1	924	5

SINGLE SEASON TOTAL OFFENSE LEADERS

	HUSH	PASS	TOTAL
1. Steve Fuller '78	649	1515	2164
2. Homer Jordan '81	486	1630	2116
3. Steve Fuller '77	437	1655	2092
4. Ken Pengitore '73	571	1370	1941
5. Billy Hair '51	698	1004	1702
6. Homer Jordan '80	372	1331	1683
7. Billy Lott '79	385	1184	1569
8. Bobby Gage '47	502	1002	1504
9. Jimmy Addison '66	2	1491	1489
10. Steve Fuller '76	503	835	1338
11. Tommy Kendrick '69	-122	1457	1335
12. Jackie Calvert '50	714	557	1271
13. Bobby Gage '48	343	887	1230
14. Mark Fellers '74	444	783	1227
15. Billy Hair '50		644	1217
16. Ray Mathews	728	487	1215
17. Thomas Ray '65	146	1019	1165
18. Tommy Kendrick '70	246	1407	1161
19. Butch Butler '42	616	504	1120
20. Lowndes Shingler '60	274	790	1064
Cliff Austin '82	1064	0	1064
22. Buddy Gore '67		0	1045
23. Ken Pengitore '72	209	831	1040
24. Harvey White '57	197	841	1038



Year-By-Year Leaders

SCORING

1943 James Whitmire

1944 Bill Rogers

1927 1928 1929 1930 1931 1932 1933	J.M. Lambert E.R. Patterson Fred Hook Henry Woodward Gene Willimon Bill Dillard Randy Hinson	TDS 5 7 9 10 1 1 5 2 2 3 6	FG 0 0 0 0 0 0 0 0 0 0 0 0 0 0 0 0 0 0 0	PAT 1 0 0 4 0 0 0 0 0 0 0 0 0 0 0 0 0 0 0 0	TOT 31 42 54 64 6 30 12 12 18 36	1947 1948 1949 1950 1951	Jim Reynolds Marion Butler Dutch Leverman Chip Clark Jim Reynolds Ray Mathews Fred Cone Fred Cone	6 5 4 4 8 13 9 15 7 3 3 3	000000000000000000000000000000000000000	1 0 0 0 0 0 1 2 0 0 0 0 0	37 30 30 24 24 48 78 55 92 42 18 18 18	1963 F 1964 F 1965 F 1966 S 1967 F 1968 F 1969 F 1970 F 1971 F 1972 F 1973 S	Rodney Rogers Frank Pearce Hal Davis Hugh Mauldin Thomas Ray Jacky Jackson Buddy Gore Ray Yauger Eddie Seigler Eddie Seigler Eddie Seigler Smiley Sanders Mark Fellers	0 7 0 4 5 4 4 8 9 7 1 0 0 11 0 0 11 0 0 0	0 0 0 0 0 0 0 0 0 0 0 1 1 1 1 1 1 4 1 1 0	34 33 30 24 24 48 54 42 68 40 47 47 60 54
1936	Mac Folger Mac Folger Red Pearson	6 8 3	0	0 0 8	48 29	1953 1954	Dreher Gaskin Jim Coleman	5	0	0	30 31	1975 V 1976 S	Willie Jordan Steve Fuller	2 5	14	41 36
	Banks McFadden Shad Bryant	5	0	0	30 30	1955 1956 1957		7 8	0 0 0	0	43 48	1978 L	Lester Brown Lester Brown 1 Obed Ariri	9 0	0	54 102
	Shad Bryant Aubrey Rion	4	0	8 4	32 28		Bill Mathis	5	0	0	30 30	1980	Obed Ariri	0 16		62 ⁻ 87
	Charlie Timmons Marion Butler	9	0	23	77 36	1958 1959 1960	Bill Mathis	5 11 9	0 0 0	0 4 0	30 70 54		Cliff Austin Cliff Austin	9 0		54 84
	RUS	HIN	G					SSING			0,		RECEI	VING		
Year	Name		Att.	Gain	Avg.	-	Name	Att.			Yards	Year	Name	No	Yds	Ave
1935 1936	Joe Berry Mac Folger		99 144	457 522	4.5 3.6	1935 1936		72 99	42 32	.583	422 434	1938 1939	Gus Goins Joe Blalock	8	123	15.4
1937 1938	Don Willis		99	329	3.3	1937 1938	Bob Bailey Bob Bailey	88	35	.398	579	1940	Joe Blalock	15 10	322 211	21.5
1938	Don Willis Charlie Timmons		103 146	483 556	4.7 3.8	1939	Banks McFadden	35 70	18 31	.514	272 581	1941	Joe Blalock	13	240	18.5
1940	Chippy Maness		86	472	5.4	1940		51	19	.373	388	1942	Marion Craig Eddis Freeman	14 8	173 175	12.4 21.9
1941 1942	Charlie Timmons Marion Butler		149	635 616	4.3 4.2	1941	"Booty" Payne Marion Butler	90 90	36 38	.400	582 504	1944	Eddis Freeman	9	162	18.0
1943	James Whitmire		72	376	5.2	1943	Marion Butler	34	12	.353	166	1945 1946	Eddis Freeman Eddis Freeman	7 15	156 181	22.3
1944 1945	Sid Tinsley		126	479	3.8	1944	Sid Tinsely Marion Butler	51	11	.216	248	1947	Johnny Poulos	6	169	28.2
1945	Dewey Quinn Bobby Gage		89 58	392 264	4.4 4.5	1945		45 62	11 26	.244	239 501	1948	Oscar Thompson	19	333	17.5
1947	Bobby Gage		114	502	4.4	1947	Bobby Gage	109	47	.413	1002	1949 1950	Glenn Smith Glenn Smith	25 22	446 498	17.8 22.6
1948 1949	Ray Mathews Ray Mathews		113	646 728	5.7 6.0	1948	Bobby Gage Ray Mathews	105 72	42 24	.400	799 487	1951	Glenn Smith	39	632	16.2
1950	Fred Cone		184	845	4.6	1950		71	29	.408	644	1952 1943	Oscar Kempson	15	220	14.7
1951	Billy Hair		160	698	4.4	1951	Billy Hair	164	67	.409	1004	1943	Dreher Gaskin Scott Jackson	21 11	426 151	20.3
1952 1953	Red Whitten Don King		115 79	445 243	4.0 3.1	1952	Don King Don King	69 98	23 46	.333	317 706	1955	Joe Paglieli	10	233	23.3
1954	Joel Wells		74	352	4.8	1954	Don King	72	32	.444	468	1956 1957	Dalton Rivers Whitey Jordan	5 12	76 369	15.2 30.7
1955 1956	Joel Wells Joel Wells		135	782	5.8	1955	Don King Charlie Bussey	79	33	.418	586	1958	George Usry	18	171	9.5
1957	Bob Spooner		174 88	803 358	4.6 4.1	1957	Harvey White	68 95	26 46	.382	330 841	1959	Bill Mathis	18	319	17.7
1958	Doug Cline		103	450	4.3	1958	Harvey White	87	43	.494	492	1960 1961	Harry Pavilack Elmo Lam	17 17	272 237	14.2
1959 1960	Doug Cline Bill McGuirt		119	482 320	4.1 3.2	1959	Harvey White Lowndes Shingler	107 145	56 61	.523	770 790	1962	Johnny Case	13	213	16.4
1961	Ron Scrudato		99	341	3.4	1961	Jim Parker	98	46	.469	735	1963 1964	Lou Fogle	17	218	12.8
1962	Pat Crain		94	348	3.7	1962	Jim Parker	67	30	.448	431	1964	Hoss Hosteller Phil Rogers	8 36	103 466	12.9 12.9
1963 1964	Pat Crain Hal Davis		137 87	513 533	3.7 6.1	1963	Jim Parker Thomas Ray	117 59	52 21	.444	728 253	1966	Phil Rogers	42	574	13.7
1965	Hugh Mauldin		194	664	3.4	1965	Thomas Ray	175	74	.423	1019	1967 1968	Phil Rogers Charlie Waters	28	429	15.3
1966	Buddy Gore		186	750	4.0	1966	Jimmy Addison	186	103	.554	1491	1900	Jack Anderson	22 22	411 344	18.6 15.6
1967 1968	Buddy Gore Buddy Gore		230 184	1045 776	4.5 4.2	1967 1968	Jimmy Addison Billy Ammons	174 162	82 74	.471 .457	924 1006	1969	Charlie Waters	44	738	16.9
1969	Ray Yauger		223	968	4.3	1969	Tommy Kendrick	227	107	.471	1457	1970 1971	John McMakin John McMakin	40 29	532 421	13.3
1970 1971	Ray Yauger Rick Gilstrap		183	711	3.9	1970 1971	Tommy Kendrick	267	133	.498	1407	1972	Dennis Goss	21	385	18.3
1972	Wade Hughes		144 177	514 761	3.6 4.3	1971	Tommy Kendrick Ken Pengitore	152 131	64 55	.421	1040 831	1973	Bennie Cunningham	22	341	15.5
1973	Smiley Sanders		113	627	5.5	1973	Ken Pengitore	188	82	.436	1370	1974 1975	Bennie Cunningham Joe Walters	24 26	391 394	16.3
1974 1975	Ken Callicutt Ken Callicutt		161	809	5.0	1974 1975	Mark Fellers Willie Jordan	92	42	.457	783	1976	Jerry Butler	33	484	14.7
1976	Warren Ratchford	1	145 119	572 676	3.9 5.7	100000000000000000000000000000000000000	Steve Fuller	73 116	40 58	.548	728 835	1977	Jerry Butler	47	824	17.5
1977	Warren Ratchford		118	616	5.2	1977	Steve Fuller	205	106	.517	1655	1978 1979	Jerry Butler Perry Tuttle	58 36	908 544	15.7 15.1
1978 1979	Lester Brown Marvin Sims		202 158	1022	5.1	1978	Steve Fuller Billy Lott	187 174	101	.540	1515	1980	Perry Tuttle	53	915	17.3
1980	Chuck McSwain		114	743 544	4.7 4.8	1980	Homer Jordan	172	90 85	.517 .494	1184	1981	Perry Tuttle	52	883	17.0
1981	Cliff Austin		163	824	5.1	1981	Homer Jordan	196	107	.546	1630	1982	Jeff Stockstill	25	247	9.9
1982	Cliff Austin		197	1064	54	1982	Homer Jordan	100	55	550	674	Lead	lers are based on numb	erorrec	eptions.	

1982 Homer Jordan

100

1064

197

674

.550

1961 Ron Scrudato

1962 Rodney Rogers

34

KICKOFF RETURN YARDS

				_
Year	Name	No.	Yds	Ave
1938	Shad Bryant	5	132	26.4
1939	Shad Bryant	3	54	18.0
1940	Booty Payne	2	43	21.5
1941	Charlie Timmons	6	155	25.8
1942	Marion Craig	5	90	18.0
1943	Bill Rogers	7	138	19.7
1944	Sid Tinsley	9	247	27.4
1945	Butch Butler	8	156	19.5
1946	Bill Rogers	4	84	21.0
1947	Bobby Gage	10	244	24.4
1948	Ray Matthews	6	134	22.3
1949	Fred Cone	7	148	21.1
1950	Jackie Calvert	6	89	14.8
1951	Billy Hair	7	185	26.4
1952	Buck George	7	140	20.0
1953	Joe Paglieli	5	99	19.8
1954	Joe Paglieli	7	138	19.7
1955	Joel Wells	8	181	22.6
1956	Joel Wells	6	140	23.3
1957	George Usry	4	105	26.3
1958	Charlie Horne	6	144	24.0
1959	Bill Mathis	10	294	29.4
1960	Ray Matthews	7	104	14.9
1961	Wendal Black	10	213	21.3
1962	Mack Matthews	10	215	21.5
1963	Mack Matthews	6	139	23.2
1964	Hugh Mauldin	7	181	25.6
1965	Tom Duley	14	311	22.2
1966	Jack Jackson	16	368	23.0
1967	Jack Jackson	11	210	19.1
1968	Jack Anderson	10	257	25.7
1969	John Shields	25	539	21.6
1970	Bob Bosler	28	568	20.3
1971	Dennis Goss	15	355	23.7
1972	David Thomas	23	522	22.7
1973	Jay Washington	22	474	21.5
1974	Warren Ratchford	20	480	24.0
1975	Willie Scott	26	541	20.8
1976	Warren Ratchford	12	226	18.9
1977	Willie Jordan	14	298	21.3
1978	Willie Jordan	11	232	21.1
1979	Andy Headen	10	214	21.4
1980	Andy Headen	12	195	16.3
1981	Perry Tuttle	12	266	22.2
1982	Steve Griffin	9	172	19.1
	ers based on total retu		1202 ()	

-- Leaders based on total return yards.

INTERCEPTIONS

Year	Name	No.	Yds
1939	Shad Bryant	3	29
1939	Banks McFadden	2	27
1940	Charlie Timmons	4	5
1941	Charlie Wright	4	44
1942	Butch Butler	4	37
1943	Butch Butler	3	3


1944	Billio D		
	Eddie Fragers	3	22
111111111111111111111111111111111111111			24
		_	10
	Pay Matthews		66
	lim Developed		49
			13
			68
			37
			47
			85
			14
			52
			6
			34
			9
			106
			29
			3
			16
	#		48
			0
			17
			31
			54
			24
			29
			156
	the state of the s		57
			16
			65
	The state of the s		47
		2	9
			6
			67
			148
			93
			20
			51
1302	Johnny Hembert	6	128
	1944 1945 1946 1947 1948 1949 1950 1951 1952 1953 1954 1955 1956 1957 1958 1959 1960 1961 1962 1963 1964 1965 1966 1967 1968 1969 1970 1971 1972 1973 1974 1975 1976 1977 1978 1979 1980 1981 1982	1945 Eddis Freeman 1946 Gerald Levermar 1947 Ray Matthews 1948 Ray Matthews 1949 Jim Reynolds 1950 Fred Knoebel 1951 Fred Knoebel 1952 Pete Cook 1953 Ken Moore 1954 Don King 1955 Charlie Bussey 1956 Joel Wells 1957 Doug Cline 1958 Bobby Morgan 1959 George Usry 1960 Joe Anderson 1961 Harry Pavilack 1962 Rodney Rogers 1963 Jimmy Bell 1964 Jimmy Bell 1965 Wayne Page 1966 Phil Marion 1967 Richie Luzzi 1968 John Fulmer 1969 Dale Henry 1970 Don Kelley 1971 Bobby Johnson 1972 Bobby Johnson 1973 Lynn Carson 1974 Dennis Smith 1975 Peanut Martin 1976 Randy Scott 1977 Steve Ryan 1978 Rex Varn 1979 Terry Kinard 1980 Eddie Geathers 1981 Terry Kinard	1945 Eddis Freeman 1946 Gerald Leverman 1947 Ray Matthews 1948 Ray Matthews 1949 Jim Reynolds 1950 Fred Knoebel 1951 Fred Knoebel 1952 Pete Cook 1953 Ken Moore 1954 Don King 1955 Charlie Bussey 1956 Joel Wells 1957 Doug Cline 1958 Bobby Morgan 1959 George Usry 1960 Joe Anderson 1961 Harry Pavilack 1962 Rodney Rogers 1963 Jimmy Bell 1964 Jimmy Bell 1965 Wayne Page 1966 Phil Marion 1967 Richie Luzzi 1968 John Fulmer 1969 Dale Henry 1970 Don Kelley 1971 Bobby Johnson 1972 Bobby Johnson 1973 Lynn Carson

-- Leaders based on number of interceptions. Ties broken by return yards gained.

128

PUNTING

Year	Name	No	Yds	Ave	
1938	Bob Bailey	44	1631	37.1	
1939	Banks McFadden	65	2828	43.5	
1940	Chippy Maness	51	1989	39.0	
1941	Booty Payne	47	1931	41.1	
1942	Butch Butler	73	2679	36.7	
1943	Butch Butler	32	1316	41.1	
1944	Sid Tinsley	52	2070	39.8	
1945	Butch Butler	50	1864	37.3	
1946	Gerald Leverman	30	1067	35.5	
1947	Bobby Gage	52	2054	39.5	
1948	Bobby Gage	37	1317	35.6	
1949	Jackie Calvert	26	1087	41.8	
1950	Billy Hair	18	610	33.9	
1951	Billy Hair	39	632	29.7	



Perry Tuttle led Clemson in receiving three consecutive years, 1979-1981.

1952	Jack Shown	55	2073	37.7
1953	Don King	18	668	37.1
1954	Joe Paglieli	26	955	36.7
1955	Joe Paglieli	20	782	39.1
1956	Charlie Bussey	39	1410	36.1
1957	Charlie Horne	22	695	31.6
1958	Bill Mathis	22	787	
1959	Lowndes Shingler	24	858	35.8
1960	Eddie Werntz	38	1376	35.8
1961	Eddie Werntz	56	2249	36.2
1962	Eddie Werntz	41	1167	40.2
1963	Hugh Mauldin	37	1157	40.7
1964	Don Barfield	60	2191	31.3
1965	Don Barfield	62		36.5
1966	Don Barfield	55	2503	40.4
1967	Sammy Cain	64	2132	38.7
1968	Sammy Cain		2423	37.9
1969	Sammy Cain	60	2235	37.3
1970	Jack Anderson	48	1785	37.3
1971	Tony Anderson	35	1434	41.0
1972		73	2714	37.2
1973	Tony Anderson	71	2724	38.4
1974	Mitch Tyner	61	2552	41.8
1975	Mitch Tyner	66	2649	40.1
1976	Richard Holliday	31	1083	35.0
	Mike O Cain	55	2110	38.4
1977	David Sims	64	2462	38.7
1978	David Sims	50	2010	40.2
1979	David Sims	79	3468	43.9
1980	Richard Hendley	52	2001	38.5
1981	Dale Hatcher	44	1908	43.4
1982	Dale Hatcher	46	1871	40.7

-- Leaders based on 3.6 punts per game, or largest number of punts that season if no one attempted 3.6 per game.

PUNT RETURN YARDS

Year		No.	Yds	Ave
1938	, , , , , ,	27	487	18.0
1939		31	202	6.5
1940	PP)	22	169	7.7
1941	Butch Butler	23	225	9.8
1942		24	164	6.8
1943	Butch Butler	13	114	8.8
1944	Sid Tinsley	17	142	8.4
1945	Butch Butler	26	280	10.8
1946	Hal Leonard	8	73	9.1
1947	Bobby Gage	14	98	7.0
1948	Bobby Gage	12	303	25.3
1949	Jackie Calvert	15	131	8.7
1950	Jackie Calvert	14	225	16.1
1951	Billy Hair	13	146	11.2
1952	Pete Cook	14	134	14.0
1953	Don King	4	36	9.0
1954	Joe Paglieli	7	134	19.1
1955	Jim Coleman	4	77	19.3
1956	Jim Coleman	10	113	11.3
1957	George Usry	8	59	7.4
1958	Bobby Morgan	11	154	14.0
1959	George Usry	17	183	10.8
1960	Harry Pavilack	6	112	18.7
1961	Elmo Lam	8	179	22.4
1962	Mack Matthews	4	96	24.0
1963	Hugh Mauldin	17	193	11.4
1964	Hugh Mauldin	9	100	11.1
1965	Jacky Jackson	8	73	9.1
1966	Frank Liberatore	11	122	11.1
1967	Richie Luzzi	21	143	6.8
1968	Richie Luzzi	16	178	11.1
1969	Don Kelley	19	165	8.7
1970	Don Kelley	24	389	16.2
1971	Jeff Siepe	9	148	16.4
1972	Jeff Siepe	25	125	5.0
1973	Peanut Martin	18	158	8.8
1974	Joey Walters	9	84	9.3
1975	Stan Rome	12	100	8.3
1976	Joey Walters	15	88	5.9
1977	Willie Jordan	33	300	9.1
1978	Willie Jordan	21	269	12.1
1979	Hollis Hall	27	160	5.9
1980	Terry Kinard	12	50	4.2
1981	Billy Davis	34	275	8.1
1982	Billy Davis	24	160	6.7
Leade	ers based on total retu	rn vards		

Highs & Lows

LOWEST RUSHING GAMES BY CLEMSON

Yds.	Site, Opponent, Score	Date
-15	a-Boston College (7-14)	10/10/42
-1	a-Boston College (22-32)	10/26/47
6	h-Wake Forest (14-16)	10/4/47
8	a-South Carolina (6-33)	10/21/43
19	a-Auburn (0-51)	10/11/69

LOWEST RUSHING GAMES BY OPPONENTS

Yds.	Site, Opponent, Score	Date
-21	a-Furman (34-6)	11/22/41
-17	h-Furman (41-0)	11/6/48
-14	h-Kentucky (24-6)	10/2/82
-11	a-Furman (14-3)	11/25/39
-9	h-Auburn (34-18)	11/22/47

LOWEST RUSHING GAMES BY BOTH TEAMS

	Yds. and Teams	Site, Score	Date
119	(CU 46, South Carolina 73)-	a-(8-13)	10/21/54
121	(CU 56, Virginia Military 65)	1-(0-0)	9/26/42
129	(CU 67, Baylor 62)	2-(18-24)	12/31/79
130	(CU 69, Georgia Tech 61)	a-(0-27)	9/28/63
160	(CU 98, Wake Forest 62)	a-(28-7)	9/24/60
164	(CU 6, Wake Forest 158)	h-(14-16)	10/4/47
164	(CU 111, N.C. State 53)	a-(7-0)	9/29/62
168	(CU 134, Maryland 34)	a-(17-19)	10/15/60
168	(CU 162, Maryland 6)	a-(16-0)	11/9/68
169	(CU 140, N.C. State 29)	h-(23-0)	10/10/59
169	(CU 93, Auburn 76)	a-(14-24)	10/28/61
1-Lync	chburg, VA 2-Atlanta, GA (Peach Bowl)		

HIGHEST RUSHING GAMES BY CLEMSON

Yds.	Site, Opponent, Score	Date
536	h-Wake Forest (82-24)	10/31/81
516	h-Presbyterian (76-0)	9/22/45
448	h-Furman (41-0)	11/6/48
439	h-Presbyterian (66-0)	9/21/57
436	h-Presbyterian (55-0)	9/23/50

HIGHEST RUSHING GAMES BY OPPONENTS

Yds.	Site, Opponent, Score	Date
478	a-Tulane (20-36)	11/18/44
475	a-Oklahoma (3-52)	9/30/72
458	a-South Carolina (20-56)	11/22/75
444	a-Wake Forest (20-36)	10/17/70
437	a-Alabama (0-56)	9/20/75
434	a-Texas A&M (0-24)	9/14/74

HIGHEST RUSHING GAMES BY BOTH TEAMS

	Yds. and Teams	Site, Score	Date
707	(CU 397, South Carolina 310)	h-(41-23)	11/25/78
697	(CU 433, South Carolina 264)	h-(39-21)	11/23/74
690	(CU 232, South Carolina 458)	a-(20-56)	11/22/75
671	(CU 283, N.C. State 388)	a-(21-38)	10/23/76
653	(CU 390, North Carolina 263)	h-(54-32)	11/9/74
635	(CU 160, Oklahoma 475)	a-(3-52)	9/30/72
633	(CU 398, Presbyterian 235)	h-(69-7)	9/17/49
629	(CU 300, North Carolina 329)	h-(23-27)	11/6/76
624	(CU 536, Wake Forest 88)	h-(82-24)	10/31/81
610	(CU 251, South Carolina 359)	a-(20-32)	11/24/73

LOWEST PASSING GAMES BY CLEMSON

Yds. Comp. Att.	Site, Opponent, Score	Date
-1 (1 for 6)	a-Maryland (6-6)	10/10/56
0 (0 for 3)	1-George Washington (27-0)	11/5/38
0 (0 for 4)	h-Presbyterian (32-13)	9/19/42
0 (0 for 2)	a-South Carolina (6-33)	10/21/43
0 (0 for 2)	a-South Carolina (20-13)	10/19/44
0 (0 for 8)	a-South Carolina (0-6)	10/23/52
0 (0 for 6)	a-Fordham (12-12)	11/8/52
0 (0 for 5)	h-Presbyterian (33-7)	9/19/53
0 (0 for 0)	a-South Carolina (7-0)	10/25/56
0 (0 for 2)	h-Virginia Tech (21-6)	11/23/56
	1-Greenville, S.C.	

LOWEST PASSING GAMES BY OPPONENTS

Yds. Comp. Att.	Site, Opponent, Score	Date
0 (0 for 10)	h-Presbyterian (26-0)	9/17-38
0 (0 for 0)	a-Wake Forest (7-0)	10/28/38
0 (0 for 7)	a-George Washington (19-0)	10/31/41
0 (0 for 4)	a-Miami, Fla. (6-7)	11/2/45

0 (0 for 7)	a-The Citadel (20-0)	12 4 48
0 (0 for 2)	h-Presbyterian (69-7)	9/17/49
0 (0 for 9)	a-South Carolina (14-14)	10/19/50
0 (1 for 9)	a-Virginia (20-7)	9/24/55
0 (0 for 13)	a-Rice (19-0)	10/31/59

LOWEST PASSING GAMES BY BOTH TEAMS

	EG II EG I I AGGIII G GAIII EG	DI DOILI ILAM	,
	Yds. and Teams	Site, Score	Date
4	(CU 4, George Washington, 0)	a-(19-0)	10/31/41
11	(CU-1, Maryland 12)	a-(6-6)	11/10/56
27	(CU 0, South Carolina 27)	a-(20-13)	10/19/44
33	(CU 27, Furman 6)	a-(14-3)	11/25/39
33	(CU 12, Presbyterian 21)	h-(34-0)	9/23/44
34	(CU 34, Rice 0)	a-(19-0)	10/31/59
39	(CU 10, Tulane 29)	a-(0-13)	11/3/40
39	(CU 39, Virginia 0)	a-(20-7)	9/24/55
40	(CU 0, Virginia Tech 40)	h-(21-6)	11/3/56
42	(CU 39, George Washington 3)	h-(0-7)	11/7/42

HIGHEST PASSING GAMES BY CLEMSON

Yds. Comp. Att.	Site, Opponent, Score	Date
364 (13 of 26)	a-Duke (30-35)	10 19 63
342 (23 of 48)	a-North Carolina (13-17)	11/6/65
315 (13 of 21)	h-Virginia (40-35)	9/24/66
300 (18 of 30)	a-Georgia Tech (28-33)	9/22/75
290 (15 of 31)	a-Duke (27-34)	11/8/69
280 (11 of 16)	a-Furman (35-7)	11/8/47

HIGHEST PASSING GAMES BY OPPONENTS

Yds. Comp. Att.	Site, Opponent, Score	Date
387 (23 of 37)	1-Pittsburgh (3-34)	12/30/77
368 (31 of 47)	a-Rice (10-29)	9/23/72
360 (21 of 36)	h-Duke (39-22)	10/19/68
341 (15 of 30)	a-Florida State (13-38)	11/7/70
316 (14 of 27)	h-South Carolina (32-38)	11/21/70
312 (26 of 48)	h-Virginia (40-35)	10/17/66
	1-Jacksonville Fla (Gator Bowl)	

HIGHEST PASSING GAMES BY BOTH TEAMS

1	ds. and Teams	Site, Score	Date
627	(CU 315, Virginia 312)	h-(40-35)	9/24/66
578	(CU 237, Florida State 341)	a-(13-38)	11/7/70
547	(CU 187, Duke 360)	h-(39-22)	10/19/68
545	(CU 158, Pittsburgh 387)	1-(3-34)	12/30/77
536	(CU 244, Duke 292)	h-(10-21)	10/24/70
502	(CU 290, Duke 212)	a-(27-34)	11/8/69
498	(CU 364, Duke 134)	a-(30-35)	10/19/63
485	(CU 117, Rice 368)	a-(10-29)	9/23/72
483	(CU 240, Duke 243)	a-(38-10)	10/17/81
483	(CU 220, Wake Forest 263)	h-(82-24)	10/31/81
	1-Jacksonville, Fla. (Gator Bowl)		

LOWEST TOTAL OFFENSE GAMES BY CLEMSON

Yds.	Site, Opponent, Score	Date
8 (8 rush, 0 pass)	a-South Carolina (6-33)	10/21/43
51 (48 rush, 3 pass)	a-N.C. State (0-18)	10/11/47
63 (53 rush, 10 pass)	a-Tulane (0-13)	11/3/40
85 (-15 rush, 100 pass)	a-Boston College (7-14)	10/10/42
90 (68 rush, 22 pass)	a-Maryland (0-34)	11/14/64
94 (19 rush, 75 pass)	a-Auburn (0-51)	10/11/69

LOWEST TOTAL OFFENSE GAMES BY OPPONENTS

Yds.	Site, Opponent, Score	Date
-12 (-17 rush, 5 pass)	h-Furman, (41-0)	11/6/48
-5 (-11 rush, 6 pass)	a-Furman (14-3)	11/25/39
29 (29 rush, 0 pass)	a-The Citadel (20-0)	12/4/48
35 (-21 rush, 56 pass)	a-Furman (34-6)	11/22/41
41 (20 rush, 21 pass)	a-Virginia (35-0)	10/26/63
57 (57 rush, 0 pass)	h-Presbyterian (26-0)	9/17/38

LOWEST TOTAL OFFENSE GAMES BY BOTH TEAMS

	Yds. and Teams	Site, Score	Date
179	(CU 56-55, Virginia Military 65-3)	1-(0-0)	9/26/42
250	(CU 228-27, Furman - 11-6)	a-(14-3)	11/25/39
273	(CU 69-37, Georgia Tech 61-106)	a-(0-27)	9/28/63
273	(CU 109-76, Wake Forest 88-0)	a-(7-0)	10/28/38
275	(CU 119-4, George Washington 152-0)	a-(19-0)	10/31/41
283	(CU 97-92, Miami (FL) 94-0)	a-(6-7)	11/2/45
291	(CU 174-10, South Carolina 66-41)	a-(0-0)	10/25/45
310	(CU 155-98, Presbyterian 57-0)	h-(26-0)	9/17/38
313	(CU 105-34, Furman 115-59)	h-(10-7)	11/24/38
316	(CU 217-39, George Washington 57-3)	h-(0-7)	11/7/42
	1-Lynchburg, VA		



HIGHEST TOTAL OFFENSE GAMES BY CLEMSON

Yds.	Site, Opponent, Score	Date
756 (536 rush, 220 pass)	h-Wake Forest (82-24)	10/31/81
597 (516 rush, 83 pass)	h-Presbyterian (76-0)	9/22/45
567 (322 rush, 245 pass)	h-Citadel (58-3)	9/16/78
563 (323 rush, 240 pass)	a-Duke (38-10)	10/17/81
558 (436 rush, 122 pass)	h-Presbyterian (55-0)	9/23/50
556 (433 rush, 123 pass)	h-South Carolina (39-21)	11/23/74
550 (419 rush, 131 pass)	a-Virginia (30-14)	10/14/78
550 (342 rush, 208 pass)	a-Wake Forest (51-6)	11/4/78

HIGHEST TOTAL OFFENSE GAMES BY OPPONENTS

Yds.	Site, Opponent, Score	Date
616 (458 rush, 158 pass)	a-South Carolina (20-56)	11/22/75
566 (179 rush, 387 pass)	I-Pittsburgh (3-34)	12/30/77
551 (364 rush, 187 pass)	a-Tennessee (28-29)	10/26/74
546 (254 rush, 292 pass)	h-Duke (10-21)	10/24/70
523 (283 rush, 240 pass)	h-Auburn (0-44)	10/10/70
517 (287 rush, 230 pass)	a-South Carolina (13-27)	11/22/69
516 (359 rush, 157 pass)	a-South Carolina (20-32)	11/24/73
	1-Jacksonville, Fla. (Gator Bowl)	

HIGHEST TOTAL OFFENSE GAMES BY BOTH TEAMS

1	ds and Teams	Site, Score	Date
1107	(CU 536-220, Wake Forest 88-263)	h-(82-24)	10/31/81
1009	(CU 232-161, South Carolina 458-158)	a-(20-56)	11/22/75
997	(CU 305-187, Duke 145-360)	h-(29-22)	10/19/68
978	(CU 390-193, North Carolina 263-132)	h-(54-32)	11/9/74
928	(CU 433-123, South Carolina 264-108)	h-(39-21)	11/23/74
915	(CU 283-138, N.C. State 388-106)	a-(21-38)	10/23/76
904	(CU 275-227, Virginia 315-87)	h-(32-27)	10/13/73
903	(CU 159-315, Virginia 117-312)	h-(40-35)	9/24/66
901	(CU 226-124, Tennessee 364-187)	a-(28-29)	10/26/74
888	(CU 323-240, Duke 82-243)	a-(38-10)	10/17/81

HIGHEST INDIVIDUAL TOTAL OFFENSE GAMES BY CLEMSON

Yds.	Player	Site, Opp., Score	Date
374 (141 rush, 233 pass)	Bobby Gage	h-Auburn (34-18)	11/22/47
335 (12 rush, 323 pass)	Thomas Ray	a-North Carolina (13-17)	11/6/65
312 (100 rush, 212 pass)	Ken Pengitore	a-North Carolina (37-29)	11/10/73
312 (42 rush, 270 pass)	Homer Jordan	h-Maryland (21-7)	11/14/81
310 (83 rush, 227 pass)	Ken Pengitore	h-Virginia (32-27)	10/13/73
297 (174 rush, 123 pass)	Billy Hair	h-Presbyterian (53-6)	9/22/51
297 (113 rush, 184 pass)	Billy Hair	h-Auburn (34-0)	11/26/51
290 (47 rush, 243 pass)	Mike O'Cain	a-North Carolina (38-35)	11/8/75
289 (104 rush, 185 pass)	Billy Hair	h-Duquesne (53-20)	11/4/50
288 (37 rush, 251 pass)	Willie Jordan	a-Georgia Tech (28-33)	9/27/75

HIGHEST INDIVIDUAL TOTAL OFFENSE GAMES BY OPPONENTS

Yds.	Player	Site, Team Score	Date
402 (15 rush, 387 pass)	Matt Cavanaugh	1-Pittsburgh (3-34)	12/30/77
352 (40 rush, 312 pass)	Bob Davis	h-Virginia (40-35)	9/24/66
346 (-22 rush, 368 pass)	Bruce Gadd	a-Rice (10-29)	9/23/72
318 (31 rush, 287 pass)	Leo Hart	h-Duke (10-21)	10/24/70
318 (2 rush, 316 pass)	Tommy Suggs	h-S. Carolina (32-28)	11/21/70
306 (185 rush, 121 pass) 1-Jacksonville, FL (Gato	Jeff Grantz or Bowl)	a-S. Carolina (20-32)	11/24/73

MOST INDIVIDUAL RUSHING ATTEMPTS BY CLEMSON

Attempts	Player	Site, Opp., Score	Date
36 (133 yards)	Jim Shirley	a-N.C. State (6-0)	10/6/51
36 (202 yards)	Ray Yauger	h-W. Forest (28-14)	10/18/69
35 (201 yards)	Ray Yauger	h-N. Carolina (24-14)	11/16/68
33 (163 yards)	Fred Cone	a-Auburn (41-0)	11/25/50
33 (234 yards)	Don King	a-Fordham (12-12)	11/8/52
32 (92 yards)	Buddy Gore	h-S. Carolina (3-7)	11/23/68
31 (81 yards)	Fred Cone	1-Miami, FL (15-14)	1/1/51
31 (144 yards)	Hugh Mauldin	h-TX Christian (3-0)	10/23/65
31 (131 yards)	Buddy Gore	a-N. Carolina (17-0)	11/4/67
31 (189 yards)	Buddy Gore	a-S. Carolina (23-12)	11/25/67

1-Miami, FL (Orange Bowl)

MOST INDIVIDUAL RUSHING ATTEMPTS BY OPPONENTS

Attempts	Player	Site, Opp., Score	Date
45 (249 yards)	James McDougald	a-W. Forest (14-20)	10/9/76
32 (184 yards)	Don McCauley	h-N. Carolina (7-42)	11/14/70
32 (178 yards)	Charlie Wysocki	h-Maryland (0-19)	9/15/79
30 (106 yards)	Charlie Wysocki	a-Maryland (7-34)	11/15/80
28 (228 yards)	Mike Voight	a-N. Carolina (38-35)	11/8/75
28 (197 yards)	Steve Atkins	a-Maryland (28-24)	11/18/78
28 (168 yards)	George Rogers	h-S. Carolina (27-6)	11/22/80
28 (111 yards)	Herschel Walker	h-Georgia (13-3)	9/19/81
27 (89 yards)	Mike Ramseur	1-Wake Forest	11/27/82
24 (227 yards) 1 at Tokyo, Japan	Ted Brown	h-N.C. State (7-45)	10/25/75

HIGHEST INDIVIDUAL RUSHING GAMES BY CLEMSON

Yds.	Player	Site, Opp., Score	Date
260 (27 carries)	Cliff Austin	h-Duke (49-14)	10/16/82

234 (33 carries) 204 (15 carries) 202 (36 carries) 201 (35 carries) 197 (27 carries) 189 (31 carries) 182 (6 carries) 179 (13 carries)	Don King Buck George Ray Yauger Ray Yauger Ken Callicutt Buddy Gore Bobby Gage Hal Davis	a-Fordham (12-12) h-Presbyterian (53-13) h-Wake Forest (28-14) h-North Carolina (24-14) h-South Carolina (39-21) a-South Carolina (23-12) h-Presbyterian (42-0) h-Virginia (29-7)	11 8 52 9 20 52 10 18 69 11 16 68 11 23 74 11 25 67 9 20 47
178 (19 carries)	Lester Brown	h-Virginia (29-7) a-Virginia (30-14)	10/31/64

HIGHEST INDIVIDUAL RUSHING GAMES BY OPPONENTS

Vd-			
Yds.	Player	Site, Team, Score	Date
256 (19 carries)	Steve Wadiak	a-S. Carolina (14-14)	
249 (45 carries)			10/19/50
	James McDougald	a-W. Forest (20-36)	10.9.76
230 (20 carries)	Larry Hopkins	a-W. Forest (20-36)	10/17/70
228 (28 carries)	Mike Voight		
		a-N. Carolina (38-35)	11/8/75
227 (24 carries)	Ted Brown	h-N.C. State (7-45)	11/25/75
217 (16 carries)	Brent Cunningham		
	The state of the s	a-Ga. Tech (7-28)	10/3/70
204 (22 carries)	Bubba Bean	h-Texas A&M (15-30)	10/6/73
197 (28 carries)	Steve Atkins		
		a-Maryland (28-14)	11/18/78
184 (32 carries)	Don McCauley	h-N. Carolina (7-42)	11/14/70
182 (18 carries)	Bubba Bean	a-Texas A&M (0-24)	
		a country (n. Ca)	9/14/74

HIGHEST INDIVIDUAL PASSING GAMES BY CLEMSON

Yds.	Player	Site, Opp., Score	Date
323 (21 of 43)	Thomas Ray	a-North Carolina (13-17)	11/6/65
283 (12 of 19)	Jimmy Addison	h-Virginia (40-35)	9 24 66
270 (20 of 29)	Homer Jordan	h-Maryland (21-7)	11/14/81
258 (13 of 24)	Harvey White	a-Furman (45-6)	11/30/57
252 (9 of 14)	Tommy Kendrick	1-Virginia (32-15)	10/16/71
251 (13 of 21)	Willie Jordan	a-Georgia Tech (28-33)	9/27/75
246 (11 of 23)	Jim Parker	a-Duke (30-35)	10/19/63
245 (9 of 11)	Bobby Gage	a-Furman (35-7)	11/8/47
244 (23 of 39)	Tommy Kendrick	h-Duke (10-21)	10/24/70
		1-Richmond, Va. (Tobacco I	

HIGHEST INDIVIDUAL PASSING GAMES BY OPPONENTS

Yds.	Player	Site, Team, Score	Date
387 (23 of 36)	Matt Cavanaugh	1-Pittsburgh (3-34)	12/30/77
368 (31 of 46)	Bruce Gadd	a-Rice (10-29)	9/23/72
316 (19 of 34)	Leo Hart	h-Duke (39-22)	10/19/68
316 (19 of 29)	Tommy Suggs	h-S. Carolina (32-38)	11/21/70
312 (26 of 48)	Bob Davis	h-Virginia (40-35)	9/24/66
299 (17 of 32)	Gary Schofield	2-Wake Forest	11/27/82
287 (26 of 36)	Leo Hart	h-Duke (10-21)	10/24/70
283 (28 of 56)	Jay Venuto	a-W. Forest (35-33)	11/1/80
1-Jacksonville, I	FL (Gator Bowl), 2-Tokyo, J		

HIGHEST INDIVIDUAL PASS RECEPTION GAMES BY CLEMSON

No. & Yds.	Player	Site, Opp., Score	Date
11 (129 yards)	Phil Rogers	a-North Carolina (13-17)	11/6/65
10 (144 yards)	Charlie Waters	h-Alabama (13-38)	10/25/69
10 (124 yards)	Perry Tuttle	a-W. Forest (35-33)	11/1/80
10 (151 yards)	Perry Tuttle	h-Maryland (21-7)	11/14/81
9 (90 yards)	John McMakin	a-Florida State (13-38)	11/7/70
8 (87 yards)	Jimmy Abrams	h-Alabama (10-13)	10/28/67
8 (101 yards)	Charlie Waters	h-Georgia (0-30)	9/27/69
8 (141 yards)	Jim Lanzendoen	h-Virginia (32-27)	10/13/73
8 (108 yards)	Perry Tuttle	1-Baylor (18-24)	12/31/79
8 (92 yards)	Perry Tuttle	a-Georgia (16-20)	9/20/80
11 other players by	aug caught 7 naceas in one		

11 other players have caught 7 passes in one game

1-Atlanta, Ga. (Peach Bowl)

HIGHEST INDIVIDUAL PASS RECEPTION GAMES BY OPPONENTS

No. & Yds.	Player	Site, Team, Score	Date
13 (209 yards)	Henley Carter	h-Duke (39-22)	10/19/68
13 (149 yards)	Wes Chesson	a-Duke (10-21)	10/24/70
12 (115 yards)	Phil Denfeld	h-Wake Forest (82-24)	10/31/81
11 (131 yards)	Larry Seivers	a-Tennessee (19-21)	10/2/76
11 (113 yards)	John Tice	a-Maryland (24-22)	11/13/82
10 (83 yards)	Darryl Hill	h-Maryland (21-6)	11/16/63
10 (113 yards)	Ed Carrington	h-Virginia (40-35)	9/24/66
10 (109 yards)	Edwin Collins	a-Rice (10-29)	9/23/72
10 (163 yards)	Gordon Jones	1-Pittsburgh (3-34)	12/30/77
9 (97 yards)	Charlie Carr	h-N. Carolina (27-3)	11/5/66
9 (109 yards)	Gary Winrow	h-W. Forest (28-14)	10/18/69
9 (96 yards)	Bill Davis	2-Virginia (32-15)	10/16/71
1-Jacksonville, F	L (Gator Bowl) 2-Ric	hmond, VA (Tobacco Bowl)	

MOST INDIVIDUAL PASSING ATTEMPTS BY CLEMSON

No. (Comp. Yds.)	Player	Site, Opp., Score	Date
48 (27, 237 yards)	Tommy Kendrick	a-FL State (13-38)	11/7/70
43 (21, 323 yards)	Thomas Ray	a-N. Carolina (13-17)	11/6/65
40 (20, 225 yards)	Tommy Kendrick	h-Georgia (0-30)	9/27/69
39 (23, 244 yards)	Tommy Kendrick	h-Duke (10-21)	10/24/70
38 (18, 183 yards)	Jimmy Addison	h-Alabama (10-13)	10/28/67
34 (21, 242 yards)	Tommy Kendrick	a-W. Forest (20-36)	10/17/70
34 (11, 80 yards)	Tommy Kendrick	h-N. Carolina (7-42)	11/14/70
34 (17, 204 yards)	Billy Lott	1-Baylor (18-24)	12/31/79
30 (14, 116 yards)	Billy Ammons	h-Aubum (10-21)	10/12/68
1-Atlanta, GA (Per	ach Bowl)		



MOST INDIVIDUAL PASSING ATTEMPTS BY OPPONENTS Site, Opp., Score Date No. (Comp. Yds.) Player 11/1/80 a-W. Forest (35-33) 56 (28, 283 yards) Jay Venuto 9/23/72 h-Virginia (40-35) Bob Davis 48 (26, 312 yards) 9/23/72 Bruce Gadd a-Rice (10-29) 46 (31, 368 yards) 9/25/82 Ronnie Mixon h-W. Carolina (21-10) 42 (19, 244 yards) 10/5/80 Steve Casey h-VA Tech (13-10) 40 (23, 208 yards) 11/20/76 39 (16, 261 yards) h-S. Carolina (28-9) Ron Bass a-Maryland (24-22) 11/13/82 Boomer Esiason 39 (24, 279 yards) Boomer Esiason h-Maryland (21-7) 11/14/81 38 (15, 167 yards) a-N. Carolina (19-10) 11/10/79 37 (18,199 yards) Matt Kupec 10/24/70 Leo Hart h-Duke (10-21) 36 (26, 287 yards) 1-Pittsburgh (3-34) 12/30/77 36 (23, 387 yards) Matt Cavanaugh 11/3/79 36 (16, 114 yards) Jay Venuto h-W. Forest (31-0) 1-Jacksonville, FL (Gator Bowl)

MOST INDIVIDUAL PASS	COMPL	ETIONS	BY CL	EMSON
----------------------	-------	--------	-------	-------

No. (Att., Yds.)	Player	Site, Opp., Score	Date
25 (of 48, 237 yards)	Tommy Kendrick	a-FL State (13-38)	11/7/70
23 (of 39, 244 yards)	Tommy Kendrick	h-Duke (10-21)	10/24/70
21 (of 43, 323 yards)	Thomas Ray	a-N. Carolina (13-17)	11/6/65
21 (of 34, 242 yards)	Tommy Kendrick	a-W. Forest (20-36)	10/17/70
20 (of 40, 225 yards)	Tommy Kendrick	h-Georgia (0-30)	9/27/69
20 (of 29, 270 yards)	Homer Jordan	h-Maryland (21-7)	11/14/81
18 (of 38, 183 yards)	Jimmy Addison	h-Alabama (10-13)	10/28/67
17 (of 34, 204 yards)	Billy Lott	1-Baylor (18-24)	12/31/79
16 (of 29, 201 yards)	Tommy Kendrick	h-Alabama (13-38)	10/25/69
15 (of 26, 184 yards)	Billy Hair	h-Auburn (34-0)	11/24/51
15 (of 23, 227 yards)	Ken Pengitore	h-Virginia (32-27)	10/13/73
15 (of 28, 120 yards)	Homer Jordan	a-Georgia (7-13)	9/6/82
1-Atlanta, GA (Peac	ch Bowl)		

MOST INDIVIDUAL PASS COMPLETIONS BY OPPONENTS

No. (Att., Yds.)	Player	Site, Opp., Score	Date
31 (of 46, 368 yards)	Bruce Gadd	a-Rice (10-29)	9/23/72
28 (of 56, 283 yards)	Jay Venuto	a-W. Forest (35-33)	11/1/80
26 (of 48, 312 yards)	Bob Davis	h-Virginia (40-35)	9/24/66

26 (of 36, 287 yards) 24 (of 39, 279 yards) 23 (of 36, 387 yards) 23 (of 40, 208 yards) 21 (of 32, 257 yards) 20 (of 35, 229 yards) 20 (of 34, 217 yards) 1-Jacksonville, FL	Leo Hart Boomer Esiason Matt Cavanaugh Steve Casey Ben Bennett Gary Schofield Ben Bennett (Gator Bowl)	h-Duke (10-21) a-Maryland (24-22) 1-Pittsburgh (3-34) h-VA Tech (13-10) h-Duke (17-34) h-W. Forest (82-24) h-Duke (49-14)	10/24/70 11/13/82 12/30/77 10/5/80 10/18/80 10/31/81 10/16/82
---	--	---	---

HIGHEST INDIVIDUAL YARDS RECEIVING GAMES BY CLEMSON

Yds. & No. 163 (5 receptions) 161 (7 receptions) 152 (2 receptions) 151 (7 receptions) 145 (6 receptions) 144 (10 receptions)	Player Jerry Butler Perry Tuttle Craig Brantley Perry Tuttle Perry Tuttle Charlie Waters	Site, Opp., Score a-Georgia Tech (31-14) h-W. Forest (82-24) h-Virginia (28-9) h-Maryland (21-7) h-Furman (21-0) h-Alabama (13-38)	9/24/77 10/31/81 11/16/74 11/14/81 9/8/79 10/25/69
141 (8 receptions)	Jim Lanzendoen	h-Virginia (32-27)	10/13/73
140 (5 receptions)	Jerry Butler	a-Maryland (28-24)	11/18/78
140 (6 receptions)	Perry Tuttle	h-Virginia Tech (13-10)	10/4/80
134 (4 receptions)	Perry Tuttle	h-Wofford (45-10)	9/5/81

HIGHEST INDIVIDUAL YARDS RECEIVING GAMES BY OPPONENTS

No. & Yds.	Player	Site, Team, Score	Date
209 (13 receptions)	Henley Carter	h-Duke (39-22)	10/19/68
163 (10 receptions)	Gordon Jones	1-Pittsburgh (3-34)	12/30/77
151 (7 receptions)	Rhett Dawson	a-FL State (13-38)	11/7/70
149 (13 receptions)	Wes Chesson	a-Duke (10-21)	10/24/70
132 (7 receptions)	Jimmy Mitchell	h-S. Carolina (32-38)	11/21/70
131 (11 receptions)	Larry Seivers	a-Tennessee (19-21)	10/2/76
129 (6 receptions)	Chuck Belic	h-Virginia (37-21)	10/21/72
124 (6 receptions)	Gerald Harp	h-W. Carolina (17-10)	9/27/80
121 (6 receptions)	Elliott Walker	1-Pittsburgh (3-34)	12/30/77
120 (6 receptions)	David Richmond	2-Wake Forest (21-17)	11/27/82
1-Jacksonville, FL (Gator Bowl) 2-Tokyo, Japan		

Defensive Records (Since 1976)

TOTAL TACKLES

Game: 24 by Jeff Davis vs. North Carolina (1980)

Season: 175 by Jeff Davis (1981) Career: 515 by Bubba Brown (1976-79)

Tackles by a Lineman

Game: 17 by Jim Stuckey vs. Georgia (1978) Season: 114 by Mark Heniford (1977) Career: 314 by Jim Stuckey (1976-79)

Tackles by Defensive Back

Game: 16 by Jack Cain vs. Maryland (1980) Season: 95 by Terry Kinard (1981)

Career: 294 by Terry Kinard (1978-1982)

Tackles for Minus Yardage

Game: 5 by Steve Durham vs. Maryland (1979)

Season: 20 by Jim Stuckey (1979) Career: 45 by Randy Scott (1975-78)

Passes Broken Up

Game: 4 by Hollis Hall vs. Tulane (1981)

4 by Willie Underwood vs. Wake Forest (1980)

Season: 12 by Terry Kinard (1982) Career: 30 by Terry Kinard (1979-82)

Quarterback Sacks

Game: 3 by Jim Stuckey vs. Wake Forest (1979) and

vs. Maryland (1979)

3 by Steve Durham vs. Maryland (1979)

Season: 10 by Jim Stuckey (1979) Career: 18 by Jim Stuckey (1976-79)

Fumble Recoveries

Game: 2 by Randy Scott vs. Duke (1978) Season: 4 by Jeff Davis (1981)

Career: 8 by Jeff Davis (1977-81)

First Hits

Game: 17 by Jeff Davis vs. North Carolina 1980

Season: 119 by Jeff Davis (1981) Career: 295 by Jeff Davis (1978-81)

Interceptions

Game: 3 by Kit Jackson vs. Wake Forest (1965)

Season: 7 by Fred Knoebel (1951) Career: 17 by Terry Kinard (1979-82)

Interception Return Yards

Game: 100 by Don Kelley vs. Duke (1970)
Season: 156 (3 int.) by Don Kelley (1970)
Career: 275 (10 int.) by Rex Varn (1976-79)
Single Game Team Defensive Records
Interceptions: 6 vs. South Carolina (1971)

Intercept. Ret. Yds: 143 (4 Returns) vs. Maryland (1970)

QB Sacks: 10 vs. Maryland (1979)

Pass Broken Up: 12 vs. Wake Forest (1979)
Tackles For Loss: 15 vs. Maryland (1979)
Fumble Recoveries: 6 vs. Duke (1965)
Season Team Defensive Records

Interceptions: 25 in 1951 Intercept. Ret. Yds: 361 in 1951

QB Sacks: 44 in 1981
Pass Broken Up: 65 in 1982
Tackles For Loss: 91 in 1978
Fumble Recoveries: 21 in 1956

Yearly Tackle L	.eade	rs
-----------------	-------	----

1976	Randy Scott, LB	130
1977	Randy Scott, LB	133
1978	Bubba Brown, LB	170
1979	Bubba Brown, LB	150
1980	Jeff Davis, LB	160
1981	Jeff Davis, LB	175
1982	Terry Kinard, FS	89
	Yearly Tackle For L	oss Leaders
1976	Randy Scott, LB	12
1977	Randy Scott, LB	18
1978	Randy Scott, LB	11
1979	Jim Stuckey DT	20

1978	Randy Scott, LB	11
1979	Jim Stuckey, DT	20
1980	Steve Durham, DT	8
1981	Jeff Bryant, DT	19
1982	Edgar Pickett, DF	10



Tigers in All-Star Action

AMERICAN BOWL GAME

(Tampa, Fla.)

1972 - Don Kelley, DB 1972 - John McMakin, TE

BLUE-GRAY GAME

(Montgomery, Ala.)

1959 - Harold Olson, L 1959 - Bill Mathis, B

SENIOR BOWL

(Mobile, Ala.)

1950 - Gene Moore, C	1971 - Dave Thompson, C
1952 - Glenn Smith, E	1979 - Jonathan Brooks, D
1954 - Dreher Gaskin, E	1979 - Jerry Butler, SE
1957 - Billy Hudson, OT	1979 - Steve Fuller, QB
1957 - Joel Wells, B	1980 - Jim Stuckey, DT
1960 - Bill Mathis, B	1981 - Tony Berryhill, C
1962 - Ronnie Osborne, T	1982 - Terry Kinard, FS
1968 - Harry Olszewski, OG	

HULA BOWL

(Honolulu, HI)

1960 - Lou Cordileone, T	1979 - Joe Bostic, OG
1962 - Gary Barnes, OE	1980 - Jim Stuckey, DT
1968 - Wayne Mass, OT	1981 - Steve Durham, DT
1969 - Wayne Mulligan, C	1982 - Perry Tuttle, WR
1976 - Bennie Cunningham, TE	1982 - Dan Benish, DT

EAST-WEST GAME

(San Francisco, Cal.)

1960 - Lou Cordileone, T	1968 - Wayne Mulligan, C
1960 - Lowndes Shingler, B	1971 - John McMakin, TE
1961 - Gary Barnes, OE	1975 - Bennie Cunningham, TE
1962 - Don Chuy, T	1979 - Steve Fuller, QB
1967 - Wayne Mass, OT	1981 - Jeff Bryant, DT
1967 - Harry Olszewski, OG	1981 - Jeff Davis, LB
	1982 - Terry Kinard

JAPAN BOWL

(Tokyo, Japan)

1975 - Bennie Cunningham, TE 1980 - Jeff Bostic, C



Jerry Butler played in the 1979 Senior Bowl.

COLLEGE ALL-STAR GAME

(Chicago, III.)

1940 - Banks McFadden, HB	1960 - Lou Cordileone, T
1953 - Tom Barton, G	1963 - Don Chuy, T
1954 - Dreher Gaskin, E	1970 - Charlie Waters, DB
1954 - Nathan Gressette, T	1975 - Bennie Cunningham, TE

COACHES ALL-STAR GAME

(Lubbock, Texas)

1968 - Harry Olszewski, OG	1972 - John McMakin, TE
1970 - Charlie Waters, DB	1976 - Don Testerman, RB

NORTH-SOUTH SHRINE GAME

(Miami, Fla.)

1954 - Buck George, HB	1963 - Jack Aaron, T
1955 - B.C. Inabinet, T	1963 - Billy Weaver, G
1961 - Calvin West, G	1968 - Jimmy Catoe, LB
1961 - Ronnie Osbourne, T	1968 - John Cagle, T
1961 - Tommy King, E	

CAN-AM GAME

(Tampa, Fla.)

1978 - Ken Callicutt, RB 1979 - Jonathan Brooks, DE

OLYMPIA GOLD BOWL GAME

(San Diego, Cal.)

	(our biogo, our.)		
1981 - Jeff Bryant, DT	1981 - Perry Tuttle, Flk		
1981 - Jeff Davis, LB			



The Longest Yard

CLEMSON'S LONGEST PLAYS

Yds		Type Play	Site, Opp., Score	Date
108	The same of the sa	Aborted FG Rtn.	a-Georgia (13-31)	10/28/68
102		Intop. Rtn.	h-Duke (10-21)	10/24/70
99		KO Rtn.	a-GA Tech (6-16)	10/3/59
98	Hal Davis	KO Rtn.	h-Georgia (16-24)	10/13/62
97	Mark Fellers-			
	Craig Brantley	Pass	h-Virginia (28-9)	11/16/74
94	Rex Varn	Intcp. Rtn.	a-N.C. State (33-10)	10/28/78
93	Rex Varn	Intcp. Rtn.	h-Maryland (14-21)	9/10/77
90	Banks McFadden	Rush	h-Presbyterian (18-0)	9/23/39
90	Jimmy Quarles	Intcp. Rtn.	a-Rice (20-14)	9/29/51
90	Buck George	Rush	a-Furman (32-14)	11/17/51
89	Bobby Gage	KO Rtn.	a-Duquesne (34-13)	11/15/47
88	Bobby Gage	Rush	h-Presbyterian (76-0)	9/22/45
88	Mack Matthews	Punt Rtn.	a-W. Forest (24-7)	10/6/62
87	Billy Hair	Rush	h-Furman (57-2)	11/18/50
87	Steve Fuller-			
	Jerry Butler	Pass	a-Maryland (28-24)	11/18/78
85	Don Kelley	Punt Rtn.	a-Maryland (24-11)	10/31/70
83n		Fumble Rtn.	h-W. Carolina (21-10)	9/25/82
82	Chuck McSwain	Rush	a-Virginia (48-0)	10/9/82
81	Jackie Calvert	Rush	a-Missouri (34-0)	9/30/50
81	Ken Moore	Punt Rtn.	1-W. Forest (32-20)	10/30/54
81	Billy Lott-Perry Tuttle	Pass	h-Furman (21-0)	9/8/79
81	Joel Wells-Joe Pagliei	Pass	a-South Carolina (8-13)	10/21/54
80n		KO Rtn.	h-Duke (9-6)	10/15/66
80	Jimmy Addison-			
	Edgar McGee	Pass	a-W. Forest (23-21)	10/29/66
80	Jay Washington	Rush	a-GA Tech (21-29)	9/29/73
80	Willie Jordan-			
	Craig Brantley	Pass	a-GA Tech (28-33)	9/27/75
80	Homer Jordan-		, -	
	Perry Tuttle	Pass	h-Wofford (45-10)	9/5/81
1	-Charlotte, NC n-non-	scoring play		
		20 20 20		

OPPONENTS' LONGEST PLAYS

Yds.	Player(s)	Type Play	Site, Opp., Score	Date
100	Larry Fallen	KO Rtn.	h-VA Tech (38-7)	10/7/78
98	Doug Kotar	KORtn.	h-Kentucky (10-13)	9/11/71
98	Steve Atkins	Rush	a-Maryland (28-24)	11/18/78
98n	Scott Woerner	Intop. Rtn.	a-Georgia (16-20)	9/20/80
97	Dick Christy	KO Rtn.	h-N.C. State (7-13)	10/5/57
96	Gene Washington	KO Rtn.	a-Georgia (14-31)	9/22/73
92	John Shultz	KO Rtn.	h-Maryland (20-22)	11/15/75
90	Floyd Reid	Punt Rtn.	a-Georgia (0-20)	9/29/45
90	Dick Nolan	Punt Rtn.	h-Maryland (0-20)	10/3/53
88	Bernie Faloney	KO Rtn.	h-Maryland (0-20)	10/3/53
87	Dennis Tabron	Intop. Rtn.	h-Duke (17-34)	10/18/80
85	Matt Robinson-			10/10/00
	Gene Washington	Pass	h-Georgia (0-41)	9/18/76
85	Gary Schofield-		3.2 (3)	0/10/70
	Tim Ryan	Pass	2-Wake Forest (21-17)	11/27/82
84n	Carroll McClain	Punt Rtn.	a-S. Carolina (28-14)	10/20/76
84	Mike Voight	Rush	h-N. Carolina (23-27)	11/6/76
83	Ernie Arizzi	Pass Intcp.	h-Maryland (21-6)	11/16/63
81	Willie Burden	Rush	h-N.C. State (23-31)	11/20/71
80	Bobby Hall	Rush	a-N.C. State (24-19)	11/2/68
78n	Bob Schneidenbach-		(2)	11/2/00
	Ed Lutes	Pass	1-Miami (FL) (15-14)	1/1/51
78	Terry Henley	Rush	h-Auburn (0-44)	10/10/70
78	Bubba Bean	Rush	h-Texas A&M (15-30)	10/6/73
1	-Miami, FL (Orange Bowl)	, 2-Tokyo, Japan	n-non-scoring play	10/0/73

LONGEST CLEMSON RUNS FROM SCRIMMAGE

Yds	. Name	Site, Team, Score	Date
90	Banks McFadden, TB	h-Presbyterian (18-0)	9/23/39
90	Buck George, TB	a-Furman (34-14)	
88	Bobby Gage, TB	h-Presbyterian (76-0)	11/17/51
87	Billy Hair, TB		9/22/45
82	Chuck McSwain, TB	h-Furman, (57-2)	11/18/50
81		a-Virginia (48-0)	10/9/82
	Jackie Calvert, TB	a-Missouri (34-0)	9/30/50
80	Jay Washington, TB	a-GA Tech (21-29)	9/29/73
77	Cliff Austin, TB	a-Duke (38-10)	10/17/81
75	Steve Fuller, QB	h-VA Tech (38-7)	10/7/78
74	Don King, QB	a-Fordham (12-12)	11/8/52
72	Craig Crawford, TB	h-Wake Forest (82-24)	10/31/81
71	Smiley Sanders, TB	h-W. Forest (35-8)	
69	Billy Hair, TB	a-Boston Col. (35-14)	11/3/73
68	Don Testerman, TB		11/11/50
	- on rootonnan, 10	a-Tennessee (28-29)	10/25/74

68	Mike O'Cain, QB	h-N.C. State (21-38)	10/23/76
68	Warren Ratchford, TB	a-VA Tech (31-13)	10/1/77

LONGEST OPPONENT RUNS FROM SCRIMMAGE

Yds.	Name	Site, Team, Score	Date
98	Steve Atkins	a-Maryland (28-24)	11/18/78
84	Mike Voight	h-N. Carolina (23-27)	11/6/76
81	Willie Burden	h-N.C. State (23-31)	11/20/71
80	Bobby Hall	a-N.C. State (24-19)	11/2/68
78	Terry Henley	h-Auburn (0-44)	10/10/70
78	Bubba Bean	h-Texas A&M (15-30)	10/6/73
77	Spencer Clark	a-S. Carolina (31-27)	11/19/77
73	Ray Goff	h-Georgia (0-41)	
71	Kent Merritt	1-Virginia (32-15)	9/18/76
70	Nick Pacello	h-Duquesne (53-20)	10/16/71
70	Mark Leggett	a-Duke (6-21)	11/4/50
70	Jim Fauver	a-TCU (10-14)	10/22/60
69	Brent Cunningham	a-GA Tech (7-28)	10/24/74
	Richmond, VA (Tobacco Bowl)	a GA (601 (7-20)	10/3/70

LONGEST CLEMSON PASS PLAYS FROM SCRIMMAGE

Yd		Site, Team, Score	Date
97	Mark Fellers-Craig Brantley	h-Virginia (28-9)	11/16/74
87	Steve Fuller-Jerry Butler	a-Maryland (28-24)	11/18/78
81	Billy Lott-Perry Tuttle	h-Furman (21-0)	9/8/79
81	Joel Wells-Joe Pagliei	a-South Carolina (8-13)	10/21/54
80	Jimmy Addison-Edgar McGee	a-W. Forest (23-21)	10/29/66
80	Willie Jordan-Craig Brantley	a-GA Tech (28-33)	9/27/75
80	Homer Jordan-Perry Tuttle	h-Wofford (45-10)	9/5/81
78	Steve Fuller-Craig Brantley	h-Tulane (13-17)	9/13/75
75	Jimmy Addison-Jacky Jackson	h-Virginia (40-35)	9/24/66
75	Tommy Kendrick-Don Kelley	1-Virginia (32-15)	
75	Homer Jordan-Perry Tuttle	h-W. Forest (82-24)	10/16/71
68	Harvey White-Gary Barnes		10/31/81
68	Thomas Ray-Johnny Case	2-TCU (23-7)	12/19/59
67		a-Duke (30-35)	10/19/63
F 19	Willie Jordan-Joey Walters	a-Duke (21-25)	11/18/74
66	Steve Fuller-Jerry Butler	a-GA Tech (31-14)	9/24/77
65	Harvey White-Whitey Jordan	h-Maryland (26-7)	11/9/57
65	Mark Fellers-Bennie Cunningham	a-Tennessee (28-29)	10/25/74
	1-Richmond, VA (Tobacco Bowl)	2-Houston, TX (Bluebonnet Bowl)	

LONGEST OPPONENT PASS PLAYS FROM SCRIMMAGE

Yd	s. Players	Site, Team, Score	Date
85	Gary Schofield-Tim Ryan	1-Wake Forest (21-17)	11/27/82
85	Matt Robinson-Gene Washington	h-Georgia (0-41)	9/18/76
78	Bob Schneidenbach-Ed Lutes	2-Miami (FL) (15-14)	1/1/51
77	Larry Rakestraw-Frank Lankewicz	h-Georgia (16-24)	10/13/62
77	Jim Rossi-Ray Barlow	h-N.C. State (3-7)	10/5/63
74	Norm Snead-Neil McLean	h-W. Forest (33-31)	11/21/59
74	Larry Rakestraw-Donald Porterfield	h-Georgia (16-24)	
69	Gary Black-Ronnie Jackson	h-N. Carolina (0-29)	10/13/62
65	Bernie Faloney-Dick Nolan		11/7/64
65	Condredge Holoway-Stanley Morgan	h-Maryland (0-20)	10/3/53
63	Dan Buckey-Roland Hooks	a-Tennessee (28-29)	10/25/74
60		a-N.C. State (10-31)	9/21/74
	Walt Rappold-Mark Leggett	a-Duke (17-7)	10/21/61
59	Mike Cavan-Charles Whittemore	h-Georgia (0-30)	9/27/69
59	Roger Neighborgall-Troy Slade	a-Duke (8-24)	10/20/73
57	Charles Boxold-Ron Waller	a-Maryland (0-16)	11/13/54
57	Howell Tubbs-Jimmy Phillips	3-Auburn (0-21)	11/19/55
57	Jim Fauver-Bobby Batton		
10000	The second secon	a-TCU (10-14)	10/24/64
	1-Tokyo, Japan 2-Miami, FL (Orange Bowl)	3-Mobile, Ala.	

LONGEST CLEMSON KICKOFF RETURNS

Yds	. Player	Site, Team, Score	Date
99	Bill Mathis	a-GA Tech (6-16)	10/3/59
98	Hal Davis	h-Georgia (16-24)	10/13/62
89	Bobby Gage	a-Duquesne (34-13)	11/15/47
80	Buddy Gore	h-Duke (9-6)	10/15/66
76	Buddy Gore	a-N.C. State (24-19)	11/2/68
72	Billy Hair	1-Miami (FL) (0-14)	1/1/52
72	Jack Anderson	h-S. Carolina (3-7)	11/23/68
65	David Thomas	a-GA Tech (9-31)	10/7/72
51	Dennis Goss	a-N. Carolina (13-25)	11/6/71
50	Billy Wingo	a-N. Carolina (37-29)	11/10/73
	1-Jacksonville, FL (Gator Bowl)		



LONGEST OPPONENT KICKOFF RETURNS

Yds.	Player	Site, Team, Score	Data
100	Larry Fallen	h-VA Tech (38-7)	Date
98	Doug Kotar	h-Kentucky (10-13)	10/7/78 9/11/71
97	Dick Christy	h-N.C. State (7-13)	10/5/57
96	Gene Washington	a-Georgia (14-31)	9/22/73
92	John Schultz	h-Maryland (20-22)	
88	Bernie Faloney	h-Maryland (0-20)	11/15/75
67	Jay Wilkinson	a-Duke (30-35)	10/3/53
56	Gene Angle	a-Virginia (35-0)	10/19/63
53	Ed Mooney	h-N.C. State (27-0)	10/26/63
51	Joe Horning	a-Maryland (0-16)	10/7/50 11/13/54

LONGEST CLEMSON PUNT RETURNS

Yds	s. Player		Site, Team, Score	Date
108	Richie Luzzi		a-Georgia (13-31)	10/28/68
90	Shad Bryant		1-Geo. Wash. (7-7)	10/8/38
88	Mack Matthews		a-W. Forest (24-7)	10/6/62
85	Don Kelley		a-Maryland (24-11)	10/31/70
81	Ken Moore		1-W. Forest (32-20)	10/30/54
75	Streak Lawton		2-Mercer (32-0)	11/17/34
75	Willie Jordan		h-N.C. State (7-3)	10/22/77
74	Joe Pagliei		h-Presbyterian (33-0)	9/18/54
72			h-Furman (35-6)	
70	Streak Lawton		h-W. Forest (13-7)	11/18/61
	1-Charlotte, NC	2-Savannah, GA		10/5/35

LONGEST OPPONENT PUNT RETURNS

Yds.	Player	Site, Team, Score	Date
90	Floyd Reid	a-Georgia (0-20)	9/29/45
90	Dick Nolan	h-Maryland (0-20)	10/3/53
84	Carroll McLain	a-S. Carolina (28-14)	10/20/55
74	Mike Battie	a-Southern Cal. (0-30)	10/22/66
73	Tyler Hellams	h-S. Carolina (3-7)	11/23/68
71	Phil Heisler	a-Furman (40-20)	11/16/55
70	Dick Zotti	a-Bost. Coll. (14-14)	9/26/53
69	PhilLamm	h-N. Carolina (10-26)	11/4/72
67	David Riggs	a-N. Carolina (13-17)	11/6/65
67	Scott Woerner	a-Georgia (16-20)	9/20/80

LONGEST CLEMSON INTERCEPTION RETURNS

Yds.	Player	Site, Team, Score	Date
102	Don Kelley	h-Duke (10-21)	10/24/70
94	Rex Varn	a-N.C. State (33-10)	10/28/78
93	Rex Varn	h-Maryland (14-21)	9/10/77
90	Jimmy Quarles	a-Rice (20-14)	9/29/51
83*	Tim Childers	h-W. Carolina (21-10)	9/25/82
77	Rudy Hayes	h-VA Tech (21-6)	11/3/56
76	James Hough	h-VA Tech (35-0)	10/10/45
73	George Usry	h-W. Forest (33-31)	11/21/59
68	Jewell McLaurin	a-Maryland (24-11)	10/31/70
64	Willie Underwood	h-S. Carolina (27-6)	11/22/80
60	Ron Scrudato	h-N.C. State (23-0)	10/10/59
*Fum	ble Return		10/10/00

LONGEST OPPONENT INTERCEPTION RETURNS

Player	Site, Team, Score	Date
Scott Woerner		9/20/80
Dennis Tabron		10/18/80
Ernie Arizzi		11/16/63
Wyatt Washington		9/13/75
Don Golden		9/25/71
Bobby Robinson		11/21/59
George Atkins		11/21/53
Ernie Arizzi		11/17/62
John Janus		11/19/60
Clyde Powers	a-Oklahoma (3-52)	9/30/72
	Scott Woerner Dennis Tabron Ernie Arizzi Wyatt Washington Don Golden Bobby Robinson George Atkins Ernie Arizzi John Janus	Scott Woerner a-Georgia (16-20) Dennis Tabron h-Duke (17-34) Ernie Arizzi h-Maryland (21-6) Wyatt Washington h-Tulane (13-17) Don Golden h-Georgia (0-28) Bobby Robinson h-W. Forest (33-31) George Atkins h-Auburn (19-45) Ernie Arizzi a-Maryland (17-14) John Janus a-Boston Col. (14-25)

CAREER 100-YARD RUSHING PERFORMANCES

Tim	es Name & Position	Best	Year
11	Buddy Gore, TB	189 vs. South Carolina	1967
8	Fred Cone, FB	163 vs. Auburn	1950
8	Ray Yauger, TB	204 vs. North Carolina	1968
8	Lester Brown, TB	178 vs. Virginia	1978
7	Billy Hair, TB	174 vs. Presbyterian	1951
7	Cliff Austin, TB	260 vs. Duke	1982
6	Joel Wells, TB	175 vs. Furman	1955
6	Chuck McSwain, TB	151 vs. South Carolina	1981
5	Bobby Gage, TB	182 vs. Presbyterian	1947
5	Ray Mathews, WB	161 vs. Presbyterian	1949
4	Jackie Calvert, TB	175 vs. Missouri	1950
3	Charlie Timmons, FB	115 vs. Boston College	1939
3	Butch Butler, TB	192 vs. Presbyterian	1942
3	Lawrence Gressette, FB	177 vs. Auburn	1951
3	Hugh Mauldin, TB	144 vs. Texas Christian	1965
3	Ken Callicutt, TB	197 vs. South Carolina	1974
3	Steve Fuller, QB	111 vs. Georgia Tech	1976

There were no 100-plus yard performances in 1953, 1960, 1961, and 1963.

TWO 100-PLUS YARDS RUSHING PERFORMANCES SAME GAME

Players	Site, Opponent, Score	Date
Payne (102) and Sweatte (101)	h-Wake Forest (29-0)	11/15/41
Tinsley (127) and Timmons (103)	a-Furman (34-0)	11/22/41
Tinsley (146) and Rogers (117)	a-South Carolna (20-13)	
Gage (145) and Reynolds (105)	h-Presbyterian (76-0)	10/19/44
Cox (116) and Gage (104)		9/22/45
Cone (145) and Hair (141)	h-Furman (41-0)	11/6/48
Hair (174) and Gressette (110)	h-Furman (57-2)	11/18/50
Gressette (120) and Cressette (110)	h-Presbyterian (53-6)	9/22/51
Gressette (130) and George (114)	a-Furman (34-14)	11/17/51
Gressette (177) and Hair (113)	h-Auburn (34-0)	11/24/51
Callicutt (197) and Fellers (106)	h-South Carolina (39-21)	11/23/74
Austin (109) and C. McSwain (129)	a-N.C. State (38-29)	10/23/82

THREE 100-PLUS YARDS RUSHING PERFORMANCES

Diamera		
Players	Site, Opponent, Score	Date
Cone (143), Mathews (131) and Calvert (109)	h-Presbyterian (55-0)	9/23/50
Calvert (175), Mathews (120)	respyteman (so o)	3/23/30
and Cone (111)	a-Missouri (34-0)	9/30/50
Brown (121), Fuller (108)	a 1411330di (04-0)	9/30/30
and Sims (104)	h-South Carolina (41-23)	11/25/78
Austin (105), McCall (103)	11 000th Oaronna (41 20)	11/25/16
and C. McSwain (103)	a-Virginia (48-0)	10/9/82

100-YARD CAREER PASSING PERFORMANCES

Times	Name	Best	Year
21	Steve Fuller	225 vs. Virginia	1977
19	Homer Jordan	270 vs. Maryland	1981
17	Tommy Kendrick	252 vs. Virginia	1971
15	Jimmy Addison	283 vs. Virginia	1966
14	Ken Pengitore	227 vs. Virginia	1973
10	Bobby Gage	245 vs. Furman	1947
8	Billy Hair	184 vs. Duquesne	1950
7	Harvey White	258 vs. Furman	1957
7	Jim Parker	246 vs. Duke	1963
6	Don King	226 vs. Auburn	1953
6	Billy Ammons	212 vs. N.C. State	1968
6	Billy Lott	204 vs. Baylor	1979
5	Thomas Ray	323 vs. North Carolina	1965
4	Mark Fellers	157 vs. Virginia	1974
3	Booty Payne	202 vs. South Carolina	1941
3	Butch Butler	114 vs. Tulane	1945
3	Gerald Leverman	153 vs. Tulane	1946
3	Willie Jordan	251 vs. Georgia Tech	1975
2	Banks McFadden	156 vs. N.C. State	1939
2	Lowndes Shingler	150 vs. Vanderbilt	1960
2	Jackie Calvert	181 vs. N.C. State	1950
2	Joe Anderson	132 vs. Furman	1961
2	Mike O'Cain	140 vs. South Carolina	1975

There were no 100-plus performances in 1944, 1956, 1958, and 1964

TWO 100-PLUS YARDS PASSING PERFORMANCES SAME GAME

Players	Site, Opponent, Score	Date
Leverman (153) and Hendley (101)	a-Tulane (13-54)	11/9/46
White (104) and Shingler (101)	a-Virginia (47-0)	9/26/59
Parker (246) and Ray (118)	a-Duke (30-35)	10/19/53
Pengitore (120) and Kendrick (107)	h-N.C. State (23-31)	11/20/71
Fuller (139) and Lott (106)	h-The Citadel (58-3)	9/16/78

MOST CONSECUTIVE 100-PLUS YARD PASSING PERFORMANCES

- 6 Billy Ammons, 1968; Ken Pengitore, 1973; Steve Fuller (Last 4 games 1977, First 2 1978)
- 5 Jimmy Addison, 1966; Jimmy Addison, 1967

MOST 100-YARD PASSING PERFORMANCES IN A SEASON

- 9 Jimmy Addison, 1966; Steve Fuller, 1978
- 8 Ken Pengitore, 1973; Steve Fuller, 1977; Homer Jordan, 1981
- 7 Homer Jordan, 1980
- 6 Billy Ammons, 1968; Tommy Kendrick, 1969; Tommy Kendrick, 1970

OVER 100 YARDS RUSHING AND OVER 100 YARDS PASSING, ONE GAME, ONE PLAYER

	Yds.	Yds.		
Player	Rush	Pass	Site, Opp., Score	Date
Booty Payne	102	197	h-Wake Forest (29-0)	11/15/41
Bobby Gage	141	233	h-Auburn (34-18)	11/22/47
Jackie Calvert	103	181	h-N.C. State (27-0)	10/7/50
Billy Hair	104	185	h-Duquesne (53-20)	11/4/50
Billy Hair	141	130	h-Furman (52-2)	11/18/50
Billy Hair	174	123	h-Presbyterian (53-6)	9/22/51
Billy Hair	102	147	h-Wake Forest (21-6)	11/3/51
Billy Hair	113	184	h-Auburn (34-0)	11/24/51
Ken Pengitore	100	212	a-North Carolina (37-29)	11/10/73
Mark Fellers	106	123	h-North Carolina (39-21)	11/23/74
Steve Fuller	111	164	a-Georgia Tech (24-24)	9/25/76
Steve Fuller	106	128	h-Virginia Tech (38-7)	10/7/78
Homer Jordan	100	107	a-Virginia (27-24)	10/11/80



The Tiger Honor Roll

(We have made an effort to tabulate a list of Clemson athletes who have made All-American, All-Southern Conference, All-South, All-South Atlantic, All-Atlantic Coast Conference, and any other honor of sectional or national importance. In our research the first mention of an All-Southern Conference team was made in 1902. Any additions or corrections to the below-listed names will be appreciated. All listings are first team unless otherwise designated.)

ALL-AMERICAN

1939 - Banks McFadden, Back (consensus)

1940 - Joe Blalock, End

1941 - Joe Blalock, End

1945 - Ralph Jenkins, Center (2nd)

1948 - Bobby Gage, Safety

1950 - Jackie Calvert, Safety

1952 - Tom Barton, Guard (2nd)

1955 - Joel Wells, Back (3rd)

1959 - Lou Cordileone, Tackle

1966 - Wayne Mass, Offensive Tackle

1967 - Harry Olszewski, Offensve Guard (consensus)

1970 - Dave Thompson, Offensive Guard

1974 - Bennie Cunningham, Tight End (consensus)

1975 - Bennie Cunningham, Tight End (consensus)

1977 - Joe Bostic, Offensive Guard

1978 - Joe Bostic, Offensive Guard

1978 - Jerry Butler, Split End

1978 - Steve Fuller, Quarterback (3rd)

1979 - Jim Stuckey, Defensive Tackle (consensus)

1980 - Obed Ariri, Placekicker (2nd)

1981 - Jeff Davis, Linebacker (consensus)

1981 - Terry Kinard, Defensive Back (consensus)

1981 - Perry Tuttle, Wide Receiver

1981 - Jeff Bryant, Defensive Tackle (2nd)

1981 - Lee Nanney, Offensive Tackle (2nd)

1982 - Terry Kinard, Free Safety (consensus)

1982 - William Perry, Middle Guard (3rd)

1982 - Johnny Rembert, Linebacker (3rd)

ACADEMIC ALL-AMERICAN

1956 - Charlie Bussey, Back (3rd)

1957 - Harvey White, Back (2nd)

1959 - Lou Cordileone, Tackle

1971 - Don Kelley, End (2nd)

1971 - Ben Anderson, Defensive Back (2nd)

1977 - Steve Fuller, Quarterback (2nd)

1978 - Steve Fuller, Quarterback

NATIONAL FOOTBALL FOUNDATION HALL OF FAME

These men have received the highest honor that game of football accords in their selection to the Hall of Fame located in New York, New York.

COACH

Jess Neely, Coach 1931-39 (Elected January 10, 1971)

PLAYER

Banks McFadden, Back 1939 (Elected February 18, 1959)

CITIZEN SAVINGS ATHLETIC FOUNDATION HALL OF FAME

Clemson representatives have received recognition from the Citizen Savings Foundation (formerly the Helms Athletic Foundation) which is located in Los Angeles, California.

PLAYER

Banks McFadden, Back 1937-38-39 (Elected 1969)

SPORTS INFORMATION DIRECTOR

Bob Bradley, 1954-Present (Elected 1972) Joe Sherman, 1934-47 (Elected 1980)

ATHLETIC TRAINER

Fred Hoover, 1958-present (Elected in 1981)

SILVER ANNIVERSARY ALL-AMERICA

Selected by Sports Illustrated Magazine honoring successful men who have played college football 25 years ago.

Buck Priester, Halfback, Class of 1932 (Selected in 1957)

NATION'S MOST VERSATILE ATHLETE

Banks McFadden, football, basketball, track 1939-40

SWEDE NELSON SPORTSMANSHIP AWARD

Selected by the Boston Touchdown Club and awarded to the player who most exemplifies sportsmanship in college athletics for the United States.

1953 - Don King, back

JIM WEAVER POST-GRADUATE SCHOLARSHIP

Presented by the Atlantic Coast Conference to a deserving scholarathlete in memory of the late commissioner of the league.

1972 - Ben Anderson, Defensive Back (Football)

1978 - Steve Fuller, Quarterback (Football)

1979 - Bobby Conrad, Guard (Basketball)

BRIAN PICCOLO AWARD

Presented by the Atlantic Coast Conference to the most courageous athlete in memory of the late Wake Forest and Chicago Bear halfback.

1978 - Rex Varn, Defensive Back

1980 - Jack Cain, Defensive Back

ACC PLAYER-OF-THE-YEAR

Presented annually by the Atlantic Coast Conference sportswriters to the outstanding player in the conference for that season.

1967 - Buddy Gore, TB

1978 - Steve Fuller, QB

1977 - Steve Fuller, QB

1981 - Jeff Davis, LB

ACC COACH-OF-THE-YEAR

Presented by the Atlantic Coast Conference Sportswriters Association to the outstanding coach in the conference that season.

1958 - Frank Howard

1977 - Charley Pell

1966 - Frank Howard

1978 - Charley Pell

1974 - Red Parker

1981 - Danny Ford

ACC ROOKIE-OF-THE-YEAR

Presented by The Atlantic Coast Conference Sportswriters Association to the outstanding first-year player in the conference that season.

1979 - Chuck McSwain, tailback

ATLANTA TOUCHDOWN CLUB AWARD

Given annually to the top back and lineman in the South by the members of the Atlanta Touchdown Club.

1977 - Steve Fuller, Back

1981 - Jeff Davis, Linebacker

1979 - Jim Stuckey, Tackle

JACOBS BLOCKING TROPHY (ACC)

Presented annually by Hugh and William Jacobs of Clinton, S.C., in memory of their late father, Dr. William P. Jacobs, to the oustanding blocker in the Atlantic Coast Conference, based on a vote by ACC assistant coaches.

1959 - Doug Cline, FB

1977 - Joe Bostic, G

1966 - Wayne Mass, T

1981 - Lee Nanney, G

1967 - Harry Olszewski, G



JACOBS BLOCKING TROPHY (STATE)

Presented annually by Hugh and William Jacobs of Clinton, S.C., in memory of their late father, Dr. William P. Jacobs, to the outstanding blocker in the state of South Carolina, based on a vote of assistant coaches.

1928 - O.D. Padgett, BB	1959 - Doug Cline, FB
1930 - Grady Salley, WB	1966 - Wayne Mass, T
1937 - Don Willis, FB	1967 - Harry Olszewski, i
1938 - Don Willis, FB	1968 - Joe Lhotsky, T
1942 - Marion Craig, BB	1970- Dave Thompson, (
1944 - Alton Cumbie, BB	1973 - Ken Peeples, T
1945 - Alton Cumbie, BB	1974 - Ken Peeples, G
1948 - Robert Martin, BB	1977 - Joe Bostic, G
1950 - Dick Hendley, T	1978 - Joe Bostic, G
1955 - Dick Marazza, T	1981 - Lee Nanney, G
1957 - Bill Thomas, C	1982 - Bob Mayberry, T

FRANK HOWARD AWARD

(For achievement bringing honor to Clemson)

1970 - Charlie Waters, Football

1971 - Jim Sursavage, Football

1972 - Ben Anderson, Football

1973 - Henry Abadi, Soccer

1974 - Bennie Cunningham, Football

1975 - Denny Walling, Baseball

1976 - Wayne Rollins, Basketball

1977 - Steve Fuller, Football

1978 - Steve Fuller and Jerry Butler, Football

1979 - Noel Loban, Wrestling

1980 - Obed Ariri, Football

1981 - Entire National Championship Football team

1982 - Terry Kinard, Football

CBS DEFENSIVE PLAYER-OF-THE-YEAR

National Award given by CBS Sports and Chevrolet to the outstanding defensive player in the country.

1982 - Terry Kinard, DB

SILVER ANNIVERSARY ACC TEAM

Selected by the Atlantic Coast Conference Sports Writers Association honoring the top players who have participated in the conference during the first 25 years.

Harry Olszewski, OG, 1965-66-67 (selected in 1977)

TEAGUE AWARD

Given annually and selected by the sportswriters in North Carolina and South Carolina to the Amateur Athlete of the Year in the two states.

1940 - Banks McFadden

1950 - Fred Cone

THE McKELVIN AWARD

Given annually to the Athlete-of-the-Year in the Southern Conference and/or Atlantic Coast Conference.

1947-48 - Frank Gillespie (football, basketball, baseball)

EARL H. BLAIK FELLOWSHIP

A scholarship given annually, sponsored by the NCAA, to a deserving scholar-athlete in the memory of the legendary Army coach, Earl Blaik.

1964 - Jimmy Bell, Quarterback

ALGERNON SYDNEY SULLIVAN AWARD

Chosen in recognition of excellence in maintaining high ideals of living, his spiritual qualities, and his generous and disinterested service to others.

1956 - Joe Bowen, End

1970 - Jim Sursavage, Linebacker

NCAA TOP FIVE AWARD

Given by the NCAA to the nation's top five outstanding senior student-athletes of the preceding calendar year.

1979 - Steve Fuller - Football

NCAA POST-GRADUATE SCHOLARSHIP

Given to a deserving scholar-athlete who is entering post-graduate work in conjunction with the NCAA scholarship fund.

1964 - Jimmy Bell, Quarterback (Medical School)

1967 - Jimmy Addison, Quarterback (Law School)

1972 - Ben Anderson, Defensive Back (Law School)

1979 - Steve Fuller, Quarterback (Law School)

NATIONAL FOOTBALL FOUNDATION AND HALL OF FAME SCHOLAR ATHLETE AWARD

Given in recognition of excellence in football and academics and carries a stipend of \$1,000 for post-graduate work.

1978 - Steve Fuller, Quarterback (Law School)

ROBERT A. BOWEN SCHOLARSHIP

(Given in honor of Robert Bowen to a Clemson student who has made an outstanding contribution to the Tiger football program and has excelled in his academic performance at the University.)

1968 - Rick Gilstrap, TB
1970 - Jim Sursavage, LB
1970 - John McMakin, TE
1971 - John McMakin, TE

1975 - Kevin Kreis, C 1976 - Mike O'Cain, QB 1976 - Gary Webb, DB 1976 - Jimmy Weeks, OT

1975 - Gary Alexander, OT

R.F. POOLE AWARD

(Recognition of best Clemson offensive and defensive players in Clemson-South Carolina game)

1971 - Tommy Kendrick and Larry Hefner

1972 - Heidi Davis and Jim Williamson

1973 - Smiley Sanders and Mike Buckner 1974 - Ken Callicutt and Willie Anderson

1975 - Harold Goggins and G.G. Galloway

1976 - Tracy Perry and Rex Varn

1977 - Steve Fuller and Roy Eppes

1978 - Lester Brown and Bubba Brown

1979 - Obed Ariri and Jim Stuckey

1980 - Homer Jordan and Willie Underwood

1981 - Chuck McSwain and Bill Smith

1982 - Homer Jordan and Terry Kinard

HAMILTON AWARD

(Presented to Most Valuable)

1936 - Mac Folger, TB	1969 - Ray Yauger, TB
1937 - Red Pearson, BB	1970 - Ray Yauger, TB
1938 - Charlie Woods, C	1971 - Larry Hefner, LB
1940 - Banks McFadden, T	1972 - Wade Hughes, TB
1948 - Jack Miller, PK	1973 - Ken Pengitore, QB
1950 - Fred Cone, FB	1974 - Mark Fellers, QB
1958 - Bill Thomas, C	1975 - Craig Brantley, SR
1959 - Bill Mathis, HB	1976 - Mike O'Cain, QB
1961 - Ron Scrudato, FB	1977 - Steve Fuller, QB
1962 - Don Chuy, T	1978 - Steve Fuller, QB
1963 - Pat Crain, FB	1979 - Bubba Brown, LB
1964 - Hal Davis, HB	Billy Lott, QB
1965 - Thomas Ray, QB	1980 - Obed Ariri, PK
1966 - Jimmy Addison, QB	1981 - Homer Jordan, QB
1967 - Harry Olszewski, OG	1982 - Terry Kinard, FS
1968 - Ray Yauger, TB	Cliff Austin, TB

RENWICK-FLANDERS AWARD

(Presented to Most Improved Player)

1973 - Curt Buttermore, OB	1978 - Lester Brown, TB
1974 - Mark Fellers, QB	1979 - Jeff Davis, LB
1975 - Jimmy Weeks, OT	1980 - Lee Nanney, OT
1976 - Bubba Brown, LB	1981 - Brad Fisher, OT
1977 - Steve Ryan, FS	1982 - Brian Butcher, OG



FRANK JERVEY FOURTH QUARTER AWARD

(Presented for outstanding achievement in offseason drills and spring practice)

1977 - Mark Heniford
1978 - Harold Goggins
1979 - Charlie Bauman
1980 - Jeff Davis
1981 - K.D. Dunn
1982 - Ronald Watson

ALL-SOUTHERN (1902-1953)

ALL-SOUTI	HERN (1902-1953)
1902 - Hope Sadler, E	1938 - Don Willis, B
John Maxwell, QB	1939 - Joe Blalock, E
1903 - Vet Sitton, E	George Fritts, T
O.L. Derrick, G	Banks McFadden, I
John Maxwell, QB	Shad Bryant, B
Jock Hanvey, FB	1940 - Joe Blalock, E
1904 - O.L. Derrick, T	George Fritts, T
1905 - O.L. Derrick, T	Charlie Timmons, E
Fritz Furtick, HB	1941 - Joe Llalock, E
1913 - W.A. Schilletter, T	George Fritts, T
1917 - Mutt Gee, C	Charlie Timmons, E
1919 - L.M. Lightsey, G	1942 - Chip Clark, E
R.C. Potts, G	1944 - Ralph Jenkins, C
Stumpy Banks, B	1945 - Ralph Jenkins, C
1920 - L.M. Lightsey, G	Bob Turner, T
1922 - L.M. Lightsey, T	1948 - Frank Gillespie, G
1928 - O.K. Pressley, C	Bobby Gage, B
1929 - Goat McMillan, TB	1949 - Ray Matthews, B
1935 - Tom Brown, T	1950 - Glenn Smith, E
Clarence Inabinet, G	Fred Cone, B
1937 - Charlie Woods, C	1951 - Glenn Smith, E
Bob Bailey, B	Billy Hair, B
1938 - Gus Goins, E	1952 - Billy Hair, B

ALL-SOUTH


1937 - Charlie Woods, C	1939 - Banks McFadden, B
Don Willis, B	1948 - Bobby Gage, B
1938 - Gus Goins, E	1950 - Windy Wyndham, LB
Don Willis, B	Bob Patton, T
1939 - George Fritts, T	1952 - Tom Barton, G
Bob Sharpe, C	

ALL-SOUTH ATLANTIC

1934 - Randy Hinson, B	1935 - Clarence Inabinet, G
1930 - Red Fordham, C	1936 - Mac Folger, B
Bob Jones, E	

ACADEMIC ALL-ACC

C ALL-ACC
1969 - Jim Sursavage, OE
1970 - Ben Anderson, DB
Don Kelley, DB
Jim Sursavage, LB
1971 - Ben Anderson, DB
Bobby Johnson, DB
Don Kelley, OE
1972 - Ben Anderson, DB
Karl Andreas, TE
Bobby Johnson, DB
1973 - Art Brisacher, OG
Jeff Stocks, DE
Karl Andreas, TE
1974 - Maret Cobb, C
Mark Fellers, QB
1975 - Mark Lee, DB
1976 - Steve Fuller, QB
Jimmy Weeks, OT
1977 - Steve Fuller, QB
Rick Weddington, FLK
Jimmy Wells, OG
1978 - Steve Fuller, QB
Matt Smith, DE
1981 - Tony Berryhill, C



Jeff Davis, All-American, 1981

Jeff Davis, All-American, 1981				
ΔΙΙ-ΔΤΙΔ	NTIC COAST			
1953 - Dreher Gaskin, E				
1954 - Clyde White, T	1971 - John McMakin, TE 1972 - Frank Wirth, DT			
Scott Jackson, E	1973 - Ken Pengitore, QB			
1955 - Joel Wells, B	Peanut Martin, DB			
1956 - John Grdijan, G	Ken Peeples, OT			
1956 - Charlie Bussey, B	1974 - Willie Anderson, MG			
Joel Wells, B	Bennie Cunningham, TE			
1957 - John Grdijan, G	Jim Ness, DB			
Harvey White, B	Ken Peeples, OT			
1958 - Ray Masneri, E	1975 - Bennie Cunningham, TE			
Bill Thomas, C	1977 - Joe Bostic, OG			
Jim Padgett, T	Jonathan Brooks, DE			
1959 - Gary Barnes, E	Lacy Brumley, OTB			
Doug Cline, FB	Jerry Butler, SE			
Lou Cordileone, T	Steve Fuller, QB			
Bill Mathis, HB	Steve Ryan, DB			
Harold Olson, T	Randy Scott, LB			
Paul Snyder, C	1978 - Joe Bostic, OG			
1960 - Lowndes Shingler, QB	Jonathan Brooks, DE			
1961 - Tommy King, E	Bubba Brown, LB			
1962 - Don Chuy, T	Lester Brown, LB			
1963 - Ted Bunton, C	Jerry Butler, SEB			
Billy Weaver, G	Steve Fuller, QB			
Pat Crain, FB	Steve Kenney, OT			
1965 - Butch Sursavage, DE	Steve Ryan, DB			
Johnny Boyette, OT	Randy Scott, LB			
Bill Hecht, LB	Jim Stuckey, DT			
Hugh Mauldin, TB	1979 - Jeff Bostic, OG			
1966 - Jimmy Addison, QB	Bubba Brown, LB			
Wayne Mass, OT	Steve Durham, DT			
Harry Olszewski, OB	David Sims, P			

Rex Varn, DB 1980 - Obed Ariri, PK Lee Nanney, OG Perry Tuttle, FLK

Jim Stuckey, DT

1981 - Dan Benish, DT Tony Berryhill, C Jeff Bryant, DT Jeff Davis, LB Homer Jordan, QB Terry Kinard, DB Lee Nanney, OT Perry Tuttle, FLK

1982 - Cliff Austin, TB Andy Headen, DE

Terry Kinard, FS Frank Magwood, WR (AP) Bob Paulling, PK (AP) William Perry, MG Johnny Rembert, LB



Wayne Page, DB

Buddy Gore, TB

Wayne Mass, OT

Buddy Gore, TB

John Cagle, DT

1969 - Charlie Waters, OE

Jimmy Catoe, LB

Ray Yauger, TB

1970 - Dave Thompson, OG

Don Kelley, DB

Larry Hefner, LB

1971 - Wayne Baker, DE

1967 - Jimmy Catoe, LB

1968 - Joe Lhotsky, OT

Butch Sursavage, DE

Ronnie Ducworth, DE

Frank Liberatore, DB

Harry Olszewski, OG

Ronnie Ducworth, DE

Ivan Southerland, DE

Tiger Bowl Games Reviewed

1940 Cotton Bowl January 1, 1940 - Dallas, TX Clemson 6, Boston College 3

Jess Neely's last Clemson team won eight games in the regular season and had come within a blocked extra point of escaping the regular season without a loss. The 8-1 Tigers were rewarded with an invitation to play Boston College in the fourth Cotton Bowl, but Clemson first had to get permission from the Southern Conference, which they immediately granted. The 1939 season not only resulted in Clemson's first bowl appearance, but also the Tigers' first All-American, Banks McFadden.

On the last play of the first quarter, Bru Trexler punted to BC's Charlie O'Rourke, who fielded the punt on the Clemson 40 and returned it to the 13. Two running plays lost 10 yards, but on third down Frank Davis gained six. Alex Lukachik then kicked a 34-yard field goal to put the Eagles up 3-0.

Clemson's scoring drive began when McFadden returned an Eagle punt to the 33. Charlie Timmons rushed for 15 yards in two plays, and two plays after that, McFadden hit Wistar Jackson with a 16-yard pass to the Eagle 20. Timmons ran the final 20 yards in three carries, but Bryant missed the extra point.

A 51-yard punt by McFadden started Boston College at its 20. The Eagles fumbled on first down and Clemson's George Fritts recovered at the 24. The Tigers could do nothing with the gift, however, as Joe Blalock fumbled after a short pass.

The game turned into a defensive struggle in the second half, although Boston College did penetrate deep into Clemson territory on two occasions. The Eagles took the opening kickoff to the Clemson 19, but a holding penalty and an incomplete pass ended the threat and BC was forced to punt.

Late in the game, the Eagles drove to the Clemson 11, but Bryant and McFadden broke up two passes and Clemson took over on downs.

McFadden effectively bottled up the Eagles other than those drives with his punting. His 45-yard average on nine kicks, including two boots for 51 and 55 yards in the second half, prevented Boston College from getting good field position, and the Clemson defense made the 6-3 score stand.

CLEMSON	0	6	0	0	-	6
BOSTON	0	3	0	0	_	3
BC-Lukachik 34 FG						
CU-Timmons 2 run (Kie	ck failed	1)				

	CU	BC
First Downs	11	9
Rushes/Yards	47-204	37-102
Passing Yardage	35	75
Total Offense	239	177
Passes	2-4-1	4-23-1
Punts	11-44.0	10-42.0
Fumbles/Lost	5-3	3-2
Penalties/Yards	8-80	9-85

Individual Rushing (Att-Yds)

Att-20,000

CU-Timmons (27-115), Bryant (14-56), McFadden (6-33)

BC-Ananis (11-43), O'Rourke (8-41)

Individual Passing (Comp-Att-Int-Yds-TD)

CU-McFadden (2-3-0-35-0), Blalock (0-1-1-0-0)

BC-Toczlowski (4-23-1-73-0)

Individual Receiving (Catches-Yds-TD)

CU-Blalock (1-19-0), Jackson (1-16-0)

1949 Gator Bowl January 1, 1949 - Jacksonville, FL Clemson 24, Missouri 23

Clemson opened the 1948 season with a 53-0 shut out of Presbyterian in the Tigers' first-ever night home game and they closed the regular season with a 20-0 blanking of The Citadel in the first game played at the Bulldogs' Johnson Hagood Stadium. In between, the Tigers shut out three more opponents and beat five others on the way to a 10-0 record, a ninth-place ranking in the polls, and an invitation to play Missouri in the fourth Gator Bowl.

Clemson kicked off, but three plays later Missouri fumbled and Clemson's Bob Martin recovered at the 19. A pass interference call gave the Tigers the ball at the one, and Fred Cone scored from there. Jack Miller added the point after and Clemson led 7-0.

Ray Mathews recovered a Missouri fumble later in the quarter to give Clemson the ball at its 35. Mathews took the next play for 26 yards and five plays later Bobby Gage passed to Martin for 19 more. Cone scored for the second time from the one, and Miller's conversion gave the Southern Conference champs a 14-0 lead.

After the kickoff, Missouri launched an 80-yard drive to score its first touchdown. Harold Entsminger capped the 13-play march with quarterback sneak from the two. Robertson Dawson added the seventh point.

Gage was intercepted on the next Clemson drive and Wilbur Volz returned the theft to the Missouri 46. Missouri kept the ball on the ground and Entsminger carried over from the one for the score. Dawson added his second point after and the game was tied at 14.

Clemson took the second-half kickoff and used up six minutes of clock on the way to its third touchdown. Gage ran and passed for 19 yards on two separate plays and the Tigers scored on a flea-flicker pass from Cone to Gage to John Poulos in the end zone. Miller completed the 80-yard drive with his third PAT.

A Missouri punt rolled dead at the Clemson one, and after an incomplete pass, Gage threw an errant lateral that hit the ground in the end zone and was covered by a teammate for a safety. Clemson's lead was then cut to 21-16.

Clemson then launched a 11-play surge to the Missouri 12. With fourth-and-10, Miller kicked a 32-yard field goal that would prove to be the winning points.

Dave Ashley returned the kickoff to the Missouri 40, and seven plays later, halfback Richard Braznell passed to Kenneth Bounds for a 20-yard touchdown. Dawson added the point to bring Missouri within one point with five minutes left. Clemson took the kickoff and ran out the clock to preserve the win.

out the bloom to product	10 1110 11	te to				
CLEMSON	14	0	7	3	_	24
MISSOURI	0	14	2	7	-	23
CU-Cone 1 run (Miller	kick)					
CU-Cone 1 run (Miller	kick)					
UM-Entsminger 2 run	(Dawso	n kick)				
UM-Entsminger 1 run	(Dawso	n kick)				
CU-Poulos 9 pass from	m Gage	(Miller k	kick)			
UM-Safety, Gage pas	s groun	ded in e	nd zon	е		
CU-Miller 32 FG						
UM-Bounds 20 pass f	rom Bra	znell (D	awson	kick)		
Att-35,273						

	CU	UM
First Downs	19	16
Rushes/Yards	42-186	52-225
Passing Yardage	112	73
Total Offense	298	298
Passes	10-23-1	4-8-0
Punts	1-35.0	3-31.0
Fumbles/Lost	1-0	3-2
Penalties/Yards	2-10	4-42

Individual Rushing (Att-Yds)

CU-Mathews (11-73), Cone (14-72), Gage (15-25)

UM-Entsminger (17-77), Carras (12-73), Braznell (13-57)

Individual Passing (Comp-Att-Int-Yds-TD)

CU-Gage (10-23-1-112-1)

UM-Braznell (2-2-0-57-1), Entsminger (2-6-0-16-0)

Individual Receiving (Catches-Yds-TD)

CU-Thompson (4-48-0), Poulos (3-28-1), Martin (1-19-0)

UM-Bounds (2-57-1), Wren (1-8-0), Sheehan (1-8-0)

1951 Orange Bowl January 1, 1951 – Miami, FL Clemson 15, Miami (FL) 14

Clemson's bid for a repeat of the 1948 perfect season ended when the Tigers had to rely on the toe of Charlie Radcliff to tie South Carolina after three season-opening shut-outs. Clemson regrouped, however, with a 13-12 win at Wake Forest and then won the remaining four games by convincing margins. The Tigers' 8-0-1 mark and second-place finish in the Southern Conference earned them a bid to play Miami, who was also undefeated at 9-0-1, in the 17th Orange Bowl.

After a scoreless first quarter, Clemson got on track with a 45-yard pass from Billy Hair to Bob Hudson that put the Tigers at the Miami one. Fred Cone capped the 76-yard drive on third down with a sweep

for the score and Radcliff tacked on the extra point.

Clemson mounted a six-play, 70-yard drive in the third quarter for its second touchdown. Hair threw a 31-yard pass to Ray Mathews, who, as the papers said, "made a circus catch with two men on his back" to move the Tigers to the Miami 28. Hair tossed a pass to Glenn Smith at the Miami seven and Smith scrambled in for the score. Radcliff's extra point try was blocked.

Miami caught fire two minutes later when Jack Delbello intercepted a pass in the Clemson end zone and returned it to the 40 and then a 10-yard penalty was assessed the Tigers for unnecessary roughness. On the next play, Frank Smith ran a reverse for 45 yards to move to the Clemson five. Harry Mallios took a pitch from quarterback Bob Schneidenbach in for the score and Gordon Watson added the conversion.

Miami went 95-yards in five plays for its second score. Ed Lutes caught a pass at midfield and rambled down to the Clemson 17 before he was stopped. On fourth down, Jack Hackett threw to Frank Smith for the score and Watson's point put Miami in the lead for the first time at 14-13.

Mallios' 80-yard punt return was called back and two clipping infractions and one unnecessary roughness penalty put Miami in a deep hole with six minutes left in the game. Frank Smith took a pitchout from Hackett, but before Smith could get out of the end zone, Sterling Smith, a second-team defensive guard for Clemson, tripped him up for a safety, and Clemson led 15-14. J.D. Wade ended the last Miami threat with an interception, and Clemson ran out the clock for the win.

CLEMSON 0 7 6 2 - 15 MIAMI (FL) 0 0 14 0 - 14

CU-Cone 1 run (Radcliff kick)

CU-G. Smith 21 pass from Hair (Kick blocked)

UM-Mallios 5 run (Watson kick)

UM-F. Smith 17 pass from Hackett (Watson kick)

CIJ-Safety, F. Smith tackled in end zone by S. Smith

Att-65,181

	CU	UM
First Downs	19	7
Rushes/Yards	57-152	31-122
Passing Yardage	178	100
Total Offense	330	222
Passes	9-18-3	5-15-4
Punts	4-30.0	5-40.2
Fumbles/Lost	3-1	0-0
Penalties/Yards	2-20	5-55

Individual Rushing (Att-Yds)

CU-Cone (31-81), Hair (10-48), Calvert (7-29)

UM-F. Smith (15-87), Mallios (9-25), Czaplinski (2-6)

Individual Passing (Comp-Att-Int-Yds-TD)

CU-Hair (9-16-3-178-1), Calvert (0-1-0-0-0), Mathews (0-1-0-0-0)

UM-Schneidenbach (3-9-3-78-0), Hackett (1-5-1-17-1)

Individual Receiving (Catches-Yds-TD)

CU-G. Smith (6-93-1), Hudson (1-46-0), Mathews (2-39-0)

UM-Lutes (1-78-0), F. Smith (2-19-1), Mallios (1-(-2)-0)

1952 Gator Bowl January 1, 1952 – Jacksonville, FL Miami (FL) 14, Clemson 0

Clemson won the first three games of the 1951 season as well as the last four. In between, however, the Tigers dropped games to Pacific and South Carolina on the road. The Gator Bowl Committee invited Clemson with its 7-2 record to play Miami (FL) in a rematch of the 1951 Orange Bowl, but the Southern Conference had decided to ban its teams from any bowl competition that season. Clemson and Maryland accepted bowl bids anyway, and were prohibited from playing any other conference team except each other the next year.

The Tigers opened the game with a bang as Billy Hair took Elmer Tremont's kickoff and returned it 72 yards to the Miami 26, but Clemson could only make six yards in four downs and the Tigers turned

the ball over.

After an exchange of punts, Miami mounted an 82-yard drive to score the game's first touchdown. The drive was highlighted by quarterback Jack Hackett's only two passes of the game – a 15-yarder to Frank McDonald and a 40-yard throw to Ed Lutes. Two plays later, fullback Harry Mallios took the pitch and ran 11 yards for the score. Tremont added the extra point and Miami led 7-0.

Miami defensive back Jim Dooley intercepted the first of four passes to kill the Clemson drive at the Miami 15. Clemson got the ball back after a punt, but on fourth down, as defensive end Leo Martin blocked Hair's punt at the Clemson 32. Mallios converted twice on fourth down to keep the drive going and he scored from two yards out. Tremont converted again and Miami had all the points it needed.

The Clemson defense turned stingy in the second half, as the Tigers did not allow Miami to penetrate their 35 and the Hurricane did not gain another first down. The Clemson offense moved well, but a fumble at the Miami 18 and three Dooley interceptions inside the 20 kept Clemson off the scoreboard as Miami handed the Tigers their first bowl loss in four tries.

CLEMSON	0	0	0	0	_	0
MIAMI (FL)	7	7	0	0	_	14
UM-Mallios 11 run (Tre	mont ki	ick)				
UM-Mallios 2 run (Tren						
Att-37,208						

UM
5
119
55
174
2-0
4.4
0-0
-30

Individual Rushing (Att-Yds)

CU-Gressette (16-64), Hair (12-35), Shirley (7-33)

UM-Mallios (20-50), Bow (13-33), Dooley (8-18)

Individual Passing (Comp-Att-Int-Yds-TD)

CU-Hair (6-20-4-88-0)

UM-Hackett (2-2-0-55-0)

Individual Receiving (Catches-Yds-TD)

CU-Smith (4-55-0), Kempson (1-31-0), Gressette (1-2-0)

UM-Lutes (1-40-0), McDonald (1-15-0)

1957 Orange Bowl January 1, 1957 – Miami, FL Colorado 27, Clemson 21

Clemson claimed its first Atlantic Coast Conference championship in 1956 on the strength of a 4-0-1 league mark. The Tigers were 7-1-2 overall and were a surpirse choice to participate in the 22nd Orange Bowl, as only three weeks before their selection, the Tigers had been shut out by Miami, 21-0, in the same stadium. Colorado, which was 7-2-1 and the Big-Seven runnerup, was chosen as Clemson's opponent.

After a scoreless first quarter, Colorado got on track with a sevenplay, 75-yard drive. The Buffaloes' catalyst was a 26-yard run by Bob Stransky that moved the fall to the Clemson 23. Four plays later, John "The Beast" Bayuk scored from the two. Ellwin Indorf added the point after.

Stransky intercepted an errant Charlie Bussey pass at the Clemson 46 and returned it to the 10 to spark Colorado's second score. Boyd Dowler, who later starred with the Packers, scored from six yards out



two plays later. Howard Cook added the conversion and Colorado led 14-0.

Colorado's Frank Clarke partially blocked Horace Turbeville's punt on the next Clemson drive and the Buffaloes recovered on the Clemson 26. Cook then went wide right and scored on the next play, but he missed the extra point.

Trailing 20-0, Clemson coach Frank Howard told his players that he would resign if they did not play any better in the second half. Having been sufficiently shaken, Clemson came out of the locker room and marched 69 yards in 15 plays to score on Joel Well's three-yard run. Bussey's extra point try was good.

After a Colorado punt, Clemson moved to the 29 on Bob Spooner's two runs. Three players later, Wells ran 58 yards on a reverse for the Tigers' second score. Bussey's point after made the score 20-14 Colorado.

Clemson recovered the onside kick, but the Tigers were forced to punt four plays later. Colorado then fumbled at its 11 and Tommy Sease recovered for the Tigers at the 10. Spooner, who had been the workhorse on the first scoring drive, carried the ball over from the one, and with Bussey's third extra point, Clemson led for the first time at 21-20, with 11:22 to go.

Although leading, Bussey attempted a second onside kick. Colorado recovered and marched 53 yards in eight plays to go ahead for good on Bayuk's one-yard plunge. Indorf kicked the extra point and the Buffaloes led 27-21. The two teams traded turnovers, and Colorado ran out the clock.

CLEMSON	0	0	14	7	-	21
COLORADO	0	20	0	7	-	27

UC-Bayuk 2 run (Indorf kick)

UC-Dowler 6 run (Cook kick)

UC-Cook 26 run (Kick failed)

CU-Wells 3 run (Bussey kick)

CU-Wells 58 run (Bussey kick)

CU-Spooner 1 run (Bussey kick)

UC-Bayuk 1 run (Indorf kick) Att-72,552

	CU	UC
First Downs	14	16
Rushes/Yards	60-217	52-279
Passing Yardage	25	27
Total Offense	242	306
Passes	4-9-2	2-4-0
Punts	7-37.8	5-36.6
Fumbles/Lost	0-0	8-3
Penalties/Yards	4-40	5-55

Individual Rushing (Att-Yds)

CU-Wells (18-125), Spooner (18-65), Hayes (9-28)

UC-Bayuk (23-121), Stransky (7-59), Dove (6-36)

Individual Passing (Comp-Att-Int-Yds-TD)

CU-Bussey (3-8-2-9-0), Turbeville (1-1-0-16-0)

UC-Morley (1-1-0-18-0), Stransky (1-1-0-9-0), Dowler (0-1-0-0-0)

Individual Receiving (Catches-Yds-TD)

CU-Lawrence (1-16-0), W. Smith (1-16-0), Horne (2-(-7)-0)

UC-Clark (1-18-0), Dowler (1-9-0)

1959 Sugar Bowl January 1, 1959 – New Orleans, LA LSU 7, Clemson 0

South Carolina, who had been shut out by Clemson the previous two years, scored early and often to take 26-6 win over Frank Howard's 1958 team. The only other blemish on the ACC Champions' 8-2 regular season record was a 13-0 loss at Georgia Tech. For their efforts, the Tigers were invited to play the nation's number-one team, Louisiana State, in the 25th Sugar Bowl.

LSU drove deep into Clemson territory three times in the first half, but two fumbles and a thwarted fake field goal killed the drives. Clemson could do no better, though, as none of its six drives went past midfield.

Clemson moved to the LSU 27 on its first drive of the second half, but a fumble gave the ball back to the other set of Tigers. On Clemson's next possession, however, LSU got the break it had been looking for. On fourth down, the ball slipped out of snapper Paul Snyder's hands and hit up-man Doug Cline in the leg and Duane Leopard recovered for LSU at the Clemson 11.

LSU picked up two yards on its first three tries, but on fourth down halfback Billy Cannon hit tight end Mickey Mangham in the corner of

the end zone for the only score of the game. Cannon kicked the extra point and LSU led 7-0.

Clemson had one last chance late in the fourth quarter. The Tigers started at their 17 and 17 plays later were on the LSU 28, but Harvey White's fourth down pass to George Usry was incomplete. LSU took over on downs and ran out the clock.

Att-82,000

	CU	LSU
First Downs	12	9
Rushes/Yards	64-168	37-114
Passing Yardage	23	68
Total Offense	191	182
Passes	2-4-0	4-11-0
Punts	6-29.7	6-41.6
Fumbles/Lost	3-2	4-2
Penalties/Yards	2-20	5-35

Individual Rushing (Att-Yds)

CU-Hayes (17-55), Usry (10-29), Morgan (10-28)

LSU-Cannon (13-51), Davis (2-17), Brodnax (3-17)

Individual Passing (Comp-Att-Int-Yds-TD-Long)

CU-White (1-3-0-11-0-11), Shingler (1-1-0-12-0-12) LSU-Rabb (2-7-0-33-0-24), Matherne (1-3-0-26-0-26),

Cannon (1-1-0-9-1-9)

Individual Receiving (Catches-Yds-TD-Long)

CU-Cox (1-12-0-12), Anderson (1-11-0-11)

LSU-Mangham (2-33-1-24), McClain (1-26-0-26), Cannon (1-9-0-9)

1959 Bluebonnet Bowl December 19, 1959 – Houston, TX Clemson 23, Texas Christian 7

The 1959 season was one of firsts, lasts, and other milestones. Clemson won the last "Big Thursday" game with archrival South Carolina, 27-0, one of five opponents the Tigers would whitewash, the second-highest shutout total in a Clemson season. The 9-2 team was Clemson's third ACC Championship unit, and Frank Howard's last bowl team. After the season-ending win over Furman, Clemson was invited to play Texas Christian in the inaugural Bluebonnet Bowl, which would be the Tigers' second post-season appearance in the calendar year of 1959. The 23-7 win over the Horned Frogs was Clemson's 300th football victory.

Alternate quarterback Lowndes Shingler guided Clemson on a 12play, 63-yard drive to the TCU five, but the Tigers stalled. Lon Armstrong hit on a 22-yard field goal as the second quarter started to put Clemson up 3-0.

Not to be outdone, TCU second-stringer Donald George moved his team on a 12-play, 63-yard drive to the Clemson end zone. The Horned Frogs scored the go-ahead touchdown on a 19-yard halfback pass from Jack Reding to Harry Moreland.

Neither team scored in the third quarter, but Clemson did drive to the TCU 29 midway through the period. Harvey White's fourth-down pass to George Usry was just one yard short of the needed first down and TCU took over.

Clemson got pass-happy in the final 15 minutes and scored two touchdowns to put the Tigers ahead. With a third-and-18 situation at the Clemson 32, White threw to end Gary Barnes who caught the ball at midfield and sprinted in for one score. After an interception, Shingler threw to Tommy King coming across the middle for a 23-yard touchdown, but Shingler's point after was wide and Clemson led 16-7.

Clemson returned to their running game for its final scoring drive late in the quarter. Shingler, Doug Daigneault, and Ron Scrudato moved the Tigers from their 37 to the TCU one and Scrudato ran off right tackle for the score. Armstrong's kick put the game out of TCU's reach and it capped a 20-point fourth quarter for the Tigers.

CLEMSON 0 3 0 20 - 25 TCU 0 7 0 0 -

CU-Armstrong 22 FG

TCU-Moreland 19 pass from Reding (Dodson kick)

CU-Barnes 68 pass from White (Armstrong kick)

CU-King 23 pass from Shingler (Kick failed)

CU-Scrudato 1 run (Armstrong kick)

Att-55,000

	CU	TCU
First Downs	16	12
Rushes/Yards	54-203	39-89
Passing Yardage	103	70
Total Offense	306	159
Passes	6-13-4	7-17-1
Punts	3-37.0	5-32.0
Fumbles/Lost	3-1	1-0
Penalties/Yards	3-23	5-35

Individual Rushing (Att-Yards)

CU-Shingler (3-65), Daigneault (12-50), Cline (9-33)

TCU-Spikes (11-33), Harris (8-29), Moreland (7-18)

Individual Passing (Comp-Att-Int-Yds-TD-Long)

CU-White (4-9-1-69-1-68), Shingler (2-4-0-34-1-23)

TCU-George (3-7-2-37-0-18), Dawson (2-4-1-4-0-7),

Sledge (1-3-1-10-0-10)

Individual Receiving (Catches-Yds-TD-Long)

CU-Barnes (1-68-1-68), King (1-23-1-23),

Usry (2-5-0-6)

TCU-Moreland (2-37-1-19), Harris (2-17-0-10),

Meyer (1-14-0-14)

1977 Gator Bowl December 30, 1977 – Jacksonville, FL Pittsburgh 34, Clemson 3

Clemson resurfaced in the national spotlight in 1977 after winning eight games and making their first bowl appearance in 17 years. First-year coach Charlie Pell guided his team to a 7-6 win at Georgia, a near-upset of eventual National Champion Notre Dame at home, and had come within an extra point of claiming the ACC Championship. After Jerry Butler's twisting, diving catch in the end zone beat South Carolina, Clemson accepted the invitation to play defending national champion Pittsburgh in the 33rd annual Gator Bowl.

Clemson won the opening coin toss, but that was to be the only thing the Tigers would win that night as the Matt Cavanaugh-led Panthers scored six of the 12 times they had the ball, set seven Gator Bowl records, and handed the Tigers one of their 25 worst defeats in

history.

Cavanaugh threw four touchdown passes (three to fullback Elliott Walker), passed for a Clemson opponent record 387 yards and accounted for 402 yards in total offense. If that was not enough, the Pitt defense stymied the Clemson offense all night by keeping Steve Fuller & Company bottled up or causing turnovers when the Tigers offense did get on track.

Pitt was leading 17-0 when the Tigers began their only scoring drive early in the second quarter. Fuller mixed passes to Anthony King and Butler with runs by Ken Callicutt to move to the Pitt 32. The drive bogged down and Obed Ariri hit on a 49-yard field goal which set the Gator Bowl record for distance.

Bowl record for distance.

Although the Tigers were out-classed by Pittsburgh, the 1977 appearance in the Gator Bowl was the start of a new era of football prowess for Clemson.

CLEMSON 0 3 0 0 - 3 PITT 10 7 7 10 - 34

UP-E. Walker 39 pass from Cavanaugh (Schubert kick)

UP-Schubert 24 FG

UP-E. Walker 10 pass from Cavanaugh (Schubert kick)

CU-Ariri 49 FG

UP-Jones 10 pass from Cavanaugh (Schubert kick)

UP-Schubert 21 FG

UP-E. Walker 25 pass from Cavanaugh (Trout kick)

Att-72,289

	CU	UP
First Downs	14	30
Rushes/Yards	36-110	51-179
Passing Yardage	158	387
Total Offense	268	566
Passes	10-23-4	23-37-1
Punts	4-33.3	3-43.5
Fumbles/Lost	1-0	5-1
Penalties/Yards	3-24	10-91

Individual Rushing (Att-Yds)

CU-Fuller (13-34), Callicutt (7-32), Perry (4-22) UP-E. Walker (15-53), Hawkins (2-43), Heath (3-23) Individual Passing (Comp-Att-Int-Yds-TD-Long)
CU-Fuller (10-23-4-158-0-46)
UP-Cavanaugh (23-36-0-387-4-41), Heath (0-1-1-0-0-0)
Individual Receiving (Catches-Yds-TD-Long)
CU-Butler (4-64-0-22), Weddington (2-57-0-46),
King (3-30-0-15)

UP-Jones (10-163-1-41), E. Walker (6-121-3-39), Reutersham (5-74-0-22)

	CU	BU
First Downs	20	11
Rushes/Yards	51-67	45-62
Passing Yardage	213	172
Total Offense	280	234
Passes	17-34-3	8-17-0
Punts	9-31.5	9-40.7
Fumbles/Lost	1-0	4-2
Penalties/Yards	7-47	4-30

Individual Rushing (Att-Yds)

CU-L. Brown (25-76), Perry (5-28), M. Sims (3-15)

BU-Abercrombie (12-32), Elam (7-13), Brannon (6-12)

Individual Passing (Comp-Att-Int-Yds-TD-Long)

CU-Lott (17-34-3-213-0-27)

BU-Elam (4-11-0-86-1-63), Brannon (4-6-0-86-2-31)

Individual Receiving (Catches-Yds-TD-Long)

CU-Tuttle (8-108-0-20), Gaillard (4-48-0-17), Brown (3-43-0-27)

BU-Abercrombie (1-63-0-63), Holt (2-52-1-28), Taylor (2-34-1-31)

1978 Gator Bowl December 29, 1978 - Jacksonville, FL Clemson 17, Ohio State 15

The Clemson team of 1978 was notable for many reasons, and not the least of which was a 17-15 victory over Ohio State in the Gator Bowl. The '78 team won 11 games (eight by convincing margins), had the nation's longest winning streak after the bowl game, changed head coaches 19 days before the Gator Bowl, and ended the coaching career of Woody Hayes.

The first quarter of new Clemson coach Danny Ford's first game was scoreless, although Ohio State had been stopped at the Clemson

one-yard line on a fourth down play.

The second quarter was unusual in that there were four possessions in the stanza and each team scored twice. Ohio State drove to the Clemson nine on the passing of Art Schlichter, but the Buckeyes had to settle for Bob Atha's 27-yard field goal.

Clemson quarterback Steve Fuller engineered an impressive 80yard, 15-play drive after the kickoff. Staying mostly on the ground, Fuller, himself, ran around left end from four yards out to give Clemson the lead. Obed Ariri's point after made the score 7-3.

Schlichter duplicated Fuller's feat nine plays later, but Clemson right end Steve Gibbs blocked Vlade Janakiewski's extra point try,

leaving Ohio State in the lead, 9-7.

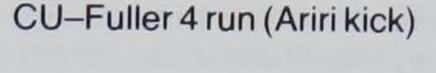
Clemson got the ball back with 1:15 remaining in the quarter and Fuller passed his way to the Buckeye 30. With only five seconds left, Ariri hit a 47-yard field goal that gave the Tigers a 10-9 lead at halftime.

Clemson scored the only points of the third quarter as the running combination of Fuller, Marvin Sims, and Warren Ratchford ground out 83 yards in 18 plays. Cliff Austin went the final yard for the score, and Ariri's conversion gave Clemson a 17-9 cushion.

With 8:11 left in the game, Schlichter scored his second touchdown to bring Ohio State within two points. Jim Stuckey tackled Schlichter on a sweep to prevent the two-point play, and Clemson still led at 17-15.

Ohio State mounted one final drive, but an interception by second-team middle guard Charlie Bauman (the only theft of his four-year career) killed the drive. Bauman was run out-of-bounds on the Ohio State sideline, and Buckeye coach Woody Hayes swung at the Clemson player. Consecutive unsportsmanlike conduct penalties gave Clemson excellent field position, and Fuller was able to run out the clock, giving Clemson its first win over a Big-Ten team.

CLEMSON 0 10 7 0 - 17 OHIO ST. 0 9 0 6 - 15 OSU-Atha 27 FG





OSU-Schlichter 4 run (Kick blocked)
CU-Ariri 47FG
CU-Austin 1 run (Ariri kick)
OSU-Schlichter 1 run (Run failed)
Att.-72,011

	CU	OSU
First Downs	20	16
Rushes/Yards	60-207	44-150
Passing Yardage	123	205
Total Offense	330	355
Passes	9-20-0	16-20-1
Punts	6-38.3	4-41.5
Fumbles/Lost	5-1	1-0
Penalties/Yards	7-65	7-83

Individual Rushing (Att-Yds)

CU-Perry (14-54), Ratchford (10-54), Fuller (17-38)

OSU-Schlichter (18-70), Springs (10-42), Campbell (11-26)

Individual Passing (Comp-Att-Int-Yds-TD-Long)

CU-Fuller (9-20-0-123-0-28)

OSU-Schlichter (16-20-1-205-0-37)

Individual Receiving (Catches-Yds-TD-Long)

CU-Butler (4-44-0-17), Tuttle (3-41-0-20),

Clark (1-28-0-28)

OSU-Barwig (2-51-0-34), Hunter (2-49-0-37),

Donley (3-44-0-34)

1979 Peach Bowl December 31, 1979 – Atlanta, GA Baylor 24, Clemson 18

Clemson made its third consecutive bowl appearance in 1979 after an 8-3 season. The year included a 19-10 win over Gator Bowl-bound North Carolina and a dramatic, come-from-behind 16-10 victory at Notre Dame. The 1979 season was also Danny Ford's first full campaign as head coach.

The Tigers got on the board first with an eight-play, 66-yard drive highlighted by Billy Lott's 27-yard pass to Lester Brown. Brown scored two plays later on a one-yard dive over the middle and Obed Ariri's point after made the score 7-0 midway through the first period.

Baylor took the lead on two second-quarter touchdown passes from Mike Brannon to Bo Taylor and Robert Holt. Robert Bledsoe converted after both scores and the Southwest Conference representatives led 14-7 at intermission.

Clemson took the second half kickoff and a combination of runs by Lott, Brown, and Tracy Perry took the Tigers to the Baylor 22. The drive stalled there and Ariri's 40-yard field goal narrowed the margin to 14-10.

Quarterback Mickey Elam led Baylor on a 64-yard field goal drive after the kickoff, and he later threw a seven-yard touchdown to Raymond Cockrell to push the Bears' led to 24-10.

Andy Headen began Clemson's furious comeback with a blocked punt that was recovered by James Robinson at the Baylor one. Chuck McSwain scored with 20 seconds left in the game and Lott passed to Jeff McCall for the two-point conversion. Headen recovered the ensuing onside kick, and Lott completed a 30-yard pass to Perry Tuttle to move the Tigers to the Baylor 33. An interception killed the winning touchdown drive, however, and Baylor ran out the remaining second for the win.

CLEMSON 7 0 3 8 - 18 BAYLOR 0 14 10 0 - 24

CU-L. Brown 1 run (Ariri kick)

BU-Taylor 3 pass from Brannon (Bledsoe kick)

BU-Holt 24 pass from Brannon (Bledsoe kick)

CU-Ariri 40 FG

BU-Bledsoe 29 FG

BU-Cockrell 7 pass from Elam (Bledsoe kick)

CU-McSwain 1 run (McCall pass from Lott)

Att.-57,731

1982 Orange Bowl January 1, 1982 – Miami, FL Clemson 22, Nebraska 15

After 86 years of playing football, Clemson claimed its first National Championship with a 22-15 win over perennial Big-Eight power Nebraska in the 48th Orange Bowl. After a 13-3 win over 1980 National

Champion Georgia at home, the Tigers worked their way to the number-one ranking in both wire service polls by season's end. The win over the Cornhuskers gave Clemson the national title and its third perfect season in history.

Nebraska took the kickoff, but three plays later, Tiger middle guard William Devane recovered a Mark Mauer fumble at the Nebraska 33. Quarterback Homer Jordan drove Clemson to the Nebraska 27 before the drive stalled, and Donald Igwebuike drilled a 41-yard field goal to put the ACC Champions up, 3-0.

Nebraska came right back, however, as the Big-Eight title holder drove 69 yards in eight plays to score on a 25-yard halfback pass from Mike Rozier to Anthony Steels. Kevin Seibel's extra point gave Nebraska the lead at 7-3 with 6:43 to go in the first quarter.

After an exchange of punts, the Clemson offense moved from the Nebraska 42 to the 21 to set up Igwebuike's second field goal. The 37-yard boot narrowed the score to 7-6.

A second-quarter Phil Bates fumble game Clemson the ball at the Nebraska 27, and the running combination of Jordan, Kevin Mack, and Cliff Austin moved the ball to the Cornhusker two. Austin, who had been stuck in the hotel elevator for two hours earlier in the day, scampered in for the score that gave Clemson a lead it would not relinquish.

On its second possession of the second half, Clemson drove 75 yards in 12 plays to score its final touchdown of the night, a 13-yard pass from Jordan to All-America receiver Perry Tuttle in the corner of the end zone. For Tuttle, it was his eighth touchdown grab of the season, which set a school record. Bob Paulling's extra point put the Tigers ahead, 19-7.

After Billy Davis' 47-yard punt return, Jordan moved the Tigers to the Nebraska 20, where Igwebuike kicked a 36-yard field goal, his third of the evening, to put Clemson ahead 22-7 with two-and-a-half minutes left in the third stanza.

Nebraska was down but not out, though. After a near-interception by Jeff Davis, Mauer engineered an eight-play, 69-yard drive that was capped by a 26-yard run by Roger Craig. After a penalty, Craig ran in the two-point conversion from eight yards out to close the gap to 22-15 with nine minutes to play.

The Clemson defense shut down the Big Red on their final extended drive and the offense held on to the ball for nearly five-and-a-half minutes to run down the clock to six seconds. Andy Headen deflected Mauer's desperation pass to preserve the win and the championship for Clemson.

CLEMSON	6	6	10	0	_	22
NEBRASKA	7	0	0	8	-	15

CU-Igwebuike 41 FG

UN-Steels 25 pass from Rozier (Seibel kick)

CU-Igwebuike 37 FG

CU-Austin 2 run (Pass failed)

CU-Tuttle 13 pass from Jordan (Paulling kick)

CU-Igwebuike 36 FG

UN-Craig 26 run (Craig run)

Att.-72,748

	CU	UN
First Downs	17	13
Rushes/Yards	52-155	40-193
Passing Yardage	134	63
Total Offense	289	256
Passes	11-22-1	6-17-0
Punts	4-45.8	6-43.0
Fumbles/Lost	3-0	3-2
Penalties/Yards	7-57	8-64

Individual Rushing (Att-Yds)

CU-McCall (12-48), Jordan (16-46), C. McSwain (12-24)

UN-Craig (10-87), Rozier (15-75), Bates (6-24)

Individual Passing (Comp-Att-Int-Yds-TD-Long)

CU-Jordan (11-22-1-134-1-42)

UN-Mauer (5-15-0-38-0-13), Rozier (1-1-0-25-1-25), Fryar (0-1-0-0-0)

Individual Receiving (Catches-Yds-TD-Long)

CU-Tuttle (5-56-1-16), Magwood (1-42-0-42),

Gaillard (3-26-0-16)

UN-Steels (1-25-1-25), Brown (1-13-0-13),

Rozier (1-11-0-11)

Football Lettermen - All-Time

Aaron, Jack - 1961-62-63 Abell, Frank - 1931-32 Abrams, Jimmy - 1966-67 *Adams, J.P.-1914-15-16 Abreu, Ed-1978 Addison, Jimmy - 1965-66-67 (Capt.) *Adkins, Gary - 1976-77-78-79 Alexander, Gary - 1973-74-75 Alford, Hugh - 1945 *Alford, J.L. - 1916 Aliffi, Vic - 1961-63 *Allen, Banks - 1906-07 Allen, Thad - 1974-75-76-77 Alley, Kendall - 1981-82 *Allison, J.W. (Switzer) -1917-18-19-20 Ammons, Billy - 1966-67-68 (Capt.) Anderson, Ben - 1970-71-72 Anderson, Jack - 1968-69-70 Anderson, Joe - 1960-61-62 Anderson, Sam – 1958-59-60 Anderson, Tony – 1970-71-72 Anderson, Willie – 1972-73-74 (Co-Capt.) Andreas, Karl - 1971-72-73 Andreo, Ron – 1959-60-61 (Capt.) Ankuta, Neuf - 1954-55 Anthony, Vernie – 1981-82 Ard, Wendall - 1943-44 Ariri, Obed - 1977-78-79-80 Armstrong, F.E. (Boo) – 1918 (Acting Capt.) 1919-20 (Capt.) *Armstrong, Hoyt – 1921 Armstrong, Junior – 1930 Armstrong, Lon – 1959-60-61 Arrington, Vandell – 1981-82 Arthur, Gary - 1966-67-68 Asbill, Henry - 1927-28-29 Austin, Cliff - 1978-80-81-82 *Austin, P.B. (Plowboy) - 1925-26 Avery, Wingo – 1953-54-55 (Alt. Capt.)

Bailes, J.P. - 1919-20-21 *Bailes, W.B. - 1922 Bailey, Bob - 1936-37-38 Bailey, Rick - 1982 Baker, Archie - 1950-51-52 Baker, Wayne - 1969-70-71 Baldwin, Bob - 1964 Baldwin, Mike - 1974 Balles, Joe - 1961-63 *Banks, B.C. (Stumpy) - 1915-16-17-18 (Capt.) -19 (Capt.) Barbary, Bill - 1955-57 Barfield, Don - 1964-65-66 Barnes, Gary - 1959-60-61 Barnette, Jimmy - 1968-69 *Barnwell, T.G. - 1902 Barter, Lynn - 1971-72 Bartlet, J.H. - 1917 Barton, Tom - 1950-51-52 Basich, Rick-1980 *Bates, Joe A. (Warhorse) - 1909-10-11 *Bates, J. Mc-1918 Bauman, Charlie - 1977-78-79-80 Bell, Jimmy - 1962-63-64 (Alt. Capt.) Bell, Randy - 1967 Bell, Larry - 1969-70 Bell, Wayne - 1964-65-66 *Bellows, C.A. - 1900 Bengell, Gordy - 1971-72-73

Benish, Dan - 1979-80-81-82 Berry, Net - 1934-35-36 (Capt.) Berryhill, Tony - 1979-80-81 Bethea, Frank - 1973-74-75 *Bissell, Paul L. - 1909-10-11 (Capt.) Black, Carl - 1936-38-39 (Alt. Capt.) Black, Manuel - 1934-35-36 (Alt. Capt.) Black, Tommy - 1961 Black, Wendall - 1959-60-61 Blackwelder, Tim - 1975 Blackwell, Joe - 1963-64 *Blain, J.M. – 1896 Blakeney, Rock - 1930 *Blalock, Joe - 1939-40-41 Blanton, Bo - 1979-80 Blessing, Jim-1939-40 Bollinger, Rich - 1976 *Blease, J.W. - 1898-1900 Bolubasz, John - 1971-72-73 Boozer, Tom - 1972-73-74 Bosler, Bob – 1970-71-72 Bost, Ed – 1959-60-61 Bostic, Jeff – 1977-78-79 Bostic, Joe – 1975-76-77-78 Bowen, Joe - 1953-55 Bowick, Ray - 1958 Bowlan, Ronald - 1973-74 Bowles, H. Julian - 1923-24-25 Bowles, M.G. (Monk) - 1929-30-31 Bowman, Nick - 1979-80-81 Boyette, Johnny - 1962-64-65 (Capt.) *Boykin, Bolivar - 1909 *Bradley, L.T. (Prep) – 1925 *Brandon, T.B. - 1914-15-16 Brantley, Craig - 1973-74-75 Branton, Joey - 1965-66-67 Bray, Cliff - 1976-77-78 Breedlove, Billy – 1956 *Breedon, Joe – 1901 Brisacher, Art - 1971-72-73 Brisendine, Rod - 1946 *Bristol, W.H. - 1912-13-14 *Britt, Ben - 1910-11-12 (Capt.) *Britt, D.C. (Toots) - 1907-09 *Britt, S.L. – 1910 Brodie, Bunny - 1948-49 *Brock, W.T. - 1896-97 (Capt.) Brooks, Jonathan - 1975-76-77-78 Brown, Dave - 1962 Brown, Gary – 1979-80-81-82 *Brown, H.W. - 1916 Brown, Ken – 1980-81 Brown, Lester – 1976-77-78-79 Brown, Lockie - 1981 Brown, Marlon (Bubba) - 1976-77-78-79 (Capt.) Brown, Ray - 1979-81-82 Brown, Ricky - 1971-72-73 Brown, Roy - 1980-81-82 *Brown, Tom. I – 1933-34-35 *Browne, G.H. (Skeet) - 1913 Brumley, Lacy - 1974-75-76-77 Brunson, Jack - 1948-49-50 Bruorton, H.B. - 1954-55-56 *Bryant, Bill - 1935-36-37 Bryant, Jeff – 1978-79-80-81 Bryant, Joe - 1950-51-52 *Bryant, Shad - 1937-38-39 Buckner, Mike - 1971-72-73 (Capt.) Bukowsky, Dick - 1969-70-71 Bunton, Donnie - 1955-56-57 Bunton, Ted - 1962-63-64 (Capt.) Burbick, Bruce – 1967

Burgess, Robert - 1973-74

Burgner, Grady - 1967-68-69 *Burnett, George - 1966-67-68 Burton, C.C. - 1921-22 Burton, Dave - 1965 Buscher, L.E. - 1934-36 Bush, Jack - 1955-56-57 Bussey, Charlie - 1954-55-56 (Capt.) Bustle, Rickey - 1974-75-76 Butcher, Brian - 1980-81-82 Butler, Butch - 1941-42-43-45 Butler, Jerry - 1976-77-78 Butler, Richard - 1982 Buttermore, Curt - 1972-73-74 Butz, Sam - 1945 Byrd, Gary - 1950-51-52

*Byers, Monty - 1942 Cagle, Bully - 1940-41-42 Cagle, John - 1966-67-68 Cagle, Mavis - 1944-45-46-47 Cain, Harold - 1974-75-76 Cain, Jack - 1978-79-80 Cain, Sammy - 1967-68-69 Caldwell, Charlie – 1969-70 Caldwell, Mark – 1980 Callahan, Sonny - 1971 Callicutt, Ken - 1973-74-75-77 Calvert, Forrest – 1950-53 Calvert, Jackie – 1948-49-50 *Calvert, Jim - 1949-50 Camp, Bill - 1904 Candler, Steedley - 1967 Cann, George - 1920-21 *Cannon, C.L. - 1907 Cannon, W.M. - 1915 Caplan, Stu - 1964-65 Carothers, Rocky - 1948-49-50 Carson, Gene - 1948-49 Carson, Jules L. (Doc) - 1910-11-12-13 Carson, Lynn – 1973-75 *Carter, Bert - 1906 Carter, Oscar - 1969-70 Case, Johnny - 1961-62-63 Cassady, Sonny - 1968-69-70 Cathcart, Joe - 1933 Catoe, Jimmy - 1966-67-68 (Capt.) Cauble, Charlie - 1969 *Caughman, F. Porter – 1907 Caughman, Kenny - 1911-12-13 Chamberlain, Force - 1970-71-72 Chandler, Tommy - 1949 Chappell, Henry – 1943 Chatlin, Rabbit - 1957-58-59 Cheatham, Andy - 1982 Cheek, Randy - 1980-81 Childers, Stan-1971 Childers, Tim - 1981-82 Childers, Tracy - 1962-63 (Capt.) Childers, Wilson - 1965-66-67 *Childress, John - 1948-49-50

Chipley, Bill - 1940-41

*Chreitzberg, C.K. - 1898

*Chritzberg, A.M. - 1896

Clanton, Ray - 1945-46-47-48

Clark, Chip - 1942-45-46 (Capt.)

Clark, Dwight - 1975-76-77-78

Chuy, Don - 1961-62

*Clardy, Warren - 1904

*Clark, W.C. - 1906-07

Clark, Brian - 1979-80-81

Cleveland, Olin - 1945-46

*Chovan, Phil - 1938

Clifford, Chris - 1975-77 Clifford, Mark - 1979 Cline, Doug - 1957-58-59 Cobb, Maret - 1972-73-74 *Cochran, J.T. (Boots) - 1908-09-10 Cockfield, Barry - 1966 Coffey, Bob - 1974-75 *Cogburn, H.L. - 1903 *Colbert, W.C. (Pinky) - 1919-20-21 Coleman, Bob - 1959-60-61 Coleman, Dan - 1937-38-40 Coleman, Jim - 1954-55-56 *Coles, Marion (Pony) - 1910-11-12 *Coles, Strick - 1906-07-08 (Capt.) *Collins, Joe - 1928 Compton, Gary - 1958-59 Cone, Fred - 1948-49-50 (Capt.) *Connelly, Bill - 1909-10 Cook, Pete - 1950-51-52 Cooper, Jay - 1964-65-66 Cooper, Richard - 1963-64 Cordileone, Lou - 1957-58-59 Cornell, Mike - 1973-74-76 Coursey, Tom - 1949 Cox, Carol - 1945-47-48-49 Cox, Cary - 1946-47 (Capt.) Cox, Ed – 1949 Cox, Jack - 1948-49 *Cox, M.E. - 1914-15 Cox, Walter, Sr., - 1938-39 Cox, Walter, Jr., - 1961-62-63 Cox, Wyatt - 1957-58 Craig, Arthur - 1965-66-67 Craig, Bob – 1966-68-69 Craig, Johnson – 1931-32 Craig, Marion (Hawk) - 1940-41-42 (Alt. Capt.) Crain, Pat - 1962-63-64 Crain, Willis - 1954 Crawford, Barclay - 1950-51-52 Crawford, Eddie - 1974 Crite, Brendon - 1980-81-82 Crolley, Ronnie - 1959-60-61 Cropp, Ronnie – 1966-68 Crout, Sammy - 1958-59 Croxton, Bill – 1933-34-35 *Cumbie, Alton - 1944-45 Cunningham, Bennie - 1973-74-75 (Co-Capt.) Cunningham, James - 1975 *Cummings, Pony - 1932-33-34 Curtis, Ralph – 1946 Cuttino, H.B. (Hop) - 1925-26

Daigneault, Doug - 1958-59 Dailey, B.T. - 1915 Daniel, Ralph - 1969-70-71 Dantzler, Ellis - 1963-64-65 Davis, Billy – 1980-81-82 Davis, Footsie - 1930-31-32 Davis, Guy - 1926-27-28 Davis, Hal - 1962-63-64 Davis, Heide - 1970-71-72 Davis, Jeff - 1978-79-80-81 (Capt.) Davis, Jerry - 1972-73 Davis, Jud - 1944-45-47-48 *Davis, St. Clair - 1928 Davis, Tyrone – 1982 Davidson, L.S. - 1925-26 Day, Dean-1981 Deanhardt, Luke - 1946-47-48-49 Deanhardt, Luke, Jr. - 1971 DeBardelaben, Bob - 1958-59

Decock, Bruce - 1971-72-73

D



*DeCosta, E.J. (Beef) - 1901-02 Deitz, Frank - 1939-40 DeLoach, Billy - 1949 Demery, Pete-1981 DePew, Bill - 1968-69 *Derrick, O.L. (Puss) - 1903-04-05-06 DeSimone, Dick - 1954-56-57 Devane, William - 1980-81-82 *Dickson, Laury - 1905 Diggs, Bubba - 1978-79-81-82 Dillard, Bill - 1932-33-34 DiMucci, Dan - 1949-50-51 Dolce, Chris - 1978-79 Donaldson, Richard - 1982 Dorn, Jim - 1969-70-71 *Dotterer, E.G. (Gilly) - 1922-23 Dotherow, Fudge - 1962 *Douthit, Claude (Pug) -1898-99-1900-01 (Capt.) Dozier, Ted - 1931-32-33 Driver, Stacey - 1982 *Duckett, Graves - 1916 *Duckworth, Joe - 1898-99-1900 Ducworth, C.H. - 1974 Ducworth, George - 1968-69-70 Ducworth, Ronnie - 1966-67-68 (Capt.) Ducworth, Thomas - 1973 Dukes, Mike - 1956-57-58 Duley, Tom - 1965 Dumas, Charlie - 1962-63-64 *Dunlap, Tom - 1919-20 Dunn, K.D. - 1981-82 Durham, Steve - 1977-78-79-80 Dyer, Clint - 1945-46-48 *Dyess, Jimmy – 1929

*Earle, J.C. - 1900 Eberhart, Terry - 1958 Edison, Wesley – 1967-68 Eley, Thomas – 1975 Ellenburg, Charlie - 1966-67 Ellis, Joe – 1981 *Ellison, Gill - 1904-05 Elvington, B.B. - 1968-69-70 (Capt.) Emanuel, Emmett - 1920-21-22 (Capt.) *Emerson, Jack - 1947 Engel, Karl – 1962 English, Tom – 1968 Eppes, Roy - 1976-77 Eppley, Mike - 1982 *Epps, M.H. (Pepper) - 1910 *Eskew, H.L. (Bud) – 1925-26-27 (Capt.) Ehtridge, Brooks – 1970 Ethridge, Don - 1969-70-71 Evans, Charlie - 1962 Eyler, Rick - 1968-70

*Ezell, J.F. (Sam) - 1909-10

*Ezell, R.B. (Doc) - 1912 Fabers, Leon - 1972-73 Facciolo, Mike - 1964-65-66 (Capt.) Farnham, Dave - 1969-70-71 Farr, James - 1980-81-82 Fellers, Mark - 1972-73-74 (Co-Capt.) Fellers, Stan - 1932-33-34 Few, Bill - 1955-56-57 Fewell, J.A. (Jake) - 1924-25 *Finklea, Gary - 1923-24-25 (Capt.) *Finley, States Rights G. - 1916-17 Fisher, Brad - 1979-80-81 Fitzpatrick, Pat - 1978 Flagler, Terrence - 1982 *Flathman, Gene - 1938 *Fleming, F. - 1907-08 Fleming, J.M. (Fatty) - 1925 *Fleming, Vic - 1930-31 Fleming, W.H. - 1929-30 Floyd, George - 1939-40 Fogle, Lou - 1961-62-63 Folger, Mac - 1934-35-36 Fordham, Red - 1930-31 (Capt.) *Forsythe, J.A. (Pee Wee) - 1901*Forsythe, W.C. - 1898-99-1900-01 *Franklin, Harry - 1941-42 *Freeman, Eddis - 1943-44-45-46 *Frew, W.L. (Red) - 1918 Frierson, Bob - 1982 Fritts, George - 1939-40-41 Fuller, Steve - 1975-76-77 (Capt.) 78 (Capt.) Fulmer, John - 1967-68-69 Funderburk, Mike-1968 *Furtick, Fritz - 1903-04-05-06 (Capt.)

Gage, Bobby - 1945-46-47-48 Gaillard, Jerry - 1978-79-80-81 Gainer, Chick - 1943-46-47-48

Galloway, G.G. - 1972-73-74-75 Galuska, Pete - 1969-70-71 *Gandy, A.P. (Hop) - 1909-11-12-13 (Capt.)

*Gantt, Jonnie - 1902 *Gantt, W.A. - 1905 Garick, Richard - 1966-67-68 'Garrison, Bill - 1902-03 Garrison, C.C. - 1923 Garrison, Gene - 1953 Gaskin, Dreher - 1950-51-52 (Co-Capt.)

Gasque, Mike - 1980-81 *Gassaway, Jim - 1928-29 Gaston, Clark - 1961-62-63 *Gaston, R.T. - 1905-06-07 Geathers, Eddie - 1978-79 *Gee, C.F. (Little Mutt) - 1912-13-14 *Gee, J.G. (Mutt) - 1914-15-16-17

Gehret, Guy - 1972-73-74 Gennerich, Gary - 1970-71-72 'Gentry, Charlie - 1896-97-98 Gentry, Frank - 1950-51-52 *George, A.P. – 1899-1900 George, Buck - 1951-52-53-54 (Capt.) Gerald, Henry – 1965

*Gettys, E.F. (Red) - 1918-19-20-21 Gibbs, Steve – 1974-76-77-78 Gillespie, Bill – 1943

Gillespie, Dick – 1948-50 Gillespie, Frank – 1946-47-48 *Gilmer, Grover G. – 1917-19-20-21 *Gilmer, Frank – 1908-09-10 Gilstrap, Earl – 1970-71 Gilstrap, Rick - 1969-70-71

Glaze, Coleman - 1960-61-62 Glenn, Joe – 1979-80-81-82 Gobble, Robert – 1958 Godfrey, Steve - 1976-77 (Capt.) Goehring, Jim – 1976-77

Goff, Johnnie Mac – 1968 Goggins, Harold - 1975-76-77-78 *Goins, Gus – 1936-37-38

Goldberg, Bob - 1977-78 *Gooding, R.F. (Fatty) – 1904 Goodloe, John – 1977 Gordon, Chuck – 1976

Gore, Buddy – 1966-67-68 Goss, Dennis - 1971-72 Graham, Bernie – 1950-51 *Graham, George – 1944

Gravely, Mike - 1974 *Gray, Bill - 1911 Gray, Ricky - 1980

Grdijan, John – 1955-56-57 (Co-Capt) *Green, Harry - 1901-02

Greene, Earle - 1955-56 Greene, Johnny - 1955 Greenwalt, Stan - 1973 Gresham, Metz-1929 Gressette, Larry - 1951-52-53 (Co-Capt.)

Gressette, Nathan - 1951-52-53 (Co-Capt.)

Griffin, Steve - 1982 Griffith, Frank - 1954-55 Grigsby, Billy Luke - 1948-49-50 Gue, Tommy - 1959-60-61 *Gunnells, Bill - 1928-29 Gunnells, Dan - 1965-66-67 Guy, Ruben - 1932

Haddock, Lee - 1970-71 Hagan, Arthur - 1944

Haglan, J.D. - 1976-77-78 Hair, Billy - 1950-51-52 (Co-Capt.) *Hair, J.C. - 1924-26-27

Hall, Bill - 1938-39-40 (Alt. Capt.) Hall, Hollis - 1979-80-81

*Hall, R.M. (Fatty) - 1926-27-28 Hall, Wade - 1960-63 Hamer, Ray - 1939-40-41 *Hammett, L.O. - 1918

*Hamilton, R.G. - 1896 (Capt.) *Hane, J.K. - 1924-25 *Hane, Kit - 1928-29

Hankinson, Crimmins - 1953-54 Hankle, Witt H. - 1908-09-10 (Capt.) Hansford, Ogden - 1974-75-78

*Hanvey, Ernest - 1913 *Hanvey, George - 1897-98

*Hanvey, Jock T. - 1896-97-1902-03 Hardin, L.G. - 1916

*Harmon, H.M. (Duck) - 1914-15-16 *Harmon, S.E. (Pat) - 1922-23-24 Harrell, Ricky - 1970-71-72

*Harris, H.S. (Lazy Bill) - 1914-15-16 *Harris, L.D. - 1919

*Hart, Willard L. (Bub) - 1916-17 Harvey, B.C. (Chubby) - 1925-26 (Capt.)

*Harvey, Randy - 1967-68 Harvey, S.A. (Speck) - 1922 Harvin Lionell - 1929-30-31 *Harvley, Clyde - 1931

Hatcher, Dale - 1981-82 Hauser, Tad – 1980 *Hayden, C.J. - 1911

Hayes, Rudy - 1956-57-58 (Co-Capt.) Headen, Andy - 1979-80-81-82 Hecht, Bill - 1963-64-65 (Capt.)

*Heffner, L.B. - 1920 Hefner, Larry - 1969-70-71 (Capt.) Heilig, Don - 1959

*Heinemann, John - 1931-32-33 (Capt.)

*Hendee, H.M. (Tick) - 1925-26 Hendley, Dick - 1946-48-49-50 Hendley, Richard - 1980-81-82

*Hendricks, L.L. - 1896-97 Heniford, Mark - 1974-75-76-77 Henley, Cliff - 1934-35

Henry, Dale - 1969-70-71 Herlong, Doug - 1948-51 Herlong, Henry - 1930

Hicks, Harry - 1954 Hicks, Ken-1972 Hill, Jerome - 1974-75

Hildebrand, Nolten - 1953 Hinson, Randy - 1933-34-35

*Holland, Joe – 1904 (Capt.) Holland, Lawson - 1974 Holohan, R.F. (Butch) - 1921-

22-23 (Capt.)-24 Homonoff, Edward - 1973-74 Hook, Charlie - 1965-66-68

Hook, Fred - 1931-32 Hope, Leon - 1973-74-75 Hopkins, Stan - 1971-72

Horne, Charlie - 1956-57-58 Horton, Tate - 1933-34-35 Hosteller, Hoss - 1964-66-67

Hough, James - 1945 Howard, Jimmy - 1961-62-63 Hubert, Pooley - 1950-53

Hudson, Alex - 1980-82 Hudson, Billy - 1954-55-56 Hudson, Billy - 1976-77-78

Hudson, Bob - 1947-48-49-50 Hudson, J.C. - 1950-51-52 Hughes, Wade - 1971-72 (Capt.)

Hunter, Bill - 1942-46-47 Hunter, Hamp - 1953-54-55 *Hunter, N.M. (Buster) - 1899-

Hunt, Revonne - 1951

1900-01 Huntley, Chuck - 1970-73 Hydrick, Onan - 1908-09

Hynes, Dave - 1960-61-62

Jackson, Jack-1969

Igwebuike, Donald - 1981-82 Inabinet, B.C. - 1953-54-55 *Inabinet, Clarence J. - 1933-34-35 Ingle, Reid - 1982

Jackson, Jacky - 1965-66-67 Jackson, Jackie Lee - 1966-67-68 Jackson, Kit - 1965-66-67 Jackson, M.E. - 1921 Jackson, Scott - 1952-53-54 (Capt.) 'Jackson, S.L. (Stonewall) - 1922-23-24 Jackson, Wister - 1938-39 James, M.B. (Jimmy) - 1911-12-13-14 Jameson, Hugh - 1939-40-41 Jaynes, Danny - 1976-77 Jehlen, George - 1974-75-76 *Jenkins, Ralph - 1943-44 (Capt.) 45 (Capt.); 46 (Alt. Capt.) Jennings, A.T. - 1914 *Jeter, J.P. - 1913 Jetton, Neal - 1973-74-75 (Co-Capt.) Johnson, Bobby - 1970-71-72 Johnson, Ricky - 1963-64-65 Jolley, Bobby - 1951 Jones, Bob - 1928-29-30 Jones, Bob - 1972-73 Jones, Jimmy - 1949 Jordan, Homer - 1980-81-82 Jordan, Leonard - 1941 Jordan, Whitey - 1955-56-57 Jordan, Willie - 1975-76-77-78 Justus, Johnny - 1928-29-30 (Capt.)

*Kaigler, Ben - 1902 *Kaigler, J.G. - 1898-99-1900 Kaltenback, Leon - 1955-56-57 (Co-Capt.) Kane, Mark - 1953-54 (Capt.) *Kangeter, Jonnie - 1910-11-12 Katana, Ted - 1965-66 *Kay, L.R. - 1917-19 *Keasler, A.L. (Gus) - 1904-05 *Keel, J.W. (Rastus) - 1906 Keller, Morris - 1959 Kelley, Don - 1969-70-71 Kelley, Freddy - 1965-66-67 Kelley, Steve - 1973 Kempson, Tommy - 1950-51-52 Kendrick, Tommy - 1969-70-71 Kennedy, Frank - 1950-51 Kenney, Steve - 1976-77-78 Kesack, Gary - 1974-75-76 Keys, Larry - 1965-66-67 *Keyserling, H.L. (Golden) - 1920 Kier, Brian - 1974-76-77 Killen, Pat - 1959 Kinard, Terry - 1979-80-81-82 King, Anthony - 1976-77-78 King, Buddy - 1970-71-72 (Capt.) King, Don - 1952-53-54-55 (Capt.) King, Jack - 1968-69 King, Jimmy - 1959-60-61 *King, L.O. - 1901-02 King, Tommy - 1959-60-61 *Kinsler, J.H. - 1900 Kirkconnell, Ben-1932 Kissam, Roddy - 1933-34-35 Kitchens, Ronnie - 1967-68-69 Knight, Herman - 1949-51 *Klugh, W.W. - 1925-26 Knoebel, Fred - 1950-51-52 Knott, Hal - 1959 Kormanicki, Dave - 1968-69 Kreis, Kevin - 1976

*Lachicotte, G.E. (Boo) - 1910 Lam, Elmo - 1960-61-62 (Capt.) Lambert, John - 1931 LaMontagne, Joe - 1951-52-53



02-03

Through The Years...

	Home	Away	Neutral	Conf.	Conf.	Overall	Overall	9		
Year	W-L-T	W-L-T	W-L-T	W-L-T	Finish	W-L-T	Pct.	the second secon	Captain	Coach
1896	0-0-0	2-1-0	0-0-0			2-1-0	.667	36-18	R.G. Hamilton	W.M. Riggs
1897 *1898	0-0-0	2-2-0 1-1-0	0-0-0 1-0-0			2-2-0	.500	28-58	W.T. Brock	W.M. Riggs
1899	0-0-0	1-2-0	3-0-0			3-1-0 4-2-0	.750 .667	110-20 109-40	A.B. Shealy J.N. Walker	J.A. Penton
1900	0-0-0	5-0-0	1-0-0			6-0-0	1.000	222-10	J.N. Walker	W.M. Riggs
1901	1-0-0	1-0-1	1-1-0			3-1-1	.700	190-38	Claude Douthit	John W. Heisman
1902	2-0-0	4-1-0	0-0-0			6-1-0	.857	152-22	Hope Sadler	John W. Heisman John W. Heisman
1903	0-0-0	3-1-0	1-0-1			4-1-1	.750	167-22	Hope Sadler	John W. Heisman
1904	1-1-0	2-1-1	0-1-0			3-3-1	.500	50-45	Joe B. Holland	A.B. Shealy
1905	0-0-1	2-2-0	1-0-0			3-2-1	.583	81-63	O.L. Derrick	F.B. Cochems
1906	2-0-1	1-0-1	1-0-1			4-0-3	.786	38-4	Fritz Furtick	Bob Williams
1907	2-2-0	1-1-0	1-1-0			4-4-0	.500	67-45	J.M. McLaurin	Frank Shaughnessy
1908	1-1-0	0-3-0	0-2-0			1-6-0	.143	26-102	FACTORIA INVITATION THE PARTY OF	J.N. Stone
1909	2-1-0	2-2-0	2-0-0			6-3-0	.667	93-43	C.M. Robbs	Bob Williams
1910	0-1-0	4-2-0	0-0-1			4-3-1	.563	106-54	W.H. Hankel	Frank Dobson
1911	1-3-0	2-1-0	0-1-0			3-5-0	.375	71-110	Paul Bissell	Frank Dobson
1912	2-0-0	1-3-0	1-1-0			4-4-0	.500	179-126	W.B. Britt	Frank Dobson
1913	1-1-0	3-2-0	0-1-0			4-4-0	.500	112-98	A.P. Gandy	Bob Williams
1914	1-0-0	3-3-1	1-0-0			5-3-1	.611		W.A. Schilletter	Bob Williams
**1915	0-0-1	2-1-1	0-3-0			2-4-2	.375	118-48	W.K. McGill	Bob Williams
1916	2-1-0	1-1-0	0-4-0			3-6-0	.333		S.S. Major	Wayne Hart
1917	0-1-0	4-0-0	2-1-0			6-2-0	.750	183-64	F.L. Witsell	E.A. Donahue
1918	3-1-0	1-1-0	1-0-0			5-2-0	.714	199-101	Stumpy Banks	E.A. Donahue
1919	4-0-0	1-2-2	1-0-0			6-2-2	.800	151-55	Stumpy Banks	E.A. Donahue
1920	3-1-1	0-5-0	1-0-0			4-6-1	.409	99-147	Boo Armstrong	E.A. Donahue
1921	1-1-0	0-5-1	0-0-1	0-3-0\$		1-6-2	.222	55-187	J.H. Spearman	E.J. "Doc" Stewart
1922	2-1-0	2-2-0	1-1-0	1-2-0		5-4-0	.556		E.H. Emanuel	E.J. "Doc" Stewart
1923	3-0-1	2-2-0	0-0-0	1-1-1		5-2-1	.688	91-65	Butch Holohan	Bud Saunders
1924	2-2-0	0-2-0	0-2-0	0-3-0		2-6-0	.250	80-96	Charlie Robinson	Bud Saunders
1925	0-3-0	1-4-0	0-0-0	0-4-0		1-7-0	.125	18-160	G.I. Finklea	Bud Saunders
1926	2-2-0	0-5-0	0-0-0	0-3-0		2-7-0	.222	20-169	B.C. Harvey	Bud Saunders
										Cul Richards
										Bob Williams
1927	3-0-1	2-3-0	0-0-0	2-1-0		5-3-1	.611	74-84	Bud Eskew	Josh Cody
1928	3-0-0	3-2-0	2-1-0	2-1-0		8-3-0	.800	192-77	O.K. Pressley	Josh Cody
1929	4-0-0	2-2-0	2-1-0	2-3-0		8-3-0	.727	236-110	O.D. Padgett	Josh Cody
1930	3-0-0	2-1-0	3-1-0	2-2-0		8-2-0	.800	239-82	Johnnie Justus	Josh Cody
1931	0-1-1	0-2-1	1-3-0	0-4-0		1-6-2	.250	19-164	A.D. Fordham	Jess Neely
1932	2-1-0	1-4-1	0-0-0	0-2-0		3-5-1	.389	89-111	Bob Miller	Jess Neely
1933	2-0-1	0-4-1	1-2-0	1-1-0	6th	3-6-2	.400	50-98	John Heinemann	Jess Neely
1934	2-0-0	2-4-0	1-0-0	2-1-0	5th	5-4-0	.556	89-85	Henry Woodward	Jess Neely
1935	2-0-0	3-3-0	1-0-0	2-1-0	4th	6-3-0	.667	147-99	Henry Shore	Jess Neely
1936	2-2-0	3-3-0	0-0-0	3-2-0	5th	5-5-0	.500	98-95	Net Berry	Jess Neely
1937	2-0-0	2-4-1	0-0-0	2-0-1	3rd	4-4-1	.500	128-64	H.D. Lewis	Jess Neely
1938	2-0-0	4-1-0	1-0-1	3-0-1	2nd	7-1-1	.833	145-56	Charlie Woods	Jess Neely
1939	2-0-0	5-1-0	2-0-0	4-0-0	2nd	9-1-0	.900	165-45	Joe Payne	Jess Neely
1940	2-0-0	3-2-1	1-0-0	4-0-0	1st	6-2-1	.722	182-73	Red Sharpe	Frank Howard
1941	2-0-0	4-2-0	1-0-0	5-1-0	3rd	7-2-0	.778	233-90	Wade Padgett	Frank Howard
***1942	2-1-0	1-4-1	0-1-0	2-3-1	9th	3-6-1	.350	100-138	Charlie Wright	Frank Howard
1943	0-2-0	1-2-0	1-2-0	2-3-0	7T	2-6-0	.250	94-185	Ralph Jenkins	Frank Howard
1944	2-0-0	1-5-0	1-0-0	3-1-0	3rd	4-5-0	.444	165-179	Ralph Jenkins	Frank Howard
1945	3-1-0	3-2-1	0-0-0	2-1-1	4th	6-3-1	.650	211-73	Ralph Jenkins	Frank Howard
1946	2-1-0	2-4-0	0-0-0	2-3-0	11th	4-5-0	.444	147-174	Chip Clark	Frank Howard
1947	2-1-0	2-4-0	0-0-0	1-3-0	12th	4-5-0	.444	206-146	Cary Cox	Frank Howard
1948	4-0-0	6-0-0	1-0-0	5-0-0	1st	11-0-0	1.000	274-76	Bob Martin	Frank Howard
1010	001				-				Phil Prince	
1949	2-2-1	2-2-1	0-0-0	2-2-0	8th	4-4-2	.500		Gene Moore	Frank Howard
1950	4-0-0	5-0-1	0-0-0	3-0-1	2nd	9-0-1	.950	344-76	Fred Cone	Frank Howard
1951	4-0-0	3-2-0	0-1-0	3-1-0	4th	7-3-0	.700	196-97	Bob Patton	Frank Howard
1952	1-1-0	1-5-1	0-0-0		±	2-6-1	.278	112-157	George Rodgers	Frank Howard
1953	2-2-0	1-3-1	0-0-0	1-2-0&	6th	3-5-1	.389	139-172	Dreher Gaskins	Frank Howard
3051									Nathan Gressette	
1954	3-1-0	1-4-0	1-0-0	1-2-0	5th	5-5-0	.500	193-121	Clyde White	Frank Howard
									Buck George	
									Scott Jackson	
									Mark Kane	



1970	2-4-0	1-4-0	0-0-0	2-4-0	6T	3-8-0	.273	164-313	B.B. Elvington Jim Sursavage	Hootie Ingram	
1970	2-4-0		0-0-0	2-4-0	6T	3-8-0	.273	164-313	9	Hootie Ingram	
1971	2-3-0	1-3-0	2-0-0	4-2-0	2nd	5-6-0	.455	155-202	Larry Hefner John McMakin	Hootie Ingram	
1972	3-2-0	1-5-0	0-0-0	2-4-0	5th	4-7-0	.364	143-245	Wade Hughes Buddy King Frank Wirth	Hootie Ingram	
1973	3-3-0	2-3-0	0-0-0	4-2-0	3rd	5-6-0	.455	231-263	Mike Buckner Ken Pengitore	Red Parker	
1974	6-0-0	1-4-0	0-0-0	4-2-0	2T	7-4-0	.637	246-250	Willie Anderson Mark Fellers Jim Ness	Red Parker	
1975	1-4-0	1-5-0	0-0-0	2-3-0	5th	2-9-0	.182	177-381	Ken Peeples Bennie Cunningham Neal Jetton Dennis Smith Jimmy Williamson	Red Parker	
1976	2-2-1	1-4-1	0-0-0	0-4-1	7th	3-6-2	.367	172-237	Malcolm Marler Mike O'Cain Randy Scott Joey Walters	Red Parker	
1977	3-2-0	5-0-1	0-1-0	4-1-1	2nd	8-3-1	.708	228-163	Steve Fuller Randy Scott Steve Godfrey	Charley Pell	
1978	6-0-0	4-1-0	1-0-0	6-0-0	1st	11-1-0	.917	368-131	Steve Fuller	Charley Pell	
1979	4-2-0	4-1-0	0-1-0	4-2-0	2T	8-4-0	.727	205-116	Randy Scott Billy Lott	Danny Ford Danny Ford	
1980	4-2-0	2-3-0	0-0-0	2-4-0	4T	6-5-0	.545	217-222	Bubba Brown Lee Nanney	Danny Ford	
1981	6-0-0	5-0-0	1-0-0	6-0-0	1st	12-0-0	1.000	338-105	Willie Underwood Jeff Davis	Danny Ford	
1301	0-0-0	3-0-0	1-0-0	0-0-0	131	12-0-0	1.000	000-100	Perry Tuttle	Darniyi old	
1982	5-0-1	3-1-0	1-0-0	6-0-0	1st	9-1-1	.864	289-147	Homer Jordan	Danny Ford	
TOTAL 87 Yrs	192-80-10 (.699)	195-209-28	46-35-3 (.564)	173-110-10 (.608)		433-324-41	.568	13,408- 10,416	116 Different Captains	21 Head Coaches	

[±] Clemson Ineligible for Southern Conference Title



^{*}Home Games Played on Bowman Field. Overall Record: 9 Years, 22 Games, 13-9-0 (.636) 374-126 Pts.

^{**}Home Games Played on Riggs Field. Overall Record: 27 Years, 78 Games, 55-17-6 (.744) 1480-477 Pts.

^{***}Home Games Played in Memorial Stadium. Overall Record: 41 Years, 186 Games, 124-54-4 (.692) 4183-2329 Pts.
\$First Year of Southern Conference. Clemson's Southern Conference Record: 61-52-6 (.538) 2 Conference Championships

[&]amp;First Year of Atlantic Coast Conference. Clemson's ACC Record (Including 18 Games vs. South Carolina):

⁹ Conference Championships: 112-58-4 (.655)

Pipeline to the Pros

CLEMSON PLAYERS IN PRO FOOTBALL

*Still active

ARIRI, OBED (1980) - Kicker, 1983 Washington Federals (USFL) BALDWIN, BOB (1964) - Back, 1966-67 Baltimore Colts

BARNES, GARY (1961) - End, 1962-63 Green Bay Packers; 1963 Dallas Cowboys; 1964 Chicago Bears; 1966-67 Atlanta Falcons; scored first points by a Falcon

*BOSTIC, JEFF (1979) - Center, 1980-Present, Washington Redskins; 1983 Super Bowl winner

*BOSTIC, JOE (1978) - Guard, 1979-Present, St. Louis Cardinals

*BROOKS, JONATHAN (1978) - LB, 1979 Detroit Lions; 1980 St. Louis Cardinals; 1983 Philadelphia Stars (USFL)

*BROWN, LESTER (1979) - TB, 1980-Present, Saskatchewan Roughriders

*BRYANT, JEFF (1981) - DT, 1982-Present, Seattle Seahawks, 1st Round Draft Choice, 6th Player Chosen

*BUTLER, JERRY (1978) - WR, 1979-Present, Buffalo Bills; AFC offensive Rookie of the Year; 1st round draft choice, fifth player chosen.

CAGLE, JOHN (1968) - DE-DT, 1969 Boston Patriots

CALLICUTT, KEN (1977) - Back, 1978-1982, Detriot Lions

CHUY, DON (1962) - Guard, 1963-68, Los Angeles Rams; 1969 Philadelphia Eagles

*CLARK, BRIAN (1981) - Guard, 1982-Present Denver Broncos

*CLARK, DWIGHT (1978) - WR, 1979-Present, San Francisco 49ers; led NFC in receiving, 1981-82. Super Bowl Champions, 1981; NFL Pro Bowl, 1982-83

CLINE, DOUG (1959) - LB, 1960-66 Houston Oilers; 1966 San Diego Chargers

CONE, FRED (1950) - Back-Kicker, 1951-57 Green Bay Packers; 1960 Dallas Cowboys; 1955 NFL Field Goal Leader

CORDILEONE, LOU (1959) - DE-DT-OG, 1960 New York Giants; 1961 San Francisco 49ers; 1962 Los Angeles Rams; 1962-63 Pittsburgh Steelers; 1967-68 New Orleans Saints; 1st Round Draft Choice

*CUNNINGHAM, BENNIE (1975) - TE, 1976-Present, Pittsburgh Steelers; 1st Round Draft Choice; 1979-80 Super Bowl Winner

DAIGNEAULT, DOUG (1959) - Back, 1960-62 Ottawa Rough Riders; 1963-65 Winnipeg Blue Bombers

*DAVIS, JEFF (1981) - LB, 1982-Present Tampa Bay Bucs

*DIGGS, BUBBA (1981) - TE, 1983 Washington Federals (USFL)

*DOLCE, CHRIS (1979) - Guard, 1983 Washington Federals (USFL)
DUKES, MIKE (1958) - LB, 1960-63 Houston Oilers; 1964-65 Boston
Patriots; 1965 New York Jets

*DURHAM, STEVE (1980) - DE, 1982-Present Baltimore Colts

*EPPES, ROY (1977) - DB, 1980 Ottawa Rough Riders; 1983 Tampa Bay Bandits (USFL)

FRITTS, GEORGE (1941) - Tackle, 1945 Philadelphia Eagles

*FULLER, STEVE (1978) - QB, 1979-Present, Kansas City Chiefs; 1st Round Draft Choice, 23rd Player Chosen

GAGE, BOBBY (1948) - Back, 1949-50 Pittsburgh Steelers; 1st Round Draft Choice

*HALL, HOLLIS (1981) - DB, 1983 Arizona Wranglers (USFL) HARRELL, RICKY (1972) - Center, 1973 New York Jets.

HAYES, RUDY (1958) - LB, 1959-60, 1962 Pittsburgh Steelers

HEFNER, LARRY (1971) - LB, 1972-75 Green Bay Packers HENDLEY, DICK (1950) - Back, 1951 Pittsburgh Steelers

HUDSON, BILL (1956) - DT, 1957-60 Montreal Alouettes; 1961-62

San Diego Chargers; 1963 Boston Patriots
HUDSON, BOB (1950) - DE-LB-DB, 1951-52 New York Giants,
1953-55, 1957-58 Phiadelphia Eagles; 1959 Washington Red-

skins; 1960 Dallas Texans; 1960-61 Denver Broncos INABINET, CLARENCE (1935) - Guard, 1936 Rochester Tigers JENKINS, RALPH (1946) - Center, 1947 Pittsburgh Steelers

CLEMSON PLAYERS ON 1982 NFL ROSTERS

	ROOKIE	
NAME	YEAR	TEAM
Jeff Bostic	1980	Washington Redskins
Joe Bostic	1979	St. Louis Cardinals
Jeff Bryant	1982	Seattle Seahawks
Jerry Butler	1979	Buffalo Bills
Ken Callicut	1978	Detroit Lions
Brian Clark	1982	Denver Broncos
Dwight Clark	1979	San Francisco 49ers
Bennie Cunningham	1976	Pittsburgh Steelers
Jeff Davis	1982	Tampa Bay Bucs
Steve Durham	1982	Baltimore Colts
Steve Fuller	1979	Kansas City Chiefs
Steve Kenney	1979	Philadelphia Eagles
Al Latimer	1979	Detroit Lions
Archie Reese	1978	Los Angeles Raiders
Stan Rome	1979	Kansas City Chiefs
Jim Stuckey	1980	San Francisco 49ers
Perry Tuttle	1982	Buffalo Bills

CHRONOLOGICAL SUMMARY OF CLEMSON'S FIRST ROUND PICKS

YEAR	NAME	PICK	TEAM
1949	Bobby Gage, RB	NA	Pittsburgh Steelers
1960	Lou Cordileone, L	NA	New York Giants
1976	Bennie Cunningham, TE	28th	Pittsburgh Steelers
1979	Jerry Butler, WR	5th	Buffalo Bills
1979	Steve Fuller, QG	23rd	Kansas City Chiefs
1980	Jim Stuckey, DT	20th	San Francisco 49ers
1982	Jeff Bryant, DT	6th	Seattle Seahawks
1982	Perry Tuttle, WR	19th	Buffalo Bills
1983	Terry Kinard FS	10th	New York Giants




Jeff Bostic was the starting center for Super Bowl Champion Washington Redskins.



RECENT CLEMSON DRAFT CHOICES

ROUND	NAME, POS 1976	TEAM
First	Bennie Cunningham, TE	Pittsburgh Steelers
Tenth	Don Testerman, RB	Miami Dolphins
Eleventh	The second secon	New York Giants
Fifteenth	Gary Alexander, OT	Baltimore Colts
	1978	
Fifth	Archie Reese, DT	San Francisco 49ers
Eighth	Roy Eppes, DB	New York Jets
Eleventh	Lacy Brumley, OT	Denver Broncos
	1979	
First	Jerry Butler, WR	Buffalo Bills
First	Steve Fuller, QB	Kansas City Chiefs
Third	Joe Bostic, OG	St. Louis Cardinals
Fourth	Jonathan Brooks, DE	Detroit Lions
Tenth	Dwight Clark, FLK	San Francisco 49ers
	1980	
First	Jim Stuckey, DT	San Francisco 49ers
Seventh	Lester Brown, TB	Dallas Cowboys
Twelfth	Marvin Sims, FB	Baltimore Colts
	1981	
Sixth	Steve Durham, DT	Seattle Seahawks
Seventh	Obed Ariri, PK	Baltimore Colts
	1982	
First	Jeff Bryant, DT	Seattle Seahawks
First	Perry Tuttle, wR	Buffalo Bills
Fifth	Jeff Davis, LB	Tampa Bay Bucs
Seventh	Hollis Hall, DB	San Diego Chargers
Ninth	Tony Berryhill, C	Baltimore Colts
Twelfth	Brian Clark, OB	Denver Broncos
	1983	
First	Terry Kinard, FS	New York Giants
Third	Cliff Austin, TB	New Orleans Saints
Fourth	Johnny Rembert, LB	New England Patriots
Fifth	Chuck McSwain, TB	Dallas Cowboys
Seventh	Jeff McCall, FB	Los Angeles Raiders
Eighth	Andy Headen, DE	New York Giants
Eleventh	Danny Triplett, LB	Los Angeles Rams
Eleventh	Bob Mayberry, OT	Seattle Seahawks
Eleventh	Brian Butcher, OG	Minnesota Vikings
Twelfth	Frank Magwood, WR	New York Giants



Perry Tuttle, Buffalo Bills

*KENNEY, STEVE (1978) - Tackle, 1979-Present Philadelphia Eagles

*LATIMER, AL (1978) - DB, 1979-80 Philadelphia Eagles; 1982-Present Detroit Lions

MASS, WAYNE (1967) - Tackle, 1968-70 Chicago Bears; 1971 Miami Dolphins; 1972 New England Patriots; 1972 Philadelphia Eagles

MATHEWS, RAY (1950) - End, 1951-59 Pittsburgh Steelers; 1960 Dallas Cowboys; 1952, 1953, 1959 NFL Pro Bowl.

MATHIS, BILL (1959) - Back, 1960-62 New York Titans; 1963-69 New York Jets; 1969 Super Bowl Winner; 1961 All-Pro

McCANLESS, JIM (1958) - Guard, 1960 Houston Oilers McFADDEN, BANKS (1939) - Back, 1940 Brooklyn Dodgers

McMAKIN, JOHN (1971) - TE, 1972-74, Pittsburgh Steelers; 1975
Detroit Lions; 1976 Seattle Seahawks; 1975 Super Bowl Winner

MULLIGAN, WAYNE (1968) - Center, 1969-73 St. Louis Cardinals; 1974-75 New York Jets

OLSON, HAROLD (1959) - Tackle, 1960-62 Buffalo Bills; 1963-64 Denver Broncos

OLSZEWSKI, HARRY (1967) - Guard, 1969-70 Montreal Alouettes PAGLIEI, JOE (1955) - Back ,1959 Philadelphia Eagles; 1960 New York Titans

PATTON, BOB (1951) - OG-OT, 1952 New York Giants PEEPLES, KEN (1974) - Guard, 1975 Winnipeg Blue Bombers

POOLE, BOB (1963) - End, 1964-65 San Francisco 49ers; 1966-67 Houston Oilers

*REESE, ARCHIE (1977) - DE, 1978-81 San Francisco 49ers; 1981 Super Bowl Champions; 1982-Present Los Angeles Raiders

REEVES, MARION (1973) - Back, 1974 Philadelphia Eagles; 1975-76 Winnipeg Blue Bombers

*ROME, STAN (1975) - End, 1979-Present Kansas City Chiefs

SCOTT, RANDY (1980) - LB Winnipeg 1980

*SIMS, MARVIN (1979) - FB, 1980-Present, Baltimore Colts SMITH, RONNIE (1980) - LB 1980 Calgary Stampeders

*STUCKEY, JIM (1979) - DT, 1980-Present, San Francisco 49ers; 1st round draft choice, 1981 Super Bowl Champions

SWIFT, BOB (1963) - FB-C, 1964-65 British Columbia Lions; 1966-70 Toronto Argonauts; 1971-78 Winnipeg Blue Bombers; All-Pro

TESTERMAN, DON (1975) - Back, 1976-78 Seattle Seahawks, 1979 Washington Redskins, 1980 Miami Dolphins

THOMPSON, DAVE (1970) - C-OG-OT, 1971-73 Detroit Lions; 1974-75 New Orleans Saints

THORSLAND, OSCAR (1962) - End, 1963 Ottawa Rough Riders TIMMONS, CHARLIE (1941) - Back, 1946 Brooklyn Dodgers TINSLEY, SID (1944) - Back, 1945 Pittsburgh Steelers

TUTEN, RICH (1978) - DL, 1980 Ottawa Rough Riders

*TUTTLE, PERRY (1981) - WR, 1982-Present Buffalo Bills; 1st Round Draft Choice, 19th Player Chosen

*WALTERS, JOEY (1976) - WR-DB, 1977 Winnipeg Blue Bombers; 1977-78, 1980-82 Saskatchewan Roughriders; 1979 British Columbia Lions; 1983 Washington Federals (USFL); 1982 All-CFL; 1982 Leading Pass Receiver in CFL; 1982 Set CFL Pass Receiving Record

*WASHINGTON, JAY (1973) - Back 1974-79 Winnipeg Bombers; 1980 Saskatchewan Roughriders; CFL Rushing Leader

WATERS, CHARLIE (1969) - Back, 1970-1981 Dallas Cowboys; 1972, 1978 Super Bowl Winners; 1977, 1978 All-Pro; 1976, 1977, 1978 Pro Bowl

WELLS, JOEL (1956) - Back, 1957-60 Montreal Alouettes; 1961 New York Giants

WHITE, HARVEY (1959) - QB, 1960 Boston Patriots, 1st Round Draft Choice



What Was the Score?

1896/	2.1)				
1896 (W	A	Furman	
N. 12	6-12	L	Α	USC	
N. 21	16-0	W	A	Wofford	
1897 (2-21				
	0-24	L	Α	Georgia	
	10-0	W	A	Charlotte "Y"	
O. 25 N. 10	0-28	W	A	UNC	
IN. 10	10-0	vv	A	USC	
1898 (3-1)				
	8-20		A	Georgia	
O. 20 N. 17	24-0	W	H	Bingham	
N. 24		W	N1	Georgia Tech	
N1 at A	lugusta	GA			
1000/	4.2)				
1899 (L	Α	Georgia	
0.14		W	N1		
0.28		L		Auburn	
N. 9	34-0 24-0	W	A N2	N.C. State	
	41-5	W	N3		
N1 at F	Rock Hill	, SC			
	Rock Hill				
N3 at C	reenvil	le, SC			
1900 (6	6-0)				
0.20		W	H	Davidson	
0.22		W	A	Wofford	
N. 1	39-5	W	A	USC Georgia	
N. 24		W	N1	VPI	
	35-0	W	N2	Alabama	
	harlotte				
NZ at B	lirmingh	am, A	L		
1901 (3	3-1-1)				
	122-0	W	Н	Guilford	
0.19		T		Tennessee	
	29-5 11-17	VV L	A N1	Georgia VPI	
	22-10	W	N2	UNC	
N1 at C	and the second				
	olumbia				
	harlotte				
N2 at C	harlotte				
N2 at C 1902 (6 O. 4	harlotte 5-1) 11-5	w.NC	Н	N.C. State	
N2 at C 1902 (6 O. 4 O. 18	3-1) 11-5 44-5	w W	A	Georgia Tech	
1902 (6 O. 4 O. 18 O. 24	5-1) 11-5 44-5 28-0	W W W	A	Georgia Tech Furman	
N2 at C 1902 (6 O. 4 O. 18	harlotte 5-1) 11-5 44-5 28-0 6-12	w W	A	Georgia Tech Furman USC	
N2 at C 1902 (6 O. 4 O. 18 O. 24 O. 30 N. 8 N. 15	3-1) 11-5 44-5 28-0 6-12 36-0 16-0	W W L W W	AAAHA	Georgia Tech Furman USC Georgia Auburn	
N2 at C 1902 (6 O. 4 O. 18 O. 24 O. 30 N. 8	3-1) 11-5 44-5 28-0 6-12 36-0 16-0	W W L	AAAH	Georgia Tech Furman USC Georgia	
N2 at C 1902 (6 O. 4 O. 18 O. 24 O. 30 N. 8 N. 15 N. 27	5-1) 11-5 44-5 28-0 6-12 36-0 16-0	W W L W W	AAAHA	Georgia Tech Furman USC Georgia Auburn	
N2 at C 1902 (6 O. 4 O. 18 O. 24 O. 30 N. 8 N. 15	3-1) 11-5 44-5 28-0 6-12 36-0 16-0 11-0	W W L W W	AAAHA	Georgia Tech Furman USC Georgia Auburn	
N2 at C 1902 (6 O. 4 O. 18 O. 24 O. 30 N. 8 N. 15 N. 27 1903 (4 O. 10 O. 10 O. 17	3-1) 11-5 44-5 28-0 6-12 36-0 16-0 11-0 4-1-1) 29-0 73-0	NC WWW L WWW WW	AAAHAA AA	Georgia Tech Furman USC Georgia Auburn Tennessee Georgia Georgia Tech	
N2 at C 1902 (6 O. 4 O. 18 O. 24 O. 30 N. 8 N. 15 N. 27 1903 (4 O. 10 O. 10 O. 17 O. 28	3-1) 11-5 44-5 28-0 6-12 36-0 16-0 11-0 4-1-1) 29-0 73-0 24-0	NC WWW WWW	AAAHAA AAN1	Georgia Tech Furman USC Georgia Auburn Tennessee Georgia Georgia Tech N.C. State	
N2 at C 1902 (6 O. 4 O. 18 O. 24 O. 30 N. 8 N. 15 N. 27 1903 (4 O. 10 O. 10 O. 17	3-1) 11-5 44-5 28-0 6-12 36-0 16-0 11-0 4-1-1) 29-0 73-0 24-0 6-11	NC WWW L WWW WW	AAAHAA AA	Georgia Tech Furman USC Georgia Auburn Tennessee Georgia Georgia Tech	
1902 (6 0. 4 0. 18 0. 24 0. 30 N. 8 N. 15 N. 27 1903 (4 0. 10 0. 10 0. 17 0. 28 N. 14 N. 21 N. 26	harlotte 3-1) 11-5 44-5 28-0 6-12 36-0 16-0 11-0 4-1-1) 29-0 73-0 24-0 6-11 24-0 11-11	NC WWW LWT	AAAHAA AANA	Georgia Tech Furman USC Georgia Auburn Tennessee Georgia Georgia Tech N.C. State UNC	
1902 (6 0. 4 0. 18 0. 24 0. 30 N. 8 N. 15 N. 27 1903 (6 0. 10 0. 17 0. 28 N. 14 N. 21 N. 21 N. 26 N1 at C	3-1) 11-5 44-5 28-0 6-12 36-0 16-0 11-0 4-1-1) 29-0 73-0 24-0 6-11 24-0 11-11	NC WWW WWW WTC	AAAHAA AANAAN2	Georgia Tech Furman USC Georgia Auburn Tennessee Georgia Georgia Tech N.C. State UNC Davidson	
1902 (6 0. 4 0. 18 0. 24 0. 30 N. 8 N. 15 N. 27 1903 (6 0. 10 0. 17 0. 28 N. 14 N. 21 N. 21 N. 26 N1 at C	harlotte 3-1) 11-5 44-5 28-0 6-12 36-0 16-0 11-0 4-1-1) 29-0 73-0 24-0 6-11 24-0 11-11	NC WWW WWW WTC	AAAHAA AANAAN2	Georgia Tech Furman USC Georgia Auburn Tennessee Georgia Georgia Tech N.C. State UNC Davidson	
1902 (6 0. 4 0. 18 0. 24 0. 30 N. 8 N. 15 N. 27 1903 (6 0. 10 0. 17 0. 28 N. 14 N. 21 N. 21 N. 26 N1 at C	3-1) 11-5 44-5 28-0 6-12 36-0 16-0 11-0 11-1) 29-0 73-0 24-0 6-11 24-0 11-11 columia, Montgon	NC WWW WWW WTC	AAAHAA AANAAN2	Georgia Tech Furman USC Georgia Auburn Tennessee Georgia Georgia Tech N.C. State UNC Davidson	
1902 (6 0. 4 0. 18 0. 24 0. 30 N. 15 N. 27 1903 (6 0. 10 0. 17 0. 28 N. 14 N. 21 N. 21 N. 26 N. 14 N. 21 N. 26 N. 14 N. 21 N. 26 N. 14 N. 21 N. 26 N. 30 N. 30 N. 4 N. 21 N. 26 N. 30 N. 30 N. 30 N. 30 N. 30 N. 30 N. 4 N. 27	3-1) 11-5 44-5 28-0 6-12 36-0 16-0 11-0 4-1-1) 29-0 73-0 24-0 6-11 24-0 11-11 columia, Montgon	NC WWW WWW L WT SC nery, A	AAAHAA AANAANAL NI	Georgia Tech Furman USC Georgia Auburn Tennessee Georgia Tech N.C. State UNC Davidson Cumberland Alabama	
1902 (6 0. 4 0. 18 0. 24 0. 30 N. 15 N. 27 1903 (6 0. 10 0. 17 0. 28 N. 14 N. 21 N. 26 N. 14 N. 21 N. 26 N. 14 N. 21 N. 26 N. 15 N. 27	3-1) 11-5 44-5 28-0 6-12 36-0 16-0 11-0 4-1-1) 29-0 73-0 24-0 6-11 24-0 11-11 columia, Montgon 3-3-1) 18-0 0-5	NC WWW L WT SC Nery.	AAAHAA AANAANAL NI	Georgia Tech Furman USC Georgia Auburn Tennessee Georgia Tech N.C. State UNC Davidson Cumberland Alabama Auburn	
1902 (6 0. 4 0. 18 0. 24 0. 30 N. 15 N. 27 1903 (6 0. 10 0. 17 0. 28 N. 14 N. 21 N. 26 N. 14 N. 21 N. 26 N. 14 N. 21 N. 26 N. 15 N. 27	3-1) 11-5 44-5 28-0 6-12 36-0 16-0 11-0 4-1-1) 29-0 73-0 24-0 6-11 24-0 11-11 columia, Montgon	NC WWW WWW L WT SC nery, A	AAAHAA AANAANAL NI	Georgia Tech Furman USC Georgia Auburn Tennessee Georgia Tech N.C. State UNC Davidson Cumberland Alabama	
1902 (6 0. 4 0. 18 0. 24 0. 30 N. 15 N. 27 1903 (6 0. 10 0. 17 0. 28 N. 14 N. 21 N. 21 N. 26 N. 14 N. 21 N. 26 N. 14 N. 21 N. 26 N. 15 N. 27 N. 27 N. 27 N. 27 N. 27 N. 27 N. 28 N. 14 N. 21 N. 26 N. 21 N. 26 N. 27 N. 27 N. 27 N. 26 N. 27 N. 27 N. 26 N. 27 N. 27 N. 26 N. 27 N. 27	3-1) 11-5 44-5 28-0 6-12 36-0 16-0 11-0 4-1-1) 29-0 73-0 24-0 6-11 24-0 11-11 columia, Montgon 3-3-1) 18-0 0-5 10-0 5-11	NC WWW WWW L WT SCHOOL W L	AAAHAA AANAAN L NHHNA	Georgia Tech Furman USC Georgia Auburn Tennessee Georgia Tech N.C. State UNC Davidson Cumberland Alabama Auburn Georgia Sewanee Georgia Tech	
1902 (6 0. 4 0. 18 0. 24 0. 30 N. 15 N. 27 1903 (6 0. 10 0. 10 0. 10 0. 17 0. 28 N. 14 N. 21 N. 26 N. 14 N. 21 N. 26 N. 14 N. 21 N. 26 N. 15 N. 27 N. 27 N. 27 N. 27 N. 26 N. 14 N. 21 N. 26 N. 15 N. 27 N. 27 N. 26 N. 15 N. 27 N. 26 N. 15 N. 27 N. 26 N. 14 N. 26 N. 27 N. 26 N. 15 N. 27 N. 26 N. 14 N. 26 N. 26 N. 15 N. 27 N. 26 N. 15 N. 27 N. 26 N. 14 N. 26 N. 26 N. 15 N. 27 N. 26 N. 16 N. 27 N. 26 N. 27 N. 26 N. 27 N. 26 N. 27 N. 27 N. 26 N. 27 N. 27	harlotte 3-1) 11-5 44-5 28-0 6-12 36-0 16-0 11-0 73-0 24-0 6-11 24-0 11-11 columia, fontgon 3-3-1) 18-0 0-5 10-0 5-11 11-11 6-0	NC WWW WWW L WT SC Nery.	AAAHAA AANAAN L NHHNAA	Georgia Tech Furman USC Georgia Auburn Tennessee Georgia Tech N.C. State UNC Davidson Cumberland Alabama Auburn Georgia Sewanee Georgia Tech Tennessee	
1902 (6 0. 4 0. 18 0. 24 0. 30 N. 15 N. 27 1903 (6 0. 10 0. 10 0. 17 0. 28 N. 14 N. 21 N. 26 N. 14 N. 21 N. 26 N. 14 N. 21 N. 26 N. 15 N. 27 N. 27 N. 26 N. 14 N. 21 N. 26 N. 21 N. 26 N. 27 N. 27 N. 26 N. 27 N. 26 N. 27 N. 26 N. 27 N. 27 N. 26 N. 27 N. 27	harlotte 3-1) 11-5 44-5 28-0 6-12 36-0 16-0 11-0 73-0 24-0 6-11 24-0 11-11 columia, Montgon 3-3-1) 18-0 0-5 10-0 5-11 11-11 6-0 0-18	NC WWW WWW WTC. Nery.	AAAHAA AANAAN L NHHNAAA	Georgia Tech Furman USC Georgia Auburn Tennessee Georgia Tech N.C. State UNC Davidson Cumberland Alabama Auburn Georgia Sewanee Georgia Tech	
1902 (6 0. 4 0. 18 0. 24 0. 30 N. 15 N. 27 1903 (6 0. 10 0. 10 0. 17 0. 28 N. 14 N. 21 N. 26 N. 14 N. 21 N. 26 N. 15 N. 27 1904 (6 0. 10 0. 1	harlotte 3-1) 11-5 44-5 28-0 6-12 36-0 16-0 11-0 73-0 24-0 6-11 24-0 11-11 columia, fontgon 3-3-1) 18-0 0-5 10-0 5-11 11-11 6-0	NC WWW WWW L W T W L AM, A	AAAHAA AANAAN L NHHNAAA	Georgia Tech Furman USC Georgia Auburn Tennessee Georgia Tech N.C. State UNC Davidson Cumberland Alabama Auburn Georgia Sewanee Georgia Tech Tennessee	
1902 (6 0. 4 0. 18 0. 24 0. 30 N. 15 N. 27 1903 (6 0. 10 0. 10 0. 17 0. 28 N. 14 N. 21 N. 26 N. 14 N. 21 N. 21 N. 26 N. 14 N. 21 N. 22 N. 24 N. 24	3-1) 11-5 44-5 28-0 6-12 36-0 16-0 11-0 11-0 73-0 24-0 6-11 24-0 11-11 columba Montgon 3-3-1) 18-0 0-18 Sirmingh Columbia	NC WWW WWW L W T W L AM, A	AAAHAA AANAAN L NHHNAAA	Georgia Tech Furman USC Georgia Auburn Tennessee Georgia Tech N.C. State UNC Davidson Cumberland Alabama Auburn Georgia Sewanee Georgia Tech Tennessee	
1902 (6 0. 4 0. 18 0. 24 0. 30 N. 15 N. 27 1903 (6 0. 10 0. 10 0. 17 0. 28 N. 14 N. 21 N. 26 N. 14 N. 21 N. 26 N. 14 N. 21 N. 24 N. 25 N. 26 N. 26	3-1) 11-5 44-5 28-0 6-12 36-0 16-0 11-0 73-0 24-0 6-11 24-0 11-11 columba 3-3-1) 18-0 0-18 3-11 11-11 6-0 0-18 3-2-1)	NC WWW WWW L W T W L AM, A a, SC	AAAHAA AANAAN L NHHNAAAL	Georgia Tech Furman USC Georgia Auburn Tennessee Georgia Tech N.C. State UNC Davidson Cumberland Alabama Auburn Georgia Sewanee Georgia Tech Tennessee N.C. State	
1902 (6 0. 4 0. 18 0. 24 0. 30 N. 15 N. 27 1903 (6 0. 10 0. 10 0. 10 0. 10 0. 10 N. 21 N. 24 N. 25 N. 26 N. 26	3-1) 11-5 44-5 28-0 6-12 36-0 16-0 11-0 11-0 73-0 24-0 6-11 24-0 11-11 columba Montgon 3-3-1) 18-0 0-18 Sirmingh Columbia	NC WWW WWW L W T W L AM, A a, SC	AAAHAA AANAAN L NHHNAAAL H	Georgia Tech Furman USC Georgia Auburn Tennessee Georgia Tech N.C. State UNC Davidson Cumberland Alabama Auburn Georgia Sewanee Georgia Tech Tennessee N.C. State	
1902 (8 0. 4 0. 18 0. 24 0. 30 N. 15 N. 27 1903 (8 0. 10 0. 10 0. 10 0. 10 0. 12 N. 21 N. 26 N. 14 N. 21 N. 24 N. 24 N. 15 N. 27 N. 26 N. 14 N. 26 N. 15 N. 27 N. 26 N. 14 N. 26 N. 15 N. 27 N. 26 N. 14 N. 26 N. 15 N. 27 N. 14 N. 26 N. 15 N. 27 N. 14 N. 26 N. 15 N. 27 N. 14 N. 26 N. 15 N. 27 N. 16 N. 21 N. 24 N. 12 N. 24 N. 26 N. 27 N. 27	harlotte 3-1) 11-5 44-5 28-0 6-12 36-0 11-0 11-0 73-0 24-0 11-11 columba 3-3-1) 18-0 0-18 sirmingh columba 3-10 11-11 6-0 11-11	NC WWW WWW WTC. Nery. A W L A	AAAHAA AANAAN L NHHNAAAL HAN	Georgia Tech Furman USC Georgia Auburn Tennessee Georgia Tech N.C. State UNC Davidson Cumberland Alabama Auburn Georgia Sewanee Georgia Tech Tennessee N.C. State N.C. State	
1902 (8 0. 4 0. 18 0. 24 0. 30 N. 15 N. 27 1903 (8 0. 10 0. 10 0. 10 0. 17 0. 18 N. 27 1903 (8 0. 10 N. 21 N. 26 N. 14 N. 26 N. 15 N. 21 N. 24 N. 15 N. 24 N. 15 N. 21 N. 24 N. 12 N. 12 N. 12 N. 13 N. 15 N. 21 N. 24 N. 12 N. 14 N. 24 N. 15 N. 16 N. 17 N. 18 N. 1	harlotte 3-1) 11-5 44-5 28-0 6-12 36-0 16-0 11-0 73-0 24-0 6-11 24-0 11-11 columba 3-3-1) 18-0 0-18 3-10 11-11 6-0 11-11 6-0 11-11 6-0 11-11 6-0 11-11 6-0 11-11 6-0 11-11 6-0 11-11 6-0 11-11 6-0 11-11 6-0 11-11 6-0 6-11 11-11 6-0 6-11 11-11 6-0 6-11 11-11 6-0 6-11 11-11 6-0 6-11 11-11 6-0 6-11 11-11 6-0 6-11 11-11 6-0 6-11 11-11 6-0 6-11 6-11	NC WWW WWW WT SCY, A W L T W LAM, A a, SC	AAAHAA AANAAN L NHHNAAAL HANA	Georgia Tech Furman USC Georgia Auburn Tennessee Georgia Tech N.C. State UNC Davidson Cumberland Alabama Auburn Georgia Sewanee Georgia Tech Tennessee N.C. State N.C. State Tennessee N.C. State	
1902 (6 0. 4 0. 18 0. 24 0. 30 N. 15 N. 27 1903 (6 0. 10 0. 17 0. 10 0. 17 0. 18 N. 21 N. 24 N. 25 N. 26 N. 27 N. 12 N. 24 N. 25 N. 12 N. 24 N. 25 N. 14 N. 26 N. 15 N. 26 N. 16 N. 16	harlotte 3-1) 11-5 44-5 28-0 6-12 36-0 16-0 11-0 73-0 24-0 6-11 24-0 11-11 columba 3-3-1) 18-0 0-18 3-10 3-10 11-11 6-0 11-11 6-0 11-11 6-0 11-11 6-0 11-11 6-0 11-11 6-0 11-11 6-0 11-11 6-0 11-11 6-0 11-11 6-0 11-11 6-0 11-11 6-0 11-11 6-0 11-11 6-0 6-11 11-11 6-0 6-11 11-11 6-0 6-11 11-11 6-0 6-11 11-11 6-0 6-11 11-11 6-0 6-11 11-11 6-0 6-11 6-11	NC WWW WWW WT SCY. W L T W LAM. C T WWW L	AAAHAA AANAAN L NHHNAAAL HANAA	Georgia Tech Furman USC Georgia Auburn Tennessee Georgia Tech N.C. State UNC Davidson Cumberland Alabama Auburn Georgia Sewanee Georgia Tech Tennessee N.C. State N.C. State VAnderbilt	
1902 (6 0. 4 0. 24 0. 30 N. 15 N. 27 1903 (6 0. 10 0. 10 0. 10 0. 10 N. 21 N. 21 N. 21 N. 24 N. 24 N. 12 N. 24 N. 12 N. 12 N. 12 N. 14 N. 24 N. 15 N. 27 N. 14 N. 26 N. 15 N. 21 N. 21 N. 21 N. 21 N. 24 N. 25 N. 26 N. 27 N. 26 N. 27 N. 26 N. 27 N. 26 N. 27 N. 26 N. 27 N. 26 N. 27 N. 27 N. 26 N. 27 N. 27	harlotte 3-1) 11-5 44-5 28-0 6-12 36-0 16-0 11-0 73-0 24-0 6-11 24-0 11-11 columba 3-3-1) 18-0 0-18 3-10 11-11 6-0 11-11 6-0 11-11 6-0 11-11 6-0 11-11 6-0 11-11 6-0 11-11 6-0 11-11 6-0 11-11 6-0 11-11 6-0 11-11 6-0 6-11 11-11 6-0 6-11 11-11 6-0 6-11 11-11 6-0 6-11 11-11 6-0 6-11 11-11 6-0 6-11 11-11 6-0 6-11 11-11 6-0 6-11 11-11 6-0 6-11 6-11	NC WWW WWW WT SCY, A W L T W LANGE T WWW LL	AAAHAA AANAAN L NHHNAAAL HANAA	Georgia Tech Furman USC Georgia Auburn Tennessee Georgia Tech N.C. State UNC Davidson Cumberland Alabama Auburn Georgia Sewanee Georgia Tech Tennessee N.C. State N.C. State Tennessee N.C. State	

```
1906 (4-0-3)
0.13 0-0
                 H VPI
                    Georgia
                 N1 N.C. State
      0-0
                     Davidson
      6-4
                     Auburn
     16-0
                    Tennessee
N. 29 10-0
                 N2 Georgia Tech
N1 at Columia, SC
N2 at Charlotte, NC
1907 (4-4)
S. 28 5-0
                    Gordon
                     Maryville
     35-0
                     Tennessee
     0-4
                 N1 UNC
0.31 15-6
                     Auburn
      0-12
               L N2 Georgia
      0-8
      6-10
                     Davidson
                    Georgia Tech
                 A
N1 at Columbia, SC
N2 at Augusta, GA
1908 (1-6)
            W
0. 3 15-0
                    Gordon
                 H
              LH
                    VPI
     0-6
0.10
      0-41
                    Vanderbilt
              LA
                    Davidson
      0-13
              L N1
      0-6
              L N2 Georgia
      5-6
N. 14
                    Tennessee
              LA
     6-30
N. 26
              LA
                    Georgia Tech
N1 at Columbia, SC
N2 at Augusta, GA
1909 (6-3)
S. 25 26-0
                    Gordon
              LH
      0-6
                    VPI
     17-5
                 N1
                    Davidson
0.16
      0-3
              LA
                    Alabama
0.23 19-0
                 H
                    Port Royal
      6-0
                    USC
                 Α
      5-0
                N2 Georgia
N. 13 17-0
            W
                    The Citadel
                 A
N. 25
     3-29
                    Georgia Tech
N1 at Charlotte, NC
N2 at Augusta, GA
1910 (4-3-1)
                    Gordon
S. 24 26-0
            W
              LH
                    Mercer
      0-3
     24-0
                    Howard
            W
0.15 32-0
                    The Citadel
      0-17
                    Auburn
              LA
     24-0
                    USC
                N1 Georgia
     0-0
N. 10
N. 24 0-34
                    Georgia Tech
              LA
N1 at Augusta, GA
1911 (3-5)
0.14 0-29
              LH
                    Auburn
0.21 15-0
                    Howard
            W
                H
0.25
      5-6
                H
                    Florida
     27-0
                    USC
                    The Citadel
N. 4 18-0
                 A
N. 9
      0-23
              L N1
                    Georgia
      6-20
              LH
                    Mercer
N. 18
     0-32
N. 30
              LA
                    Georgia Tech
N1 at Augusta, GA
1912 (4-4)
0. 5 59-0
            W
                N1 Howard
0.12 26-0
            W
                    Riverside
0.19 6-27
                    Auburn
              LA
O.26 52-14 W
                    The Citadel
     7-22
               LA
                    USC
      7-27
               L N2 Georgia
N. 16 22-13 W
                    Mercer
                 A
N. 28 0-23
                    Georgia Tech
N1 at Birmingham, AL
N2 at Augusta, GA
1913 (4-4)
0. 4 6-3
            W
                     Davidson
0.11 0-20
              LA
                     Alabama
     0-20
                     Auburn
0.18
               LH
```

USC

A

O.30 32-0 W

```
26-7
N. 6 15-18
              L N1 Georgia
                                                  13-7
                     The Citadel
                                            0.15
                                                   0-21
N. 15 52-0
            W
                     Mercer
                A
                                            0.23
                                                   0-26
N. 27 0-34
             LA
                    Georgia Tech
                                            0.28
                                                   0-3
N1 at Augusta, GA
                                            N. 6
                                                   0-7
                                            N. 11 26-0
1914 (5-3-1)
                                                  0-14
                                            N. 20
0.3 0-0
                     Davidson
                                            N. 25 0-55
0.10 0-27
                     Tennessee
                                            N1 at Orangeburg, SC
      0-28
                     Auburn
              LA
0.22 56-0
                     Furman
                                            1921 (1-6-2)
0.29 29-6
                     USC
0.31 14-0
                     The Citadel
N. 7 35-13
                     Georgia
                                             0.14
N. 14 27-23 W
                N1 VMI
                                            0.21
N. 26 6-26
                    Georgia Tech
              LA
                                            0.27
N1 at Richmond, VA
                                            N. 10
1915 (2-4-2)
                                            N. 18
S. 25 99-0
            W
                     Furman
                                            N. 24
   2 6-6
                    *Davidson
                     Tennessee
     0-14
0.16
              L N1 Auburn
                     USC
      0-0
                                            S. 30
      7-9
              L N2 UNC
N. 13
      3-6
              L N3 VMI
N. 25
     0-13
                    Georgia
              LA
                                            0.26
*Dedication of Riggs Field
N1 at Anderson, SC
N2 at Charlotte, NC
N3 at Richmond, VA
                                            N. 25
                                            D. 2
1916 (3-6)
S. 30 7-6
            W
                Н
                     Furman
      0-25
              L N1 Georgia
      0-14
              LH
                    Tennessee
0.14
      0-28
0.20
              LA
                     Auburn
                                            S. 29
0.26 27-0
                Α
                     USC
            W
                                            0.6
     7-37
              L N2 VMI
N. 11
              L N3 The Citadel
N. 16
      0-3
                                            0.25
N. 23 40-0
                Н
            W
                     Presbyterian
                                            N. 3
N.30 0-33
              L N4 Davidson
                                            N. 9
N1 at Anderson, SC
N2 at Richmond, VA
                                            N. 29
N3 at Orangeburg, SC
N4 at Charlotte, NC
                                            1924 (2-6)
1917 (6-2)
S. 28 13-0
            W
                     Presbyterian
O.13 38-0
            W
                     Furman
                 A
0.19
     0-7
               LH
                     Auburn
                                            0.23
O.25 21-13 W
                     USC
     27-16 W
                     Wofford
                                            N. 8
     20-0
                 N1 The Citadel
                                            N. 15
            W
                 N2 Florida
N. 17 55-7
                                            N. 27
N. 29 9-21
              L N3 Davidson
N1 at Orangeburg, SC
N2 at Jacksonville, FL
N3 at Charlotte, NC
                                            1925 (1-7)
                                            S. 26
1918 (5-2)
S. 27 65-0
            W
                 Н
                    Camp Sevier
                                            0.10
      0-28
                     Georgia Tech
                                            0.22
0.31 39-0
                     USC
            W
                                            0.29
     13-66
                     Camp Hancock
                 H
      7-0
N. 16
                 N1
            W
                     The Citadel
                                            N. 14
N. 23 68-7
            W
                     Furman
                 H
                                            N. 26
N. 28 7-0
            W
                 H
                     Davidson
N1 at Columbia, SC
                                            1926 (2-7)
1919 (6-2-2)
                                            S. 25
S. 27 52-0 W
                     Erskine
                                            0.2
      7-0
            W
                     Davidson
                                            0.9
      0-28
                     Georgia Tech
                                            0.21
0.17
      0-7
               LA
                     Auburn
                                            0.28
0.25 14-0
                 H
                     Tennessee
                                            N. 6
0.30 19-6
                     USC
                 A
                                            N. 13
    19-7
                     Presbyterian
                                            N. 25
                 H
N. 13 33-0
            W
                     The Citadel
                 N1
N. 21 7-7
                     Furman
N. 27 0-0
                 A
                     Georgia
N1 at Orangeburg, SC
                                            0.1
1920 (4-6-1)
S. 24 27-0
            W
                 H
                     Erskine
0.1 7-7
                 H
                     Presbyterian
```

Newberry

Wofford

Auburn

USC

N1 The Citadel

Furman

Georgia

A

Tennessee

Georgia Tech



N 5 13-0 W A The Citadel N 12 0-32 L A Georgia N 24 0-28 L A Furman 1928 (8-3) S 22 30-0 W H Newberry S 29 6-0 W H Davidson O 6 6-0 W A Auburn O 13 7-0 W N1 N.C. State O 19 52-0 W H Erskine O 25 32-0 W A USC N 3 7-26 L A Mississippi N 10 12-0 W N2 VMI N 17 6-27 L N3 Florida N 29 27-12 W A Furman D 8 7-12 L A The Citadel N1 at Florence, SC N2 at Lynchburg, SC N3 at Jacksonville, FL	O. 25 19-0 W A USC N. 3 12-6 W A N.C. State N. 10 0-40 L A Alabama N. 17 32-0 W N1 Mercer N. 29 7-0 W H Furman N1 at Savannah, GA 1935 (6-3) S. 21 26-6 W H Presbyterian S. 28 28-7 W A VPI O. 5 13-7 W H Wake Forest O. 12 12-38 L A Duke O. 24 44-0 W A USC N. 2 13-0 W N1 Mercer N. 9 0-33 L A Alabama N. 16 6-0 W A The Citadel N. 28 6-8 L A Furman N1 at Augusta, GA	O.31 6-19 L A Wake Forest N. 7 0-7 L H G. Wash. N. 14 6-24 L A Jax. N.A.S. N. 21 12-7 W H Furman N. 28 13-41 L A Auburn N1 at Charlotte, NC 'First game in Memorial Stadium †Clemson's 200th win 1943 (2-6, 2-3, 7T in So. Conf.) S. 25 12-13 L H Presbyterian O. 2 19-7 W N1 N.C. State O. 9 7-12 L N2 VMI O. 21 6-33 L A S. Carolina O. 30 12-41 L H Wake Forest N. 6 26-6 W A Davidson N. 13 6-32 L N3 Ga. Preflight N. 20 6-41 L A Ga. Tech N1 at Charlotte, NC	1950 (9-0-1, 3-0-1, 2nd in So. Conf.) S. 23 55-0 W H ‡Presbyterian S. 30 34-0 W A Missouri O. 7 27-0 W H ‡N.C. State O. 19 14-14 T A S. Carolina O. 28 13-12 W A Wake Forest N. 4 53-20 W H Duquesne N. 11 35-14 W A Bost. Coll. N. 18 57-2 W H Furman N. 25 41-0 W A Auburn J. 1 15-14 W A1 Miami (FL) A1 at Orange Bowl, Miami, FL 1951 (7-3, 3-1, 5th in So. Conf.) S. 22 53-6 W H ‡Presbyterian S. 29 20-14 W A ‡Rice O. 6 6-0 W A ‡N.C. State O. 13 7-21 L A ‡Pacific O. 25 0-20 L A S. Carolina
1929 (8-3) S. 21 68-0 W H Newberry S. 28 32-14 W N1 Davidson O. 5 26-7 W H Auburn O. 11 26-0 W N2 N.C. State O. 18 30-0 W A Wofford O. 24 21-14 W A USC N. 2 6-44 L A Kentucky N. 9 0-12 L N3 VMI N. 16 7-13 L A Florida N. 23 13-0 W H The Citadel N. 28 7-6 W H Furman N1 at Charlotte, NC N2 at Florence, SC N3 at Norfolk, VA	1936 (5-5) S. 19 19-0 W H Presbyterian S. 26 20-0 W H VPI O. 3 0-32 L A Alabama O. 10 0-25 L A Duke O. 17 0-6 L A Wake Forest O. 22 19-0 W A USC O. 31 14-13 W A Georgia Tech N. 7 20-0 W A The Citadel N. 14 6-7 L H Kentucky N. 26 0-12 L H Furman 1937 (4-4-1) S. 18 46-0 W H Presbyterian S. 25 0-7 L A Tulane O. 2 6-21 L A Army O. 9 0-14 L A Georgia O. 21 34-6 W A USC	N2 at Roanoke, VA N3 at Greenville, SC 1944 (4-5, 3-1, 3T in So. Conf.) S. 23 34-0 W H Presbyterian S. 30 0-51 L A Ga. Tech O. 7 13-7 W N1 N.C. State O. 19 20-13 W A S. Carolina O. 28 7-26 L A Tennessee N. 4 7-13 L A Wake Forest N. 11 57-12 W H VMI N. 18 20-36 L A Tulane N. 24 7-21 L A Georgia N1 at Charlotte, NC 1945 (6-3-1, 2-1-1, 4th in So. Conf.) S. 22 76-0 W H Presbyterian	N. 3 21-6 W H Wake Forest N. 10 21-2 W H Bost. Coll. N. 17 34-14 W A Furman N. 24 34-0 W H Auburn J. 1 0-14 L N1 Miami (FL) N1 at Gator Bowl, Jacksonville, FL 1952 (2-6-1)* S. 20 53-13 W H ‡Presbyterian S. 27 7-14 L H Villanova O. 4 0-28 L A Maryland O. 11 13-54 L A Florida O. 23 0-6 L A S. Carolina O. 31 13-0 W A ‡Bost. Coll. N. 8 12-12 T A Fordham N. 15 14-27 L A Kentucky N. 22 0-3 L A Auburn
S. 20 28-7 W H Presbyterian S. 24 32-0 W H Wofford O. 3 13-7 W N1 The Citadel O. 11 27-0 W N2 N.C. State O. 17 75-0 W H Newberry O. 23 20-7 W A USC N. 1 0-27 L A Tennessee N. 8 32-0 W N3 VMI N. 15 0-27 L N4 Florida N. 27 12-7 W A Furman N1 at Florence, SC N2 at Charlotte, SC N3 at Norfolk, VA N4 at Jacksonville, FL	O. 21 34-6 W A USC O. 30 32-0 W H Wake Forest N. 6 0-7 L A Georgia Tech N. 13 10-9 W A Florida N. 25 0-0 T A Furman 1938 (7-1-1, 3-0-1, 2nd in So. Conf.) S. 17 26-0 W H Presbyterian S. 24 13-10 W A Tulane O. 1 7-20 L A Tennessee O. 8 7-7 T N1 VMI O. 20 34-12 W A S. Carolina O. 28 7-0 W A Wake Forest N. 5 27-0 W N2 G. Wash. N. 12 14-0 W A Kentucky N. 24 10-7 W H Furman N1 at Charlotte, NC	S. 29 0-20 L A Georgia O. 5 13-0 W A ‡N.C. State O. 13 7-6 W H Pensacola NAS O. 25 0-0 T A S. Carolina N. 2 6-7 L A ‡Miami (FL) N. 10 35-0 W H Va. Tech N. 17 47-20 W A Tulane N. 24 21-7 W A Ga. Tech D. 1 6-13 L H Wake Forest 1946 (4-5, 2-3, 11th in So. Conf.) S. 21 39-0 W H Presbyterian S. 27 12-35 L A ‡Georgia O. 6 7-14 L H N.C. State O. 12 7-19 L A Wake Forest O. 24 14-26 L A S. Carolina N. 2 14-7 W A Va. Tech	*Clemson ineligible for So. Conf. Champion-ship FIRST YEAR OF ACC 1953 (3-5-1, 1-2, 6th in ACC) S. 19 33-7 W H ‡Presbyterian S. 26 14-14 T A Bost. Coll. O. 3 0-20 L H* Maryland O. 9 7-39 L A ‡Miami (FL) O. 22 7-14 L A S. Carolina O. 31 18-0 W H Wake Forest N. 7 7-20 L A Ga. Tech N. 14 34-13 W A The Citadel N. 21 19-45 L H Auburn *Clemson's first ACC game 1954 (5-5, 1-2, 5th in ACC)
S. 25 0-0 T H Presbyterian O.3 0-44 L A Tennessee O. 10 6-0 W N1 N.C. State O. 16 0-6 L N2 The Citadel O. 22 0-21 L A USC O. 31 0-12 L H Oglethorpe N. 7 6-7 L N3 VMI N. 14 7-74 L N4 Alabama N. 26 0-0 T A Furman N1 at Charlotte, NC N2 at Florence, SC N3 at Norfolk, VA N4 at Montgomery, AL	N2 at Greenville, SC 1939 (9-1, 4-0, 2nd in So. Conf.) S. 23 18-0 W H Presbyterian S. 30 6-7 L A Tulane O. 7 25-6 W N1 N.C. State O. 19 27-0 W A S. Carolina O. 26 15-7 W A Navy N. 3 13-6 W A G. Wash. N. 11 20-7 W H Wake Forest N. 18 21-6 W A Southwestern N. 25 14-3 W A Furman J. 1 6-3 W N2 Bost. Coll. N1 at Charlotte, NC N2 at Cotton Bowl, Dallas, TX	N. 2 14-7 W A Va. Fech N. 9 13-54 L A Tulane N. 16 20-6 W H Furman N. 23 21-13 L A1 Auburn A1 at Montgomery, AL 1947 (4-5, 1-3, 12th in So. Conf.) S. 20 42-0 W H Presbyterian S. 26 22-32 L A ‡Bost. Coll. O. 4 14-16 L H Wake Forest O. 11 0-18 L A ‡N.C. State O. 23 19-21 L A S. Carolina O. 31 6-21 L A ‡Georgia N. 8 35-7 W A Furman N. 15 34-13 W A ‡Duquesne N. 22 34-18 W H Auburn	S. 18 33-0 W H ‡Presbyterian S. 25 7-14 L A Georgia O. 2 7-18 L H Va. Tech O. 9 14-7 W A1 ‡Florida O. 21 8-13 L A S. Carolina O. 30 32-20 W N2 Wake Forest N. 6 27-6 W H Furman N. 13 0-16 L A Maryland N. 20 6-27 L A Auburn N. 27 59-0 W H The Citadel A1 at Jacksonville, FL N2 at Charlotte, NC 1955 (7-3, 3-1, 3rd in ACC) S. 17 33-0 W H ‡Presbyterian
O.1 14-32 L A Georgia Tech O.8 0-13 L A N.C. State O.14 19-0 W H Erskine O.20 0-14 L A USC O.29 7-7 T A Davidson N.5 18-6 W A The Citadel N.11 18-32 L H Georgia N.24 0-7 L A Furman	1940 (6-2-1, 4-0, So. Conf. Champs) S. 21 38-0 W A Presbyterian S. 28 26-0 W H Wofford O. 5 26-7 W N1 N.C. State O. 12 39-0 W H Wake Forest O. 24 21-13 W A S. Carolina N. 3 0-13 L A Tulane N. 9 7-21 L A Auburn N. 16 12-12 T A Southwestern N. 23 13-7 W A Furman	1948 (11-0, 5-0, So. Conf. Champs) S. 25 53-0 W H ‡Presbyterian § O. 2 6-0 W H ‡N.C. State O. 9 21-7 W A Miss. State O. 21 13-7 W A S. Carolina O. 29 26-19 W A ‡Bost. Coll. N. 6 41-0 W H Furman N. 13 21-14 W A Wake Forest N. 20 42-0 W H Duquesne N. 27 7-6 W A1 Auburn	S. 24 20-7 W A Virginia O. 1 26-7 W H Georgia O. 8 7-21 L A ‡Rice O. 20 28-14 W A S. Carolina O. 29 19-13 W H Wake Forest N. 5 21-16 W A1 Va. Tech N. 12 12-25 L H Maryland N. 19 0-21 L A2 Auburn N. 26 40-20 W A Furman A1 at Roanoke, VA A2 at Mobile, AL
S. 23 6-6 T H Presbyterian S. 30 2-39 L A Georgia Tech O. 7 9-0 W H N.C. State O. 13 0-0 T A George Washington O. 19 0-7 L A USC O. 28 0-13 L N1 Mississippi N. 4 13-0 W N2 Wake Forest N. 11 13-14 L A Wofford N. 18 0-13 L N3 Mercer N. 25 7-0 W H The Citadel N. 30 0-6 L A Furman N1 at Meridian, MISS N2 at Charlotte, NC N3 at Savannah, GA	1941 (7-2, 5-1, 3rd in So. Conf.) S. 20 41-12 W H Presbyterian S. 27 36-7 W A VMI O. 4 27-6 W N1 N.C. State O. 11 26-13 W A Bost. Coll. O. 23 14-18 L A S. Carolina O. 31 19-0 W A ‡G. Wash. N. 15 29-0 W H Wake Forest N. 22 34-6 W A Furman N. 29 7-28 L A Auburn N1 at Charlotte, NC	D. 4 20-0 W A The Citadel J. 1 24-23 W N2 Missouri A1 at Mobile, AL N2 at Gator Bowl, Jacksonville §—First home night game 1949 (4-4-2, 2-2, 8th in So. Conf.) S. 17 69-7 W H ‡Presbyterian S. 24 7-33 L A ‡Rice O. 1 7-6 W A ‡N.C. State O. 8 7-7 T H ‡Miss. State O. 20 13-27 L A S. Carolina O. 29 21-35 L H ‡Wake Forest N. 5 27-40 L H Bost. Coll.	1956 (7-2-2, 4-0-1, ACC Champs) S. 22 27-7 W H* ‡Presbyterian S. 29 20-20 T A Florida O. 6 13-7 W A ‡N.C. State O. 13 17-0 W A Wake Forest O. 25 7-0 W A S. Carolina N. 3 21-6 W H Va. Tech N. 10 6-6 T A Maryland N. 16 0-21 L A ‡Miami (FL) N. 24 7-0 W H Virginia D. 1 28-7 W H Furman J. 1 21-27 L N1 Colorado N1 at Orange Bowl, Miami, FL
1934 (5-4) S. 22 6-0 W H Presbyterian S. 29 7-12 L A Georgia Tech O. 6 0-20 L A Duke O. 13 0-7 L A Kentucky	1942 (3-6-1, 2-3-1, 9th in So. Conf.) S. 19 32-13 W H *Presbyterian S. 26 0-0 T A VMI O. 3 6-7 L N1 N.C. State O. 10 7-14 L A Bost. Coll. O. 22 18-6 W A †S. Carolina	N. 12 33-20 W H ‡Duquesne N. 19 28-21 W A Furman N. 26 20-20 T A1 Auburn A1 at Mobile, AL	*Last home night game at Clemson ‡denotes night game



1057	(7 2 4 2	27 1		C)	0.10	7-19	L	Α	Georgia
S. 21	(7-3, 4-3 66-0	W	H	Presbyterian	0.17		W	A	Wake Forest
S. 28		L	Α	N. Carolina	0.24	10-14	L	A	TCU
0. 5		L	H	N.C. State	O.31 N. 7	29-7 0-29	W	Н	Virginia N. Carolina
0.12	20-6	W	A	Virginia S. Carolina	N. 14	0-34	L	Α	Maryland
N. 2		W	Α	‡Rice	N. 20	3-7	L	Н	S. Carolina
N. 9		W	H	Maryland	1065 (5-5, 4-3	Co-C	ham	ins)
N. 16 N. 23	6-7 13-6	W	A	Duke Wake Forest	S. 18	21-7	W	Н	N.C. State
N. 30	District Name	W	Α	Furman	S. 25	20-14	W	Α	Virginia
					0. 2	6-28 9-23	L	A	Ga. Tech Georgia
	(8-3, 5-0 20-15	, ACC	Cha	Virginia	0. 9	3-23	W	H	Duke
S. 20 S. 27	26-21	W	H.	N. Carolina	0.23	3-0	W	Н	TCU
0. 4	8-0	W	Α	Maryland	0.30	26-13	W	H	Wake Forest
0.11	12-7	W	A	‡Vanderbilt	N. 6 N. 13	13-17	L	A	N. Carolina Maryland
O. 23 N. 1	6-26	W	A	S. Carolina Wake Forest	N. 20	16-17	L	Α	S. Carolina
N. 8	0-13	L	Α	Ga. Tech				٥.	
N. 15	13-6	W	A	N.C. State	1966 (S. 24	6-4 , 6-1 40-35	, ACC	H	mps) Virginia
N. 22 N. 29	34-12 36-19	W	Н	Bost. Coll. Furman	0. 1	12-13	L	Α	Ga. Tech
J. 1	0-7	L	N1	LSU	0.8	0-26	L	Α	Alabama
				vin at Clemson	0.15	9-6	W	H	Duke Sou Cal
N1 at	Sugar Bo	owlat	New	Orleans, LA	0.22	0-30	W	A	Sou. Cal. Wake Forest
1959	(9-2, 6-1,	ACC	Cha	imps)		27-3	W	Н	N. Carolina
S. 19	20-18	W	Α	N. Carolina	12 MIL 27 MARS	14-10	W	Α	Maryland
S. 26	47-0	W	Α	Virginia	N. 19	14-23	\L	A	N.C. State
0.3	6-16 23-0	W	A	Ga. Tech N.C. State	N. 20	35-10	W	Н	S. Carolina
	27-0	W	Α*	S. Carolina	1967 (6-4, 6-0	, ACC	Cha	mps)
0.31	19-0	W	Α	‡Rice	S. 23		W	Н	Wake Forest
N. 7	6-0	W	Н	Liuke	S. 30 O. 7	17-24 0-10	L	H	Georgia Ga. Tech
	25-28 33-31	W	H	Maryland Wake Forest	<u> </u>	21-43	L	A	Auburn
N. 28	56-3	W	Α	Furman	0.21	13-7	W	Α	Duke
	23-7	W	4.911	TCU	0.28	10-13	L	H	Alabama N. Carolina
	Bluebon Big Thur			Houston, TX	N. 4 N. 11	17-0 28-7	W	А	Maryland
	nson's 30				N. 18	14-6	W	Н	N.C. State
					N. 25	23-12	W	Α	S. Carolina
	(6-4, 4,2 28-7	4th in W	ACI	Wake Forest	1968 (4-5-1,4	-1-1, 2	2nd ir	n ACC)
0. 1		W	Н	Va. Tech	S. 21	20-20	Т	Α	Wake Forest
		1000	3.75	* a. 10011	0.2	20 20	10.0	_	rano i oioot
0.8	21-7	W	Н	Virginia	S. 28	13-31	L	A	Georgia
0.15	17-19	WL	H	Virginia Maryland	S. 28 O. 5	13-31 21-24		A-A	Georgia Ga. Tech
	17-19 6-21	W	Н	Virginia	S. 28 O. 5	13-31	L	A	Georgia
O. 15 O. 22 O. 28 N. 5	17-19 6-21 20-22 24-0	W L L	HAAAH	Virginia Maryland Duke Vanderbilt N. Carolina	S. 28 O. 5 O. 12 O. 19 O. 26	13-31 21-24 10-21 39-22 14-21	L L W L	AAHHA	Georgia Ga. Tech Auburn Duke Alabama
O. 15 O. 22 O. 28 N. 5 N. 12	17-19 6-21 20-22 24-0 12-2	W L L W W	HAAAHW	Virginia Maryland Duke Vanderbilt N. Carolina *S. Carolina	S. 28 O. 5 O. 12 O. 19 O. 26 N. 2	13-31 21-24 10-21 39-22 14-21 24-19	L L W L	AAHHAA	Georgia Ga. Tech Auburn Duke Alabama N.C. State
O. 15 O. 22 O. 28 N. 5 N. 12 N. 19	17-19 6-21 20-22 24-0 12-2 14-25	W L L W W L	HAAAHWA	Virginia Maryland Duke Vanderbilt N. Carolina *S. Carolina Bost. Coll.	S. 28 O. 5 O. 12 O. 19 O. 26 N. 2 N. 9	13-31 21-24 10-21 39-22 14-21	L L W L	AAHHA	Georgia Ga. Tech Auburn Duke Alabama
O. 15 O. 22 O. 28 N. 5 N. 12 N. 19 N. 26	17-19 6-21 20-22 24-0 12-2 14-25 42-14	W L L W W L W	HAAAHSAH	Virginia Maryland Duke Vanderbilt N. Carolina *S. Carolina	S. 28 O. 5 O. 12 O. 19 O. 26 N. 2	13-31 21-24 10-21 39-22 14-21 24-19 16-0	L L W L W	AAHHAAA	Georgia Ga. Tech Auburn Duke Alabama N.C. State Maryland
O. 15 O. 22 O. 28 N. 5 N. 12 N. 19 N. 26 *First	17-19 6-21 20-22 24-0 12-2 14-25 42-14 S. Caroli	W L L W W L W	H A A A H W A H me a	Virginia Maryland Duke Vanderbilt N. Carolina *S. Carolina Bost. Coll. Furman t Clemson	S. 28 O. 5 O. 12 O. 19 O. 26 N. 2 N. 9 N. 16 N. 23	13-31 21-24 10-21 39-22 14-21 24-19 16-0 24-14 3-7	L L W W W L	AAHHAAAHH	Georgia Ga. Tech Auburn Duke Alabama N.C. State Maryland N. Carolina S. Carolina
O. 15 O. 22 O. 28 N. 5 N. 12 N. 19 N. 26 *First	17-19 6-21 20-22 24-0 12-2 14-25 42-14	W L L W W L W	H A A A H W A H me a	Virginia Maryland Duke Vanderbilt N. Carolina *S. Carolina Bost. Coll. Furman t Clemson	S. 28 O. 5 O. 12 O. 19 O. 26 N. 2 N. 9 N. 16 N. 23	13-31 21-24 10-21 39-22 14-21 24-19 16-0 24-14	L L W W W L	AAHHAAAHH	Georgia Ga. Tech Auburn Duke Alabama N.C. State Maryland N. Carolina S. Carolina
O. 15 O. 22 O. 28 N. 5 N. 12 N. 19 N. 26 *First 1961 (S. 23 S. 30	17-19 6-21 20-22 24-0 12-2 14-25 42-14 S. Caroli 5-5, 3-3, 17-21 21-24	W L W L W na ga	HAAAHWAH me ACA	Virginia Maryland Duke Vanderbilt N. Carolina *S. Carolina Bost. Coll. Furman At Clemson Florida Maryland	S. 28 O. 5 O. 12 O. 19 O. 26 N. 2 N. 9 N. 16 N. 23 1969 (S. 20 S. 27	13-31 21-24 10-21 39-22 14-21 24-19 16-0 24-14 3-7 4-6-0,3 21-14 0-30	L L W W W L	AAHHAAAHH TIAH	Georgia Ga. Tech Auburn Duke Alabama N.C. State Maryland N. Carolina S. Carolina ACC) Virginia Georgia
O. 15 O. 22 O. 28 N. 5 N. 12 N. 19 N. 26 *First 1961 (S. 23 S. 30 O. 7	17-19 6-21 20-22 24-0 12-2 14-25 42-14 S. Caroli 5-5, 3-3 , 17-21 21-24 27-0	W L L W naga	HAAAHWAH me ACAHA	Virginia Maryland Duke Vanderbilt N. Carolina *S. Carolina Bost. Coll. Furman t Clemson Florida Maryland N. Carolina N. Carolina	S. 28 O. 5 O. 12 O. 19 O. 26 N. 2 N. 9 N. 16 N. 23 1969 (S. 20 S. 27 O. 4	13-31 21-24 10-21 39-22 14-21 24-19 16-0 24-14 3-7 4-6-0,3 21-14 0-30 21-10	L L W W W L -3-0,3	AAHHAAAHH TIAHA	Georgia Ga. Tech Auburn Duke Alabama N.C. State Maryland N. Carolina S. Carolina ACC) Virginia Georgia Ga. Tech
O. 15 O. 22 O. 28 N. 5 N. 12 N. 19 N. 26 *First 1961 (S. 23 S. 30	17-19 6-21 20-22 24-0 12-2 14-25 42-14 S. Caroli 5-5, 3-3, 17-21 21-24	W L W L W na ga	HAAAHWAH me ACA	Virginia Maryland Duke Vanderbilt N. Carolina *S. Carolina Bost. Coll. Furman At Clemson Florida Maryland	S. 28 O. 5 O. 12 O. 19 O. 26 N. 2 N. 9 N. 16 N. 23 1969 (S. 20 S. 27 O. 4 O. 11	13-31 21-24 10-21 39-22 14-21 24-19 16-0 24-14 3-7 4-6-0,3 21-14 0-30 21-10 0-51	L L W W W L	AAHHAAAHH TIAHA	Georgia Ga. Tech Auburn Duke Alabama N.C. State Maryland N. Carolina S. Carolina S. Carolina Georgia Ga. Tech Auburn
O. 15 O. 22 O. 28 N. 5 N. 12 N. 19 N. 26 *First 1961 (S. 23 S. 30 O. 7 O. 14 O. 21 O. 28	17-19 6-21 20-22 24-0 12-2 14-25 42-14 S. Caroli 5-5, 3-3, 17-21 21-24 27-0 13-17 17-7 14-24	W L L W L W L W L	HAAAHWAH AAAHAA	Virginia Maryland Duke Vanderbilt N. Carolina *S. Carolina Bost. Coll. Furman t Clemson C) Florida Maryland N. Carolina Wake Forest Duke Auburn	S. 28 O. 5 O. 12 O. 19 O. 26 N. 2 N. 9 N. 16 N. 23 1969 (S. 20 S. 27 O. 4	13-31 21-24 10-21 39-22 14-21 24-19 16-0 24-14 3-7 4-6-0,3 21-14 0-30 21-10	L L W L W L W L	AAHHAAAHH TIAHAA	Georgia Ga. Tech Auburn Duke Alabama N.C. State Maryland N. Carolina S. Carolina ACC) Virginia Georgia Ga. Tech
O. 15 O. 22 O. 28 N. 5 N. 12 N. 19 N. 26 *First 1961 (S. 23 S. 30 O. 7 O. 14 O. 21 O. 28 N. 4	17-19 6-21 20-22 24-0 12-2 14-25 42-14 S. Caroli 5-5, 3-3, 17-21 21-24 27-0 13-17 17-7 14-24 21-6	W L L W L W L W L W L W L	HAAAHWAH MAAHAAH	Virginia Maryland Duke Vanderbilt N. Carolina *S. Carolina Bost. Coll. Furman t Clemson Florida Maryland N. Carolina Wake Forest Duke Auburn Tulane	S. 28 O. 5 O. 12 O. 19 O. 26 N. 2 N. 9 N. 16 N. 23 1969 (S. 20 S. 27 O. 4 O. 11 O. 18 O. 25 N. 1	13-31 21-24 10-21 39-22 14-21 24-19 16-0 24-14 3-7 4-6-0,3 21-14 0-30 21-10 0-51 28-14 13-38 40-0	L L L W W W L W L W L W L	AAHHAAAHH TAHAAHHH	Georgia Ga. Tech Auburn Duke Alabama N.C. State Maryland N. Carolina S. Carolina ACC) Virginia Georgia Ga. Tech Auburn Wake Forest Alabama Maryland
O. 15 O. 22 O. 28 N. 5 N. 12 N. 19 N. 26 *First 1961 (S. 23 S. 30 O. 7 O. 14 O. 21 O. 28	17-19 6-21 20-22 24-0 12-2 14-25 42-14 S. Caroli 5-5, 3-3, 17-21 21-24 27-0 13-17 17-7 14-24	W L L W L W L W L	HAAAHWAH AAAHAA	Virginia Maryland Duke Vanderbilt N. Carolina *S. Carolina Bost. Coll. Furman t Clemson C) Florida Maryland N. Carolina Wake Forest Duke Auburn	S. 28 O. 5 O. 12 O. 19 O. 26 N. 9 N. 16 N. 23 1969 (S. 20 S. 27 O. 4 O. 11 O. 18 O. 25 N. 1 N. 8	13-31 21-24 10-21 39-22 14-21 24-19 16-0 24-14 3-7 4-6-0, 3 21-14 0-30 21-10 0-51 28-14 13-38 40-0 27-34	L L W L W L W L W L W L	AAHHAAAHH TIAHAAHHHA	Georgia Ga. Tech Auburn Duke Alabama N.C. State Maryland N. Carolina S. Carolina Georgia Ga. Tech Auburn Wake Forest Alabama Maryland Duke
O. 15 O. 22 O. 28 N. 5 N. 12 N. 19 N. 26 *First 1961 (S. 23 S. 30 O. 7 O. 14 O. 21 O. 28 N. 4 N. 11	17-19 6-21 20-22 24-0 12-2 14-25 42-14 S. Caroli 5-5, 3-3, 17-21 21-24 27-0 13-17 17-7 14-24 21-6 14-21 35-6	W L L W L W L W L W L W L	HAAAHWAHE AAHAHA	Virginia Maryland Duke Vanderbilt N. Carolina *S. Carolina Bost. Coll. Furman At Clemson C) Florida Maryland N. Carolina Wake Forest Duke Auburn Tulane S. Carolina	S. 28 O. 5 O. 12 O. 19 O. 26 N. 9 N. 16 N. 23 1969 (S. 20 S. 27 O. 4 O. 11 O. 18 O. 25 N. 1 N. 8 N. 15	13-31 21-24 10-21 39-22 14-21 24-19 16-0 24-14 3-7 4-6-0,3 21-14 0-30 21-10 0-51 28-14 13-38 40-0	L L L W W W L W L W L W L	AAHHAAAHH TAHAAHHHAA	Georgia Ga. Tech Auburn Duke Alabama N.C. State Maryland N. Carolina S. Carolina ACC) Virginia Georgia Ga. Tech Auburn Wake Forest Alabama Maryland
O. 15 O. 22 O. 28 N. 5 N. 12 N. 19 N. 26 *First 1961 (S. 23 S. 30 O. 7 O. 14 O. 21 O. 28 N. 11 N. 18	17-19 6-21 20-22 24-0 12-2 14-25 42-14 S. Caroli 5-5, 3-3, 17-21 21-24 27-0 13-17 17-7 14-24 21-6 14-21 35-6	W L L W W L W L W L W L W L W L W L W L	HAAAHWAH AAHAHAHAH	Virginia Maryland Duke Vanderbilt N. Carolina *S. Carolina Bost. Coll. Furman At Clemson C) Florida Maryland N. Carolina Wake Forest Duke Auburn Tulane S. Carolina Furman	S. 28 O. 5 O. 12 O. 19 O. 26 N. 9 N. 16 N. 23 1969 (S. 20 S. 27 O. 4 O. 11 O. 18 O. 25 N. 1 N. 8 N. 15 N. 22	13-31 21-24 10-21 39-22 14-21 24-19 16-0 24-14 3-7 4-6-0,3 21-14 0-30 21-10 0-51 28-14 13-38 40-0 27-34 15-32 13-27	L L W W W W L W L L L L	AAHHAAAHH TAHAAHHHAAA	Georgia Ga. Tech Auburn Duke Alabama N.C. State Maryland N. Carolina S. Carolina Georgia Ga. Tech Auburn Wake Forest Alabama Maryland Duke N. Carolina S. Carolina
O. 15 O. 22 O. 28 N. 5 N. 12 N. 19 N. 26 *First 1961 (S. 23 S. 30 O. 7 O. 14 O. 21 O. 28 N. 11 N. 18 N. 18 N. 25	17-19 6-21 20-22 24-0 12-2 14-25 42-14 S. Caroli 5-5, 3-3, 17-21 21-24 27-0 13-17 17-7 14-24 21-6 14-21 35-6	W L L W W L W L W L W L W W L W W L W W L W W L W W L W W L W W L W W L W W L W W L W W L W W L W W L W	HAAAHWAH MAAHAHAH	Virginia Maryland Duke Vanderbilt N. Carolina *S. Carolina Bost. Coll. Furman at Clemson C) Florida Maryland N. Carolina Wake Forest Duke Auburn Tulane S. Carolina Furman N.C. State	S. 28 O. 5 O. 12 O. 19 O. 26 N. 9 N. 16 N. 23 1969 (S. 20 S. 27 O. 4 O. 11 O. 18 O. 25 N. 1 N. 8 N. 15 N. 22 1970 (13-31 21-24 10-21 39-22 14-21 24-19 16-0 24-14 3-7 4-6-0, 3 21-14 0-30 21-10 0-51 28-14 13-38 40-0 27-34 15-32 13-27	L L L W W W L W L W L L L L W W L W L	AAHHAAAHH TAHAAHHHAAA	Georgia Ga. Tech Auburn Duke Alabama N.C. State Maryland N. Carolina S. Carolina Georgia Ga. Tech Auburn Wake Forest Alabama Maryland Duke N. Carolina S. Carolina
O. 15 O. 22 O. 28 N. 5 N. 12 N. 19 N. 26 *First 1961 (S. 23 S. 30 O. 7 O. 14 O. 21 O. 28 N. 11 N. 18 N. 11 N. 18 N. 25	17-19 6-21 20-22 24-0 12-2 14-25 42-14 S. Caroli 5-5, 3-3, 17-21 21-24 27-0 13-17 17-7 14-24 21-6 14-21 35-6 20-0	W L L W W L W L W L W L W W L W L W L W	HAAAHWAHE AAHAHAHAHA NA	Virginia Maryland Duke Vanderbilt N. Carolina *S. Carolina Bost. Coll. Furman At Clemson C) Florida Maryland N. Carolina Wake Forest Duke Auburn Tulane S. Carolina Furman N.C. State C) Ga. Tech	S. 28 O. 5 O. 12 O. 19 O. 26 N. 9 N. 16 N. 23 1969 (S. 20 S. 27 O. 4 O. 11 O. 18 O. 25 N. 1 N. 8 N. 15 N. 22 1970 (13-31 21-24 10-21 39-22 14-21 24-19 16-0 24-14 3-7 4-6-0,3 21-14 0-30 21-10 0-51 28-14 13-38 40-0 27-34 15-32 13-27	L L W W W W L W L L L L	AAHHAAAHH TAHAAHHHAAA AC	Georgia Ga. Tech Auburn Duke Alabama N.C. State Maryland N. Carolina S. Carolina Georgia Ga. Tech Auburn Wake Forest Alabama Maryland Duke N. Carolina S. Carolina
O. 15 O. 22 O. 28 N. 12 N. 19 N. 26 *First 1961 (S. 23 S. 30 O. 7 O. 14 O. 21 O. 28 N. 11 N. 18 N. 11 N. 18 N. 25 1962 (S. 22 S. 29	17-19 6-21 20-22 24-0 12-2 14-25 42-14 S. Caroli 5-5, 3-3, 17-21 21-24 27-0 13-17 17-7 14-24 21-6 14-21 35-6 20-0 6-4, 5-1, 9-26 7-0	W L L W W L W L W L W L W L W L W L W L	HAAAHWAHE AAHAHAHAHA NAA	Virginia Maryland Duke Vanderbilt N. Carolina *S. Carolina Bost. Coll. Furman At Clemson C) Florida Maryland N. Carolina Wake Forest Duke Auburn Tulane S. Carolina Furman N.C. State C) Ga. Tech N.C. State	S. 28 O. 12 O. 19 O. 26 N. 2 N. 16 N. 23 1969 (S. 20 S. 27 O. 4 O. 11 O. 18 O. 25 N. 1 N. 15 N. 22 1970 (S. 12 S. 19 S. 26	13-31 21-24 10-21 39-22 14-21 24-19 16-0 24-14 3-7 4-6-0,3 21-14 0-30 21-10 0-51 28-14 13-38 40-0 27-34 15-32 13-27 (3-8, 2-4 24-0 27-17 0-38	L L W W W W L W L L L L W W W L W L W L	AAHHAAAHH TAHAAHHHAAA AHHA	Georgia Ga. Tech Auburn Duke Alabama N.C. State Maryland N. Carolina S. Carolina Georgia Ga. Tech Auburn Wake Forest Alabama Maryland Duke N. Carolina S. Carolina C) The Citadel Virginia Georgia
O. 15 O. 22 O. 28 N. 12 N. 19 N. 26 *First 1961 (S. 23 S. 30 O. 14 O. 21 O. 28 N. 11 N. 18 N. 25 1962 (S. 22 S. 29 O. 6	17-19 6-21 20-22 24-0 12-2 14-25 42-14 S. Caroli 5-5, 3-3, 17-21 21-24 27-0 13-17 17-7 14-24 21-6 14-21 35-6 20-0 6-4, 5-1, 9-26 7-0 24-7	W L L W W L W L W W L W W L W W L W W L W	HAAAHWAHE AAAHAHAHAHAHAAAAAAAAAAAAAAAAAA	Virginia Maryland Duke Vanderbilt N. Carolina *S. Carolina Bost. Coll. Furman At Clemson C) Florida Maryland N. Carolina Wake Forest Duke Auburn Tulane S. Carolina Furman N.C. State C) Ga. Tech N.C. State Wake Forest Wake Forest	S. 28 O. 12 O. 19 O. 26 N. 9 N. 16 N. 23 1969 (S. 20 S. 27 O. 4 O. 11 O. 18 O. 25 N. 1 N. 22 1970 (S. 12 S. 19 S. 26 O. 3	13-31 21-24 10-21 39-22 14-21 24-19 16-0 24-14 3-7 4-6-0,3 21-14 0-30 21-10 0-51 28-14 13-38 40-0 27-34 15-32 13-27 (3-8, 2-4 24-0 27-17 0-38 7-28	L L L W W W W L L L L L L L L L L L L L	AAHHAAAHH TAHAAHHHAAA AHHAA	Georgia Ga. Tech Auburn Duke Alabama N.C. State Maryland N. Carolina S. Carolina Georgia Ga. Tech Auburn Wake Forest Alabama Maryland Duke N. Carolina S. Carolina C) The Citadel Virginia Georgia Ga. Tech
O. 15 O. 22 O. 28 N. 12 N. 19 N. 26 *First 1961 (S. 23 S. 30 O. 7 O. 14 O. 21 O. 28 N. 11 N. 18 N. 11 N. 18 N. 25 1962 (S. 22 S. 29	17-19 6-21 20-22 24-0 12-2 14-25 42-14 S. Caroli 5-5, 3-3, 17-21 21-24 27-0 13-17 17-7 14-24 21-6 14-21 35-6 20-0 6-4, 5-1, 9-26 7-0	W L L W W L W L W W L W W L W W L W W L W	HAAAHWAHE AAHAHAHAHA NAA	Virginia Maryland Duke Vanderbilt N. Carolina *S. Carolina Bost. Coll. Furman At Clemson C) Florida Maryland N. Carolina Wake Forest Duke Auburn Tulane S. Carolina Furman N.C. State C) Ga. Tech N.C. State	S. 28 O. 12 O. 19 O. 26 N. 9 N. 16 N. 23 1969 (S. 20 S. 27 O. 11 O. 18 O. 25 N. 1 N. 22 1970 (S. 12 S. 19 S. 26 O. 10	13-31 21-24 10-21 39-22 14-21 24-19 16-0 24-14 3-7 4-6-0,3 21-14 0-30 21-10 0-51 28-14 13-38 40-0 27-34 15-32 13-27 (3-8, 2-4 24-0 27-17 0-38	L L L W W W W L L L L L L L L L L L L L	AAHHAAAHH TAHAAHHHAAA AHHA	Georgia Ga. Tech Auburn Duke Alabama N.C. State Maryland N. Carolina S. Carolina Georgia Ga. Tech Auburn Wake Forest Alabama Maryland Duke N. Carolina S. Carolina C) The Citadel Virginia Georgia
O. 15 O. 22 O. 28 N. 12 N. 19 N. 26 *First 1961 (S. 23 S. 30 O. 14 O. 21 O. 28 N. 11 N. 25 1962 (S. 22 S. 29 O. 13 O. 27	17-19 6-21 20-22 24-0 12-2 14-25 42-14 S. Caroli 5-5, 3-3, 17-21 21-24 27-0 13-17 17-7 14-24 21-6 14-21 35-6 20-0 6-4, 5-1, 9-26 7-0 24-7 16-24 0-16 14-17	W L L L W W L W L W W L L L L L L L L L	HAAAHWAHE AAHAHAAHAHH MAAAHHH	Virginia Maryland Duke Vanderbilt N. Carolina *S. Carolina Bost. Coll. Furman It Clemson C) Florida Maryland N. Carolina Wake Forest Duke Auburn Tulane S. Carolina Furman N.C. State C) Ga. Tech N.C. State Wake Forest Georgia Duke Auburn	S. 28 O. 12 O. 19 O. 26 N. 9 N. 16 N. 23 1969 (S. 20 S. 27 O. 11 O. 18 O. 25 N. 1 N. 22 1970 (S. 12 S. 19 S. 26 O. 10 O. 17	13-31 21-24 10-21 39-22 14-21 24-19 16-0 24-14 3-7 4-6-0,3 21-14 0-30 21-10 0-51 28-14 13-38 40-0 27-34 15-32 13-27 (3-8, 2-4 24-0 27-17 0-38 7-28 0-44	L L L W W W W L L L L L L L L L L L L L	AAHHAAAHH TAHAAHHHAAA AHHAAH	Georgia Ga. Tech Auburn Duke Alabama N.C. State Maryland N. Carolina S. Carolina Georgia Ga. Tech Auburn Wake Forest Alabama Maryland Duke N. Carolina S. Carolina C) The Citadel Virginia Georgia Ga. Tech Auburn
O. 15 O. 22 O. 28 N. 12 N. 19 N. 26 *First 1961 (S. 23 S. 30 O. 14 O. 21 O. 28 N. 11 N. 25 1962 (S. 22 S. 29 O. 13 O. 27 N. 3	17-19 6-21 20-22 24-0 12-2 14-25 42-14 S. Caroli 5-5, 3-3, 17-21 21-24 27-0 13-17 17-7 14-24 21-6 14-21 35-6 20-0 6-4, 5-1, 9-26 7-0 24-7 16-24 0-16 14-17 17-6	W L L W W L W L W W W L L L W W L L L W W L W L L L W	HAAAHWAHE AAHAHAAHAHH MAAAHHHH	Virginia Maryland Duke Vanderbilt N. Carolina *S. Carolina Bost. Coll. Furman at Clemson C) Florida Maryland N. Carolina Wake Forest Duke Auburn Tulane S. Carolina Furman N.C. State C) Ga. Tech N.C. State Wake Forest Georgia Duke Auburn N. C. State Vake Forest Collina	S. 28 O. 12 O. 19 O. 26 N. 16 N. 23 1969 (S. 20 S. 27 O. 11 O. 25 N. 1 N. 22 1970 (S. 12 S. 19 S. 26 O. 10 O. 24 O. 31	13-31 21-24 10-21 39-22 14-21 24-19 16-0 24-14 3-7 4-6-0,3 21-14 0-30 21-10 0-51 28-14 13-38 40-0 27-34 15-32 13-27 (3-8, 2-4 24-0 27-17 0-38 7-28 0-44 20-36 10-21 24-11	LLL	AAHHAAAHH TAHAAHHHAAA AHHAAHAHA	Georgia Ga. Tech Auburn Duke Alabama N.C. State Maryland N. Carolina S. Carolina Georgia Ga. Tech Auburn Wake Forest Alabama Maryland Duke N. Carolina S. Carolina C) The Citadel Virginia Georgia Ga. Tech Auburn Wake Forest Alabama Maryland Duke N. Carolina S. Carolina
O. 15 O. 22 O. 28 N. 12 N. 19 N. 26 *First 1961 (S. 23 S. 30 O. 14 O. 21 O. 28 N. 11 N. 25 1962 (S. 22 S. 29 O. 13 O. 27	17-19 6-21 20-22 24-0 12-2 14-25 42-14 S. Caroli 5-5, 3-3, 17-21 21-24 27-0 13-17 17-7 14-24 21-6 14-21 35-6 20-0 6-4, 5-1, 9-26 7-0 24-7 16-24 0-16 14-17 17-6 44-3	W L L L W W L W L W W L L L W W L L L L	HAAAHWAHE CAAHAHAHAHAHAHAHAHAHAHAAHAHAHAAHAHAHAAHA	Virginia Maryland Duke Vanderbilt N. Carolina *S. Carolina Bost. Coll. Furman at Clemson C) Florida Maryland N. Carolina Wake Forest Duke Auburn Tulane S. Carolina Furman N.C. State C) Ga. Tech N.C. State Wake Forest Georgia Duke Auburn N. C. State Vake Forest Georgia Duke Auburn N. Carolina Furman N. C. State Vake Forest Georgia Duke Auburn N. Carolina Furman N. Carolina Furman	S. 28 O. 12 O. 19 O. 26 N. 16 N. 23 1969 (S. 20 S. 27 O. 11 O. 25 N. 1 N. 22 1970 S. 12 S. 26 O. 10 O. 24 O. 31 N. 7	13-31 21-24 10-21 39-22 14-21 24-19 16-0 24-14 3-7 4-6-0,3 21-14 0-30 21-10 0-51 28-14 13-38 40-0 27-34 15-32 13-27 (3-8, 2-4 24-0 27-17 0-38 7-28 0-44 20-36 10-21 24-11 13-38	LLL W W W W W LLLLL W L. 6T II	AAHHAAAHH TAHAAHHHAAA AHHAAHAHAA	Georgia Ga. Tech Auburn Duke Alabama N.C. State Maryland N. Carolina S. Carolina Georgia Ga. Tech Auburn Wake Forest Alabama Maryland Duke N. Carolina S. Carolina C) The Citadel Virginia Georgia Ga. Tech Auburn Wake Forest Alabama Maryland Duke N. Carolina S. Carolina S. Carolina S. Carolina
O. 15 O. 22 O. 28 N. 12 N. 19 N. 19 N. 26 *First 1961 (S. 23 O. 14 O. 21 O. 28 N. 11 N. 25 1962 (S. 29 O. 13 O. 27 N. 10 N. 17	17-19 6-21 20-22 24-0 12-2 14-25 42-14 S. Caroli 5-5, 3-3, 17-21 21-24 27-0 13-17 17-7 14-24 21-6 14-21 35-6 20-0 6-4, 5-1, 9-26 7-0 24-7 16-24 0-16 14-17 17-6	W L L W W L W L W W W L L L W W L L L W W L W L L L W	HAAAHWAHE AAHAHAAHAHH MAAAHHHH	Virginia Maryland Duke Vanderbilt N. Carolina *S. Carolina Bost. Coll. Furman at Clemson C) Florida Maryland N. Carolina Wake Forest Duke Auburn Tulane S. Carolina Furman N.C. State C) Ga. Tech N.C. State Wake Forest Georgia Duke Auburn N. C. State Vake Forest Collina	S. 28 O. 12 O. 19 O. 26 N. 16 N. 23 1969 (S. 20 S. 27 O. 11 O. 25 N. 1 N. 22 1970 (S. 12 S. 19 S. 26 O. 10 O. 24 O. 31	13-31 21-24 10-21 39-22 14-21 24-19 16-0 24-14 3-7 4-6-0,3 21-14 0-30 21-10 0-51 28-14 13-38 40-0 27-34 15-32 13-27 (3-8, 2-4 24-0 27-17 0-38 7-28 0-44 20-36 10-21 24-11	LLL	AAHHAAAHH TAHAAHHHAAA AHHAAHAHAAH	Georgia Ga. Tech Auburn Duke Alabama N.C. State Maryland N. Carolina S. Carolina Georgia Ga. Tech Auburn Wake Forest Alabama Maryland Duke N. Carolina S. Carolina C) The Citadel Virginia Georgia Ga. Tech Auburn Wake Forest Alabama Maryland Duke N. Carolina S. Carolina
O. 15 O. 22 O. 28 N. 12 N. 19 N. 19 N. 26 *First 1961 (S. 23 S. 30 O. 14 O. 21 O. 28 N. 11 N. 25 1962 (S. 22 S. 29 O. 13 O. 27 N. 10 N.	17-19 6-21 20-22 24-0 12-2 14-25 42-14 S. Caroli 5-5, 3-3, 17-21 21-24 27-0 13-17 17-7 14-24 21-6 14-21 35-6 20-0 6-4, 5-1, 9-26 7-0 24-7 16-24 0-16 14-17 17-6 44-3 17-14 20-17	W L L L W W L W L W W W W W L L L W W W W W W W L L L L W W W W W L L L L W	HAAAHWAHE AAHAHAAHAHH NAAAHHHHAAH	Virginia Maryland Duke Vanderbilt N. Carolina *S. Carolina Bost. Coll. Furman It Clemson C) Florida Maryland N. Carolina Wake Forest Duke Auburn Tulane S. Carolina Furman N.C. State C) Ga. Tech N.C. State Wake Forest Georgia Duke Auburn N. Carolina Furman N. C. State Vake Forest Georgia Duke Auburn N. Carolina Furman N. Carolina Furman N. Carolina Furman N. Carolina Furman Maryland S. Carolina	S. 28 O. 12 O. 19 O. 26 N. 19 N. 23 1969 (S. 20 S. 27 O. 11 O. 25 N. 15 N. 22 1970 S. 12 S. 26 O. 10 O. 27 O. 10 O. 24 O. 31 N. 21	13-31 21-24 10-21 39-22 14-21 24-19 16-0 24-14 3-7 4-6-0,3 21-10 0-51 28-14 13-38 40-0 27-34 15-32 13-27 (3-8, 2-4 24-0 27-17 0-38 7-28 0-44 20-36 10-21 24-11 13-38 7-42 32-38	LLL W W W W W LLLL W LLLL W LANGE W W W W LLLL W LLL W LLLL W LLL W LLLL W LLL W LLLL W LLLL W LLLL W LLLL W LLLL W LLL W LL W LLL W LLL W LLL W LLL W LLL W LL W LL W LLL W LL W	AAHHAAAHH TAHAAHHHAAA AHHAAHAHAHH	Georgia Ga. Tech Auburn Duke Alabama N.C. State Maryland N. Carolina S. Carolina Georgia Ga. Tech Auburn Wake Forest Alabama Maryland Duke N. Carolina S. Carolina C) The Citadel Virginia Georgia Ga. Tech Auburn Wake Forest Alabama Maryland Duke N. Carolina S. Carolina S. Carolina Georgia Ga. Tech Auburn Wake Forest Duke Maryland ‡Fla. State N. Carolina S. Carolina
O. 15 O. 22 O. 28 N. 12 N. 19 N. 19 N. 26 *First 1961 (S. 23 S. 30 O. 14 O. 21 O. 28 N. 11 N. 25 1962 (S. 22 S. 29 O. 13 O. 27 N. 10 N.	17-19 6-21 20-22 24-0 12-2 14-25 42-14 S. Caroli 5-5, 3-3, 17-21 21-24 27-0 13-17 17-7 14-24 21-6 14-21 35-6 20-0 6-4, 5-1, 9-26 7-0 24-7 16-24 0-16 14-17 17-6 44-3 17-14	W L L L W W L W L W W W W W L L L W W W W W W W L L L L W W W W W L L L L W	HAAAHWAHE AAHAHAAHAHH NAAAHHHHAAH	Virginia Maryland Duke Vanderbilt N. Carolina *S. Carolina Bost. Coll. Furman It Clemson C) Florida Maryland N. Carolina Wake Forest Duke Auburn Tulane S. Carolina Furman N.C. State C) Ga. Tech N.C. State Wake Forest Georgia Duke Auburn N. Carolina Furman N. C. State Vake Forest Georgia Duke Auburn N. Carolina Furman N. Carolina Furman N. Carolina Furman N. Carolina Furman Maryland S. Carolina	S. 28 O. 12 O. 19 O. 26 N. 9 N. 16 N. 23 1969 (S. 27 O. 11 O. 25 N. 1 N. 22 1970 S. 12 S. 26 O. 10 O. 24 O. 31 N. 21 1971	13-31 21-24 10-21 39-22 14-21 24-19 16-0 24-14 3-7 4-6-0,3 21-10 0-51 28-14 13-38 40-0 27-34 15-32 13-27 (3-8, 2-4 24-0 27-17 0-38 7-28 0-44 20-36 10-21 24-11 13-38 7-42 32-38	LLL W W W W LLL II W LLL W LL W LLL W LL W LLL W	AAHHAAAHH TAHAAHHHAAA AHHAAHAHH IN A	Georgia Ga. Tech Auburn Duke Alabama N.C. State Maryland N. Carolina S. Carolina Georgia Ga. Tech Auburn Wake Forest Alabama Maryland Duke N. Carolina S. Carolina C) The Citadel Virginia Georgia Ga. Tech Auburn Wake Forest Alabama Maryland Duke N. Carolina S. Carolina C) The Citadel Virginia Georgia Ga. Tech Auburn Wake Forest Duke Maryland ‡Fla. State N. Carolina S. Carolina
O. 15 O. 22 O. 28 N. 12 N. 19 N. 19 N. 26 *First 1961 (S. 23 O. 14 O. 28 N. 11 N. 25 1962 (S. 29 O. 13 O. 27 N. 10 N. 17 N. 24 1963 (S. 21 S. 28 N. 12 N. 14 N. 15 N. 16 N. 16 N. 16 N. 17 N. 18 N. 19 N.	17-19 6-21 20-22 24-0 12-2 14-25 42-14 S. Caroli 5-5, 3-3, 17-21 21-24 27-0 13-17 17-7 14-24 21-6 14-21 35-6 20-0 6-4, 5-1, 9-26 7-0 24-7 16-24 0-16 14-17 17-6 44-3 17-14 20-17 (5-4-1, 5-1) 14-31 0-27	W L L L W W L W W W W W W L L L W W W W	HAAAHWAHE CAAHAHAAHAHAH NAAAHHHHAAH NAA	Virginia Maryland Duke Vanderbilt N. Carolina *S. Carolina Bost. Coll. Furman at Clemson C) Florida Maryland N. Carolina Wake Forest Duke Auburn Tulane S. Carolina Furman N.C. State C) Ga. Tech N.C. State Wake Forest Georgia Duke Auburn N. Carolina Furman N. Carolina Furman S. Carolina Furman Collina Collin	S. 28 O. 12 O. 19 O. 26 N. 19 N. 23 1969 (S. 20 S. 27 O. 11 O. 25 N. 15 N. 22 1970 S. 12 S. 26 O. 10 O. 27 O. 10 O. 24 O. 31 N. 21	13-31 21-24 10-21 39-22 14-21 24-19 16-0 24-14 3-7 4-6-0,3 21-10 0-51 28-14 13-38 40-0 27-34 15-32 13-27 (3-8, 2-4 24-0 27-17 0-38 7-28 0-44 20-36 10-21 24-11 13-38 7-42 32-38	LLL W W W W W LLLL W LLLL W LANGE W W W W LLLL W LLL W LLLL W LLL W LLLL W LLL W LLLL W LLLL W LLLL W LLLL W LLLL W LLL W LL W LLL W LLL W LLL W LLL W LLL W LL W LL W LLL W LL W	AAHHAAAHH TAHAAHHHAAA AHHAAHAHAHH IN H	Georgia Ga. Tech Auburn Duke Alabama N.C. State Maryland N. Carolina S. Carolina Georgia Ga. Tech Auburn Wake Forest Alabama Maryland Duke N. Carolina S. Carolina C) The Citadel Virginia Georgia Ga. Tech Auburn Wake Forest Alabama Maryland Duke N. Carolina S. Carolina S. Carolina Georgia Ga. Tech Auburn Wake Forest Duke Maryland ‡Fla. State N. Carolina S. Carolina
O. 15 O. 22 O. 28 N. 12 N. 19 N. 19 N. 26 *First 1961 (S. 23 O. 14 O. 28 N. 11 N. 25 1962 (S. 29 O. 13 O. 27 N. 10 N. 17 N. 24 1963 (S. 21 S. 21 S. 21 S. 21 S. 22 S. 29 O. 13 O. 20 S. 21 S. 22 S. 23 S. 24 S. 25 S. 26 S. 27 S. 27 S. 28 S. 29 S. 20 S.	17-19 6-21 20-22 24-0 12-2 14-25 42-14 S. Caroli 5-5, 3-3, 17-21 21-24 27-0 13-17 17-7 14-24 21-6 14-21 35-6 20-0 6-4, 5-1, 9-26 7-0 24-7 16-24 0-16 14-17 17-6 44-3 17-14 20-17 (5-4-1, 5-1) 14-31 0-27 3-7	W L L L W W A W W W W W W L L L W W W W	HAAAHWAHE AAHAHAAHAHH NAAAHHHHAAH INAAH	Virginia Maryland Duke Vanderbilt N. Carolina *S. Carolina Bost. Coll. Furman at Clemson C) Florida Maryland N. Carolina Wake Forest Duke Auburn Tulane S. Carolina Furman N.C. State C) Ga. Tech N.C. State Wake Forest Georgia Duke Auburn N. Carolina Furman N. Carolina Furman Colorate Color	S. 28 O. 12 O. 19 O. 26 N. 16 N. 23 1969 (S. 27 O. 11 O. 25 N. 15 N. 22 1970 S. 19 S. 26 O. 10 O. 24 O. 31 N. 21 N. 21 N. 21 N. 21 N. 21 N. 21 N. 21 N. 21 N. 21 N. 22	13-31 21-24 10-21 39-22 14-21 24-19 16-0 24-14 3-7 4-6-0,3 21-10 0-51 28-14 13-38 40-0 27-34 15-32 13-27 (3-8, 2-4 24-0 27-17 0-38 7-28 0-44 20-36 10-21 24-11 13-38 7-42 32-38 (5-6, 4-2 14-24	LLL W W W W W LLLL W LLL W LL W LLL	AAHHAAAHH TAHAAHHHAAA AHHAAHAHAHH MHHA	Georgia Ga. Tech Auburn Duke Alabama N.C. State Maryland N. Carolina S. Carolina ACC) Virginia Georgia Ga. Tech Auburn Wake Forest Alabama Maryland Duke N. Carolina S. Carolina C) The Citadel Virginia Georgia Ga. Tech Auburn Wake Forest Duke N. Carolina S. Carolina C) Che Citadel Citad
O. 15 O. 22 O. 28 N. 12 N. 19 N. 19 N. 26 *First 1961 (S. 23 O. 14 O. 28 N. 11 N. 25 1962 (S. 29 O. 13 O. 27 N. 10 N. 17 N. 24 1963 (S. 21 S. 28	17-19 6-21 20-22 24-0 12-2 14-25 42-14 S. Caroli 5-5, 3-3, 17-21 21-24 27-0 13-17 17-7 14-24 21-6 14-21 35-6 20-0 6-4, 5-1, 9-26 7-0 24-7 16-24 0-16 14-17 17-6 44-3 17-14 20-17 (5-4-1, 5-1) 14-31 0-27	W L L L W W L W W W W W W L L L W W W W	HAAAHWAHE CAAHAHAAHAHAH NAAAHHHHAAH NAA	Virginia Maryland Duke Vanderbilt N. Carolina *S. Carolina Bost. Coll. Furman at Clemson C) Florida Maryland N. Carolina Wake Forest Duke Auburn Tulane S. Carolina Furman N.C. State C) Ga. Tech N.C. State Wake Forest Georgia Duke Auburn N. Carolina Furman N. Carolina Furman S. Carolina Furman Collina Collin	S. 28 O. 12 O. 29 O. 19 O. 26 N. 16 N. 23 1969 (S. 27 O. 11 O. 25 N. 15 N. 22 1970 S. 19 S. 26 O. 10 O. 24 O. 31 N. 21 N. 21 N	13-31 21-24 10-21 39-22 14-21 24-19 16-0 24-14 3-7 4-6-0,3 21-10 0-51 28-14 13-38 40-0 27-34 15-32 13-27 (3-8, 2-4) 24-0 27-17 0-38 7-28 0-44 20-36 10-21 24-11 13-38 7-42 32-38 (5-6, 4-2) 3-0	LLL W W W W W LLLL W LLL W LLL W W W W	AAHHAAAHH TAHAAHHHAAA AHHAAHAHAHH IN HHAN	Georgia Ga. Tech Auburn Duke Alabama N.C. State Maryland N. Carolina S. Carolina Georgia Ga. Tech Auburn Wake Forest Alabama Maryland Duke N. Carolina S. Carolina C) The Citadel Virginia Georgia Ga. Tech Auburn Wake Forest Alabama Maryland Duke N. Carolina S. Carolina C) The Citadel Compina Co
O. 15 O. 22 O. 18 N. 19 N. 19 N. 19 N. 19 N. 19 N. 19 N. 19 N. 19 N. 19 N. 11 N. 25 N. 11 N. 25 N. 11 N. 25 N. 11 N. 25 N. 12 N. 13 N. 14 N. 15 N. 16 N. 17 N. 18 N. 19 N. 19	17-19 6-21 20-22 24-0 12-2 14-25 42-14 S. Caroli 5-5, 3-3, 17-21 21-24 27-0 13-17 17-7 14-24 21-6 14-21 35-6 20-0 6-4, 5-1, 9-26 7-0 24-7 16-24 0-16 14-17 17-6 44-3 17-14 20-17 (5-4-1, 5-1) 17-7 30-35 35-0	W L L L W W W W W W W W W W W W W W W W	HAAAHWAHE CAAHAHAHH AAAHHHHAAH IAAHHAA	Virginia Maryland Duke Vanderbilt N. Carolina *S. Carolina Bost. Coll. Furman at Clemson C) Florida Maryland N. Carolina Wake Forest Duke Auburn Tulane S. Carolina Furman N.C. State Co) Ga. Tech N.C. State Wake Forest Georgia Duke Auburn N. Carolina Furman Co) Co Oklahoma Ga. Tech N.C. State Georgia Duke Virginia	S. 28 O. 12 O. 19 O. 26 N. 16 N. 23 1969 (S. 27 O. 11 O. 25 N. 15 N. 22 1970 S. 19 S. 26 O. 10 O. 24 O. 31 N. 21 N. 21 N. 21 N. 21 N. 21 N. 21 N. 21 N. 21 N. 21 N. 22	13-31 21-24 10-21 39-22 14-21 24-19 16-0 24-14 3-7 4-6-0,3 21-10 0-51 28-14 13-38 40-0 27-34 15-32 13-27 (3-8, 2-4 24-0 27-17 0-38 7-28 0-44 20-36 10-21 24-11 13-38 7-42 32-38 (5-6, 4-2 32-38	LLL W W W W W LLL LLL W LLL W W W W W W	AAHHAAAHH TAHAAHHHAAA AHHAAHAHAHH MHHANN	Georgia Ga. Tech Auburn Duke Alabama N.C. State Maryland N. Carolina S. Carolina Georgia Ga. Tech Auburn Wake Forest Alabama Maryland Duke N. Carolina S. Carolina C) The Citadel Virginia Georgia Ga. Tech Auburn Wake Forest Duke N. Carolina S. Carolina C) The Citadel Co Citadel Co Co Carolina Co
O. 15 O. 22 O. 28 N. 12 N. 19 N. 19 N. 19 N. 19 N. 19 N. 19 N. 19 N. 11 N. 25 N. 11 N. 25 N. 11 N. 25 N. 10 N. 11 N. 25 N. 10 N. 11 N. 25 N. 10 N. 10	17-19 6-21 20-22 24-0 12-2 14-25 42-14 S. Caroli 5-5, 3-3, 17-21 21-24 27-0 13-17 17-7 14-24 21-6 14-21 35-6 20-0 6-4, 5-1, 9-26 7-0 24-7 16-24 0-16 14-17 17-6 44-3 17-14 20-17 (5-4-1, 5-1) 17-7 30-35 36-0 36-0	W L L L W W A W W W W W W W W W W W W W	HAAAHSAHE AAHAHAAHAHH NAAAHHHHAAH NAAHHAAH	Virginia Maryland Duke Vanderbilt N. Carolina *S. Carolina Bost. Coll. Furman It Clemson Plorida Maryland N. Carolina Wake Forest Duke Auburn Tulane S. Carolina Furman N.C. State CC) Ga. Tech N.C. State Wake Forest Georgia Duke Auburn N. Carolina Furman N. Carolina Furman Carolina Furman N. Carolina Furman Collina Furman Maryland S. Carolina Furman Maryland S. Carolina Collina	S. 28 O. 12 O. 26 N. 9 N. 16 N. 23 1969 (S. 27 O. 11 O. 25 N. 15 N. 22 1970 S. 19 S. 26 O. 10 O. 24 O. 17 O. 24 O. 27 N. 14 N. 21 N.	13-31 21-24 10-21 39-22 14-21 24-19 16-0 24-14 3-7 4-6-0,3 21-10 0-51 28-14 13-38 40-0 27-34 15-32 13-27 (3-8,2-4 24-0 27-17 0-38 7-28 0-44 20-36 10-21 13-38 7-42 32-38 (5-6,4-2 13-35 10-9	LLL	AAHHAAAHH TAHAAHHHAAA AHHAAHAHAAHH MHHAZZAH	Georgia Ga. Tech Auburn Duke Alabama N.C. State Maryland N. Carolina S. Carolina Georgia Ga. Tech Auburn Wake Forest Alabama Maryland Duke N. Carolina S. Carolina C) The Citadel Virginia Georgia Ga. Tech Auburn Wake Forest Duke N. Carolina S. Carolina C) The Citadel Virginia Georgia Ga. Tech Auburn Wake Forest Duke Maryland ‡Fla. State N. Carolina S. Carolina S. Carolina CC) Kentucky Georgia Ga. Tech Duke Virginia Auburn Wake Forest Virginia Auburn Wake Forest
O 22 O 15 O 28 N 12 N 26 N 12 N 26 N 12 N 26 N 12 N 26 N 14 O 28 N 11 N 25 N 19 62 (S 29 O 13 O 27 N 17 N 24 N 19 63 (S 29 O 13 O 27 N 17 N 24 N 19 63 (S 29 O 12 O 27 N 19 O 19	17-19 6-21 20-22 24-0 12-2 14-25 42-14 S. Caroli 5-5, 3-3, 17-21 21-24 27-0 13-17 17-7 14-24 21-6 14-21 35-6 20-0 6-4, 5-1, 9-26 7-0 24-7 16-24 0-16 14-17 17-6 44-3 17-14 20-17 (5-4-1, 5-1) 17-7 30-35 35-0	W L L L W W D A W W W W W W W W W W W W W W W W	HAAAHSAHE AAHAHAAHAHH NAAAHHHHAAH NAAHHAAHA	Virginia Maryland Duke Vanderbilt N. Carolina *S. Carolina Bost. Coll. Furman It Clemson C) Florida Maryland N. Carolina Wake Forest Duke Auburn Tulane S. Carolina Furman N.C. State Wake Forest Georgia Duke Auburn N. Carolina Furman N. Carolina Furman N. Carolina Furman Collina Colli	S. 28 O. 12 O. 26 N. 19 O. 26 N. 16 N. 23 1969 (S. 27 O. 11 O. 25 N. 10 O. 25 N. 10 O. 25 N. 10 O. 25 N. 22 1970 S. 19 O. 24 O. 17 O. 24 O. 27 N. 21 N. 21 N	13-31 21-24 10-21 39-22 14-21 24-19 16-0 24-14 3-7 4-6-0,3 21-10 0-51 28-14 13-38 40-0 27-34 15-32 13-27 (3-8, 2-4 24-0 27-17 0-38 7-28 0-44 20-36 10-21 13-38 7-42 32-38 (5-6, 4-2 13-35 10-9 13-26	LLL W W W W W W LLLL W LLL W LLL W	AAHHAAAHH TAHAAHHHAAA AHHAAHAHAAHH MHHAZZAHA	Georgia Ga. Tech Auburn Duke Alabama N.C. State Maryland N. Carolina S. Carolina S. Carolina Georgia Ga. Tech Auburn Wake Forest Alabama Maryland Duke N. Carolina S. Carolina C) The Citadel Virginia Georgia Ga. Tech Auburn Wake Forest Duke N. Carolina S. Carolina S. Carolina C) Kentucky Georgia Ga. Tech Auburn Wake Forest Duke Maryland ‡Fla. State N. Carolina S. Carolina C) Kentucky Georgia Ga. Tech Duke Virginia Auburn Wake Forest N. Carolina S. Carolina
O 28 N 12 N 26 N 19 N 26 N 19 N 27 N 19 N 27 N 19 N 28 N 11 N 25 N 19 N 25 N 19 N 25 N 19 N 25 N 19 N 27 N 19 N 24 N 24 N 25 N 26 N 19 N 26 N 16 N 28 N 16 N 28 N 16 N 28	17-19 6-21 20-22 24-0 12-2 14-25 42-14 S. Caroli 5-5, 3-3, 17-21 21-24 27-0 13-17 17-7 14-24 21-6 14-21 35-6 20-0 6-4, 5-1, 9-26 7-0 24-7 16-17 17-6 44-3 17-14 20-17 (5-4-1, 5-1) 17-17 17-2 17-3 17-7 17-7 17-7 17-6 14-3 17-17 17	W L L L W W D A W W W W W W W W W W W W W W W W	HAAAHSAHE AAHAHAAHAHH LAAAHHHHAAH LAAHAHAHAHAHAHA	Virginia Maryland Duke Vanderbilt N. Carolina *S. Carolina Bost. Coll. Furman It Clemson Plorida Maryland N. Carolina Wake Forest Duke Auburn Tulane S. Carolina Furman N.C. State CC) Ga. Tech N.C. State Wake Forest Georgia Duke Auburn N. Carolina Furman N. Carolina Furman Carolina Furman N. Carolina Furman Collina Furman Maryland S. Carolina Furman Maryland S. Carolina Collina	S. 28 O. 12 O. 26 N. 9 N. 16 N. 23 1969 (S. 27 O. 11 O. 25 N. 15 N. 22 1970 S. 19 S. 26 O. 10 O. 24 O. 17 O. 24 O. 27 N. 14 N. 21 N.	13-31 21-24 10-21 39-22 14-21 24-19 16-0 24-14 3-7 4-6-0,3 21-10 0-51 28-14 13-38 40-0 27-34 15-32 13-27 (3-8, 2-4) 24-11 13-38 7-28 0-44 20-36 10-13 0-28 14-24 3-0 32-15 13-26 20-14	LLL	AAHHAAAHH TAHAAHHHAAA AHHAAHAHAAHH MHHAZZAH	Georgia Ga. Tech Auburn Duke Alabama N.C. State Maryland N. Carolina S. Carolina Georgia Ga. Tech Auburn Wake Forest Alabama Maryland Duke N. Carolina S. Carolina C) The Citadel Virginia Georgia Ga. Tech Auburn Wake Forest Duke N. Carolina S. Carolina C) The Citadel Virginia Georgia Ga. Tech Auburn Wake Forest Duke Maryland ‡Fla. State N. Carolina S. Carolina S. Carolina CC) Kentucky Georgia Ga. Tech Duke Virginia Auburn Wake Forest Virginia Auburn Wake Forest

N1 at Oyster Bowl in Norfolk, VA

1972 (4-7, 2-5, 5th in ACC)

S. 23 10-29

S.30 3-52

N2 at Tobacco Bowl in Richmond, VA

S. 9 13-0 W H The Citadel

L A ‡Rice

L A Oklahoma

st			
l)			
st			
1			
st			
1			
ı			
st			
.51			
1			
ì			
est			
a			
a			
a			
a			
a			
a a			
a a			
a a			
est			
est a a			
est a a			
est est			
est est ea a			
est est est			
est est ea a			
est est ea a			

O. 21 O. 28 N. 4 N. 11 N. 18 N. 25	6-31	W W L L	HAHAAH	Wake Forest N. Carolina Maryland N.C. State S. Carolina
S. 8 S. 22 S. 29	21-29 15-30 32-27 24-8 6-29 35-8 37-29	3rd ii W L L W W L W W L	ACHAAHHAHA	C) The Citadel Georgia Ga. Tech Texas A&M Virginia Duke N.C. State Wake Forest N. Carolina Maryland S. Carolina
S. 14 S. 21 S. 28 O. 5 O. 12 O. 19 O. 26 N. 2	21-17 28-24 0-41 17-13 28-29	, 2T in	ACAAHHAHAHHH	Texas A&M ‡N.C. State Ga. Tech Georgia Maryland Duke Tennessee Wake Forest N. Carolina Virginia S. Carolina
S 13 S 20 S 27 O 4 O 11 O 18 O 25 N 1	7-35 16-14 21-25 7-45 7-43 38-35 20-22	, 5th in	HAAAHAHAA	Tulane ‡Alabama Ga. Tech Georgia Wake Forest Duke N.C. State Fla. State N. Carolina Maryland S. Carolina
S. 11 S. 18 S. 25 O. 2 O. 9 O. 16 O. 23 O. 30 N. 6 N. 13	24-24 19-21 14-20 18-18 21-38 15-12 23-27	-4-1, 7 W L T L T W L W	thir	The Citadel Georgia ‡Ga. Tech Tennessee Wake Forest Duke N.C. State ‡Fla. State N. Carolina Maryland S. Carolina
S. 10 S. 17 S. 24 O. 1 O. 8 O. 15 O. 22 O. 29 N. 5 N. 12 N. 19 D. 30	31-14 31-13 31-0 17-13 7-3 26-0 13-13 17-21 31-27 3-34	L W W W W W T L W L	HAAAHAHAHA1	Maryland Georgia Ga. Tech Va. Tech Virginia Duke N.C. State Wake Forest N. Carolina Notre Dame S. Carolina
A				

O. 7 9-31 L A Ga. Tech

O.14 0-7 L H Duke

O.21 37-21 W H Virginia


0.20	0-12	_		acuigia
S. 29	31-0	W.	Н	Villanova
0. 7	38-7	W	Н	Va. Tech
0.14		W	Α	Virginia
		W		Duke
0.21			Н	
	33-10	W	A	N.C. State
N. 4	51-6	W	Α	Wake Forest
N. 11	13-9	W	Н	N. Carolina
N. 18	28-24	W	Α	Maryland
N. 25	41-23	W	Н	S. Carolina
	17-15	W	N1	‡Ohio State
				100 C
				sonville, FL
Clem	son's 10	oth w	ın ın	Death Valley
1979 (8-4, 4-2	, 2T in	AC	C)
S. 8	21-0	W	Н	Furman
S. 15	0-19	L	H	Maryland
S. 22	12-7	W	H*	Georgia
0. 6		W	Н	Virginia
0.13		W	A	Va. Tech
0.20		W	Α	Duke
0.27	13-16	L	Н	N.C. State
N. 3	31-0	W	Н	Wake Forest
N 10	19-10	W	Α	N. Carolina
	16-10			Notre Dame
			1740	S. Carolina
	9-13			The state of the s
	18-24		N1	
N1 at	Peach B	Bowl a	t Atla	inta, GA
*Clem	son's 4	00th v	ictor	y
1980	(6-5, 2-4	AT in	AC	C)
	The State of the S	WAY A TRANSPORT	15 17	
S. 13		W	Н	Rice
S. 20	16-20	L	Α	Georgia
S. 27	17-10	W	Н	W. Carolina
0.4	13-10	W	Н	Va. Tech
0.11	27-24	W	Α	Virginia
	17-34		Н	Duke
0.25				N.C. State
N. 1		W	Α	*Wake Forest
N. 8	19-24	L	Н	N. Carolina
N. 15	7-34	L	Α	Maryland
N 22	27-6	W	H	S. Carolina
	son's 1			
101	120211 2 1	OUTT	100	
1981	(12-0, N	lation	al Cl	hamps
	CC Cha			idinpo,
S. 5		W	Н	Wofford
		W	A	‡Tulane
	13-5			
	13-3	W	Н	Georgia
0. 3	21-3	W	A	Kentucky
0.10	27-0	W	H	Virginia
0.17	38-10	W	Α	Duke
0.24		W	Н	N.C. State
0.31			Н	Wake Forest
N. 7	10-8	W	Α	North Carolina
N. 14	21-7	W	H	Maryland
N. 21	29-13	W	Α	South Carolina
J. 1	22-15		N1	
				iami, FL
IVI al	Orange	, DOWI	ativi	idili, i L
1982	(9-1-1	6-0 A	CC	Champs)
	7-13		. A	and the second second
	17-17			
				W. Carolina
0. 2	24-6	W	Н	Kentucky

1978 (11-1, 6-0, ACC Champs)

S. 23 0-12 L A Georgia

S. 16 58-3 W H *The Citadel





All-American William Perry



Day

S. 26 0-9

0. 3 7-14

‡denotes night game

1964 (3-7, 2-4, 7th in ACC)

Furman

L A N.C. State

L A Ga Tech

Staff Telephone Numbers

(Athletic Switchboard: 803-656-2101)

	Office	Home		
Earl Ambrose, Assistant to the			Kim Kelly-Bishop, Publicity 656-2114	
Athletic Director 6		x639-6798	Chuck Kriese, Head Tennis 656-2114	654-1044
Bob Boettner, Head Swimming 6		654-6103	Woody McCorvey, Football656-2252	654-4887
Tim Bourret, Publicity 6		654-2447	Bill McLellan Athletic Director	TBA
Bob Bradley, Head Publicity 6	56-2114	654-5419	Stan Narewski 656-2101	w646-3527
Rick Brewer, Asst. Ticket Mgr6		654-1062	Larry Penley656-2101	834-9482
Clint Bryant, Basketball 6		w646-9888	Dwight Rainey, Asst. A.D.,	654-5718
Dave "Soupy" Campbell, Basketball 6	56-2101	TBA	Non-revenue Sports 656-2101	054 000-
Sam Colson, Strength Training 6	56-2101	654-5987	Chuck Reedy, Football656-2101	654-6867
Allison Dalton, Asst. A.D., Marketing 6	56-2114	z878-4139	Bobby Robinson, Director of	y882-6358
Don Denning, Football6	56-2101	y882-5643	Athletic Programs656-2218	CE4 4400
Bobby Douglas, Equipment Mgr6	56-2127	654-1901	B.J. Skelton, Faculty Chairman656-2282	654-4426
Jerry Faulkner, Basketball 6	56-2101	654-1223	Nelson Stokley, Football656-2101	654-2117
Danny Ford, Head Football 6	56-2101		Larry Sutton, Asst. Trainer 656-2113	654-4845
Bill Foster, Head Basketball 6	56-2101		Walker Swain, Baseball656-2101	x639-6053
Martha Garrison, Receptionist 6	56-2101	654-3233	Henry "Turtle" Thomas, Baseball 656-2101	V882 6205
Len Gough, Asst. IPTAY Director 6	56-2127	y882-7003	Annie Tribble Women's Destatt II	y882-6205 w646-9572
Tom Harper, Football 6:	56-2101	654-4777	Joe Turner, IPTAY Dir656-2115	654-2822
Bert Henderson, Asst. Trainer 6		y882-7003	Larry Van Der Hayden, Football656-2101	654-5031
Les Herrin, Football 65	56-2101	y882-7464	Don Wade, Admin. Asst656-2101	654-6484
Van Hilderbrand, Ticket Mgr 65		654-1391	Pam Watkins, Women's Athletics656-2212	654-6478
Lawson Holland, Football 65	56-2101	656-2136	Margie Wessel, Head Volleyball656-2101	654-4136
Fred Hoover, Asst. A.D.,			Joann West, Assoc. Ticket Mgr656-2118	654-5478
Training & Equip 65	56-2113	654-5271	Tommy West, Football 656-2101	654-9200
Frank Howard, Legend65		654-2646	Joe White, Academic Counselor 656-2128	654-2518
Jimmy Howell, Women's Basketball 65		y882-0380	Rick Whitt, Football 656-2101	654-1724
I.M. Ibrahim, Head Soccer 65		654-1719	Bill Wilhelm, Head Baseball 656-3396	654-5801
Andy Johnston, Head Women's Tennis 65		654-5784		33 . 3301
Les Jones, Director of Facilities 65	56-2101	x639-6490	w-Pendleton exchange; x-Central exchange; y-Seneca exchange; z-Pickens exchange	

Clemson Press-Radio-Television Outlets

Greenville

Mr. Dan Foster, Columnist The Greenville News (AM) Greenville, S.C. 29602

Mr. Chris Smith The Greenville News (AM)

Greenville, S.C. 29602

Mr. Roger Berry, Exec. Sports Producer WFBC-TV, Box 788

Greenville, S.C. 29602

Mr. Abe Hardesty, Sports Editor The Greenville Piedmont (PM) Greenville, S.C. 29602

Mr. Jim Phillips, Sports Director WFBC Radio, Box 1330 Greenville, S.C. 29602

Mr. Bob Juback, WGVL Radio Greenville, S.C. 29610

Anderson

Mr. Randy Coleman, Sports The Anderson Independent (AM) Anderson, S.C. 29621 Mr. Dan Cooley, Sports Director WANS Radio, Anderson, S.C. 29621

Spartanburg

Mr. Luther Gaillard, Sports Editor The Spartanburg Herald (AM) Spartanburg, S.C. 29301 Mr. Stan Olenik, Sports Director WSPA-TV, Box 1717 Spartanburg, S.C. 29304 Mr. Phil Kornblut, Sports Director WSPA Radio Spartanburg, S.C. 29301 Mr. Gary Sparger, Sports WORD Radio

Spartanburg, SC 29304

Columbia

Mr. Herman Helms, Sports Editor The Columbia State (AM) Columbia, S.C. 29202

Mr. Doug Nye, Sports Editor The Columbia Record (PM) Columbia, S.C. 29202

Mr. Joe Daggett, Sports Director WIS-TV, Box 367

Columbia, S.C. 29201 Sports Director

WIS-Radio, Box 21567 Columbia, S.C. 29221

Mr. Dave Tomlin

The Associated Press Box 1435, Columbia, S.C. 29202

Mr. Steve Hagey United Press International Box 11298, Columbia, S.C. 29211

Mr. Gene Upright, Sports Director WLTX-TV, Drawer M Columbia, S.C. 29250

Mr. Mark Wade, Sports Director WOLO-TV, Box 4217 Columbia, S.C. 29204

Mr. Don Williams South Carolina Network 1825 St. Julian Place Columbia, S.C. 29204

Charleston

Mr. James Beck, Sports Editor The News & Courier (AM) Charleston, S.C. 29402 Sports Desk The Charleston Evening Post (PM) Charleston, S.C. 29402

Sports Director WCBD-TV, Box 879 Charleston, S.C. 29402 Mr. Warren Peper, Sports Director WCSC-TV, Box 186 Charleston, S.C. 29402

Clemson

Sports Desk, The Messenger Clemson, S.C. 29633

Sports Editor, The Tiger Box 2097, Univ. Station Clemson, S.C. 29632

Ms. Betty Black P.O. Box 1560, WCCP Radio Clemson, S.C. 29631

WSBF Sports Box 2156, Univ. Station Clemson, S.C. 29632

Mr. Bob Bradley Sports Information Director Box 632, Clemson, S.C. 29633

Mr. Phil Batson Orange and White Box 828, Clemson, S.C. 29633

Kerry Capps Orange and White Box 828, Clemson, S.C. 29633

In State

Mr. Greg Pitts, Sports Editor The Aiken Standard Aiken, S.C. 29801

Mr. Joe Burgess, Sports Director **WELP Radio** Easley, S.C. 29640

Mr. Billy Gilbert, Sports Editor The Florence Morning News (AM) Florence, S.C. 29501

Mr. Steve Sealy, Sports Editor The Greenwood Index Journal (PM) Greenwood, S.C. 29646

Mr. Willie Binette, Sports Editor The Myrtle Beach Sun News (AM) Myrtle Beach, S.C. 29577

Mr. Bob Stuart, Sports Editor The Orangeburg Times & Democrat (AM) Orangeburg, S.C. 29115

Mr. Buddy McCarter, Sports Editor The Rock Hill Evening Herald (PM) Rock Hill, S.C. 29730

Mr. Robbie Evans, Sports Editor The Sumter Daily Item (PM) Sumter, S.C. 29150

Out of State

Mr. Alan Mason, Sports Director WLOS-TV, Box 2150 Asheville, N.C. 28802

Mr. Tom McCollister, College Sports Ed. The Atlanta Constitution (AM) Atlanta, GA 30303

Mr. David Davidson, College Sports Editor The Atlanta Constitution (PM) Atlanta, GA 30303

Mr. Al Ludwick, Sports Editor The Augusta Chronical (AM) Augusta, GA 30903

Mr. Bob Heller, Sports Editor The Charlotte Observer (AM) Charlotte, N.C. 28232

Mr. Ronald Green, Sports Editor The Charlotte News (PM) Charlotte, N.C. 28265

Mr. Paul Cameron, Sports Director WBTV, 1 Julian Price Place Charlotte, N.C. 28208

Mr. Harold Johnson, Sports Director WSOC-TV, Charlotte, N.C. 28234

