Lehigh Valley Health Network LVHN Scholarly Works

Research Scholars Poster Presentation

A Year in Review: A Retrospective Analysis of Tracheotomies and Adenotonsillectomies

Daniel Weaver Lehigh University, Daniel.Weaver@lvhn.org

Sarah Azari Lehigh Valley Health Network, Sarah.Azari@lvhn.org

Debra M. Trexler RN Lehigh Valley Health Network

Sri Kiran Chennupati MD Lehigh Valley Health Network, sri_k.chennupati@lvhn.org

Follow this and additional works at: https://scholarlyworks.lvhn.org/research-scholars-posters

Published In/Presented At

Weaver, D., Hoover, T., Azari, S., Trexler, D., Chennupati, S., (2017, July, 31) *A Year in Review: A Retrospective Analysis of Tracheotomies and Adenotonsillectomies.* Poster presented at LVHN Research Scholar Program Poster Session, Lehigh Valley Health Network, Allentown, PA.

This Poster is brought to you for free and open access by LVHN Scholarly Works. It has been accepted for inclusion in LVHN Scholarly Works by an authorized administrator. For more information, please contact LibraryServices@lvhn.org.

A Year in Review: A Retrospective Analysis of Tracheotomies and Adenotonsillectomies Daniel Weaver, Travis Hoover, Sarah Azari, Debra Trexler RN, Sri Kiran Chennupati, MD, FAAP

Department of Pediatric Surgical Specialties Lehigh Valley Health Network, Allentown, Pennsylvania

BACKGROUND / INTRODUCTION

- Each year, over 100,000 tracheotomy procedures are performed and 38.8 percent of cases involving children under the age of 18 experience some sort of complication resulting from the procedure^{1,2}
- In children under the age of fifteen, 530,000 tonsillectomies with or without adenoidectomies are performed each year³
- With a success rate of 79 percent, tonsillectomies are used for the treatment of sleep apnea due to obstructive breathing patterns during sleep⁴

Purpose: Our goal is to determine the complications and outcomes associated with adenotonsillectomy and tracheotomy procedures to provide safer clinical outcomes as well as transparency for the expectations of patients and their families

METHODS

Created protocol and code book for both adenotonsillectomies and tracheotomies

Submitted for electronic Institutional Review Board approval for a quality improvement project

Retrospective chart review of 103 adenotonsillectomy patients using EPIC database

Review of tracheotomy patient reports tracked by the National Surgical Quality Improvement Program (NSQIP)

Analysis of 30 day outcomes including complication rates, efficacy, and risk factors associated with higher complication rates

References

1. Yu, M. (2010). Tracheostomy patients on the ward: multiple benefits from a multidisciplinary team? Critical Care, 14(109). doi:10.1186/cc8218 2. Watters, K, O'Neill, M, Zhu, H, Graham, RJ, Hall, M, Berry, J (2017) Two-year mortality, complications, and healthcare use in children with medicaid following tracheostomy. Laryngoscope, 126(11), 2611-2617. doi: 10.1002/lary.25972. 3. Reginald F. Baugh, MD, Sanford M.Archer, MD, Ron B. Mitchell, MD, Richard M. Rosenfeld, MD, MPH, Raouf Amin, MD, Iames J. Burns, MD... Milesh M. Patel, MS (2011). Clinical Practice Guideline: Tonsillectomy in Children. Sage Journals Vol 144, Issue 1, pp. S1 - S30. 4. Yoon PJ, Scholes MA, Friedman NR. Ear, Nose, & Throat. In: Hay WW, Jr., Levin MJ, Deterding RR, Abzug MJ et al.eds. CURRENT Diagnosis & Treatment Pediatrics, 23e. New York, NY: McGraw-Hill. 5. Mahida JB, Asti L, Boss EF, Shah RK, Deans KJ, Minneci PC, Jatana KR. Tracheostomy Placement in Children Younger Than 2 Years30-Day Outcomes Using the National Surgical Quality Improvement Program Pediatric. JAMA Otolaryngolgy Head Neck Surg. 2016;142(3):241-246.

doi:10.1001/jamaoto.2015.3302 6. Francis, D. O., Fonnesbeck, C., Sathe, N., Mcpheeters, M., Krishnaswami, S., & Chinnadurai, S. (2017). Postoperative Bleeding and Associated Utilization following Tonsillectomy in Children: A Systematic Review and Meta-analysis. Otolaryngology-Head and Neck Surgery, 156(3), 442-455. doi:10.1177/0194599816683915

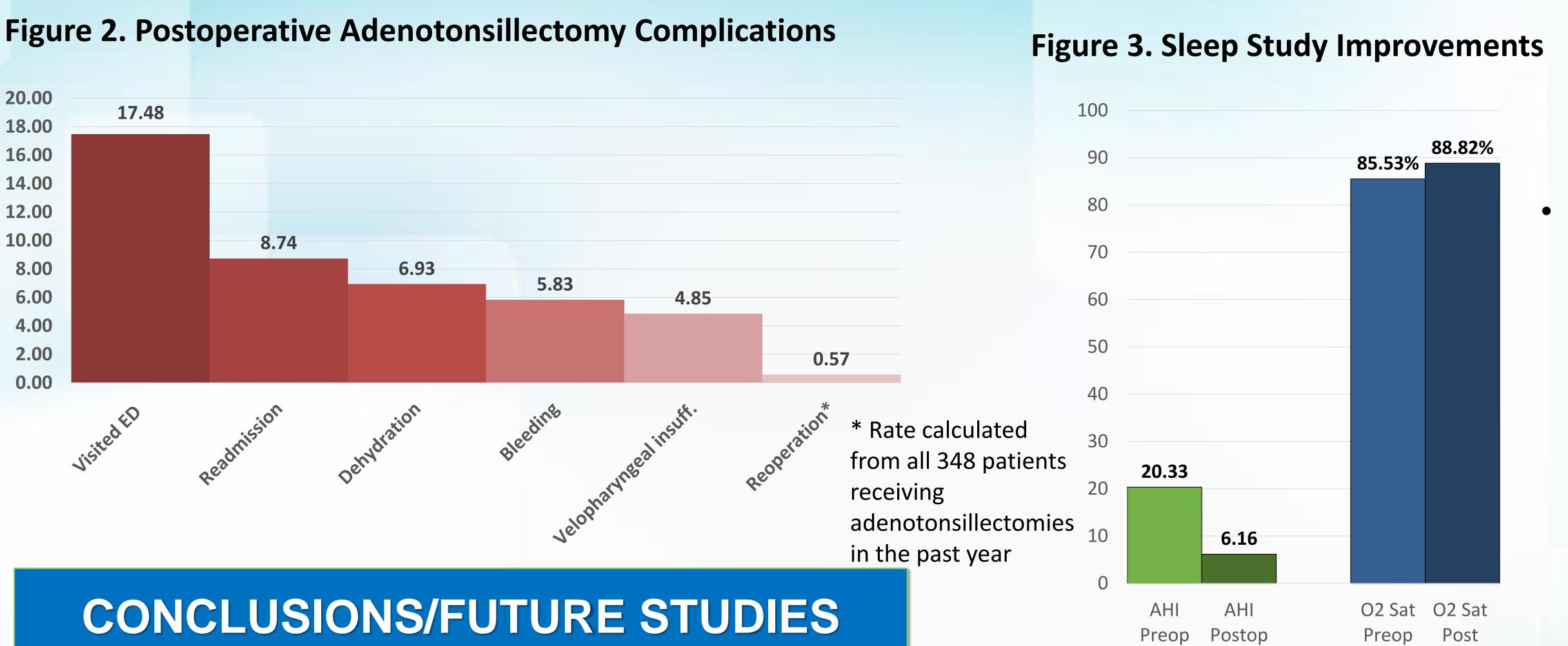


Table 1. Risk Factors Rates for Tracheotomy Complications

Risk Factors

Prematurity (birth < 37 weeks gestation) Pulmonary risk factors Gastrointestinal disease Cardiac Major Minor

Figure 2. Postoperative Adenotonsillectomy Complications

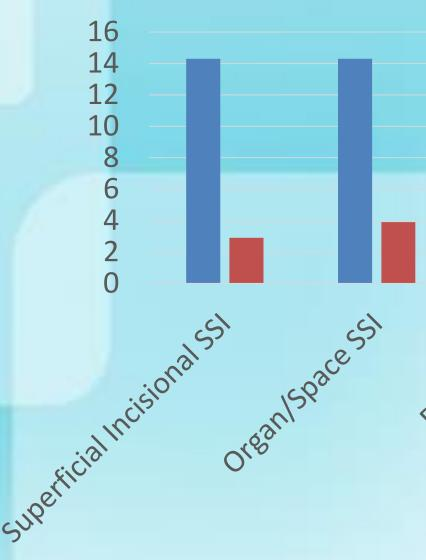


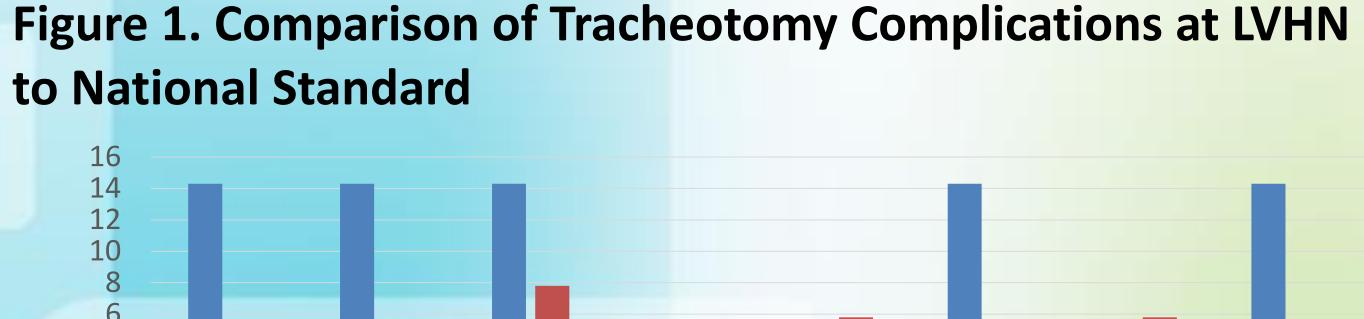
- Although the complications from tracheotomies appear much higher at LVHN compared to the national standard, our study is limited by the small amount of tracheotomies performed at LVHN
- Pulmonary risk factors, prematurity, and cardiac risk factors were indicative of higher complication rates and longer hospital stays among patients with tracheotomies
- Despite high rates of readmission and ED visits, patients receiving adenotonsillectomies only required reoperation in less than 1% of cases compared to the national average of 4%⁶
- Further review will provide a better statistical representation surgical outcomes
- To decrease the amount of postoperative complications, future studies regarding the implementation of different or additional medication may be conducted

RESULTS

LVHN Data N (%)	National Data ⁵ N (%)
5 (71.4)	112 (54.4)
7 (100.0)	203 (98.5)
5 (71.4)	109 (52.9)
2 (28.6)	52 (25.2)
1 (14.3)	76 (36.9)

to National Standard





LVHN Data National Data

 Patients diagnosed with obstructive sleep apnea had an average decrease of Apnea-Hypopnea events of 58.7% and an average increase of oxygensaturation of 3.3%

© 2017 Lehigh Valley Health Network

610-402-CARE LVHN.org

