#### Lehigh Valley Health Network LVHN Scholarly Works

Department of Surgery

# Results from Application to an Absorbable Synthetic Membrane to Superficial and Deep Second Degree Wounds.

Sigrid A. Blome-Eberwein MD Lehigh Valley Health Network, sigri.blome-eberwein@lvhn.org

Patrick Pagella MSN, ARNP, BSN, RN Lehigh Valley Health Network, Patrick.Pagella@lvhn.org

Deborah Boorse RN, CNP Lehigh Valley Health Network, Deborah.Boorse@lvhn.org

Hamed Amani MD Lehigh Valley Health Network, Hamed.Amani@lvhn.org

Follow this and additional works at: https://scholarlyworks.lvhn.org/surgery Part of the <u>Other Medical Specialties Commons</u>, and the <u>Surgery Commons</u>

#### Published In/Presented At

Blome-Eberwein, S. A., Pagella, P. Boorse, D. Amani, H. (2017, September 2-10). *Results from Application to an Absorbable Synthetic Membrane to Superficial and Deep Second Degree Wounds*. Poster Presented at: The EBA European Burns conference. Barcelona, Spain.

This Poster is brought to you for free and open access by LVHN Scholarly Works. It has been accepted for inclusion in LVHN Scholarly Works by an authorized administrator. For more information, please contact LibraryServices@lvhn.org.

# Results from Application to an Absorbable Synthetic Membrane to Superficial and Deep Second Degree Wounds

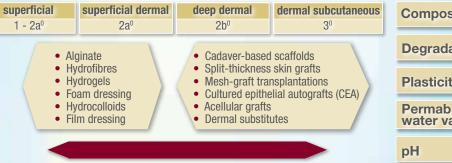
Sigrid Blome Eberwein MD, Patrick Pagella, RN, CNP, Deborah Boorse, RN, CNP, Hamed Amani MD Lehigh Valley Health Network, Allentown, PA

### **OBJECTIVES**

- Understand different treatment options for second degree burns
- Compare outcomes after different treatments for second degree burns
- Discuss outcome measures for second degree burns
- Evaluate cost of different treatment options for second degree burns

# **ABSORBABLE SYNTHETIC MEMBRANE**

#### **Positioning in the Treatment of Wounds**



position	main constituent: Polylactic acid
radation	4 weeks (hydrolytically)
ticity	>200% elongation at break
nability to er vapor	40 - 70 ml/m2 (hour approx. 1.000 - 1.700 per day

5.5 (initial) => 4.0 in vitro

**Properties** 

# **STUDY DESIGN**

- Retrospective chart review
- 2nd degree wounds (2A and 2B)
- Patient received wound debridement under sedation/anesthesia and absorbable synthetic lactic acid based membrane was placed (= standard care)
- Study period: 9/1/2013 9/30/2014
- IRB approval was obtained

### **OUTCOME PARAMETERS**

- Demographics
- Size of burn
- Time to healing
- Pain (average)
  Failure (required removal/grafting)
  - Hypertrophic scarring

### PROCEDURE

- Dermabrasion (in OR) or rough deridement (under sedation) of wound
- Rince with sterile saline
- Dab dry
- Apply (absorbable lactic acid) membrane
- Cover with bridal veil (Dermanet<sup>®</sup>, N-terface<sup>®</sup>...)

Infection

- Cover with absorbent gauze
- Cover with Ace<sup>®</sup> bandage or Coban<sup>®</sup> or surgical netting
- Change outer dressing every 1-4 days down to bridal veil

### **RESULTS**

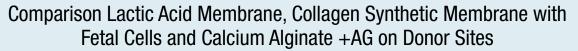
- Demographics
- 85 patients, 238 applications, for burns Average age 20 years (9 weeks to 73 years)
- 34 female/51 male
- 39 pediatric

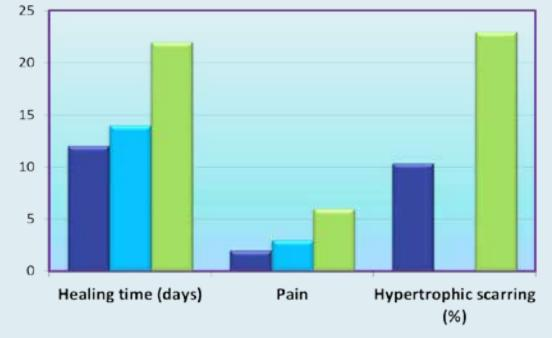
- Average burn size 9.5 %TBSA (1-33)
- Placed in OR/BC 79/6

Results		
Average time to healing	12.05 days	
Average pain level throughout	2/10	
Area of Infection	3/85 = 3.5%	
Area of progression to FT	7/85 = 8.2%	
Hypertrophic scarring (27 had no later follow up pictures available, so could be as low as 5%)	6/58 = 10.43%	

### **Comparison to Other Skin Substitutes**

Results Retrospective/prospective Comparison Collagen Membrane with Fetal Cells vs. Ointment Treatment for Second Degree Burns (partially previously not published)





Lactic Acid membrane Calcium Alginate + AG Collagen synthetic with fetal keratinocytes

#### CASE STUDY 9 week old with 26% TBSA

#### Remove when healed



Membrane applied 5 hours after burn after dermabrasion



Staph aureus pneumonia Extubation day 7 Discharge home day 13



Cost Analysis		
1 sheet of collagen membrane with fetal cells	approx. 900\$	
1 sheet of lactic acid membrane	approx. 300\$	
1 sheet calcium alginate + AG 8x12"	28\$	
1 tube of collagenase ointment 90 gm	approx. 600\$	
1 tube of antibiotic ointment 30 gm	approx. 10\$	
Vaseline gauze 1 sheet 3x18"	2,80\$	
Collagen Membrane With Cells Cost 3% TBSA		
Collagen Membrane With Cells Cos	t 3% TBSA	
Collagen Membrane With Cells Cost Sedation Debridement	t 3% TBSA 2500\$	
Sedation Debridement	2500\$	
Sedation Debridement Membrane	2500\$ 900\$	
Sedation Debridement Membrane Silver and gauze outer dressing	2500\$ 900\$ 60\$	
Sedation Debridement Membrane Silver and gauze outer dressing Change outer dressing every 3 days x5	2500\$ 900\$ 60\$ 300\$	

Ointment Dressings 3% TBSA Cost		
Sedation Debridement	2500\$	
Ointment (3 days per tube)	50\$ /3000\$	
Vaseline and gauze outer dressing	20\$	
Change outer dressing every day x15	300\$	
Nursing time average 5 hours	400\$	
Healing in 15 days	3250\$/6200\$	
Healing in 15 days (without debridement when using collagenase)	3700\$	
Lactic Acid		
Sedation Debridement	2500\$	
Membrane	300\$	
Gauze outer dressing	20\$	
Change outer dressing every 3 days x5	100\$	
Nursing time average 1 hours	80\$	
Healing in 15 days	3000\$	

#### © 2017 Lehigh Valley Health Network

#### 610-402-CARE LVHN.org

