Lehigh Valley Health Network LVHN Scholarly Works

Research Scholars Poster Presentation

Comparison of Gallbladder Procedure Cost by Surgeon.

Nosovitch James Johns Hopkins University

Cathyann Feher RN,MSN Lehigh Valley Health Network, Cathyann.Feher@lvhn.org

Follow this and additional works at: http://scholarlyworks.lvhn.org/research-scholars-posters

Published In/Presented At

Nosovitch, J., Feher, C., (2017, July, 31) *Comparison of Gallbladder Procedure Cost by Surgeon*. Poster presented at: LVHN Research Scholar Program Poster Session, Lehigh Valley Health Network, Allentown, PA.

This Poster is brought to you for free and open access by LVHN Scholarly Works. It has been accepted for inclusion in LVHN Scholarly Works by an authorized administrator. For more information, please contact LibraryServices@lvhn.org.



BACKGROUND / INTRODUCTION

- A standard doctor's preference card (DPC) for laparoscopic cholecystectomy was implemented with the goal of increasing efficiency while decreasing costs
- DPCs lay out all the necessary equipment, supplies, and instruments to successfully carry out an operation
- An analysis of gallbladder procedure cost by surgeon and location will help to determine where there is the greatest variation in procedure costs and how they impact other outcomes such as length of stay and duration cut-close
- In the future, this analysis will help to determine if the DPC is decreasing cost while maintaining a high level of quality care

METHODS

- Surgical Compass Portal
 - Procedure cost manager tool
 - Gathered and analyzed data from laparoscopic cholecystectomies that occurred between July 1, 2016 – May 31, 2017
 - Compared cost, LOS, and duration cut to close among surgeons at Cedar Crest, Muhlenberg, and Fairgrounds
 - Excluded surgeons with a case volume <5
 - Ranked surgeons alphabetically with A being the most expensive
 - Calculated a weighted average of each measure at each location

Comparison of Gallbladder Procedure Cost by Surgeon

James Nosovitch, Cathyann Feher, RN, MSN Lehigh Valley Health Network, Allentown, Pennsylvania

Cedar Crest – 12 surgeons,

- Muhlenberg 7 surgeons ,
- Fairgrounds 2 surgeons, 6

Cedar Crest n = 654 \$474 Average cost Average duration 63.3 min Average LOS 2.18 days

Fairgrounds Cost

Surgeoi

\$420

\$410

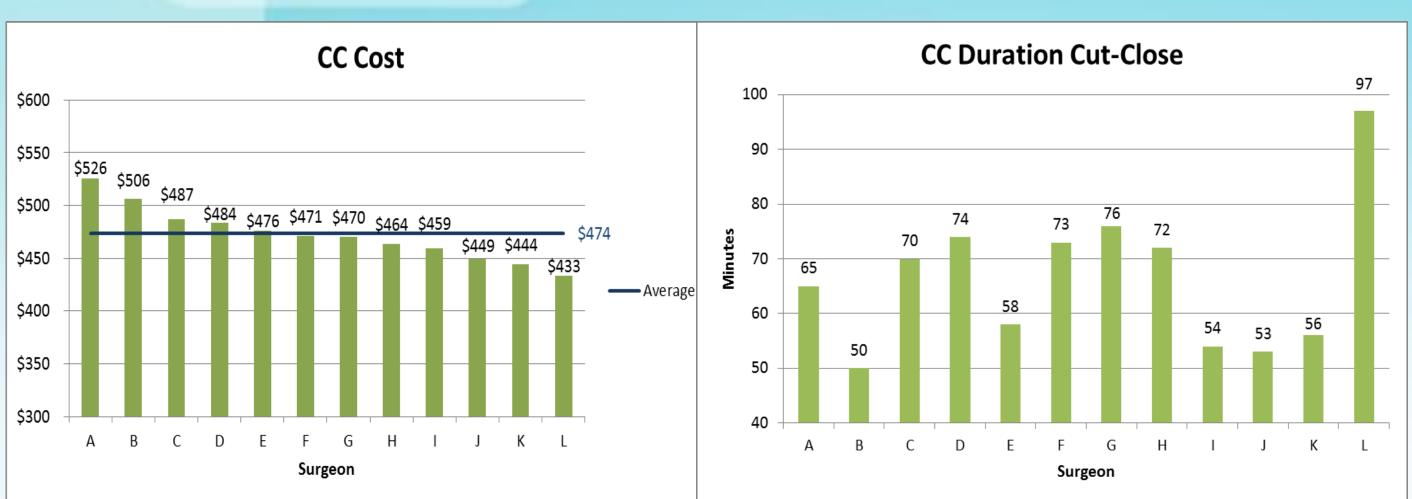
\$400

\$390

\$380

\$370

\$360

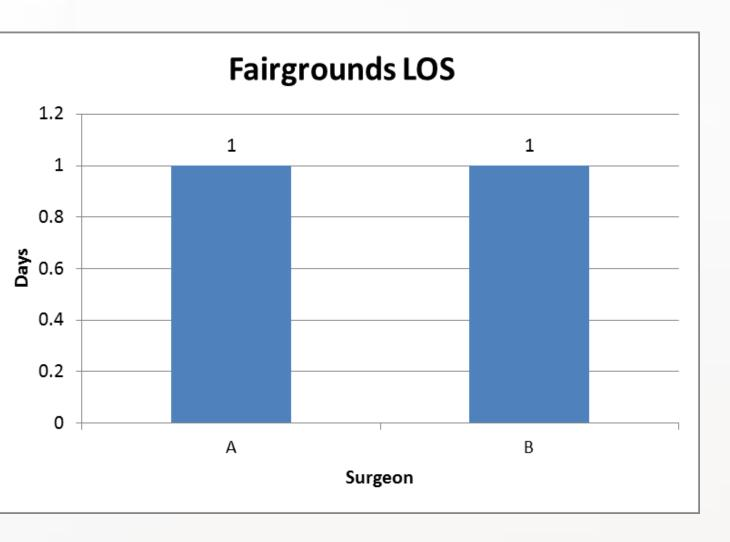


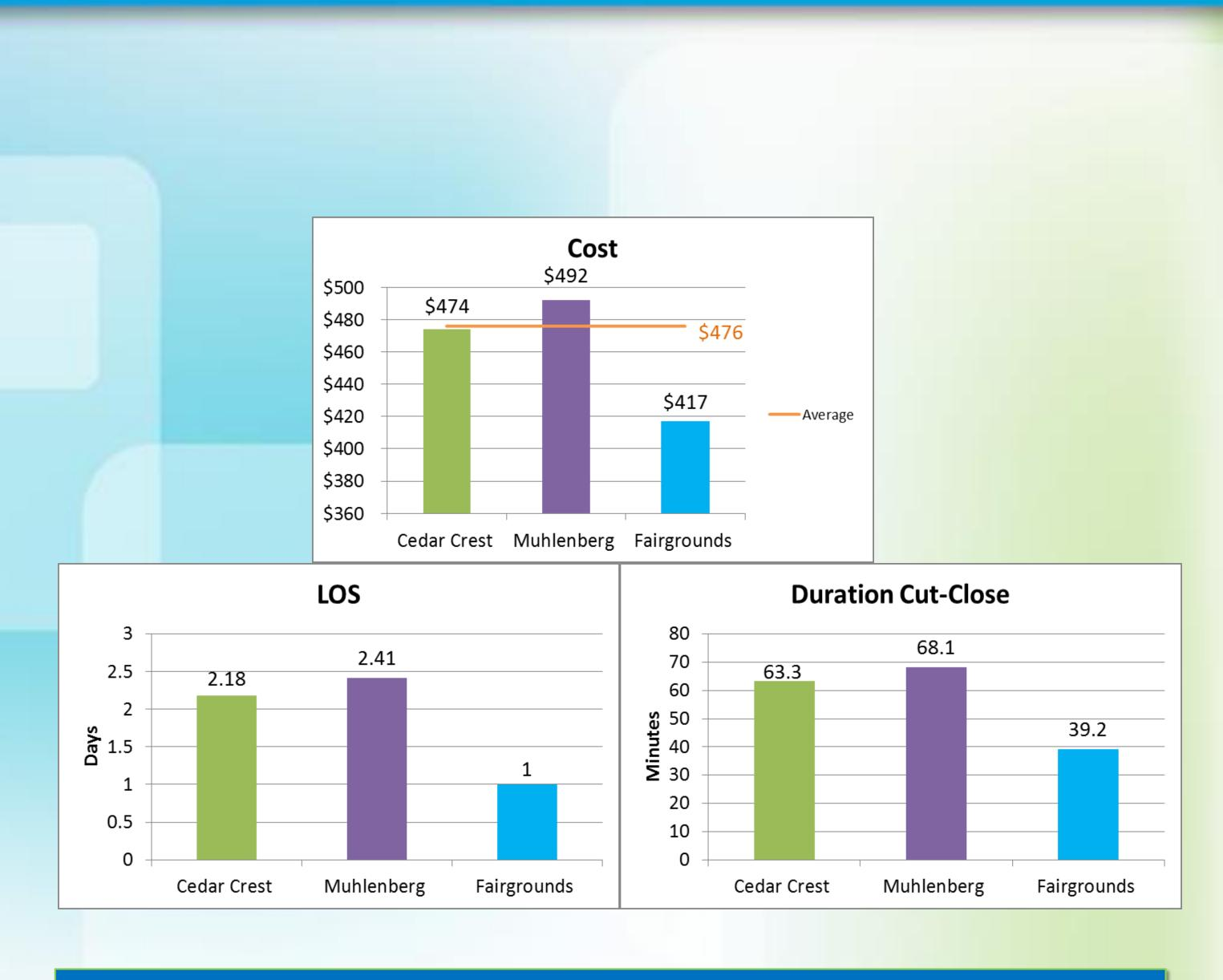




OUTCOMES/RESULTS

654 cases 287 cases 1 cases	
Muhlenberg	Fairgrounds
n = 287	n = 61
\$492	\$417
68.1 min	39.2 min
2.41 days	1 day





CONCLUSION/RECOMMENDATIONS

- duration
- DPC

References:

Surgical Compass Portal by the Advisory Board



 Some surgeons primarily do elective cases, while others do mostly emergent cases. This is a possible reason for variance in cost and cut-close

 Based on the variation in procedure costs, it is clear that not all surgeons are using the standard

 Further analysis must be done to see which surgeons are in compliance with the DPC and where they rank in terms of cost More elective cases should be done at Fairgrounds rather than Cedar Crest and Muhlenberg, due to low costs and shorter LOS

© 2017 Lehigh Valley Health Network

610-402-CARE LVHN.org

