Model for calorimetric measurements in an open quantum system

Brecht Donvil* and Paolo Muratore-Ginanneschi[†] Department of Mathematics and Statistics, University of Helsinki, P.O. Box 68, 00014 Helsinki, Finland

Jukka P. Pekola[‡]

QTF Centre of Excellence, Aalto University School of Science, P.O. Box 13500, 00076 Aalto, Finland

Kay Schwieger§ iteratec GmbH, Zettachring 6, 70567 Stuttgart, Germany



(Received 29 March 2018; published 8 May 2018)

We investigate the experimental setup proposed in New J. Phys. 15, 115006 (2013) for calorimetric measurements of thermodynamic indicators in an open quantum system. As a theoretical model we consider a periodically driven qubit coupled with a large yet finite electron reservoir, the calorimeter. The calorimeter is initially at equilibrium with an infinite phonon bath. As time elapses, the temperature of the calorimeter varies in consequence of energy exchanges with the qubit and the phonon bath. We show how under weak-coupling assumptions, the evolution of the qubit-calorimeter system can be described by a generalized quantum jump process including as dynamical variable the temperature of the calorimeter. We study the jump process by numeric and analytic methods. Asymptotically with the duration of the drive, the qubit-calorimeter attains a steady state. In this same limit, we use multiscale perturbation theory to derive a Fokker-Planck equation governing the calorimeter temperature distribution. We inquire the properties of the temperature probability distribution close and at the steady state. In particular, we predict the behavior of measurable statistical indicators versus the qubit-calorimeter coupling constant.

DOI: 10.1103/PhysRevA.97.052107

I. INTRODUCTION

The measurement of thermodynamic quantities in an open quantum system poses considerable experimental challenges. The main reason is that one needs to find a way to monitor all the active degrees of freedom in the system and its environment.

The proposal of [1] is to detect quanta of energy absorbed or emitted by a driven quantum system by measuring the temperature variation of the environment surrounding it. More precisely, Ref. [1] considers an integrated quantum circuit including a superconducting qubit and a resistor element. A superconducting qubit is a two level artificial atom constructed from collective electrodynamic modes of a macroscopic superconducting element [2,3]. Superconducting qubits can be coupled with other linear circuit elements like capacitors, inductors, and transmission lines. This fact renders in principle the possibility to monitor energy exchanges of the qubit by constantly monitoring the temperature of a resistor element in the circuit. Hence the realization of the experiment [1] essentially hinges upon the feasibility of measuring the temperature of the calorimeter sufficiently accurate over time scales shorter than the thermal relaxation time of the qubit.

Recent developments of nanoscale radio-frequency thermometry permit one to envisage the accomplishment of this goal. Already a decade ago, Ref. [4] demonstrated the feasibility of measuring the temperature of the normal metal side of an SIN (superconductor-insulator-normal metal) tunnel junction thermometer with a bandwidth of up to 100 MHz. More recently, Refs. [5,6] showed that SIN thermometry can operate down to temperatures of 100 mK and detect a 10 mK temperature spike in a single-shot measurement. This is not yet sufficient for calorimetric measurements of single microwave photons in a superconducting quantum circuit, but makes the prospect of realizing the experiment [1] in the near future very concrete.

The aim of the present contribution is to theoretically explore features of the temperature process in [1]. We take as a starting point the theoretical qubit-calorimeter model introduced in [7]. Accordingly, we describe the dynamics of the qubit-calorimeter system by a generalized quantum jump process [8,9]. The generalization consists in treating as a dynamical variable the temperature of the calorimeter together with the components of the state vector of the qubit. The derivation of the quantum jump process then follows from the usual set of assumptions presiding over the validity of the Markovian approximation (see for example [10]) and the hypothesis that in between interactions with the qubit the calorimeter behaves as a Fermi gas in local equilibrium. In other words, the calorimeter is modeled by a collection of grand-canonical ensembles parametrized by a temperature evolving in time according to a prescribed dynamics. Extended statistical ensembles characterized by a dynamically

^{*}brecht.donvil@helsinki.fi

[†]paolo.muratore-ginanneschi@helsinki.fi

[‡]jukka.pekola@aalto.fi

[§]kay.schwieger@gmail.com

determined temperature come naturally about, for example, in the study of energy exchanges between a single electron box tunnel coupled to metallic reservoir [11], and in macroscopic statistical physics for example as a tool to optimize Monte Carlo methods [12].

As a step towards increased realism, we advance the model of [7] in two ways. First, we suppose that the qubit is strongly coupled with a periodic control field. Drawing on [13], we obtain the corresponding stochastic Schrödinger equation for the qubit. Second, we include in the model normal-metal electron-phonon interactions between the calorimeter and the environment. Electron-phonon interactions bring about a drift and a noise term in the stochastic differential equations governing the calorimeter temperature [14–16].

We then inquire as to the behavior of the probability distribution of temperature T_e of the calorimeter by numeric and analytic methods and for experimentally relevant values of the parameters. We show that as the duration of the drive increases the temperature distribution tends to an equilibrium state. In order to shed more light on the asymptotic stage of the dynamics, we take advantage of the time-scale separation between the characteristic relaxation times of the qubit and the temperature process and show by means of multiscale perturbation theory [17] that the temperature probability distribution evolves asymptotically according to a Fokker-Planck equation [18]. The Fokker-Planck equation evinces the general form of dependence upon the phonon temperature T_p and the qubit-calorimeter coupling g of the steady-state temperature T_S and the temperature distribution relaxation time to equilibrium τ_S .

The structure of the paper is as follows. In Sec. II we briefly sketch the experimental setup of [1]. In Sec. III we introduce the qubit-calorimeter model whose dynamics in the Markovian limit we subsequently present in Sec. IV. In Sec. V we inquire as to the asymptotic behavior of the temperature probability distribution by multiscale methods. Finally, we report on our numeric investigation of the model in Sec. VI. We focus on two regimes. The first regime or "short-time regime" is 10 periods of resonant frequency. In this time the qubit and temperature only make a few jumps. The second regime or the "long-time" regime is of the order of 10⁴ periods of resonant frequency. On this time scale the system makes many jumps and the drift term due to the phonons becomes important. In the physically relevant parametric range, the results of the simulations are in good agreement with the analytic predictions of Sec. V.

Finally, we defer most of the technical calculations to the Appendixes.

II. QUBIT-CALORIMETER CIRCUIT

Superconducting qubits are solid-state devices behaving according to the rules of quantum mechanics. They combine the feature, characteristic of atoms, of exhibiting quantized energy levels with the flexibility of linear circuit elements which can be connected in more complex networks. The realization of a superconducting qubit plays upon the properties of Josephson tunnel junctions [2,19]. Namely, at temperatures sufficiently low to render thermal noise negligible, Josephson tunnel junctions maintain quantum coherence of charge transport (i.e., are nondissipative) governed by a nonharmonic Hamiltonian (see e.g. [3,20,21]). Nonlinear separation of the energy levels is

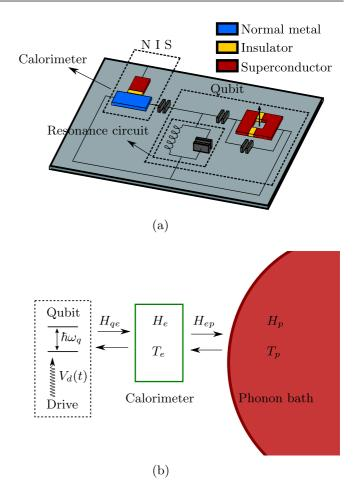


FIG. 1. Visual representation of the quantum integrated circuit and its mathematical model. (a) The quantum integrated circuit of [1]. The temperature measurement is performed by embedding an NIS junction in a resonance circuit. The calorimeter consists of the electrons in the normal metal. The transmon qubit is formed by a Cooper pair box embedded in a resonance circuit. This figure is not up to scale. The Cooper pair box is of the order of 10 μ m, the resonance circuit which it is embedded in is of the order of 1 mm, and the calorimeter is 1 μ m. (b) The qubit-calorimeter experiment as modeled by the Hamiltonian (1).

essential to prevent qubit operations from exciting transitions between more than two states in the system.

In Fig. 1(a) we draw a quantum integrated circuit of the type envisaged in [1]. The circuit contains a transmon qubit [22]. A transmon qubit consists of a superconducting island coupled through Josephson junctions and shunted by a capacitor. The transmon qubit is embedded in a resonance circuit to amplify its signal. The resistor element in the circuit [bright blue online in Fig. 1(a)] is the calorimeter, making it into an open quantum system. In the current work we do not consider the resonator, but model the qubit to be directly coupled to the calorimeter. We conceptualize the calorimeter as a gas of free electrons weakly interacting with an infinite phonon thermal bath. Phonons describe excitations of the lattice structure of the normal metal in the resistor and in the circuit substrate. The phonon bath is maintained at a uniform constant temperature T_p equal to that of the cryostat. The temperature T_e of the electron gas is in equilibrium with the phonon bath at

the beginning of the experiment. The drive is an external periodic control potential initially turned off. When turned on, the drive excites transitions in the qubit. The temperature of the resistor varies then in consequence of the single microwave photons emitted or absorbed by the two-level system. The actual temperature measurement happens via a normal metal-insulator–superconductor (NIS) junction [4–6] on the resistor. This is possible because the conductance G of the NIS junction depends on the temperature T_e of the normal metal, whereas it is *independent* of the temperature of the superconductor:

$$G = \int_{\mathbb{R}} \frac{dE \, N_S(E)}{R_T \, k_{\rm B} \, T_e} f_{T_e}(E - e \, V_b) \big[1 - f_{T_e}(E - e \, V_b) \big].$$

Here, $N_S(E)$ is the normalized Bardeen-Cooper-Schrieffer superconducting density of states, $k_{\rm B}$ is the Boltzmann constant, and $f_{T_e}(E) = [1 + \exp(E/k_{\rm B}T_e)]^{-1}$ is the Fermi-Dirac distribution at temperature T_e with E referenced to the chemical potential [23]. V_b and R_T are respectively the voltage bias and the resistance of the NIS junction.

III. THEORETICAL MODEL

Figure 1 graphically illustrates our mathematical model of the qubit-calorimeter-phonon interactions. The Schrödinger picture Hamiltonian of the full quantum system is the sum

$$H = H_q + H_{qe} + H_e + H_{ep} + H_p \tag{1}$$

of the qubit H_q , the qubit-electron interaction H_{qe} , the electron gas H_e , the electron-phonon interaction H_{ep} , and the phonon H_p Hamiltonians.

The Hamiltonian of the qubit is

$$H_q(t) = \frac{\hbar \,\omega_q}{2} \sigma_z + \kappa \,V_d(t), \tag{2}$$

where σ_z denotes the diagonal Pauli matrix. The Hamiltonian is time nonautonomous owing to the presence of the driving potential $V_d(t)$. The drive is periodic with frequency ω_L and is strongly coupled with the qubit by the nondimensional parameter κ . In consequence, it is expedient to resort to Floquet theory to describe the periodically driven qubit dynamics [24–26]; see also [27–29] and Appendix A.

The qubit is directly coupled only to the calorimeter via the Hamiltonian

$$H_{qe} = g \frac{\sqrt{8\pi} \epsilon_F}{3N} \sum_{k \neq l \in \mathbb{S}} (\sigma_+ + \sigma_-) a_k^{\dagger} a_l.$$
 (3)

Here σ_+ and σ_- are the qubit raising and lowering operators in the absence of external drive V_d . Similarly, a_k and a_k^\dagger are the annihilation and creation operators of a free fermion with energy specified by the absolute value k of its wave number k. The sum in (3) is restricted to an energy shell $\mathbb S$ close to the Fermi energy ϵ_F of the metal in the resistor. The sum ranges over nondiagonal terms to avoid trivial renormalization of the energy levels of the noninteracting Hamiltonians H_q and H_e . We choose the numerical prefactor in (3) for computational convenience. The interaction strength is characterized by the nondimensional constant $g \ll 1$ and ϵ_F sets the energy scale. Finally, $N = O(10^9)$ is the number of electrons in the shell $\mathbb S$.

Of the remaining three terms on the right-hand side of (1), H_e and H_p are the free fermion and boson gas Hamiltonians

weakly coupled by a Frölich interaction term H_{ep} [30] (see, for example, Chap. 9 of [31]). As these Hamiltonians are textbook knowledge, we defer explicit expressions and quantitative analysis to Appendix C. Here we discuss the qualitative picture. Phonons describe small vibrations in the lattice structure of the metal and its substrate. Phonon self-interactions can be neglected as the vibration amplitude is small with respect to the characteristic length of the lattice cell $O(k_F^{-1})$ for k_F the Fermi wave vector [32]. Electron self-interactions are reabsorbed in the parameters of the free-energy spectrum. Namely, the typical relaxation rate to the Fermi-Dirac energy distribution of Landau quasiparticle in a metallic wire is of the order of $\tau_{ee} \sim$ 1 ns [33], whereas electron-phonon interactions typically occur on a $\tau_{ep} \sim 10^4$ ns time scale [5]. Thus, at any instant of time the state of phonons and electrons is described by quantum statistical equilibrium ensembles at well defined temperatures respectively denoted by T_p and T_e . Within leading order accuracy, equilibrium states are perturbed by the deformation term H_{ep} . In the presence of small differences between T_p and T_e , the perturbation results in a mean energy current $J \propto$ $T_p^5 - T_e^5$ [14,15] with root-mean-square fluctuations $O(T_p^3)$ [16]. Experiments at sub-kelvin temperatures clearly support these theoretical estimates.

IV. QUBIT-CALORIMETER PROCESS

Typical transmon qubit relaxation times are of the order of $\tau_R \sim (2-5) \times 10^5$ ns [34]. The time scale separation $\tau_{ee}/\tau_R \sim$ 10⁻⁵ suggests describing the qubit dynamics in the Born-Markov approximation. The Markovian approximation is consistent with complete positivity of the state operator if we retain only secular terms in the evaluation of transition rates [10]. The rotating wave approximation offers a systematic procedure to neglect nonsecular terms. It is justified if transitions among quasienergy levels (see Appendix A) in the qubit occur with rates much smaller than the corresponding frequency gaps in the radiation spectrum emitted by the qubit [10,13]. In other words, we need to work under the hypothesis that characteristic time scale τ_{qe} of the qubit-calorimeter interaction is much larger than the time τ_m set by the typical inverse separation of peaks in the radiation spectrum. In the weak-coupling limit, Fermi's golden rule self-consistently yields the estimate $\tau_{eq} \sim g^{-2}$. We then expect the Markovian approximation to hold in the presence of a strongly coupled drive in (2) if $\tau_m \sim \kappa^{-1}$ holds so that $\tau_m/\tau_{eq} \sim g^2/\kappa \ll 1$. We verify this assumption in Sec. VI for an explicit, experimentally relevant drive. Finally, the evaluation of qubit transition rates using the Fermi-Dirac distribution imposes $\tau_{eq} \ll \tau_{ep} \ll \tau_R$.

Under the above assumptions [7], we unravel the Markovian approximation for the qubit dynamics in the form of a Poisson-stochastic Schrödinger equation [10,13]

$$d\psi(t) = -\frac{i}{\hbar}G(\psi(t))dt$$

$$+ \sum_{|s| \le 1} \sum_{|n| \le N} \left(\frac{A_{s,n}\psi(t)}{\|A_{s,n}\psi(t)\|} - \psi(t) \right) d\nu_{s,n}(t). \quad (4)$$

The vector $\psi \in \mathbb{C}^2$ instantaneously specifies the state of the qubit. The sums on the right-hand side range over the Lindblad

operators

$$A_{s,n} = \delta_{s,0} D_{1,1,n}(|\phi_{1,0}(0)\rangle \langle \phi_{1,0}(0)| - |\phi_{0,0}(0)\rangle \langle \phi_{0,0}(0)|) + (\delta_{s,1} + \delta_{s,-1}) D_{\frac{1+s}{2},\frac{1-s}{2},n} |\phi_{\frac{1+s}{2},0}(0)\rangle \langle \phi_{\frac{1-s}{2},0}(0)|.$$
 (5)

By $\phi_{r,n}$ $r=0,1,n\in\mathbb{Z}$ we denote the element of the orthonormal basis in $\mathbb{C}^2\times\mathbb{L}^2[0,2\pi/\omega_L]$ associated to the quasienergy level

$$\epsilon_{r,n} = \epsilon_r + n\hbar\omega_L \tag{6}$$

specified by Floquet theory (see Appendix A and references therein). For any fixed t, the vector functions $\phi_{r,0}(t)$, r=0,1 form an orthonormal basis with respect to the standard scalar product in \mathbb{C}^2 . The selection rules imposed by the matrix elements

$$D_{r,r',n} = \frac{2\pi}{\omega_L} \int_0^{\frac{2\pi}{\omega_L}} dt \langle \phi_{r,n}(t) | \sigma_+ + \sigma_- | \phi_{r',0}(t) \rangle \tag{7}$$

restrict the number of nonvanishing Lindblad operators ([10,13] and Appendix B). The representation (5) holds under the simplifying but not too restrictive assumption that there is a one to one correspondence between Lindblad operators and frequencies in the qubit radiation spectrum

$$\omega_{s,n} = s \frac{\epsilon_0 - \epsilon_1}{\hbar} - n\omega_L \tag{8}$$

for $s=0,\pm 1$ and $n=0,\pm 1,\ldots,\pm \mathcal{N}$. This assumption is reasonable if the selection rule (7) yields nonvanishing contribution only for a finite number of transitions, i.e., $\mathcal{N}<\infty$. In particular, it holds true for the monochromatic drive we consider in Sec. VI.

The evolution law (4) specifies a piecewise deterministic process. The deterministic evolution corresponds to a first-order differential equation in \mathbb{C}^2 governed by the nonlinear norm preserving drift

$$G(\psi) = \frac{i\hbar}{2} \sum_{|s| \leqslant 1} \sum_{|n| \leqslant \mathcal{N}} \Gamma(\omega_{s,n}, T_e) (\|A_{s,n}\psi\|^2 - A_{s,n}^{\dagger} A_{s,n}) \psi,$$

(9)

where $\|\cdot\|^2 = \langle\cdot|\cdot\rangle$ is the squared norm in \mathbb{C}^2 . The deterministic evolution is interrupted at random times by jumps modeled by the increment $d\nu_{s,n}(t)$ of statistically independent Poisson processes for each s,n and fully characterized by the conditional expectation

$$\mathbb{E}(d\nu_{s,n}(t)|\psi) = \Gamma(\omega_{s,n}, T_e) ||A_{s,n}\psi||^2 dt. \tag{10}$$

Here and in (9) the radiation frequency dependence of

$$\Gamma(\omega, T_e) = \frac{g^2 \omega \, e^{\hbar \omega / (k_{\rm B} T_e)}}{e^{\hbar \omega / (k_{\rm B} T_e)} - 1} \tag{11}$$

stems from the fact that leading-order transitions in the qubit always involve creating and annihilating an electron in the calorimeter (see Appendix B for details). For $\omega > 0$ the calorimeter absorbs energy; for $\omega < 0$ the calorimeter loses energy. The rates depend on the temperature of the electron bath T_e .

We determine the temperature T_e from internal energy E of the calorimeter using the Sommerfeld approximation; see, e.g.,

Ref. [32]. Under our working assumptions, dE is nonvanishing only over time scales larger than τ_{ea} . We obtain

$$dT_e^2(t) = \frac{1}{N\gamma} dE(t), \tag{12}$$

where

$$\gamma = \frac{\pi^2 k_B^2}{4\epsilon_F}.\tag{13}$$

According to these definitions $N\gamma/2$ is the coefficient of the linear contribution to the heat capacity.

We identify two main contributions to the right-hand side of (12):

$$dE(t) = dE_{eq}(t) + dE_{ep}(t).$$

A jump in the qubit donates $\hbar\omega_{s,n}$ to the calorimeter. The corresponding instantaneous change in energy is

$$dE_{eq}(t) = \sum_{|s| \le 1} \sum_{|n| \le \mathcal{N}} \hbar \omega_{s,n} d\nu_{s,n}(t). \tag{14}$$

The increment dE_{ep} embodies the contribution of electronphonon interactions. We model these interactions as the sum of a deterministic and a stochastic differential [14–16]

$$dE_{ep}(t) = \sum V \left[T_p^5 - T_e^5(t) \right] dt + \sqrt{10\sum V k_B} T_p^3 dw(t).$$
 (15)

Here dw(t) is the increment of a one-dimensional Wiener process, Σ is a material constant defined in Appendix C, V is the volume of the calorimeter, and T_p is the temperature of the phonon bath. The drift term in (15) tends to bring back the calorimeter into equilibrium with the phonon bath at temperature T_p . The Wiener increment models fluctuations of the heat current between the calorimeter and the phonon reservoir. Within leading-order accuracy, we evaluate the characteristic size of heat fluctuations by setting $T_p = T_e$. Under this approximation the diffusion coefficient in (15) does not prevent by construction realizations of the temperature process from acquiring nonphysical negative values. This means that (12) must be complemented by proper, e.g., reflecting, boundary conditions at $T_e = 0$. These boundary conditions are not derived from first principles. Physically, however, the barrier at vanishing temperature can be understood observing that the energy distribution of a finite-sized free-electron reservoir vanishes at low energies with a sharp drop to zero at the energy corresponding to the filled Fermi sea [35].

We are mainly interested in the evolution of the calorimeter temperature T_e . However, in order to obtain numerical results, it is necessary to simulate both processes: the evolution of the qubit (4) and the temperature (12) are coupled by (14), (15). Furthermore, the jump rates of the qubit (11) depend on the current temperature T_e and on the current state of the qubit by Eq. (10). Quantitative predictions about evolution of the qubit-calorimeter system call for numeric investigation. It is, however, remarkable that, in the long-time limit, it is possible to derive a closed Fokker-Planck equation for the calorimeter temperature distribution, as we show in the next section.

V. EFFECTIVE TEMPERATURE PROCESS

To start with, it is expedient to define the process $\xi(t) = T_e^2(t)$, which by (12), (14), and (15) obeys the Wiener-Poisson stochastic differential equation

$$d\xi(t) = \sum_{|s| \leqslant 1} \sum_{|n| \leqslant \mathcal{N}} \frac{\hbar \omega_{s,n}}{N \gamma} d\nu_{s,n}(t) + \frac{\sum V \left[T_p^5 - \xi^{5/2}(t) \right] dt + \sqrt{10 \Sigma V k_B} T_p^3 dw(t)}{N \gamma}.$$
(16)

In Appendix D we show that the joint probability

$$P_r(X,t)$$

= $P(X \le \xi(t) < X + dX$ and qubit in Floquet state r) (17)

defined by (4) and (16) obeys a closed time-autonomous Chapman-Kolmogorov master equation

$$\dot{P}_r(X,t) = \mathcal{L}_X P_r(X,t) + \sum_{r'=0,1} \int_0^\infty dY \, K_{rr'}(X|Y) P_{r'}(Y,t)$$
$$- \sum_{r'=0,1} \int_0^\infty dY \, K_{r'r}(Y|X) P_r(X,t). \tag{18}$$

The differential operation \mathcal{L}_X represents the effect of electronphonon interactions

$$\mathcal{L}_X P_r(X,t) = -\frac{\sum V}{N \gamma} \partial_X \left(\left(T_p^5 - X^{5/2} \right) P_r(X,t) \right) + \frac{\left(\sqrt{10 \sum V k_B} T_p^3 \right)^2}{2N^2 \gamma^2} \partial_X^2 P_r(X,t).$$
 (19)

The kernel K describes quantum jumps

$$K_{rr'}(X|Y) = \sum_{n \le |\mathcal{N}|} \mathcal{G}_{r,r',n}(Y)\delta\left(Y - X + \frac{\hbar\omega_{r'-r,n}}{N\gamma}\right), \quad (20)$$

where

$$\mathcal{G}_{r,r',n}(X) = \Gamma(\omega_{r-r',n}, \sqrt{X})|D_{r,r',n}|^2. \tag{21}$$

Chapman-Kolmogorov master equations of the type (18) are compatible with the existence of an H theorem; see, e.g., Chap. 3.7.3 of [18]. We expect therefore that in the limit of long duration of the drive, Eq. (19) admits a steady state and that solutions corresponding to physical initial data relax to such steady state.

The occurrence of the nondimensional weighting prefactor

$$\varepsilon = \frac{1}{N}$$

in (19) evinces the possibility to apply multiscale perturbation theory [17] to the asymptotic analysis of the master equation (18). Namely, we expect temperature equilibration to occur on a much longer time scale compared to the characteristic qubit relaxation time. Formally, if we posit

$$P_r(X,t) \equiv \tilde{P}_r(X,t,\varepsilon t),$$

we can couch the time derivative of the probability in terms of the sum of partial derivatives

$$\frac{dP_r}{dt}(X,t) = \partial_t \tilde{P}_r(X,t,\tau) + \varepsilon \partial_\tau \tilde{P}_r(X,t,\tau), \qquad (22)$$

with respect to the "fast" variable t and the "slow" one

$$\tau = \varepsilon t$$
.

In the limit of long duration of the drive it is then reasonable to assume that the probability becomes stationary with respect to the fast time dependence

$$\partial_t \tilde{P}_r = 0.$$

Therefore, under our working assumption,

$$\bar{P}_r(X,\tau) \equiv \lim_{t \uparrow \infty} \tilde{P}_r(X,t,\tau)$$

satisfies

$$\varepsilon \partial_{\tau} \bar{P}_{r}(X,\tau) = \varepsilon \mathcal{L}_{X}^{(1)} \bar{P}_{r}(X,\tau) + \varepsilon^{2} \mathcal{L}_{X}^{(2)} \bar{P}_{r}(X,\tau)$$

$$+ \sum_{s=0}^{1} \left(\mathbb{G}_{r,s}^{(0)}(X) \bar{P}_{s}(X,\tau) - \mathbb{G}_{s,r}^{(0)}(X) \bar{P}_{r}(X,\tau) \right)$$

$$+ \sum_{s=0}^{\infty} \frac{\varepsilon^{k}}{k!} \sum_{s=0}^{1} \partial_{X}^{k} \left(\mathbb{G}_{r,s}^{(k)}(X) \bar{P}_{s}(X,\tau) \right). \tag{23}$$

In (23) we use the notation

$$\mathcal{L}_X^{(1)}\bar{P}_r(X,\tau) = -\frac{\sum V}{\gamma} \partial_X \left(\left(T_p^5 - X^{5/2} \right) \bar{P}_r(X,\tau) \right),\,$$

$$\mathcal{L}_X^{(2)} \bar{P}_r(X,\tau) = \frac{\left(\sqrt{10\Sigma V k_p} T_p^3\right)^2}{2\nu^2} \partial_X^2 \bar{P}_r(X,\tau),$$

and

$$\mathbb{G}_{r,s}^{(k)}(X) = \sum_{|n| < \mathcal{N}} \left(\frac{\hbar \omega_{s-r,n}}{\gamma}\right)^k \mathcal{G}_{r,s,n}(X).$$

We look for solutions of (23) by expanding the probability distribution in a Hilbert series in powers of ε

$$\bar{P}_r(X,\tau) = \sum_{n=0}^{\infty} \varepsilon^n \bar{P}_r^{(n)}(X,\tau). \tag{24}$$

We readily see that the zero order of the expansion is amenable to the form

$$\bar{P}_r^{(0)}(X,\tau) = O_r(X) F^{(0)}(X,\tau).$$

The quantity Q_r (r = 0,1) is the population of the Floquet state $\phi_{r,0}(0)$ at thermal equilibrium temperature \sqrt{X} . In vector notation, the explicit expression of the equilibrium Floquet level population is

$$Q(X) = \frac{1}{\mathbb{G}_{1,0}^{(0)}(X) + \mathbb{G}_{0,1}^{(0)}(X)} \begin{bmatrix} \mathbb{G}_{0,1}^{(0)}(X) \\ \mathbb{G}_{1,0}^{(0)}(X) \end{bmatrix}.$$
 (25)

The function $F^{(0)}$ has the interpretation of the leading-order contribution to the expansion in powers of ε of the probability

density of the squared temperature X:

$$F(X,\tau) = \sum_{r=0,1} \bar{P}_r(X,\tau) = \sum_{n=0}^{\infty} \varepsilon^n F^{(n)}(X,\tau).$$
 (26)

In Appendix E we show that, within $O(\varepsilon^2)$ accuracy, the probability density F evolves according to the Fokker-Planck equation

$$\partial_{\tau}F(X,\tau) + \partial_{X}J(X)F(X,\tau) = \partial_{X}^{2}\frac{S(X)F(X,\tau)}{2N},$$
 (27)

with the drift

$$J(X) = \frac{\sum V}{\gamma} \left(T_p^5 - X^{5/2} \right) + j^{(1)}(X) + \frac{j^{(2)}(X)}{N}$$
 (28)

and positive-definite diffusion coefficient

$$S(X) = \frac{\left(\sqrt{10\Sigma V k_p} T_p^3\right)^2}{\gamma^2} + \Delta^{(1)}(X) + \Delta^{(2)}(X). \quad (29)$$

The $j^{(i)}$, $\Delta^{(i)}$, i = 1,2 terms embody the average effect of the fluctuating qubit-calorimeter energy flux close to equilibrium. Specifically, upon defining

$$\mathbf{Z} = \begin{bmatrix} 1 \\ 1 \end{bmatrix},\tag{30}$$

we find that

$$f^{(1)}(X) = -\langle \mathbf{Z} | \mathbb{G}^{(1)}(X) \mathbf{Q}(X) \rangle, \qquad (31a)$$

$$f^{(2)}(X) = \frac{1}{\lambda(X)} \langle \mathbf{Z} | \mathbb{G}^{(1)}(X) \mathbb{J} \mathbf{Z} \rangle \langle \mathbb{J} \mathbf{Q}(X) | \mathcal{L}_X^{(1)} \mathbf{Q}(X) \rangle$$

$$+ \frac{1}{\lambda(X)} \langle \mathbf{Z} | \mathbb{G}^{(1)}(X) \mathbb{J} \mathbf{Z} \rangle \langle \mathbf{Q}^{\perp} | \partial_X (\mathbb{G}^{(1)}(X) \mathbf{Q}(X)) \rangle$$

$$- \partial_X \left(\frac{\langle \mathbf{Z} | \mathbb{G}^{(1)} \mathbf{V} \rangle \langle \mathbf{Q}^{\perp} | \mathbb{G}^{(1)}(X) \mathbf{Q}(X) \rangle}{\lambda(X)} \right), \qquad (31b)$$

where

$$\lambda(X) = -(\mathbb{G}_{1,0}(X) + \mathbb{G}_{0,1}(X)). \tag{32}$$

 $\mathbb J$ is the $2{ imes}2$ symplectic matrix proportional to the σ_y Pauli matrix

$$\mathbb{J} = -i\sigma_{y} = \begin{bmatrix} 0 & -1 \\ 1 & 0 \end{bmatrix},\tag{33}$$

 $Q^{\perp}(X)$ is defined as

$$Q^{\perp}(X) = \frac{1}{\lambda(X)} \begin{bmatrix} G_{1,0}^{(0)} \\ -G_{0,1}^{(0)} \end{bmatrix} = \mathbb{J} Q, \tag{34}$$

and we use the \mathbb{C}^2 scalar product notation, e.g.,

$$\langle \mathbf{Z} | \mathbb{G}^{(1)}(X) \mathbf{Q}(X) \rangle \equiv \sum_{r,s=0}^{1} \mathbb{G}_{r,s}^{(1)}(X) \mathcal{Q}_{s}(X).$$

Similarly, we find

$$\Delta^{(1)}(X) = \langle \mathbf{Z} | \mathbb{G}^{(2)}(X) \mathbf{Q}(X) \rangle, \tag{35a}$$

$$\Delta^{(2)}(X) = 2 \frac{\langle \mathbf{Z} | \mathbb{G}^{(1)}(X) \mathbb{J} \mathbf{Z} \rangle \langle \mathbb{J} \mathbf{Q} | \mathbb{G}^{(1)} \mathbf{Q}(X) \rangle}{\lambda(X)}.$$
 (35b)

In Appendix E we prove that the contributions (35) to the diffusion coefficient are indeed positive definite.

The drift and diffusion coefficients (31) and (35) depend upon the detailed form of the potential driving the qubit. At arbitrarily low temperatures and if the matrix elements (7) restrict the number of permitted transitions to $\mathcal{N} \sim O(1)$, we can nevertheless extricate some general properties of the diffusion process (27). Under these hypotheses, we expect that

$$I^{(1)}(X) + I^{(2)}(X) = g^2 O(\hbar \omega_L) + O(N^{-1}).$$

Consequently, the temperature probability distribution tends to a stationary value peaked around the temperature value at which the drift (28) vanishes:

$$T_S^5 \approx T_p^5 + \frac{g^2}{\Sigma V} O(\hbar \omega_L^2). \tag{36}$$

We assume that the terms on the right-hand side are of the same order, as it occurs in the simulations in Sec. VI. The same line of reasoning suggests capturing the behavior of the bulk of the temperature distribution by means of the Ornstein-Uhlenbeck process obtained by setting

$$J(X) \approx \frac{dJ}{dX} \left(T_S^2\right) \left(T_S^2 - X\right) \tag{37}$$

and

$$S(X) \approx S(T_S^2). \tag{38}$$

From the Ornstein-Uhlenbeck approximation we can immediately estimate the average steady-state temperature as $T_{\star} \approx T_{S}$ and the relaxation time to equilibrium as

$$\tau_S \approx \left(\frac{dJ}{dX}(T_S^2)\right)^{-1}.$$
(39)

Finally, neglecting completely thermal contributions to qubitcalorimeter energy exchanges leads one to infer the relation

$$T_{S} \sim \left(T_{p}^{5} + g^{2} \frac{O\left(\hbar \omega_{L}^{2}\right)}{\Sigma V}\right)^{1/5} \tag{40}$$

between the peak of the equilibrium temperature distribution and the qubit-calorimeter coupling constant. If we suppose that (31) depends weakly on the temperature, Eq. (36) yields

$$\tau_{S} \approx \left(\frac{5\Sigma V}{2\gamma} T_{S}^{3}\right)^{-1}$$

$$\sim \left[\frac{5\Sigma V}{2\gamma} \left(T_{p}^{5} + g^{2} \frac{O(\hbar\omega_{L}^{2})}{\Sigma V}\right)^{3/5}\right]^{-1}.$$
(41)

VI. SIMULATIONS

In order to obtain quantitative predictions, we consider in (2) the driving potential

$$V_d(t) = \hbar \omega_q (e^{i\omega_L t} \sigma_+ + e^{-i\omega_L t} \sigma_-). \tag{42}$$

The advantage of this choice [36,37] is that we can derive analytic expressions for the Floquet states $\phi_{i,n}$ and the quasienergies ϵ_i , i = 0,1. The matrix elements (7) permit transitions

corresponding to only six Lindblad operators [10,13]

$$A_{0,1} = \frac{\sin \theta}{2} (|\phi_{1,0}(0)\rangle \langle \phi_{1,0}(0)| - |\phi_{0,0}(0)\rangle \langle \phi_{0,0}(0)|), \quad (43a)$$

$$A_{1,1} = \sin^2 \frac{\theta}{2} |\phi_{1,0}(0)\rangle \langle \phi_{0,0}(0)|, \tag{43b}$$

$$A_{-1,1} = \cos^2 \frac{\theta}{2} |\phi_{1,0}(0)\rangle \langle \phi_{0,0}(0)| \tag{43c}$$

and their adjoint conjugates. In (43) we set

$$\cos \theta = \frac{\omega_q - \omega_L}{v} \tag{44}$$

with

$$v = \frac{|\epsilon_0 - \epsilon_1|}{\hbar} = \sqrt{(\omega_q - \omega_L)^2 + 4\kappa^2 \omega_q^2}.$$
 (45)

The operators (43b) and (43c) have the same effect on the qubit but describe respectively the transfer of $\hbar\omega_L$ and $-\hbar\omega_L$ amounts of energy from the drive to the calorimeter through the qubit. Inspection of (45) also evinces that at resonance

$$\omega_q = \omega_L$$
,

the condition securing the validity of the rotating wave approximation takes the particularly simple form [10]

$$\kappa \gg g^2$$
.

Hence the use of the Floquet representation of the qubit dynamics is well justified when the qubit is strongly coupled to the drive.

We integrate numerically the qubit-calorimeter dynamics for parameter values as in [38,39]. We take the level spacing of the qubit $\hbar\omega_q = k_{\rm B}\times 1~{\rm K}$, the volume of the calorimeter $V=10^{-21}~{\rm m}^3,~\Sigma=2\times 10^{-9}~{\rm W~K}^{-5}{\rm m}^{-3},$ and the phonon temperature $T_p=0.1~{\rm K}$. Further we take $\gamma=1500k_B/(1~{\rm K})$ and the drive coupling constant $\kappa=0.05$.

At the beginning of the simulations the driven qubit and the calorimeter are in thermal equilibrium with the phonon bath. The qubit is in a thermal state at temperature T_p . From the thermal distribution we draw the initial Floquet state for the qubit.

We use the following algorithm for the numeric integration of the dynamics. We discretize time into steps of size $dt = (100\omega_q)^{-1}$. and update the qubit state and temperature from time t to t+dt in three steps: (1) we compute the jump rates for the Poisson processes for the qubit state ψ and the temperature of the calorimeter T_e at time t, (2) we let a random number generator determine whether the qubit makes a jump or not, and (3) we update the qubit state ψ and temperature T_e using Eqs. (4) and (16). We repeat steps (1)–(3) for the duration of the qubit driving horizon.

We study the temperature behavior of the qubit-calorimeter system in two different regimes. We first look at a short-time regime of $10 \times 2\pi/\omega_q$. In this regime the qubit only makes a few jumps. Secondly, we look at the long-term temperature behavior. After waiting sufficient time the temperature process converges towards a steady state.

Figure 2 shows distribution of the temperature after 10 periods of resonant driving. The temperature distributions are sharply peaked around values reachable via quantum jumps

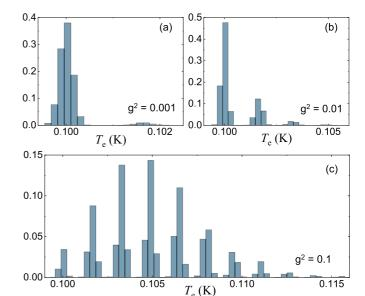


FIG. 2. Temperature distributions after 10 periods of resonant driving for different values of the qubit-calorimeter coupling g. The distributions are obtained from histograms over 2×10^5 realizations. The parameters used for the numerics are $\hbar\omega_q=k_{\rm B}\times1~{\rm K}, V=10^{-21}~{\rm m}^3, \ \Sigma=2\times10^{-9}~{\rm W~K}^{-5}~{\rm m}^{-3}, \ \gamma=1500k_B/(1~{\rm K}),$ driving coupling constant $\kappa=0.05$, and the phonon temperature $T_p=0.1~{\rm K}$.

from the initial temperature T_p . On this time scale the dynamics is dominated by quantum jumps. Figure 2(a) shows how for low coupling the temperature only makes a few jumps. As the coupling increases more jumps occur. The distribution shifts and becomes broader; see Fig. 2(c).

Figure 3 shows the first and second moment of the distribution of the temperature distributions like those shown in Fig. 2 for different driving frequencies. As expected, the average temperature peaks around resonant frequency and is higher for stronger coupling between the qubit and calorimeter.

On time scales of the order 10^4 periods the qubit-temperature process exhibits convergence towards a steady state. Figure 4 illustrates this phenomenon. The (red) noisy line is a realization of the qubit-temperature process. The smooth (blue) line is the evolution of the average temperature obtained from the analytic approximation, i.e., the evolution by the drift term of Eq. (27). Figure 5 shows the average value of the temperature process in the steady state versus the driving frequency, which we use as an estimate for T_S . The full line is an estimate of the same quantity as obtained by imposing the vanishing of the drift (28) and thus solving numerically the transcendental equation

$$J(X_S) = 0. (46)$$

We notice that for $T_e = 0$ the solution of this equation takes the form

$$T_{S}^{5} = T_{p}^{5} + \frac{g^{2}}{\Sigma V} \left(\hbar \omega_{L}^{2} \sin^{2}(\theta) + \frac{\hbar(\omega_{L} + \nu)^{3} \sin^{4}(\theta/2) + \hbar(\omega_{L} - \nu)^{3} \cos^{4}(\theta/2)}{(\omega_{L} + \nu) \sin^{4}(\theta/2) + (\omega_{L} - \nu) \cos^{4}(\theta/2)} \right).$$
(47)

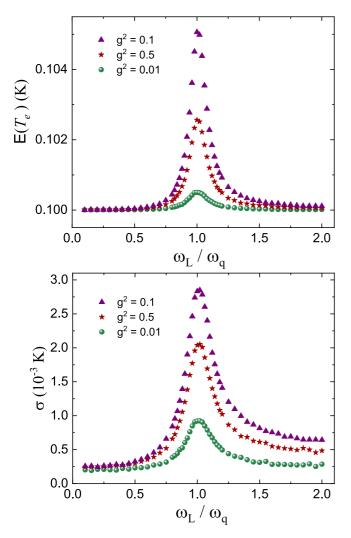


FIG. 3. First moment (top) and the standard deviation (bottom) for the distribution of the temperature after $10\frac{2\pi}{\omega_q}$ duration of driving. Both the mean and standard deviation peak for resonant driving and higher coupling. The parameters used for the simulations are in the caption of Fig. 2.

The long-time behavior of the temperature is most interesting around the resonant frequency. For the rest of our numerical analysis we focus on resonant driving.

In Fig. 6 we compare the value for T_S from Eq. (47) (full line) with the average steady-state temperature obtained from direct numerical simulations (dots). We find good agreement with the g dependence predicted by (40). Furthermore, we compare the relaxation time prediction of the Ornstein-Uhlenbeck approximation with the numeric observation. The inserted plot in Fig. 6 shows $\alpha = \tau_S^{-1}$; it demonstrates that the data are consistent with the g dependence predicted by (41) and (47).

In Fig. 7 we plot the stationary value of the temperature for different values of the qubit-electron coupling g. We construct the histograms by sampling a single realization of the qubit-temperature process after convergence to the steady state. The full (red) line is the stationary solution of the Fokker-Planck equation (27). In Fig. 7 we also report the values of the standard deviation and skewness as obtained from the numerics. In the

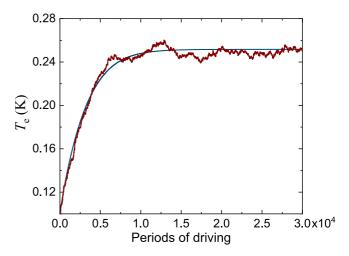


FIG. 4. Long-time behavior of the temperature; the noisy (red) line is a single realization of the qubit-temperature process given by Eqs. (4) and (12) for $g^2 = 1/100$. The smooth (blue) line is the evolution of the average temperature by the effective temperature process (27). The parameter values are the same as in Fig. 2.

stationary state the average value T_{\star} of the temperature is close to the temperature T_{S} specified by the solution of (46). The square root of the variance of the temperature process ranges from 0.004 K to 0.005 K.

Finally, Fig. 8 shows a log-log plot of the power spectrum of the temperature process. We obtain the data by following the evolution of a single realization of the temperature process after it has reached the steady state. The spectrum exhibits a decay consistent with a fit equal to -2 of the slope. This is in agreement with the Ornstein-Uhlenbeck approximation (37), (38) of the drift and diffusion coefficients in the Fokker-Planck equation (27). We find in such a case the expression of the

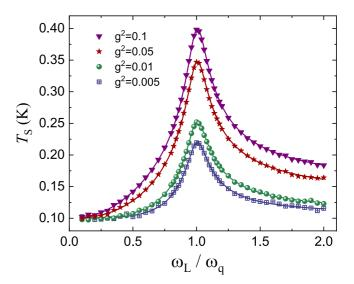


FIG. 5. Mean value of the temperature in the steady state. The data come from a single realization after it reached the steady state as shown in Fig. 4. The full lines are the estimate of the stationary temperature obtained from the solution of (46). The parameter values are the same as in Fig. 2.

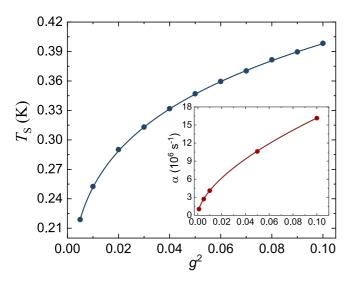


FIG. 6. Mean value of the temperature in the steady state for different values of g^2 at resonant driving. The (blue) dots give an estimate for the stationary temperature obtained from the simulations. The full (blue) line is the solution obtained from the analytic approximation, the g law from Eq. (47). (Inserted plot) The inverse of the relaxation time $\alpha = \tau_S^{-1}$. The (red) dots are obtained from the average of 10^3 realizations of the qubit-calorimeter process by fitting to the temperature curve. The full (red) line is the g law from Eqs. (41) and (47). The parameters used for the simulations are in the caption of Fig. 2.

power spectrum

$$S(\omega) = \frac{S^2(T_S^2)\tau_S^2}{1 + \omega^2 \tau_S^2},$$

where τ_S is the relaxation time of the process.

VII. CONCLUSION AND OUTLOOK

In summary, we present a theoretical model of calorimetric measurements in an integrated quantum circuit consisting of a superconducting qubit and a normal-metal absorber element. The joint evolution of the population of the qubit

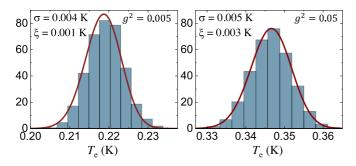


FIG. 7. Probability density functions for the qubit-temperature steady state for different values of the coupling g^2 . The (blue) histogram is generated from the numerical simulations. The full (red) line is the solution of Eq. (27). The values for the variance $\sigma = (\mathbb{E}[T_e(t) - \mathbb{E}(T_e(t))]^2)^{1/2}$ and the skewness $\xi = (\mathbb{E}[T_e(t) - \mathbb{E}(T_e(t))]^3)/\sigma^3$ obtained from the numerics are given in the figures. The parameters used for the simulations are in the caption of Fig. 2.

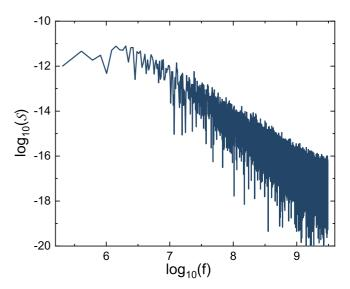


FIG. 8. Power spectrum, for $g^2 = \frac{10}{100}$. The spectrum decays with an ω^{-2} asymptotic law consistent with the Ornstein-Uhlenbeck approximation (37), (38).

state and the calorimeter temperature is governed by the Chapman-Kolmogorov master equation (18). Standard methods of asymptotic analysis reduce this equation to an effective Fokker-Planck equation for the probability distribution of the calorimeter temperature alone. In the asymptotic regime, we are able to make experimentally testable predictions about the dependence of statistical indicators of temperature fluctuations upon the qubit-calorimeter coupling constant.

The engineering of quantum integrated circuits of increasing tunability is in a phase of rapid development [40–42]. In particular, very recently, Ref. [43] has shown the realizability of a quantum heat valve to observe tunable heat transport between mesoscopic heat reservoirs at different temperatures. The laboratory implementation is a resonator-qubit-resonator assembly in which the qubit is capacitively embedded between two superconducting transmission lines each terminated by a normal metal resistor elements acting as mesoscopic heat reservoirs at different temperatures. The study of the heat flow in the presence of resonator elements thus appears as a natural direction towards which to extend the ideas of the present work.

ACKNOWLEDGMENTS

We warmly thank Bayan Karimi for discussions and help with the graphics. We also gratefully acknowledge discussions with Lara Ulčakar, Antti Kupiainen, and Dmitry Golubev. The work of B.D. is supported by DOMAST. B.D. and P.M.-G. also acknowledge support by the Centre of Excellence in Analysis and Dynamics of the Academy of Finland Grant No. 271983. The work of J.P.P. is funded through Academy of Finland Grant No. 312057 and from the European Union's Horizon 2020 research and innovation programme under the European Research Council (ERC) programme (Grant No. 742559).

APPENDIX A: TIME SCALES IN THE MODEL

Let $H(t) = H(t + T_p)$ be a T_p -periodic self-adjoint matrix acting on \mathbb{C}^d . Floquet theory, see e.g. [13,24–29,36], links up

solutions of the initial value problem

$$(H(t) - i\hbar \partial_t)\psi(t) = 0,$$

$$\psi(0) = \bar{\psi},$$

with the spectral problem

$$(H(t) - i\hbar\partial_t)\phi_{r,n}(t) = \epsilon_{r,n}\phi_{r,n}(t),$$

$$\phi_{r,n}(t + \mathsf{T}_p) = \phi_{r,n}(t),$$

in the Hilbert space $\mathcal{H} = \mathbb{C}^d \times L^2[0, \mathsf{T}_p]$. Namely, if we denote by F the fundamental solution of (A1),

$$\psi(t) = \mathsf{F}(t,0)\bar{\psi}, \ \ \forall \ \psi \in \mathbb{C}^d,$$
 (A1)

and by $\{e_r\}_{r=1}^d$ the orthonormal basis (Floquet's states) in \mathbb{C}^d diagonalizing the monodromy matrix

$$\mathsf{F}(\mathsf{T}_{\mathsf{p}},0)\boldsymbol{e}_{r} = e^{-\frac{i\epsilon_{r}\mathsf{T}_{\mathsf{p}}}{\hbar}}\boldsymbol{e}_{r},\tag{A2}$$

then, for r = 1, ..., d and $n \in \mathbb{Z}$, the identities

$$\phi_{r,n}(t) = e^{\frac{i}{\hbar}(\epsilon_r + \frac{2\pi n}{T_p})t} F_{t,0} \boldsymbol{e}_r, \tag{A3a}$$

$$\epsilon_{r,n} = \epsilon_r + \frac{2\pi n}{\mathsf{T}_{\mathsf{D}}}$$
 (A3b)

solve the spectral problem (A1). The eigenvalues (A3b) are the quasienergies; see Eq. (6) in the main text. The eigenvectors (A3a) form a complete basis of \mathcal{H} . Setting the quantum number n to zero conventionally specifies the first Brillouin zone. Note also that

$$\phi_{r,n}(0) = \boldsymbol{e}_r \tag{A4}$$

for all r, n.

An immediate consequence of the completeness of the $\phi_{r,n}$'s is that any solution of (A1) admits the expression

$$\psi(t) = \sum_{r=1}^{d} \sum_{n \in \mathbb{Z}} \phi_{r,n}(t) e^{-\frac{i\epsilon_{r,n}t}{\hbar}} \langle \langle \phi_{r,n} | \bar{\psi} \rangle \rangle. \tag{A5}$$

In (A5) $\langle\langle \cdots \rangle\rangle$ is the widely adopted physics notation for scalar product over \mathcal{H} , i.e., for any $f,g, \in \mathcal{H}$,

$$\langle\langle\phi_{r,n}|\bar{\psi}\rangle\rangle\equiv\langle f,g\rangle_{\mathcal{H}}=\int_{0}^{\mathsf{T}_{\mathsf{p}}}\frac{dt}{\mathsf{T}_{\mathsf{p}}}\langle f(t)|g(t)\rangle,$$

whereas

$$\langle f(t)|g(t)\rangle = \langle f(t),g(t)\rangle_{\mathbb{C}^d}$$

is the usual Dirac's notation for the scalar product over \mathbb{C}^d . Finally, the insertion in (A1) of the completeness relation in \mathbb{C}^d in terms of the Floquet basis $\{e_r\}_{r=1}^d$ combined with the definition (A3a) of eigenstates of the spectral problem in the first Brillouin zone yields the identity

$$\psi(t) = \sum_{r=1}^{d} \phi_{r,0}(t) e^{\frac{i\epsilon_{r,0}t}{\hbar}} \langle \boldsymbol{e}_r | \bar{\psi} \rangle.$$

This is the so-called Floquet's representation of solutions of (A1). As the coefficients $\langle e_r | \bar{\psi} \rangle$ do not depend upon time, their absolute square value admits the interpretation of population probability of the Floquet state r. See [27–29] for details.

APPENDIX B: QUBIT-ELECTRON INTERACTION

Let us consider the closed qubit-calorimeter dynamics. The Dirac's picture Hamiltonian is

$$\tilde{H}_{qe} = \mathsf{F}^{\dagger}(t,0)e^{\frac{iH_{e}t}{\hbar}}H_{qe}e^{-\frac{iH_{e}t}{\hbar}}\mathsf{F}(t,0), \tag{B1}$$

with F the flow (A1). The Hamiltonian is the sum of tensor products of operators independently acting on the Hilbert space of the qubit and of the electrons. The operator acting on the qubit Hilbert space always admits the representation

$$\mathsf{F}^{\dagger}(t,0)(\sigma_{+}+\sigma_{-})\mathsf{F}(t,0)$$

$$=\sum_{r,s=0}^{1}e^{i\frac{\epsilon_{r,0}-\epsilon_{s,0}}{\hbar}t}|\phi_{r,0}(0)\rangle\tilde{D}_{r,s}(t)\langle\phi_{s,0}(0)|,$$

where

$$\tilde{D}_{r,s}(t) = \langle \phi_{r,0}(t) | \sigma_+ + \sigma_- | \phi_{s,0}(t) \rangle.$$

The completeness for any t in \mathbb{C}^2 of the Floquet basis immediately implies

$$\tilde{D}_{0.0}(t) = -\tilde{D}_{1.1}(t).$$

Furthermore, $\tilde{D}_{r,s}(t)$ is a $2\pi/\omega_L$ periodic function the Fourier series whereof is amenable to the form

$$\tilde{D}_{r,s}(t) = \sum_{n \in \mathbb{Z}} e^{i\omega_L nt} D_{r,s,n},$$
(B2)

with $D_{r,n,s}$ defined by (7). The advantage of the Floquet representation is to couch the time dependence of the Dirac picture Hamiltonian into the form of a sum over purely oscillating exponentials as in the case of bipartite isolated systems.

In the weak-coupling scaling limit, at leading order we consider transitions occurring for nonvanishing matrix elements of (B1) satisfying the resonance condition

$$\eta_k - \eta_l = \epsilon_{r,0} - \epsilon_{s,0} + n\hbar\omega_L$$

where η_k , η_l are energy levels of the free electron Hamiltonian. These considerations [10] fix the form of the Lindblad operators (5).

Finally, to explain the Bose-Einstein distribution appearing in (11), we observe that the emission of $\hbar\omega$ energy from the qubit to the calorimeter occurs with rate

$$\mathcal{R}(\omega) \propto \frac{g^2}{N^2} \sum_{i,j} f_{T_e}(\eta_i) \left[1 - f_{T_e}(\eta_j) \right] \frac{\sin\left(\frac{\eta_i - \eta_j - \hbar\omega}{\hbar}t\right)}{\eta_i - \eta_j - \hbar\omega}, \quad (B3)$$

where t is the duration of the interaction, η_i denotes the ith electron energy level, and

$$f_{T_e}(\eta) = \frac{1}{e^{(\eta - \mu)/(k_B T_e)} + 1}$$
 (B4)

is the Fermi-Dirac distribution at temperature T_e . In the large N limit, we approximate the double sum over the electron energy levels with a double integral. The integrand is then amenable to further simplifications. The weak-coupling scaling limit yields

$$\frac{\sin\left(\frac{\eta_i-\eta_j-\hbar\omega}{\hbar}t\right)}{\eta_i-\eta_j-\hbar\omega}\stackrel{t\uparrow\infty}{\to}\hbar\pi\delta(\eta_i-\eta_j-\hbar\omega).$$

Moreover, the low-temperature limit permits one to set the energy density of states to a constant value in the region where the integrand is sensibly different from zero [44]. Finally, we can extend the range of integration to the full real axis. The upshot is

$$\mathcal{R}(\omega) \propto g^2 \int_{\mathbb{R}} \mathrm{d}E \, f_{T_e}(E) ig(1 - f_{T_e}(E - \hbar \omega)ig).$$

We avail ourselves of the identity

$$f_{T_e}(E) \left(1 - f_{T_e}(E - \hbar \omega) \right)$$

$$= \frac{e^{\hbar \omega / (K_B T_e)}}{e^{\hbar \omega / (K_B T_e)} - 1} \left(f_{T_e}(E - \hbar \omega) - f_{T_e}(E) \right)$$
(B5)

to couch the integral into the form

$$\mathcal{R}(\omega) \approx \frac{g^2 e^{\hbar \omega/(k_B T_e)}}{e^{\hbar \omega/(k_B T_e)} - 1} \int_{\mathbb{R}} dE (f(E - \hbar \omega) - f(E)) \quad (B6)$$

and, upon noticing that

$$\frac{d\mathcal{R}}{d\omega}(\omega) \approx -\frac{g^2 e^{\hbar\omega/(k_B T_e)}}{e^{\hbar\omega/(k_B T_e)} - 1} \int_{\mathbb{R}} dE \frac{1}{\hbar} \frac{d}{dE} f(E - \hbar\omega),$$

we finally get into

$$\mathcal{R}(\omega) pprox rac{g^2 \hbar \omega \, e^{\hbar \omega/(k_B T_e)}}{e^{\hbar \omega/(k_B T_e)} - 1}.$$

APPENDIX C: ELECTRON-PHONON INTERACTION

For reader convenience, we summarize here the calculation of the first two moments of the energy flux between the phonon and the electron reservoirs. We perform the calculation under the following hypotheses [15].

(i) The electron gas

$$H_e = \sum_k \eta_k c_k^{\dagger} c_k$$

is initially at equilibrium at a uniform temperature $T_e \ll T_F$ with T_F the Fermi temperature. The energy of an electron having wave number k is

$$\eta_k = \frac{\hbar k^2}{2m}, \quad k = ||\boldsymbol{k}||.$$

(ii) The phonon gas

$$H_p = \sum_k \hbar \omega_k b_k^{\dagger} b_k$$

is initially at equilibrium with a uniform temperature $T_p \ll T_D$ with T_D the Debye temperature [32]. In this temperature limit, phonons obey a linear dispersion relation

$$\omega_k = v_s k$$
,

with v_s the speed of sound and k = ||k|| for k the phonon wavelength.

(iii) The interaction between the phonons and the electrons in the material is given by

$$H_{ep} = \kappa \sum_{\mathbf{k},\mathbf{q}} \omega_q^{1/2} (c_{\mathbf{k}}^{\dagger} c_{\mathbf{k}-\mathbf{q}} b_{\mathbf{q}} + c_{\mathbf{k}}^{\dagger} c_{\mathbf{k}-\mathbf{q}} b_{\mathbf{q}}^{\dagger}). \tag{C1}$$

The sum in (C1) ranges over energies sufficiently close to the Fermi surface.

- (iv) Scattering processes with outcoming phonons with wave numbers in a different Brillouin zone than incoming ones are negligible (no "umklapp" [32]).
- (v) The dimensions of the metal are much longer than the average phonon wavelength. This means that sums over wave numbers can be replaced by integrals over approximately *constant* density of states *D* for phonons and *N* for electrons.

Following [16] we evaluate the average heat current in terms of the current operator \mathfrak{J} defined by

$$J = \frac{d}{dt} \operatorname{Tr} \left(\frac{H_e - H_p}{2} \boldsymbol{\rho}_t \right) \equiv \operatorname{Tr}(\mathfrak{J} \boldsymbol{\rho}_t). \tag{C2}$$

Here ρ_t is the state operator of the phonon-electron system in Schrödinger's picture. The Liouville–von Neumann equation yields

$$\mathfrak{J} = -\frac{i\kappa}{2\hbar} \sum_{k,q} \omega_q^{1/2} \Omega_{k,q} (a_k^{\dagger} a_{k-q} c_q - a_{k-q}^{\dagger} a_k c_q^{\dagger}),$$

with $\Omega_{k,q} = \omega_q + \eta_k - \eta_{\|k-q\|}$. Turning to Dirac's picture and writing $\tilde{\mathfrak{J}}$ for heat current in said picture, within leading-order accuracy in the weak-coupling limit [10] the average heat current

$$J = i \operatorname{Tr} \int_0^t ds [\tilde{H}_{pe}(s), \tilde{\mathfrak{J}}(t)] \boldsymbol{\rho}_0 + \text{h.o.t.}$$

is amenable [14,15] to the difference $J = J_a - J_e$ of two terms physically corresponding to the absorption and the emission of one phonon by the electron gas. Under the aforementioned hypotheses (i)–(v), the absorption term is [15]

$$J_a = C \int d^3q \, n_{T_p}(\omega_q) \left(n_{T_e}(\omega_q) + 1 \right) \hbar^2 \omega_q^2 I(\omega_q), \quad (C3)$$

while emission is

$$J_e = C \int d^3q \left(n_{T_p}(\omega_q) + 1 \right) n_{T_e}(\omega_q) \hbar^2 \omega_q^2 I(\omega_q), \quad (C4)$$

with

$$I(\omega_q) = \int d^3k \left(f_{T_e}(\eta_{k-q}) - f_{T_e}(\eta_k) \right) \delta(\eta_k - \eta_{\parallel k - q \parallel} - \hbar \omega_q).$$
(C5)

In writing (C3), (C4) we defined $C = 2\pi DN\kappa^2\hbar^{-1}$ and we took advantage of the explicit form of the Fermi-Dirac (B4) and Bose-Einstein distributions

$$n_{T_p}(\omega_q) = \frac{1}{e^{\hbar \omega_q/(k_B T_p)} - 1}$$

and of the identity (B5). We also exploited the fact that the Dirac δ in (C5) fixes the difference $\eta_{\|k-q\|} - \eta_k = \omega_q$ to a k independent value. The integral (C5) is most conveniently evaluated in polar coordinates

$$I(\omega_q)$$

$$= 2\pi \int_0^\infty dk \, k^2 \int_{-1}^1 dz \, i(k, z; \omega_q) \delta\left(\hbar \omega_q + \frac{\omega_q k z}{m v_s} - \eta_q\right),$$

where z is the angle between k and q, and

$$i(k,z;\omega_q) = f_{T_e} \left(\eta_k + \eta_q - \frac{\omega_q k z}{m v_s} \right) - f_{T_e}(\eta_k).$$

Upon evaluating the integral over z we find

$$I(\omega_q) = rac{2\pi m^2 v_s}{\hbar^4 \omega_q} \int_{E_{
m min}}^{+\infty} dE ig(f_{T_e}(E - \hbar \omega_q) - f_{T_e}(E) ig)$$

having set $E = \frac{\hbar^2 |k|^2}{2m}$ and

$$E_{\min} = \frac{\hbar^2}{2m} \left(\frac{\omega_q}{2v_s} + \frac{v_s m}{\hbar} \right)^2.$$

The remaining integrand is peaked around μ . Under our working hypotheses (see [14,15]), the chemical potential satisfies $\mu \gg \frac{\hbar^2}{2m} (\frac{q}{2} + \frac{v_s m}{\hbar})^2$, allowing us to write

$$I(\omega_q) pprox rac{2\pi m^2 v_s}{\hbar^4 \omega_q} \int_{-\infty}^{+\infty} dE ig(f_{T_e}(E - \hbar \omega_q) - f_{T_e}(E) ig)$$

whence

$$I(\omega_q) pprox rac{2\pi m^2 v_s}{\hbar^3}.$$

We thus get into

$$J = J_a - J_e$$

$$= \frac{2\pi m^2 C v_s}{\hbar^3} \int d^3 q \left(n_{T_p}(\omega_q) - n_{T_e}(\omega_q) \right) \omega_q^2. \quad (C6)$$

The remaining integral is the proportional to the difference between two averages with respect to the Bose-Einstein distribution. It can be evaluated by standard techniques; see, e.g., Ref. [32]. The final result is

$$J = \Sigma V \left(T_n^5 - T_e^5 \right), \tag{C7}$$

where V is the volume of the metal and [16]

$$\Sigma = \frac{12\kappa^2 \zeta(5) m k_{\rm B}^5}{\pi k_F v_s^2 \hbar^6},\tag{C8}$$

with ζ the Riemann zeta functions and k_F the Fermi momentum. The definition of Σ hinges upon setting $D = V/(2\pi)^3$ for the phonon density of states.

The evaluation of current correlation function

$$C_t = \operatorname{Tr} U_t^{\dagger} \mathfrak{J} U_t \mathfrak{J} \boldsymbol{\rho}_0$$

with

$$U_t = \exp\left(-\iota \frac{H_e + H_p + H_{pe}}{\hbar}t\right)$$

proceeds along the same lines as above. We refer to [16] for details. Within leading accuracy and at $T_e = T_p$ we get into

$$\int_{-\infty}^{\infty} dt \, \mathcal{C}_t = 10 \Sigma V k_B T_p^6. \tag{C9}$$

We use this result to weight Brownian fluctuations in the temperature process.

APPENDIX D: MASTER EQUATION

In this Appendix we derive the master equation (18). We start by writing the probability (17) in the form

$$P_r(X,t) = \mathsf{E}(|\langle \boldsymbol{e}_r | \psi(t) \rangle|^2 \delta(\xi(t) - X)),\tag{D1}$$

where E(.) is the average and $e_r = \phi_{r,0}(0)$. We find the master equation by evaluating

$$dP_r(X,t) = \mathsf{E} \, \mathsf{d}(|\langle e_r | \psi(t) \rangle|^2 \delta(\xi(t) - X)). \tag{D2}$$

Let us call $f(\psi_t, \psi_t^*, \xi) = |\langle e_r | \psi \rangle|^2 \delta(\xi - X)$. The differential of f is

$$\begin{split} df(\psi,\psi^*,\xi) & \equiv f(\psi+d\psi,\psi^*+d\psi^*,\xi+d\xi) - f(\psi,\psi^*,\xi) \\ & = \sum_{\substack{p=1\\p=k_1+k_2+k_3}}^{\infty} \frac{(d\xi)^{k_1}(d\psi^*)^{k_2}(d\psi)^{k_3}}{k_1!k_2!k_3!} \partial_{\xi}^{k_1} \partial_{\psi^*}^{k_2} \partial_{\psi}^{k_3} f(\psi,\psi^*,\xi). \end{split}$$

We then use (4) and (16) to express the differentials $d\psi$, $d\psi^*$, and $d\xi$, in terms of the time differential dt and the increments dw and dv of the Wiener and Poisson processes. The rules of stochastic calculus, see, e.g., Ref. [45], impose $dw^2(t) = t$, $dw(t)dv_{r,n}(t) = 0$, and $dv_{r,n}(t)dv_{r',n'}(t) = \delta_{r,r'}\delta_{n,n'}dv_{r,n}(t)$. We thus get into the Itô-Poisson stochastic differential

$$df(\psi, \psi^*, \xi) = \mathcal{L}_{\xi}^{\dagger} f(\psi, \psi^*, \xi) dt$$

$$+ \frac{\sqrt{10\Sigma V k_B} T_p^3}{\gamma} \partial_{\xi} f(\psi, \psi^*, \xi) dw(t)$$

$$- \frac{i}{\hbar} (G(\psi) \partial_{\psi} - G^*(\psi) \partial_{\psi^*}) f(\psi, \psi^*, \xi) dt$$

$$+ d_{\text{imm}} f(\psi, \psi^*, \xi). \tag{D3}$$

 \mathcal{L}^{\dagger} is the $\mathbb{L}^{(2)}$ adjoint of (19) with respect to the Lebesgue measure

$$\mathcal{L}_{\xi}^{\dagger} f = \frac{\sum V}{N \gamma} \left(T_p^5 - \xi^{5/2} \right) \partial_{\xi} f + \frac{10 \sum V k_B T_p^6}{2N^2 \gamma^2} \partial_{\xi}^2 f.$$

Furthermore, we can couch

$$\begin{split} &-\frac{i}{\hbar}(G(\psi)\partial_{\psi}-G^{*}(\psi)\partial_{\psi^{*}})|\langle\boldsymbol{e}_{r}|\psi\rangle|^{2}\delta(\xi-X) \\ &=\sum_{\substack{|s|\leqslant 1\\|n|\leqslant \mathcal{N}}}\Gamma(\omega_{s,n},\xi)\|\boldsymbol{A}_{s,n}\psi\|^{2}|\langle\boldsymbol{e}_{r}|\psi\rangle|^{2}\delta(\xi-X) \\ &-\sum_{\substack{|s|\leqslant 1\\|n|\leqslant \mathcal{N}}}\Gamma(\omega_{s,n},\xi)\operatorname{Re}\langle\boldsymbol{e}_{r}|\boldsymbol{A}_{s,n}^{\dagger}\boldsymbol{A}_{s,n}|\psi\rangle\langle\psi|\boldsymbol{e}_{r}\rangle\delta(\xi-X) \end{split}$$

into the form

$$-i\hbar(G(\psi)\partial_{\psi} - G^{*}(\psi)\partial_{\psi^{*}})\|\langle \mathbf{e}_{r}|\psi\rangle\|^{2}\delta(\xi - X)$$

$$= \sum_{\substack{|s| \leqslant 1\\|n| \leqslant \mathcal{N}}} \Gamma(\omega_{s,n},\xi)\|A_{s,n}\psi\|^{2}\langle \mathbf{e}_{r}|\psi\rangle|^{2}\delta(\xi - X)dt$$

$$- \sum_{\substack{r'=0,1\\|n| \leqslant \mathcal{N}}} \mathcal{G}_{r',r,n}(\xi)\langle \mathbf{e}_{r}|\psi\rangle|^{2}\delta(\xi - X)dt \qquad (D4)$$

having used (5), (7) to derive

$$\sum_{|s| \leq 1} \Gamma(\omega_{s,n}, \xi) \operatorname{Re}(\langle \boldsymbol{e}_r | A_{s,n}^{\dagger} A_{s,n} | \psi \rangle \langle \psi, \boldsymbol{e}_r \rangle)$$

$$= \Gamma(\omega_{0,n}, \xi) |D_{1,1,n}|^2 \langle \boldsymbol{e}_r | \psi \rangle$$

$$+ (\delta_{r,0} \Gamma(\omega_{1,n}, \xi) |D_{1,0,n}|^2 + \delta_{r,1} \Gamma(\omega_{-1,n}, \xi) |D_{0,1,n}|^2) \langle \boldsymbol{e}_r | \psi \rangle$$

and the definition (21) for $\mathcal{G}_{r',r,n}(\xi)$. The last term on the right-hand side of (D3) is purely due to jumps,

$$\begin{split} d_{\text{jump}}f(\psi,\psi^*,\xi) &= -\sum_{\substack{s=-1\\|n|\leqslant \mathcal{N}}}^{1} d\nu_{s,n} f(\psi,\psi^*,\xi) \\ &+ \sum_{\substack{|s|\leqslant 1\\|s|\leqslant 1}} d\nu_{s,n} f\bigg(\frac{(A_{s,n}\psi)}{\|A_{s,n}\psi\|}, \frac{(A_{s,n}\psi)^*}{\|A_{s,n}\psi\|}, \xi + \frac{\hbar\omega}{N\gamma}\bigg), \end{split}$$

or more explicitly

$$d_{\text{jump}} f(\psi, \psi^*, \xi)$$

$$= -\sum_{\substack{s=-1\\|n| \leqslant \mathcal{N}}}^{1} d\nu_{s,n} \langle \mathbf{e}_{r} | \psi \rangle |^{2} \delta(\xi - X) dt$$

$$+ \sum_{\substack{s=-1\\|n| \leqslant \mathcal{N}}}^{1} d\nu_{s,n} \frac{|\langle \mathbf{e}_{r} | A_{s,n} | \psi \rangle |^{2}}{\|A_{s,n} \psi \|^{2}} \delta\left(\xi + \frac{\hbar \omega_{s,n}}{N \gamma} - X\right). \quad (D5)$$

Taking the expectation value of (D3) brings about several simplifications. To start with, the term proportional to the increment of the Wiener vanishes owing to the Itô prescription [45], whereas the identity

$$\mathsf{E}(|\langle \boldsymbol{e}_r | \psi_t \rangle|^2 \mathcal{L}_{\xi} \delta(\xi - X)) = \mathcal{L}_X P_r(X, t)$$

holds in consequence of the properties of the Dirac- δ distribution. By (10), the expectation value of (D5) yields

$$\mathsf{E}(d_{\mathrm{iump}} f(\psi, \psi^*, \xi))$$

$$= -\sum_{\substack{s=-1\\|n|\leqslant \mathcal{N}}}^{1} \mathsf{E}(\Gamma(\omega_{s,n},\xi) \|A_{s,n}\psi\|^{2} \langle \boldsymbol{e}_{r}|\psi\rangle|^{2} \delta(\xi-X)) dt$$

$$+ \sum_{\substack{r'=0,1}}^{1} \mathsf{E}\left[\mathcal{G}_{r,r',n}(\xi) \langle \boldsymbol{e}_{r'}|\psi\rangle|^{2} \delta\left(\xi + \frac{\hbar \omega_{r-r',n}}{N\gamma} - X\right)\right] dt$$

having also used (5) to evaluate

$$|\langle \mathbf{e}_{r} | A_{s,n} | \psi \rangle|^{2} = \delta_{s,0} |D_{1,1,n}|^{2} |\langle \mathbf{e}_{r} | \psi \rangle|^{2} + (\delta_{s,1} \delta_{r,1} + \delta_{s,-1} \delta_{r,0}) |D_{r,r-s,n}|^{2} |\langle \mathbf{e}_{r-s} | \psi \rangle|^{2}$$

and the definition (21) of the rates of the master equation. If we contrast this last result with (D4) we notice that the first term on the right-hand side of both expressions mutually cancel. Gathering all nonvanishing contributions, and recalling the definitions (20), (21), we obtain

$$\frac{d}{dt}P_{r}(X,t) = \mathcal{L}_{X}P_{r}(X,t) + \sum_{\substack{r'=0,1\\|n| \leqslant \mathcal{N}}} \mathcal{G}_{r,r',n} \left(X - \frac{\hbar \omega_{r-r',n}}{N\gamma} \right) P_{r'} \times \left(X - \frac{\hbar \omega_{r-r',n}}{N\gamma}, t \right) - \sum_{\substack{r'=0,1\\|n| \leqslant \mathcal{N}}} \mathcal{G}_{r',r,n}(X) P_{r}(X,t), \quad (D6)$$

which is (18).

APPENDIX E: TEMPERATURE PROCESS

We analyze here the perturbative solution of (23) up to order $O(\varepsilon^2)$.

a. Order ε^0 . The lowest order satisfies

$$\sum_{s=0}^{1} \left(\mathbb{G}_{r,s}^{(0)}(X) Q_s(X) - \mathbb{G}_{s,r}^{(0)}(X) Q_r(X) \right) = 0, \quad \text{(E1a)}$$

$$Q_0(X) + Q_1(X) = 1.$$
 (E1b)

It is helpful to represent the condition (E1a) in the matrix form

$$\mathbb{M}(X) \mathbf{Q}(X) = 0,$$

where M is the two-dimensional matrix:

$$\mathbb{M}(X) = \begin{bmatrix} -\mathbb{G}_{1,0}^{(0)}(X) & \mathbb{G}_{0,1}^{(0)}(X) \\ \mathbb{G}_{1,0}^{(0)}(X) & -\mathbb{G}_{0,1}^{(0)}(X) \end{bmatrix}.$$
 (E2)

As required by probability conservation, columns of (E2) add up to zero. The solution of (E1a) is the thermal state for the qubit at temperature $T = \sqrt{X}$

$$Q_r(X) = \frac{\mathbb{G}_{r,1-r}^{(0)}(X)}{\mathbb{G}_{1,0}^{(0)}(X) + \mathbb{G}_{0,1}^{(0)}(X)} \quad r = 0,1,$$
(E3)

which in vector notation is (25).

b. Order ε . The first-order correction solves

$$\sum_{s=0}^{1} \mathbb{M}_{rs}(X) \bar{P}_{s}^{(1)}(X,t)$$

$$= -\dot{F}^{(0)}(X,t) Q_{r}(X)$$

$$+ \sum_{s=0}^{1} \left(\mathcal{L}_{X}^{(1)} \delta_{rs} + \partial_{X} \mathbb{G}_{rs}^{(1)}(X) \right) Q_{s}(X) F^{(0)}(X,t). \quad (E4)$$

By Fredholm's alternative [17], linear nonhomogeneous equations generated by a Hilbert expansion (24) are solvable if the nonhomogeneous term is orthogonal to the kernel of the adjoint \mathbb{M}^{\dagger} of the leading-order linear operator \mathbb{M} [17].

The spectral analysis of IM shows that the dual zero mode equation

$$\mathbf{M}^{\dagger} \mathbf{Z} = 0$$

yields (30). We choose the normalization of \mathbf{Z} such that (E1b) can be rewritten as the scalar product

$$\langle \mathbf{Z} | \mathbf{Q} \rangle \equiv \sum_{r=0}^{1} Z_r Q_r(X) = 1.$$
 (E5)

The quantity λ introduced in (32) is the nonvanishing eigenvalue of \mathbb{M} , \mathbb{M}^{\dagger} . The corresponding left eigenvector is $\mathbf{Q}^{\perp}(X)$, as defined in Eq. (34),

$$\mathbb{M}^{\dagger}(X) \mathbf{Q}^{\perp}(X) = \lambda(X) \mathbf{Q}^{\perp}(X), \tag{E6}$$

with \mathbb{J} defined by (33), so that

$$\sum_{r=0}^{1} Q_r^{\perp}(X)Q_r(X) = \langle \mathbb{J} \mathbf{Q} | \mathbf{Q} \rangle = 0$$

as J is real antisymmetric. The right eigenvector is

$$\mathbb{M}(X)V(X) = \lambda(X)V(X), \tag{E7a}$$

$$V(X) = \begin{bmatrix} -1\\1 \end{bmatrix} = \mathbb{J} \mathbf{Z},\tag{E7b}$$

normalized so that

$$\sum_{r=0}^{1} Q_r^{\perp}(X) V_r(X) = 1.$$

Finally, we notice that for any X we can write the completeness relation in \mathbb{C}^2 of left and right eigenvectors of \mathbb{M} as

$$1 = |Q\rangle\langle Z| + |V\rangle\langle Q^{\perp}|. \tag{E8}$$

Projecting (E4) onto the zero mode (30) yields the solvability condition

$$\dot{F}^{(0)}(X,t) = \mathcal{L}_{\mathbf{Y}}^{(1)} F^{(0)}(X,t) + \partial_{X} I^{(1)}(X) F^{(0)}(X,t), \quad (E9)$$

with $J^{(1)}$ respectively defined by (26) and (31a). This equation determines $F^{(0)}$. From the probabilistic point of view $F^{(0)}$ is within leading-order approximation the probability density for the squared temperature X. From the geometric slant, $F^{(0)}$ is, within the same accuracy, the coordinate in the Q, V basis of the solution of (23):

$$F^{(0)} = \langle \boldsymbol{Z} | \boldsymbol{P}^{(0)} \rangle.$$

The projection of (E4) onto (34) yields

$$\lambda \sum_{r=0}^{1} Q_r^{\perp} \bar{P}_r^{(1)} = \sum_{r,s=0}^{1} Q_r^{\perp} (\mathcal{L}_X^{(1)} \delta_{rs} + \partial_X \mathbb{G}_{rs}^{(1)}) Q_s F^{(0)}.$$

This equation yields the component along V of

$$\bar{\boldsymbol{P}}^{(1)} = F^{(1)} \boldsymbol{Q} + F_{V}^{(1)} \boldsymbol{V},$$

where

$$F^{(1)} = \langle \mathbf{Z} | \mathbf{P}^{(1)} \rangle = \bar{P}_0^{(1)}(X, t) + \bar{P}_1^{(1)}(X, t),$$

$$F_V^{(1)} = \frac{\langle \mathbf{Q}^{\perp} | \mathbf{P}^{(1)} \rangle}{\lambda}$$

$$= \frac{1}{\lambda} \langle \mathbf{Q}^{\perp} | \left(\mathcal{L}_X^{(1)} \mathbf{Q} \right) F^{(0)} + \partial_X (\mathbb{G}^{(1)} \mathbf{Q} F^{(0)}) \right). \quad (E10)$$

c. Order ε^2 . The second-order equation is

$$\begin{split} &\sum_{s=0}^{1} \mathbb{M}_{rs} \bar{P}_{s}^{(2)} \\ &= -\partial_{t} \bar{P}_{r}^{(1)} + \mathcal{L}_{X}^{(1)} \bar{P}_{r}^{(1)} \\ &+ \sum_{s=0}^{1} \partial_{X} \left(\mathbb{G}_{rs}^{(1)} P_{s}^{(1)} \right) + \mathcal{L}_{X}^{(2)} Q_{r} F^{(0)} + \sum_{s=0}^{1} \partial_{X} \left(\mathbb{G}_{rs}^{(2)} Q_{s} F^{(0)} \right). \end{split}$$

The solvability condition is

$$\partial_t F^{(1)} = \mathcal{L}_X^{(1)} F^{(1)} + \mathcal{L}_X^{(2)} F^{(0)}$$

$$+ \sum_{r,s=0}^{1} \left(\partial_X \mathbb{G}_{rs}^{(1)} P_s^{(1)} + \frac{1}{2} \partial_X^2 \mathbb{G}_{rs}^{(2)} Q_s F^{(0)} \right)$$

or equivalently in the scalar product notation

$$\partial_{t}F^{(1)} = \mathcal{L}_{X}^{(1)}F^{(1)} + \mathcal{L}_{X}^{(2)}F^{(0)} + \partial_{X}\langle \mathbf{Z}|\mathbb{G}^{(1)}\mathbf{Q}\rangle F^{(1)}
+ \partial_{X}\frac{\langle \mathbf{Z}|\mathbb{G}^{(1)}\mathbf{V}\rangle\langle \mathbf{Q}^{\perp}|(\mathcal{L}_{X}^{(1)}\mathbf{Q})\rangle}{\lambda}F^{(0)}
+ \partial_{X}\frac{\langle \mathbf{Z}|\mathbb{G}^{(1)}\mathbf{V}\rangle\langle \mathbf{Q}^{\perp}|\partial_{X}(\mathbb{G}^{(1)}\mathbf{Q}F^{(0)})\rangle}{\lambda}
+ \frac{1}{2}\partial_{X}^{2}\langle \mathbf{Z}|\mathbb{G}^{(2)}\mathbf{Q}\rangle F^{(0)}.$$
(E11)

We get into

$$\partial_t F^{(1)} = \mathcal{L}_X^{(1)} F^{(1)} + \mathcal{L}_X^{(2)} F^{(0)} - \partial_X \left(\sum_{i=1}^2 J^{(i)} F^{(i)} \right) + \frac{1}{2} \partial_X^2 (SF^{(0)}), \quad (E12)$$

where $j^{(1)}$ and $j^{(2)}$ are respectively specified by (31a), (31b) and the diffusion coefficient S is defined by Eq. (35) in the main text.

d. Order $O(\varepsilon^2)$ accuracy approximation. Let us now define $F(X,t) = F_0(X,t) + \varepsilon F_1(X,t)$, then summing Eq. (E9) and ε times (E12) reconstruct within $O(\varepsilon)$ accuracy the Fokker-Planck equation (27).

e. Positivity of the diffusion coefficient. By construction the matrix $\mathbb{G}^{(2)}$ has positive components. Hence

$$\Lambda^{(1)}(X) > 0$$

because it is the sum of positive addends. To prove that

$$\Delta^{(2)}(X) > 0.$$

we observe that the two-dimensional matrix \mathbb{G}_1 has the form

$$\mathbb{G}^{(1)} = \begin{bmatrix} m_1 & m_2 \\ -m_3 & m_1 \end{bmatrix}$$

for $m_i \ge 0$ and i = 1,2,3. Hence

$$\begin{split} \Delta^{(2)}(X) &= 2 \frac{\langle \mathbf{Z} | \mathbb{G}^{(1)} \mathbb{J} \mathbf{Z} \rangle \langle \mathbf{Q}^{\perp} | \mathbb{G}^{(1)} \mathbb{J}^{-1} \mathbf{Q}^{\perp} \rangle}{\lambda} \\ &= 2 \frac{\left(\sum_{r=0}^{1} Z_{r}^{2} m_{r}\right) \left[\sum_{s=0}^{1} (Q_{s}^{\perp})^{2} m_{s}\right]}{|\lambda|} \geqslant 0. \end{split}$$

- [1] J. P. Pekola, P. Solinas, A. Shnirman, and D. V. Averin, New J. Phys. 15, 115006 (2013).
- [2] M. Büttiker, Phys. Rev. B 36, 3548 (1987).
- [3] V. Bouchiat, D. Vion, P. Joyez, D. Esteve, and M. H. Devoret, Phys. Scr. T76, 165 (1998).
- [4] D. R. Schmidt, C. S. Yung, and A. N. Cleland, Appl. Phys. Lett. 83, 1002 (2003).
- [5] S. Gasparinetti, K. L. Viisanen, O.-P. Saira, T. Faivre, M. Arzeo, M. Meschke, and J. P. Pekola, Phys. Rev. Appl. 3, 014007 (2015).
- [6] K. L. Viisanen, S. Suomela, S. Gasparinetti, O.-P. Saira, J. Ankerhold, and J. P. Pekola, New J. Phys. 17, 055014 (2015).
- [7] A. Kupiainen, P. Muratore-Ginanneschi, J. Pekola, and K. Schwieger, Phys. Rev. E **94**, 062127 (2016).
- [8] J. Dalibard, Y. Castin, and K. Mölmer, Phys. Rev. Lett. 68, 580 (1992).
- [9] H. Carmichael, An Open Systems Approach to Quantum Optics: Lectures Presented at the Universit Libre de Bruxelles, 1991, Lecture Notes in Physics (Springer, Berlin, 1993).
- [10] H.-P. Breuer and F. Petruccione, in *The Theory of Open Quantum Systems*, reprint ed. (Oxford University Press, Oxford, 2002), pp. XXII, 636.
- [11] T. L. van den Berg, F. Brange, and P. Samuelsson, New J. Phys. 17, 075012 (2015).
- [12] E. Marinari and G. Parisi, Europhys. Lett. 19, 451 (1992).
- [13] H.-P. Breuer and F. Petruccione, Phys. Rev. A 55, 3101 (1997).
- [14] M. I. Kaganov, I. M. Lifshitz, and L. V. Tanatarov, J. Exptl. Theoret. Phys. (USSR) 31, 232 (1956).
- [15] F. C. Wellstood, C. Urbina, and J. Clarke, Phys. Rev. B 49, 5942 (1994).
- [16] J. P. Pekola and B. Karimi, J. Low Temp. Phys. 1 (2018).
- [17] G. A. Pavliotis and A. M. Stuart, in *Multiscale Methods: Averaging and Homogenization*, Texts in Applied Mathematics Vol. 53 (Springer, New York, 2008), p. 307.
- [18] C. W. Gardiner, in *Stochastic Methods: an Handbook for the Natural and Social Sciences*, 4th ed., Springer Series in Synergetics Vol. 13 (Springer, New York, 2009), pp. XVIII, 447.
- [19] A. J. Leggett, *Quantum Tunnelling in Condensed Media* (North-Holland, Amsterdam, 1992), Vol. 34.
- [20] M. H. Devoret, A. Wallraff, and J. M. Martinis, in *Quantum Entanglement and Information Processing (Les Houches Session LXXIX)*, edited by J. Raimond, J. J. Dalibard, and D. Esteve, Lecture Notes of the Les Houches Summer School Vol. 79 (Elsevier, New York, 2003), pp. 443–485.
- [21] M. H. Devoret and R. J. Schoelkopf, Science 339, 1169 (2013).
- [22] J. Koch, T. M. Yu, J. Gambetta, A. A. Houck, D. I. Schuster, J. Majer, A. Blais, M. H. Devoret, S. M. Girvin, and R. J. Schoelkopf, Phys. Rev. A 76, 042319 (2007).

- [23] F. Giazotto, T. T. Heikkilä, A. Luukanen, A. M. Savin, and J. P. Pekola, Rev. Mod. Phys. 78, 217 (2006).
- [24] J. H. Shirley, Phys. Rev. 138, B979 (1965).
- [25] Y. B. Zel'dovich, J. Exp. Theor. Phys. 24, 1006 (1967).
- [26] H. Sambe, Phys. Rev. A 7, 2203 (1973).
- [27] M. Grifoni and P. Hänggi, Phys. Rep. 304, 229 (1998).
- [28] M. Holthaus, J. Phys. B: At. Mol. Opt. Phys. 49, 013001 (2016).
- [29] B. Donvil, J. Stat. Mech. (2018) 043104.
- [30] H. Fröhlich, Proc. R. Soc. A 215, 291 (1952).
- [31] G. H. Mahan, in *Condensed Matter in a Nutshell* (Princeton University Press, Princeton, NJ, 2011), pp. XII, 592.
- [32] N. W. Ashcroft and D. Mermin, in *Solid State Physics*, 1st ed. (Saunders College Publishing, Philadelphia, 1976), p. 848.
- [33] H. Pothier, S. Guéron, N. O. Birge, D. Esteve, and M. H. Devoret, Phys. Rev. Lett. **79**, 3490 (1997).
- [34] C. Wang, C. Axline, Y. Y. Gao, T. Brecht, L. Frunzio, M. H. Devoret, and R. J. Schoelkopf, Appl. Phys. Lett. 107, 162601 (2015).
- [35] J. P. Pekola, P. Muratore-Ginanneschi, A. Kupiainen, and Y. M. Galperin, Phys. Rev. E 94, 022123 (2016).
- [36] R. Blümel, A. Buchleitner, R. Graham, L. Sirko, U. Smilansky, and H. Walther, Phys. Rev. A 44, 4521 (1991).
- [37] E. Geva, R. Kosloff, and J. L. Skinner, J. Chem. Phys. 102, 8541 (1995).
- [38] P. Solinas, D. V. Averin, and J. P. Pekola, Phys. Rev. B 87, 060508(R) (2013).
- [39] F. W. J. Hekking, A. O. Niskanen, and J. P. Pekola, Phys. Rev. B 77, 033401 (2008).
- [40] N. Cottet, S. Jezouin, L. Bretheau, P. Campagne-Ibarcq, Q. Ficheux, J. Anders, A. Auffèves, R. Azouit, P. Rouchon, and B. Huard, Proc. Natl. Acad. Sci. USA 114, 7561 (2017).
- [41] Y. Masuyama, K. Funo, Y. Murashita, A. Noguchi, S. Kono, Y. Tabuchi, R. Yamazaki, M. Ueda, and Y. Nakamura, Nat. Commun. 9, 1291 (2018).
- [42] M. Partanen, K. Y. Tan, S. Masuda, J. Govenius, R. E. Lake, M. Jenei, L. Grönberg, J. Hassel, S. Simbierowicz, V. Vesterinen, J. Tuorila, T. Ala-Nissila, and M. Möttönen, Sci. Rep. 8, 6325 (2018).
- [43] A. Ronzani, B. Karimi, J. Senior, Y.-C. Chang, J. T. Peltonen, C. Chen, and J. P. Pekola, arXiv:1801.09312.
- [44] G.-L. Ingold and Y. V. Nazarov, in *Single Charge Tunneling*, edited by H. Grabert and M. H. Devoret, NATO ASI Series B: Physics (Plenum Press, New York, 1992), Vol. 294, pp. 21–107, arXiv:cond-mat/0508728.
- [45] K. Jacobs, in *Stochastic Processes for Physicists. Understanding Noisy Systems* (Cambridge University Press, Cambridge, UK, 2010), pp. XIII, 204.