EClinicalMedicine 000 (2019) 100217



Contents lists available at ScienceDirect

EClinicalMedicine

journal homepage: https://www.journals.elsevier.com/eclinicalmedicine



Research Paper

Scaling up screening and treatment for elimination of hepatitis C among men who have sex with men in the era of HIV pre-exposure prophylaxis

Louis Macgregor^{a,*}, Monica Desai^d, Natasha K Martin^{c,a}, Jane Nicholls^a, Ford Hickson^b, Peter Weatherburn^b, Matthew Hickman^a, Peter Vickerman^a

- ^a University of Bristol, Oakfield House, Oakfield Grove BS8 2BN. UK
- ^b Faculty of Public Health & Policy, London School of Hygiene & Tropical Medicine, 15-17 Tavistock Place, London WC1H 9SH, UK
- ^c University of California San Diego, 9500 Gilman Drive MC0507, La Jolla, CA 92093, United States
- ^d National Institute for Health and Care Excellence, 10 Spring Gardens, London, SW1A 2BU

ARTICLE INFO

Article History: Received 4 March 2019 Revised 13 November 2019 Accepted 14 November 2019 Available online xxx

Keywords: Pre-exposure prophylaxis Hepatitis C virus Men who have sex with men Antiviral treatment Prevention Risk compensation

ABSTRACT

Background: Routine HIV pre-exposure prophylaxis (PrEP) and HIV care appointments provide opportunities for screening men who have sex with men (MSM) for hepatitis C virus infection (HCV). However, levels of screening required for achieving the WHO elimination target of reducing HCV incidence by 90% by 2030 among all MSM are unknown.

Methods: An HCV/HIV transmission model was calibrated to UK prevalence of HIV among MSM (4.7%) and chronic HCV infection among HIV-positive MSM (9.9%) and HIV-negative MSM (1.2%). Assuming 12.5% coverage of PrEP among HIV-negative MSM, we evaluated the relative reduction in overall HCV incidence by 2030 (compared to 2018 levels) of HCV screening every 12/6-months (alongside completing direct acting antiviral treatment within 6-months of diagnosis) in PrEP users and/or HIV-diagnosed MSM. We estimated the additional screening required among HIV-negative non-PrEP users to reduce overall incidence by 90% by 2030. The effect of 50% reduction in condom use among PrEP users (risk compensation) was estimated.

Results: Screening and treating PrEP users for HCV every 12 or 6-months decreases HCV incidence by 67.3% (uncertainty range 52.7-79.2%) or 70.2% (57.1-80.8%), respectively, increasing to 75.4% (59.0-88.6%) or 78.8% (63.9–90.4%) if HIV-diagnosed MSM are also screened at same frequencies. Risk compensation reduces these latter projections by <10%. To reduce HCV incidence by 90% by 2030 without risk compensation, HIVnegative non-PrEP users require screening every 5-6 (3-8-9-2) years if MSM on PrEP and HIV-diagnosed MSM are screened every 6-months, shortening to 4.4 (3.1-6.6) years with risk compensation. For 25.0% PrEP coverage, the HCV elimination target can be reached without screening HIV-negative MSM not on PrEP, irrespective of risk compensation.

Interpretation: At low PrEP coverage, increased screening of all MSM is required to achieve the WHO HCVelimination targets for MSM in the UK, whereas at higher PrEP coverage this is possible through just screening HIV-diagnosed MSM and PrEP users.

1. Introduction

© 2019 Published by Elsevier Ltd. This is an open access article under the CC BY-NC-ND license. (http://creativecommons.org/licenses/by-nc-nd/4.0/)

Abbreviations: PrEP, Pre-exposure prophylaxis; HCV, Hepatitis C virus; HIV, Human immunodeficiency virus; MSM, Men who have sex with men; DAA, Direct acting antiviral; PLHIV, People living with HIV; ART, Anti-retroviral therapy; STIs, Sexually transmitted infections; WHO, World Health organisation; NHS, National Health Service; EMIS, The European Men-Who-Have-Sex-With-Men Internet Survey; UK CHIC, UK Collaborative HIV Cohort

E-mail address: lm13381@bristol.ac.uk (L. Macgregor).

This recent MSM HCV epidemic has been associated with sexual and drug-related behaviours [4], with the polarised pattern of HCV in HIVinfected MSM likely due to heterogeneity in risk behaviours and HIV sero-adaptive behaviours [5]. Over 2012-2017, HIV incidence has halved in the UK [6] mainly due to the UK achieving very high levels of antiretroviral therapy (ART) coverage and HIV viral suppression [6].

Globally, men who have sex with men (MSM) experience a high burden of HIV [1], with elevated levels of hepatitis C (HCV) co-infection occurring among HIV-positive MSM in high-income countries [2], but

much lower transmission occurring among HIV-negative MSM [2,3].

https://doi.org/10.1016/j.eclinm.2019.11.010

2589-5370/© 2019 Published by Elsevier Ltd. This is an open access article under the CC BY-NC-ND license. (http://creativecommons.org/licenses/by-nc-nd/4.0/)

Corresponding author: Louis MacGregor, University of Bristol, Oakfield House, Oakfield Grove, Clifton BS8 2BN, UK.

Research in context

Evidence before this study

Recent modelling studies based on HIV-positive MSM in England, Switzerland and Berlin indicate that rapid access and scale up of HCV DAAs could lead to significant reductions in HCV incidence; but that behavioural change would be required to reach the HCV elimination targets. Similar modelling based on Victoria, Australia projected that treatment within 6 months of HCV diagnosis lowered HCV prevalence by 80% in just over 2 years, with a similar study based in France finding that treating 70% of those currently diagnosed every year resulted in an 80% reduction in HCV prevalence over 10 years. However, another study highlighted the potential drawbacks of treatment as prevention for HCV in MSM due to high re-infection rates, and so raised concerns about attaining the 2030 elimination targets.

Added value of this study

Our study is an important addition to this literature because it is the first to examine HCV elimination targets for the entire population of MSM, not just HIV-positive MSM. We also consider how HCV screening and treatment needs to evolve with the scale-up of PrEP, and should incorporate the possible effect of risk compensation on HCV elimination targets. These additions are useful for policy-makers working towards the WHO 2030 HCV elimination targets of reducing HCV incidence by 90% among MSM. Importantly, at low PrEP coverage our modelling suggests it will be difficult to reach these elimination targets among MSM without also including screening and treatment interventions for HIV-negative MSM, with frequent screening of MSM on PrEP being an important addition to ongoing HCV management strategies. However, at higher PrEP coverage, the elimination targets may be possible through just improving HCV screening in HIV-diagnosed MSM and MSM on PrEP.

Implications of all the available evidence

Our work supports the current literature, showing that the 2030 HCV elimination targets for incidence are achievable among MSM. However, this target may require increased HCV screening of all MSM with faster linkage of diagnosed individuals to HCV treatment. Elimination efforts that are currently only focusing on HIV-diagnosed MSM need to expand their scope to include other MSM groups.

HIV pre-exposure prophylaxis (PrEP) is a pre-emptive anti-retroviral medication, which has high efficacy for preventing HIV acquisition [7,8]. Many countries are expanding the availability of PrEP among MSM [11]. However, as occurred with the expansion of ART [9], there are concerns that PrEP use could result in increased sexual risk taking, thus increasing the transmission of sexually transmitted infections (STIs), including HCV [7]. Recent studies have confirmed this, giving a consistent picture that the incidence of STIs increases following initiation of PrEP [10,11].

Although PrEP is freely available in Wales and Scotland [12], it has limited availability in England, with PrEP being restricted to individuals enrolled in the IMPACT trial [13]. In all these settings, PrEP is only available to individuals meeting specific eligibility criteria. In England, this mainly involves reporting on-going condomless sex or other factors posing similar HIV-risk [13]. The full IMPACT trial eligibility criteria is included in the Supplementary material, with there being similar eligibility criteria in Scotland and Wales [12].

The World Health organisation (WHO) recently developed a Global Health Strategy to eliminate HCV, aiming to reduce HCV incidence by 90% by 2030 [14]. Elimination initiatives are attempting to

achieve this goal among MSM, mainly targeting HIV-diagnosed MSM [15–17]. In the UK, HIV-diagnosed MSM are advised to be screened for HCV each year [18], while HIV-negative MSM are rarely tested [19] and there are no HCV testing guidelines for MSM using PrEP.

Previous modelling has considered what is required to eliminate HCV among HIV-diagnosed MSM [20,21], but none have accounted for the HCV transmission dynamics among HIV-negative MSM. In this study, we use modelling to determine what HCV testing and treatment strategies are needed to reduce the overall incidence of HCV among MSM by 90% by 2030 in the UK. We assess how PrEP and any associated changes in condom use may affect the impact achieved, and determine the need for HCV screening among PrEP users and other HIV-negative MSM to help inform future policy and guidelines.

2. Methods

2.1. Model derivation

We adapt a previous model of HIV and HCV transmission among MSM [5] to include PrEP use (details in Supplementary material). The model (Supplementary Fig. S1) stratifies MSM by: HIV and PrEP status (susceptible on/off PrEP, acute HIV infection on/off PrEP, undiagnosed or diagnosed chronic HIV infection); HCV-status (susceptible, acute HCV infection, undiagnosed and diagnosed chronic HCV infection); and either low- or high-risk sexual behaviour, defined by the annual number of anal sex partners (high-risk defined as \geq 15). Individuals are not assumed to change their risk.

Individuals enter the model susceptible to HIV and HCV, not using PrEP, and either low- or high-risk. HIV and HCV transmission occurs at rates related to an individuals' sexual risk and prevalence of HIV and HCV among their sexual partners. HCV infectivity is elevated for HIV-HCV co-infected individuals based on evidence for vertical HCV transmission (details in Supplementary materials) [22]. MSM also mix preferentially, more commonly choosing partners of the same sexual risk and HIV-status (see Supplementary materials).

Depending on the PrEP scenario being modelled, HIV-negative individuals may initiate using PrEP, which confers protection to acquiring HIV [7,8,23]. PrEP was assumed to scale-up from 2018, with the coverage of PrEP reaching 12.5% of HIV-negative MSM by 2020 with the average duration on PrEP being 8.2 months [24]. PrEP users are screened quarterly for HIV and upon a positive diagnosis stop using PrEP. This frequent HIV-testing means PrEP users are diagnosed before reaching chronic HIV infection [25]. Non-PrEP users who acquire acute HIV infection, firstly transition to undiagnosed HIV infection and are then diagnosed at current UK HIV-testing rates (2-3 years between infection and diagnosis) [26]. Acute HIV is assumed to have elevated HIV transmission risk (26-fold) [27]. A proportion of HIV-diagnosed MSM are on ART, which increases survival 3-4-fold, with a proportion being virally supressed and having negligible HIV transmission risk (see Supplementary materials).

Newly HCV-infected individuals develop acute HCV infection, following which they either develop chronic HCV infection or spontaneously clear their infection and become susceptible again. The baseline model assumes HIV-negative MSM are diagnosed for HCV based upon symptomatic presentation after 5–15 years. Conversely, undiagnosed HIV-positive MSM receive testing for HCV following HIV diagnosis, with 88% of HIV-diagnosed MSM being screened annually in the UK [28]. At baseline, we assume 2.2 years from diagnosis to completing HCV treatment, consistent with UK data for pre-DAA treatments [28]. Before 2015, we assume different cure rates for HIV-positive (sustained viral response or SVR of 35–42%) [29] and HIV-negative MSM (SVR of 59–69%) [30] based on pre-DAA treatments, but then assume higher cure rates from 2015 for DAA therapies (SVR of 90–100%) [28]. From 2018, we then consider the impact of various scenarios of improved HCV screening with faster linkage-to-treatment following

2

diagnosis (6 months to treatment completion); more consistent with current treatment rates [17]. This assumes a 3-month waiting time and an HCV treatment duration of 8–12 weeks. MSM failing treatment are retreated at the same rate as initial HCV treatment.

2.2. Parameterization of sexual risk behaviour

Sexual risk behaviours were parameterized using data from the UK component of the European MSM Internet Survey (EMIS-UK);[5,31] EMIS was a pan-European internet survey on interventions, needs, behaviours and morbidities regarding HIV and STI transmission among MSM. Individuals could complete the survey online during Summer 2010. Over 180,000 men took part from 38 countries, including 18,000 in the UK [31]. From EMIS, we calculated the level of preferential mixing by HIV-status; proportion of MSM in the low and high-risk groups; prevalence of chem-sex; and levels of condom use stratified by the assumed HIV sero-concordancy. These model parameters are detailed in Supplementary Table S3, and summarised in Table 1. Briefly, EMIS data suggests 17.4% of MSM are high-risk, amongst whom the prevalence of chem-sex in last year is higher than among low-risk MSM (22.6% versus 11.5%). The baseline model assumed that MSM have sex more often with others of the same perceived HIV-status, with perceived HIV-positive concordant partnerships having lower condom use (13%) than other partnerships (68%) [5].

2.3. Baseline model calibration

Assuming historic levels of HCV screening and pre-DAA SVR rates with no PrEP, the model was firstly calibrated to give a stable HIV and HCV epidemic in 2012, in line with prevalence data from the UK Collaborative HIV Cohort (UK CHIC) study [28]. UK CHIC involved a collaboration of UK centres providing care for people living with HIV (PLHIV). The study gathered data relating to clinical care of PLHIV since 1996, including data on HCV incidence and prevalence among HIV-diagnosed MSM.

To calibrate the model, we firstly randomly sampled parameter sets from their uncertainty ranges in Table S3. We then used non-linear least-squares fitting (see Supplementary) to estimate transmission parameters for HIV and HCV that result in each model run giving an overall HIV prevalence within the range $4\cdot3-5\cdot3\%$ [32] and a chronic HCV prevalence within the range $9\cdot6-10\cdot2\%$ for HIV-infected MSM at equilibrium [28]. Model runs were only accepted if they also projected a prevalence of HCV among HIV-negative MSM within the range of $0\cdot6-2\cdot1\%$ [34]. In total, we performed 668 runs to obtain 500 fits (75% acceptance rate). For our results, we present the $2\cdot5\%$ to $97\cdot5\%$ percentile range from these 500 model fits, denoted as the 95% central range (95% CR).

For each model fit, we then assume that over 2012–2017 there is an increase in: (1) proportion of HIV-diagnosed MSM on ART from 85% [32] to 98% [6]; (2) proportion of those on ART that are virally suppressed from 72% to 97%; and (3) HIV testing frequency from every 3·2 years [33] to 2·3 years [26]. The resulting model projections (Supplementary Figs. S7–S12) were then validated against data suggesting a 55·5% (95% CI 34·4–72·7%) decrease in the annual rate of new HIV infections among MSM over 2012–2017 in the UK [6]. HCV prevalence and incidence also decrease over this period due to an increase to DAA SVR rates from 2015 [35,36]. Despite being not fit to this data, our model projections for HCV incidence among HIV-diagnosed MSM and HIV-negative MSM off PrEP for 2012 are comparable to UK data estimates from that period, as shown in Supplementary Figs. S7–S12 [37].

2.4. PrEP intervention scenarios

The calibrated model was used to estimate the impact of initiating a PrEP programme, with the coverage of PrEP scaling-up to 12.5% of HIV-negative MSM over the period 2018-2020 while assuming the

average duration on PrEP was 8.2 months [24]. This coverage assumption was based on NHS-eligibility criteria, where only MSM recently participating in unprotected sex are eligible for PrEP. The relative coverage of PrEP among low- and high-risk MSM reflects this eligibility criteria (see Supplementary materials). The efficacy of PrEP for reducing the risk of HIV acquisition was assumed to be 91.5% (86–97%) [7,8,23].

PrEP driven risk compensation was also modelled. However, because of inconclusive data on how sexual behaviours may change [7,8,23,38], we only considered reductions in condom use among MSM using PrEP. In our modelling, we either assume no risk compensation (Scenario S0) or that all PrEP users halve their consistency of condom use from 68% to 34% with all partners (Scenario S1). This assumption is varied in our sensitivity analyses.

2.5. Model analyses

The main aim of the analysis is to determine what level of HCV screening and treatment is needed among different MSM sub-populations to eliminate HCV in all MSM, while incorporating the possible effects of PrEP scale-up. However, we firstly considered the possible impact of using DAAs as the new standard of care from 2015, and the effect that PrEP alone could have on the number of new HIV and HCV infections, as well as HCV prevalence and incidence in 2030 compared to 2018 levels.

We then evaluated the impact of different HCV screening and treatment scenarios initiated from 2020, to see what is needed to achieve the WHO elimination target. We firstly evaluated the impact of more frequent HCV screening for HIV-diagnosed MSM or PrEP users, with PrEP users otherwise having the same low level of HCV screening as HIV-negative MSM. The impact on HCV incidence among MSM using PrEP was estimated, with the relative change being compared to what the incidence was in those MSM in 2018. Similarly, the impact on HCV incidence in other groups was estimated. For these scenarios, we also assumed improved linkage-to-treatment for those MSM sub-groups with enhanced screening, with MSM completing treatment within 6 months of diagnosis. Lastly, we considered whether improved screening and linkage-to-treatment for HIV-negative MSM not using PrEP was needed to reach the elimination targets. For MSM using PrEP and HIV-diagnosed MSM, 3, 6 or 12-monthly screening were considered, while the screening frequency for HIVnegative MSM not using PrEP was fitted to give an overall 90% reduction in HCV incidence by 2030.

2.6. Uncertainty analysis

To ascertain which parameters are important for determining variability in the impact projections across the 500 baseline model fits, a linear regression analysis of covariance (ANCOVA) was performed on the projected decrease in overall HCV incidence (2018–2030) of undertaking 6-monthly screening among HIV-diagnosed MSM and MSM using PrEP (no risk compensation). The proportion of the sum of squares contributed by each parameter was calculated to determine each parameters' importance to the variability in our projections.

We also performed a series of sensitivity analyses where we varied the following: (1) 4 versus 6 months between HCV diagnosis and treatment completion; (2) 25% versus 12·5% coverage of PrEP; (3) condom use among PrEP users decreases to 13% instead of 34% with risk compensation; (4) PrEP is distributed evenly between high and low-risk MSM, or to (5) just low-risk MSM or (6) just high-risk MSM; (7) no increased infectiousness of HCV with HIV co-infection; (8) 50% less mixing by HIV-status following PrEP introduction; (9) no increased risk associated with chem-sex; (10) HCV transmission rate decreased by 20% from 2012 to simulate a decreasing HCV epidemic

Table 1 Key model parameters with ranges and details of estimation included. (For the full version see Supplementary Table S3.)

Model parameters	Value and uncertainty range	References	Comment			
HCV related parameters						
Efficacy of HCV treatment with DAAs – after 2015	95% (90-100%)	[35,36]	Efficacy is the sustained viral response			
Duration of HCV treatment in years	0.19 (0.15–0.23)	[15]	Duration of DAA treatment generally 8 to 12 weeks			
Rate of HCV screening in HIV-diagnosed MSM at baseline	1.13 person-years	[28]	88% of HIV-diagnosed MSM are HCV tested each year during routine HIV check-up appoint- ments from UK-CHIC data			
Rate of HCV screening in HIV-negative MSM at baseline	0.10 (0.07–0.20) person-years	[44]	HIV-negative MSM not normally diagnosed with HCV until have symptoms unless they are high- risk, so assume 5–15 years			
Average delay from HCV diagnosis to initiation of treatment. Behavioural parameters	2.2 years	[28]	UK-CHIC data for HIV-diagnosed MSM and assume same for other MSM			
Proportion of MSM that are low-risk	0.83 (0.79-0.86)	EMIS	Proportion of MSM with <15 anal sex			
Proportion of MSM that are high-risk	0.17 (0.21–0.14)	EMIS	partners in the last year. Proportion of MSM with ≥ 15 anal sex partners in the last year.			
Annual number of anal sex partners in the last year in the low-risk group	2.9 (2.3–3.5)	EMIS	Average number of anal sex partners among low- risk MSM with a +/- 20%. uncertainty range.			
Annual number of anal sex partners in the last year in the high-risk group	29.1 (23.3–34.9)	EMIS	Average number of anal sex partners among high-risk MSM with a $\pm 1/2$ 20%, uncertainty range.			
Relative risk of HIV acquisition among high-risk MSM compared to low-risk MSM	1.3 (1.1–1.5)	EMIS and [45]	EMIS data on prevalence of chem-sex in last year for low and high risk MSM combined with estimated increased risk of HIV acquisition due to chem sex in MSM studies. Relative risk is difference between low and high risk MSM [47].			
Relative risk of HCV acquisition among high-risk MSM compared to low-risk MSM	1.5 (1.1–1.9)	EMIS and [46]	EMIS data on prevalence of chem-sex in last year for low and high risk MSM combined with esti- mated increased risk of HCV acquisition due to chem sex in MSM studies. Relative risk is dif-			
The proportion of MSM who mix like with like by HIV-status	0.35 (0.28–0.42)	EMIS	ference between low and high risk MSM [47]. EMIS data on proportion of partnerships chosen between people of the same HIV-status assuming no errors in judgement.			
Probability of error in serosorting judgement (random mixing otherwise)	24.9% (12.1–45.7%)	EMIS	EMIS data on proportion of individuals who make assumptions about partner's HIV-status based on unreliable reasons			
Probability of condom usage between HIV diagnosed MSM and a partner assumed to be HIV-positive	13.0% (10.4–15.6%)	EMIS	EMIS data on condom use with last casual partner when both sides of partnership are thought to be HIV-positive. Assume range +/- 20% either side.			
Probability of condom usage in other MSM partnerships (not ones thought to be both HIV-positive)	68.0% (54.4-81.6%)	EMIS	EMIS data on condom use with last casual partner when partnerships not thought to be sero-concordant. Assume range +/— 20% either side.			
Efficacy of condoms per sex act	0.91 (0.69-1.00)	[48]	Per act protection provided by condom use dur- ing anal sex			
Proportion of MSM who mix like with like by risk status	0.25 (0.00-0.50)	EMIS	EMIS data on whether individuals in each risk group meet their partners in the same places. Assume large uncertainty.			
PrEP related parameters			assume large uncertainty.			
Proportion of MSM taking up PrEP by 2020	12.5% or 25.0%	EMIS [25]	12.5% coverage estimated from EMIS data using basic element of eligibility criteria from NHS England – recent condomless sex. Higher value assumed to encompass uncertainty.			
Relative increase in coverage of PrEP in high-risk MSM versus low-risk MSM	2.6 (2.4–2.8)	EMIS [25]	EMIS data applied to NHS England eligibility cri- teria for low and high-risk MSM			
Efficacy of PrEP in reducing HIV incidence	91.5% (86.0–97.0%)	[8,49]	Range in efficacy from UK PROUD study [8] and real-world study of PrEP use among MSM in France and Canada [49].			
Rate of HIV testing for PrEP users	Every 3 months	[13]	Standard of care for HIV testing in PrEP users in UK			
Rate of HCV testing for PrEP users	Every 3–12 months; baseline same as HIV-negative MSM		Varied in different model scenarios			

Please cite this article as: L. Macgregor et al., Scaling up screening and treatment for elimination of hepatitis C among men who have sex with men in the era of HIV pre-exposure prophylaxis, EClinicalMedicine (2019), https://doi.org/10.1016/j.eclinm.2019.11.010

Table 2
Model projections of the impact of PrEP on HCV prevalence, incidence and the relative change in new HIV and HCV infections for 12.5% and 25.0% PrEP coverage with and without risk compensation. The risk compensation scenario assumes condom use among PrEP users reduces from 68% to 34%. *PrEP users in 'No PrEP' scenario are assumed to be representative of MSM who are eligible for PrEP in 2018.

PrEP scenario	Relative change (%) in new infections from 2018 to 2030 compared to no PrEP scenario		HCV prevalence by 2030			HCV Incidence by 2030 (per 100 person-years)				
	HIV	HCV	All MSM	HIV positive	On PrEP*	HIV negative not on PrEP	All MSM	HIV positive	On PrEP*	HIV negative not on PrEP
No PrEP	0.0%	0.0%	1.2%	2.6%	2.8%	1.2%	0.10	0.64	0.29	0.10
12-5% coverage of PrEP										
Scenario SO — no risk compensation	-44.7%	-1.0%	1.2%	2.3%	2.1%	1.0%	0.10	0.58	0.17	0.09
Scenario S1 – condom use in PrEP users falls from 68% to 34%	-40.5%	42.5%	1.5%	2.9%	3.0%	1.2%	0.17	0.81	0.39	0.13
25.0% coverage of PrEP										
Scenario SO – no risk compensation	-67.3%	-1.6%	1.2%	2.2%	2.1%	0.8%	0.10	0.56	0.17	0.07
Scenario S1 – condom use in PrEP users falls from 68% to 34%	-63.1%	80.7%	1.8%	3.3%	3.3%	1.2%	0.23	0.99	0.47	0.15

before the introduction of DAA treatments, or conversely (11) increased by 20% to simulate an increasing HCV epidemic.

3. Results

3.1. Impact of PrEP on HIV

A 12.5% coverage of PrEP among HIV-negative MSM translates to 27.6% of high-risk HIV-negative MSM and 10.3% of low-risk HIV-negative MSM receiving PrEP. Over 2018–2030, this PrEP coverage results in 44.7% (95%CR 30.4–66.7%) of new HIV infections being prevented if sexual behaviours remain unchanged (scenario S0) as shown in Table 2. This large impact on HIV is due to PrEP being targeted to high-risk MSM resulting in the basic reproductive rate

A. Hepatitis C prevalence ◆ PrEP Only Baseline ▲ PrEP & Risk Compenstion 6% Prevalence of hepatitis C in 2030 (%) 5% 1% 0% HIV-negative HIV-positive PrFP All MSM MSM non-PrEP users users Subpopulations of men who have sex with men

decreasing close to one. Less HIV-impact is achieved if PrEP is not targeted to high-risk MSM (Fig. S5).

3.2. Impact of PrEP on HCV

Due to switching to DAA therapies from 2015, HCV incidence will decrease by 42.1% (95%CR 20.8%–61.9%) over 2018–2030, even without the introduction of PrEP or enhanced HCV screening, and overall HCV prevalence will decrease by 32.6% (95%CR 20.5-44.4%) due mainly to a 62.2% (95%CR 50.8-71.2%) decrease in HCV prevalence in HIV-diagnosed MSM. With 12.5% coverage of PrEP, an additional small decrease in HCV incidence occurs (by 45.1% (95%CR 16.8–67.2%) — Fig. 1 and Table 2) if sexual behaviours remain unchanged (S0) and HCV screening remains the same. This decrease is due to PrEP reducing the

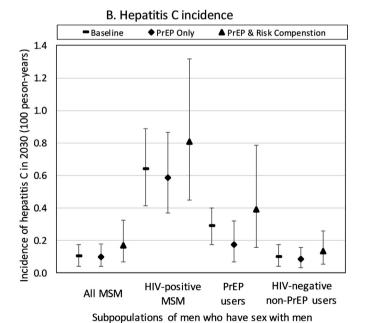


Fig. 1. Projections of HCV (A) prevalence and (B) incidence among different subgroups of MSM by 2030 for the baseline 'no PrEP' scenario and due to the introduction of PrEP both with and without risk compensation. The projections assume 12.5% coverage of PrEP in HIV-negative MSM and no additional HCV screening. The risk compensation scenario assumes condom use among PrEP users reduces from 68% to 34%. Point estimates are the median of our model projections with the whiskers representing the 2.5 to 97.5 percentiles from our 500 model fits. *PrEP users at baseline are assumed to be representative of MSM who are eligible for PrEP in 2018.

Please cite this article as: L. Macgregor et al., Scaling up screening and treatment for elimination of hepatitis C among men who have sex with men in the era of HIV pre-exposure prophylaxis, EClinicalMedicine (2019), https://doi.org/10.1016/j.eclinm.2019.11.010

number of HIV-infected MSM, among whom HCV is concentrated, thus translating to less HIV/HCV co-infections. Interestingly, the HCV prevalence and incidence among HIV-negative MSM using PrEP are both about 3-fold higher than other HIV-negative MSM (Fig. 1) due to many PrEP users being high-risk (Supplementary Fig. S3). However, although HIV-positive MSM and MSM on PrEP have the highest prevalence of HCV, HIV-negative MSM not using PrEP on average harbour 73.1% of all HCV infections (Supplementary Fig. S4).

With a halving in condom use among PrEP users (S1), HCV incidence now only decreases by 5.9% (95%CR -59.4% to 49.5%) over 2018-2030.

3.3. Impact of increasing HCV screening in PrEP users

In the previous section, no additional HCV screening of PrEP users occurred. Assuming 12.5% coverage of PrEP and no risk compensation (S0), screening PrEP users every 12, 6 or 3-months (and reducing time to completing treatment to 6-months) reduces the HCV incidence among PrEP users by 65.7% (95%CR 51.1-77.5%), 68.8% (95%CR 55.9-79.7%) or 70.4% (95%CR 58.4–80.7%), respectively, all compared to 2018 levels (Fig. 2), and the HCV incidence among all MSM decreases by 67.3% (95%CR 52·7-79·2%), 70·2% (95%CR 57·1-80·8%) or 71·8% (95%CR 59.5–81.6%) (Fig. 3). This sizeable impact is due to HCV transmission being primarily driven by high-risk MSM, which predominate among PrEP users, with the large impact of HCV treatment in PrEP users having a large subsequent impact among other high-risk MSM (especially HIVpositive MSM) due to them preferentially mixing with each other (Supplementary materials). Risk compensation (S1) reduces the impact on HCV incidence in PrEP users of screening PrEP users by about half (Fig. 2).

3.4. Screening requirements for reaching WHO HCV elimination targets

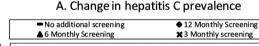
Fig. 3 shows that screening HIV-diagnosed MSM and/or PrEP users more often (3, 6 or 12-monthly) and reducing the time to completing treatment (6 months) can dramatically reduce the overall incidence of HCV by 2030. For instance, without risk compensation if we improve screening to 3-monthly in only HIV-diagnosed MSM then incidence will decrease by 57.1% (95%CR 27.0-80.1%) by 2030, whereas it will decrease by 80.4% (95%CR 66.6-91.2%) if we also undertake 3monthly screening in PrEP users. With risk compensation, less impact is achieved, although this is small (10% reduction) when both PrEP users and HIV-diagnosed MSM are screened and treated.

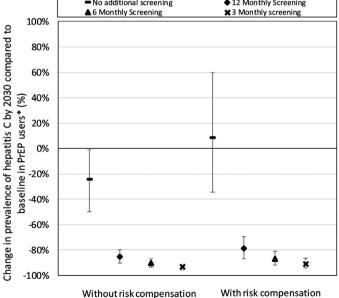
Although considerable impact can be achieved from screening HIV-diagnosed MSM and PrEP users, at 12.5% PrEP coverage it is unlikely to achieve a 90% decrease in overall incidence by 2030 unless we also enhance HCV screening and linkage-to-treatment among HIV-negative MSM not using PrEP. Without risk compensation, screening HIV-negative non-PrEP users every 4.8 (95%CR 3.4-8.0) years will result in a 90% reduction in incidence by 2030 if PrEP users and HIV-diagnosed MSM are screened yearly (Fig. 4). These screening frequencies reduce if PrEP users and HIV-diagnosed MSM are screened more frequently but increase with risk compensation.

3.5. Uncertainty analysis

Uncertainty in the increased infectiousness of HCV due to HIV co-infection and the ratio of the number of high-risk MSM on PrEP compared to low-risk MSM accounted for 71.8% of the overall variation in the projected impact on HCV incidence (2018-2030) of undertaking 6-monthly screening among HIV-diagnosed MSM and HIV-negative MSM on PrEP (Supplementary Tables S5 and S6). Otherwise, the efficacy of condoms and the probability of condom usage between pairings other than a HIV-diagnosed MSM and a partner perceived to be HIV-positive accounted for 9.0% and 7.7% of the variation, respectively.

Fig. 5 shows the effect of our sensitivity analyses, with higher coverage of PrEP among HIV-negative MSM (25.0% instead of 12.5%) resulting in the biggest increase in impact aside from giving PrEP to all high-risk MSM. Indeed, in these two scenarios just screening HIVdiagnosed MSM and MSM on PrEP can now result in HCV elimination.





Risk Compensation Scenario

B. Change in hepatitis C incidence

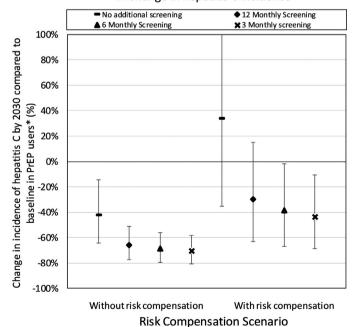
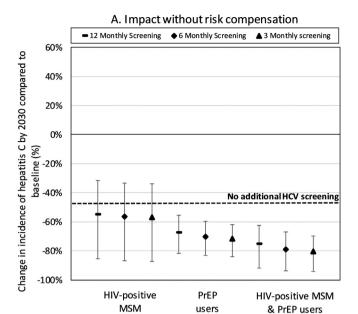
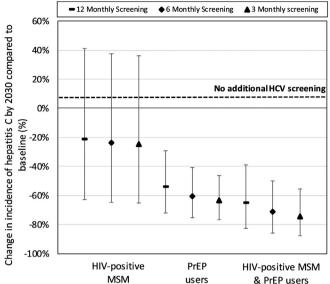


Fig. 2. Relative reduction in HCV (A) prevalence and (B) incidence over 2018 to 2030 compared to 2018 levels among PrEP users when they are screened for HCV every 3, 6 or 12 months and complete HCV treatment within 6 months of diagnosis. Projections are given with and without risk compensation, with the risk compensation scenario assuming condom use among PrEP users reduces from 68% to 34%. The projections with no additional screening are also shown for comparison. Point estimates are the median of our model projections with the whiskers representing the 2.5 to 97.5 percentiles from our 500 model fits. *This is compared to the prevalence of HCV in MSM who are eligible for PrEP in 2018.

Please cite this article as: L. Macgregor et al., Scaling up screening and treatment for elimination of hepatitis C among men who have sex with men in the era of HIV pre-exposure prophylaxis, EClinicalMedicine (2019), https://doi.org/10.1016/j.eclinm.2019.11.010







MSM subgroups recieving enchanced screening and treatment within 6 months of diagnosis

Fig. 3. Relative decrease in overall HCV incidence over 2018 to 2030 due to different HCV screening and treatment scenarios among MSM on PrEP and/or HIV-diagnosed MSM. MSM subgroups with enhanced screening also complete HCV treatment within 6 months of diagnosis. Projections are given (A) without and (B) with risk compensation, with the risk compensation scenario assuming condom use among PrEP users reduces from 68% to 34%. Dashed line in each figure gives change in HCV incidence by 2030 with no change in HCV screening. Point estimates are the median of our model projections with whiskers representing the 2-5 to 97.5 percentile range from our 500 model fits.

Otherwise, impact was reduced by 15–20% if either there was a higher level of risk compensation (to 13% condom use among PrEP users) or PrEP was equally used by low- and high-risk MSM. Other changes in the model assumptions had a small effect, including

MSM subgroups recieving enchanced screening and

treatment within 6 months of diagnosis

shorter time to HCV treatment completion after diagnosis (4 instead of 6 months) and a 50% decrease in preferential mixing by HIV-status after the introduction of PrEP. Importantly, none of the sensitivity analyses resulted in the HCV screening frequency of HIV-negative

90% hepatitis C incidence reduction by 2030

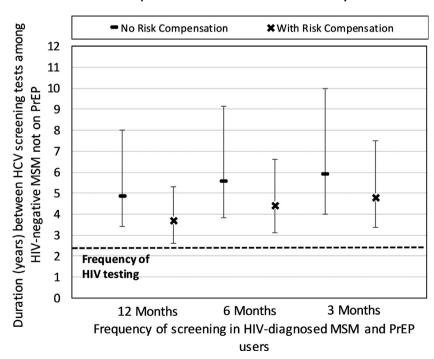


Fig. 4. Required duration between HCV screening tests among HIV-negative MSM not on PrEP (assuming 12.5% PrEP coverage) in order to reach a 90% HCV incidence reduction by 2030 compared to 2018 levels. HIV-diagnosed MSM and/or MSM on PrEP are screened every 3, 6 or 12 months, with all MSM subgroups completing HCV treatment within 6 months of diagnosis. Projections are given with and without risk compensation, with the risk compensation scenario assuming condom use among PrEP users reduces from 68% to 34%. Dashed line shows estimated current frequency of HIV testing in UK. Point estimates are the median of our model projections with whiskers representing the 2.5 to 97.5 percentile range from our 500 model fits.

8

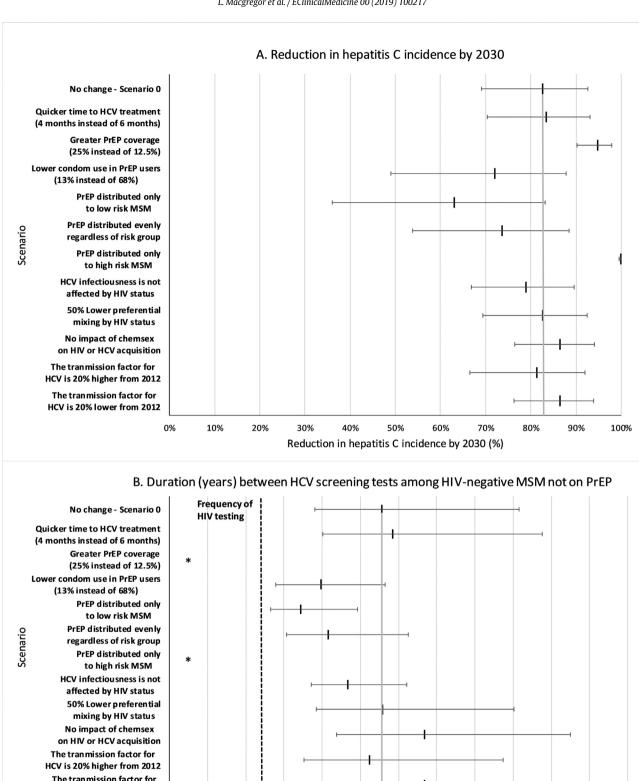


Fig. 5. One-way sensitivity analysis on the (A) percentage reduction in HCV incidence over 2018 to 2030, and (B) the frequency of screening needed in HIV-negative non-PrEP users to reach an overall 90% reduction in HCV among MSM by 2030, given 6 monthly HCV screening in HIV-positive MSM and PrEP users. Scenario 0 shown for reference as point and whisker and grey vertical line. Point and whiskers represent the median values along with the 2.5 to 97.5 percentiles of the model projections across the 500 baseline model fits. *Note: the 25% PrEP coverage scenario and distribution of PrEP to only high-risk MSM is not shown in (B) because it does not require any screening in HIV-negative MSM not on PrEP to reach an overall 90% reduction in HCV among MSM by 2030.

7

Duration (years) between HCV screening tests among HIV-negative MSM not on PrEP

11

12

HCV is 20% lower from 2012

0

MSM being more frequent than the average screening frequency for HIV in this group (every 2-3 years; shown as dashed line in Fig. 5).

4. Discussion

Our results highlight that PrEP users as well as HIV-diagnosed MSM are important and convenient groups for targeting HCV screening and treatment initiatives because of their higher risk and frequent health check-ups, which are normally every 3 and 6 months, respectively [25]. Indeed, with 12.5% coverage of PrEP among HIV-negative MSM, yearly HCV screening of MSM on PrEP with rapid linkage-to-treatment could reduce the overall HCV incidence among MSM by up to 67.3% (95%CR 52·7–79·2%) over 2018 to 2030, with this increasing to 79·6% (95% CR 64·6-91·0%) if HIV-diagnosed MSM also receive equivalent screening and treatment. However, although considerable impact is possible from just reaching these groups, at this lower PrEP coverage (12.5%) the WHO HCV elimination targets cannot be reached without also improving screening (and linkage-to-treatment) among HIV-negative MSM not on PrEP to every 3–8 years. This changes, though, at higher PrEP coverage (25.0%), where only HIV-diagnosed MSM and PrEP users will require improved screening to reach the elimination target. Importantly, the required HCV screening frequencies in all MSM groups for achieving elimination are less than their average frequency of HIV testing in the UK [25,26], suggesting that these increases in HCV testing should be feasible if done at the same time as existing HIV testing using the same blood samples.

Our projections also highlight the importance of maintaining condom use among PrEP users, possibly through including counselling on STI and HCV risk for PrEP users as part of routine healthcare visits. Otherwise, reductions in condom use among PrEP users will increase HCV and STI transmission, especially among PrEP users and HIV-diagnosed MSM. Importantly, though, enhanced HCV screening in PrEP users may offset these additional HCV risks with our modelling suggesting similar impact can be achieved from our screening activities irrespective of the level of risk compensation.

The strength of our analysis is in modelling the full epidemic of HIV and HCV among MSM in the UK, while accounting for heterogeneities in sexual risk, patterns of mixing by HIV-status, and using detailed UK data. Despite these strengths, there are limitations.

Firstly, because the model is UK-specific, it may have limited generalisability to other settings. Although most developed countries have a similar predominance of HCV in HIV-diagnosed MSM, some epidemics were increasing or decreasing before the introduction of DAAs [3], while it was relatively stable in the UK in 2012 [28]. Our sensitivity analyses suggest that it will be harder to control an increasing HCV epidemic, with a greater frequency of HCV screening being needed among HIV-negative MSM not on PrEP to reach the elimination targets than for a stable or decreasing HCV epidemic. Unfortunately, more precise parameterisation to specific settings is needed to form more detailed conclusions about the impact of our interventions' in other settings. Additionally, our projections should not be generalised to lower and middle-income country settings which have different patterns of HIV and HCV prevalence among MSM [2].

Secondly, to simplify our modelling we did not attempt to recreate the entire historical HCV epidemic among MSM in the UK [28,33]; rather we assumed a stable HCV epidemic until 2012 (before the introduction of DAA treatments) as approximated by data from around that time. We also did not explicitly model the role of chemsex; which we simplified by assuming a factor increase in transmission risk, reflective of what is found in the literature (see Supplementary materials). MSM were also assumed to have similar risk behaviour over their entire lifetime [39] due to insufficient data to parameterise transitions between risk groups over time.

Lastly, uncertainty exists in the data used by the model which propagates to uncertainty in our model projections. For instance, as with all large MSM datasets which include detailed sexual behavioural data,

the EMIS dataset is likely to be biased towards more highly educated and higher risk MSM due to the need to perform convenience sampling to obtain a large number of respondents [40]. However, because EMIS was widely distributed and undertaken by 18,000 men in UK, these biases should be less than for much smaller surveys undertaken in gay venues [40]. Our uncertainty analyses show the model is most sensitive to the increased infectiousness of HCV among HIV co-infected MSM and the level of heterogeneity in risk in the two risk groups. Better data on these parameters would improve our model projections. Importantly, we also cannot be certain of the exact scale-up of PrEP, nor the level of risk compensation that may occur among PrEP users. Our model projections suggest that uncertainty in the coverage of PrEP could have a large effect on our findings, while encouragingly, uncertainty in levels of risk compensation has little effect on the impact of large increases in screening.

Several modelling studies have projected the impact of HCV treatment among HIV-diagnosed MSM, but none have modelled the full HCV transmission dynamics and HCV treatment elimination requirements for all MSM [20,21,41,42]. Our analysis builds on these previous studies by evaluating the level of HCV screening and treatment needed in all MSM sub-groups. Our analysis is novel in considering the effect of PrEP on HCV elimination targets, and the additional screening opportunities this provides. Our work compliments recent modelling from the US showing the beneficial impact that PrEP scale-up could have on STI transmission through more frequent STI screening at routine PrEP check-ups [43].

In the era of PrEP scale-up, our modelling suggests that at low PrEP coverage, 12, 6 or 3-monthly HCV screening of HIV-diagnosed MSM and PrEP users, alongside less frequent screening (every 3-8 years) of HIV-negative non-PrEP users, could achieve the WHO elimination target for decreasing HCV incidence by 2030 in the UK. At higher PrEP coverage, this may be achievable with just increased screening in HIVdiagnosed MSM and PrEP users. Importantly, these elimination targets are not possible through only screening HIV-diagnosed MSM (as most elimination initiatives are doing), with the scale-up of PrEP providing a valuable opportunity for increasing HCV-screening among higherrisk MSM. Importantly, though, this added impact of screening PrEP users relies on the assumption that PrEP users are in regular contact with care, which may not be the case if MSM acquire PrEP through unofficial channels. This emphasises the importance of making PrEP freely available through formal channels to ensure that HCV and other STIs can be tested and treated effectively.

Lastly, our study has direct implications for the NHS-England commitment to eliminate HCV through giving specific screening targets for achieving this goal. For other countries with similar HCV epidemics in MSM [3], our findings highlight the need to look beyond just screening HIV-diagnosed MSM, to also screening PrEP users and HIV-negative non-PrEP users.

Declaration of Competing Interest

NKM has received unrestricted research grants from Gilead, and honoraria from Gilead. NKM has also received honorarium of Merck. MH personal fees from MSM Gilead and Jansen. JN has recieved research grants from Gilead Sciences Europe. PV has received unrestricted research grants off Gilead, and honoraria off Gilead and Abbvie. LM, MD, FH and PW have nothing to declare.

Partial presentation of results in meetings

N/A.

Financial support

Engineering and Physical Sciences Research Council (EPSRC) studentship for the Ph.D. studies of Louis MacGregor. This work was also

10

partly funded by the Health Protection Research Unit in Evaluation of Interventions.

Acknowledgements

EMIS was funded by a grant of the European Commission under the EU Health Programme 2008-2013, as stipulated in Grant Agreement 2008 12 14 of the Executive Agency for Health and Consumers (EAHC). Further funding was received from CEEISCat (Centre d'Estudis Epidemiològics sobre les ITS/HIV/SIDA de Catalunya, Spain); Department of Health for England; Maastricht University (The Netherlands); Regione del Veneto (Italy); and Robert Koch Institute (Germany). Further funding was provided by: German Ministry of Health for the participation of men living in Ukraine and Moldova; Finnish Ministry of Health for Finland; Norwegian Institute of Public Health for Norway; Swedish Board of Health and Welfare for Sweden; and Bundeszentrale für gesundheitliche Aufklärung (BzGA) for German resident men.

MH and PV would also like to acknowledge support from the NIHR funded Health Protection Research Unit in Evaluation of Interventions. PV would also like to acknowledge the NIHR funded Health Protection Research Unit in STIs and BBVs. NM was supported by the National Institute for Drug Abuse [grant number R01 DA037773] and the University of California San Diego Center for AIDS Research (CFAR), a National Institute of Health (NIH) funded program [grant number P30 Al036214].

Supplementary materials

Supplementary material associated with this article can be found in the online version at doi:10.1016/j.eclinm.2019.11.010.

References

- [1] Beyrer C, Baral SD, van Griensven F, et al. Global epidemiology of HIV infection in men who have sex with men. Lancet 2012;380(9839):367–77.
- [2] Platt L, Easterbrook P, Gower E, et al. Prevalence and burden of HCV co-infection in people living with HIV: a global systematic review and meta-analysis. Lancet Infect Dis 2016;16(7):797–808.
- [3] Ghisla V, Scherrer AU, Nicca D, Braun DL, Fehr JS. Incidence of hepatitis C in HIV positive and negative men who have sex with men 2000–2016: a systematic review and meta-analysis. Infection 2017;45(3):309–21.
- [4] Danta M, Brown D, Bhagani S, et al. Recent epidemic of acute hepatitis C virus in HIV-positive men who have sex with men linked to high-risk sexual behaviours. AIDS 2007;21(8):983–91.
- [5] MacGregor L, Martin NK, Mukandavire C, et al. Behavioural, not biological, factors drive the HCV epidemic among HIV-positive MSM: HCV and HIV modelling analysis including HCV treatment-as-prevention impact. Int J Epidemiol 2017;46 (5):1582–92.
- [6] Nash S, Desai S, Croxford S, et al. Progress towards ending the HIV epidemic in the United Kingdom 2018 report. Public Health England; 2018.
- [7] Molina JM, Capitant C, Spire B, et al. On-Demand preexposure prophylaxis in men at high risk for HIV-1 infection. N Engl J Med 2015;373(23):2237–46.
- [8] McCormack S, Dunn DT, Desai M, et al. Pre-exposure prophylaxis to prevent the acquisition of HIV-1 infection (PROUD): effectiveness results from the pilot phase of a pragmatic open-label randomised trial. Lancet 2016;387(10013):53–60.
- [9] Bezemer D, de Wolf F, Boerlijst MC, et al. A resurgent HIV-1 epidemic among men who have sex with men in the era of potent antiretroviral therapy. AIDS 2008;22 (9):1071-7.
- [10] Traeger MW, Cornelisse VJ, Asselin J, et al. Association of HIV preexposure prophylaxis with incidence of sexually transmitted infections among individuals at high risk of HIV infection. JAMA 2019;321(14):1380–90.
- [11] Kojima N, Davey DJ, Klausner JD. Pre-exposure prophylaxis for HIV infection and new sexually transmitted infections among men who have sex with men. AIDS 2016:30(14):2251-2.
- [12] Terrence Higgens Trust. I want Prep now. https://www.iwantprepnow.co.uk. Accessed 2019.
- [13] National Health Service (NHS) England. Prep impact trial. https://www.prepim-pacttrial.org.uk. Accessed 2017.
- [14] World Health Organization (WHO). Combating hepatitis B and C to Reach Elimination by 2030, 2016.
- [15] National Health Service (NHS) England. Eliminating Hepatitis C in England. All-Party Parliamentary Group on Liver Health Inquiry Report 2018.
- [16] Kracht PAM, Arends JE, van Erpecum KJ, et al. Strategies for achieving viral hepatitis C micro-elimination in the Netherlands. Hepatol Med Policy 2018;3:12.

- [17] Boerekamps A, van den Berk GE, Lauw FN, et al. Declining hepatitis C virus (HCV) incidence in Dutch human immunodeficiency virus-positive men who have sex with men after unrestricted access to HCV therapy. Clin Infect Dis 2018;66 (9):1360-5.
- [18] National AIDS Trust. Hepatitis C and HIV Co-Infection. https://www.nat.org.uk/ sites/default/files/publications/Jan-2012-Hepatitis-C-and-HIV-co-infection.pdf. Accessed 2019.
- [19] World Health Organization (WHO). World Health Organization: Hepatitis C Fact Sheet. https://www.who.int/news-room/fact-sheets/detail/hepatitis-c. Accessed 2019.
- [20] Martin NK, Boerekamps A, Hill AM, Rijnders BJA. Is hepatitis C virus elimination possible among people living with HIV and what will it take to achieve it. J Int AIDS Soc 2018;21(Suppl 2):e25062.
- [21] Martin N, Jansen K, van der Heiden M, et al. Can HCV be eliminated among HIV-infected MSM in Berlin? Modeling a setting with increasing incidence and high treatment rates. J Hepatol 2018;68(Suppl 1):S192–3.
- [22] Benova L, Mohamoud YA, Calvert C, Abu-Raddad LJ. Vertical transmission of hepatitis C virus: systematic review and meta-analysis. Clin Infect Dis 2014;59 (6):765-73.
- [23] Marcus JL, Glidden DV, Mayer KH, et al. No evidence of sexual risk compensation in the iPrEx trial of daily oral HIV preexposure prophylaxis. PLoS One 2013;8(12): e81997.
- [24] Spinelli MA, Scott HM, Vittinghoff E, et al. Missed visits associated with future preexposure prophylaxis (PrEP) discontinuation among prep users in a municipal primary care health network. Open Forum Infect Dis 2019;6(4) ofz101.
- [25] NHS England. Clinical Commissioning Policy Proposition: Pre-Exposure Prophylaxis (PrEP) to Prevent the Acquisition of HIV in Adults. 2016.
- [26] Ong KJ, Desai S, Field N, et al. Economic evaluation of HIV pre-exposure prophylaxis among men-who-have-sex-with-men in England in 2016. Euro Surveill 2017;22(42).
- [27] Hollingsworth TD, Anderson RM, Fraser C. HIV-1 transmission, by stage of infection. J Infect Dis 2008;198(5):687–93.
- [28] Martin NK, Thornton A, Hickman M, et al. Can hepatitis C virus (HCV) direct-acting antiviral treatment as prevention reverse the HCV epidemic among men who have sex with men in the United Kingdom? Epidemiological and modeling insights. Clin Infect Dis 2016;62(9):1072–80.
- [29] Davies A, Singh KP, Shubber Z, et al. Treatment outcomes of treatment-naive hepatitis C patients co-infected with HIV: a systematic review and meta-analysis of observational cohorts. PLoS One 2013;8(2):e55373.
- [30] Borroni G, Andreoletti M, Casiraghi MÀ, et al. Effectiveness of pegylated interferon/ribavirin combination in 'real world' patients with chronic hepatitis C virus infection. Aliment Pharmacol Ther 2008;27(9):790–7.
- [31] Weatherburn P, Schmidt AJ, Hickson F, et al. The European men-who-have-sexwith-men internet survey (EMIS): design and methods. Sexuality Research and Social Policy 2013;10(4):243–57.
- [32] Aghaizu A, Brown AE, Nardone A, et al. HIV in the United Kingdom 2013 Report. Public Health England; 2013.
- [33] Birrell PJ, Gill ON, Delpech VC, et al. HIV incidence in men who have sex with men in England and Wales 2001–10: a nationwide population study. Lancet Infect Dis 2013;13(4):313–8.
- [34] Price H, Gilson R, Mercey D, et al. Hepatitis C in men who have sex with men in London a community survey. HIV Med 2013;14(9):578–80.
- [35] Scotto R, Buonomo AR, Moriello NS, et al. Real-world efficacy and safety of pangenotypic direct-acting antivirals against hepatitis C virus infection. Rev Recent Clin Trials 2019;14(3):173–82.
- [36] Hezode C. Treatment of hepatitis C: results in real life. Liver Int 2018;38(Suppl 1):21–7.
- [37] Jin F, Matthews GV, Grulich AE. Sexual transmission of hepatitis C virus among gay and bisexual men: a systematic review. Sex Health 2017;14(1):28–41.
- [38] Traeger MW, Schroeder SE, Wright EJ, et al. Effects of pre-exposure prophylaxis for the prevention of HIV infection on sexual risk behavior in men who have sex with men: a systematic review and meta-analysis. Clin Infect Dis 2018;67 (5):676–86.
- [39] Basten M, Heijne JCM, Geskus R, Den Daas C, Kretzschmar M, Matser A. Sexual risk behaviour trajectories among MSM at risk for HIV in Amsterdam, the Netherlands. AIDS 2018;32(9):1185–92.
- [40] Prah P, Hickson F, Bonell C, et al. Men who have sex with men in Great Britain: comparing methods and estimates from probability and convenience sample surveys. Sex Transm Infect 2016;92(6):455–63.
- [41] Scott N, Stoove M, Wilson DP, et al. Eliminating hepatitis C virus as a public health threat among HIV-positive men who have sex with men: a multi-modelling approach to understand differences in sexual risk behaviour. J Int AIDS Soc 2018:21(1).
- [42] Salazar-Vizcaya L, Wandeler G, Fehr J, et al. Impact of direct-acting antivirals on the burden of HCV infection among persons who inject drugs and men who have sex with men in the Swiss HIV cohort study. Open Forum Infect Dis 2018;5(7) of 154
- [43] Jenness SM, Weiss KM, Goodreau SM, et al. Incidence of gonorrhea and chlamydia following human immunodeficiency virus preexposure prophylaxis among men who have sex with men: a modeling study. Clin Infect Dis 2017;65(5):712–8.
- [44] British HIV Association. Guidelines for the Management of Hepatitis Viruses in Adults Infected with HIV 2013. HIV Medicine 2013;14(Suppl 4):1–71.
- [45] Pakianathan M, Whittaker W, Lee MJ, et al. Chemsex and new HIV diagnosis in gay, bisexual and other men who have sex with men attending sexual health clinics. HIV Med 2018;19(7):485–90.

[m5G;December 19, 2019;9:55] JID: ECLINM

L. Macgregor et al. / EClinicalMedicine 00 (2019) 100217

- [46] Vaux S, Chevaliez S, Saboni L, et al. Prevalence of hepatitis C infection, screening and associated factors among men who have sex with men attending gay venues: a cross-sectional survey (PREVAGAY), France, 2015. BMC Infect Dis 2019;19 (1):315.
- [47] Zhang J, Yu KF. What's the relative risk? A method of correcting the odds ratio in cohort studies of common outcomes. JAMA 1998;280(19):1690-1.
- [48] Johnson WD, O'Leary A, Flores SA. Per-partner condom effectiveness against HIV
- for men who have sex with men. AIDS 2018;32(11):1499–505.

 [49] Molina JM, Charreau I, Spire B, et al. Efficacy, safety, and effect on sexual behaviour of on-demand pre-exposure prophylaxis for HIV in men who have sex with men: an observational cohort study. Lancet HIV 2017;4(9) e402-

11