DEVELOPMENT OF A PROCEDURE REFERENCE MODEL FOR THE ALIGNMENT OF NON-MEDICAL SUPPORT SERVICE APPLICATIONS IN HOSPITALS – A FRAMEWORK FOR ENSURING THE CORRECT REPORTING AND CONFIGURATION OF KEY PERFORMANCE INDICATORS

NICOLE GERBER

A thesis submitted in partial fulfilment of the requirements of Liverpool John Moores University for the degree of Doctor of Philosophy

October 2019

# **Table of Contents**

Table	of Cont	tents			I
List o	f Figure	S			.VIII
List o	f Tables				Х
Abbre	eviations	s			XI
Ackn	owledge	ments			.XIII
Abstr	act				. XV
1 In	troductio	on			1
1.1	Resea	arch Backgro	ound, Resear	ch Domain and Research Problem	2
	1.1.1	Overview o	f the Resear	ch Background	3
	1.1.2	Research E	Domain		4
	1.1.3	Research F	roblem		5
1.2	2 Resea	arch Questio	n		6
1.3	8 Resea	arch Aim and	Objectives		6
	1.3.1	Research A	\im		6
	1.3.2	Research C	Objectives		6
		1.3.2.1	Epistemic (	Dbjectives	6
		1.3.2.2	Design Obj	ectives	7
1.4	Resea	arch Gap and	d Contributio	n to Innovation	7
1.5	5 Delimi	tations			7
2 C	onceptu	al Backgrou	nd		8
2.1	.1 Healthcare and Hospitals				9
	2.1.1	Healthcare			9
		2.1.1.1	Healthcare	- A General Introduction	9
		2.1.1.2	Healthcare	in Switzerland	10
	2.1.2	Hospitals			11
		2.1.2.1	Hospitals –	Starting Position and Overall Challenges	11
		2.1.2.2	Developme	ent of Hospitals in the Past	12
		2.1.2.3	Current Ch	allenges of Hospitals	12
		2.1.2.4	Trends for	Hospitals in General	13
		2.1.2.5	Hospitals ir	Switzerland	14
			2.1.2.5.1	Developments within the Swiss Hospital Landscape in the Past at Present	
			2.1.2.5.2	Swiss Hospitals in the Future	16
2.2	2 Servic	e Differentia	tion in Busin	ess and Management Research and Hospital Management	17
	2.2.1	Business a	nd Managem	nent Research	18
	2.2.2	Hospital Ma	anagement		20
	2.2.3	Service Dif	ferentiation		20
		2.2.3.1	Service Dif	ferentiation in Business and Management Research	20
		2.2.3.2	Service Dif	ferentiation in Hospitals	20
	2.2.4	Non-medic	medical Support Services in Hospitals		
2.3				on Technology (ICT) and Information and Application System	
	2.3.1 ICT Definition and Context				24

	2.3.2	ICT in Hosp	itals		.25
		2.3.2.1	ICT in Hospita	ls – Past, Present and Future	.25
		2.3.2.2	ICT in Hospita	ls – Challenges	.26
		2.3.2.3	ICT in Hospita	ls – Suggested Steps Towards Improvement	.27
	2.3.3	Information	Systems		.28
		2.3.3.1	Information Sy	/stems in General	.29
		2.3.3.2	Information Sy	/stems in Hospitals	.29
	2.3.4			plication Systems, Analytic Information Systems and Applica	
		2.3.4.1	Software Appl	ications and Application Systems	. 32
			2.3.4.1.1 S	oftware Applications and Application Systems in General	. 32
			2.3.4.1.2 S	oftware Applications and Application Systems in Hospitals	. 33
		2.3.4.2	Analytic Inform	nation Systems / Business Intelligence (BI)	. 34
			2.3.4.2.1 A	nalytic Information Systems / Business Intelligence in General.	. 34
			2.3.4.2.2 A	nalytic Information Systems / Business Intelligence in Hospitals	s 34
		2.3.4.3	Application Ali	gnment and Integration	. 34
			2.3.4.3.1 A	pplication Alignment and Integration in General	. 35
			2.3.4.3.2 A	pplication Alignment and Integration in Hospitals	. 36
	2.3.5	Information	Systems Rese	arch as a Discipline	. 37
		2.3.5.1	Information Sy	/stems Research (ISR)	. 38
		2.3.5.2		ed Information Systems Research / Design Science Resea	
		2.3.5.3	Design Science	e Research (DSR) in Healthcare	.42
2.4	Key P	erformance I	ndicators (KPIs	s) and Reporting in General and in Hospitals	.42
	2.4.1	Key Perform	nance Indicator	s (KPIs) and Reporting in General	.43
	2.4.2	Key Perform	nance Indicator	s (KPIs) and Reporting in Hospitals	.45
2.5				anagement in General, in Hospitals and in Information Syste	
	2.5.1	Stakeholde	s and Stakeho	lder Management in General	.46
	2.5.2	Stakeholde	s and Stakeho	lder Management in Hospitals	.49
	2.5.3			older Management in Information Systems in General and	
2.6	Conce	ptual Models	s		.51
	2.6.1	Introduction	to Models		. 52
		2.6.1.1		siness and Management (Research) and Information Syste	
	2.6.2			and Management (Research) and Information Systems (Resear	
		2.6.2.1	Metamodels		. 55
		2.6.2.2	Reference Mo	dels	. 56
		2.6.2.3	Procedure Mo	dels	. 58
		2.6.2.4	Process Mode	ls	. 58
		2.6.2.5	Information M	odels	.59
		2.6.2.6	Data Models .		. 60
		2.6.2.7	Enterprise Mo	dels	. 60
	2.6.3	Modelling L	anguages / Not	tations	.61
	2.6.4	Concluding	Remarks abo	ut Conceptual Models in the Healthcare Context	. 62
Re	search	Methodolog	y		. 64
3.1	Scient	ific Position /	Philosophical	Grounding	.65

3

		3.1.1	Basic Belie	f	65
		3.1.2	Ontology		65
		3.1.3	Epistemolo	gy	65
		3.1.4	Concept of	Truth	66
		3.1.5	Axiology		66
	3.2	Metho	dological Po	sition	66
		3.2.1	Research A	Approaches	67
		3.2.2	Research S	Strategy	68
			3.2.2.1	Empiricism	68
			3.2.2.2	Design Science Research (DSR) Methods	69
			3.2.2.3	Combining Methods / Applying Method Pluralism	73
		3.2.3	Research T	imeframe	76
		3.2.4	Data Collec	tion Approaches	77
		3.2.5	Data Analys	sis Approaches	77
		3.2.6	Model Cons	struction and Evaluation	77
			3.2.6.1	Modelling Methods	79
			3.2.6.2	Modelling Languages	80
			3.2.6.3	Modelling Tools	81
			3.2.6.4	Modelling Principles	81
				3.2.6.4.1 Principle of Relevance	82
				3.2.6.4.2 Principle of Economic Efficiency	82
				3.2.6.4.3 Principle of (Formal) Correctness	82
				3.2.6.4.4 Principle of Systematic Design	83
				3.2.6.4.5 Principle of Clarity	83
				3.2.6.4.6 Principle of Comparability	83
				3.2.6.4.7 Principle of Construction Adequacy	84
				3.2.6.4.8 Principle of Language Adequacy	84
			3.2.6.5	Model Evaluation	85
				3.2.6.5.1 Frameworks for Artefact Evaluation	86
				3.2.6.5.2 Frameworks for Reference Model Evaluation	88
		3.2.7	Summary o	f Methodological Position including Artefact Evaluation Principles	90
	3.3	Deriva	tion of Rese	arch Design	91
	3.4	Applie	d Quality Cri	iteria Framework	93
4	Re	search	and Modelli	ng Conducted	99
	4.1	Resea	arch Conduct	ted in the "Theorising" Phase	99
		4.1.1	Research C	Conducted in the First Iteration of the "Theorising" Phase	100
			4.1.1.1	Target Population, Sampling and Response in the First Iteration of "Theorising" Phase	
			4.1.1.2	Measurement Model with Hypotheses in the First Iteration of the "Theoris Phase	
			4.1.1.3	Operationalization in the First Iteration of the "Theorising" Phase	101
			4.1.1.4	Questionnaire for the First Iteration of the "Theorising" Phase	101
			4.1.1.5	Pre-test in the First Iteration of the "Theorising" Phase	102
			4.1.1.6	Data Collection in the First Iteration of the "Theorising" Phase	102
			4.1.1.7	Descriptive Data Analysis in the First Iteration of the "Theorising" Phase	102
			4.1.1.8	Reporting in the First Iteration of the "Theorising" Phase	106
			4.1.1.9	Critical Reflection of the Quantitative Research Undertaken in the First Itera of the "Theorising" Phase	

			4.1.1.9.1	Critical Reflection on Integrity and Trustworthiness in the First Iteration of the "Theorising" Phase	. 106
			4.1.1.9.2	Critical Reflection on Contextual Rigour in the First Iteration of t "Theorising" Phase	
		4.1.1.10	Chapter Su	mmary of the First Iteration of the "Theorising" Phase	.108
	4.1.2	Research C	onducted in	the Second Iteration of the "Theorising" Phase	. 109
		4.1.2.1		Ilation and Sampling in the Second Iteration of the "Theorising" Pl	
		4.1.2.2	Sensitising	Concept in the Second Iteration of the "Theorising" Phase	. 111
		4.1.2.3	Interview G	uideline in the Second Iteration of the "Theorising" Phase	. 112
		4.1.2.4	Pre-test in t	he Second Iteration of the "Theorising" Phase	. 112
		4.1.2.5	Conducting	Interviews in the Second Iteration of the "Theorising" Phase	. 112
		4.1.2.6	Transcribing	g in the Second Iteration of the "Theorising" Phase	. 113
		4.1.2.7	Data Analys	is in the Second Iteration of the "Theorising" Phase	.113
		4.1.2.8		and Interpretation of the Findings of the Second Iteration of 'Phase	
		4.1.2.9		ection of the Qualitative Research Undertaken in the Second Itera prising" Phase	
			4.1.2.9.1	Critical Reflection on Integrity and Trustworthiness in the First Iteration of the "Theorising" Phase	. 118
			4.1.2.9.2	Critical Reflection on Contextual Rigour in the First Iteration of t "Theorising" Phase	
		4.1.2.10	Chapter Su	mmary of the Second Iteration of the "Theorising" Phase	. 120
	4.1.3	Summary o	f "Theorising	" Phase	.122
4.2	Action	s Conducted	in the "Build	ing" Phase	. 124
	4.2.1	General Co	nditions / Ob	jectives of the Model and the Modelling	. 124
	4.2.2	Modelling A	ctions Condu	ucted in the First Iteration of the "Building" Phase	. 124
		4.2.2.1		ontent to Involve from Analysis in the First Iteration of the "Build	
		4.2.2.2		nd Choice of Model Types in the First Iteration of the "Building" Ph	
		4.2.2.3	Derivation a Phase	nd Choice of Modelling Notations in the First Iteration of the "Build	•
		4.2.2.4	Choice of M	lodelling Tools in the First Iteration of the "Building" Phase	. 125
		4.2.2.5	Modelling M	lethods in the First Iteration of the "Building" Phase	. 126
		4.2.2.6		nt of Modelling Structure / Layout in the First Iteration of the "Build	
		4.2.2.7		ection of the Building Actions Undertaken in the First Iteration o	
			4.2.2.7.1	Critical Reflection on Integrity and Trustworthiness in the First Iteration of the "Building" Phase	. 127
			4.2.2.7.2	Critical Reflection on Contextual Rigour in the First Iteration of t "Building" Phase	
		4.2.2.8	Chapter Su	mmary of the First Iteration of the "Building" Phase	. 127
	4.2.3	Modelling A	ctions Condu	ucted in the Second Iteration of the "Building" Phase	. 129
		4.2.3.1		ontent from the Analysis of the First Iteration of the "Evaluating" Ph the Second "Building" Iteration	
		4.2.3.2		g Methods applied in the Second Iteration of the "Building" Pl	
		4.2.3.3		ducted in the Second Iteration of the "Building" Phase based or the First Iteration of the "Evaluating" Phase	
		4.2.3.4		ection of the Modelling Actions Undertaken in the Second Iteratio g" Phase	

	4.2.3.5		lection on Integrity and Trustworthiness in the Second Iteration o Phase	
	4.2.3.6		flection on Contextual Rigour in the Second Iteration of the "Build	
	4.2.3.7		Immary of the Second Iteration of the "Building" phase – Presenta edure Reference Model and its Integral Parts	
	4.2.3.8		Reference Model for the Alignment of Non-Medical Support Sets in Hospitals	
	4.2.3.9	Componen	t Models	. 135
	4.2.3.10	Input Docu	ments	. 142
	4.2.3.11	Metamode	l	. 147
	4.2.3.12	Documenta	ation	. 148
	•		ng" Phase	
4.3 Resea	arch Conduc	ted in the "E	valuating" Phase	. 149
4.3.1	Research C	Conducted ir	the First Iteration of the "Evaluating" Phase	. 149
	4.3.1.1		oulation and Sampling in the First Iteration of the "Evaluating" Pl	
	4.3.1.2	Sensitising	Concept of the First Iteration of the "Evaluating" Phase	. 150
	4.3.1.3		Suideline for the First Iteration of the "Evaluating" Phase	
	4.3.1.4	Pre-test in	the First Iteration of the "Evaluating" Phase	. 150
	4.3.1.5	Conducting	Interviews in the First Iteration of the "Evaluating" Phase	. 150
	4.3.1.6	Transcribir	g in the First Iteration of the "Evaluating" Phase	. 151
	4.3.1.7	Data Analy	sis in the First Iteration of the "Evaluating" Phase	. 151
	4.3.1.8	"Evaluating	and Interpretation of the Findings of the First Iteration of "Phase	. 153
	4.3.1.9		lections of the Qualitative Research Undertaken in the First Itera luating" Phase	
	4.3.1.10		flection on Integrity and Trustworthiness in the First Iteration of "Phase	
	4.3.1.11		flection on Contextual Rigour in the First Iteration of the "Evalua	•
	4.3.1.12	-	Immary of the First Iteration of the "Evaluating" Phase	
4.3.2	Research C	Conducted ir	the Second Iteration of the "Evaluating" Phase	. 156
	4.3.2.1	Identificatio	on of Sample Frame	. 157
	4.3.2.2	Identificatio	on of Moderator	. 158
	4.3.2.3	Developme	ent and Pre-Test of Questioning Route	. 158
	4.3.2.4	Recruitmer	nt of Participants	. 158
	4.3.2.5	Conduct of	Focus Group Discussions	. 159
	4.3.2.6	Transcripti	on of Data	. 159
	4.3.2.7		nd Interpretation of Data in the Second Iteration of the "Evalua	
	4.3.2.8	Reporting	of Results	. 161
	4.3.2.9		lection of the Qualitative Research Undertaken in the Second Itera luating" Phase	
		4.3.2.9.1	Critical Reflection on Integrity and Trustworthiness in the First Iteration of the "Evaluating" Phase	. 162
		4.3.2.9.2	Critical Reflection on Contextual Rigour in the First Iteration of t "Evaluating" Phase	
	4.3.2.10	Chapter Su	Immary of the Second Iteration of the "Evaluating" Phase	. 164
4.3.3	Summary c	of the "Evalu	ating" Phase	. 165
5 Conclusio	ons, Discussi	ions and Out	look	. 166

5.1	Conclu	usions		
	5.1.1		s about Answering the Research Question and Reaching the Research	
	5.1.2	Conclusion	about Quality Criteria of the Research Process and the Research Output	ıt 169
		5.1.2.1	Conclusion about Credibility of the Research Process and the Research	
		5.1.2.2	Conclusion about Contribution of the Research Process and the Research	
	5.1.3	Conclusion	of Output Compared to Conceptual Background	
	5.1.4	Conclusion	about Implications	17 <sup>.</sup>
5.2	Critica	IReflection.		17 <sup>.</sup>
	5.2.1		flection on Answering the Research Question and Reaching the F	
	5.2.2		lection on the Fit of the Scientific Position and the Applied Research Met	
	5.2.3	Critical Refl	lection on the Chosen Research Design	
	5.2.4	Critical Refl	lection on Samples	
	5.2.5	Critical Refl	lection on Research Process Overall	
	5.2.6	Critical Refl	lection on Research Outcome	
5.3	Limita	tions		
5.4	Recor	nmendations	5	
	5.4.1	Recommen	dations for Practice	
	5.4.2	Recommen	ndations for Scientific Community	
5.5	Outloc	ok		
Refere	ences			
Apper Pa	ndix 1 – art for P	Translation articipants	of Questionnaire Applied in The First Iteration of the "Theorising" Phase	– Visible 208
Pr	ogramn	ned Selection	n of Questionnaire Applied in the First Iteration of the "Theorising" Pha n Options	210
			of Quantitative Results of Question 1 out of 71 in Survey Questionnai	
Apper	ndix 4 –	Translation	of Interview Guideline in the Second Iteration of the "Theorising" Phase .	
			Procedure Model of the Method for the Project-Specific Design of the Appendix and Data Structure Layer by Schwinn (2005, p. 152)	
			xample of Anonymized Interview Transcript of Interview in the Second Ite	
			des in Qualitative Data Analysis in the Second Iteration of the "Theorisin	
Apper	ndix 8 –	Material Pro	ocessing in First Iteration of "Theorising" Phase	24
			tion of the Procedure Reference Model Including the Metamodel, the Co Documents to be Evaluated in the First Iteration of the "Evaluating" Phase	
Apper	ndix 10	– Documenta	ation for Application	27
Apper	ndix 11	– Input Docu	ument Excel1_Stakeholder_checklist.xlsx	
Apper	ndix 12	– Input Docu	ument Excel2_Status_list.xlsx	27
			nterview Guideline: Multi-Perspective Framework for Evaluating Referenc g Principles	
			of Questions Based on Consolidated Multi-Perspective Framework for E /pe 3) and Modelling Principles	
Apper	ndix 15	- Consolidat	tion of Derived Questions, Clustered by Categories	
••			g of Questions as Basis for Evaluation	
•••	ndix 17	<ul> <li>Translation</li> </ul>	g of Questions as Basis for Evaluation n of Qualitative Interview Guideline of the First Iteration in the "Evaluating	g" Phase

Appendix 18 – Extract of Example of Anonymized Interview Transcript of Interview in the First Iteration o the "Evaluating" Phase
Appendix 19 – A Priori Categories Applied for Analysis in the First Iteration of the "Evaluating" Phase Clustered by Artefacts
Appendix 20 – Codes Applied During Qualitative Analysis in the First Iteration of the "Evaluating" Phase
Appendix 21 – Material Processing in the First Iteration of the "Evaluating" Phase
Appendix 22 - Translation of the Interview Guideline in the Second Iteration of the "Evaluating" Phase . 306
Appendix 23 – Extract of one Anonymized Transcript of the Focus Group Discussions in the Second Iteration of the "Evaluating" Phase
Appendix 24 – A Priori Categories Applied for Analysis in the Second Iteration of the "Evaluating" Phase
Appendix 25 – Codes Applied During Qualitative Analysis of the Second Iteration the in "Evaluating" Phase
Appendix 26 – Material Processing in the Second Iteration of the "Evaluating" Phase

# List of Figures

Figure 1: Location of chapter 1 in the overall context2
Figure 2: Illustration of research background scope of this thesis4
Figure 3: Definition of non-medical support services5
Figure 4: Context of chapter 2 within the whole thesis
Figure 5: Healthcare and Hospitals as parts of the conceptual background chapter in this thesis
Figure 6: Business and Management Research and Non-medical Support Services as parts of the conceptual background chapter in this thesis
Figure 7: Support Services in Hospitals
Figure 8: Service Allocation Model for Non-medical Support Services in Hospitals (LemoS)
Figure 9: Information and Communication Technology, Information Systems Research and Application Systems as parts of the conceptual background chapter in this thesis
Figure 10: Differentiation between information, application, hardware and software system
Figure 11: Definition of artefact type developed in this thesis41
Figure 12: Key performance indicators and their reporting as parts of the conceptual background chapter in this thesis
Figure 13: Stakeholder Management as part of the conceptual background chapter in this thesis
Figure 14: Models as part of the conceptual background chapter in this thesis
Figure 15: Levels of models
Figure 16: Context of chapter 3 within the whole thesis
Figure 17: Illustration of methodological position67
Figure 18: Abduction – Deduction – Induction
Figure 19: Design Science Research Cycle for Business and Management Research
Figure 20: Understanding of the modelling procedure in this thesis
Figure 21: DSR Framework including rigour and relevance
Figure 22: Framework of Research Evaluation
Figure 23: Summary of methodological position aligned with the scientific position / philosophical grounding as described in section 3.1
Figure 24: Illustration of Overall Research Design
Figure 25: Context of chapter 4 within the whole thesis
Figure 26: Conducted research steps in the first iteration of the "Theorising" phase
Figure 27: Subject-area of conducted application integration measures during past 5 years or planned . 103
Figure 28: Integration mechanisms of application integration104
Figure 29: Integration layers
Figure 30: Form of solution
Figure 31: Degree of integration
Figure 32: Target application
Figure 33: Illustration of the quantitative research in the first iteration of the "Theorising" phase within the overall research design
Figure 34: Research conducted in the second iteration of the "Theorising" phase
Figure 35: Process model of content structuring
Figure 36: Illustration of the qualitative research in the second iteration of the "Theorising" phase within the overall research design
Figure 37: Illustration of Procedure Reference Model including its integral parts
Figure 38: Illustration of the modelling actions in the first iteration of the "Building" phase within the overal research design
Figure 39: Illustration of the modelling actions in the second iteration of the "Building" phase within the overal research design

Figure 40	Procedure reference model for the alignment of non-medical support service applications i hospitals
Figure 41	Modelling language notation of procedure reference model for the alignment of non-medica support service applications in hospitals
Figure 42:	Component Model KPI Stakeholder Involvement Assessment
Figure 43:	Component KPI Parameter Assessment
Figure 44:	Component Model KPI Reporting Need Assessment
Figure 45:	Component Model Stakeholder Management13
Figure 46:	Component Model KPI Reporting Implementation Analysis14
Figure 47:	Component Model Application Alignment Analysis14
Figure 48:	First sheet of input document Excel1_Stakeholder_checklist14
Figure 49:	Second sheet of input document Excel1_Stakeholder_checklist (pre-filled KPIs of subject-are Procurement)
Figure 50:	First sheet of input document Excel2_Status_list14
Figure 51:	Second sheet of input document Excel2_Status_list (pre-filled KPIs of subject-area Procuremen
Figure 52:	Metamodel of the procedure reference model for the alignment of non-medical support servic applications in hospitals
Figure 53	Illustration of the qualitative research in the first iteration of the "Evaluating" phase within th overall research design
Figure 54:	Data collection steps in focus group discussions applied in the second iteration of the "Evaluating phase
Figure 55:	Illustration of the qualitative research in the second iteration of the "Evaluating" phase within th overall research design
Figure 56:	Context of chapter 5 within the whole thesis16
Figure 57:	Sequential illustration of research process

# List of Tables

Table 1: Differences between the ideal-typical behaviouristic approach and the design-oriented approach         39
Table 2: Stakeholders in hospitals    49
Table 3: Model typologies
Table 4: Classification of modelling notations61
Table 5: Graph-based modelling languages/notations62
Table 6: The differences between Deduction, Induction and Abduction
Table 7: Ideal-typical comparison between the qualitative and quantitative paradigm
Table 8: Examples of building and evaluation methods/techniques proposed within design-oriented research         70
Table 9: Mixed methods notation presented by Creswell and Clark74
Table 10: Mixed methods combining Design Science Research principles and empiricism
Table 11: Schematic illustration of mixed methods design in the "Theorising" phase
Table 12: Schematic illustration of combining methods in the "Evaluating" phase
Table 13: Framework for the evaluation of reference models
Table 14: Summarised quality criteria framework for DSR artefacts in Business and Management Research
Table 15: Summary of sampling strategy and participation in the first iteration of the "Theorising" phase 107
Table 16: Summary of sampling strategy and participation in the second iteration of the "Theorising" phase
Table 17: Tabular Explanation KPI Stakeholder Involvement Assessment
Table 18: Tabular Explanation KPI Parameter Assessment
Table 19: Tabular Explanation KPI Reporting Need Assessment
Table 20: Tabular Explanation Stakeholder Management
Table 21: Tabular Explanation KPI Reporting Implementation Analysis
Table 22: Tabular Explanation Application Alignment Analysis
Table 23: Summary of sampling strategy and participation in the first iteration of the "Evaluating" phase 154
Table 24: Summary of sampling strategy and participation in the second iteration of the "Evaluating" phase         163

# Abbreviations

API	Application Programming Interfaces
ARIS	Architecture of Integrated Information Systems (German: Architektur integrierter
	Informationssysteme)
BA	Business Administration
BAG	Federal Office of Public Health (German: Bundesamt für Gesundheit)
BFS	Federal Office of Statistics (German: Bundesamt für Statistik)
BI	Business Intelligence
BPMN	Business Process Management Notation
CAFM	Computer Aided Facility Management
CEO	Chief Executive Officer
CHF	Swiss francs
COBIT	Control Objectives for Information and Related Technology
CIMOSA	Computer Integrated Manufacturing Open System Architecture
CSI	Continual Service Improvement
DIN	German Standard Institute (German: Deutsches Institut für Normung)
DRG	Diagnosis Related Groups
DSR	Design Science Research
DSS	Decision Support System
EAI	Enterprise Architecture Integration
EABPM	European Association Business Process Management
EFQM	European Foundation for Quality Management
EIS	Executive Information System
EPC	Event-driven Process Chain
ERD	Entity Relationship Diagram
ERM	Entity Relationship Model
ERMN	Entity Relationship-Model Notation
ERP	Enterprise Resource Planning
EU	European Union
FM	Facility Management
GEFMA	German Facility Management
HC	Healthcare
HIS	Hospital Information System
ICT	Information and Communication Technology
IDEF	Integrated Definition Language
IS	Information Systems
ISR	Information Systems Research
IT	Information Technology
ITIL	Information Technology Infrastructure Library
KPI	Key Performance Indicator
KVG	Health Insurance Act (German: Krankenversicherungsgesetz)
LekaS	Service Catalogue for Non-medical Support Services in Hospitals (German:
	Leistungskatalog für nicht-medizinische Supportleistungen in Spitälern)
LemoS	Service Allocation Model for Non-medical Support Services in Hosptials (German:
	Leistungszuordnungsmodell für nicht-medizinische Supportleis-tungen in Spitälern)

MSS	Management Support System
MIS	Management Information System
n.d.	no date
n.p.	no pagination
OECD	Organisation for Economic Co-operation and Development
OLAP	Online Analytical Processing
OMT	Object Modelling Technique
ORM	Object Role Modelling
PESTLE	Political, Economic, Socio-cultural, Technological, Legal, Ecological
PIF	Process Interchange Format
PRINCE	Projects in Controlled Environments
QUAL	Qualitative
QUAN	Quantitative
RAD	Role Activity Diagram
SCOR	Supply-Chain-Operations-Reference-Modell
SIPOC	Supplier/Input/Process/Output/Customer systems diagrams
SOA	Service Oriented Architecture
SOM	Semantic Object Model
SSAGK	Swiss SAP Usergroup in Hospitals (German: Schweizerische SAP Anwendergruppe
	Krankenhaus)
TARMED	Medical Tariff (French: tarif medical)
UML	Unified Modeling Language
XML	Extensible Markup Language
XPDL	XML Process Definition Language
YAWL	Yet Another Workflow Language

# Acknowledgements

I would like to thank the following people for their support given during the development of this thesis

- Dr. Matthew Tucker for his overall support and advice
- the management staff in the School of the Built Environment for their administrative support
- Prof. Dr. Tobias Mettler for his inputs as local advisor
- Prof. Dr. Susanne Hofer for triggering this thesis
- all the experts and participants who have contributed with their time, expertise and interest
- the English language experts proofreading this thesis
- my friends and family for their mental support and understanding for my partial non-availabilities
- Jürg Sutter for being a loving, caring and mentally, emotionally and intellectually supporting partner during this special period of time

I am aware that it is a great privilege having the chance to deeply immerse in a context as I did in this thesis and I am very thankful for this opportunity. I would not want to miss the many flow and eureka moments.

The value of achievement lies in the achieving. - Albert Einstein -

# Abstract

The outcome of this thesis is the systematically developed and empirically validated "Procedure Reference Model for the Alignment of Non-medical Support Service Applications in Hospitals" comprising six component models, the metamodel, two input documents and a documentation for application as integral parts. The development of the model was done based on a pragmatic philosophical grounding in a multimethodological iterative approach, including Design Science Research (DSR) principles for the modelling actions and mixed methods principles for the empirical research. In the "Theorising" phase, a sequential mixed methods approach combining a quantitative survey with qualitative expert interviews was conducted generating the basis for the modelling. In two iterations of the "Building" phase, the modelling actions were conducted. While in the "Evaluating" phase, the model was validated in two iterations based on expert interviews and focus group discussions. The model turned out to be relevant in the context of the challenges posed by the current structural changes in healthcare and hospitals. As part of these changes, non-medical support services are increasingly seen as essential not only in contributing to a better cost-efficiency but also as service enabler for the medical services. To be able to deliver the adequate services and service levels and control them within the very complex service provision of hospitals, the managers depend on relevant key performance indicators (KPIs) in an appropriate reporting setting. In Swiss hospitals, the configuration of KPI reporting had only partially been aligned in terms of software applications and/or in terms of reporting styles. Therefore, the research aims and objectives of this thesis were to find a procedure and its significant aspects for aligning non-medical-support service applications in hospitals so that in the future, relevant key performance indicators for systematic controlling and optimization can be generated and configured as effectively and efficiently as possible including the development of a model providing the necessary information. The evaluation of the model showed that the research output was credible and contributory. For practice, it provides a systematic basis for communication between different non-medical support service application stakeholders and thus enables managers to indirectly contribute to the development of a more effective healthcare provision. For the scientific community, it contributes to the development of multi-methodological DSR approaches suitable for complex environments and for multidisciplinary environments.

Keywords: Healthcare, Hospital, Non-medical Support Services, Key Performance Indicators, Software Application, Conceptual Modeling, Reference Modelling, FM in Healthcare

# 1 Introduction

The structure of this thesis is set up as follows:

As an introduction, in chapter 1, the

- research background
- research domain
- research problem

are set out as the basis for the

- formulation of the research question and
- research aim and objectives.

In addition, the

- research gaps are presented
- contribution to innovation is discussed and
- delimitations

are outlined.

In chapter 2, the conceptual fundamentals of the research context are explained in detail. They include the topics of

- healthcare and hospitals
- the service differentiation in Business and Management Research and hospital management
- Information and Communication Technology (ICT), information and application systems in general and specifically within hospitals as well as Information Systems Research (ISR) as a discipline
- key performance indicators (KPIs) and their reporting, both in general and within hospitals
- stakeholders and stakeholder management in general, in hospitals as well as in the context of information systems in hospitals
- conceptual models in general, in specific contexts and of different types

In chapter 3, the research methodology is explained, namely the

- scientific position and philosophical grounding including the explication of the basic belief, the ontology, the epistemology, the concept of truth and the axiology
- methodological position comprising the research approaches, the research strategy, the research timeframe, the data collection approaches, the data analysis approaches and the artefact construction
- derivation of the research design
- applied quality criteria framework

Chapter 4 contains the explication of the research conducted:

- data collection and analysis in the "Theorising" phase
- modelling and re-modelling procedure in the "Building" phase
- data collection and analysis in the "Evaluating" phase

Chapter 5 includes the

conclusions drawn

- critical reflections
- research limitations
- recommendations
- outlook

This chapter's location in the overall context is illustrated in Figure 1.

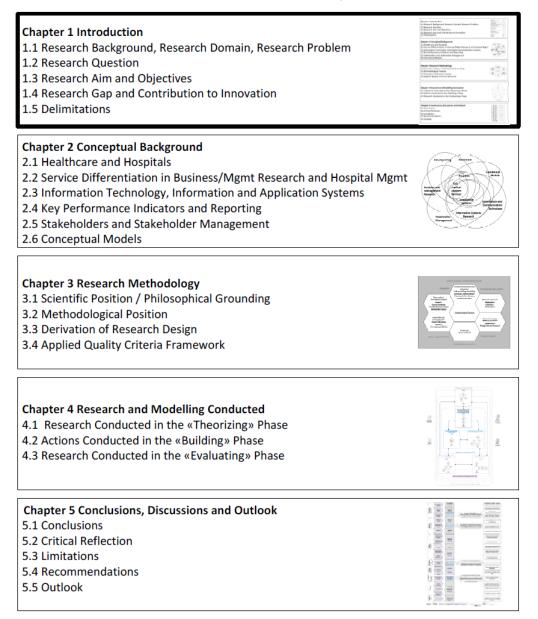


Figure 1: Location of chapter 1 in the overall context

# 1.1 Research Background, Research Domain and Research Problem

In this section, the research background is briefly summarised in order to explain the research problem and to outline the research domain. The detailed context of the mentioned research background topics will be presented in chapter 2.

#### 1.1.1 Overview of the Research Background

Healthcare in Western European countries is facing many different and complex social, technological, political and economic challenges. The most important ones are

- aging populations
- fast medical and medical-technical progress
- growing complexity in the medical treatment process
- social change of values
- skills shortage
- new financing processes

requiring, amongst others, more

- interdisciplinary competences by the people involved
- quality assurance
- transparency
- patient orientation

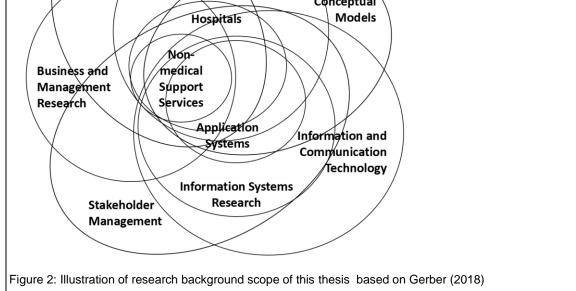
leading on one hand to an increase in health care expenditure and competition while on the other side resources for healthcare become more limited (Bornewasser, 2013; Braun von Reinersdorff, 2007; Busse, et al., 2009; Busse & Geissler, 2017; Classen, 2009; Haubrock, 2009; Haubrock, 2018f; Henke, et al., 2011; Hess, 2014; Klaus, 2012; Knoth, et al., 2012; Kriegel, 2012; Lafortune, et al., 2012; Lohmann, 2009; Madritsch, 2009; Marsolek & Friesdorf, 2009; Oggier, 2015; Thiede, 2017; van Rooijen, et al., 2013; Wasem, 2017). Hospitals using up roughly three quarters of the total expenditure for healthcare in Switzerland (BAG Bundesamt für Gesundheit, 2018) are specifically affected by this situation. According to Angerer et al. (2012), Busse et al. (2009), Kriegel (2012), Rohner (2013) Sonntag (2017) and Thiede (2017) one of the most important challenges is how to cope with the cost pressure and consequently the need for more efficiency, transparency and interdisciplinary cooperation.

The non-medical support services in hospitals are part of the general discipline of Business and Management Research and comprise, according to Gerber (2016), the area of Logistics, Infrastructure, Facility Services and Hospitality. Providing the corresponding services accounts for up to a third of the costs in a hospital (Abel & Lennerts, 2006). As these areas mostly do not or only indirectly generate income, they are under particular pressure to raise productivity while assuring quality as well as patient and staff satisfaction (Bornewasser, 2013; Hizgilov & Redlein, 2011; Kriegel, 2012; Salfeld, et al., 2009). In order to effectively control and manage the provision of non-medical support services, managers in these areas need – as managers in other areas and industries – an adequate reporting of the relevant KPIs as well as a systematic approach to stakeholder management.

The data necessary to calculate KPIs has to be provided through the information system of an organisation. Information systems in hospitals are very complex with numerous legacy systems and several technical and human challenges (Behrendt, 2009; Furter, 2016; Gocke, 2006; Jobst & Pelikan, 1995; Niemann, et al., 2002; Raphael, 2013; Schweiger, 2007) influencing the way ICT services – like delivering data for KPI calculation – can be provided. In Information Systems Research, conceptual models are suggested to be applied for reducing complexity and as a basis to foster a common understanding for discussions (Banks & Nelson, 2014; Bernard, et al., 2017; DIN, 2000; EABPM, 2014; Goeken, 2003; Grochla, 1974; Joosten, 2000; Kruse, 1996; Müller & Johner, 2009; Pidd, 2009; Prilla, 2010; Storey & Thalheim, 2017) and reference models in particular to have best practices for a certain domain (DIN, 2000; Fettke & Loos, 2003b; Fettke & Loos, 2006; Fettke &

Loos, 2007; Frank, 2007a; Frank, et al., 2007; Scheer & Nüttgens, 2000; Seubert, 1997; Winter, et al., n.d.; Winter & Schelp, 2006).

This thesis is allocated in the context of hospitals as part of healthcare provision. The main focus lies on the key performance indicator reporting of non-medical support services as part of Business and Management Research, being dependent on Information and Communication Technology, particularly application systems, as part of Information Systems Research, using conceptual models and stakeholder management principles. The context is schematically illustrated in Figure 2. The necessary definitions, the bases and the state of the art literature for the mentioned topics are individually presented in detail in chapter 2. Healthcare **KPI-Reporting** Conceptual Models Hospitals Non-Business and medical Management Support Research Services Application Information and



# 1.1.2 Research Domain

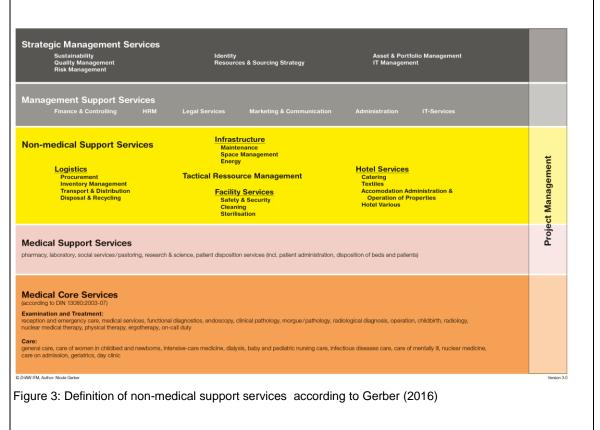
The research domain of the subject matter under study in this thesis are software applications of the nonmedical support services in Swiss hospitals.

In this thesis, the following definitions about the research domain of the subject matter are chosen as a basis:

Hospitals are, according to the WHO World Health Organisation (n.d., n.p.), [...] "health care institutions that have an organized medical and other professional staff, and inpatient facilities, and deliver medical, nursing and related services 24 hours per day, 7 days per week". For details about healthcare and hospitals cf. section 2.1.

Non-medical support services comprise, based on Gerber (2016) and illustrated in Figure 3, Logistics (Procurement, Inventory Management, Transport & Distribution, Disposal & Recycling), Infrastructure (Maintenance, Space Management, Energy), Facility Services (Safety, Security, Cleaning, Sterilisation) and Hotel Services (Catering, Textiles, Accommodation Administration & Operation of Properties, Hotel Various).

Non-medical support services in hospitals and Facility Management in Healthcare (FM in HC) are used synonymously. For details about the non-medical support services cf. section 2.2.



<u>Software applications</u> are, according to Stahlknecht (2001), any software which offer the functionalities to support business processes and data management. For details about applications cf. section 2.3.

# 1.1.3 Research Problem

As Gerber (2014b), Gerber and Perschel (2016), Gerber et al. (2016) and Gerber et al. (2017c) have shown, applications in non-medical support services have in the past not been paid particular attention to in terms of alignment, both amongst each other and on the overall software architecture of the hospital. In addition, information systems in hospitals are currently mostly very fragmented due to the fact that in the past

- no holistic view or alignment efforts were undertaken between the different disciplines
- rather little investment was made in this context
- reference models or approaches for information systems alignment in healthcare where available
   mostly comprise only specific and mostly medical areas, not taking into account the totality and interconnectedness of the overall delivered services in a hospital

(Haas, 2009; Kipperhardt, et al., 2006; Kleemann, 2010; Lagasse, 2018; Simoneit, 1998).

The description of this thesis' research problem is based on a statement of Walser et al. (2013, p. 11): "Finally, the statements on information management indicate that the operating structures and processes at the hospitals should be viewed in more detail and possibly partially revised; this is because reliable performance management is only possible when the required data for the entire hospital can be collated and compared. There is thus a need for further investigation into the organisational challenges of performance management in Swiss hospitals." This statement indicates that the top management of hospitals doesn't fully understand

the importance of information management and the support services. For details about application alignment and integration in hospitals cf. subsection 2.3.4.3.2.

# 1.2 Research Question

The research question of this thesis is based on the research problem.

The research question of this thesis is: What is the procedure and its significant aspects for aligning nonmedical-support service applications in hospitals so that relevant key performance indicators for a systematic controlling and optimization can be generated and configured as effectively and efficiently as possible?

# 1.3 Research Aim and Objectives

In this section, the research aim and objectives are outlined.

## 1.3.1 Research Aim

The research aim depends on the research question.

The research aim of this thesis is defined as: To develop a reference model providing the necessary information about a standardized procedure and its significant aspects for aligning non-medical support service applications in hospitals so that relevant key performance indicators for systematic controlling and optimization can be generated and configured as a decision basis for managers. The systematic and holistic development of the reference model is supposed to serve as a fundamental basis for the understanding of the importance of the context on all management levels.

# 1.3.2 Research Objectives

As this thesis is following the Design Science Research principles (cf. subsection 3.2.2.2), the research objectives include both epistemic and design objectives.

## 1.3.2.1 Epistemic Objectives

The epistemic objective is concerned with the understanding of a context, situation or problem (Becker, et al., 2003; Riege, et al., 2009).

In this thesis, the epistemic objective is to develop a relevant and economically efficient artefact according to Anderson et al. (2012), Becker et al. (2000), Becker et al. (2012), Benbasat and Zmud (1999), DIN (2000), Martensson and Martensson (2007), Rautenstrauch and Schulze (2003), Rosemann (1996) and Schütte (1998). Details about the corresponding principles cf. subsection 3.2.6.4.

#### 1.3.2.2 Design Objectives

The design objective deals with the development of a solution (Becker, et al., 2003; Riege, et al., 2009).

In this thesis, the design objective is to develop a an artefact, which is (formally) correct, has a systematic design, is clear and comparable, has an adequate construction and language according to Becker et al. (2000), Becker et al. (2012), Benbasat and Zmud (1999), DIN (2000), Frank (2000a), Frank (2007a), Fettke (2009), Herrler (2007), Martensson and Martensson (2007), Rautenstrauch and Schulze (2003), Rosemann (1996), Schalles et al. (n.d.) and Schütte (1998). Details about the corresponding principles cf. subsection 3.2.6.4.

# 1.4 Research Gap and Contribution to Innovation

As discussed in section 1.1, there is not one, but several research gaps in the outlined context:

- As many other industries and the medical core business in hospitals, the non-medical support
  services are more and more dependent on suitable software applications in order to overcome the
  increasing complexity and interdisciplinary requirements. Due to the fact that the non-medical support
  services in general and their software applications in particular have just about started to be
  acknowledged as an important contribution for the hospital business success, no robust data for a
  systematic development is available.
- Several attempts have been undertaken to investigate the alignment and integration of information
  systems in hospitals, the focus so far has however mostly been on the medical software; the nonmedical support services were usually subsumed within general administration and not as standalone discipline or they have only been looked at on a general as-is inventory basis. An
  encompassing and systematic approach for aligning non-medical support service applications in
  hospitals with the aim to enable an adequate configuration and reporting of relevant key performance
  indicators for a systematic controlling and service optimization is missing.
- The explicit combination of research approaches from Information Systems Research and Business Research, namely the Design Science Research principles (cf. subsection 3.2.2.2) and empirical mixed methods (cf. subsection 3.2.2.1) particularly in the healthcare context is new.

# 1.5 Delimitations

This thesis explicitly does not cover the following topics

- the medical area (E-Health, medical applications, medical data, patient data etc.)
- (medical) Hospital Information Systems (HIS); they are only included in terms of interfaces with nonmedical support service applications or data, not as medical applications per se
- any cost and financing aspects (prices of applications, cost distribution, hospital financing etc.)
- specific software products or providers
- data security or data protection aspects (cyber security etc.)
- technical implementation of applications
- the context of systems software
- simulation of scenarios based on KPIs
- benchmarking of KPIs

Due to language barriers, only German-speaking Swiss hospitals were included in the investigation.

# 2 Conceptual Background

This chapter will provide the necessary conceptual basis outlining the context of the research background, research domain and research problem including the subjects healthcare and hospitals, business research, management research and hospital management, information and communication technology (ICT) and application systems in general and in hospitals, key performance indicators (KPIs) and reporting in general and in hospitals, stakeholder management in general and in hospitals as well as models. In Figure 4, the context of chapter 2 within the whole thesis' structure is illustrated.

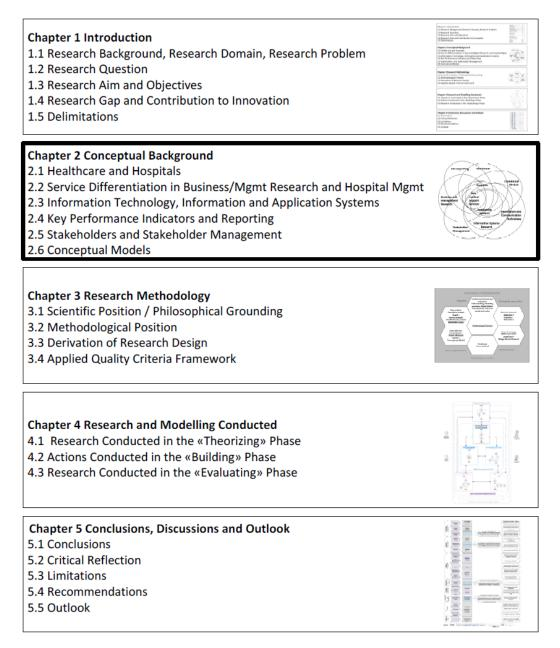


Figure 4: Context of chapter 2 within the whole thesis

## 2.1 Healthcare and Hospitals

In this section, the healthcare context and the situation of hospitals in general and in Switzerland in particular are presented. In Figure 5 the topic is schematically illustrated in the context of the conceptual basis.

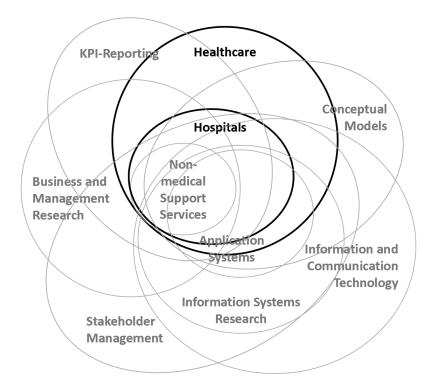


Figure 5: Healthcare and Hospitals as parts of the conceptual background chapter in this thesis based on Gerber (2018)

## 2.1.1 Healthcare

To start with, an introduction to the definition and context of healthcare is given, both in general and specifically for Switzerland.

#### 2.1.1.1 Healthcare – A General Introduction

The World Healthcare Organisation WHO (2006, p. 1) declares that "Governments have a responsibility for the health of their peoples which can be fulfilled only by the provision of adequate health and social measures." In order to fulfil this task, every government as one of the major cost bearers tries to regulate and finance the provision of health services via health professionals for the patients to a certain degree. Because of this specific setup, a special situation regulating the demand and a limitation of the free market exists, with professional and industry lobbyists trying to influence the actions (Camenzind, 2016). The fact that specifically the developed Western countries including Switzerland are continuing their transformation from industrial nations to service societies, the qualitative and quantitative expansion in the healthcare sector is still progressing, driven by the corresponding change of societal values leading to increasing patient and quality requirements accompanied by an aging society (Busse, et al., 2009; Busse & Geissler, 2017; Classen, 2009;

Haubrock, 2009; Haubrock, 2018f; Hess, 2014; Klaus, 2012; Knoth, et al., 2012; Kriegel, 2012; Marsolek & Friesdorf, 2009; Oggier, 2015). At the same time all these factors

- demographic change
- skill shortage in healthcare professions
- increasing complexity
- incremental innovation in medicine and healthcare related technology
- the development of the wellness market
- internationalization / globalization of the healthcare market
- inter-professional / multi-disciplinary / inter-sectoral cooperation in healthcare service provision
- strategic healthcare market segmentation
- competitive financing concepts of hospitals and
- sensitisation about health and increasing healthcare demand by people / patients

influence the healthcare sector (Busse, et al., 2009; Busse & Geissler, 2017; Braun von Reinersdorff, 2007; Classen, 2009; Haubrock, 2018f; Hess, 2014; Knoth, et al., 2012; Kriegel, 2012; Lohmann, 2009; Wasem, 2017). This leads to increasing healthcare cost – 12 OECD countries spend more than 10 % of their GDP on healthcare (Rutz, et al., 2018) while at the same time, governments have less public funds available (Busse & Geissler, 2017; Haubrock, 2018f; Lohmann, 2009; Madritsch, 2009; van Rooijen, et al., 2013; Rutz, et al., 2018). In order to deal with the situation, governments try to take political measures to increase productivity and/or to reduce costs in healthcare (Bornewasser, 2013; Busse, et al., 2009; Kriegel, 2012). Cost pressure leads to

- more competition
- more benchmarking
- more efficiency however still guaranteeing a certain quality level
- more transparency and
- innovative and cooperative ideas for service provision

(Braun von Reinersdorff, 2007; Hess, 2014; Henke, et al., 2011; Kriegel, 2012; Lohmann, 2009; Madritsch, 2009; Marsolek & Friesdorf, 2009).

To deal with these challenges, the healthcare sector is advised to use the information and communication technology to support and optimize the processes – as other industries have done (Hess, 2014; Lohmann, 2009; Marsolek & Friesdorf, 2009). Should it not be possible to meet the challenge, van Rooijen et al. (2013, p. 3) see the potential that this will "harm solidarity and social cohesion".

## 2.1.1.2 Healthcare in Switzerland

In Switzerland, the healthcare sector is highly decentralized on federal, cantonal and communal levels, while the 26 sovereign cantons play a critical role by individually deciding on licensing the providers and subsidizing organisations and institutions (Camenzind, 2016). In the past, cost was not the major concern of the Swiss healthcare sector, leading to a triplication of health care cost between 1985 and 2012 (Oggier, 2015) or a nominal increase by a factor of 40 between the 1960s and 2015 from roughly 2 billion to 77,7 billion Swiss francs (CHF) which equals CHF 782 per person per month (Cosandey, et al., 2018, pp. 9-12). This signifies a healthcare cost increase from less than 5% of the gross domestic product in the 1960s to more than 11% in 2015 (BFS Bundesamt für Statistik, 2016; Cosandey, et al., 2018). Experts estimate that the healthcare cost will continue to increase by a higher degree than other public expenditure (Rutz, et al., 2018). In general it can be said that healthcare in Switzerland is of high quality and enjoying a very high acceptance by the Swiss

population (Fosco, 2017), albeit at a very high price, ranked the second most expensive healthcare country world-wide behind the USA (Camenzind, 2016; Kriegel, 2012). While Credit Suisse (2013) forecasts that the demand and the offer for healthcare will continue to increase, more political measures have to be implemented in order to contain costs while still guaranteeing high-quality healthcare and keeping the solidarity among the insured. In 2012, the Swiss Health Insurance Act was revised, inducing regulated competition among health insurers and service providers (Camenzind, 2016), triggering a consolidation of the market (Credit Suisse, 2013). Further measures within the "Health2020" program are continuously debated (Camenzind, 2016; Oggier, 2015). By these developments, the Swiss healthcare sector will have to meet the same challenges as other Western countries described in subsection 2.1.1.1.

#### 2.1.2 Hospitals

In this subsection, the specific context of hospitals within the healthcare industry is presented, both in general and particularly for the Swiss context.

#### 2.1.2.1 Hospitals – Starting Position and Overall Challenges

In the endeavour to provide health to people, hospitals are currently the largest single component within OECD and EU countries (Kriegel, 2012; Lafortune, et al., 2012; Rutz, et al., 2018). In medieval times, hospitals were lodgings for old, sick and poor people as well as orphans, mainly run by clerical and monastic institutions (Fritsche & Hermann, 2009). The current understanding of hospitals started in the 18<sup>th</sup> century (Fritsche & Hermann, 2009; Kutter, 2016). According to WHO (n.d., n.p.)

Hospitals play an important role in the health care system. They are health care institutions that have an organized medical and other professional staff, and inpatient facilities, and deliver medical, nursing and related services 24 hours per day, 7 days per week. Hospitals offer a varying range of acute, convalescent and terminal care using diagnostic and curative services in response to acute and chronic conditions arising from diseases as well as injuries and genetic anomalies. In doing so they generate essential information for research, education and management.

A hospital is thus a service company with the goal to transform the health status of a patient from ill to eased or healthy as well as providing birth assistance according to given regulations (Bornewasser, 2013; Eichhorn, 2008b) by the means of different in-patient or ambulatory medical, diagnostic, therapeutic and care services, adequately using the corresponding various kinds of material and non-material resources (Eichhorn, 2008b; Lafortune, et al., 2012). Depending on the context, research and development can also be an assignment of a hospital (Eichhorn, 2008b; Flessa, 2014). According to Flessa (2014) hospitals can be differentiated by varying criteria such as by the size, the intensity of treatment and care, the medical staffing, the duration of stay or the trusteeship.

According to Felder (2016), Eichhorn (2008b), Flessa (2014), Fritsche and Hermann (2009), Roeder and Bunzenmeier (2017), Salfeld et al. (2009), Schult (n.d.) and Walther (2005), the service provision of hospitals is characterized by several challenges:

- On a metaphysical level, human health and human lives are not only a very individual, but also a social asset of society and thus very hard to be quantified and measured.
- The act of providing health to humans in a hospital is very complex and highly interdependent on different disciplines which leads to a high need of coordination between different stakeholders.
- The provision of the complex and individual medical services is characterized by the need for an intense involvement of qualified personnel with a high potential for influence, requiring the presence

of the patient (uno-actu principle) as well as a relationship of trust between the medical staff and the patient, even more as the patient is often not capable of deciding about the medical service needed.

- In terms of national economics, there are high fixed costs with a low supply-side flexibility.
- Legally, there are several special regulations to be followed.
- Having to deal with all the different challenges at once poses another challenge in itself.

#### 2.1.2.2 Development of Hospitals in the Past

The special circumstances described above have led to specific developments in the service provision of health within hospitals in the past (Angerer, et al., 2012; Borzekowski, 2002; Braun von Reinersdorff & Rasche, 2014; Engelke, 2008a; Fischlein & Pfänder, 2008; Harris, 1977; Johner, 2016; Kriegel, 2012; Lagasse, 2018; Salfeld, et al., 2009; Walther, 2005):

- The absolute focus was to provide medical services which triggered that individual medical eminent authorities and their reputation were the main concern.
- A strong autonomy and tendency of differentiation of the medical experts or disciplines led to the constitution of individually defended kingdoms, missing internal and external linkages, inadequate organisational structures, an increased bureaucracy, missing synergy utilization, information silos and differing worlds of thinking and languages within one hospital.
- Economical thoughts and thus prosperity of the whole hospital as an enterprise and/or an open error culture were not common.
- The result was the fact that there was no market and thus a missing business orientation leading to very little transparency in numbers and information, little standardization and thus an inconsistent understanding of quality and success.

#### 2.1.2.3 Current Challenges of Hospitals

Healthcare undergoing a big economic, political and societal change (cf. subsection 2.1.1) puts big pressure on the hospitals to overcome several main challenges not only as the biggest cost block in healthcare but also as one of the most important providers of high quality health services to people; hospitals are therefore forced to

- undergo economization encompassing enterprises ensuring the capability of re-investments (analogous to other industries about 30 years ago) (Behrendt, 2009; Braun von Reinersdorff, 2007; Braun von Reinersdorff & Rasche, 2014; Bornewasser, 2013; Busse, et al., 2009; Busse & Geissler, 2017; Fischlein & Pfänder, 2008; Gerber, 2014; Knoth, et al., 2012; Korff, 2012; Kriegel, 2012; Lafortune, et al., 2012; Lennerts, et al., 2003; Rasche, et al., 2010; Richter & Götz, 2013; Richter & Götz, 2013; Richter & Götz, 2013; Roeder & Bunzenmeier, 2017; Wibbeling & Hintze, 2018)
- take a process orientation and optimization, triggering the need for a new organisation and management understanding and thus the need for change management (Angerer, et al., 2012; Cleven, et al., 2016; Fischlein & Pfänder, 2008; Müller & Johner, 2009; Rasche, et al., 2010; Roeder & Bunzenmeier, 2017; Salfeld, et al., 2009; Salfeld, et al., 2009; Walther, 2005)
- introduce encompassing controlling in order to enable performance, resource and quality management and thus internal and external benchmarking (Bornewasser, 2013; Busse, et al., 2009; Busse & Geissler, 2017; Kipperhardt, et al., 2006; Roeder & Bunzenmeier, 2017; Salfeld, et al., 2009; Sonntag, 2017; Thiede, 2017; Thiex-Kreye, 2009; Walser, et al., 2013)

- embrace interdisciplinary exchange across all the different professions, disciplines and institutions (Braun von Reinersdorff, 2007; Korff, 2012; Kriegel, 2012; Kutter, 2016; Roeder & Bunzenmeier, 2017; Salfeld, et al., 2009)
- implement more information and communication technology (Braun von Reinersdorff, 2007; Burwitz, et al., 2013; conhIT, 2013; Dannemaier, et al., 2009; Heng, 2016; Köbler, et al., 2010; Prabha & Belokrinitsky, 2014; Rasche, et al., 2010)
- develop measures to overcome the staff shortage (Busse & Geissler, 2017; Knoth, et al., 2012; Korff, 2012; Wibbeling & Hintze, 2018)
- renew the infrastructure (Salfeld, et al., 2009)

The biggest challenge most likely lies within the fact that hospitals have to handle all the mentioned changes simultaneously or at least prioritize them while continuously providing health services 365 days 7 days per week, 24 hours a day (Braun von Reinersdorff, 2007; Fischlein & Pfänder, 2008; Kriegel, 2012; Roeder & Bunzenmeier, 2017; Salfeld, et al., 2009).

It becomes clear that hospitals are facing challenging times, involving all the different service provision levels and stakeholders. However, it should not be forgotten that with all these endeavours, the main goal should be that in the end, every patient should profit in receiving high quality, but affordable health services in hospitals.

## 2.1.2.4 Trends for Hospitals in General

For (Western) hospitals, the following trends are expected:

- Increasing patient focus / patient centred process thinking: The service provision will be more patient needs oriented, including new non-medical service offers like shopping, sports, journals, culture, child-care etc. (Braun von Reinersdorff, 2007; Fischer, 2017; Kipperhardt, et al., 2006; Kriegel, 2012; Roeder & Bunzenmeier, 2017; Salfeld, et al., 2009; Wibbeling & Hintze, 2018).
- More intense inter-professional / multi-disciplinary / inter-sectoral cooperation for the service provision and/or mergers and acquisitions: With the goal to cover the needs within a patient-oriented process, cooperation and using synergies based on competences instead of hierarchies will be implemented with a possible new role of a process owner for the entire patient process (Braun von Reinersdorff, 2007; Knoth, et al., 2012; Kriegel, 2012; Roeder & Bunzenmeier, 2017; Salfeld, et al., 2009).
- More political deregulation accompanied by the need for economization and customer and stakeholder thinking: There will be a strive for medical and non-medical operational excellency including more outsourcing of underutilized or unprofitable areas and thus the need for more key performance indicators as a basis for decision (Braun von Reinersdorff, 2007; Engelke, 2008a; Kirstein & Schmitz, 2006; Korff, 2012; Kriegel, 2012; Salfeld, et al., 2009; Sonntag, 2017; Thiede, 2017).
- Intensified internationalisation and globalisation of the healthcare market (Braun von Reinersdorff, 2007; Kriegel, 2012).
- Further digitalisation and technologisation: This trend includes shared applications on private mobile phones, more available medical and service data and thus enhanced communication between the patients and the staff as well as improved possibilities for quality evaluation, surveillance and to bridge waiting times (Braun von Reinersdorff, 2007; Fischer, 2017; Lohmann, 2009; Mentges, 2006; Wibbeling & Hintze, 2018).

- Need for further cultural changes: Changes in culture mean more risk management instead of finger pointing (Utler, 2006), more focus on change management (e. g. holistic thinking, visions, interactive project culture, development of new competencies), more transparency in communication as well as staff motivation initiatives (Eichhorn, 2008a; Knoth, et al., 2012; Korff, 2012; Roeder & Bunzenmeier, 2017).
- Requirement for the development of new staffing strategies, employment models and professional development: Aiming at overcoming staff shortage, the development of new professions with corresponding training and new work time models in order to enable the compatibility of working and private time will be implemented (Busse & Geissler, 2017; Knoth, et al., 2012; Korff, 2012; Wibbeling & Hintze, 2018).
- Balance between change and stability: Hospital Managements will increasingly have to find a balance between change and innovation and stabilization and knowledge protection (Eichhorn, 2008b; Knoth, et al., 2012).

#### 2.1.2.5 Hospitals in Switzerland

This subsection focuses on the specific context of Swiss hospitals in the past, the present and the future.

# 2.1.2.5.1 Developments within the Swiss Hospital Landscape in the Past and at Present

Fritsche and Hermann (2009) show that in Switzerland, the formation of the cantonal hospital of Zurich 1836 started an intense development of public and private hospitals influencing each other during the expansion ever since. After 1970, the hospital landscape of Switzerland has been developing, leading to a doubling of the number of hospitals between 1970 and 1982, followed by a reduction in the number particularly of public hospitals due to closures and conversions up until now (Berger, et al., 2015). Between 2000 and 2012, the number of hospitalisations increased by 22 % while the number of patient-days dropped by 10 % (Berger, et al., 2015, p. 398).

According to the Swiss Federal Statistical Office (BFS Bundesamt für Statistik, n.d.), in 2016, there were 283 hospitals in Switzerland with 102 being general hospitals (centrum and primary care) and 181 special clinics (psychiatric institutions, rehabilitation/geriatrics, others) on 569 sites. According to the Swiss Federal Office of Public Health (BAG Bundesamt für Gesundheit, 2018, p. 5) in 2016, these entities provided a total of 38,059 beds and treated 1,442,140 inpatient cases with 161,945 employed full time equivalents.

In terms of ownership, the Swiss hospitals can be divided into three categories (Berger, et al., 2015; Felder, 2016):

- private clinics: private law organisations with mainly private ownership
- public hospitals: governmental ownership
- subsidized entities

Since 2007, there has been a tendency towards more private hospitals (Berger, et al., 2015). Differentiation between the public and private hospitals and their legal structures is not always unambiguous which however has lost importance since the revision of the health insurance law (KVG). In an international comparison provided by Felder (2016), Switzerland has rather few beds and cases per hospital even though Switzerland has one of the highest population densities in the world. This circumstance can most likely be explained by

the federalist structure with (hidden) subsidization and a high interconnectedness to local politics (Felder, 2016).

Politically, two major actions have been undertaken by the Swiss government within the last years:

- the partial revision of the health insurance law (KVG) for hospital funding of 1.1.2009 and
- the new hospital funding regime as of 1.1.2012

The partial revision of the health insurance law (KVG) for hospital funding of 1.1.2009 has equated public and private hospitals in terms of compensation of services as of 1.1.2012 with the goal to increase competition leading to the fact that there can be public and private hospitals on the official hospital list (Berger, et al., 2015). The introduction of the new hospital funding regime as of 1.1.2012 was, according to Cosandey (2018), one of the biggest reforms within Swiss healthcare. The main points of the hospital funding regime are:

- the introduction of a list of hospitals officially accepted and paid via the cantons
- the Swiss-wide free choice of hospitals for patients
- the dual-fix financing of inpatient hospital costs (55 % of the cost covered by the cantons, 45 % by the health insurers)
- the obligation of more transparency about cost and quality of medical performance and
- Diagnosis Related Groups (Swiss DRG) case based rates

(Cosandey, et al., 2018). Those measurements were – as in other countries before – introduced with the goal to reduce cost without lowering quality (Busato & von Below, 2010; Cosandey, et al., 2018; santésuisse, n.d.). However, outpatient services (treatment and discharge on the same day without using a hospital bed or care) are still regulated within a separate system (TARMED) and in addition, there are currently other tariff systems for further hospital services (Camenzind, 2016; Cosandey, et al., 2018; Berger, et al., 2015; Busato & von Below, 2010). As in most OECD countries (OECD, 2017), in the Swiss healthcare context, about a third (35%) of the healthcare cost come from hospitals, amounting up to 27 billion Swiss Francs in 2015 (Cosandey, et al., 2018, pp. 9-12) being financed by the cantons, the social insurances, private insurances and patients themselves (Berger, et al., 2015, p. 408) (cf. subsection 2.1.1.2).

The major part of hospital costs – 63,6 % – is attributed to wages (pwc, 2016, p. 10). In 2015, in Swiss hospitals 42 % of the full-time equivalents were care staff, 15 % facility management staff, 14 % medical doctors, 14 % other medical staff, 14 % administration staff and 1 % social service staff (Berger, et al., 2015, p. 403). According to Berger et al. (2015) in Switzerland, the economic impact of hospitals as enterprises and employers is often underestimated. In 2012, Swiss hospitals employed 4 % of the Swiss workforce creating 14.9 billion Swiss Francs of direct added value, generating a demand for goods and services of 8.1 billion Swiss Francs causing an indirect added value of 5.5 billion Swiss Francs or 43,000 further work places via the suppliers (Berger, et al., 2015, p. 397). The management of Swiss public hospitals has traditionally been the "tripod" of medical, care and administrative direction or the combination of medical and administration directors; the CEO principle is only now becoming more applied within private and privatized hospitals (Berger, et al., 2015).

Since the introduction of the new hospital funding regime in 2012 as described above, the base rates have been debated and adjusted. The measures have so far led to a stabilisation of the increase in expenses while quality could potentially be raised slightly (Cosandey, et al., 2018). However, despite the introduction of the DRG systems, the intention to intensify competition in order to lower cost has only partially been realized (Cosandey, et al., 2018): According to Camenzind (2016) and Cosandey (2018) the reasons for that are most likely of a political nature. Unclear roles among the political instances lead to a hindrance of competition due to regional political actions. However, the restructuring of the Swiss healthcare financing and hospital service

landscape is currently in full progress, mainly on a political level, but also in an economic and socio-cultural dimension (Cosandey, et al., 2018; pwc, 2016). Fuelling this development is the fact that in the 1970s, the hospital infrastructure was broadly renovated after the hospital sector had grown massively in the 19th and 20th century, and that this infrastructure is now reaching the end of its lifecycle, not only in its substance, but also in terms of modernization of many other areas such as digitalization (Kutter, 2016).

#### 2.1.2.5.2 Swiss Hospitals in the Future

The following aspects are forecast to be influencing hospitals in Switzerland in the future:

- Due to the demographic change in Switzerland, the expected proportion of people older than 65 years in 2030 is 22.8 %, which will potentially lead to an increase of complex multi-morbidity treatments, forcing the finding of solutions of institution overarching treatment (pwc, 2016).
- According to Berger et al. (2015) and Felder (2016), in the very dynamic, complex and politically influenced context of Swiss healthcare, it is difficult to denominate what an optimal number of hospitals and what the optimal financing mode in Switzerland is. But most likely, the revision of the Health Insurance Act (KVG) with the introduction of the case based rates (DRG) and the free choice of hospital for treatment will intensify competition nationally and internationally (Angerer, et al., 2017; Berger, et al., 2015; Cosandey, et al., 2018; Felder, 2016).
- More competition, together with the forecast that the rates per case might decrease and the access to investment funds will become more difficult will most likely lead to a structural rationalization (Angerer, et al., 2017; Cosandey, et al., 2018; Paeger, 2017) entailing the need
  - for measurements to increase attraction e. g. by enhancing quality of all services or by optimizing the infrastructure in every aspect
  - to reduce operational cost e. g. by optimizing processes in all areas, by applying ICT to handle complexity or by using synergies between all the different disciplines, in all the involved medical and non-medical areas.

Healthcare institutions will (have to) cooperate more with other healthcare institutions and/or with institutions from other area (e. g. hotels, retirement homes) (Angerer, et al., 2017; Fosco, 2017).

- Swiss patients are expected to increasingly ask for higher (infrastructural) comfort and increased service quality forcing hospitals to invest in infrastructure and staff and to change the processes towards a patient centred approach (Angerer, et al., 2017; Fosco, 2017; pwc, 2016) leading to
  - a need (or chance) to conduct process reengineering and optimization omitting unnecessary steps
  - to enable availability of digital data for the patient as well as all involved health professionals and institutions (e-health)
  - more sophisticated possibilities of treatment thanks to the access to more (relevant, evidence based) data and
  - to enhanced possibilities to monitor the healing process with the aid of technological devices and new medical treatment and care.
- The staff shortage will most likely aggravate leading to the need to adjust organisational structures and professional profiles (Angerer, et al., 2017; pwc, 2016).
- The digital transformation and the technological development will also touch Swiss hospitals (Angerer, et al., 2017; pwc, 2016).

In order to embrace and meet the challenges of these trends, Angerer (2017), Cosandey (2018) and pwc (2016) suggest

- encompassing change management actions and measures throughout the whole hospital organisation
- new integrated, agile and proactive healthcare models including different post-discharge treatment solutions
- new business models and adequate legal forms including more flexibility for public hospitals and
   institutions, implemented by accompanied programmes on the journey to reach legal independence
- outsourcing of unprofitable or underutilised services
- inclusion of medical-technical and information and communication technology solutions to support service provisioning, eliminating current interface difficulties, using big data and artificial intelligence and increased automatisation
- more transparency and national quality criteria for benchmarking
- new role models for medical and care professions, as well as for other professions in hospitals also due to digitalisation.

In this thesis, the research subjects are hospitals according to the Swiss Federal Office of Public Health (BAG Bundesamt für Gesundheit, 2018) in the German-speaking area of Switzerland: General hospitals, Centrum care (Level 1, University Hospitals) General hospitals, Centrum care (Level 2) General hospitals, Primary care (Level 3) General hospitals, Primary care (Level 4) Small general hospitals, Primary care (Level 5) Psychiatric clinics (Level 1) Psychiatric clinics (Level 2) Rehabilitation clinics Special clinics (Surgery, Gynaecology/Neonatology, Paediatrics, Geriatrics, Diverse)

# 2.2 Service Differentiation in Business and Management Research and Hospital Management

In this section, the understanding of service differentiation in Business and Management Research and hospital management is outlined and definitions of non-medical support services are presented. In Figure 6 the topic is schematically illustrated in the context of the conceptual basis.

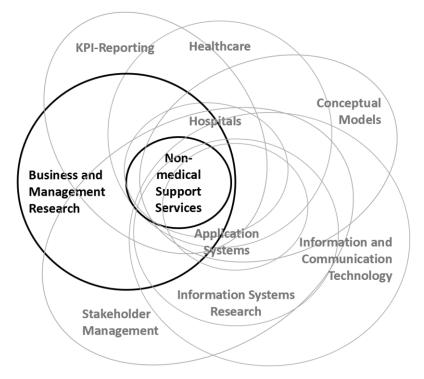


Figure 6: Business and Management Research and Non-medical Support Services as parts of the conceptual background chapter in this thesis based on Gerber (2018)

## 2.2.1 Business and Management Research

Business and Management Research started to emerge at the beginning of the 20th century and is thus still a relatively young discipline, dealing with scientific aspects of business administrational and management related topics like for example financing, human resources, marketing, logistics, production, research and development, market analysis, planning, cooperating, organisation and/or globalization (Eichhorn, 2008a; Pidd, 2009; Saunders, et al., 2016; Sreejesh, et al., 2014; Wilson, 2014). According to Wilson (2014, p. 3) Business Research is defined as "the systematic and objective process of collecting, recording, analysing and interpreting data for aid in solving managerial problems" or as "academic research on topics relating to questions relevant to business and management" by Bryman and Bell (2015, p. 5). The main goal of Business and Management Research is to provide adequate information about managerial problems like economic efficiency and opportunities and threats, both in general or in specific areas or industries, including findings of other disciplines like e. g. economics, social sciences or psychology anthropology in order to reduce uncertainty and to support systematic decision-making by executives (Bryman & Bell, 2015; Sreejesh, et al., 2014; Wilson, 2014; Zikmund, et al., 2013). According to Eichhorn (2008a), in the past, Business and Management Research had prevalently focused on privately owned production companies, while publiclyowned service companies have only recently been included as research objects, which particularly applies for research in hospital management which only started to be developed in the 1990s.

Like other disciplines, Business and Management Research can be conducted as basic/pure research or as applied research (Bryman & Bell, 2015; Easterby-Smith, et al., 2012; Mason, 2002; Sreejesh, et al., 2014; Zikmund, et al., 2013). Thommen (2004) divides the Business and Management Research discipline into

- functional aspects (core versus support processes)
- lifecycle aspects (foundation, operational and liquidation phase of a company)
- institutional aspects (specific needs and circumstances of industries)

• problem-oriented aspects (mergers & acquisitions, change and crisis management).

Sreejesh (2014, p. 3) points out that Business and Management Research can be done as

- market research ("aims at understanding and examining the marketplace in which the company operates")
- operations research ("involves use of mathematical, logical and analytical methods to find optimal solutions to business problems") or
- motivational research ("involves analysing the reasons and motives behind people's behaviour".

Zikmund (2013) distinguishes between

- Exploratory Business Research (high degree of uncertainty, unstructured research approach, answering a research question, applied in early stage of decision making)
- Descriptive Business Research (medium degree of uncertainty, structured research approach, answering a research question, applied in later stage of decision making)
- Causal Business Research (low degree of uncertainty, highly structured research approach, investigating a research hypothesis, applied in later stage of decision making).

Depending on the research question, van Aken (2004) differentiates between

- description-driven Business and Management Research (focus on the problem, explaining in hindsight, proof as justification applying explanatory sciences)
- prescription-driven Business and Management Research (focus on finding alternative solutions as intervention-outcomes, with saturated evidence as justification, applying design sciences)

Based on Gibbons et al. (2000), Burgoyne and Turnbull (2006), Pettigrew (2001) and van Aken (2004), knowledge production in Business and Management Research can be divided into

- Mode 1 and
- Mode 2 approaches.

Mode 1 represents the academic understanding of basic research with a rather homogenous, disciplinary, hierarchical understanding, while Mode 2 is defined as being "more socially accountable and reflexive. It includes a wider, more temporary and heterogeneous set of practitioners, collaborating on a problem defined in a specific and localised context." (Gibbons, et al., 2000, p. 3). Burgoyne and Turnbull (2006) see Design Science Research being a suitable and useful approach for Mode 2 researchers (cf. subsection 3.2.2.2).

Independently on the applied methods, Alvesson and Sandberg (2014), Birkinshaw et al. (2014), Hatchuel (2005) and Tsang (2017) emphasize that diversity and creativity in doing Business and Management Research is important "to make research more interesting and influential" (Alvesson & Sandberg, 2014, p. 38).

In this thesis, Business and Management Research is understood as applied prescription-driven research according to van Aken (2004) following the Mode 2 knowledge production characteristics according to Gibbons et al. (2000) and Burgoyne and Turnbull (2006) as being socially accountable, reflexive and involving the collaboration of heterogeneous sets for practitioners within a specific (problem) context.

The research conducted in this thesis has – according to Zikmund (2013) – an exploratory character in the "Theorising" phase and a descriptive character in the "Evaluating" phase (cf. subsection 3.2.2.2).

#### 2.2.2 Hospital Management

Hospital management is, in addition to the general definition of management, characterized by its vast interdisciplinary nature including interrelations to "medicine, public health, epidemiology, national economy, demography, sociology, psychology, mathematics, information systems, philosophy (ethics), theology, geography, engineering and architecture" (Flessa, 2014, pp. 1-2 translated by the author) and particularly encompassing behaviour of patients and interactions between the medical and care staff and the patients (Eichhorn, 2008a). However, in the past, the discipline of hospital management has been seen rather as an inevitable evil, subsumed in the context of administration (Eichhorn, 2008a). During the development of the discipline within the last few years, hospital management has been more and more acknowledged as a very demanding task ensuring the operation of highly complex interlinked expectations, activities, disciplines and stakeholders; the discipline is however still in search for the adequate balance between the humanitarian tradition and the economical principles, striving to include the relevant topics in a holistic manner (Eichhorn, 2008a).

## 2.2.3 Service Differentiation

In this subsection, the service differentiation in general Business and Management Research and in hospital management in particular is presented.

#### 2.2.3.1 Service Differentiation in Business and Management Research

In classical management theory (Porter, 1985; Rüegg-Stürm, 2003; Thommen, 2016), the services provided in enterprises are commonly divided into the following three levels:

- management processes
- core processes
- support processes.

Management processes typically encompass the normative, strategic and leadership activities; in the core or primary processes, the focus lies on the provision of services to the customer – the value chain – commonly including research and development, inbound logistics, operations, outbound logistics, marketing and sales services; in the support processes, the disciplines of human resource management, technology development, procurement, marketing and communication, administration, finance and controlling, legal services and facility or infrastructure management are allocated (Porter, 1985; Rüegg-Stürm, 2003; Thommen, 2016).

#### 2.2.3.2 Service Differentiation in Hospitals

In hospitals, the differentiation of the various service levels turns out to be more difficult and there is no consistent definition. Some authors differentiate between the medical core and the non-medical non-core services – while being a very generic classification, it is not unanimously clarified if the medical support services belong to the core services or not (Abel, 2009; Engelke, 2008a; GEFMA 812, 2014-09; Renner, et al., 2001). Others differentiate in primary, secondary and tertiary services; the definition of what service provision belongs to which level however differs (Accenture & Private Universität für Gesundheitswissenschaften, Medizinische Informatik und Technik UMIT, 2004; Alfen, et al., 2005; Eichhorn,

2008b; Haubrock, 2018b; Lohfert, 2017). The same applies to the differentiation between medical services, care services and administrative services (Haubrock, 2009).

There are also different classifications of the non-medical support services: some sources refer to Facility Management (FM) standards, which themselves are defined with different views and without full congruency amongst each other (GEFMA 100-1, 2004-07; ISO 41011:2017 (E), 2017; SN EN 15221-4, 2011-12). Others name specific FM services, with or without separating them in categories like commercial, technical, infrastructural and other Facility Management areas (Goedereis, 2008; Lünendonk, 2015; Ruehle & Amelung, 2000). Engelke (2008b) makes a distinction between the administrative, technical, economic and supply area and management and field office. The most encompassing and holistic overview on services provided in hospitals is the "Service Allocation Model for Non-medical Support Services in Hospitals (LemoS)" by Gerber (2016). This model was developed based on the idea that in hospitals, there are different kinds of support services: management support services, medical support services and non-medical support services as illustrated in Figure 7.

Classical Management Research	Service Provision in Hospitals
Management Processes/Services -	 Management Processes/Services
Core Processes/Services	 Medical Processes/Services
Support Processes/Services	Management Processes/Services Support Processes/Services Medical Support Processes/Services

Figure 7: Support Services in Hospitals based on Gerber and Läuppi (2015, p. 5)

This led to the overall layout of service levels in hospitals illustrated in Figure 3.

# 2.2.4 Non-medical Support Services in Hospitals

The non-medical support services are further specified in the Service Allocation Model for Non-medical Support Services (LemoS) illustrated in Figure 8.

	Management Risk Management Risk Policy Definition inagement Identity Innovation Facilitation	Ressources & Sourci Asset & Portfolio Mar Management of Investments, Financing Management	IT-Strategy Definition
usiness Support/Mana Finance & Controlling F on-medical Support Se	IRM Legal Services Marl	teting & Communication	Administration IT Services
Logistics Procurement Tactical & Operational Procurement Incoming Goods Control Inventory Management Transport & Distribution Internal/External Transportation of People & Goods	Maintenance Maintenance of Spaces Parking Lot Maintenance Building Maintenance & Technical Building Management Operational Technology/Tenants Specification/Medical Technolog Fittings & Furnishings Maintenance	1	Hotel Services Catering Patlent/Resident/Staff & Guest Catering Vending Services External & Event Catering Textiles Patient Textiles and Workwear Accomodation Administration Operation of Properties
Mail/Courier Services Relocation		Facility Services	
Fleet Management Disposal & Recycling	Safety Occupational Safety Health Protection Security Personal Security Fire Protection Protection of Property Technical Protection of	Cleaning Cleaning of all Areas Special Cleaning Pest Control Sterilisation	Patient & Guest Hotel On-Call Accomodation Hotel Various Owner-operated Klosks & Shops Event Management Reception & Contact Center Childcare Media Library/Archive Non-medical Patient Care

Figure 8: Service Allocation Model for Non-medical Support Services in Hospitals (LemoS) (Gerber, 2016, p. 6)

As shown in Figure 8, the non-medical support services according to Gerber (2016) are divided into the four areas Logistics, Infrastructure, Facility Services and Hotel Services with further service provisions leading to a total of 15 specific subject-areas:

Logistics

- Procurement (Tactical & Operational Procurement, Incoming Goods Control)
- Inventory Management
- Transport & Distribution (Internal / External Transportation of People & Goods, Mail / Courier Services, Relocation, Fleet Management, Disposal & Recycling)

Infrastructure

- Maintenance (Maintenance of Spaces, Parking Lot Maintenance, Building Maintenance & Technical Building Management, Operational Technology / Tenants, Specification / Medical Technology, Fittings & Furnishings Maintenance)
- Space Management (Internal Rental & Space Management, Property Administration)
- Energy

Facility Services

- Safety (Occupational Safety, Health Protection)
- Security (Personal Security, Fire Protection, Protection of Property, Technical Protection of Information, Environmental Protection)
- Cleaning (Cleaning of all Areas, Special Cleaning, Pest Control)
- Sterilisation

Hotel Services

- Catering (Patient / Resident / Staff & Guest Catering, Vending Services, External & Event Catering)
- Textiles (Patient Textiles and Workwear)
- Accommodation Administration & Operation of Properties (Staff & Guest Accommodations, Patient & Guest Hotel, On-Call Accommodation)

 Hotel Various (Owner-operated Kiosks & Shops, Event Management, Reception & Contact Center, Childcare, Media Library / Archive, Non-medical Patient Care)

The detailed service provisions within the mentioned subject-areas are all described in the "Service Catalogue for Non-medical Support Services in Hospitals (LekaS)" by Gerber and Läuppi (2015).

Due to the fact that the extent of non-medical support services is very broad, the circle of customers or beneficiaries is also very big, including at least all internal staff, but also patients, guests and other external parties (Abel, 2009; GEFMA 812, 2014-09). Nevertheless, in the past, with the main focus on medical service provision, support services and in particular the non-medical support services did not earn much attention or recognition (Bornewasser, 2013). Those services were often summarised under the term "administration" (Haubrock, 2009; Walther, 2005). Engelke (2008b) however indicates that factors like e. g. new systems for remuneration, labour market situation, legal and quality requirements, development of the market or new technological developments might influence the development of non-medical support services in hospitals. With the introduction of DRG systems, such a shift towards more focus on business management has been launched leading to a paradigm shift and thus a hierarchical change within hospitals (Bornewasser, 2013; Walther, 2005). This development is intensified by the fact that the services provided to patients are increasingly seen as all-embracing, including far more than medical treatment (Diez, 2009; Walther, 2005). At the same time, the technical, the infrastructural, and foremost the information systems and medical-technical development increase the importance of non-medical areas in hospitals or even lead to amalgamations of professions of formerly different professions (Beha, 2016; Diez, 2009; Lavy & Shohet, 2007; Lavy & Shohet, 2008).

However, in the quest to reduce cost, more than in other areas, the non-medical support areas have to implement cost-cutting measures and optimization initiatives (Bornewasser, 2013; Hizgilov & Redlein, 2011; Kriegel, 2012; Salfeld, et al., 2009). Korff (2012) and Salfeld et al. (2009) see big potential in making (non-medical) support services in hospitals more effective and more efficient e. g. by

- more automatisation
- applying more ICT tools in order to support and measure the business in an automated manner
- · more outsourcing of unprofitable services and improved contracting management
- optimizing logistics (need-based procurement, reducing stock)
- more transparent internal service charges
- deliberate operational excellence thinking
- choice of best practice procedures
- organisational adaptations.

Whatever the measures are, Gerber (2016) points out the particular need for specific key performance indicators within the non-medical support services to facilitate controlling based on facts.

In this thesis, the research subjects are the non-medical support services in hospitals according to Gerber (2016) and Gerber and Läuppi (2015), illustrated in Figure 8.

# 2.3 Information and Communication Technology (ICT) and Information and Application Systems in General and in Hospitals

In this section, the context of Information and Communication Technology (ICT) and Information and Application Systems will be discussed, both in general as well as specifically in hospitals. In Figure 9, the topic is schematically illustrated in the context of the conceptual basis.

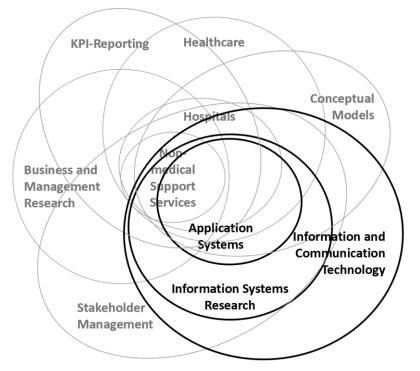


Figure 9: Information and Communication Technology, Information Systems Research and Application Systems as parts of the conceptual background chapter in this thesis based on Gerber (2018)

# 2.3.1 ICT Definition and Context

According to March and Smith (1995, p. 252)

Information technology is technology used to acquire and process information in support of human purposes. It is typically instantiated as IT systems – complex organizations of hardware, software, procedures, data, and people, developed to address tasks faced by individuals and groups, typically within some organizational setting.

The goal of information and communication technology is to

- support people in information management and in decision making based on data and thus to
- increase efficiency and contribute to value enhancement of organisations
- accelerate data processing and distribution
- enable adaptation and developments
- minimize or prevent errors

(Bange, 2013; Ebel, 2015; Hassmann, 2018; March & Smith, 1995).

# 2.3.2 ICT in Hospitals

In this subsection, the specific context of ICT in hospitals is presented, taking a look at the past, present and future, the challenges and the suggested improvement steps.

#### 2.3.2.1 ICT in Hospitals – Past, Present and Future

The historical development of ICT in hospitals is summarised based on Trill (2014):

Until the end of the 1980s, hospitals rarely possessed their own ICT-based data processing capacities – data was mainly processed mechanically in remote computer centres. Digitalization started with small applications e. g. in bookkeeping, executed by a few people at central terminals. Small applications were individually programmed. ICT departments did not yet exist. With the introduction of autonomous Hospital Information Systems (HIS) in the early 1990s, hospitals started to set up their own ICT departments and to process data in their own premises leading to more staff being involved in digital data processing. The focus was laid on administrative and/or technical aspects, medical staff potentially refused to accept ICT specialists as equal business partners supporting the core business.

Meanwhile, several developments influencing the service provision and also the perception of hospital ICT have been observed:

- merging of ICT and the medical engineering discipline (Beha, 2016; Janssen & Meissen, 2013; Lorenz, 2015), leading to staffing of ICT departments not only with technicians but with people from different disciplines, including the medical core areas (Trill, 2014)
- integration of standardised clinical pathways with real-time accessible patient data / E-Health (Fischlein & Pfänder, 2008; Hipp, 2016; Kleemann, 2010; Thun, 2009b; Trill, 2014)
- increased need for interlinking of data, applications, systems and stakeholders in new organisational forms and co-operations (Fischlein & Pfänder, 2008; Heckmann, 2017; Johner, 2016; Klemm, 2018; Oetiker, et al., 2014; Rockstroh, 2016; Schulze, 2018; Trill, 2014; Wurth, 2018)
- trend for process automatisation (Fischlein & Pfänder, 2008; Hipp, 2016; Kainsner, 2017)
- introduction and expansion of decision support information systems and performance management tools as a basis for future decisions and benchmarking (Fischlein & Pfänder, 2008; Gadatsch, 2013; Klemm, 2018; Walser, et al., 2013; Walther & Becker, 2009)
- rapid developments in the ICT discipline overall (hardware, software, data transfer and data storage) (Trill, 2014)
- prevalence of ICT and internet use for everybody enabling patients to individually retrieve information from the net community as well as to receive information about the hospitals online (Trill, 2014)

In literature, the relevance and new understanding of ICT as a game changer and/or process enabler of the future is undisputed in terms of

- handling complexity and interconnectedness
- enabling and ensuring transparency
- satisfying patients' requirements for digital information and services as well as patient involvement
- introducing individualized patient services both medical and non-medical
- developing new different health supply models
- relieving medical and care staff
- increasing patient safety and quality of treatment

- enabling information based management and controlling (e. g. Big Data, Business Intelligence) and thus
- enhancing effectiveness and efficiency e. g. by standardisation and automatisation and thus
- reducing risk and cost in both medical and non-medical processes
- aligning services in both medical and non-medical areas
- enabling innovation of any kind
- interoperability

(Behrendt, 2009; Dannemaier, et al., 2009; Fichman, et al., 2011; Fischlein & Pfänder, 2008; Gadatsch, 2013; Günther & Hartmann, 2007; Hassmann, 2018; Hoerbst, et al., 2011; Janssen & Meissen, 2013; Kainsner, 2017; Klein, 2014; Klemm, 2018; Köbler, et al., 2010; Kriegel, 2012; Niederhäuser, 2016; Oetiker, et al., 2014; Snedaker, 2017; Thiex-Kreye, 2009; Trill, 2017; VUD Verband der Universitätsklinika Deutschlands, 2014; Walser, 2012; Wurth, 2018).

At the same time, pressure on ICT in hospitals has also increased tremendously, especially by increased requirements in

- meeting regulations and financial objectives
- adequate service provision in all areas
- (cyber)security and governance aspects
- increasing quality of treatment and care
- a range of functions and higher usability of software applications
- providing new health services tools
- increased needs for interconnectedness between technology and institutions
- adaptability amongst existing and also towards new ICT aspects
- data processing capacities
- rapid development in (healthcare) information and communication technology
- increased mobility of hard- and software
- enabling economical objectives ensuring competitiveness
- responding to internet-focused patients

(Dannemaier, et al., 2009; Drauschke & Rottleb, 2018; Gocke & Schneider, 2017; Hartmann & Günther, 2015; Kriegel, 2012; Snedaker, 2017; Timm & Fazlic, 2017; Trill, 2014; Walser, 2012).

### 2.3.2.2 ICT in Hospitals – Challenges

In addition to challenges arising in the course of the above-mentioned development within ICT in general, ICT in healthcare in particular and also in healthcare and hospitals (cf. subsection 2.1.1.1 and 2.1.2.3), additional challenges have to be dealt with when managing ICT in hospitals:

- Even though the necessity of a penetrating ICT application as a success factor for better patient-treatment and for more successful hospital management has come to the awareness of many healthcare professionals, ICT maturity and readiness for investments in ICT and digitalisation (hard/software as well as Human Resources) are still behind other industries (Behrendt, 2009; Fähling, et al., 2009; Fischlein & Pfänder, 2008; Flemming, 2015; Gadatsch, 2013; Günther & Hartmann, 2007; Hartmann & Günther, 2015; Hipp, 2016; Hoerbst, et al., 2011; Kenneally, et al., 2012; König, 2015; Müller, 2017; Snedaker, 2017; VUD Verband der Universitätsklinika Deutschlands, 2014).
- This fact often causes dissatisfaction for the parties involved: ICT employees have reduced opportunities to perform their job, hospital employees are hampered by reduced usability of the

products used and providers supply products with a lack of user acceptance (Hartmann & Günther, 2015; Kenneally, et al., 2012; Timm & Fazlic, 2017).

- Staff in many hospitals are still focused on paper based data processing and have little digital savvy as ICT is still often seen rather as a necessary evil than as a means of empowerment and its specialists and teams rather as administrative bureaucracy than as crucial business partners holistically enabling the core business (Behrendt, 2009; Hartmann & Günther, 2015; Hipp, 2016; Müller & Johner, 2009; Rasche, et al., 2010).
- As described in subsection 2.1.2.2, in the past, the culture of hospitals was driven by actions of parallel and sometimes competing and/or conflicting disciplines leading also to the development of isolated and independent software applications, lacking a common goal and missing interoperability and interconnectivity (Fischlein & Pfänder, 2008; Flemming, 2015; Gocke & Schneider, 2017; Günther & Hartmann, 2007; Kreglinger & Günther, 2016; Mauro, 2012; Tucker, et al., 2013; Waring & Wainwright, 2002).
- The missing focus on the patient process and the thus non-interdisciplinary approach (cf. subsection 2.1.2) led to decentralized ICT organisations with heterogeneous ICT landscapes and predominantly technically driven solutions leading to a very complex architecture with many standalone solutions, data redundancies, media disruptions and missing interoperability (Flemming, 2015; Gerber & Perschel, 2016; Günther & Hartmann, 2007; Hartmann & Günther, 2015; Hassmann, 2018; Hoerbst, et al., 2011; Mauro, 2012; Rübel, 2017; Thun, 2009b; Tucker, et al., 2013; VUD Verband der Universitätsklinika Deutschlands, 2014; Walther & Becker, 2009).
- The heterogeneous ICT development also led to the fact that very often there are no standardized ICT services or service level agreements causing not only financial intransparency but also unclear maintenance and updating cycles and thus higher risk and therefore higher cost (Behrendt, 2009; Flemming, 2015; Hartmann & Günther, 2015; Hoerbst, et al., 2011; Mauro, 2012).
- Software providers in the healthcare sector and particularly HIS providers have in the past built monolithic stand-alone solutions, not being very proactive in innovating and enhancing interoperability, now, with the new requirements and pressures leading to dissatisfaction in hospitals (Behrendt, 2009; Fischlein & Pfänder, 2008; Kenneally, et al., 2012; Timm & Fazlic, 2017).
- Missing overall strategies lead to short sighted individual decisions, potentially aggravating the situation (Günther & Kunhardt, 2007).
- Changing organisations lead to new, sometimes unclear or exaggerated ICT requirements (Drauschke & Rottleb, 2018; Janssen & Meissen, 2013; Trill, 2014).

### 2.3.2.3 ICT in Hospitals – Suggested Steps Towards Improvement

In order to cope with the mentioned challenges and to fulfil the current and future needs of ICT in hospitals, the following steps seem to be essential:

clarification and understanding of the value, impact and possibilities of ICT on a medical and non-medical strategic / top management level as a basis for holistic strategic ICT decisions accompanied with the corresponding necessary funding and positioning of the discipline on a high strategic level within the organisation (Büchi & Rassadi, 2011; Fischlein & Pfänder, 2008; Günther & Kunhardt, 2007; Hartmann & Günther, 2015; Devearaj & Kohli, 2000; Janssen & Meissen, 2013; Johner, 2009; Kenneally, et al., 2012; Löbus & Meier, 2013; Schulze, 2018; Snedaker, 2017; Trill, 2014; Trill, 2017; Walser, et al., 2013; Walther & Becker, 2009; Wurth, 2018)

- training of all staff in the ICT context in order to foster the understanding and use of ICT in specific areas as well as to increase the awareness of the importance of ICT and the acceptance of the ICT staff so that ICT is understood as the core enabler and cooperation partner of all medical and non-medical processes, interconnecting the different disciplines, technologies and processes on all hierarchies (Flemming, 2015; Gadatsch, 2013; Gocke & Schneider, 2017; Hartmann & Günther, 2015; Johner, 2009; Kainsner, 2017; Kleemann, 2010; Kümmel, 2017; Löbus & Meier, 2013; Müller & Johner, 2009; Rasche, et al., 2010; Trill, 2017)
- reconsideration of all processes particularly in terms of patient centredness, best practice approaches and reduction of interfaces and the subsequent assessment of the ICT requirements of the optimized processes (Devearaj & Kohli, 2000; Fischlein & Pfänder, 2008; Flemming, 2015; Günther & Hartmann, 2007; Hartmann & Günther, 2015; Rasche, et al., 2010; Rübel, 2017; Santinelli, 2014; Snedaker, 2017; Thun, 2009b; Walther & Becker, 2009)
- optimization in a holistic, comprehensive manner, taking into account and connecting all involved disciplines and their stakeholders as well as technical and social aspects (Fischlein & Pfänder, 2008; Flemming, 2015; Kenneally, et al., 2012; Neri, 2013; Rasche, et al., 2010; Richter & Götz, 2013; Walser, et al., 2013; Walther & Becker, 2009)
- reaching comprehensiveness via interdisciplinary and cooperative procedures (internally as well as externally), preferably with the involvement of ICT in the role of a process and synergy enabler (Behrendt, 2009; Flemming, 2015; Hartmann & Günther, 2015; Johner, 2016; Kainsner, 2017; Kleemann, 2010; König, 2015; Kümmel, 2017; Löbus & Meier, 2013; Müller, 2017; Müller & Johner, 2009; Neri, 2013; Niederhäuser, 2016; Rasche, et al., 2010; Richter & Götz, 2013; Walser, 2012; Wurth, 2018)
- reducing complexity by integrating data, devices and software of all areas with the means of hospital engineering principles and by systematic orchestration and alignment of applications (Fischlein & Pfänder, 2008; Gadatsch, 2013; Gerber & Perschel, 2016; Heckmann, 2017; Kreglinger & Günther, 2016; Lavy & Shohet, 2007; Madritsch & May, 2009; Niederhäuser, 2016; Oetiker, et al., 2014; Rockstroh, 2016; Walther & Becker, 2009; Wurth, 2018)
- striving for standardisation, open application programming interfaces (APIs) and connectivity (Fischlein & Pfänder, 2008; Flemming, 2015; Hartmann & Günther, 2015; Heckmann, 2017; Klemm, 2018; Mauro, 2012; Rockstroh, 2016)
- enhancing the user experience and usability of applications and devices and enabling user-friendly but secure access (Wi-Fi / internet / TV / radio access) to information – for both staff and patients (Fischlein & Pfänder, 2008; Günther & Hartmann, 2007; Kleemann, 2010; Klemm, 2018; Niederhäuser, 2016; Oetiker, et al., 2014; Simon, 2018; Snedaker, 2017)
- support of all necessary aspects for safety and quality assurance (Günther & Kunhardt, 2007; Niederhäuser, 2016; Walther & Becker, 2009)
- centralization and standardization of ICT services and ICT processes as well as increased transparency (Gerber & Perschel, 2016; Hartmann & Günther, 2015; Walther & Becker, 2009)

# 2.3.3 Information Systems

In this subsection, the context of information systems is outlined in general as well as in the specific hospital context.

### 2.3.3.1 Information Systems in General

Information systems are a very important part of businesses and organisations in their endeavour to proceed (capturing, collecting, storing, maintaining, distributing) external and internal business relevant data and information at the right time and place in the appropriate quality while constantly adapting to changing requirements while respecting legal and prevalent requirements (Antonova, 2010; De Pablos Heredero & De Pablos Heredero, 2010; Delfmann, 2006; Haux, et al., 1998; Krcmar, 2015; Scheer, 2002; Teubner, 1990; vom Brocke, 2003; Wand, et al., 1995; Winter, 2013). However, there is no consistent definition of the term "information systems" in Information Systems Research literature.

In this thesis, the definition of information systems is used synonymously with business information systems and information and communication systems, covering a broader information systems understanding based on Winter and Aier (n.d.) including

- being task-related, dynamic, open socio-technical systems in organisations
- taking a mediating role between business applications and information and communication technology
- comprising technology (hard- and software), tasks and procedures, data, information and people
- enabling information processing activities and communication by interlinking different sub-systems
- consisting of information system components like sub-information systems, subsystems or information systems components

according to Antonova (2010), Delfmann (2006), Haux et al. (1998), Laux (2009), Riege et al. (2009), Scheer (2002), Seibt (2001)Speck (2001), Teubner (1990), Thomas (2006b), van Aken (2012) and Winter et al. (2005).

### 2.3.3.2 Information Systems in Hospitals

According to Ammenwerth (n.d.), Borzekowski (2002) and Heathfield et al. (1999), information systems have been applied in hospitals since the 1960s, starting to get more attention in the 1970s. The specific purpose of information systems in hospitals is to enable the

- identification
- collection
- management
- documentation and
- further processing

of data and information about

- health
- medicine
- care and
- administration

in order to support

- patient care
- business development
- education
- research and
- expansion of knowledge by interlinking the different involved disciplines and professional groups

(Borzekowski, 2002; Gocke & Schneider, 2017; Gräber, et al., n.d.; Laux, 2009; Hassmann, 2018; Haux, et al., 1998; Simoneit, 1998; Walser, et al., 2013).

There are various definitions of the term "Hospital Information System (HIS)" in literature, differing particularly in the scope of the included areas. A broader defined HIS includes all sub-information systems of all areas, facilities and disciplines in a hospital (Czap, n.d.; Gräber, et al., n.d.; Haas & Röhrig, 2009; Haux, 1995; Haux, et al., 2010; Kleemann, 2010; von Trotha, 1995; Walser, et al., 2013; Winter, et al., 2006). In a narrower sense, HIS is defined as comprising only the medical patient-centred data management (Czap, n.d.; Haux, 1995; Kleemann, 2010; Walser, et al., 2013; Winter, et al., 2005).

In this thesis, the broader definition of HIS including all sub-information systems of all areas, facilities and disciplines in a hospital according to Czap (n.d.), Gräber et al. (n.d.), Haas and Röhrig (2009), Haux (1995), Haux et al. (2010) Kleemann (2010), von Trotha (1995), Walser et al. (2013) and Winter et al. (2006) is used.

Based on Haux et al. (2010, p. 165), the following contributions should be made by an HIS

- "quality improvement,
- patient satisfaction, and
- cost reduction

# [...]

- fulfilment of legal requirements,
- support of clinical research, and
- being a specialized medical competence centre.

[...]

- Efficient communication with other health providers (e. g., quick communication of discharge reports to the next health provider).
- All patient-related information is available during patient's stay.
- A comprehensive electronic patient record should be established.
- The use of personal mobile information processing tools should be extended.
- User interface design should be optimized to reduce the necessary teaching time.
- Patients should be able to access the content of "their" electronic patient record.
- Medical research should be able to exploit the data stored in the electronic patient record."

Haux et al. (2010, p. 159) also provide specific examples for certain necessities of information quality aspects in hospitals:

- "The right information: Is the information correct, reliable, and valid? [...]
- At the right time: Is the information available when the healthcare professional needs it (just in time)? [...]
- At the right place: Is the information available wherever the healthcare professional needs it? [...]
- To the right people: Is the information available only to the healthcare professional needing it? [...]
- In the right form: Is the information available in a usable format for the healthcare professional?"

It becomes clear that the above described general information systems management indications also apply to hospitals. However, there turn out to be various peculiarities compared to other industries:

- Because of the historical development, HIS are often made out of many different subsystems or individual software applications from different software providers, being interlinked by individual interfaces or not at all; a well integrated, interdisciplinary information system in a hospital is rare; often, data is still stored in a non-digital manner (Behrendt, 2009; Furter, 2016; Gocke, 2006; Jobst & Pelikan, 1995; Niemann, et al., 2002; Raphael, 2013; Schweiger, 2007; Thun, 2009a).
- There is a high complexity in terms of aligning particular clinical workplace systems including medical applications, systems for clinical support, storage and archiving, patient terminals, specific emergency concepts and health research all having to respect particular data protection, legal requirements and stakeholder needs (Gocke & Schneider, 2017; Hassmann, 2018; Haux, et al., 2010; Ingenerf & Stausberg, 2005).
- Different areas and institutions in hospitals have different maturities and penetration rates in the information systems context (Gocke & Schneider, 2017; Trill, 2017; Walther & Becker, 2009).
- A great number of legal aspects have to be respected, as healthcare is regulated in a national context, including local/national health regulations and organisations, data protection laws, political and financial procedures as well as medical-technical norms (Haux, et al., 2010).
- In the past, software providers for hospitals were not particularly interested in standardized, open systems and developed their systems individually and with limited interfaces (cf. subsection 2.3.2.2) leading to the fact that there are still no common standards at all in some contexts (Niemann, et al., 2002; Schweiger, 2007; Thun, 2009a; Welle, 2015).
- Despite the complexity and challenges to be handled, the ICT departments in hospitals still don't have the full management attention and less budget available than other industries (cf. subsection 2.3.2.2).

Behrendt (2009), Laux (2009) and Raphael (2013) point out that the above described need for the right information at the right time at the right place to the right people in the right form will increase immensely in the future. Therefore, a rise in numbers and an intensification of HIS projects can be expected, triggering the following steps and actions:

- The initiation of a shift from traditional monolithic HIS's towards heterogeneous, more and more integrated overall process-driven systems including interdisciplinary company-wide medical and nonmedical data with the goal to have holistically integrated HIS's as a basis for good hospital management (Gocke, 2006; Hassmann, 2018; Jobst & Pelikan, 1995; Kipperhardt, et al., 2006).
- The aggregation and processing of data in order to receive decision-relevant information for the different stakeholder groups (Kipperhardt, et al., 2006; Haux, et al., 2010).
- For HIS projects: Focusing more on user benefits, ensuring adequate project (time) planning and project marketing as well as extensive communication, and implementing acceptance and training measures keeping in mind the need of expert organisations (Behrendt, 2009; Hassmann, 2018; Simoneit, 1998; Trill, 2017).
- The need to reduce complexity by using modelling techniques when trying to create a basis for a common understanding and the recognition of the importance of information systems management and engineering amongst the stakeholders (Frank, n.d.b; Niemann, et al., 2002).

# 2.3.4 Software Applications, Application Systems, Analytic Information Systems and Application Integration

In this subsection, the context of software applications and application systems, analytic information systems and application integration will be outlined.

### 2.3.4.1 Software Applications and Application Systems

This subsection summarises the context of software applications and application systems in general and in hospitals.

#### 2.3.4.1.1 Software Applications and Application Systems in General

According to Encyclopaedia Britannica (n.d.) and Kurbel (2014), software is the immaterial part of a computer system, hence programmes executed on computers. Delfmann (2006) differentiates between Core Software and Application Software as illustrated in Figure 10.

As the goal of this thesis is to contribute to the development of non-medical support applications in hospitals dealing with key performance indicators (cf. section 1.3), the focus is on application software according to Delfmann (2006, p. 37), being a product either purchased or developed in-house as a standard, customized or individual program or package, installable on a computer system, offering functions and data for a specific task performed by a user in his/her business processes (Hanhart, 2008; Haux, et al., 1998; Scheer, 2002; Stahlknecht, 2001; Thomas, 2006a).

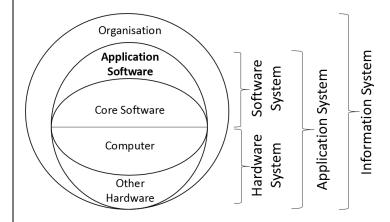


Figure 10: Differentiation between information, application, hardware and software system adapted from Delfmann (2006, p. 37), translated by the author

The quality of a software can be defined by asking the following questions:

- "Functionality: Are the required functions available in the software?
- Reliability: How reliable is the software?
- Usability: Is the software easy to use?
- Efficiency: How efficient is the software?
- Maintainability: How easy is it to modify the software?
- Portability: How easy is it to transfer the software to another environment?"

(Haux, et al., 2010, pp. 153-154).

Application systems

- are computer systems which process data and information
- can be individually customized for single users or standardized for many users
- have the goal to link the technical side of the system with the needs of human users, providing functions
- include hardware and software systems
- can have very complex structures made out of modules, data, components, standard software, industry software and in-house developments

(Delfmann, 2006; Haux, et al., 1998; Scheruhn, 1997; Teubner, 1990; Thomas, 2006a; Winter, 2006). The differentiation between information systems and application systems is illustrated in Figure 10.

#### 2.3.4.1.2 Software Applications and Application Systems in Hospitals

The definition of application systems also applies for application systems in hospitals. What is specific about the hospital context is the fact, that many totally different software applications are needed to provide the hospital services. Currently, the following main areas of software applications can be distinguished in hospitals:

- software for the medical core processes (HIS software in the narrow sense, cf. subsection 2.3.3.2)
- strategic management and business administration software / Enterprise Resource Planning (ERP)
- Computer Aided Facility Management software (CAFM)

• special individual software of specific areas (medical or non-medical) / single software solutions (Gadatsch, 2013; Gerber, et al., 2016).

Software for the medical core processes (HIS software in the narrow sense, cf. subsection 2.3.3.2) includes all aspects of medical data documentation of patients from admission, anamnesis, diagnosis, treatment planning, medical and care treatments, discharge, invoicing, transfer to other healthcare institutions, archiving etc. typically representing the above discussed HIS software in a narrower sense (imbi, 2001; Winter, et al., 2006).

Strategic management and business administration software comprises all aspects of running, controlling and monitoring the hospital as a business, managing all the necessary resources like staff, time, rooms, material, medication, devices, finances etc., typically called Enterprise Resource Planning (ERP) software (De Pablos Heredero & De Pablos Heredero, 2010; imbi, 2001; Gronau, 2014; Winter, et al., 2006).

CAFM software deals with the specific infrastructural needs of facilities e. g. space management, locking systems, maintenance management, safety and security management (GEFMA 400, 2013-03; May, 2013; Shohet, et al., 2004).

Special individual software of specific areas (medical or non-medical), also called single software solutions are any software specifically programmed or purchased for a particular person or department, not being included in any of the above-mentioned areas, e. g. Research & Development applications (imbi, 2001; Gerber, et al., 2016).

### 2.3.4.2 Analytic Information Systems / Business Intelligence (BI)

This subsection presents the context of analytical information systems and Business Intelligence (BI) both in general and in the context of hospitals.

#### 2.3.4.2.1 Analytic Information Systems / Business Intelligence in General

Since the 1970s, Business Intelligence (BI) or analytic information system tools have been applied for the collection, processing and distribution of data for planning, controlling and monitoring the large amount of collected and generated data within application systems (Bange, 2013; Chamoni & Gluchowski, 2013; De Pablos Heredero & De Pablos Heredero, 2010; Winter, 2013).

According to Raphael (2013), different degrees of BI definitions are used:

- A narrow understanding of BI: This includes Online Analytical Processing (OLAP) a software technology using multidimensional conceptual perspectives (OLAP cubes) for supporting managers by providing information (Gluchowski, et al., 2008; Krcmar, 2015; Laudon, et al., 2016) and Management Support Systems (MSS) individually configured, scalable and adaptable software systems supporting managers in their task of decision making including Executive Support Systems, Management Information Systems (MIS), Decision Support Systems (DSS) and Executive Information Systems (EIS) (Gluchowski, et al., 2008; Laudon, et al., 2016; Raphael, 2013).
- An analytically oriented understanding of BI, which adds other analytical tools to the narrow understanding: Data Mining having the goal to maintain a logical, central and consistent data pool with the objective to do complex and undirected analysis of data in order to find patterns by the means of statistical procedures, machine learning and artificial intelligence, supporting planning, forecasting, diagnosing and interpretation (Bange, 2013; Gluchowski, et al., 2008; Krcmar, 2015; Laudon, et al., 2016) or processing key performance indicators (discussed in detail in section 2.4).
- A broad understanding of BI, yet adding the context of Data Warehousing whose goal it is to run thematically oriented, integrated, time-bound, long-term collections of decision-relevant data as a basis for further analysis (Bange, 2013; Gluchowski, et al., 2008; Krcmar, 2015; Laudon, et al., 2016).

#### 2.3.4.2.2 Analytic Information Systems / Business Intelligence in Hospitals

As already discussed, nowadays, the amount of collected and stored data is immense and the need for data analysis and data interpretation is constantly increasing, leading to the conclusion that the aspect of Business intelligence (BI) presented above also – and particularly – applies to hospitals, even though this aspect doesn't seem to have been in the main focus of hospital managers in the past (Kipperhardt, et al., 2006; Raphael, 2013; Ratia, et al., n.d.).

### 2.3.4.3 Application Alignment and Integration

This subsection presents aspects of application alignment and integration in general as well as in hospitals in particular.

#### 2.3.4.3.1 Application Alignment and Integration in General

Throughout the historical development of application architectures (monolithic applications until the 1980s, implementation of standard software like SAP R/3 until the end of the 1990s), redundancies and nonintegrated application architectures have been built, including dozens if not hundreds of heterogenous (legacy) applications and sub-systems in companies and institutions, particularly within medium and large enterprises (EABPM, 2014; Hafner, et al., n.d.; Khoumbati & Themistocleous, 2007; Klesse, et al., 2005; Linthicum, 2000; Schwinn, 2005). This leads to a tremendous amount of time and money needed for the maintenance and securing of interfaces between the applications and sub-systems (Haux, et al., 1998; Khoumbati & Themistocleous, 2007; Schwinn, 2005). It is thus a logical continuation of the historical development that it becomes increasingly important to

- assess and document the current application systems
- understand the big picture of software architecture
- detect and reduce redundancies
- prioritize and choose applications based on systematic criteria
- integrate software applications and
- implement common architectures

in order to

- reduce time and cost necessary to handle the complexity
- enhance flexibility
- improve response times
- and very importantly to reduce security risks

(De Pablos Heredero & De Pablos Heredero, 2010; Haux, et al., 1998; Linthicum, 2000; Mantzana & Themistocleous, 2004; Schwinn, 2005; Siegenthaler & Schwinn, 2006; Themistocleous & Irani, 2003; Winter, 2006).

The goal of this thesis is to develop a reference model providing the necessary information about a standardized procedure and its significant aspects for aligning non-medical-support service applications in hospitals so that relevant key performance indicators for a systematic controlling and optimization can be generated and configured (cf. section 1.3). Thus the focus lies on the aspect of alignment and integration of applications.

To integrate applications, different technical aspects have been applied and developed, e. g. looking at integration technologies (message oriented technologies, database oriented middleware, object oriented technologies, transaction based technologies, interface oriented technologies), architectures (service oriented architectures, Enterprise Application Integration) or methods/components (integration engines / brokers, web services) (EABPM, 2014; Haux, et al., 2010; ITWissen.info, n.d.a; ITWissen.info, n.d.b; ITWissen.info, n.d.c; ITWissen.info, n.d.d; ITWissen.info, n.d.c; Kalyani, 2012; Khoumbati, et al., 2005; Khoumbati & Themistocleous, 2007; Linthicum, 2000; Losavio, et al., 2005; Moturi, et al., 2013; Niemann, et al., 2002; Ruh, et al., 2001; Schweiger, 2007; Schwinn, 2005; Siegenthaler & Schwinn, 2006; Themistocleous & Irani, 2002; Themistocleous & Irani, 2006; van den Bosch, 2010; Wei, 2015; Winter, 2006). However, the need has become apparent for additional aspects like

- more alignment of processes between business and ICT as far as possible
- pursuing the development of an overall, gradual, step-by-step integration strategy
- including decisions like integrating horizontally (along the value chain) or vertically (via the dispositive administrative or logistic applications)

- what the integration scope and depth should be
- deciding if an integration should happen intra-organisationally, inter-organisationally or in a hybrid
  manner
- on which level the integration should be conducted (presentation level, data level, object level, functional level)
- controlling redundancy (definition of master data source)

(EABPM, 2014; Frank, 2014; Gronau, 2014; Klesse, et al., 2005; Ruh, et al., 2001; Schwinn, 2005; Siegenthaler & Schwinn, 2006; Themistocleous & Irani, 2002; Winter, 2006). In order to overcome these aspects, many challenges and barriers in integrating applications have to be mentioned:

- heterogeneous, incompatible, unstructured information system models and products
- great complexity in different contexts
- fixed structures
- different maturities of integration technologies
- balancing homogeneity versus heterogeneity and functional leanness versus functional redundancy
- financial implications
- organisational culture not embracing integration
- shared data with differing use and priorities
- unclear communication amongst stakeholders
- shortage of skilled staff or technical and contextual expertise

(Haux, et al., 1998; Johannesson, 2001; Mocker, 2009; Schwinn, 2005; Themistocleous & Irani, 2002).

# 2.3.4.3.2 Application Alignment and Integration in Hospitals

The aspects of application alignment and integration concern hospitals as much as other industries, if not even more due to their historical organisational and software application development (cf. previous subsections) (Haux, et al., 2010; Jobst, 2010; Khoumbati, et al., 2005; Khoumbati & Themistocleous, 2006; Mantzana & Themistocleous, 2006; Snedaker, 2017). As special motivators for alignment and integration of applications in hospitals, Khoumbati et al. (2005) have determined

- technical reasons
- reducing medical errors
- having clinical decision support
- ensuring security and confidentiality of patients' data

Enterprise Application Integration (EAI) projects in hospitals conducted by Khoumbati and Themistocleous (2006), Khoumbati and Themistocleous (2008), Mantzana and Themistocleous (2004), Mantzana and Themistocleous (2005), Mantzana and Themistocleous (2006) and Mantzana et al. (2008) have revealed the following important aspects influencing application integration adoption:

- Benefits
- Barriers
- Costs
- Compatibility
- Internal pressures
- External pressures
- ICT infrastructure
- ICT support

- ICT sophistication
- Evaluation drameworks
- Telemedicine
- Organisational size
- Patient satisfaction
- Physicians' and administrators' relationship

As the research aim of this thesis is to develop a reference model providing the necessary information about a standardized procedure and its significant aspects for aligning non-medical support service applications in hospitals (cf. section 1.3), the findings about important aspects influencing integration adoption by Khoumbati and Themistocleous (2006), Khoumbati and Themistocleous (2006), Mantzana and Themistocleous (2005), Mantzana and Themistocleous (2006) and Mantzana et al. (2008) are taken as a conceptual basis.

# 2.3.5 Information Systems Research as a Discipline

"Information Systems" is not only the context as described in the previous subsections, but also a relatively young discipline. It started its development in the 1960s with the emergence of a niche due to the fact that not all aspects of technological developments, increasing application of ICT in data processing and Operations Research in practice was covered by the discipline of Informatics (Delfmann, 2006; Hess, 2010; Lange, 2006; Sinz, n.d.). In the discipline of Information Systems (IS), the information systems and communication systems are understood as ICT-based socio-technical systems, including interdependent human and machine components as means to provide information on one side and possibilities to communicate in order to support business and administration and its strive for reaching the business goals on the other side (Braun, et al., 2004; Burwitz, et al., 2013; Frank, 2007b; Frank, 2009; Hess, 2010; Hess, n.d.; Lehner, 2001; Sinz, n.d.). The IS discipline thus

- operates between tasks, technical components and people in business management and information and communication technology
- includes non-automated, partially automated or fully automated contexts
- deals with the analysis, concept, development, management, use and maintenance of (internal, intercompany, and inter-organisational) operational information and application systems of organisations
- includes business process tasks as well as management tasks
- deals with different kinds of integration questions (static, functional, dynamic)
- takes care of the development of procedures, methods and norms including technical and human aspects
- tries to reduce complexity in order to enable the successful handling of IS
- enables aspects of alignment and integration

(Aier & Winter, 2008; Braun, et al., 2004; Burwitz, et al., 2013; De Pablos Heredero & De Pablos Heredero, 2010; Delfmann, 2006; Frank, 1997; Frank, 2007b; Frank, et al., 2007; Frank, et al., 2014; Hess, 2010; Hess, n.d.; Lehner, 2001; Österle, et al., 2010; Österle & Otto, 2009; Scheer, 2002; Sinz, n.d.; Thomas, 2006b). Comparing the disciplines of IT and IS, IT has the technical focus of Informatics while IS has the more socio-technical focus including stakeholder management; contrasting Business Administration (BA) with IS, BA is focusing on the economic side of information, while IS deals more with the information processing of BA systems (Frank, 2000a; Frank, et al., 2014; Galliers, 1992; March & Smith, 1995; Österle, et al., 2010; Sinz, n.d.; Strecker & Fettke, 2014).

#### 2.3.5.1 Information Systems Research (ISR)

The goal of ISR is to develop theories, methods, tools and inter-subjectively reviewable knowledge production to support the discipline of IS (Braun, et al., 2004; Frank, 1997; Frank, 2007b; Frank, 2009; Frank, n.d.c; Hess, 2010; Krcmar, 2015; Österle, et al., 2010). ISR is mainly seen as application-oriented (Braun, et al., 2004; Frank, 1997; Hess, n.d.; Schütte, 1998). ISR is coinciding and thus using methodologies and principles with organisational theory, engineering, business, management and computer science, labour economics, systems theory, cybernetics, psychology, cognitive science and sociology (Bichler, 2016; Frank, 2007b; Frank, 2009; Frank, et al., 2014; Galliers, 1992; Sinz, n.d.). Österle et al. (2010) see ISR as not being able to produce deterministic solutions due to its complex context. Implications of the discipline's closeness to practice are widely discussed. While Ostrowski (2012) and Rasche et al. (2010) point out the necessity of serviceorientation and collaboration between researchers and practitioners and while Goeken (2003) presents arguments about the importance of scientific support of practical know-how, Frank (n.d.a) and Österle et al. (2010) emphasize the importance of fulfilling scientific criteria like originality, abstraction, justification, generalizability, relevance, utility and transparency / dissemination also within ISR. Alexander (1973) and Alexander et al. (1977) came up with the design (pattern) approach in the context of architecture and industrial design, inspiring Simon (1996) who published "The Sciences of the Artificial" triggering the idea of Design Science Research (DSR). The emergence of this paradigm caused intensive discourses and disputes between the different representatives of the discipline, and particularly between the English-speaking research community with a predominantly behaviouristic approach and the German-speaking ("Wirtschaftsinformatik") research community with a more design- and construction-oriented approach on the possible and proper approaches to be applied in conducting and evaluating research in ISR (Baskerville, et al., 2011; Becker & Pfeiffer, 2006; Becker, et al., n.d.c; Frank, 2007a; Gubler, 2012; Österle, et al., 2011; Wilde & Hess, 2006; Wilde & Hess, 2007; Zelewski, 2009). In Table 1, the differences between the ideal-typical behavioural science/explanatory paradigm and the design-oriented/DSR paradigm are listed.

Table 1: Differences between the ideal-typical behaviouristic approach and the design-oriented approach based on Becker & Pfeiffer, 2006; Becker et al., n.d.c; Dresch et al., 2015a; Frank, n.d.a; Gubler, 2012; Hevner & March, 2003; Hevner et al., 2004; Hevner & Chatterjee, 2010; March & Smith, 1995; Niehaves, n.d.; Österle et al., 2011; Van Aken, 2012; Wilde & Hess, 2006; Wilde & Hess, 2007; Winter, 2008

	Behaviouristic approach	Design-oriented approach
Goals	Description and explanation of the	Change and improvement of reality
	reality according to theories / world that	with artefacts / world that can be
	is	
	-> Quest for truth / knowledge as an	-> Focus on effectiveness /
	end / representational	knowledge as a means / pragmatic
Composition of	Idea that socio-technical interrelations	Data are the basis for the artefact
knowledge	can be explained by empirical data	construction, conclusions on the
		general context cannot be derived
	-> Reductionism	-> Emergence
Relation problem -	Solution as a	Problem and solution as
solution	-> Consequence of a well-structured	-> Co-evaluation / solution focused
	problem / problem focused	
Development of	Survey, Analysis, Interpretation,	Problem analysis/observation and
knowledge creation	Generalization	formulation, development and
		adaptation of concepts, ideating,
		evaluation and recalibration, synthesis
	-> Sequence	-> Iterations
Interaction with the	Avoiding actions that influence the	Active use of specific possibilities of
object of research	object of research	field influence
	-> Observation	-> Participation
Justification	Rigour before relevance	Relevance before rigour
	-> Explanatory validity / statistical	-> Pragmatic validity / utility
	significance	
Driven by	Pure knowledge problems	Field problems
	-> Observer perspective	-> Actor perspective
Typical research	Hypotheses and empirically justified	Innovations/artefacts, proactive
product	theories, reactive explanation of	development and evaluation of
	environment and predictions, theories	prototypes and artefacts
	-> The causal model	-> Generic solution and the design
		proposition
Research	Theorising and justifying, finding truth	Building and evaluating artefacts,
paradigms		finding utility
	-> Basic research	-> Applied research

In this thesis, the underlying understanding of the design-oriented approach of Information Systems Research as described in Table 1 is applied.

# 2.3.5.2 Design-oriented Information Systems Research / Design Science Research (DSR)

In literature, there is an inconsistent use of the term Design-oriented Information Systems Research and Design Science Research (Goldkuhl, 2012; Gericke & Winter, 2009).

In this thesis, the terms Design-oriented Information Systems Research and Design Science Research are used synonymously.

Even though there is no unanimous definition of DSR, the following principles can be derived from literature:

- DSR is interested in solving relevant real-world field problems and thus improving practical issues and/or predicting future events.
- DSR tries to understand the context as much as possible in order to develop and evaluate useful and innovative artefacts.
- DSR operates with iterative interactions between academia and practice, trying to bridge the gap between theory and practice.
- DSR combines multiple methods in a pragmatic manner throughout the whole research process while fulfilling the postulates for scientific research: originality, abstraction, justification, transparency, verifiability.
- DSR contributes to practical and scientific developments of knowledge.

(Anderson, et al., 2012; Becker & Pfeiffer, 2006; Borek, et al., 2012; Dresch, et al., 2015; Frank, 2007a; Frank, 1997; Greiffenberg, n.d.; Hevner, et al., 2004; Hevner & Chatterjee, 2010; Lange, 2006; March & Smith, 1995; March & Storey, 2008; Niehaves, n.d.; Ostrowski, 2012; Ostrowski, et al., 2012; Picot, 2010; Purao, 2002; Schütte, 1998; Simon, 1996; Strecker & Fettke, 2014; van Aken, 2004; van Aken, 2012; Wieringa, 2014)

In this thesis, Design Science Research is understood as operating in the socio-technical context including humans, organisations and technology, explicitly trying to involve the concerned stakeholders from the business in reality and specialists from different fields with the goal to gain knowledge about methods, techniques and information systems themselves as well as to deliver innovative methods, techniques and models in order to improve the realization, use and maintenance of information systems in organisations (Becker, et al., 2003; Frank, 1997; Frank, 2007b; Frank, 2009; Frank, n.d.a; Strecker & Fettke, 2014; Österle, et al., 2010; Sinz, n.d.; Wilde & Hess, 2006).

As discussed above, one of the main focusses of DSR is the creation of artefacts with utility and a certain novelty as outcome with the goal to overcome real-world problems (Anderson, et al., 2012; Dresch, et al., 2015; Goldkuhl, 2012; Hess, 2010; Hevner, et al., 2004; Hevner & Chatterjee, 2010; Ostrowski, et al., 2012; Purao, 2002). According to Gericke and Winter (2009), artefacts can be distinguished by

- their nature: typical DSR artefacts are
  - constructs
  - models
  - methods and
  - instantiations

(Dresch, et al., 2015; Hevner & March, 2003; Kenneally, et al., 2012; March & Smith, 1995; Winter, 2008; Vaishnavi & Kuechler, 2004).

Manifestations of those DSR artefacts can be

(normative, practical) guidelines

- (conceptual) frameworks
- specifications of processes
- organisational structures
- norms
- patents
- glossaries
- open source code for software
- implementations
- prototypes

(Aier & Winter, 2008; Becker & Pfeiffer, 2006; Frank, 2007a; Hess, 2010; Österle, et al., 2010).

Whether theories and/or testable design product hypotheses are also DSR outputs has not yet been finally concluded within the DSR community (Dresch, et al., 2015; Hevner, et al., 2004; Purao, 2002; Riege, et al., 2009; Vaishnavi & Kuechler, 2004; Vaishnavi & Kuechler, 2008).

- the nature of dealing with the artefacts:
  - constructing them (constructing, evaluating or situationally adapting them) or
  - researching about them (research about the foundation of the construction or evaluation).

As the goal of this thesis is to develop a reference model as an artefact (cf. section 1.3), the focus lies on the model construction and evaluation as illustrated in Figure 11.

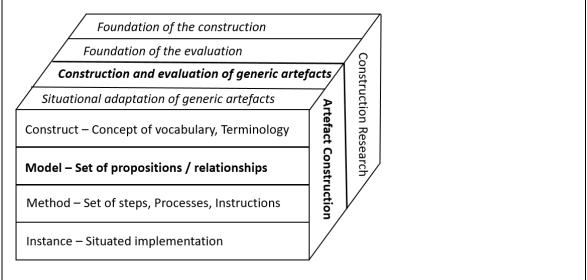


Figure 11: Definition of artefact type developed in this thesis based on Gericke and Winter 2009

Burgoyne and Turnbull (2006) see DSR as appropriate for Business and Management Research, particularly in the Mode 2 context (cf. 2.2.1) and Vaishnavi and Kuechler (2008) claim that DSR is a pragmatic discipline because of the emphasis on relevance, trying to deliver useful artefacts for the real world. However, in order to support business and its strive for reaching the business goals, DSR faces several challenges: It has to

- deal not only with the information and communication technology involved, but has to specifically
  understand the application context and the design of useful artefacts in order to reach the area
  specific and formal goals
- consider the suitable methods within the broad context
- provide particularly specific explications of the applied methodologies to justify their suitability
- choose the specific vocabulary and diction of different involved scientific disciplines and practices in order to bridge potential gaps

(Becker, et al., 2003; Frank, 1997; Frank, 2007a; Frank, et al., 2007; Hess, n.d.; Niehaves, n.d.; Österle & Otto, 2009; Österle, et al., 2010; Österle, et al., n.d.a; Pervan & Klass, 1992; Picot, 2010; Strecker & Fettke, 2014). According to Österle and Otto (2009), the degree of the ability to capture the business context largely influences the extent of the effectiveness of the DSR outcome.

# 2.3.5.3 Design Science Research (DSR) in Healthcare

Even though the Department of Health & Human Services (2017) mentions Design Research as a method to apply in the Health ICT context and examples of applied DSR principles like the project "Enhancing Benefits form Healthcare ICT Adoption Using Design Science Research" and the application of the DSR Guidelines by Hevner et al. (2004), Kenneally et al. (2012) and Health ICT (n.d.) exist, documentation on DSR in healthcare has been scarce. Hevner and Chatterjee (2010) explain this situation by the fact that Healthcare ICT systems involve many medical and non-medical stakeholders, some of which had not been willing to deal with the challenges posed in the past.

Based on the previously mentioned estimations that DSR principles are appropriate for research and development projects in Mode 2 approaches in Business and Management Research (cf. subsection 2.2.1), in design-oriented information systems research (cf. subsection 2.3.5.2) and the Hospital Information Systems context (2.3.5.3), for this thesis, DSR principles were chosen.

# 2.4 Key Performance Indicators (KPIs) and Reporting in General and in Hospitals

In this section, the context of KPIs and their reporting is discussed, both in general and in hospitals in particular. The context of the topic is illustrated schematically in Figure 12.

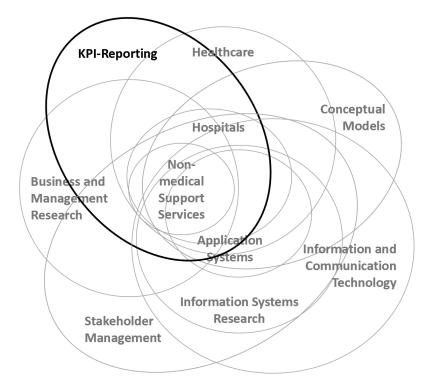


Figure 12: Key performance indicators and their reporting as parts of the conceptual background chapter in this thesis based on Gerber (2018)

# 2.4.1 Key Performance Indicators (KPIs) and Reporting in General

KPIs are values reporting organisationally critical/important measured quantities in a (highly) compacted manner (Botta, 1997; Gladen, 2014; Reichmann, et al., 2017; Parmenter, 2015; Preissler, 2008; Zapp, 2010). The goals to define, collect and analyse KPIs are to

- have a solid and objective basis for planning and assessment
- monitor and control important factors
- have forward indicators for detecting chances for success
- detect weak points
- make complex circumstances and interlinks transparent and comprehensible
- show the financial and/or economical development and/or situation of an organisation
- compare/benchmark
- set goals and/or standards
- build strategic success factors and/or reduce risks

(Botta, 1997; Capone, 2015; Gladen, 2014; Haubrock, 2018d; Hess, 2005; Johner, 2009; Preissler, 2008; Reichmann, et al., 2017; Staehle, 1969; VDI, 1999). The application of KPIs is thus particularly important for managers and internal and external decision makers (Gladen, 2014; Johner, 2009; Marr, 2012; Preissler, 2008; Staehle, 1969; Zapp, 2010).

KPIs can be categorized in different perspectives:

- static form: Absolute/cardinal numbers (individual figures, sums, differences, mean values) vs. relative figures/ratios (structuring figures, relation figures, index figures) (Botta, 1997; DIN, 1996; Gladen, 2014; Haubrock, 2018d; Preissler, 2008; Reichmann, et al., 2017; Staehle, 1969; Zapp, 2010)
- financial ratios: investment ratios, financing ratios, solvency ratios, return ratios vs. output-oriented ratios/productivity figures vs. quality ratios/indicators: structure quality, process quality, output quality (DIN, 1996; Moness, 2010; Reichmann, et al., 2017; Staehle, 1969; Zapp, 2010)
- value based figures: short-term figures vs. long-term figures (Zapp, 2010)
- approach to action: normative (including recommendations for actions) vs. descriptive (statements of facts) (DIN, 1996; Reichmann, et al., 2017)
- time reference of measures: past measures, current/real time measures, future measures (Haubrock, 2018d; Hess, 2005; Parmenter, 2015; Preissler, 2008)
- variance analysis: target actual difference vs. individual review (Haubrock, 2018d; Kronz, 2005; Preissler, 2008)
- internal vs. external ratios (Haubrock, 2018d; Reichmann, et al., 2017; Preissler, 2008).

In terms of the selection of KPIs, several aspects are indicated to be essential:

the determination of the important and relevant KPI perspectives based on/interlinked with the given strategy and the adequate number of KPIs considering the cost-benefit ratio (Burkert, 2008; Gladen, 2014; Kappler, 2010; Kirstein & Lurati, 2017; Marr, 2012; Parmenter, 2015; Preissler, 2008; Salfeld, et al., 2009; Staehle, 1969)

- the assurance of the precise quantifiability and adequate measure cadence (Haubrock, 2018d; Parmenter, 2015; Preissler, 2008; Reichmann, et al., 2017; Staehle, 1969; VDI, 1999; Zapp, 2010)
- the definition of at least one accountable person per KPI result who can influence the development of the ratio (Kappler, 2010; Preissler, 2008; Salfeld, et al., 2009)
- the focus on persistence (transparent and comprehensive cause-effect relationship) (Kappler, 2010; Mauboussin, 2012; Salfeld, et al., 2009; WGKT-Empfehlung, 2009)
- to ensure senior management acceptance of KPIs (Kirstein & Lurati, 2017; Parmenter, 2015)

In order to secure the quality of KPIs, literature suggests ensuring the

- correct and explicit determination of the measuring point(s) and the calculation procedure including the minimization of the risk of manipulation (Burkert, 2008; DIN, 1996; Gladen, 2014; Kronz, 2005; Preissler, 2008; Staehle, 1969; WGKT-Empfehlung, 2009)
- currency of KPIs (Burkert, 2008; DIN, 1996; Kappler, 2010; Parmenter, 2015; Preissler, 2008; WGKT-Empfehlung, 2009)
- user-friendliness of KPIs (adequate KPIs and understandability) and tailored reporting (Parmenter, 2015; Preissler, 2008).

When applying and interpreting KPIs, the following aspects should be considered:

- the analysis and discussion of the adequacy and purposefulness of the chosen KPIs and results on the different levels (Botta, 1997; Hess, 2005; Marr, 2012; Staehle, 1969; WGKT-Empfehlung, 2009)
- the assurance of the full understanding of the KPIs, their correct interpretation together with the derivation of appropriate action being aware that the existence of a KPI itself does not change anything (Burkert, 2008; DIN, 1996; Haubrock, 2018d; Health Information and Quality Authority, 2013; Marr, 2012; Parmenter, 2015; Preissler, 2008; Staehle, 1969)
- the consideration of the relationships and interlinks between the KPIs in quantitative and qualitative perspectives and combinations (Botta, 1997; Burkert, 2008; DIN, 1996; Haubrock, 2018d; Hess, 2005; Parmenter, 2015; Preissler, 2008; Reichmann, et al., 2017; Staehle, 1969; Zapp, 2010).

In terms of KPI reporting, Gluchowski et al. (2008) indicate aligning the following aspects to provide appropriate and useful KPI reporting:

- Reporting purpose (documentation, decision support, process operation, monitoring/early diagnosis
- Reporting content (context, degrees of scope, details and accuracy)
- Reporting form (presentation, structure, medium, channel)
- Reporting time (intervals and periods)

• Reporting instance (addressee, responsible manager, creator).

According to Bange (2013) and Gluchowski et al. (2008), typical reporting uses are

- standard reporting (periodical, static representation on paper or screens)
- ad-hoc reporting (dynamic interactive navigation in a pre-defined data set)
- analysis (ad-hoc reporting with additional functionalities to independently exploratively analyse a data set)
- simulations and forecasting (calculation of future and/or possible scenarios combining different data sets).

Whenever reporting is done in a dynamic, interactive manner, a corresponding representation and visualisation of data is necessary (Apel, n.d.; Bange, 2013; Capone, 2015; Cotton, 2010; Hess, 2005; Möller, et al., 2011; Orts, 2005). Common possibilities are management cockpits / dashboards or Business Intelligence (BI) portals – either as standard, customized or in-house developed software (cf. subsection

2.3.4.2). The main goal of management cockpits/dashboards and BI portals is to effectively and efficiently support management and decision makers by visualizing data in the specific and necessary manner and allowing data processing for the necessary purpose (Apel, n.d.; Bange, 2013; Capone, 2015; Cotton, 2010; Hess, 2005; Möller, et al., 2011; Orts, 2005).

This thesis is based on the conviction that for KPI calculation and reporting, ICT has a vital role to play in order to assess the functional, quality, technical and organisational requirements, to ensure the information logistics (adequate amount of correct data in the adequate quality at the adequate place/in the adequate medium in an adequate form at the right time for the right recipient) and to guide prioritisation of KPI reporting implementation in terms of urgency, cost, time and benefit-/risk ratio (cf. section 2.3) (Health Information and Quality Authority, 2013; Hess, 2005; Neri, 2013; Reichmann, et al., 2017).

# 2.4.2 Key Performance Indicators (KPIs) and Reporting in Hospitals

The described basis about KPIs also applies for hospitals. What is special for hospitals – and in Switzerland in particular – is that the application of business administration tools, controlling principles and thus the use of KPIs is relatively new compared to other industries or other countries, however gaining importance by current developments as discussed in subsection 2.1.2 (Gerber, et al., 2017a; Kappler, 2010; Kirstein & Lurati, 2017; pwc, 2016; Rohner, 2013; Salfeld, et al., 2009; Thiex-Kreye, 2009; Zapp, 2010).

The definition, collection, analysis and discussion of KPIs in hospitals faces the challenge that, due to the fact that there is still little experience in performance measurement in hospitals, appropriate holistic KPI systems taking into account the complex interdependencies between different medical and non-medical aspects and influencing factors have not yet been widely established and the reporting infrastructure is still behind other industries, still dealing with a substantial amount of unsystematically, manually collected data (cf. subsection 2.1.2) (Kirstein & Lurati, 2017; Mettler & Rohner, 2009; Raphael, 2013; Rohner, 2013; WGKT-Empfehlung, 2009; Zapp, 2010). However, several authors point out the necessity and importance of developing a KPI culture in hospitals, not only listing typical static and medical-focused KPIs (e. g. numbers of beds, cases or clinics, Case-Mix-Index, Baserate, proportion of trained staff, patient waiting time, average duration of stay, patient satisfaction, complication and mortality rates), but including the non-medical KPI perspective and combining them in a dynamic manner and considering the important interdependencies between them (Gerber, et al., 2017a; Gräber, et al., n.d.; Health Information and Quality Authority, 2013; Raphael, 2013; Reuschl & Bouncken, 2014; Salfeld, et al., 2009; Thiex-Kreye, 2009; Zapp, 2010). In terms of non-medical support services (cf. subsection 2.4.2), Gerber et al. (2017a) present a KPI catalogue as a framework, contributing to the development of the context, however not dealing with the specific implementation. For the development of a holistic and hospital-wide KPI culture, including the above-mentioned aspects about KPI selection, calculation and analysis, the Health Information and Quality Authority (2013), Kirstein and Lurati (2017), Mettler and Rohner (2009) and Rohner (Rohner, 2013)mention the following aspects as success factors within the process:

- an intense top management involvement and communication
- a close collaboration and dialogue with the end-users about KPI selection and reporting style and frequency
- an explicit patient focus
- allowing sufficient time for planning and setup of the KPI introduction
- rather fewer than too many KPIs to start with

- the inclusion of quality control and extensive tests to insure the defined and necessary quality of the KPIs
- a deliberate development of transparency and allowance to make and learn from mistakes
- a continual improvement process

For the model development in this thesis, the KPIs suggested in the KPI Catalogue for Non-medical Support Services in Hospitals by Gerber et al (2017a) for the 15 non-medical support services in hospitals illustrated in Figure 8 and the success factors for introducing KPI reporting in hospitals according to Quality Authority (2013), Kirstein and Lurati (2017) and Mettler and Rohner (2009) are used as a basis.

# 2.5 Stakeholders and Stakeholder Management in General, in Hospitals and in Information Systems Management in Hospitals

In this section, the context of stakeholders and stakeholder management in general, in hospitals and specifically in information systems management in hospitals will be outlined. The context of the topic is schematically illustrated in Figure 13.

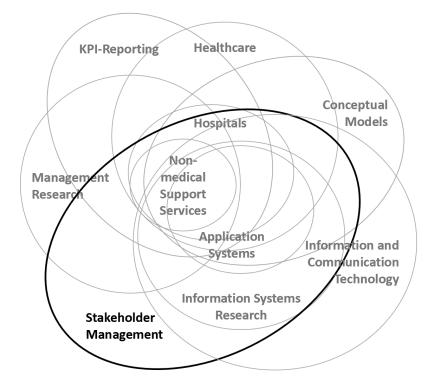


Figure 13: Stakeholder Management as part of the conceptual background chapter in this thesis based on Gerber (2018)

# 2.5.1 Stakeholders and Stakeholder Management in General

The term "stakeholders" is commonly defined as

- individuals, groups, organisations or entities
- being (directly, indirectly or potentially) affected by activities of an organisation or project and
- (directly, indirectly or potentially) influencing an organisation or project

(Blair, 1998; Freeman, 2010; Lehmann, 2016; Schmidt, 2011; Wheeler & Sillanpää, 1998). According to Bourne, (2009, p. 31), what can be at stake is

- "Interest [...]
- Rights [...]
- Ownership [...]
- Knowledge [...]
- Impact or influence [...]
- Contribution"

Pouloudi (1998, p. 103) defines the following principles of stakeholder behaviour:

- "1. The set and number of stakeholders are context and time dependent
- 2. Stakeholders are interrelated
- 3. A stakeholder's role may change over time
- 4. Stakeholders may have multiple roles
- 5. Different stakeholders may have different perspectives and wishes
- 6. The viewpoints and wishes of stakeholders may change over time
- 7. Stakeholders may be unable to serve their interests or realise their wishes".

Since the appearance of the term "stakeholder" in the 1960s (Freeman, 2010), the importance of an active management of stakeholders has been emphasized, underpinned by ethical, public or corporate public relations policies and/or for resource and risk management reasons ensuring target achievement and success (Bourne, 2009; Lehmann, 2016; Savage, et al., 1991; Schmidt, 2011; Wheeler & Sillanpää, 1998). Managing stakeholders means to know

- who the stakeholders of a specific endeavour are,
- what their role is in the context of the specific endeavour and
- how to communicate with stakeholders

with the goal to appropriately react to potential problems in order to

- prevent negative impact, damage and/or cost by stakeholder (re)actions,
- ensure success and/or maximum outcome of an endeavour and
- detect potential opportunities

(Blair, et al., 2002; ISO 21500-2013, 2013; Lehmann, 2016; Martinelli & Milosevic, 2016; Sharp, et al., 1999; Wheeler & Sillanpää, 1998). In order to be successful in stakeholder management, Scholes and Clutterbuck (1998, p. 235) suggest to

- "Listen
- Inform
- Manage agreement/disagreement
- Learn together
- Influence and be influenced."

Further stakeholder management principles encompass

- the inclusion of different perspectives
- the awareness of mutualities, power games and competing agendas
- the acceptance of changeability
- adequate communication
- ensuring the necessary competencies and commitments from management

(Blair, et al., n.d.; Blair, 1998; Bourne, 2009; Freeman, 2010; Martinelli & Milosevic, 2016; Pouloudi, 1998; Savage, et al., 1991).

In literature, there are different approaches and understandings about stakeholder management methodologies. In general, the following steps can be made out:

Step 1 – Identification of stakeholders:

The purpose of stakeholder identification is to have the knowledge of preferably all but at least the most important stakeholders for which specific, effective actions can be determined (Bourne, 2009; ISO 21500-2013, 2013; Martinelli & Milosevic, 2016). Stakeholders have to be identified on all possible levels and bearing in mind different perspectives:

- an internal and external view
- the economic, technological, political, social and managerial context
- the primary and secondary context

(Bourne, 2009; Freeman, 2010; ISO 21500-2013, 2013; Pouloudi, 1998; Project Management Institute, 2017; Wheeler & Sillanpää, 1998). Bearing in mind the stakeholder principles described in subsection 2.5.1, it becomes clear how difficult the identification of stakeholders can be. Pouloudi (1998) therefore suggests to repeatedly review the stakeholder list and maps and to include different perspectives and approaches (cf. also step 4).

Step 2 – Analysis and prioritization of stakeholders:

The purpose of analysing stakeholders is to know about their viewpoint, perception, position, attitude, expectation, interest, proximity, power, allegiance, engagement, feeling of urgency, obligation, concern, fear, aspiration and hope in or towards the concerned endeavour (Bourne, 2009; Freeman, 2010; Martinelli & Milosevic, 2016; Pouloudi, 1998; Savage, et al., 1991; Schmidt, 2011; Scholes & Clutterbuck, 1998). The goal is to reach an understanding of the gathered information, to interpret the significance of information pieces as well as to recognize mutualities and relationships, risks and opportunities and thus to choose the adequate measures and communication strategy for each stakeholder group (Bourne, 2009; Martinelli & Milosevic, 2016; Schmidt, 2011; Sharp, et al., 1999). Analysing and prioritizing stakeholders means

- the documentation of each stakeholder
- the categorization / structuration / visualization / mapping of stakeholders
- prioritization of stakeholders
- setting up a stakeholder management plan
- the derivation of necessary action

(Bourne, 2009; Martinelli & Milosevic, 2016; Schmidt, 2011; Sharp, et al., 1999). Due to the dynamic factor in the stakeholder management context, it is important to mention the need for repeated re-analyses (Martinelli & Milosevic, 2016; Pouloudi, 1998).

• Step 3 – Influencing stakeholders and stakeholder relationships:

Different frameworks about influencing and managing stakeholders are available in literature. Bourne (2009) presented a targeted communication framework with the main goal to influence the attitude, emphasizing the importance of respecting the aspect of power, proximity and urgency, pointing out the importance of not only being aware of choosing the adequate leadership style but also the appropriate direction of influence in order to effectively manage relationships. Lehmann (2016) developed a stakeholder attitude influence chart, Savage et al. (1991) a framework for transforming typical stakeholder relationships, the Project Management Institute (2017) a framework including planning and managing stakeholders, Scholes and Clutterbuck (1998) 6 steps to an integrated stakeholder approach and Wheeler and Sillanpää (1998) a generalized cycle of inclusion for stakeholders. Martinelli and Milosevic (2016) and Pouloudi (1998) emphasize the need for iterative modifications also in this phase.

• Step 4 – Monitoring stakeholder engagement:

As mentioned in previous steps and particularly within Pouloudi's (1998) stakeholder principles, stakeholders and stakeholder relationships are dynamic in a number of ways. Therefore, the stakeholder situation has to be monitored and the identification, analysis and influencing measures have to be re-assessed and modified as necessary (Bourne, 2009; Project Management Institute, 2017; Savage, et al., 1991).

In this thesis, the four above-mentioned stakeholder management steps Identification of stakeholders (step 1) Analysis and prioritization of stakeholders (step 2) Influencing stakeholders and stakeholder relationships (step 3) Monitoring stakeholder engagement (step 4) consolidated from Bourne (2009), Freeman (2010), ISO 21500-2013 (2013), Lehmann (2016), Martinelli and Milosevic (2016), Pouloudi (1998), Project Management Institute (2017), Savage et al. (1991), Schmidt (2011), Scholes and Clutterbuck (1998), Sharp et al. (1999) and Wheeler and Sillanpää (1998) were chosen as a basis for the development of the model.

# 2.5.2 Stakeholders and Stakeholder Management in Hospitals

According to Blair et al. (n.d.) and Fottler et al. (1989), hospital stakeholders can be divided into three groups:

- external stakeholders (providing inputs to, competing with or having special interests in the organisation)
- interface stakeholders (operating internally and externally of the organisation)
- internal stakeholders (operating within the organisation)

In Table 2, specific examples are listed.

Table 2: Stakeholders in hospitals	based on Blair et al. (n.d.), Braun von Reinersdorff (2007), DIN 13080
(1999), Flessa (2014), Fottler et al.	(1989), Johner (2016) and Kriegel (2012)

Stakeholder group	Specific examples	
External stakeholders	patients, dependants, referrers, competitors, government, elected public	
	officials, political pressure groups, private accreditation associations,	
	professional associations, unions, insurers, third-party payers, financial	
	community / banks / investors, sponsors, suppliers, special interest groups,	
	religious organisations, media, local community, society	
Interface stakeholders	hospital board (of trustees), parent companies, stockholders / taxpayers /	
	contributors, related health care organisations	
Internal stakeholders	different occupational groups: examination and treatment, care, administration,	
	social services, supply and disposal, research and development, management	
	(top, medical, nonclinical, clinical functional, clinical product line), non-	
	management employees (professionals, paraprofessionals, support personnel)	

Haux et al. (2010, p. 167) list different stakeholders with their specific information expectations:

- "Patient: Availability of up-to-date medical knowledge gives the staff more time for the patient, as they don't waste time on unnecessary documentation tasks or inflexible information processing tools.
- Relatives: The patient can easily be found in the hospital, and information for home care is made available.

- Physicians: Test results are available on the physician 's rounds, so that no time is lost with insufficiently designed information processing tools. Multiple usability of data, the availability of the whole patient record, simple and standardized forms for data entry, and access to new medical knowledge are important.
- Nurses: Easy procedures for scheduling and order entry, availability of bedside documentation tools, support of ward organisation, and easy access to nursing guidelines and to nursing knowledge are provided.
- Administrative staff: Up-to-date administrative information and efficient tools to support billing and financial budgeting are available.
- Hospital management: Easy access to complete and up-to-date information on the quality of patient care and on its costs is provided."

Stakeholder management in the hospital context has become more important and more demanding within the last years, leading to a significant need for corresponding stakeholder management competencies of hospital managers including the awareness of different stakeholder management styles in order to handle the even growing complexity and diversity of hospital stakeholders in a dynamic context as discussed in subsection 2.1.2.4 (Blair, et al., 2002; Blair, et al., n.d.; Braun von Reinersdorff, 2007; Fichman, et al., 2011; Fottler, et al., 1989). The stakeholder management methodologies mentioned in subsection 2.5.1 generally also apply to the healthcare context. However, Braun von Reinersdorff (2007) mentions a few healthcare context particularities:

- in healthcare, the differentiation between shareholders and stakeholders is not always clear, depending on the specific legal and political structures and circumstances; this fact leads to difficult decision making processes
- in healthcare, the different forms of political, private or combined financing concepts distorts competition and the relationships between the stakeholders within this context
- in healthcare, there is a potential lack of transparency of strategic ambitions due to the coexistence of altruistic and opportunistic motives
- in healthcare, there is a common co-existence of competition and cooperation amongst stakeholders or stakeholder groups.

Blair et al. (n.d.) and Blair et al. (2002) present a Stakeholder Relationship Diagnosis Framework to assess four types of stakeholder relationships in the healthcare context:

- the mixed blessing stakeholder relationship
- the supportive stakeholder relationship
- the non-supportive stakeholder relationship
- the marginal stakeholder relationship.

For the development of the model in this thesis, internal, interface and external stakeholders were considered to be important to be taken into account.

# 2.5.3 Stakeholders and Stakeholder Management in Information Systems in General and in Hospitals in Particular

Stakeholder management issues in the context of ICT and information systems are, according to Kamal et al. (2010), Mishra and Dwivedi (2012), Moturi et al. (2013) and Sharp et al. (1999)

• to integrate an ethical user-centred perspective

- to apply a holistic, organisation-wide stakeholder integration and involvement, particularly for requirements engineering
- to foster collaboration between developers and stakeholders throughout projects.

Focusing on the stakeholder involvement in the specific context of hospital ICT projects, Mantzana and Themistocleous (2005) present a "Conceptual Model for Healthcare Actors Identification" including a list of specifically identified stakeholder groups – gained in the context of Enterprise Application Integration projects in the healthcare sector:

- Patients
- Next of Kin
- Clinicians
- Non-clinicians
- Clinical Students
- Hospitals
- Medical Clinics
- Administrators
- Legal Professionals
- Researchers
- Suppliers
- Technologists
- Insurance Companies
- Managers
- Government
- Health Authorities

In this thesis, the research subjects are stakeholders in the context of the selection, generation and reporting of KPIs for non-medical support services in hospitals. Therefore, the "Conceptual Model for Healthcare Actors Identification" by Mantzana and Themistocleous (2005) was chosen as a conceptual basis.

# 2.6 Conceptual Models

In this section, the context of models in general and in the specific context of Business and Management (Research) and Information Systems (Research) is presented – particularly focusing on metamodels, reference models and procedure models. Figure 14 illustrates the section within the whole conceptual basis chapter.

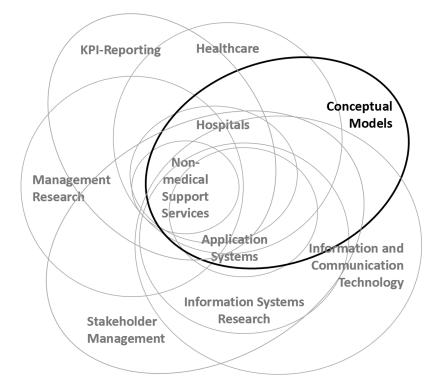


Figure 14: Models as part of the conceptual background chapter in this thesis based on Gerber (2018)

# 2.6.1 Introduction to Models

According to Stachowiak (1973) – one of the pioneers in the model theory and model concept development – the word "model" stems from the Latin word "modulus" which stood for measurement, standard, kind, manner, form, specification. The translation and lore of the word "model" led to the situation that the term "model" can have multiple features

- imaging feature: models are representations of natural or artificial originals
- · reductionist feature: models do not represent all attributes but only the ones relevant to the context
- pragmatic feature: models serve the purpose of specific subjects, within a specific time, with the restriction of certain limitations and are thus not principally assignable to their originals.

According to DIN (2000), models are constructs of a modeller trying to fulfil a specific goal. Goals of models can be

- the documentation and explication of systems and circumstances (Becker, et al., 2012; EABPM, 2014; Grochla, 1974; Pidd, 2009)
- the generation of a basis for a general understanding of a context and further discussions (Bernard, et al., 2017; EABPM, 2014; Joosten, 2000; Kruse, 1996; Müller & Johner, 2009; Pidd, 2009)
- the abstraction of real-world context in order to reduce complexity and to enhance manageability (Banks & Nelson, 2014; Bernard, et al., 2017; DIN, 2000; Grochla, 1974; Pidd, 2009; Prilla, 2010)
- the demonstration and virtualization of logic connections and relationships (EABPM, 2014; Goeken, 2003; Prilla, 2010)
- the simulation of scenarios and/or hypotheses as a basis for changing and impacting the system in the real-world (Becker, et al., 2012; EABPM, 2014; Hars, 1994; Grochla, 1974; Hars, 1994; Kruse, 1996; Pidd, 2009)

• the fulfilment of a specific purpose for specific stakeholders by containing only the necessary elements for this purpose or these stakeholders (Becker, et al., 2012; Frank, et al., 2014; Haux, et al., 1998; Prilla, 2010; vom Brocke, 2003).

Models can be classified as listed in Table 3.

Table 3: Model typologies

Table 5. Model typologies	
<b>Descriptive model</b> a description model representing an already existing segment of reality; character of inventory (BusinessDirectory.com, n.d.b; Delfmann, 2006; Grochla, 1974; Rosemann, 1996)	<b>Normative model</b> a design model constructed to influence the reality towards an ideal state (BusinessDirectory.com, n.d.d; Delfmann, 2006; Grochla, 1974; Rosemann, 1996)
<b>Deterministic model</b> model with unambiguous relationships and (known) estimates for each variable (Grochla, 1974; BusinessDirectory.com, n.d.c)	Stochastic model model with ranges of (random) variables (BusinessDirectory.com, n.d.e; Grochla, 1974)
Abstract-symbolic model linguistic model of natural or artificial language (Grochla, 1974)	<b>Iconic-illustrated model</b> illustration of the real-world object (Grochla, 1974)
<b>Explanatory model</b> model explaining a specific context or phenomenon in an explicative way (Grochla, 1974; Wirtschaftslexikon24.com, 2018b)	<b>Decision model</b> model supporting the decision making based on predictions (BusinessDirectory.com, n.d.a; Grochla, 1974; Wirtschaftslexikon24.com, 2018a)
<b>Logic-based model</b> model representing logical structures, forms and principles of thinking (Hars, 1994)	<b>Graph-based model</b> model comprising graphical representations enabling the structuring of knowledge (EABPM, 2014; Grochla, 1974; Hars, 1994; Prilla, 2010)
Semantic model model using terms/semantics from the modelled context (Speck, 2001)	<b>Conceptual model</b> model using a conceptual language to display the context (Speck, 2001)
Static model model representing a context at a specific point in time (Banks & Nelson, 2014; EABPM, 2014; Grochla, 1974; Kruse, 1996)	<b>Dynamic model</b> model showing changes over time; simulations. (Banks & Nelson, 2014; EABPM, 2014; Grochla, 1974; Kruse, 1996)
Mathematical model model with symbolic notation and mathematical equations (Banks & Nelson, 2014; EABPM, 2014)	<b>Physical model</b> model representing an object in a different scale (Banks & Nelson, 2014; EABPM, 2014)

It becomes evident that not only the term "model" itself has been used and interpreted differently, but also the understanding of their construction and implementation, depending on the context and/or their purpose (Grochla, 1974; Schütte, 1998; Thalheim & Tropmann-Frick, 2016; Thomas, 2006a). Pidd (2009) however points out to keep in mind that models are always limited as they are simplifications and approximations.

Due to the research domain described in subsection 1.1.2, this thesis focuses on models in the context of Business and Management (Research) as well as Information Systems (Research).

# 2.6.1.1 Models in Business and Management (Research) and Information Systems (Research)

The use of models in Business Administration started in the 1960s and became common as of the 1970s (Pidd, 2004; Schütte, 1998). Since the 1980s, more interactive possibilities of creating and applying models have become possible due to the developments in ICT. Thus, this aspect has become even more important, both in Business (Research) and in Information Systems (Research) (Braun, et al., 2007; Maier, 1996; Schlagheck, 2000; Pidd, 2004; Pidd, 2009). In Business and Management (Research) and Information Systems (Research), the main goal for the application of (conceptual) models is to

- support and improve decision-making and/or
- foster knowledge management, change management and/or human resource management and thus
- control organisations and the associated resources in an optimal manner

(Becker, et al., 2012; Fettke, 2009; Maier, 1996; Pidd, 2009; Schütte, 1998).

When talking about models in the Business and Management (Research) or Information Systems (Research) context, commonly

- an immaterial, abstract, simplified, typically graphical, cognitive
- representation, (re-)construction or interpretation of
- elements (tangible or intangible things), their relationships, properties and behaviour of a real-life context or system at a specific point in time
- including different levels representing different degrees of abstraction (the (meta)meta level defining the conditions of the models (cf. subsection 2.6.2.1) and the model level, presenting the model itself) is understood (Banks & Nelson, 2014; Becker, et al., 2012; Delfmann, 2006; Goeken, 2003; Hars, 1994; Haux, et al., 1998; Kruse, 1996; Müller, 1983; Prilla, 2010; Rosemann, 1996; Schütte, 1998; Volz, 2011; vom Brocke, 2003). The understanding of models in Business (Research) and Information Systems (Research) thus corresponds to the definition of conceptual models according to Frank (2000a), Frank (2007a), Frank et al. (2007), Frank et al., 2014 (Frank, et al., 2014), Shanks et al. (2003) Wand et al. (1995).

In this thesis, due to the context of the research background, research domain and research problem (cf. section 1.1 et seq.), the understanding of models corresponds to the definition of conceptual models according to Frank (2000a), Frank (2007a), Frank et al. (2007), Frank et al. (2014), Shanks et al. (2003) and Wand et al. (1995) and can be summarised as immaterial, abstract, simplified, graphical, cognitive representations, (re-)constructions or interpretations of elements (tangible or intangible things), their relationships, properties and behaviour of a real-life context or system at a specific point of time including different levels representing different degrees of abstraction.

# 2.6.2 Model Types in Business and Management (Research) and Information Systems (Research)

In order to choose the appropriate model type, it is important to determine the purpose of the model and thus the relevant model perspective. In Business and Management (Research) and Information Systems (Research), according to Becker et al. (2012) and Scheer (2002) the most common modelling perspectives are the

- functional view
- organisational/structural view

- data view
- performance view
- control/process view.

Based on typical model perspectives in Business and Management (Research) and Information Systems (Research) mentioned above, common models of this context are

- metamodels
- reference models
- process models
- procedure models
- information models
- data models
- enterprise models

which will be described in detail in the following subsections.

# 2.6.2.1 Metamodels

Metamodels can be defined as follows:

- Metamodels are abstract systems which form the theoretical basis by defining the syntax of the corresponding models, specifying the modelling rules for the constructs, structures, elements, objects, attributes, functions and relationships as well as the model layout of the corresponding models a metamodel is thus a model of a model (Becker, et al., 2012; DIN, 1996; Gemino & Wand, 2003; Mendling, et al., 2007; Volz, 2011).
- Every metamodel is based on a metamodel, which can be represented by itself (Rosemann, 1996).
- Metamodels are usually more abstract than their related models and thus usually don't include business operation knowledge but methodological knowledge (Gemino & Wand, 2003; Hars, 1994).
- A model is an instance of a metamodel and every metamodel is based on a metamodel which can be the meta-metamodel or the metamodel itself as illustrated in Figure 15 (Rosemann, 1996; Volz, 2011; Winter, et al., n.d.).
- The goal of metamodels is to avoid homonyms or synonyms (Becker, et al., 2012; DIN, 1996).

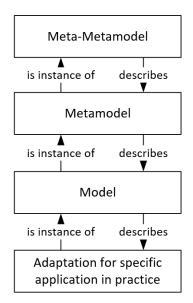


Figure 15: Levels of models based on Volz (2011, pp. 25-27)

The models based on the metamodels therefore have to completely correspond with the metamodels in order to be syntactically (formally) correct (DIN, 1996; Gemino & Wand, 2003; Rosemann, 1996). For constructing metamodels, different notations can be used. Mendling et al. (2007) list Entity Relationship Diagrams, Unified Modeling Language (UML) class diagrams, graphs or Extensible Markup Language (XML) schemata as examples (cf. 2.6.3).

In this thesis, a metamodel is understood as an abstract system forming the theoretical basis defining the syntax of the corresponding models, specifying the modelling rules for the constructs, structures, elements, functions, object and model attributes as well as the model layout and relationships according to Becker et al. (2012), DIN (1996), Gemino and Wand (2003), Mendling et al. (2007) and Volz (2011) and therefore being an inherent component of the reference model to be developed in order to reach this thesis' research aim (cf. subsection 1.3.1).

### 2.6.2.2 Reference Models

In literature, there is no consistent understanding of the definition or classification of reference models. Often, a reference model is described as a model which – in a specific context or domain –

- can be referred to
- offers a framework
- can be reused
- has a certain universality
- can be adapted
- is applicable
- documents knowledge
- can be located on different levels of abstractions

(Delfmann, 2006; Fettke & Loos, 2004a; Fettke & Loos, 2004c; Fettke & Loos, 2006; Frank, et al., 2007; Hars, 1994; Kruse, 1996; Maicher, 1999; Scheer, 1999; Schlagheck, 2000; Schmincke, 1997; Schütte, 1998; Thomas, 2006b; Thomas, 2006a; Thomas, 2007; vom Brocke, 2003; vom Brocke & Fettke, 2018; Winter & Schelp, 2006).

Reference models can be very comprehensive or rather small (EABPM, 2014; Fettke & Loos, 2004c; Fettke & Loos, 2007; Scheer & Nüttgens, 2000) and can be developed for any model type, e. g. as

- process reference model (Fettke, et al., 2006; Scheer & Nüttgens, 2000; Schütte, 1998; Winter & Schelp, 2006)
- software reference model (DIN, 2000; Fettke & Loos, 2004c; Reiter, 1999; Scheer, 2002; Scheruhn, 1997; Seubert, 1997; vom Brocke, 2003; Winter, et al., 2005; Winter, et al., n.d.)
- organisational reference model (DIN, 2000; Winter, et al., 2005)
- information reference model (Becker, et al., 2002; Schütte, 1998; Winter, et al., 2005; Winter, et al., n.d.)
- procedure reference model (DIN, 2000; Thomas, 2006a; Winter, et al., 2005; Winter, et al., n.d.)

or, focusing on a specific branch or industry, as industry reference model (Reiter, 1999; Scheruhn, 1997; Schmincke, 1997) or additionally, including several dimensions to be included and interlinked, as multiperspective reference model (Becker, et al., n.d.; Delfmann, 2006; Fettke & Loos, 2004c; Rosemann & Schütte, 1999; vom Brocke, 2003). According to Heslenfeld (2007), specific examples of reference models are the Information Technology Infrastructure Library ITIL (Ebel, 2015) or the OSI Reference Model (Stöttinger, 1989). Reference models can therefore be developed in different notations, depending on the specific context and purpose (Schlieter, et al., n.d.; Schütte, 1998). Typical reference model notations are Entity-Relationship-Model Notation (ERMN), Unified Modeling Language (UML), Object Modeling Technique (OMT), Event Driven Process Chain Notation (EPC), Semantic Object Model (SOM) or Function Trees (Fettke & Loos, 2004c; Fettke & Loos, 2007; Scheer, 2001; Schlagheck, 2000; Schlieter, et al., n.d.) (cf. subsection 2.6.3).

The goals and/or benefits of a reference model application are:

- the reduction of implementation time and thus the reduction of cost (Becker, et al., 2012; Fettke & vom Brocke, 2013; Frank, et al., 2007; Hars, 1994; Kruse, 1996; Scheer, 2002; Schütte, 1998; Thomas, 2006a)
- the support for and acceleration of the construction of specific models or systems (DIN, 1996; Fettke & Loos, 2003c; Schütte, 1998; Thomas, 2006a; vom Brocke, 2003)
- the help to choose, customize and/or integrate standard software (Delfmann, 2006; DIN, 2000; Frank, et al., 2007; Schütte, 1998)
- the potential improvement of quality (DIN, 2000; Fettke & vom Brocke, 2013; Frank, et al., 2007; Hars, 1994; Kruse, 1996)
- the possibility to systematize and transfer knowledge (Delfmann, 2006)
- the reduction of risk (Fettke & vom Brocke, 2013; Hars, 1994; Schütte, 1998).

To reach these goals, the following aspects have to be taken into consideration:

- The reference model has to be adapted to the specific context and requirements (Fettke & Loos, 2003b; Fettke & Loos, 2004c; Scheer & Nüttgens, 2000).
- The end user must be involved in the development and specification (Frank, et al., 2007; Höhnel, et al., 2007).
- The context, the principles, the model itself, the changes and the application of the reference model must be documented (Braun, et al., 2007; Höhnel, et al., 2007; Thomas, 2006a).
- The quality must be ascertained (Fettke & Loos, 2003a; Scheer, 1999; Schütte, 1998).
- The application of the reference model should be supported by adequate tools (Höhnel, et al., 2007).
- The reference model to be applied must be thoroughly assessed and chosen adequately for the intended purpose (Höhnel, et al., 2007).

The research aim of this thesis is to develop a reference model providing the necessary information about a standardized procedure and its significant aspects for aligning non-medical support service applications in hospitals so that relevant KPIs for systematic controlling and optimization can be generated and configured as a decision basis for managers (cf. subsection 1.3.1). Based on DIN (2000), Frank (2007a), Frank et al. (2007), Fettke and Loos (2003b), Fettke and Loos (2006), Fettke and Loos (2007), Scheer and Nüttgens (2000), Seubert (1997), Winter et al. (n.d.) and Winter and Schelp (2006), the understanding of a reference model in this thesis is a generic, idealized conceptual framework that formalizes recommended (best) practices for the domain of non-medical support service applications in hospitals, with the goal to give adequate orientation and to encourage the understanding and dialogue between different stakeholders in this context.

#### 2.6.2.3 Procedure Models

A *procedure* is a collection of activities, rules that govern the order of events in those activities, and rules that identify the responsibilities of people involved, all of which belong together for the sake of realizing a specific commitment among the stakeholders in the context of a business process. (Joosten, 2000, p. 292)

Procedure models are thus models showing the sequences or groups of activities in order to proceed effectively in terms of time and content within an (ICT) project or task (Allweyer, 2012; Breitner, n.d.; Delfmann, 2006; Seibt, 2001). A procedure model is structured in plannable and – with the means of measurable milestones – controllable phases or steps defined by several specific activities to be executed by specified responsible people in order to reach (partial) outputs (Allweyer, 2012; Seibt, 2001). Activities in procedure models can be conducted sequentially or in parallel; phases, steps or activities can be iterative if necessary (Seibt, 2001). According to Allweyer (2012) in Business and Management and Information Systems (Research), procedure models are typically applied in the development and construction of products, software development or business process optimization. However, Allweyer (2012) emphasizes that every procedure model has to be adapted to the respective context. Seibt (2001) points out that particularly in IS procedure models, the implementation phase should be shown in detail not only focusing on technical aspects but considering the socio-technical human-machine-relationship.

According to Breitner (n.d.) procedure models are often classified as reference models, e. g. PRINCE2 (n.d.) or V-Modell (2006) for the development of information and application systems, the Information Technology Infrastructure Library ITIL for ICT service management (Ebel, 2015) or the EFQM-model for Quality Management (EFQM, n.d.). The general goals of procedure models are the systematic planning, controlling and monitoring of projects (in particular for the development of information and application systems as well as software and business process re-engineering) (Allweyer, 2012; Breitner, n.d.; Seibt, 2001).

The empirical analysis of the second iteration of the "Theorising" phase (cf. subsection 4.1.2.7) and the first iteration of the "Building" phase (cf. subsection 4.2.2) led to the conclusion that a procedure model is a suitable model type to reach the research aim (cf. subsection 1.3.1). In this thesis, a procedure is understood, based on Joosten (2000, p. 292), as [...] "a collection of activities, rules that govern the order of events in those activities, and rules that identify the responsibilities of people involved, all of which belong together for the sake of realizing a specific commitment among the stakeholders in the context of a business process" and a procedure model as model, structured in plannable phases or steps, showing the sequences or groups of activities which can be conducted sequentially or in parallel and/or iteratively, considering the socio-technical aspects of the context according to Allweyer (2012), Breitner (n.d.), Delfmann (2006) and Seibt (2001).

#### 2.6.2.4 Process Models

Process models enable different specific views, aspects, concepts or activities of processes with the goal to

- increase transparency and manageability of process steps and/or
- control an institution and/or
- document process knowledge and/or
- ensure quality and/or
- analyse and increase effectiveness and efficiency and/or
- help to enable process simulations and/or
- develop or choose software and/or

enable (semi-)automatize process execution

(Becker, et al., 2000; Becker, et al., 2012; EABPM, 2014; Kruse & Scheer, 1992; Prilla, 2010; Rosemann, 1996; Scheer & Nüttgens, 2000; Scheer, 2002).

A process model can have several (connected) sub-models and or sub-procedures (Binner, 2004; Figl, et al., 2013; Prilla, 2010) and can be industry-specific (e. g. Supply Chain Operations Reference Model SCOR-Model) or function-specific (e. g. ICT-specific: IT Infrastructure Library ITIL, Control Objectives for Information and Related Technology COBIT) (Zeibig, 2011). Process models can be developed in different granularity, on different levels, for different hierarchies and/or various perspectives, depending on the specific goal (Scheer, 2002). In terms of levels, process models can be on a generic or on an execution oriented process level, while the latter again can be differentiated between the main process level, the business process level, the activities level or the work step level (Becker, et al., 2012). In terms of hierarchies, process models can be for top management, process owners, operational executors or any other hierarchical level (EABPM, 2014). Process models can be developed bottom-up and/or top-down on the basis of document analyses, interviews, workshops, observations, surveys, route cards, virtual conferences or by a mixture of those methods applied with experts, managers, operational employees and/or other process stakeholders (EABPM, 2014; Keller & Teufel, 1997; Prilla, 2010).

Process model languages are supposed to support the communication about processes between (non-technical) stakeholders and can be made out of (standardized) symbols which can show flows, events, decisions, junctions and relationships between the symbols and the outer context (EABPM, 2014; Fettke & Loos, 2012). Examples of specific process modelling languages are the Business Process Modelling Notation (BPMN), Flow chars, Event-driven Process Chain (EPC), Unified Modelling Language (UML), Integrated Definition Language (IDEF), Value Stream Mapping, Role Activity Diagram (RAD), Value Chain, Supplier/Input/Process/Output/Customer (SIPOC) systems diagrams, Yet Another Workflow Language (YAWL), XML Process Definition Language (XPDL), Petri nets, Process Interchange Format (PIF), Semantic Object Model (SOM) (Bork & Sinz, n.d.; DIN, 2000; EABPM, 2014; Letsholo, et al., 2014; Marx Gomez, n.d.; Prilla, 2010; Wahler, 2009) (cf. subsection 2.6.3).

#### 2.6.2.5 Information Models

Information models can be seen as classical artefacts within Information Systems Research and/or as mediators between business and information technology, focusing on the understanding of information structures and analysis, design, implementation and deployment of information systems (Delfmann, 2006; Fettke & Loos, 2003b; Fettke & Loos, 2003a; Fettke & Loos, 2004b; Thomas, 2006a; Schütte, 1998; vom Brocke, 2003). According to Delfmann (2006) and Schwegmann (1999), information models are a necessary tool for designing effective and efficient information and application systems. Information models can be developed based on different methods, e. g. observations, meta analysis of publications, Delphi method, statistics (Haux, et al., 1998) and different notations, informal, semi-formal or natural languages (Fettke & Loos, 2003c). The goals of information models can be manifold, e. g. the

- documentation of the current or a future setup of information system(s)
- decision support for the acquisition of software (licences)
- enabling of the engineering of organisation and application systems
- support to design efficient data handling and communication

(Becker, et al., 2002; Delfmann, 2006; Haas & Röhrig, 2009; Schütte, 1998)

#### 2.6.2.6 Data Models

Data models

- are constructs of data systems which are themselves part of information systems.
- deal with logic aspects of databases and concepts, methods, techniques and tools for the database design
- describe data objects and their relationships
- can deal with the physical data storage (internal scheme) or the user perspective (external scheme)
- can be semantic or conceptual
- can have different perspectives: process-orientation, object-orientation

(Haux, et al., 1998; Maier, 1996; Speck, 2001)

In Business and Management (Research) and Information Systems (Research) data models are applied

- as a basis for the development of applications, the design of databases, the selection and/or application of standard software, the integration and management of information systems, standardization or the usage of application systems in the departments
- for a complete and redundancy-free documentation of information, messages and data in organisations as well as the relationships between object types within the information system and the interlinks
- for staff training and augmenting staff acceptance
- for the automatic generation of database structures
- to reduce maintenance efforts
- to ensure stability, implementability, data integrity, data security, data quality, data consistency, data currency and data protection
- for the formalization of the use of data
- for the definition of a data management, information systems and ICT infrastructure strategy
- for the requirements description and the management of software/data storage/data processing/information exchange
- for the support of communication between departments
- to assure the right data at the right time for the right purpose/user
- to increase productivity of application systems and efficiency in accessing data
- for the complex linking of data and data integration across all areas
- to prevent data chaos

(Becker & Pfeiffer, 2007; Hars, 1994; Haux, et al., 1998; Haux, et al., 2010; Maier, 1996; Speck, 2001).

The following notations are suggested for data modelling: Entity Relationship Modelling Notation (ERMN) (e. g. Chen, ARIS, CIMOSA), Unified Modelling Language (UML), Petri nets, Integrated Definition Language (IDEF), Information Engineering, Object Role Modelling (ORM) (EABPM, 2014; Hahne, 2013; Hars, 1994; Haux, et al., 1998; Haux, et al., 2010; Letsholo, et al., 2014; Maier, 1996; Speck, 2001) (cf. subsection 2.6.3).

#### 2.6.2.7 Enterprise Models

Enterprise models are defined as abstractions of enterprises, ideally combining several aspects like functional, technical, organisational, data and process models, showing the operations, financial and information processes including sequential and logical aspects in a holistic way, using a modelling language appropriate

for the respective context (Frank, 2014; Frank, n.d.b; Haux, et al., 1998; Haux, et al., 2010; Kruse, 1996; Noran, 2007). A well-known example of an enterprise modelling framework is the Zachman framework for information systems architectures (Zachmann, 1987). Enterprise models have the goal to

- support communication and common understanding
- structure, disseminate, promote and reuse existing knowledge
- reach optimally aligned software application
- support the operation and management of businesses
- enable the configuration, implementation and management of the ICT infrastructure
- analyse the business, to detect weaknesses and to reveal potential for optimization

(Frank, 2014; Noran, 2007; Noran, 2004).

## 2.6.3 Modelling Languages / Notations

To be able to create the desired models in an appropriate manner, different modelling languages or notations can be used. A modelling language or notation defines the

- syntax (how something is symbolized/represented) and
- semantics (rules about how to apply/interpret the symbols/representation and how they can be put in relation to each other)

of a model with the means of text or graphical elements (Becker, et al., 2012; DIN, 2000; EABPM, 2014; Fettke & Loos, 2004c; Prilla, 2010; Volz, 2011). Symbols and rules can be set up informally or can be officially standardized. The advantage of a standardized notation is, according to the European Association of Business Process Management EABPM (2014), DIN (2000) and vom Brocke (2003), the common understanding and thus an easier communication and the facilitated design, analysis and measuring as well as reuse and sharing thanks to consistency. As the modelling language sets the framework of the expressiveness of a model, it is important to choose the appropriate modelling language depending on the context and needs (Hars, 1994; Speck, 2001; Wand, et al., 1995).

Modelling languages can be classified either by the combination of the formality of the modelling and by the representation according to Bartsch (2010) as illustrated in Table 4 or, according to Hars (1994), by distinguishing between the logic, the graph-based or the procedural approach (which however do not exclude each other):

- the logic approach is specifically suited to a strong need for formalization
- the procedural approach mainly offers the possibility of a high degree of expressiveness
- the graph-based approach is object-centred, offers a high degree of comprehensibility, decomposability and changeability

Table 4: Classification of modelling notations according to Bartsch (2010, p. 85-86)

		Illustration				
		text-based	graph-based			
	informal	e.g. natural language	e.g. drawing			
Modelling	semi-formal	e. g. XML, XPDL, WS-BPEL	e. g. EPC, UML, BPMN, ERMN			
	formal	e. g. Z <sup>00</sup>	e. g. petri nets			

In the context of Business and Management (Research) and Information Systems (Research), models are often graph-based models, because they are generally easily understandable and interpretable and thus

suited as a basis for a common understanding between stakeholders of different disciplines (Fettke & Loos, 2003c; Frank, et al., 2014; Grochla, 1974; Hars, 1994; Prilla, 2010; Strecker & Fettke, 2014).

Table 5 gives an overview of frequently used modelling language /notations within Business and Management (Research) and Information Systems (Research).

Name of modelling language	Description	Sources
Business Process Modelling Notation (BPMN)	Symbol-based, standardized notation to illustrate (business/working) processes/sequences	(Allweyer, 2010; BPM Offensive Berlin, 2011; Freund & Rücker, 2017)
Entity Relationship Diagram / (modified) Chen notation (ERD or ERMN)	Notation to show relationship between entities, mainly using - rectangular boxes for entities - diamond-shaped boxes for relationships - lines (single for optional and double for mandatory relationships) - cardinality indications (one-to-one, one-to-many, many- to-many)	(Academic dictionaries and encyclopedias, n.d.; Chen, 1976; Chen, 1981; Chen, 1991; Chen, 2002; Purchase, et al., 2004; Song, et al., 1995)
Event-driven process chains (EPC)	Notation for the illustration of temporal and logical dependencies of business process activities mainly using - events - function - connectors (logical AND ∧, logical exclusive OR XOR and logical OR ∨); are reduced illustrations of petri-nets	(DIN, 2000; EABPM, 2014; Mendling, et al., 2007; Recker, et al., 2007; Rosemann, 1996; Wahler, 2009)
Flow chart / Workflow	Very simple, graph-based, non-standardized possibility to draft processes	(EABPM, 2014)
Unified Modelling Language (UML)	Notation for structuring (software and/or information) systems, particularly for defining requirements with the help of different standardized diagrams (activity, collaboration, sequence, status diagrams), mainly using control and data-flow edges to illustrate actions, control nodes like decision, merge, fork or join for parallel or alternative splits and joins of process flows	(Brücher & Endl, 2002; DIN, 2000; EABPM, 2014; Letsholo, et al., 2014; vom Brocke, 2003; Wahler, 2009)
System diagram /System flow charts	Strategic view on relationships within service provision processes by the means of feedback loops and possibilities of simulations	(EABPM, 2014)

Table 5: Graph-based modelling languages/notations

In this thesis, for the metamodel the Modified Entity Relationship Model notation (Modified Chen-Notation) based on Academic dictionaries and encyclopedias (n.d.), Chen (1976), Chen (1981), Chen (1991) and Chen (2002) and for the procedure reference model, the Business Process Management Notation (BPMN 2.0, according to Allweyer (2010), BPM Offensive Berlin (2011) and Freund und Rücker (2017) were chosen (justification cf. subsection 3.2.6.2).

# 2.6.4 Concluding Remarks about Conceptual Models in the Healthcare Context

For the non-medical context in hospitals, Business and Management (Research) and Information Systems (Research) are essential which is why the aspects described above also apply for models in hospitals (Juhrisch, et al., n.d.; Gadatsch, 2013; Haux, et al., 2010; Winter, et al., 2005). In the medical context,

variations of clinical processes, clinical pathways and clinical practice guidelines have been applied with the goal to improve medical care, e. g. Bögel et al. (2011), Burwitz et al. (2013), Juhrisch et al. (Juhrisch, et al., n.d.), Richter (2008), Schlieter (2012), Schuld et al. (2011), Thun (2009b), which is however not the focus of this thesis (cf. section 1.5).

The subject of the act of modelling and the evaluation of models is discussed in subsection 3.2.6.

In this thesis, the research subject is a procedure reference model with an inherent metamodel, constructed by graph-based, standardized modelling notations, explicitly following Frank (2007a, pp. 119-120) by "neglecting technical aspects that are related to the implementation of corresponding software systems."

# 3 Research Methodology

A research methodology is an appropriate combination of processes, methods and tools to inquire into specific situations and to obtain answers in a research domain (Easterby-Smith, et al., 2012; Hevner & Chatterjee, 2010; Nunamaker, et al., 1991; Vaishnavi & Kuechler, 2008). This chapter will explain the research methodology of this thesis with the scientific position / philosophical grounding, the methodological position, the derivation of the research design and the applied quality criteria framework considerations as illustrated in Figure 16.

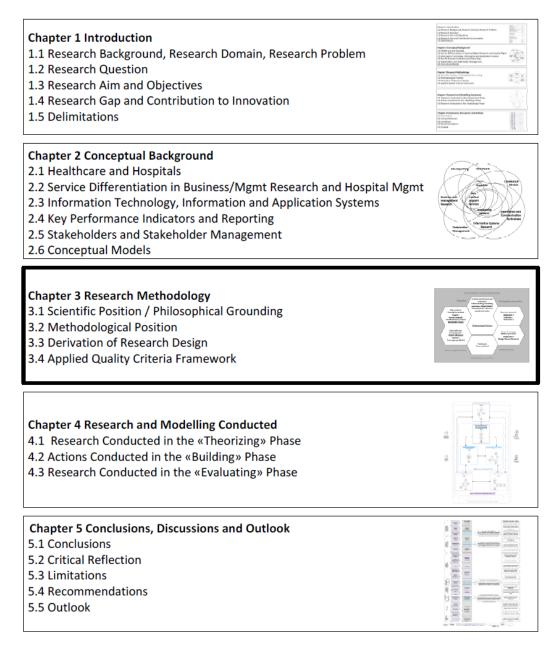


Figure 16: Context of chapter 3 within the whole thesis

## 3.1 Scientific Position / Philosophical Grounding

In this section, the scientific position and philosophical grounding including the basic belief, ontology, epistemology, concept of truth and axiology are explained.

#### 3.1.1 Basic Belief

Research is done with scientific positions or philosophical assumptions. By not aligning itself with any philosophical stance, one of the most unfundamentalist scientific positions is pragmatism (Bogusz, 2013; Creswell, 2014; Greene & Hall, 2010; Wilson, 2014). Pragmatism offers a philosophical and methodological middle position for applied research, allowing or even asking for mixed methods application, combining methods in such a way that they achieve their purpose (Clark & Creshwell, 2008; Creswell, 2014; Greene, 2007; Greene & Hall, 2010; Maxcy, 2003; Morgan, 2007; Teddlie & Tashakkori, 2003; Wilson, 2014). According to Greene (2007, p. 83), pragmatism puts action over philosophizing and views knowledge "as being both constructed and based on the reality of the world we experience and live in." In pragmatism, truth is seen to be tentative and changeable over time, as something that has a situational and current relevance and a utility (Clark & Creshwell, 2008; Creswell, 2014; Greene, 2007; James, 2006). For pragmatic researchers, the focus is therefore more on the research problem and research question than on the methods; in pragmatism, methods, techniques and procedures can be chosen freely, however in an appropriate combination and a useful manner (Creswell, 2014; Hevner, 2007b; Wilson, 2014).

The underpinning basic belief of this thesis is pragmatism based on Bogusz (2013), Clark and Creshwell (2008), Creswell (2014), Greene (2007), Greene and Hall (2010), Hevner (2007b), James (2006), Maxcy (2003), Morgan (2007), Teddlie and Tashakkori (2003) and Wilson (2014).

#### 3.1.2 Ontology

Ontology is concerned with the question of what is real and what is not, so the researcher's assumption of reality or the real world (Easterby-Smith, et al., 2012; Saunders, et al., 2016). According to Saunders et al. (2009), Vaishnavi and Kuechler (2008) and Wilson (2014), the philosophy of pragmatism asks for a multiple (objective and subjective) view, socio-technically enabled, dependent on the context-specific answers needed. Vaishnavi and Kuechler (2008) add, that in Design Science Research, ontological viewpoints might change throughout the development.

In this thesis, an ontologically open position with a multiple view according to Saunders et al. (2009), Vaishnavi and Kuechler (2008) and Wilson (2014) is taken.

#### 3.1.3 Epistemology

Epistemology deals with the question of what the nature of acceptable knowledge is, what it depends on and how it is acquired (Easterby-Smith, et al., 2012; Saunders, et al., 2016). Generating a conceptual model includes different epistemological positions: according to Becker and Pfeiffer (2007), there are antirealistic epistemological aspects in the social process of gathering data amongst stakeholders and realistic aspects when transferring the information in alternative modelled forms. Purao (2002) acknowledges both reflective

and hermeneutic aspects in the modelling process. Vaishnavi and Kuechler (2008, p. 17) circumscribe the epistemology of Design as "Knowing through making: objectively constrained construction within a context[;] Iterative circumscription reveals meaning", pointing out – as in the ontological context – that the epistemological viewpoints in the Design Science Research approach can shift during the process of research.

As the goal of this thesis is to develop a conceptual model, it follows the epistemological pluralism, suggested in Design Science Research literature (Becker & Pfeiffer, 2007; Purao, 2002; Vaishnavi & Kuechler, 2008).

## 3.1.4 Concept of Truth

The concept of truth is concerned with the question what true cognition is (Habermas, 2008).

Following the pragmatic philosophy, the consensus theory according to Habermas (2008) is followed, according to which a statement can only be true for a set of individuals, if it is rationally accepted as true by the group.

## 3.1.5 Axiology

Axiology deals with the question of what the value and the role of the researcher's value perception in the research is (Saunders, et al., 2009; Wilson, 2014). Vaishnavi and Kuechler (2008, p. 18) point out that the design science researcher "values creative manipulation and control of the environment in addition to (if not over) more traditional research values such as the pursuit of truth or understanding" which leads to a higher need for tolerance of ambiguity firstly because a designed artefact might not be commonly understood and still be declared a success by a certain community and secondly because the perception – as much as the ontological one – might change throughout the research process.

Following the philosophical grounding of pragmatism, in this thesis an axiologically open position according to Vaishnavi and Kuechler (2008) is adopted.

## 3.2 Methodological Position

In the following subsections, the methodological position of the thesis is explained along the framework of Wilson (2014, p. 117), including research approach, research strategy, research time frame, methods of data collection and data analysis and, due to the context, adding the aspect of artefact construction. The context is illustrated in Figure 17.

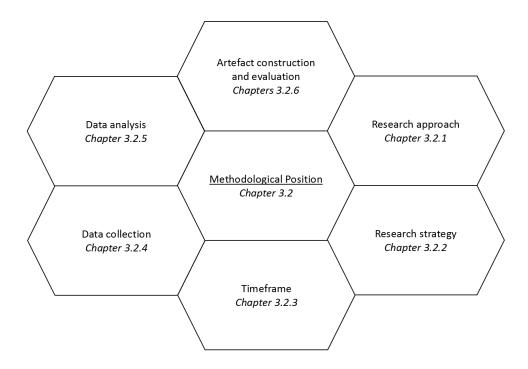


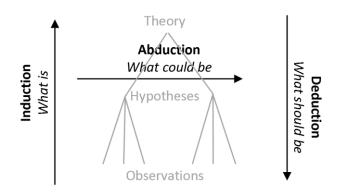
Figure 17: Illustration of methodological position based on Wilson (2014, p. 117)

## 3.2.1 Research Approaches

Based on Dresch et al. (2015), Mayer (2013) and Saunders et al. (2009), the following approaches can be distinguished:

- induction: asking the question "What is?", starting with observations and generating theory via hypotheses moving from the general to the specific
- deduction: starting with theory and leading via hypotheses to observations, moving from the specific to the general by asking the question "What should be?"
- abduction: asking the question "What could be?" and interacting between the specific and the general (Bryman & Bell, 2015; Habermas, 2008; Richter, 1995).

Figure 18 illustrates the three different research approaches induction, abduction and deduction while Table 6 specifies the differences between the three approaches.



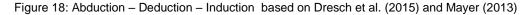


Table 6: The differences between Deduction, Induction and Abduction based on Saunders et al. (2009, p. 145) and Morgan (2007, p. 71)

	Deduction	Induction	Abduction
Logic of inference	When the premises are true, the conclusion must also be true	Known premises are used to generate untested conclusions	Known premises are used to generate testable conclusions
GeneralisingFrom the general to the specificFrom the specific to the general		From the specific to the general	From the interactions between the specific and the general
Use of data collection	To evaluate propositions or hypotheses related to an existing theory	To explore a phenomenon, identify themes and patterns and create a conceptual framework	To explore a phenomenon, identify themes and patterns, locate these in a conceptual framework and test this through subsequent data collection and so forth
		Theory generation and building	Theory generation or modification; incorporating existing theory where appropriate, to build new theory or modify existing theory
Relationship to research process	Objectivity	Subjectivity	Intersubjectivity
Inference from data	Generality	Context	Transferability

In this thesis, abductive, deductive and inductive approaches according to Bryman and Bell (2015), Dresch et al. (2015), Habermas (2008), Mayer (2013), Morgan (2007), Richter (1995) and Saunders et al. (2009) were applied in different stages as shown in Figure 19.

## 3.2.2 Research Strategy

Defining the research strategy depends on the scientific position (cf. subsection 3.1.3).

In this thesis, following an epistemological pluralism, a method pluralistic research approach applying multiple methods according to Dresch et al. (2015a), Frank (2006), Gregor and Jones (2007), Hevner and Chatterjee (2010), Huysmans and Verelst (2012), Kuechler et al. (2008), Niehaves (n.d.), Österle et al. (2010), Picot (2010) was chosen.

Based on this thesis' context, this subsection summarises the research strategies of empiricism within Business and Management Research as well as those in Design Science Research and discusses different possibilities of mixing and combining strategies.

## 3.2.2.1 Empiricism

Empiricism is defined as knowledge of people based on experiences through observation and experiments and thus a posteriori (Duignan, et al., n.d.; Easterby-Smith, et al., 2012; Merriam-Webster, n.d.). In Business and Management Research as one of the disciplines of social research, qualitative and quantitative empirical research methods are commonly applied for both data gathering and data analysis. Table 7 shows the ideal-

typical comparison between the qualitative and quantitative paradigm based on Grbich (2007) and Lamnek (1995).

Table 7: Ideal-typical comparison between the qualitative and quantitative paradigm (based on Grbich, 2007 and Lamnek, 1995)

Basic/quantitative research	Applied/qualitative research
deductive theory testing	inductive theory developing
explaining differences	understanding similarities
objectivity (distance, neutrality)	subjectivity (identification)
closed/standardizes methods	open/non-standardized methods
researcher control process/pre-determination of researcher	power with <b>participants</b> as subject experts / relevance system of those concerned
survey and experimental research, <b>pre-specified</b> hypotheses dictate questions and approach	interviews, exploratory and <b>open-ended</b> questions, data in narrative form
static/measurable reality	dynamic-procedural/reality as shifting feast
particularistic/analytical/abstracting	holistic/concretizing
random sampling	theoretical sampling
high measuring level, reductive data analysis	low measuring level, explicative data analysis
conclusion logically drawn from certain premises (mostly rule based) viewed as proven, valid or true; linearity ( <b>cause - effect</b> )	using a research question and <b>moving from</b> <b>instances</b> gained in the data collection to some form of conclusion, often via comparison with existing concepts or theory
precision through statistical approaches	interpretative analysis through thematic approaches
identification of numbers and clarification of relationships between variables	development of <b>explanatory concepts and</b> <b>models</b> , dealing with meanings, descriptions, values and characteristics of people and things
generalisation and predictability sought	widespread generalisation avoided, typification
researcher as independent observer and diagnostician of social relations	researcher as factual and virtual participant, advocate, scout
theory of convergence and correspondence about truth	theory of <b>consensus and discourse</b>

In this thesis, following a method pluralistic research approach (cf. subsection 3.2.2), both qualitative and quantitative empirical research strategies are applied, however with a strong focus on the qualitative approach.

## 3.2.2.2 Design Science Research (DSR) Methods

The background of Design Science Research and its application throughout this thesis are discussed in subsection 2.3.5.2.

In terms of methods, various possible empirical and non-empirical building and evaluation techniques are mentioned within DSR literature as can be seen in Table 8.

	Methods proposed	Sources
	Action Research	(Baskerville, et al., 2009; Bilandzic & Venable, 2011; Braun, et al., 2004; Dresch, et al., 2015; Frank, 1997; Galliers, 1992; Järvinen, 2005; Nunamaker, et al., 1991; Österle, et al., 2010; Sein, et al., 2011; Siau & Rossi, 1998; Wieringa & Morah, 2012; Wilde & Hess, 2006)
hniques	Case studies (Classic / Collective / Common / Exploratory / Explanatory / Instrumental / Intrinsic / Multiple / Observational case studies) Content / Document Analysis	(Braun, et al., 2004; Dresch, et al., 2015; Galliers, 1992; Hevner, et al., 2004; Huysmans & Verelst, 2012; Roworth-Stokes, 2006; Siau & Rossi, 1998; Teegavarapu & Summers, 2008; Wieringa, 2014; Wilde & Hess, 2007) (Braun, et al., 2004; Lehner, 2001; Wilde & Hess,
ation te	Ethnography	(Braun, et al., 2004; Lenner, 2007, Wilde & Hess, 2007) (Braun, et al., 2004; Hevner & Chatterjee, 2010; Wilde & Hess, 2007)
Empirical building and evaluation techniques	Experiments (Controlled / Field / Laboratory / Simulation / Single case mechanism / Statistical difference-making Experiments) Focus Groups	(Braun, et al., 2004; Frank, 1997; Galliers, 1992; Hevner, et al., 2004; Huysmans & Verelst, 2012; Lehner, 2001; Nunamaker, et al., 1991; Österle, et al., 2010; Siau & Rossi, 1998; Wieringa, 2014; Wilde & Hess, 2006) (Dresch, et al., 2015; Gibson & Arnott, 2007; Hevner & Chatterjee, 2010; Huysmans & Verelst, 2012)
Empirical	Game Role Playing / Operational Gaming Grounded Theory	(Frank, 1997; Galliers, 1992) (Braun, et al., 2004; Wieringa, 2014; Wilde & Hess, 2007)
	Observations	(Dresch, et al., 2015; Gregor & Hevner, 2013; Hevner & Chatterjee, 2010; Hevner, et al., 2004; Lehner, 2001; Siau & Rossi, 1998)
	Surveys / Interviews (Descriptive / Explanatory / Exploratory Survey)	(Braun, et al., 2004; Dresch, et al., 2015; Frank, 1997; Galliers, 1992; Lehner, 2001; Nunamaker, et al., 1991; Österle, et al., 2010; Siau & Rossi, 1998; Wilde & Hess, 2006)
	Method Engineering	(Gericke, 2009; Nunamaker, et al., 1991; Österle, et al., 2010; Ralyté, et al., 2003; Siau & Rossi, 1998; vom Brocke, 2003; Winter & Schelp, 2006)
	Creativity Techniques	(Braun, et al., 2004; Wilde & Hess, 2006)
es	Forecasting	(Braun, et al., 2004; Galliers, 1992; Wilde & Hess, 2006)
Non-empirical building techniques	Modelling (Business Information (Systems) / Conceptual / Enterprise / Functional / Hard / Meta- / Multi-dimensional / Multi- perspective / Object (oriented) / Organisational / Power / Process / Reference / Role / Soft / Term Modelling)	(Becker, et al., 2012; Braun, et al., 2004; Checkland, 1999b; Chen, 1976; DIN, 1996; Delfmann, 2006; Dresch, et al., 2015; Fettke, 2009; Frank, 2014; Gemino & Wand, 2003) (Gericke, 2009; Hahne, 2013; Hars, 1994; Haux, et al., 1998; Juhrisch, et al., n.d.; Keller & Teufel, 1997; Kruse & Scheer, 1992; Lehner, 2001; Mendling, et al., 2007; Müller & Johner, 2009) (Noran, 2007; Nunamaker, et al., 1991; Österle, et al., 2010; Perros, 2009; Pidd, 2003; Prilla, 2010; Rosemann, 1996; Schlagheck, 2000; Scheer & Nüttgens, 2000; Schermann, et al., 2009) (Schütte, 1998; Siau & Rossi, 1998; Speck, 2001; Thomas, 2006b; vom Brocke, 2003; Wilde & Hess, 2006)
	Prototyping	(Anderson, et al., 2012; Baskerville, et al., 2009; Braun, et al., 2004; Dresch, et al., 2015; Hevner & Chatterjee, 2010; Nunamaker, et al., 1991; Österle, et al., 2010; Wieringa, 2014)

Table 8: Examples of building and evaluation methods/techniques proposed within design-oriented research

Table 8: Examples of building and evaluation methods/techniques proposed within design-oriented research - Continued

	Methods proposed	Sources
<u>v</u>	<b>Analysis</b> (Architecture / Dynamic / Optimisation / Paradigmatic / Static Analysis)	(Hevner, et al., 2004; Österle, et al., 2010; Siau & Rossi, 1998)
hnique	Descriptive Evaluation (Informed Argument, Scenarios)	(Hevner, et al., 2004)
aluation) tec	Feature Comparison; Metrics Approach; Contingency Identification, Ontological Evaluation: Approaches Based on Cognitive Psychology	(Siau & Rossi, 1998)
Non-empirical (evaluation) techniques	Statistics (Cluster Analysis / Discriminate Analysis / Factor Analysis / Multiple Regression / Multi-variate Techniques / Non-parametric Methods / Uni-variate Methods)	(Pervan & Klass, 1992)
No	<b>Testing</b> (Functional (Black Box) / Structural (White Box) Testing)	(Hevner, et al., 2004; Wilde & Hess, 2006)

Different cycles and frameworks illustrating the iterative procedure (phases, steps) and corresponding methods and outputs for conducting DSR have been developed as a basis for the artefact research and development process (Baskerville, et al., 2009; Dresch, et al., 2015; Eekels & Roozenburg, 1991; Fettke & Loos, 2012; Gerber, et al., 2018; Gregor & Jones, 2007; Hevner & March, 2003; Hevner & Chatterjee, 2010; Kuechler, et al., 2008; Manson, 2006; March & Smith, 1995; Meyer & Kenneally, 2012; Nunamaker, et al., 1991; Ostrowski, 2012; Ostrowski, et al., 2012; Wieringa, 2014).

For this thesis, the "Design Science Research Cycle for Business and Management Research" by Gerber et al. (2018) illustrated in Figure 19 was chosen as a conceptual basis. The research design and the logic of the scientific discourse will therefore be set up based on the three phases

- Theorising

- Building

- Evaluating

including the potential of iterativeness of the framework (cf. section 3.3 and chapter 4 et seq.).

Reflecting is done in chapter 5 and Dissemination will be possible after the publication of the thesis (cf. subsection 5.1.2.2)

Logical Formalism				Abductio	noit:	Deduc				
Expected Outputs	Documentation of idea or problem Formalized research question Importance of problem + relevance of research showed Statkeholders identified	Understanding of state-of-the-art Research + knowledge Gap identified + explained Documentary Bibliography	Awareness and formalisation of aspects of problem: Understanding of outer environment. Objectives, purpose + requirements identified. Research scope defined. Definition of expected results or side effects	(Tentative) Design indicating the techniques + tools for artefact development + evaluation; Detailed information on the arte- fact's requirements; Identified + formalized proposals of arte- fact(s); Explicitly satisfactory solutions, Possible alternatives	Demonstration of artefact in its functional / feasible state	Performance measures / Effectiveness + efficiency examinated, Evaluated artefact Definite design	Critical appraisal Reflection on quality criteria + ethical aspects Formalized learning Consolidation of learned experiences	Merged results of the research Main decisions made Outlook/Limitations of the research	Generalisation of the artefact + finding for a class of problems	<ul> <li>Scientific and general publications</li> <li>Conference appearances</li> <li>Scientific discourses</li> </ul>
Proposed Methods / Techniques	Exploring, Experience, Discussions with stakeholders, Creativity methods	Systematic literature review, Documentation	Data collection and data analysis with suitable qualitative, quantitative, mixed or other appropriate methods (e. g. Case/Field studies, Action Research, Expert interviews, Focus Groups, Surveys, Statistics)	Experience, Creativity, Problem solving methods, Heuristics, Principles of form and function, Collaboration with practitioners, Using logic	Modelling principles, Designing, Creativity, Collaboration with practitioners, Synthesis, Experience, Heuristics, Problem solving methods	Evaluation with suitable qualitative, quantitative, mixed or other appropriate methods (e. g. Case/Field studies, Action Research, Expert interviews, Focus Groups, Surveys, Statistics, Experiments, Dynamic analysis, Testing, Simulation, Optimisation)	Reflecting, Synthesising, Reporting, Discussing	Synthesising. Derivation, Explanation, Reporting, Discussing. Using logic, Informed argument	Synthesising, Explanation, Using logic	Publishing, Presenting, Discussing, Debating
te Process Steps	Identification of problem	Literature review / search for existing theories or solutions	Awareness / understanding of the problem	Identification and proposition of artefacts to solve (a) specific problem(s)	Design and (re)development of artefact(s)	Evaluation of artefact(s)	Clarification of learning achieved	Conclusion	Generalisation for a class of problems	Communications of results
Phases Knowledge Flow		SuisirorshT		Supp	ייינו (אַרָּבָּבָּרָ אַרָּאַרָּאַרָיָאַרָּאַרָאַרָאָרָאַרָאָרָאָרָאָרָאָרָאָרָאָרָ	Suñoulov3	·  	Suji2əlfəX		gnituniməzzia
	Figure 19: Design Science Research Cycle for Business and Management Research (Gerber, et al., 2018, p.									

#### 3.2.2.3 Combining Methods / Applying Method Pluralism

Representatives of social empirical and Business and Management Research have been suggesting the "mixed methods" approach combining qualitative (open-ended) and quantitative (close-ended) data and thus the corresponding research methods throughout a research project (collection, analysis, interpretation, presentation) (Bryman & Bell, 2015; Creswell, 2014; Flick, 2016; Kelle & Erzberger, 2000; Kuckartz, 2014; Morse & Niehaus, 2009; Tashakkori & Teddlie, 2003; Teddlie & Tashakkori, 2010). A general understanding among the above-mentioned authors is that

- every method has advantages and disadvantages and that the choice of the mix should take them into consideration,
- the application of the methods has to be systematic and rigorous and has to respect the corresponding principles and
- there is a point of interaction or interference.

The understanding on how and when to mix the methods and how to call the combinations however differs. Creswell (2014) and Creswell and Plano Clark (2018) differentiate on a basic-level between the

- convergent design (collection and analysis of both quantitative and qualitative data, comparing the results in the end as a way of validation),
- explanatory sequential design (investigation with quantitative methods and explanation with qualitative methods) and
- explanatory sequential design (exploration with qualitative methods as a basis for a quantitative phase)

adding the possibilities of the following advanced combinations:

- intervention design (when adding two or more of the above-mentioned basic designs in a larger framework)
- social justice or transformative design (adding a social justice framework to a combination of the above-mentioned basic designs) and
- multistage evaluation designs (combining different combinations throughout a longitudinal study).

The combination can, according to Creswell (2014) evolve throughout a project and variations of the suggested designs are possible. Morse and Niehaus (2009) distinguish between

- the core, complete component and
- a supplementary, incomplete component.

In a simultaneously mixed design, the complete and the supplementary component are conducted simultaneously while in the sequential mixed design the supplementary component is conducted after the core component. In an emergent design, during or after the core component, another project is added. For Morse and Niehaus (2009), core and supplementary components can both be either qualitative and/or quantitative and can be conducted in the analysis point of interface or the result point of interface. For Flick (2016), the prioritization of one paradigm is not necessary, however he differentiates between the

- combination of qualitative and quantitative data,
- transfer of qualitative data into quantitative data,
- transfer of quantitative data into qualitative data,
- combination of qualitative and quantitative methods and
- combination of qualitative and quantitative results.

Patton (1990, pp. 191-192) enlarges the mixed forms by mentioning different combinations:

- "Experimental Design, Qualitative Data, and Content Analysis" [...]
- "Experimental Design, Qualitative Data, and Statistical Analysis" [...]
- "Naturalistic Inquiry, Qualitative Data, Statistical Analysis" [...]

"Naturalistic Inquiry, Quantitative Data, Statistical Analysis"

In literature, there is no unanimous notation about how to describe mixed methods designs. In this thesis, the mixed methods notation based on Creswell and Clark (2018, pp. 62-63) and listed in Table 9 is used.

Table 9: Mixed methods notation presented by Creswell and Clark (2018, pp. 62-63)

Notation	Explanation
Quan/Qual	Quantitative/Qualitative approaches for data collection, analysis and interpretation are applied
QUAN/QUAL	Upper cases indicate the emphasised/prioritised approach in the design
quan/qual	Lower cases indicate the lesser emphasised/prioritised approach in the design
QUAN + QUAL / QUAL + QUAN	The approaches occur concurrently with the same priority
QUAN + qual / quan + QUAL / QUAL + quant / qual + QUAN	The approaches occur concurrently with different prioritisation
QUAN -> QUAL / QUAL -> QUAN	The approaches occur in a sequence with the same priority
QUAN -> qual / QUAL -> quan / quan -> QUAL / qual -> QUAN	The approaches occur in a sequence with different prioritisation

Within the Design Science Research principles (cf. subsection 3.2.2.2), methodological pluralism and multimethod research include even more dimensions, appropriately combining various (not only empirical) methods within a project approach (Dresch, et al., 2015; Hevner & Chatterjee, 2010; Huysmans & Verelst, 2012; Niehaves, n.d.; Österle & Otto, 2010; Österle, et al., 2010; Picot, 2010). Huysmans and Verelst (2012) expand the idea of "mixed methods" by combining Design Science Research and empiricism in different variations between pacing and point of interface as illustrated in Table 10.

Table 10: Mixed methods combining Design Science Research principles and empiricism based on Huysmans& Verelst, 2012, pp.115-117

Research Design	Pacing	Point of interface	Notation
Concurrent	Design and	Problem identification phase of design	DESIGN +
exploratory	empirical	research component	empirical
Concurrent creative	component	Solution design phase of design	DESIGN +
	concurrently	research component	empirical
Concurrent	executed	Evaluation phase of design research	DESIGN +
evaluative		component	empirical
Sequential	Empirical	Interpretation phase of empirical	empirical ->
exploratory	component	research component	DESIGN
	precedes design		
	component		
Sequential	Design component	Communication phase of design	DESIGN ->
explanatory	precedes empirical	research component	empirical
	component		

The combination of DSR and mixed methods principles are implicitly described by the "intersecting mixed methods with another methodology" approach within the idea of "intersecting core mixed methods designs with other research approaches or frameworks" presented by Creswell and Plano Clark (2018, pp. 102-103) and by the explanation of the "iterative, cyclical approach to research" as well as the "reliance on visual representations [...] and a common notational system" by Teddlie and Tashakkori (2010, pp. 11-15).

Applying a multi-method approach is suggested for different reasons: Bryman and Bell (2015), Creswell (2014), Niehaves (n.d.) and Kuckartz (2014) describe the advantage of enabling the inclusion of different perspectives on a specific phenomenon when applying different methods and thus the potential of a better understanding. Nunamaker et al. (1991), Grbich (2007) and Flick (2016) take the view that throughout the different iterations, different questions, necessities and challenges arise and therefore trigger the need for correspondingly adequate, varying methods. Bryman and Bell (2015), Kuckartz (2014) and Teddlie and Tashakkori (2010) point out that the potential of generalizability, contextualisation, differentiation and understandability of results can be increased when applying mixed methods. Österle and Otto (2010b) explain that, particularly in consortial projects where academic and business partners cooperate, the different expectations and perspectives can predominantly be satisfied, if the corresponding (multiple) methods are applied. Bryman and Bell (2015) and Picot (2010) add the fact that particularly when trying to solve problems in an innovative manner, a (potentially new and thus also innovative) combination of different methods can be supportive.

However, mixing methods of any kind, Becker and Pfeiffer (2007), Biesta and Burbules (2003), Creswell (2014), Flick (2016), Grbich (2007), Kuckartz (2014), Morse and Niehaus (2009) and Teddlie and Tashakkori (2010) point out that not all combinations are suitable for every project or context. They therefore recommend not only a clear and systematic definition, but also an explicit reflection and discussion of the chosen method combination(s) and the respect for the corresponding methodological assumptions so that the application of a method pluralism does not lead to premature and shallow designs and/or results.

Pragmatism (cf. section 3.1) is seen as a well suited world view to be applied in a mixed methods research design (Clark & Creshwell, 2008; Creswell & Plano Clark, 2018; Johnson & Onwuegbuzie, 2004; Maxcy, 2003; Teddlie & Tashakkori, 2003).

In this thesis, based on the scientific position (cf. section 3.1), a method pluralistic research approach was chosen, combining empiricism and Design Science Research approaches according to Huysmans and Verelst (2012).

In the "Theorising" phase, the combination of methods has a sequential exploratory character starting with an empirical component followed by a design component. The empirical component has an explanatory sequential character according to Creswell (2014) and Creswell and Plano Clark (2018), representing the case selection variant based on Creswell and Plano Clark (2018, p 82), investigating with quantitative methods and explaining with qualitative methods, with a predominance of the qualitative approach. The combination is schematically illustrated in Table 11.

Table 11: Schematic illustration of mixed methods design in the "Theorising" phase based on Huysmans & Verelst (2012); Creswell (2014) and Creswell and Plano Clark (2018)

Huysmans & Verelst (2012)			Creswell (2014); Creswell & Plano Clark (2018)		
Sequential exploratory	Empirical component precedes	EMPIRICAL	quan -> QUAL	Investigation with quantitative methods and explanation with qualitative meth- ods, qualitative approach prioritised (case selection variant)	Explanatory sequential
	Design component	DESIGN			

In the "Evaluating" phase, extending the framework of Huysmans and Verelst (2012) a sequential evaluative approach using empirical components to evaluate the design component in two iterations was chosen. The combination is schematically illustrated in Table 12: Schematic illustration of combining methods in the "Evaluating" phase Table 12.

Table 12: Schematic illustration of combining methods in the "Evaluating" phase based on Huysmans & Verelst (2012)

Huys	mans & Verelst (2	2012)		
	Empirical component precedes	EMPIRICAL	QUAL	Design evaluation using qualitative empirical method
Sequential evaluative	Design component precedes	-> DESIGN ->	->	
	Empirical component	EMPIRICAL	QUAL	Design evaluation using qualitative empirical method

The combination of methods led to the following approach, noted according to Creswell and Clark (2018, pp. 62-63) and Huysmans & Verelst (2012):

quan -> QUAL -> DESIGN -> QUAL -> DESIGN -> QUAL

(cf. subsection 5.2.5)

## 3.2.3 Research Timeframe

The research timeframe can, according to Wilson (2014), have an either longitudinal design, covering a long period of time, or a cross-sectional design, taking part at a (single) point in time.

The research for this thesis was conducted at a single point in time and is thus of a cross-sectional nature according to Wilson (2014).

#### 3.2.4 Data Collection Approaches

In the pragmatic paradigm, qualitative, quantitative, mixed or multiple methods design can be applied for data collection in a Business and Management Research context (Saunders, et al., 2009; Wilson, 2014).

In this thesis, the chosen data collection approaches are, based on the above-mentioned research strategy, a mixture of quantitative and qualitative approaches within empirical social research:

- In the "Theorising" phase, a quantitative online survey was contributing to give indications for the following qualitative setup of problem-centred expert interviews.

- In the "Evaluating" phase, qualitative problem-centred expert interviews and qualitative focus group discussions contributed to the validation of the artefact.

The concrete steps carried out in each individual phase are explained in detail in the corresponding (sub)sections in chapter 4 and the specific research design with the mixture of the collection methods is presented in section 3.3.

#### 3.2.5 Data Analysis Approaches

Following the logic of the above-mentioned data collection approaches, the data analysis also has to be conducted in a multi-method research approach.

In this thesis, the chosen empirical data analysis approaches are, based on the above-mentioned research strategy, a mixture of quantitative and qualitative approaches:

- In the "Theorising" phase, a quantitative descriptive analysis was conducted with the collected survey data, followed by qualitative content structuring of the collected data of the expert interviews according to Mayring (2010) including deductive-inductive hybrid coding according to Bernard et al. (2017), Boyatzis (1998) and Flick (2016) as the basis for the "Building" phase.

- In the "Evaluating" phase, both the qualitative problem-centred expert interviews and the qualitative focus group discussions were analysed using qualitative content structuring of the collected data according to Mayring (2010) including deductive-inductive hybrid coding according to Bernard et al. (2017), Boyatzis (1998) and Flick (2016) as a contribution to the validation of the artefact.

The concrete steps carried out in each individual phase will be explained in detail in the corresponding (sub)sections in chapter 4 and the specific research design with the mixture of the analysis methods will be presented in section 3.3.

## 3.2.6 Model Construction and Evaluation

Modelling, in the context of Business and Management (Research) and Information Systems (Research) can be described as the discipline of designing and constructing conceptual models (vom Brocke, 2003) by taking "ill-defined and implicit views of reality and cast them in some form well enough defined to be at least understood and argued over by other people" (Pidd, 2009, p. 15) and transferring mental models to artefacts (Schlagheck, 2000; Wand, et al., 1995). The goal is to have a basis for communication between the different disciplines and also for the efficient design of the organisation and/or the information and communication technology, particularly within the complex context of information systems in order to reach an improved future state (Becker, et al., 2012; Frank, 2014; Wilde & Hess, 2006). The act of modelling is thus conducted by (a) modeller(s) with the aim to fulfil a specific goal (DIN, 2000). Models within this context can be developed either deductively (e. g. based on theoretical reasoning), (empirical-)inductively (e. g. based on observation or best practice cases), abductively or by combining the approaches in different states of the modelling construction (Becker, et al., 2003; Bryman & Bell, 2015; Fettke & Loos, 2004b; Habermas, 2008; Richter, 1995; Scheer, 2002; vom Brocke, 2003).

In this thesis, following the Design Science Research Cycle of Gerber et al. (2018) (cf. Figure 19), the research in the "Theorising" phase as the basis for the modelling process was conducted in a rather abductive approach, asking "What could be?". The modelling itself in the "Building" phase was done in a deductive approach, asking "What should be?". The evaluation of the model in the "Evaluating" phase was conducted in a predominantly inductive approach, asking "What is?"

In Business and Management (Research) there are, according to Pidd (2004) and Pidd (2009), two different modelling concepts: The "hard" mathematical modelling and the "soft" modelling approaches, explicitly considering the fact that business is shaped by humans and operates in a very complex, interlinked, evolving environment.

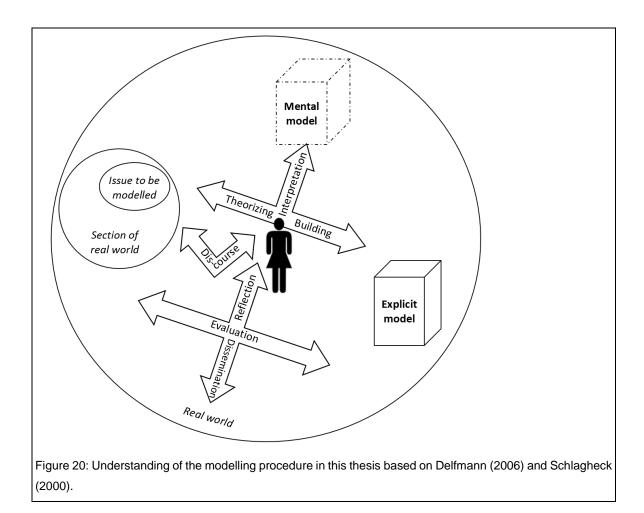
In this thesis, a soft modelling approach according to Pidd (2004) and Pidd (2009) was chosen.

In Information Systems Research, two major streams of modelling concepts can be made out:

- the "illustration-oriented" and
- the "design-oriented" model concepts.

The "illustration-oriented" model concept sees models as objectively perceptible, immaterial, abstract images of reality (Schlagheck, 2000; Thomas, 2006a; vom Brocke, 2003). The "design-oriented" model concept assumes that there is no objective perception of reality and that therefore models are always subjective constructions of modellers for a specific context and/or user at a specific time with the means of (a) modelling language(s) (Braun, et al., 2007; Schlagheck, 2000; Schütte, 1998; Thomas, 2006a; vom Brocke, 2003).

In this thesis, a design-oriented approach according to Braun et al. (2007), Schlagheck (2000), Schütte (1998), Thomas (2006a) and vom Brocke (2003) is used as a basis. Following the design-oriented concept in this thesis, the act of modelling is seen as being (consciously or unconsciously) subjective. The underlying understanding of the modelling procedure of this thesis is illustrated in Figure 20 and can be summarised as: Out of the real-world context, the modeller has to – in a discursive manner – choose an issue to be modelled. After generating a mental model by theorising and interpretation, building (modelling) leads to an explicit model, which has to be reflected with, evaluated by and disseminated to the real world.



## 3.2.6.1 Modelling Methods

The use of the terms "modelling methods" and "modelling techniques" is not unequivocal in literature.

In this thesis, the two terms "modelling methods" and "modelling techniques" are used synonymously.

A modelling method is a framework which specifies the modelling procedure and the use of the modelling language by defining rules in the context of solving modelling problems for one or several model types (DIN, 2000; Prilla, 2010).

Based on Becker et al. (2012) and Prilla (2010), the act of creating conceptual models is declared as complex because of the following necessities and prerequisites:

- the acquisition and explication of, often only in tacit form, available information as well as their systematization and internalization
- the transformation of know-how via a mental model to an external model
- the evaluation and choice of the relevant perspectives and adequate model types and modelling notations
- the theoretical and practical know-how of modelling tools and methods including their conventions
- the alignment of all the involved modelling content (e. g. model architecture, perspectives, objects, attributes, ...)

The complexity of modelling is even higher when adding the aspect of time for modelling dynamic systems behaviour (Grochla, 1974; Kruse & Scheer, 1992).

According to vom Brocke (2003), it is important to consider that throughout the modelling process, the model occurs in different states, which leads to the fact that in different phases different objects, contents or modelling forms are relevant. In this context, Braun et al. (2007) emphasize the importance of saving models in different stages in order to be able to retrieve an earlier modelling version if needed.

According to the Design Science Research Cycle by Gerber et al. (2018) (cf. Figure 19), the modelling takes place in the "Building" phase in the two steps of "Identification and proposition of artefacts to solve (a) specific problem(s)" and "Design and (re)development of artefact(s)".

Following the Design Science Research Cycle by Gerber et al. (2018) throughout this thesis, in the "Building" phase, modelling took place applying

- experience, creativity, principles of form and function and using logic for the step of the identification and proposition of the artefact and

- modelling principles, designing, creativity, collaboration with practitioners and synthesis in the step design and development of the artefact as well as the (re)development of the artefact.

## 3.2.6.2 Modelling Languages

The detailed context of modelling languages is outlined in subsection 2.6.3.

For the choice of the model language of both the metamodel and the procedure reference model, it turned out to be important to consider a notation which can rather easily be understood by a wide range of stakeholder profiles (cf. subsections 4.1.2.7 et seq.). Therefore, a graph-based notation according to Hars (1994), Grochla (1974), Prilla (2010) and Strecker and Fettke (2014) was chosen. In order to ensure not only an easy understanding, but also a wide acceptability, only standardized and commonly accepted notations were considered.

For the metamodel, the – in business and information systems widely accepted – Modified Entity Relationship Model notation (Modified Chen-Notation) based on Academic dictionaries and encyclopedias (n.d.), Chen (1976), Chen (1981), Chen (1991) and Chen (2002) was chosen (details cf. subsection 2.6.3).

For the procedure reference model and its component models, the – in business and information systems also widely established – notation of Business Process Modelling Notation (BPMN 2.0) based on Allweyer (2010), BPMN Offensive Berlin (2011) and Freund and Rücker (2017) was applied (details cf. subsection 2.6.3).

According to DIN (2000), models and particularly reference models can underlie conventions in language (syntax), layout or content (items, integrations), depending on the context and the goal.

In this thesis, no external conventions had to be taken into account.

#### 3.2.6.3 Modelling Tools

Modelling tools support the design and the construction of models (Delfmann, 2006; EABPM, 2014; Mendling, et al., 2007). There are many different modelling tools that can be applied throughout the whole modelling process. Some examples are

- white / pin boards with paper and presentation cards
- physical or digital drawing tools (e. g. Microsoft Visio)
- modelling software like BPMN-tools (e. g. ARIS toolset)
- different combinations of the above-mentioned

(EABPM, 2014; Fettke, 2009). The European Association of Business Process Management EABPM (2014) points out that with whatever tool is applied, the process should be in the focus and not the tool itself and Frank (2014) emphasizes that the tools should support the interdisciplinary understanding and communication between the different stakeholders of different disciplines. The benefits of the application of software modelling tools are, according to Rosemann (1996) and Strecker and Fettke (2014), the potentially higher model quality due to the reduction of syntactical errors and redundancy, the better integrity, the increased modelling productivity and the broader application potential due to the (automatized) tool support. For selecting the appropriate modelling tool(s), Becker et al. (2012) and Fettke (2009) suggest evaluating the

- possibility to set up the desired modelling perspectives, aspects and architectures,
- cost (including licence and maintenance cost),
- usability,
- complexity,
- support for modelling tasks and
- available know-how.

In this thesis, the digital drawing tool Microsoft Visio was chosen for illustrating the models using the integrated features of a standardized application of the modelling languages.

## 3.2.6.4 Modelling Principles

Different guidelines of modelling principles and design recommendations including

- relevance
- economic efficiency
- (formal) correctness
- systematic design
- clarity
- comparability
- construction adequacy
- language adequacy

have been developed with the aim

- to increase the quality of models
- to reduce inconsistencies and redundancies
- to ensure completeness and accuracy and
- to enable common, intersubjective interpretation bases

(Becker, et al., 2012; Frank, 2000a; Frank, 2007a; Rautenstrauch & Schulze, 2003; Rosemann, 1996; Schütte, 1998; Shanks, et al., 2003).

Relevance, economic efficiency and (formal) correctness are defined as mandatory or as primary evaluation aspects by Becker et al. (2000) and Rautenstrauch and Schulze (2003) while DIN (2000) emphasize that construction adequacy and language adequacy are primary evaluation criteria as well.

Below, the different principles are explained individually. It is however important to note that the different guidelines shouldn't be evaluated independently as they are interlinked and can influence or hinder each other (Rautenstrauch & Schulze, 2003; Rosemann, 1996; Schütte, 1998):

#### 3.2.6.4.1 Principle of Relevance

The principle of relevance includes the questions, if the

- estimation of the goal and the purpose of orientation is relevant
- object system or modelled elements are relevant
- relevant aspects from the real world were selected to be modelled
- mapping relationships between the real world and the model are relevant
- proposed solution contributes to a current problem
- proposed solution is applicable, accessible and accepted in practice

and can be validated by using economic performance indicators or the assessment of the achievement of previously set goals (Anderson, et al., 2012; Becker, et al., 2000; Becker, et al., 2012; Benbasat & Zmud, 1999; Martensson & Martensson, 2007; Rautenstrauch & Schulze, 2003; Rosemann, 1996).

#### 3.2.6.4.2 Principle of Economic Efficiency

The model itself can hardly be measured for economic efficiency, therefore indirect aspects have to be assessed instead like the relationship between the cost of the model (development, duration of use, sustainability and flexibility for adaptation without fundamental changes of model) and the benefit (increase in revenue) or reduction of cost by applying the model; measures to reach economic efficiency are re-using (reference) models or parts of them, using standardized tools and transferrable notations (Becker, et al., 2000; Becker, et al., 2012; DIN, 2000; Rautenstrauch & Schulze, 2003; Rosemann, 1996; Schütte, 1998).

#### 3.2.6.4.3 Principle of (Formal) Correctness

The principle of (formal) correctness includes syntactic and semantic correctness, semantic consistency and currency and the horizontal and vertical consistency (Becker, et al., 2012; Becker, et al., 2000; Martensson & Martensson, 2007; Rautenstrauch & Schulze, 2003; Rosemann, 1996):

- Syntactic correctness defines the consistency and completeness according to the requirements
  defined in the metamodel. This implies the existence of a metamodel and, in the "Evaluating" phase,
  the (independent) assessment of the gap between the ideal model and the logical facts and contexts.
- Semantic correctness means that the modelling structure and the behaviour is consistent with the real world (homomorphy).
- Semantic consistency and currency are hard to be validated.
- Horizontal consistency describes the consistency on a described level within a model.

• Vertical consistency means the consistency between described levels.

#### 3.2.6.4.4 Principle of Systematic Design

The principle of systematic design implies that the model architecture and the metamodel encompass different compatible perspectives and/or views so that the inter-model consistency of structural and behavioural views and the possibility to integrate different component models in a model are given, which requires a metamodel which integrates and defines the different model perspectives (Becker, et al., 2000; DIN, 2000; Rautenstrauch & Schulze, 2003; Rosemann, 1996; Schütte, 1998).

#### 3.2.6.4.5 Principle of Clarity

The principle of clarity deals with the understandability, readability and consumability of a model or rather the different levels of the model according to the targeted user group(s) and includes

- subjective clarity (if the model is clear to one model user (type)) and
- intersubjective clarity (if the model is clear to all model users (user types)

(Benbasat & Zmud, 1999; Martensson & Martensson, 2007; Rautenstrauch & Schulze, 2003; Rosemann, 1996; Schütte, 1998)

Clear models are clearly structured, intuitively understood, well readable and consumable and thus show syntactical simplicity (using as few methodical constructs as necessary) or semantic simplicity (depicting only relevant aspects instead of the complete context including special cases) (Becker, et al., 2000; Becker, et al., 2012; DIN, 2000; Martensson & Martensson, 2007; Rautenstrauch & Schulze, 2003; Rosemann, 1996).

Rautenstrauch and Schulze (2003, p. 256; translated by the author) list the following measures in order to reach simplicity:

- "positioning of the model objects in a grid
- drawing of edges in two orthogonal dimensions
- maximal straightforwardness of the edges
- minimal crossing of edges
- graphical highlighting of correspondences
- arrangement of objects in reading direction
- compliance with naming conventions"

### 3.2.6.4.6 Principle of Comparability

The principle of comparability is particularly important if the model development is done with divided responsibilities and in Business and Management Research to reach target actual comparison and to compare enterprise-specific and reference models; it can include the recognizability of identities, the equivalences and compatibilities of models on either the metamodel or the model layer with the goal to transfer contents and requires the explicit definition and compliance with conventions and the consistent use of methods (Becker, et al., 2000; Becker, et al., 2012; DIN, 2000; Rautenstrauch & Schulze, 2003; Rosemann, 1996; Schütte, 1998).

## 3.2.6.4.7 Principle of Construction Adequacy

If there is a clear definition and consensus of the problem, the goal of the model usage, the naming conventions, the content (intention, meaning) and the scope (extension, totality of the items), then the principle of construction adequacy is given (DIN, 2000; Schütte, 1998).

## 3.2.6.4.8 Principle of Language Adequacy

The principle of language adequacy includes

- the adequacy and problem centredness of a language for the description of a specific context or problem (the problem and the modelling goal define the degree of semantic power of the modelling language),
- the correctness of use of syntax (the syntax has to be defined in the metamodel and complied with in the models; a model is correct, if the language of a model complies with the metamodel),
- the degree of formalization and
- the language intelligibility (which depends on the experience of the model user)

(DIN, 2000; Schütte, 1998).

According to Frank (2000a), modelling languages and notations cannot be falsified. However, according to Fettke (2009), Frank (2000a), Frank (2007a), Herrler (2007) and Schalles et al. (n.d.), modelling languages can be assessed by their:

- expressiveness,
- clarity,
- formal specificity,
- consistency,
- degree of intuitive comprehensiveness, learnability and usability,
- support of multi-perspective modelling,
- reputation and
- degree of support by the means of tools.

Becker et al. (2012) point out that a balance between the comprehensibility and formalization has to be found. Particularly to enable the comparison of models, the freedom of interpretation within the notation has to be limited (Becker, et al., 2012).

In this thesis, the above-mentioned modelling principles of relevance, economic efficiency, (formal) correctness, systematic design, clarity, comparability, construction adequacy and language adequacy are used as a basis for both the model construction and the model evaluation.

As outlined in the research objectives (subsection 1.3.2), Design Science Research strives for reaching epistemological and design objectives. In this thesis, the above-mentioned principles of relevance and economic efficiency are assigned to the evaluation of epistemic objectives while the principles of (formal) correctness, systematic design, clarity, comparability, construction adequacy and language adequacy are chosen to evaluate design objectives.

#### 3.2.6.5 Model Evaluation

The definition of "evaluation" varies, depending on the set goals in the specific context. In general, evaluation can be defined as the act of goal-oriented and purposeful determination of value of something with the means of appropriate, up-to-date methods in order to support planning or decision making (Widmer, 2006; Wottawa & Thierau, 2003). Widmer (2006) points out that evaluation should be useful, feasible, correct and exact, even though very often, evaluation has to meet various, sometimes contradictory expectations.

Scientific evaluation distinguishes itself from everyday evaluation by the fact that experts conduct the evaluation in a systematic and objective procedure with specific, precise criteria on different levels of abstraction or itemization within the specific context and/or for a particular research object (Becker, et al., 2003; Becker, et al., n.d.c; Frank, 2000a; Frank, 2000b; Heinrich, 2000; Riege, et al., 2009; Schmidt & Häntschel, 2000; Stockmann, 2006). The goal of scientific evaluation is to document and rate the research subject's value or quantity as well as to have a basis to judge in what degree the outcome is suitable for application in a specific context (Heinrich, 2000; Schmidt & Häntschel, 2000). Becker et al. (n.d.c), Frank (2000a), Heinrich (2000), Stockmann (2006) and Widmer (2006) point out that scientific evaluation can hardly be done one-dimensionally but that several aspects have to be considered, applying the appropriate method and if necessary multiple methods.

As the main outcome of Design Science Research (DSR) are artefacts (cf. subsection 2.3.5.2), their quality is the main subject of evaluation (Becker, et al., n.d.c; Frank, 2000a; Österle, et al., 2010). The importance of evaluation of DSR artefacts seems to be obvious, however, several challenges are faced when evaluating DSR artefacts:

- The evaluation has to comply with scientific standards while operating between science and the realworld (Becker, et al., n.d.c; Frank, 2000a).
- Artefacts are hardly ever provable to be true instead, they have to be evaluated regarding their suitability by experts of the practical and scientific field (Österle, et al., 2010; Frank, n.d.a).
- Even though objectivity of evaluation is a goal in DSR (Becker, et al., n.d.c; Frank, 2000a; Heinrich, 2000), due to the fact that the aim of DSR artefacts is to be useful in a specific context, an evaluation can hardly ever be evaluated in a completely neutral approach and as a consequence, other criteria have to be applied (Frank, 2000a).
- Requirements of artefacts are sometimes competing or opposing each other, e. g. flexibility and integration (Frank, n.d.a).
- Evaluation in a real-world surrounding requires not only a significant amount of time, but also access to adequate experts (Becker, et al., n.d.c).
- The evaluation experts have to fulfil several criteria: they should have the context-specific knowledge, they should be interested to reach a consensus, they should not be persuasive and they should be transparent about their interests while accepting the views of others (Frank, 2000a).
- The choice of the criteria to be evaluated can influence the assessment of utility extensively (Becker, et al., n.d.c; Frank, 2000a).

Particularly within the design-oriented modelling community (cf. subsection 3.2.2.2) where no absolute truth is assumed, a multi-perspective approach of model evaluation is suggested which means that different perspectives have to be included, scrutinized, explained and discussed in correlation with each other in order to reach an assessment according to Becker (2010) and Frank (2007a). As suitable techniques or methods for DSR artefact evaluation, several different approaches can be considered as listed in Table 8. Which

combinations of evaluation methods are appropriate has to be reflected and decided upon by the researcher(s) depending on the specific context, also considering

- the effort-benefit-relationship
- the compatibility with existing, comparable research outcomes and/or
- the preferences of the target group

(Becker, et al., n.d.c; Frank, 2000a; Heinrich, 2000; Frank, n.d.a; Österle, et al., 2010). However, Rosemann and Schütte (1999) and Shanks et al. (2003) point out the necessity of involving the adequate stakeholders no matter what methods or techniques are applied.

In the specific context of models (cf. section 2.6), the goal of an evaluation is to measure and/or demonstrate the performance of a developed model compared to set goals, applying assessable and adequate metrics and suitable analysis techniques (Hevner & Chatterjee, 2010; March & Smith, 1995; Meyer & Kenneally, 2012; Peffers, et al., 2007).

## 3.2.6.5.1 Frameworks for Artefact Evaluation

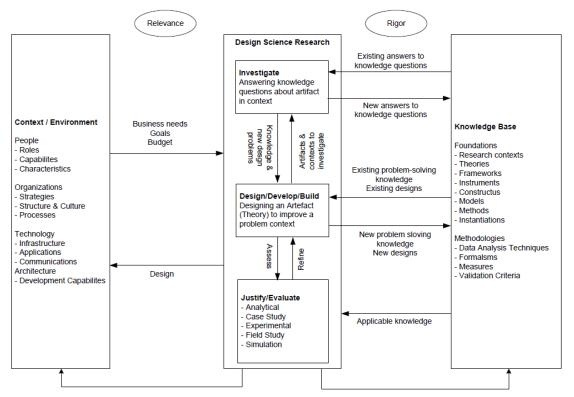
In terms of evaluation criteria of DSR artefacts, the DSR community for a long time predominantly focused on rigour and relevance aspects (Baskerville, 2007; Benbasat & Zmud, 1999; Hevner, 2007a; Hevner, 2007b; Manson, 2006; Venable, 2007; Winter, 2007; Winter, 2008). A consolidated framework of the discussed ideas, showing the connections between

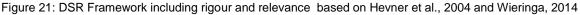
- Design Science Research
- context / environment
- knowledge base

and their interrelations with

- relevance and
- rigour

are illustrated in Figure 21.





Further evaluation aspects were included throughout the development of the discipline. Hevner (2004) added

- utility,
- efficacy and
- viability

as criteria to be assessed. Martensson and Martensson (2007) presented a framework shown in Figure 22.

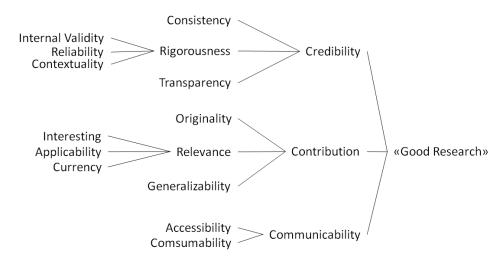


Figure 22: Framework of Research Evaluation according to Martensson and Martensson (2007, p. 1331)

Gerber et al. (2018) consolidate the frameworks – including the guidelines of modelling principles (cf. subsection 3.2.6.4) – and enlarge the evaluation criteria with the evaluation aspects of empirical quality criteria as discussed in section 3.4.

In this thesis, the quality criteria framework by Gerber et al. (2018) was chosen as a basis for the quality assessment of the developed artefacts (as well as the research conducted and the research process of the thesis; details cf. section 3.4).

## 3.2.6.5.2 Frameworks for Reference Model Evaluation

In terms of reference models (being conceptual models, cf. section 2.6), the above described evaluation aspects also apply (Fettke & Loos, 2003a; Frank, 2000a; Frank, 2007a). However, Frank (2007a) points out that the evaluation of reference models is challenging, due to the fact that

- it can be costly if not unaffordable to evaluate the various aspects in different reference-context(s) particularly in a long-term view and
- correlations between the model applications, the subjectivity of the different model users and the economic context of businesses can hardly, if at all, be evaluated.

Frank (2007a) therefore suggests a pragmatic multi-perspective framework for evaluating reference models, including the following evaluation perspectives:

- economic perspective
- deployment perspective
- engineering perspective
- epistemological perspective

The framework for the evaluation of reference models is summarised in Table 13.

Perspec- tive	Focus	Aspect	Criteria to be evaluated		
		Acquisition	Cost of purchasing, licensing and in-house development; Economies of scale		
	ion	Training	Familiarity of own staff with modelling language/terminology; in-house modelling expertise; Availability of training offers; Overall complexity of model		
	Costs / Introduction	Adaptation	Availability of concepts that support adaptation in a safe and convenient way; Availability and cost of tools; Cost of integrating with existing tools/systems		
	1/9	Strategic re-design	Degree of required change / strategic adaptation		
	Cost	Organisational re- design	Degree of required change and organisational adaption		
jc		Integration	Degree of required integration with existing models and business partners; Degree of compatibility of modelling concepts		
Economic	mation and is	Suitability	Degree to which modelling concepts allow for automatic transformation into implementation level documents; Degree of support of the modelling concept for the required types of analysis; if necessary: cost for adapting the model for transformation/analysis		
	Costs / Transformation and analysis	Tools	Availability and cost of tools that feature transformation/analysis functions; Cost of integrating tool with existing software development environment		
		Training/Support	Availability of skills required for performing transformation/analysis tasks; Cost of training and external support		
	/ anc	Conceptual support	Availability of concepts that support adaptation in a safe and convenient way		
	Costs / Maintenanc	Tools	Availability and cost of tools that support model management (versions, users)		
	Ma	Skills	Cost of internal and external skill		

Table 13: Framework for the evaluation of reference models based on Frank (2007a)

Continued

Perspec- tive	Focus	Aspect	Criteria to be evaluated
	s / ctiveness	Software development and maintenance	Degree of improvement of productivity and software quality; Degree of functionality and maturity of available tools; Degree of compatibility with existing abstractions; Skill level of software developers and degree of willingness to use reference model
	Benefits / Efficiency/effectiveness	Business/Management	Amount of increased efficiency of affected business processes; Amount of cost reduction within business processes; Availability of support for specific decision scenarios; Familiarity with model based decision making; Degree of willingness to use model within decision scenarios; Degree of improved customer-orientation
	ç	Dependence from IT- vendors	Number of relevant IT-vendors that support model and number of users; Degree of customization and standardisation; Level of industry commitment
	Benefits / Flexibility/integration	Openness	Degree of compatibility to relevant standards; Degree of possibility of integration with further reference models; Coverage of possible future business models
	Benefits :xibility/inteç	Expressive power	Degree of (ontological) completeness of modelling language
	E E	Relationship to other IT artefacts	Availability of concepts that foster integration/transformation into other relevant representations
	/ owledge	Coordination	Degree of helping to overcome communication barriers within company; Degree of fostering communication with external partners, to improve coordination of business processes and the establishment of inter-organisational coordination
	Benefits / Coordination/knowledge	Knowledge management	Degree of contribution to internal dissemination of relevant knowledge, to cross-organisational exchange of knowledge and towards a unified, enterprise-wide terminology; Degree of supporting the development of relevant skills of employees, incorporation of relevant, external knowledge and the decrease of time to bring new employees and business partners up to date
	Protection of investments	Spreading/Commitmen t	Number of organisations that use the model, number of vendors and service providers that support the model; Degree of standardisation of modelling language and model
	Protec	Technological change	Degree of independence from a particular technology and supporting technologies that can be expected in near future
Deployment Deployment		Understandability	Degree of elaboration of structure for documentation (e. g., with design patterns), comprehensiveness of documentation; Availability of scenarios and examples; Degree of familiarity with modelling language and terminology and intuitive access to graphical representation; Availability of views for different groups of stakeholders
		Appropriateness	Amount of support for purposes relevant for users; Degree of support of technologies that can be expected in near future
		Attitude	Degree of "Not invented here"- syndrome, of reputation of model developers, of resistance towards organisational change and cultural barriers

Table 13: Framework for the evaluation of reference models based on Frank (2007a) - Continued

Continued

Perspec- tive	Focus	Aspect	Criteria to be evaluated
Engineering		Definition	Degree of comprehensiveness of description of intended application domains and purposes
		Explanation	Degree of assessing model elements to requirements, of justification/substantiation of design decisions, of discussed design compromises and resulting drawbacks and of alternative approaches
		Language features	Level of formalization, extensibility, supported conceptual views, integration of views, tool support, concepts to support the adaptation of models and concept to foster model integrity
		Technical model features	Degree of formal correctness/consistency, of model architecture, of use of classes, of generalisation/specialisation and of modularisation/encapsulation
Epistemological		Evaluation of theories	Degree of precision of description of core concepts with respect to corresponding real-world concepts and of underlying assumptions
		Generic principles	Degree of abstraction, originality and judgement
		Critical distance	Degree of subjective nature, underlying decisions and bias through familiarity with modelling language
		Scientific progress	Availability of discussion of long-term goals of research and comparison with alternatives; Degree of elaboration of documentation of model with respect to generic principles and long-term research goals

Table 13: Framework for the evaluation of reference models based on Frank (2007a) - Continued

As the objective of this thesis is to develop a reference model (cf. section 1.3), in this thesis, a combination of the "Framework for the evaluation of reference models" by Frank (2007a) as well as the modelling principles described in subsection 3.2.6.4 were used as a basis for evaluating both the design objectives and the epistemic objectives of the procedure reference model (cf. subsection 1.3.2). Details cf. Appendices 7 - 9.

# 3.2.7 Summary of Methodological Position including Artefact Evaluation Principles

Figure 23 illustrates the summary of the methodological position of this thesis based on Wilson (2014, p. 117). Following the basic belief of pragmatism, the ontologically and axiologically open position, the epistemological pluralism and the consensus theory (cf. section 3.1)

- the research approach was chosen depending on the specific need for the different steps and can be of inductive, deductive as well as abductive nature
- the research strategy follows a method pluralistic combination of empiricism and Design Science Research
- the time horizon is cross sectional
- the applied empirical data collection methods are of quantitative (survey) and qualitative (expert interviews and focus group discussions) nature
- the empirical data analysis includes descriptive analysis for the quantitative part and the classification approach of content structuring within the context analysis approach for the qualitative parts
- the artefact construction is done by using (soft) modelling principles, applying the Modified Entity Relationship Modelling Notation (ERMN) for the metamodel and the Business Process Modelling Notation (BPMN) for the procedure reference model and its component models; for the evaluation, the framework for reference model evaluation is applied

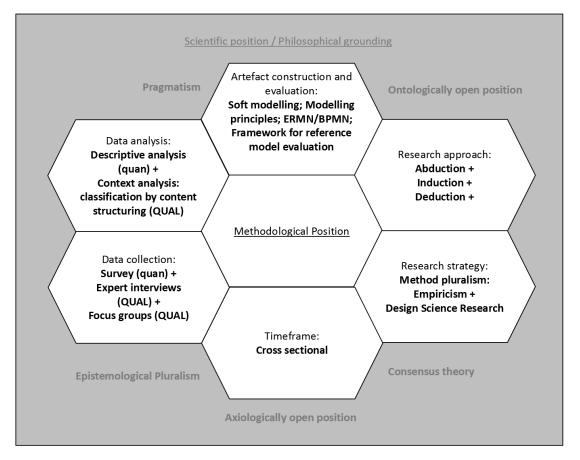


Figure 23: Summary of methodological position aligned with the scientific position / philosophical grounding as described in section 3.1 based on Wilson (2014, p. 117).

Based on the pragmatic philosophical grounding combined with design-oriented research principles (cf. section 3.1 and subsection 3.2.2.2), in terms of evaluation, this thesis follows the approach of argumentative evidence (convincing argumentation, comprehensibility of logical chain, plausibility and transparency of research design and derivation of results) before empirical (statistical) evidence according to Becker (2010).

Overall, the justification of evaluation is guided by the understanding of Becker (2010), Becker et al. (2003), Frank (2000a) and Österle et al. (2010) who argue that the evaluation of DSR artefacts requires power of judgment and awareness and appreciation of the coherent whole:

- Is the research design adequate?
- Do the research method(s), the research goal and the scientific grounding match?
- Is the argumentation convincing and the justification comprehensible?
- Is the approach and the derivation of the outcome transparent?
- Were the adequate experts involved?
- (cf. section 5.2)

## 3.3 Derivation of Research Design

As a basis for this thesis' research design setup, the principles of the Design Science Research Cycle for Business and Management Research and Development Projects by Gerber et al. (2018) presented in

subsection 3.2.2.2 was chosen, adding the "Ten Guidelines for Drawing Procedure Diagrams for Mixed Methods Studies" by Creswell and Plano Clark (2018, p. 64):

- 1. Give a title to the diagram.
- 2. Choose either a horizontal or a vertical layout for the diagram.

3. Draw boxes for the quantitative and qualitative stages of data collection, data analysis, and interpretation of the study results.

4. Use uppercase or lowercase letters to designate the relative priority of the quantitative and qualitative data collection and analysis.

5. Use single-headed arrows to show the flow of procedures in the design.

6. Specify procedures for each stage of quantitative and qualitative data collection and analysis.

7. Specify expected products or outcomes of each procedure in quantitative and qualitative data collection and analysis.

8. Use concise language for describing the procedures and products.

9. Make your diagram simple.

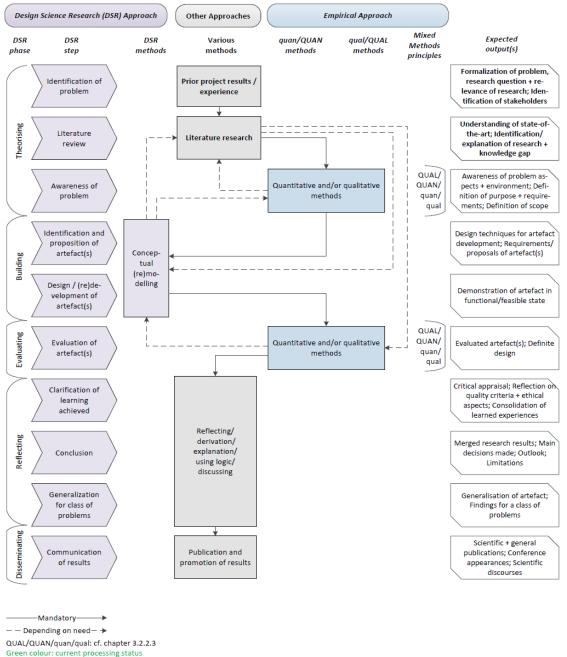
10. Limit your diagram to a single page.

Figure 24 illustrates the overall research design of this thesis.

- The purple elements represent the Design Science Research (DSR) approach,
- the blue elements the empirical mixed methods approach,
- the grey elements other approaches.
- The white elements represent the outputs of the different steps.
- The solidly delineated arrows indicate a mandatory step in the course.
- The dashed arrows indicate potential iterations, depending on the effective outcomes and development of the research.

Based on this initial framework, the illustration of the research design was continuously specified throughout the thesis as shown in Figure 33, 53 and 55 and in a sequential manner in Figure 57.

#### Research Design - Initial Framework based on Gerber et al. (2018, p. 7)



Bold: proceeded

Figure 24: Illustration of Overall Research Design

## 3.4 Applied Quality Criteria Framework

As mentioned in subsection 3.2.6.5.1, the quality criteria framework by Gerber et al. (2018), based on Barbour (2009), Boyatzis (1998), Brinkmann and Kvale (2015), Flick (2007), Flick (2016), Mason (2002), McLeod (2011), Saunders et al. (2009), Stahl (2009) and Wilson (2014) was chosen as a basis to assess the quality of the developed artefacts, the research conducted as well as the research process overall. The content of the framework is listed in Table 14.

1st level	2nd level criteria	Approa-	Aspects included
criteria		ches	
			Ethical considerations
	1.1 Integrity/ trustworthiness		Sensibility of method pluralistic research designs
			Participant feedback / member checks
		1.2a Quan	Objectivity
			Reliability
			Validity
			Intersubjective transparency
			Indication
			Empirical anchoring
	1.2 Contextual rigour	1.2b Qual	Limitations
1 Credibility			Reflecting subjectivity
			Coherence
			Openness to diversity
			Discourse
		1.2c DSR	Utility
			Practicability
			Viability
	2.1 Relevance		of research question
2 Contribution			of presented (generalizable) problem
			solving/improvement/innovation
			impact and contribution
	2.2 Communication		Degree of accessibility/transparency
			Degree of fitness for target group
			Degree of reduction of academia-practice gap

Table 14: Summarised quality criteria framework for DSR artefacts in Business and Management Research based on Gerber et al. (2018, p. 10)

Based on the quality criteria framework by Gerber et al. (2018), in this thesis, the following questions are chosen for a systematic and encompassing research quality assessment:

1. Can the research in this iteration be trusted?

1.1 Does the researcher demonstrate trustworthiness, integrity, honesty and fairness in the processes and actions in this iteration?

1.1.1 Were ethical principles considered in this iteration? (Is the research legitimate? Does the researcher describe the necessity of the research, the research goal, motivation and methodology, the access to and the management of data? Is the estimation and honesty of possible harm by research activities and prevention measures considered, the source stringency and style of conducting interviews and asking questions reflected, accuracy ensured, the data protection regulations and legal requirements like confidentiality, anonymity, data protection, informed consent followed? Does the researcher ensure the transparency on relationship with interested parties with respect to results and potential commercial interest or conflicts of interest, own experience, values, background and intentions? Does the researcher show respect, professional conduct towards all stakeholders? Does the researcher consider the safety of other researchers, the wider community and her own safety? Does the researcher check the need for approval of dissemination? Does the researcher

show sensibility to dependencies and role/relationships and positive or negative impacts for participants involved? Does the researcher include full (de)briefing of participants about research context and their rights?) 1.1.2 Was sensibility to the method pluralistic research design demonstrated? (Were the implications of the combination and interlinking of multiple methods, disciplines and perspectives considered, the controversies between rigour and creativity, consistency and flexibility, transparency and indication discussed, the breadth and depth of methods balanced, were open positions and a multi-perspective concept of truth in order to embrace possibly rather new research design combinations taken, was a certain openness for multiple world states and diversity shown, were the controversies between rigour and creativity, consistency and flexibility, transparency and indication discussed, were more iterations in order to find the necessary parts of the method mix allowed, did the researcher show the courage to try new approaches and thus the readiness to be in discourse and reflection with different stakeholders, leading to a need for a higher tolerance for ambiguity?) 1.1.3 Were credibility checks, member feedbacks, member checks applied in this iteration?

1.2 Does the research show contextual rigour in this iteration? (Are the knowledge, theories and research methods effectively used?)

1.2a Quantitative approaches

1.2a.1 What is the degree of objectivity in this iteration? (What is the degree of independence of the researcher and the external factors? What is the objectivity of application, of analysis, of interpretation?)

1.2a.2 What is the degree of reliability in this iteration? (What is the extent that results remain consistent when replicating the same procedures? What is the retest/external, the parallel test, the internal, the split-half, the inter-coder reliability?)

1.2a.3 What is the degree of validity in this iteration? (How appropriate is the measuring method used to measure the intended construct? What is the content, the criterion, the predictive, the construct, the internal, the external, the ecological, the sampling/population, the face validity?)

#### 1.2b Qualitative approaches

1.2b.1 Was intersubjective transparency demonstrated in this iteration? (Are the research results of explicitly transparent and documented and thus comprehensible and verifiable? Does the research demonstrate underlying understandings and personal anticipations, show personal involvement, reveal details about the survey and analysis, methodologies and contexts like transcription rules or data and information sources, discuss decisions, challenges and criteria, reveal reflections and knowledge gained, disclose the application of codified procedures, explain the rhetorical structure?)

1.2b.2 Was indication and justification demonstrated in this iteration? (Is the qualitative approach within the research question indicated and justified, are the method selection, the transcription rules, sampling strategies, the methodological decisions, the evaluation criteria and the evaluation criteria indicated, are the appropriateness of the method choice and development, the evaluation criteria, the grounding in examples, the efficacy and efficiency of the sample, the overall research pragmatism justified?)

1.2b.3 Was empirical anchoring done in this iteration? (Are the theories formed with codified procedures and evaluated with documented empirical principles?)

1.2b.4 Are limitations within the whole context under the relevant conditions described?

1.2b.5 Was subjectivity reflected in this iteration? (Is the research process reflected, the personal prerequisites and dependencies, the professional prerequisites and dependencies, the oscillation between approximation and distance of the research context, the relationship between the researcher and the respondents, the researcher's own motivation?)

1.2b.6 Was internal and external coherence demonstrated in this iteration? (Does the researcher demonstrate comprehensibility, deal with and integrate contradictions in a sensible manner, balance methodology and design, demonstrate clarity and power of argumentations?)

1.2b.7 Was openness to diversity demonstrated in this iteration? (Does the researcher show openness to diversity? How are the different upcoming scientific and personal challenges handled, the contradictions and dissonances between rigour and creativity as well as contradictions and dissonances between consistency and flexibility coped with?)

1.2b.8 Was discourse conducted in this iteration? (Does the researcher discuss and exchange with readers, with the scientific community, with other stakeholders in an appropriate manner? Does the researcher discourse competing explanations and interpretations of the results / throughout the process?)

#### 1.2c DSR Approaches

Was the degree of utility, practicability and viability of DSR artefacts assessed in this iteration? (Does the researcher demonstrate the completeness and effectiveness, the utilisation, the satisfaction of the needs of the users, the problem-solving of the artefact, the application of modelling principles of relevance, economic efficiency, correctness, the systematic design, clarity, construction adequacy, language adequacy)

1.2d Research overall

Does the research show contextual rigour? (Are the knowledge, the theories, the research methods effectively used?)

2. Is the research contributory?

2.1. Is the research relevant?

2.1.1 Is the research question relevant? (What is the degree of the current interest, what the adequacy of the research?)

2.1.2 Is the presented (generalisable) problem solving / improvement / innovation / overall theory relevant? (What is the relevance of the presented generalizable problem solving? What is the degree of improvement in innovation and/or in theory?)

2.1.3 What is the degree of impact and contribution of the research?

2.2 Is the research communication contributory?

2.2.1 What is the degree of accessibility / transparency of the research? (Are the research results accessible, are they clear, understandable, concise, presented in a structured writing style? Are the research results transparent?)

2.2.2 What is the degree of fitness for target group? (Does the research show fitness to the technology- and management-focused academic and practical context, in the written and in oral presentational context?)

2.2.3 What is the degree of reduction of academia-practice gap? (In what degree does the research reduce the gap between academia and practice?)

In this thesis, the above mentioned quality criteria were applied as follows:

For the critical reflection of every iteration (cf. subsections 4.1.1.9, 4.1.2.9, 4.2.2.7, 4.2.3.4, 4.3.1.9, 4.3.2.9) Credibility:

- Integrity/trustworthiness
  - Ethical considerations in this iteration
  - Sensibility of method pluralism in this iteration
  - Participant feedback / member checks in this iteration)
  - Corresponding contextual rigour of every iteration

Overall (cf. section 5.2)

-				
Credibility:	Credibility:			
• Int	tegrity/trustworthiness			
- E	Ethical considerations in this iteration			
- 5	Sensibility of method pluralism in this iteration			
- F	Participant feedback / member checks in this iteration)			
• Ov	verall contextual rigour			
Contributio	n:			
• Re	elevance of research			
- Relevance	- Relevance of research question			
- Relevance	- Relevance of presented problem solving / improvement / innovation			
- Relevance of impact and contribution				
Communication of research				
- Degree of accessibility / transparency				
- Fitness of target group				
- Reduction	- Reduction of academia-practice gap			
<u> </u>				

In addition, when – like in this thesis – conducting research involving different languages, the impact of translation issues must be considered and made transparent, including the translation procedure and techniques, so that this fact can be considered in the assessment of the research project and its results (Birbili, 2000; Esposito, 2001; Larkin, et al., 2007). Depending on the context, the use of different languages can produce misunderstandings, challenges and errors in interpretation and translation because of the fact that certain descriptions or terms do not exist or have a different meaning in another language context (Birbili, 2000; Esposito, 2001; Temple, 2004). Esposito (2001) points out that qualitative research methods are even more affected by this fact than quantitative methods. According to the research context, the methods of data collection, analysis and dissemination and the corresponding language issues have to be chosen (Esposito, 2001). Baumgartner (2012) points out the following issues when deciding on languages to use:

- Determination of inquiry language of all interviews, dependent on mother tongue of interviewer and participants
- Determination of language of the data analysis subdivided into the steps familiarization of the material, the data handling and the conclusion and dissemination.

According to Esposito (2001, p. 570), translation is defined as "the transfer of meaning from a source language [...] to a target language [...]". According to Birbili (2000) the quality of translations is not only influenced by the fluency of language, translating competency, the knowledge of the context under study and the autobiography of the person translating (researcher her-/himself or other people), but also by the relationship of the translating person towards other people involved in the research process.

In this thesis, the inquiry language chosen is (Swiss) German due to the fact that the mother tongue of both the sample and the researcher is (Swiss) German. Because the language of this thesis is English, the data analysis was conducted in English.

A translator is, according to Esposito (2001, p. 570), "an interpreter who, when faced with a communication task such as a statement or conversation, processes the vocabulary and grammatical structure of the words while considering the individual situation and the overall cultural context of the [Source Language]." The decision of who translates depends on the involved language skills of the researcher and the available funding (Temple, 2004). Temple (2004, pp. 167-168) points out that

if researchers see themselves as neutral and objective transmitters of messages, as discussed above, the translation act itself poses technical issues that can be overcome. If the researcher is objective it does not matter if they carry out the translation or if someone else does it.

The author of this thesis has lived in English-speaking countries, is in possession of a Cambridge Proficiency diploma, writes, presents and lectures in English so that the language skills for processing the translations were judged as sufficient. This in combination with the fact that the author sees herself as neutral towards and independent from the research outcome, the translations of the collected data from German to English was conducted by the researcher herself.

What also has to be decided is, if the translation should be literal or free. According to Birbili (2000) a literal (word-by-word) translation stays true to the verbal statements but can reduce the readability while the goal of the free translation is to reach readability, however departing from the original spoken word but potentially losing information.

Following the goal of the thesis to develop a procedure reference model as an artefact, original quotes or linguistic particularities were not the focus of the thesis but much more the assessment of the general context and the understanding and relationships between aspects as a basis for the model development – which involves the reduction to the main aspects anyhow (cf. subsections 4.1.1.9, 4.1.2.9, 4.3.1.9 and 4.3.2.9). Due to this fact, a free translation according to Birbili (2000) was chosen.

In order to overcome challenges in the context of translation and to mitigate risks of misinterpretations, Baumgartner (2012), Birbili (2000) and Esposito (2001) suggest

- back translation (from the source language to the target language and back) in order to detect differences
- consulting other people from the field or native speakers discussing the meanings of words.

In this thesis, German terms not existent in English were discussed with experts in the field and the language service staff.

# 4 Research and Modelling Conducted

In this chapter, the research and modelling conducted within this thesis are presented. Figure 25 shows chapter 4 in the context of the whole thesis.

Chapter 1 Introduction 1.1 Research Background, Research Domain, Research Problem 1.2 Research Question 1.3 Research Aim and Objectives 1.4 Research Gap and Contribution to Innovation 1.5 Delimitations	Amerikan A Amerikan Amerikan A
Chapter 2 Conceptual Background 2.1 Healthcare and Hospitals 2.2 Service Differentiation in Business/Mgmt Research and Hospital Mgmt 2.3 Information Technology, Information and Application Systems 2.4 Key Performance Indicators and Reporting 2.5 Stakeholders and Stakeholder Management 2.6 Conceptual Models	A second
Chapter 3 Research Methodology 3.1 Scientific Position / Philosophical Grounding 3.2 Methodological Position 3.3 Derivation of Research Design 3.4 Applied Quality Criteria Framework	Martin Constant and Constant an
Chapter 4 Research and Modelling Conducted 4.1 Research Conducted in the «Theorizing» Phase 4.2 Actions Conducted in the «Building» Phase 4.3 Research Conducted in the «Evaluating» Phase	$ \begin{array}{c c} & & & & \\ & & & & \\ & & & & \\ & & & & $
Chapter 5 Conclusions, Discussions and Outlook 5.1 Conclusions 5.2 Critical Reflection 5.3 Limitations 5.4 Recommendations 5.5 Outlook	

Figure 25: Context of chapter 4 within the whole thesis

The research and modelling conducted in this thesis will be presented along the DSR phases "Theorising", "Building" and "Evaluating" (cf. Figure 24).

# 4.1 Research Conducted in the "Theorising" Phase

In this section, the research conducted in the "Theorising" phase is presented. The methods were chosen to reach a higher degree of awareness of the problem and a clearer formalization of the aspects of the problem according to Gerber et al. (2018). To reach this goal, first, a quantitative survey was conducted in order to get

a deeper understanding of the current situation of non-medical applications in Swiss hospitals. In a second step, qualitative expert interviews were conducted in order to obtain the necessary information as a basis for the development of the procedure reference model. The conducted steps will be presented in detail in the following (sub)sections.

### 4.1.1 Research Conducted in the First Iteration of the "Theorising" Phase

In this subsection, the research undertaken in the first iteration of the "Theorising" phase is explained. The goal of the initial iteration was to understand the environment better and to become more aware of the problem about the current situation of non-medical software applications in hospitals. An additional intention was also to sensitise the target population in order to gain access to experts for the following research steps. The research undertaken in the first iteration of the "Theorising" phase was, according to Mayer (2009, p. 58), following the steps "sampling", "measurement model with hypotheses", "operationalisation", "questionnaire", "pre-test", "conducting survey", "analysis" and "reporting", adding "critical reflection" as illustrated in Figure 26.

Sampling				
Measurement model with hypotheses				
+				
Operationalisation				
<b></b>				
Questionnaire				
<del>\</del>				
Pre-test				
<b>↓</b>				
Conducting survey				
+				
Analysis				
<b>↓</b>				
Reporting				
<b></b>				
Critical reflection				

Figure 26: Conducted research steps in the first iteration of the "Theorising" phase based on Mayer (2009, p. 58, translated by the author)

The steps will be discussed in detail in the following subsections.

# 4.1.1.1 Target Population, Sampling and Response in the First Iteration of the "Theorising" Phase

In this very first iteration, the intention was to assess the relevance of the research question. The goal was therefore to question experts in hospitals that likely have at least an average length of experience in terms of handling information systems and application integration in order for them to be able to provide the information about alignment and integration of applications needed for this thesis. The sampling strategy was therefore to approach a sample with high intensity according to Flick (2007). From the author's experience, hospitals running an ERP system of SAP are likely to fulfil this criterion. Thanks to previously conducted research and development projects, it was possible to obtain the contact information and thus access to all 22 members of the Swiss SAP Usergroup in Hospitals (SSAGK), representing all the different hospital categories (centrum care, primary care, psychiatric clinics and rehab/special clinics) as listed in subsection 2.1.2.5.2. By proceeding in this manner, a purposeful intensity sampling according to Patton (1990, p. 182) defined as "information-rich cases that manifest the phenomenon intensely, but not extremely" was applied. The targets

were ICT staff and ICT managers involved with managing non-medical software applications in hospitals and thus representing their specific professionalization according to Flick (2016).

# 4.1.1.2 Measurement Model with Hypotheses in the First Iteration of the "Theorising" Phase

In terms of scope of non-medical support services, the whole range of non-medical support services in hospitals according to Gerber (2016) was chosen, covering

- Logistics (Procurement: Warehousing, Transport & Provision, Disposal & Recycling)
- Infrastructure (Maintenance, Space Management, Energy)
- Facility Services (Safety & Security, Cleaning, Sterilization)
- Hospitality (Catering, Textiles, Operation of Accommodation & Operation of Properties, Hotel Services Diverse).

In terms of integration and alignment aspects, the criteria used by Linthicum (2000), Themistocleous and Irani (2002) and van den Bosch (2010) were chosen as a basis for the measurement model, including the topics

- integration styles
- layers of integration
- form of the solution
- degree of integration
- chosen target applications

## 4.1.1.3 Operationalization in the First Iteration of the "Theorising" Phase

The operationalization was deductively chosen according to the above-mentioned research of Linthicum (2000), Themistocleous and Irani (2002) and van den Bosch (2010), complemented with open questions allowing to add own dimensions or remarks about the topics:

- Types of integration mechanisms implemented or planned (EAI / File transfer / Shared database / Remote procedure / Messaging / Web services / Other integration mechanisms, namely: / No information/not known / Remarks:)
- Integration layer of implemented or planned (Connectivity / Transportation / Translation / Process automation / Other integration layer, namely: / No information/not known / Remarks:)
- Form of solution applied or is planned (Integrated product / Toolkit application / Other form of solution, namely: / No information/not known / Remarks:)
- Degree of integration (coupling) chosen or planned (tight coupling / loose coupling / No information/not known / Remarks:)
- Target applications chosen or planned (Standard application/purchased software / Customer specific application/in-house development / No information / not known / Remarks:)

## 4.1.1.4 Questionnaire for the First Iteration of the "Theorising" Phase

The questionnaire developed according to the above-mentioned bases was set up in the online survey tool "2ask". Appendix 1 displays the introduction part visible for all participants, selecting the non-medical support services to be continued with. Thereafter, the following questions appeared

- Which integration mechanisms of the application integration was conducted or is planned in the area of xy?
- On which integration layer was the application integration in the area of xy conducted or is planned?
- Which form of solution was applied or is planned?
- Which degree of integration (coupling) was chosen or is planned?
- Which target application was chosen or is planned?

with the above mentioned operationalisations as possible selection for all the subject-areas indicated in the first step.

As a basis, all selection combinations had to be programmed as shown in Appendix 2.

## 4.1.1.5 Pre-test in the First Iteration of the "Theorising" Phase

The questionnaire was discussed with two ICT experts. One general ICT expert was asked to give feedback about understandability and correctness of the content in general and one ICT-in-hospitals expert was asked about the need for adaptations in order to be understandable within the hospital context.

### 4.1.1.6 Data Collection in the First Iteration of the "Theorising" Phase

The survey was conducted with the online survey tool "2ask". The mail was sent to the SSAGK distribution list with information about the context, the instructions about how to proceed, the official LJMU participant information and the link to the survey. Three parties responded that they had no capacity for filling in the form, for one person the successor could not yet be named at the time. For the rest of the sample, a reminder mail kindly asking to participate was sent after two weeks. Finally, six experts participated. The answers given were exported from "2ask" in order to be analysed and processed.

#### 4.1.1.7 Descriptive Data Analysis in the First Iteration of the "Theorising" Phase

The basis for the data analysis was the collected data out of the online survey tool "2ask". One example of the extracted data from "2ask" is displayed in Appendix 3. The quantitative data analysis has to be put in its context (cf. Gerber et al., 2018). With the collected data from six participants out of a population of 22, no reliable statistical analysis was possible. The analysis is therefore purely of descriptive nature.

In terms of non-medical subject areas, the question was asked, if application integration measures had been conducted during the past five years or were currently planned (cf. Appendix 1). As Figure 27 shows, there are numerous indications about conducted or planned integration projects within different non-medical subject areas in hospitals.

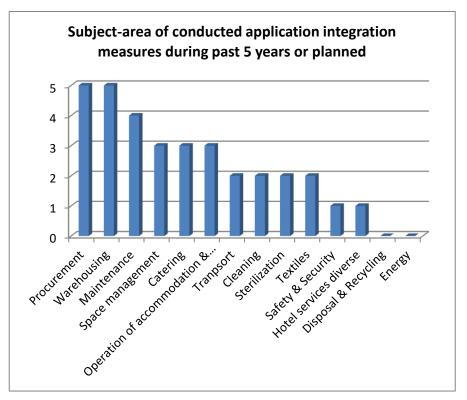


Figure 27: Subject-area of conducted application integration measures during past 5 years or planned

The frequency of the indicated subject areas turned out to be very similar to the prioritization of the nonmedical support services in hospitals found by Gerber and Hofer (2017a). Application integration in the subject-areas of Procurement, Warehousing, Maintenance, Space Management, Catering and Operation of accommodation & Operation of properties were indicated repeatedly. Application integration in the subjectareas of Transport, Cleaning, Safety & Security, Sterilization, Textiles and Hotel Services Diverse were indicated with a lower intensity. Application integration in Disposal & Recycling and Energy had not yet been a topic in any of the participating hospitals.

The next question was, which integration mechanisms of the application integration had been conducted or were planned in the different non-medical support services. As Figure 28 shows, file transfer was applied in all participating hospitals. Further applied mechanisms were messaging, web services, shared databases, remote procedures, service oriented architecture (SOA) and other integration mechanisms, as well as combinations of mechanisms. It became clear that an individual and more detailed observation had to be applied in order to be able to reach a differentiated clarification in this regard.

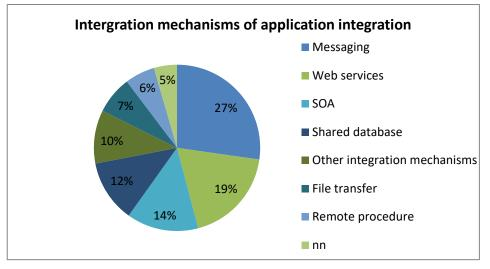


Figure 28: Integration mechanisms of application integration

The third question was, on which integration layer the application integration in the different non-medical subject-areas had been conducted or was planned at the time. In the participating hospitals, in most subject-areas, application integration had been done or was planned on the layer of connectivity, transportation and process automation, but also translation and combinations of different levels were indicated (cf. Figure 29). Here again, it became clear that an individual and more detailed observation had to be applied to be able to reach a differentiated clarification if necessary.

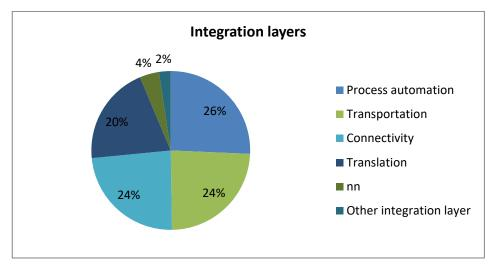


Figure 29: Integration layers

The next question was, which form of solution had been applied or was planned at the time. In all subjectareas of the participating hospitals, integrated products had been implemented. Toolkit applications were indicated as well (cf. Figure 30).

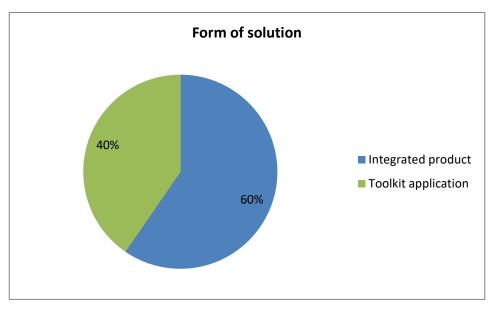


Figure 30: Form of solution

Further, it was asked which degree of integration (coupling) had been chosen or was planned at the time. Both loose and tight coupling were mentioned in the different subject-areas as displayed in Figure 31. Here again, it became clear that an individual and more detailed observation had to be applied in order to be able to reach a differentiated clarification if necessary.

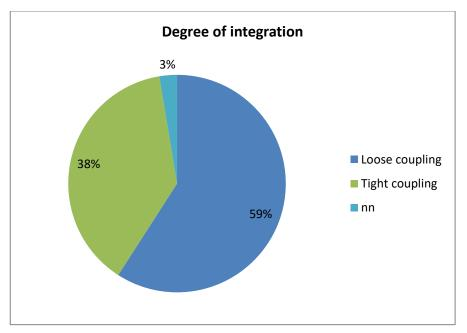


Figure 31: Degree of integration

To finish with, the question about the chosen or planned target applications in every subject-area was asked. There seems to be a tendency towards standard applications / purchased software, but also customer specific applications / in-house developments were indicated as illustrated in Figure 32.

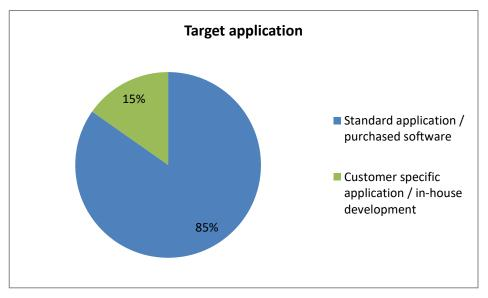


Figure 32: Target application

#### 4.1.1.8 Reporting in the First Iteration of the "Theorising" Phase

Overall, it can be said that application alignment and integration in the non-medical support services are current topics in Swiss hospitals and therefore relevant. There seem to be no standardized specific technical procedures for application integration within the hospital context; measures applied in other industries are also used within the hospital ICT. The results show that in terms of technical procedures handling for integration of applications within the different non-medical subject-areas, a further examination is necessary, taking into account specific needs and/or general conditions as well as additional, non-technical aspects within the hospitals in order to reach generalizable results. It also became clear that further literature research was necessary.

# 4.1.1.9 Critical Reflection of the Quantitative Research Undertaken in the First Iteration of the "Theorising" Phase

The critical reflection is conducted based on the quality criteria framework by Gerber et al. (2018). As outlined in section 3.4, in this subsection, firstly integrity and trustworthiness and secondly the contextual rigour demonstrated in this iteration will be discussed.

# 4.1.1.9.1 Critical Reflection on Integrity and Trustworthiness in the First Iteration of the "Theorising" Phase

The research motivation, the goal, the context and the research design were explicitly outlined by the researcher and verified by an ethical board. By contacting the sample explaining the general context, the motivation and the aim of the research, justification of research, transparency about background and goal of the research and participant briefing can be considered as given. As the whole sample had the possibility to decide completely voluntarily about participating in the survey and as no dependency between the researcher and the sample was prevalent, as well as because it was possible for every participant to quit the survey at any time and as the participation was anonymous, risk and harm for the participant can be seen as very low.

The small sample size could indicate a reduced degree of anonymity - however, because all the asked questions were technical/institutional enquiries and as no personal or private data was asked at all, risk and harm for the participants can still be assessed as very low. The sampling strategy was revealed and explained. Using an official survey tool, data protection and legal requirements could be assured as far as possible. Due to the nature of an online survey, the safety of the researcher in this context can also be assessed as given. Due to the manageable scope of the survey and the generated data, ensuring accuracy of data analysis can be assessed as not being a very complex issue. Due to the fact that all data was collected anonymously, confidentiality could be assured throughout the whole analysis phase. As only the researcher was involved in this digitally conducted analysis, her safety could be ensured in this context. Participants who had explicitly expressed their interest were provided with the illustration of the analysed results. The research design was deliberately set up in a method pluralistic manner; this first quantitative iteration was deliberately declared as a first starting step investigating the relevance of the research question. Member checks were therefore not applied as the following iterations can be seen as an attempt for a deeper understanding and further development of the context. The results were used for setting up the interview guideline of the next iteration; a further dissemination of the results was not undertaken, discussions of impacts for stakeholders were therefore not conducted.

## 4.1.1.9.2 Critical Reflection on Contextual Rigour in the First Iteration of the "Theorising" Phase

The sampling strategy and participation of this iteration can be summarised as shown in Table 15.

Method	Population	Sampling	Effective sample size	Hospital profile	Participant profile/Function
Online survey (quan)	22 members of Swiss SAP Usergroup in Hospitals (SSAGK)	non-probability, purposive, heterogeneous, high intensity sampling by people (ICT staff and managers as experts, representing their specific professionalization)	6 partici- pants	n/a	ICT specialists qualified to represent their employer in Swiss SAP Usergroup in Hospitals (SSAGK)

Table 15: Summary of sampling strategy and participation in the first iteration of the "Theorising" phase

The contextual rigour of the initial quantitative data collection has to be put in its context: The goal was to investigate the relevance of the research question and to gain access to the target population of the subsequent research. Under these circumstances, the small population and the even smaller number of participants can be accepted as sufficient, particularly also because the sensitising of the target population took place and several experts responded to be available as experts for the further steps. The operationalization was deductively set up based on literature. By discussing and pre-testing with experts of the field, the quality of the questionnaire was sought to be enhanced. Applying an official, functioning survey tool, the quality of the conduct of the survey could also be ensured.

The independence of the researcher from the research results was actively searched and by setting up and analysing the survey based on literature explained in subsection 4.1.1.3, objectivity of application, analysis and interpretation according to Lamnek (1995), Mayer (2009), Ramb and Wübbenhorst (n.d.) and Steinke (1999) can be estimated as given. Due to the chosen sample and the small response size, reduced reliability according to Maier and Wübbenhorst (n.d.), Mayer (2009), Pervan and Klass (1992), Saunders et al. (2016),

Sreejesh et al. (2014) and Steinke (1999) has to be assessed. Inter-coder reliability according to Mayring (2010) was sought by discussing the manageable number of results with another researcher. As the assessment of the intended measurements can be judged as technically oriented, straightforward and physically controllable, content validity according to Sreejesh et al (2014) and Wübbenhorst (n.d.) and ecological validity according to Braun and Clarke (2013) and Mayer (2010) can thus be assessed as given. Basing the criteria on underlying theory, construct validity according to Lamnek (1995), Mayring (2010), Sreejesh et al (2014), Steinke (1999) and Wilson (2014) was also ensured. However, due to the small sample, the external or population validity according to Braun and Clarke (2013), Steinke (1999), Wilson (2014) and Wübbenhorst (n.d.) was not reached.

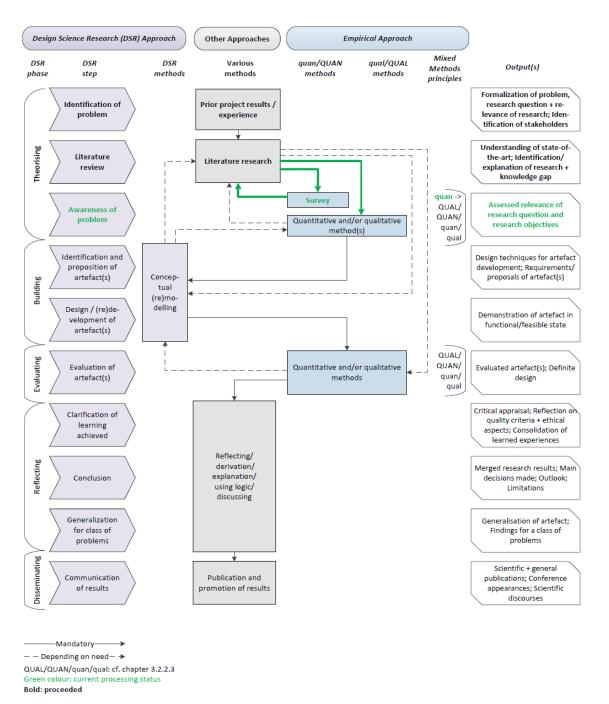
#### 4.1.1.10 Chapter Summary of the First Iteration of the "Theorising" Phase

The quantitative survey in the first iteration of the "Theorising" phase was conducted in order to understand the environment better and to become more aware of the problem about the current situation of non-medical support software applications in hospitals, as well as to sensitise the target population in order to gain access to experts for the following research steps. In an online survey, questions about conducted or planned integration styles, layers of integration, form of the solution, degree of integration and chosen target applications in the context of non-medical support services in hospitals were asked.

The summarised conclusions of this iteration are:

- Even though a small population was targeted and only a limited number of hospital ICT experts participated, it became clear that application alignment and integration in the non-medical support services in hospital are current topics, they are however handled with differing technological methodologies.
- The survey showed that to gain deeper awareness of the problem aspects and the overall context in order to understand the requirements and to set the scope of research, further literature research and qualitative expert interviews were necessary.
- The quantitative survey proved to be suitable to provide a basis for the initiation of qualitative interviews as well as for recruiting experts, however it did not provide reliable, valid statistical results.

In Figure 33, the quantitative research conducted in the first iteration of the "Theorising" phase is shown within the overall research design.



#### Research Design - First Iteration of Theorising Phase (based on Gerber et al., 2018, p. 7)

Figure 33: Illustration of the quantitative research in the first iteration of the "Theorising" phase within the overall research design

#### 4.1.2 Research Conducted in the Second Iteration of the "Theorising" Phase

Based on the findings of the quantitative survey of the first iteration of the "Theorising" phase (cf. subsection 4.1.1), the goal of the next iteration was to collect information about the internal and external environment of the field under investigation – the hospital ICT managers dealing with non-medical support service software applications – in order to firstly thoroughly understand the problem and secondly to investigate the necessary aspects to integrate in the model. For that purpose, problem-centred, theory generating, semi-structured, face-

to-face expert interviews according to Easterby-Smith (2012), Flick (2016), Lamnek (2010), Mayer (2009), Mayring (2016), Meuser and Nagel (2009), Saunders (2016) and Wilson (2014) and thus a qualitative approach was chosen.

The different steps of qualitative data collection and analysis within the "Theorising" were conducted following the steps "sampling", "sensitising concept", "interview guideline", "pre-test", "conducting interviews", "analysis" and "reporting" proposed by Mayer (2009, p. 42), complemented with the steps "transcribing" and "critical reflection" as illustrated in Figure 34.

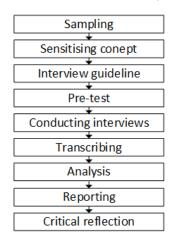


Figure 34: Research conducted in the second iteration of the "Theorising" phase according to Mayer (2009, p. 42, translated by the author)

The steps will be discussed in detail in the following subsections.

## 4.1.2.1 Target Population and Sampling in the Second Iteration of the "Theorising" Phase

As stated above, the goal of the second iteration of the "Theorising" phase was to obtain the data necessary to develop a procedure reference model supporting the alignment and integration of non-medical applications in Swiss hospitals and thus to reach the research aims and objectives. As indicated in subsection 2.1.2.5.2, the population of all hospitals in Switzerland was, according to the Swiss Federal Statistical Office (BFS Bundesamt für Statistik, n.d.), 283 entities in 2016. This number includes hospitals in German, French, Italian and Roman speaking areas of Switzerland. In order to avoid language barriers and a dilution of significance in the generated data collection, the hospitals in non-German-speaking areas were excluded from the population, leading to a target population of 216 hospitals in the German-speaking area of Switzerland.

In order to be able to develop a procedure reference model representing the hospital industry and thus having a high potential for generalization according to Flick (2016), a non-probability, purposive heterogeneous population approach according to Saunders et al. (2016) was chosen. The aim was to include as many hospital categories defined by the Swiss Federal Office of Public Health (BAG Bundesamt für Gesundheit, 2018) as possible in the sample for the research conducted in this iteration to reflect the complexity of the industry (Flick, 2016). As the goal was to obtain the necessary information and estimates about the current and possible future procedures for aligning and integrating non-medical support service applications in hospitals, it was decided to sample by people according to Boyatzis (1998), sampling ICT staff/managers concerned with nonmedical applications and/or hospital ICT architecture, representing their specific professionalization according to Flick (2016).

### 4.1.2.2 Sensitising Concept in the Second Iteration of the "Theorising" Phase

As a basis for the interview guideline, findings about factors affecting the enterprise application integration adoption in the healthcare sector, the lessons learned and the stakeholders in this context investigated by Khoumbati et al. (2006), Khoumbati and Themistocleous (2008), Mantzana and Themistocleous (2004), Mantzana and Themistocleous (2005), Mantzana and Themistocleous (2006), Mantzana et al. (2008) (cf. subsections 2.3.4.3.2 and 2.5.3) were chosen. The goal was to build upon their findings, however particularly investigating non-medical application alignment and integration, which had not been done yet.

The following six aspects about classification of a hospital and its ICT identified by Khoumbati and Themistocleous (2006), Khoumbati and Themistocleous (2008), Mantzana and Themistocleous (2004), Mantzana and Themistocleous (2005), Mantzana and Themistocleous (2006) and Mantzana et al. (2008) were used as an introductory part of the interview, firstly to have a general starting point into the interview and secondly to possibly obtain information about the need for differentiation of certain aspects in the procedure reference model:

- ICT infrastructure
- Compatibility
- Organisation size
- Organisational readiness
- Evaluation frameworks of integration technologies
- Education

To set up a systematic interview guideline, it was divided into the 6 views of the widely used PESTLE framework (PESTLE Analysis, n.d.):

- Political view
- Economic view
- Social view
- Technological view
- Legal view
- Ecological view

By asking in every one of those six views about

- internal or external pressures
- advantages or chances
- disadvantages or risks

the important aspects identified by Khoumbati and Themistocleous (2006), Khoumbati et al. (2006), Khoumbati and Themistocleous (2008), Mantzana and Themistocleous (2004), Mantzana and Themistocleous (2005) and Mantzana and Themistocleous (2006) (cf. subsection 2.3.4.3.2) could be included.

The involvement of the stakeholders identified by Mantzana and Themistocleous (2005) (cf. subsection 2.5.3) was added as a specific sub-question under the social view, cost pressure as a specific sub-question under the economic view and data protection / data governance as a specific sub-question under the legal view.

Within the technological view, the already developed general procedure model for application integration by Schwinn (2005) summarised in the first part of Appendix 4 and illustrated in Appendix 5 was involved in order to get indications from the experts, if such a procedure approach could be used or what should be adapted for the specific situation in hospitals.

The aspects of telemedicine and patient satisfaction also being mentioned as important aspects in the frameworks of Khoumbati et al. (2006), Mantzana and Themistocleous (2005), Mantzana and Themistocleous (2006) and Mantzana et al. (2008), were not included in the guideline due to the fact that the scope of the thesis was the non-medical support applications, explicitly not including medical topics.

#### 4.1.2.3 Interview Guideline in the Second Iteration of the "Theorising" Phase

Based on the principles of the sensitising concept explained in the previous subsection, a semi-structured interview guideline was set up. In terms of question types, theory-driven questions based on literature and open questions were applied in a deductive-inductive hybrid approach according to Flick (2016). The guideline is displayed in a compact manner in Appendix 4.

#### 4.1.2.4 Pre-test in the Second Iteration of the "Theorising" Phase

The interview guideline was pre-tested in two ways: Firstly, the understandability of the questions and the logic of the setup were tested with two independent researchers. Secondly, the guideline was discussed with an expert in ICT in healthcare who did not take part in the interview.

#### 4.1.2.5 Conducting Interviews in the Second Iteration of the "Theorising" Phase

According to Easterby-Smith et al. (2012), the following five aspects are important to consider when conducting interviews:

- Obtaining trust
- Social interaction
- Using the appropriate language
- The location of the interview
- Recording interviews

Obtaining trust was the aim already in the phase of contacting the experts personally, providing background information about the researcher and clearly and transparently communicating the goal of the research and the foreseen length of the interview. A punctual appearance, small talk to start with and presenting the information about the participant rights displayed in the consent form were further measures, not only for obtaining trust, but also to have social interaction. Unclear technical or ICT terms used in the interviews were not detected, the context of non-medical support services had sometimes to be clarified which was supported by a printout of an illustration of the scope. The interviews were conducted in meeting rooms provided by the experts in their working environment. The interviews were recorded by taking notes by the interviewer on the specifically prepared printout as the goal was to get main indications and categories for the model to be developed. The notes turned out to be helpful to get back to previously given answers together with the interviewees in order to specify when necessary.

### 4.1.2.6 Transcribing in the Second Iteration of the "Theorising" Phase

The following transcription procedure based on Kuckartz (2010, p. 52) was chosen:

- Choice of transcription type
- Definition of transcription rules
- Proofreading of transcripts and ensuring anonymization

As para-verbal inputs (breaks between words, voice intonations etc.) according to Dresing et al. (2015), Kowal and O'Connell (2015) and Kuckartz (2010) were not the focus of the analysis at all but much rather a fast access to the content concerning the construction of a model according to Dresing et al. (2015), a protocolbased, summarising transcript type according to Kuckartz (2010) and Mayring (2016) was electronically captured based on the written records to enable the import in a digital analysis tool.

As only the author was involved in the transcription as well as the translation and as no para-verbal context had to be registered, the transcript rules according to Dresing et al. (2015), Kuckartz (2010) and Ludwig-Mayerhofer (1999) could be kept short and were defined as follows:

- The question posed by the interviewer was copied from the interview guideline and marked in bold, prefixed with an "NG" as abbreviation of the interviewer's name.
- The answers from the interviewees were registered subsequently.
- Between the answer and the next question, an empty line was introduced.

• While proofreading the transcripts, anonymization and a correct translation into English was checked. Appendix 6 shows an examplary extract of an anonymized qualitative interview transcript from the "Theorising" phase.

During this procedure, a deeper understanding of what was said and a familiarization with the data according to Wilson (2014) took place preparing for the further proceeding.

#### 4.1.2.7 Data Analysis in the Second Iteration of the "Theorising" Phase

To develop the model, the reduction of the complexity of the collected data according to Flick (2016) was the main goal of this iteration. As the guideline had been set up in an a priori research-driven approach (cf. subsection 4.1.2.3), the coding also started with an a priori, research-driven thematic code development, according to Bernard et al. (2017), Boyatzis (1998) and Kuckartz (2018), however developing the category system and data classification in an iterative manner and thus extending the initial system in a deductive-inductive hybrid approach according to Bernard et al. (2017), Boyatzis (1998) and Flick (2016). For the content structuring, the classification approach of content structuring within qualitative context analysis according to Mayring (2010) was chosen, illustrated in Figure 35 and explained thereafter.

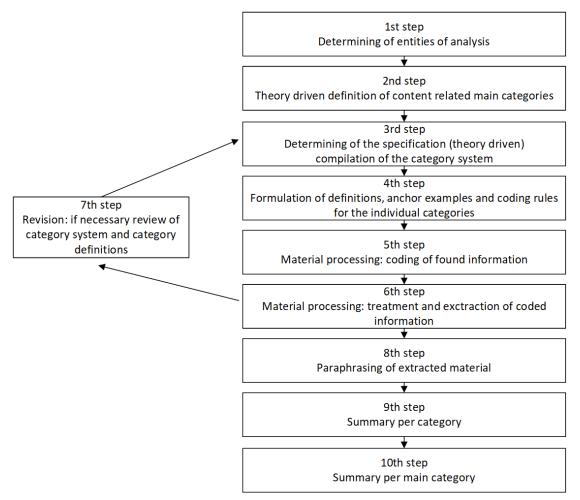


Figure 35: Process model of content structuring according to Mayring, 2008 pp. 84 & 89 (translated by the author)

The different steps displayed in Figure 35 included the following specific activities throughout the content structuring of this iteration:

1st step – Determining of entities of analysis: All the 12 conducted interview transcripts (cf. sample in subsection 4.1.2.1) were chosen for the analysis.

2nd step – Theory-driven definition of content-related main categories and 3rd step – Determining of the specification (theory-driven) compilation of the category system:

Due to the fact that the interview guideline was already set up according to a theory-driven categorization (cf. subsection 4.1.2.2) and according to the relevant dimensions of comparison by Kelle and Kluge (2010, p. 91 et seq.), steps 2 and 3 could be merged as follows:

- Political aspects: internal pressures
- Political aspects: external pressures
- Political aspects: advantages or chances
- Political aspects: disadvantages or risks

and so forth for all PESTLE-categories (Economic aspects, Social aspects, Technological aspects, Legal aspects, Ecological aspects, cf. subsection 4.1.2.2).

4th step – Formulation of definitions, anchor examples and coding rules for the individual categories:

Step 4 could be treated in a reduced manner focusing on the content and not on the coordination between different coders, as the entire coding was done by the author.

5th step – Material processing: coding of found information:

The coding itself was conducted with the help of the coding and analysis software MAXQDA. Examples of the conducted coding are displayed in Appendix 7.

#### 6th step - Material processing: treatment and extraction of coded information:

After the first round of material processing, it became clear that a differentiation between the internal and the external view had to be made and that in the internal context, the categories had to be named specifically for this context. In addition, the suggestions for reporting and application integration revealed that a differentiation between reporting style, degree of aggregation and degree of application integration was necessary. These findings led to a revision step.

7th step – Revision: if necessary review of category system and category definitions:

This step illustrates the process of combining theoretical and empirical clustering defined by Boyatzis (1998) and the creation of types according to Kelle and Kluge (2010).

The revision of the coding included, in terms of technical measures for providing non-medical KPIs, the following inductively generated categories:

- Reporting style
- Degree of aggregation
- Degree of integration

Regarding the external context, the ecological category from PESTLE (cf. subsection 4.1.2.2) was dropped as this aspect was not mentioned as relevant in this context by any of the experts. For the internal context, the following inductively generated categories were added:

- Finances
- Management
- Operations / business practices
- Hospital culture
- Healthcare IT

The related deductively generated main categories were inductively changed or specified as follows:

- "Pressures" to "Assessed pressures/triggers"
- "Disadvantages/Risks" to "Expected risks/challenges"
- "Advantages/Chances" to "Expected benefits"

In addition, the main category "Proposed measures" was inductively derived and introduced.

For clustering the stakeholders, a distinction between the internal and the external context was made. For the internal context, the following categories proposed by Gerber (2016, p. 6) (cf. Figure 3) were chosen in terms of the main category "Service Levels":

- Strategic management services
- Management support services
- Non-medical support services
- Medical support services

• Medical core services

In addition, an overarching category "Hospital overall" was introduced. This distinction was accompanied by the completion of the explicit naming of the corresponding stakeholders.

In the external context, the following main categories and categories were inductively generated:

- IT: Software provider(s), consultants
- Ownership: Privately owned, government owned, foundation owned

The corresponding material processing is displayed in Appendix 8.

8th step - Paraphrasing of extracted material:

The paraphrasing of the data was done with the goal of modelling in mind, thus in note form instead of fully formulated sentences.

9th step – Summary per category and 10th step – Summary per main category In the end, the categories and main categories for

- suggested reporting styles, data aggregation and data integration
- · assessed pressures/triggers, suggested measures, expected risks/challenges and benefits and
- stakeholder clusters

were individually summarised in tabular form. It turned out that "category" and "main category" as suggested by Mayring (2010) were not appropriate dimensions for all the interim results within the multi-dimensionality of the research context. The two steps were therefore combined according to Kelle and Kluge (2010, p. 91 et seq.) and, when necessary, the categorizing labels were adjusted depending on the need. Top priority of the summarising and category definition were the actually in reality existing category types according to Kluge (1999). Appendix 7 shows the applied codes for the data analysis in the second iteration of the "Theorising" phase.

# 4.1.2.8 Reporting and Interpretation of the Findings of the Second Iteration of the "Theorising" Phase

As the qualitative research conducted in the "Theorising" phase was not conducted to write a (final) report, but as the basis for the modelling, reporting was done formulating the findings as a basis for this next step.

Relating to assessing integration and maturity of their hospitals, an overall assessment was very difficult for the interviewed experts. A relation between the answers and the integration and/or maturity level was not possible based on the answers given. However, the estimations of the experts were generally speaking somewhere in the middle. It was often stated that the situation of both integration and maturity had been improved lately or was currently being improved but it was also often mentioned that there was still (a lot of) room for improvement. It seems that the moment to initiate the topic of automated data reporting, data aggregation and application integration is opportune. Not only seems the importance of the topic to be clear to most experts but the Swiss hospital ICT in general just seems to develop the necessary maturity and readiness to take the next development step(s).

Specifically asked about proposed automated provisions of KPIs for non-medical support services, no uniform solution, much more very different reporting styles and data-processing methods and combinations amongst each other were proposed and mentioned by the experts as shown in Appendix 8.

This indicates that a procedure reference model has to provide the possibility to assess and deal with every non-medical subject-area individually, scrutinizing the needs and the existing reports of the operational level as well as the technical possibilities of the applied applications allowing every hospital to add to the existing solutions and prerequisites. Business Intelligence was clearly seen as a need for a higher predictability of actions. It was however mostly mentioned that the current management and the prevalent hospital culture was not, or hardly, ready for this advanced feature. This supports the estimation that the model to be developed has to be able to be implemented for different maturity levels of not only Healthcare ICT departments, but the hospital managements or the overall hospital cultures.

Regarding application alignment and integration, the necessity of a reduction of the number of applications and thus the need for application integration within the non-medical applications was emphasized by most experts. Again, it became clear that the degree and type of application alignment and integration has to be clarified for every non-medical subject-area individually, depending on the prevalent situation. For the alignment and integration procedure, the technical measures presented by Schwinn (2005) (cf. Appendices 4 + 5) were generally found to be fit also for the hospital context. However the model should be simplified for the manageability and acceptance within the assessed rather low maturity level of hospitals and it should include the idea of iterations and documentation as well as some specific healthcare aspects. The consolidated answers concerning the actions, the outputs as well as the remarks about the importance for the healthcare context are summarised in Appendix 8.

The analysis of the assessed pressures/triggers, suggested measures, expected risks/challenges and benefits for both the external political, economic, social, technological, legal, ecological view and the internal views of finances, management, operations/business practices, hospital culture and healthcare IT of application integration and alignment led to the tabular summary shown in Appendix 8.

In terms of the internal and external context, it became clear that the external aspects within the complex and mainly politically driven healthcare context can hardly be influenced by aligning the non-medical software applications. While it seems important knowing what is happening and being aware of it and ready for steps to be taken if necessary, an active external influence - apart from the cooperation with software providers and consultants - seems hardly possible within the context. One finding therefore is that the focus must be be put much more on the internal, influenceable context, specifically on the internal stakeholder involvement. Looking at the internal context, the increasing cost pressure seems to increase the necessity of software application integration and alignment, particularly in the context of KPI configuration because the increasing cost awareness seems to lead to an augmented demand for (digital) KPI reporting as a basis for reaching more efficiency. According to the interviewed experts, the proposed internal measures should have a favourable cost-benefit relationship, should consider clear and standardised definitions, should be user friendly, should include adequate stakeholder involvement and should contribute to more appreciation for ICT. However, according to the interviewed experts, there seem to be numerous expected challenges to be taken into account: On one hand, ICT in hospitals is complex, on the other hand ICT maturity and ICT affinity are considered to be (rather) low. The development of ICT in hospitals in the past as described in subsection 2.3.2.1 still seems to have a big influence on the daily business of hospital ICT managers and once again, stakeholder management turned out to be a major challenge in this context. As expected benefits, the

interviewed experts mainly saw more transparency, better manageability, more efficiency and therefore cost reduction and more cooperation with other stakeholders.

The assessment of the stakeholders to be considered/involved in the integration or alignment of non-medical support service applications revealed that, depending on the context, an encompassing list has to be considered as the summarised stakeholders in Appendix 8 show.

## 4.1.2.9 Critical Reflection of the Qualitative Research Undertaken in the Second Iteration of the "Theorising" Phase

The critical reflection is conducted based on the quality criteria framework by Gerber et al. (2018). As outlined in section 3.4, in this subsection, firstly integrity and trustworthiness and secondly the contextual rigour demonstrated in this iteration will be discussed.

# 4.1.2.9.1 Critical Reflection on Integrity and Trustworthiness in the First Iteration of the "Theorising" Phase

The research motivation, goal, context and the research design were explicitly outlined and verified by an ethical board. Due to the context of the research question, no personally sensitive or privately critical questions were asked. All the experts were adults with the possibility to decide personally and consciously about the intensity of their interview participation (informed consent). To enable them to decide about their participation, they were provided with background information about the research context and goal and the researcher's motivation. There was no monetary or power dependency between the researcher and the interviewees at any time. The risk for conducting the interviews can be judged as very low and safety for all involved people during the interview was given as far as safety can be guaranteed. The interviewees were nevertheless again informed that all the data would be anonymized and that it was their right to abort the interview at any time or to withdraw their statements. Throughout the interview, a respectful, professional conduct was maintained. After the interview, the interviewees could state if they were interested in being informed about the further development, which all interviewees did. During the data analysis done digitally by one researcher, the safety aspect in the research context was not a particular concern and could be ensured at any time. As the data was already anonymized in the transcription, confidentiality and anonymity was given. By processing the analysis on a secured and backed up university computer, data protection could be ensured as far as possible. The research design was deliberately set up in a method pluralistic manner; this second iteration was consciously declared as the basis for the building phase, a further dissemination of the results was not undertaken, discussions of impacts for stakeholders were therefore not conducted. Member checks were also not applied as the following iterations can be seen as a form of participant feedback, further developing of the context.

## 4.1.2.9.2 Critical Reflection on Contextual Rigour in the First Iteration of the "Theorising" Phase

The sampling strategy and participation of this iteration can be summarised as shown in Table 16.

Method	Popu- lation	Sampling	Effective sample size	Hospital profile	Partici- pant profile/ Functio n
Semi- structured expert interviews (QUAL)	216 hospi-	non-probability, purposive heterogeneous sampling by people (hospital ICT staff/managers concerned with non- medical applications and/or hospital ICT architecture)	Total of 12 experts		
	tals		2	General hospitals, Centrum care (Level 1, University Hospitals)	ICT
			6	General hospitals, Centrum care (Level 2)	ICT
			1	Psychiatric clinics (Level 1)	ICT
			3	Rehabilitation clinics and Special clinics (Surgery, Gynae- cology/Neonatology, Paediatrics, Geriatrics, Diverse)	ICT

Table 16: Summary of sampling strategy and participation in the second iteration of the "Theorising" phase

When testing the quality of the sampling according to Boyatzis (1998), the sufficient variety of units of analysis can be classified as given: The number of interviewed experts is in the suggested range of 12 – 30 within a heterogeneous population according to Saunders et al. (2016, p. 297), even more when considering that they represented more than 30 hospital (sub-)entities, including all the different categories of centrum care, primary care, psychiatric clinics and rehab/special clinics. In addition, throughout the conduct of interviewing, a certain saturation of the answers according to Kelle and Kluge (2010) could be recognized, also indicating that the size of the sample was adequate. The experts as representatives of their field of action – management of non-medical support service applications in hospitals – according to Flick (2016) turned out to be a good start for the research context.

The pre-testing of the interview guideline with several experts in the field not involved in the interview process itself was a specific measure to enhance the quality of the interview guideline and to ensure a context-correct language. The fact that the researcher as interviewer already had theoretical and practical experience with interviewing experts and managers, as well as expertise in the field, an important requirement to capture complex context in reduced time according to Flick (2016), Lamnek (2010), Liebold and Trinczek (2009), Trinczek (2009) and Wroblewski and Leitner (2009) was given. At the same time, the peculiar situation of expert roles for both the interviewer and the interviewee discussed by Liebold and Trinczek (2009) and Obelené (2009) and the thus necessary balancing act between openness in order to capture different aspects and structuring with regard to scope and future analysis had to be taken into consideration. The interview guideline was therefore the basis for orientation throughout the interviews. In addition, a mix of open and semi-structured questions was used in order to reduce the risk of influencing according to Flick (2016). The risk of conscious deception or mixing the roles of expert and private person discussed by Meuser and Nagel (2009) was rather low because no personally sensitive or privately critical questions were asked and even more as the interviews were not tape recorded (Flick, 2016).

According to Brinkmann and Kvale (2015), Dresing et al. (2015), Easterby-Smith et al. (2012), Kuckartz (2010), Moustakas (1990) and Wilson (2014), the interviewer has to decide on different aspects of data collection in the specific context balancing confidentiality, comfort and thus trust, the goal of data generation and also the effort-benefit-relationship. As the goal of the interviews in the "Theorising" phase was to obtain information with regard to developing a model, a word-for-word transcription was found an inappropriate basis even more as by translating the German answers of the experts into English for the documentation of the thesis, a

heuristic reduction of the answers and a smoothing of the interviews by translating according to Kuckartz (2010) and Mayring (2016) occurred. This circumstance potentially influenced the quality of the data collection.

As the interviews were completely coded and analysed by one researcher, divergence of data handling was, on one hand, minimized according to Lamnek (1995) and Mayer (2009). On the other hand, inter-coder reliability according to Mayring (2010) and Kuckartz (2010) could not be assured. In order to have a research pragmatic number of groups according to Lamnek (2010) and Kluge (1999), a reduction and simplification of dimensions had to be applied. This happened with the awareness that with a reduction, important information could be lost. To minimize this impact, Kluge's (1999) suggestion to consider the empirical distribution and to focus on the research goal was deliberately kept in mind. Regarding the applied deductive-inductive creation of categories, Kelle and Kluge (2010) emphasize that an iterative integration of empirical and theoretical steps make a good qualitative research and the creation of types in a theoretical and empirical combination is declared as particularly suitable to reach this goal. The fact that the expert interviews were only one part in the multi-method research approach, disadvantages of the applied method could potentially be compensated by methods in the following research steps as proposed by Flick (2016) and Bogner and Menz (2005).

Assessing the overall qualitative quality criteria adequate for this phase, the intersubjective transparency and indication according to Boyatzis (1998), Flick (2007), McLeod (2011), Saunders et al. (2016), Steinke (1999) and Yardly (2015) can be assessed as given, due to the particularly detailed documentation of personal anticipations, the involvement of the researcher, the data and information sources, the decisions and challenges, the appropriateness of the method choice and the choice of sample as well as the indication of the limitations and underlying understanding. With the explicit documentation, explanation and reasoning of the conducted research steps and procedures, the intersubjective transparency and indication according to McLeod (2011), Steinke (1999), Saunders et al. (2016) and Yardly (2015) as quality criteria for the qualitative research was ensured. The methods to collect and analyse the data can be assessed as pragmatic and adequate to the context and the findings generated in this qualitative research in the "Theorising" phase can be declared as empirically anchored according to Steinke (1999) and thus fit as a basis for the "Building" phase. Nevertheless, it must be emphasized that they were interim results, lacking evaluation and validation at this stage.

## 4.1.2.10 Chapter Summary of the Second Iteration of the "Theorising" Phase

The goal of the second iteration of the "Theorising" phase was to collect information about the internal and external environment of the hospital ICT dealing with non-medical support service software applications to thoroughly understand the problem and to investigate the necessary aspects to integrate in the model.

Methodologically, twelve problem-centred, theory generating, semi-structured, face-to-face expert interviews with hospital ICT staff/managers concerned with non-medical applications/ICT architecture recruited in a non-probability, purposive heterogeneous sampling approach were conducted. The recorded interviews were transcribed, coded and categorized and the findings reported and interpreted.

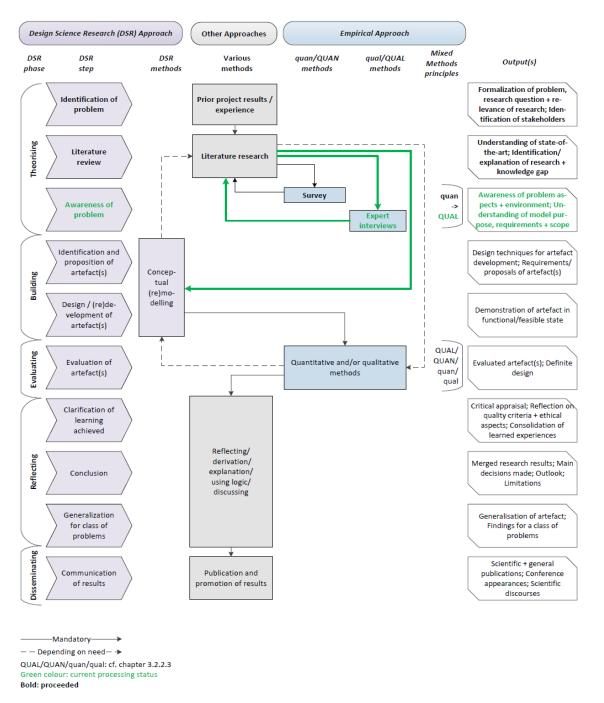
The summarised conclusions of this iteration are:

- The model has to provide the possibility to assess and deal with every non-medical support subjectarea individually.
- The model has to allow adaptations, depending on the maturity levels of ICT and/or hospital management and/or overall hospital culture.

- The model has to clearly focus on stakeholder management and stakeholder involvement rather than technical aspects.
- The model should encompass a vast list of potential stakeholders to be considered.
- The model should have a favourable cost-benefit relationship and should be well understandable in order to ensure manageability and acceptance.
- The model should include the idea of iterations.
- The model should explicitly include the aspect of documentation.
- The procedure should involve an assessment of the needs and the existing reports for KPIs, an analysis of the existing application context and a specification of the technical needs in order to implement the found solution.
- The timing to introduce a model in the presented context seems to be favourable.

The results provided the basis for the conceptual modelling, however also showed the need for more literature reviews in specific topics, e. g. stakeholder management (in healthcare).

In Figure 36, the qualitative research conducted in the first iteration of the "Theorising" phase is shown within the overall research design.



#### Research Design - Second Iteration of Theorising Phase (based on Gerber et al., 2018, p. 7)

Figure 36: Illustration of the qualitative research in the second iteration of the "Theorising" phase within the overall research design

## 4.1.3 Summary of "Theorising" Phase

The goal of the "Theorising" phase according to Gerber et al. (2018) (cf. Figure 19) was to identify the problem, to define the scope of literature research for the existing background, theories and solutions and to gain awareness and a deeper understanding of the problem and to thereby obtain the basis for the procedure reference model to be developed according to the research aim (cf. subsection 1.3.1).

The application of a sequential exploratory mixed methods approach according to Creswell (2014) and Creswell and Plano Clark (2018) (cf. subsection 3.2.2.3) combining a quantitative survey with qualitative expert interviews as a basis for the following "Building" phase turned out to be suitable, not only showing the relevance of the research question but also delivering the necessary data for building the artefact.

## 4.2 Actions Conducted in the "Building" Phase

Two iterations were conducted within the "Building" phase. In this section, the general conditions and objectives of the model and the modelling for both iterations will be described followed by the descriptions of the modelling actions of both modelling iterations, a critical reflection of the actions conducted in this phase and a chapter summary.

### 4.2.1 General Conditions / Objectives of the Model and the Modelling

After the data collection and analysis in the "Theorising" phase (cf. section 4.1), the "Building" phase with the goal to construct a model answering the research question (cf. section 0) could be initiated. In this subsection, the different actions conducted throughout the building phase will be explained, beginning with the first building iteration, followed by the second re-design iteration. All actions undertaken in the "Building" phase were based on the pragmatic basic belief (cf. section 3.1), the design-oriented Design Science Research principles (cf. subsection 3.2.2.2 et seq.) and particularly following the soft modelling approach described by Pidd (2004) and Pidd (2009) (cf. subsection 3.2.6). The understanding of the role of the modeller throughout the (re-)building is illustrated in Figure 20.

## 4.2.2 Modelling Actions Conducted in the First Iteration of the "Building" Phase

In this subsection, the actions conducted in the first modelling iteration of the "Building" phase will be explained in detail, including the explanation of the relevant content to involve based on the analysis, the derivation and choice of the model types, the notations and tools, the development of the modelling structure and the modelling methods.

## 4.2.2.1 Relevant Content to Involve from Analysis in the First Iteration of the "Building" Phase

In terms of building the model, the analysis of the qualitative iteration in the "Theorising" phase (cf. subsection 4.1.2.7) revealed that the model has to

- offer the possibility to assess and deal with every non-medical subject-area individually
- be as simple as possible for the manageability and acceptance within the assessed rather low maturity level of hospitals
- include the idea of iterations
- ensure documentation
- allow individual adaptation dependent on the very heterogeneous current situations and landscapes

In terms of the procedure, the analysis of the data indicated that three different contexts have to be recognized and included:

- an assessment of the needs and the existing reports for KPIs within the operational level under assessment
- an analysis of the existing application context within the overall application landscape or software architecture, in order to assess the potential degree of aggregation and integration
- a specification of the technical needs in order to implement the found solution

In terms of stakeholders, the analysis of the data showed that a wide range of internal and external stakeholders have to be taken into account. Appendix 8 summarises the analysed stakeholder clusters proposed to be included in the further modelling process. The analysis also revealed that stakeholder management should be a substantial part within the model to be weighted more than the technical implementation aspects.

## 4.2.2.2 Derivation and Choice of Model Types in the First Iteration of the "Building" Phase

As the research aim defined a procedure reference model as the outcome, the choice of model was set. The inherent setup of a metamodel for the procedure reference model was also given as a requirement (cf. subsection 2.6.2.1). The necessity for individual adaptation of the procedure depending on the needs and the current situation of a hospital or department brought about the necessity to divide the procedure reference model into component models (cf. subsection 4.2.2.1).

## 4.2.2.3 Derivation and Choice of Modelling Notations in the First Iteration of the "Building" Phase

The various proposed notations for different kinds of models are explained in subsection 2.6.2. As described in subsection 4.2.2.1, a broad understanding and acceptance of the model notation by different stakeholders and the allowance of individual adaptation were aimed at. Thus, relatively easy to understand graph-based, semi-formal, standardized and widely accepted notations like Event Driven Process Chains (EPC), Unified Modelling Language (UML), Business Process Management Notation (BPMN), Entity Relationship Diagram/(modified) Chen notation (ERD or ERMN), flow chart/workflow or system diagram/system flow charts as described in subsection 2.6.3 were considered. Due to the fact that the output was to be a procedure reference model showing processes in a business context, the BPMN notation according to Allweyer (2010), BPMN Offensive Berlin (2011), Freund and Rücker (2017) and OMG (2011) was chosen for the procedure reference model and the component models (details about BPMN cf. subsection 2.6.3). As the goal of the metamodel was to show the relationships of the different elements of the procedure and component models, an Entity Relationship Modelling Notation (ERMN) according to Academic dictionaries and encyclopaedias (n.d.), Chen (1976), Chen (1981), Chen (1991) and Chen (2002) was chosen (details cf. subsection 2.6.3).

#### 4.2.2.4 Choice of Modelling Tools in the First Iteration of the "Building" Phase

For the – in the "Theorising" phase assessed – need o model adaptability, out of the range of possible modelling tools described in subsection 2.6.3, only widely accessible and implemented tools were considered. As Microsoft Office applications are commonly implemented and used in practice and thus also in hospitals, Microsoft Visio was applied for setting up the models and Microsoft Excel for the input documents, using the integrated features of both modelling languages, ERMN and BPMN.

#### 4.2.2.5 Modelling Methods in the First Iteration of the "Building" Phase

Out of the modelling methods mentioned in the Design Science Research Cycle for Business and Management Research in Figure 19 within the "Building" phase, applying experience, creativity, principles of form and function and using logic were consciously used.

# 4.2.2.6 Development of Modelling Structure / Layout in the First Iteration of the "Building" Phase

In terms of structure and layout, the aspects identified in the data analysis of the second iteration of the "Theorising" phase (cf. subsections 4.1.2.7 and 4.2.2.1) were integrated as follows:

- The content of the layout was deliberately kept as simple and reduced as possible, using intuitive symbols.
- The need for iterations was picked up in two ways: the possibility to iterate between the two iterations and between the processes of each iteration.
- The documentation was integrated via two explicit input documents.
- Stakeholders were visually placed in the centre of the model and in addition, a specific stakeholder documentation was introduced.
- The model was set up in a generic manner enabling the application for every subject-area.

As illustrated in Figure 37, integral parts of the procedure reference model turned out to be

- six component models
- two input documents
- one metamodel
- one documentation

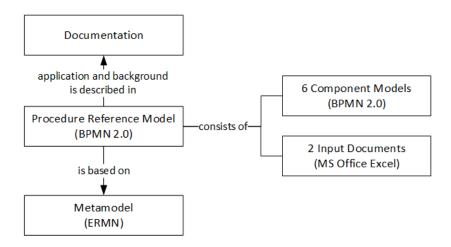


Figure 37: Illustration of Procedure Reference Model including its integral parts

The detailed description and explanation of all aspects of the model proposition in the first iteration of the "Building" phase, including the components model, the input documentation and the metamodel can be found in the documentation in Appendix 9.

## 4.2.2.7 Critical Reflection of the Building Actions Undertaken in the First Iteration of the "Building" Phase

The critical reflection is conducted based on the quality criteria framework by Gerber et al. (2018). As outlined in section 3.4, firstly integrity and trustworthiness and secondly the contextual rigour demonstrated in this iteration will be discussed.

# 4.2.2.7.1 Critical Reflection on Integrity and Trustworthiness in the First Iteration of the "Building" Phase

The research motivation, goal, context and the method pluralistic research design were explicitly outlined – also for the "Building" phase. As the modelling was done by the author and since no interaction with other people took place and no personal data was processed, all ethical aspects concerning further participants could be omitted in this iteration. During the modelling done digitally by one researcher, the safety aspect in the research context was not a particular concern and could be ensured at any time. By processing the analysis on a secured and backed up university computer, data protection could be ensured as far as possible.

# 4.2.2.7.2 Critical Reflection on Contextual Rigour in the First Iteration of the "Building" Phase

With the decision to apply the Design Science Research approach, the inherent corresponding quality criteria were explicitly observed, not only during the setup of the research design, but particularly during the modelling actions in the first iteration of the "Building" phase as documented in the subsections 4.2.2 et seq. This first building iteration was deliberately declared to be evaluated in a next iteration in order to assess the degree of utility, practicability and viability.

## 4.2.2.8 Chapter Summary of the First Iteration of the "Building" Phase

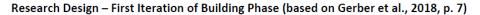
The goal of the first iteration of the "Building" phase according to the Design Science Research Principles based on Gerber et al. (2018) (cf. Figure 19) was to present a tentative design of a procedure reference model according to the research aim (cf. subsection 1.3.1). Based on existing theories and propositions for building and evaluating procedure reference models and also based on the identified relevant content to involve from the analysis of the second iteration of the "Theorising" phase (cf. subsection 4.1.2.7), in a first modelling iteration, the following outputs were generated, applying experience, creativity, principles of form and function and logic as modelling methods:

- a procedure reference model including six component models constructed with the BPMN 2.0 notation using Microsoft Visio as a modelling tool
- an underlying metamodel in the Modified Chen Notation also using Microsoft Visio as a modelling tool
- two model input documents set up in Microsoft Excel
- a documentation explaining the context and the application of the model

Details can be found in Appendix 9.

The model including its integral parts could be demonstrated to the extent that a first evaluation iteration was possible.

In Figure 38, the modelling actions conducted in the first iteration of the "Building" phase are shown within the overall research design.



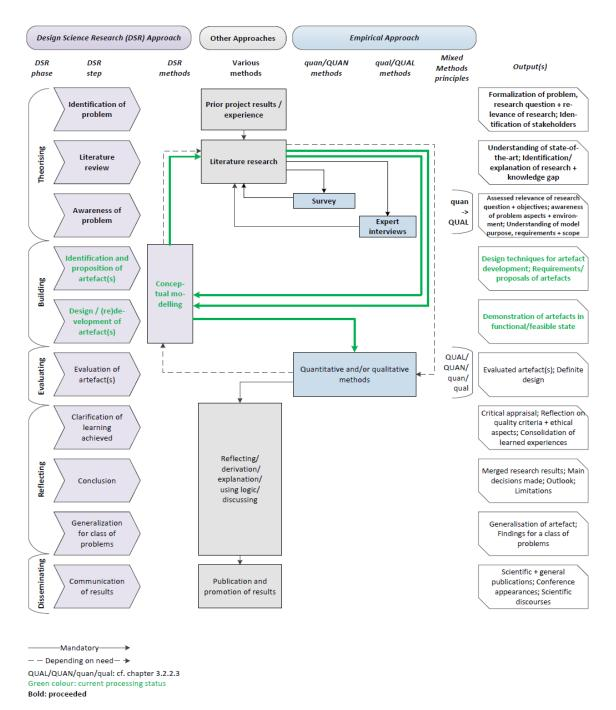


Figure 38: Illustration of the modelling actions in the first iteration of the "Building" phase within the overall research design

# 4.2.3 Modelling Actions Conducted in the Second Iteration of the "Building" Phase

The goal of the second iteration of the "Building" phase was to implement the findings from the first iteration of the "Evaluating" phase (cf. subsection 4.3.1 et seq.) in order to reach an increased model quality. In this subsection, the relevant content to involve for the model adaptation derived from the analysis of the first iteration of the "Evaluating" phase, the applied re-modelling methods and the final procedure reference model are presented.

# 4.2.3.1 Relevant Content from the Analysis of the First Iteration of the "Evaluating" Phase to Involve in the Second "Building" Iteration

The analysis of the first iteration of the "Evaluating" phase (cf. subsection 4.3.1.8) reveals the following actions needed for the re-building:

Corrections in models:

- changing of "Transaction" into "Grouping" in meta and procedure model
- inclusion of "(Sub)Process" in meta and procedure model
- alignment of term "Activity"
- introduction of missing "No" in II.R4 in component model

Improvements in models:

- introduction of consistent colours in models and input documents
- reduction of in-/output documents: drop illustration within procedure model, shorter names incl. indication of Excel in procedure model; use gained space for more detailed illustration (particularly for remaining texts)
- emphasize text before lines
- better visibility of IDs in procedure and component models
- introduction of arrow heads in procedure and component models
- check for possibility of summarising for small contexts

Nice to haves in models:

- two-directed ERM notation in metamodel
- check for clearer differentiation between I as a letter and I as a Roman number
- easier connection between Excels and documentation
- check for 3D illustrations

Corrections in in-/output Excels:

- exchange of underline for main stakeholder with another symbol (e. g. asterisk)
- verification of correctness of all links

Improvements in in-/output Excels:

- introduction of grouping function, enable further clustering
- introduction of legend / comments for explanations also in Excel 2
- introduction of more indications about KPI background in Excel 2
- interlinking of Excels

• introduction of indication on how to adjust comment cells in Excel

Nice to haves in-/output Excels:

- marking of fields with comments or dropdown possibilities
- check for further merging possibilities of cells
- automation of documents

Corrections in documentation:

 corresponding corrections of describing text in documentation according to above-mentioned changes.

Improvements in documentation:

- explicit indication of effort-benefit-relationship / expected benefit of model application
- more practice-oriented structure and formulations

Nice to haves in documentation:

• link between documentation and model / input documents

## 4.2.3.2 Re-Modelling Methods applied in the Second Iteration of the "Building" Phase

As in the first iteration of the "Building" phase (cf. subsection 4.2.2.5), experience, creativity, principles of form and function and logic were consciously used out of the modelling methods mentioned in the Design Science Research Cycle for Business and Management Research by Gerber et al. (2018) in Figure 19.

# 4.2.3.3 Actions conducted in the Second Iteration of the "Building" Phase based on the Analysis of the First Iteration of the "Evaluating" Phase

Based on the inputs described in subsection 4.2.3.1, the corrections were made and improvements were applied as far as possible, most importantly

- the introduction of consistent colours in all artefacts
- the specification of model representations
- the re-structuring of the documentation.

Further inputs were examined, however could not be or were not implemented:

- The introduction of links between the Microsoft Word, Visio and Excel documents is technically
  impossible in the given context. The interlinks of the documents will therefore be introduced on html
  basis, once the thesis and thus the documents will officially be published and therefore freely
  uploadable.
- The grouping function within Microsoft Excel can only be used by introducing additional columns or by implementing macros. However, additional columns would make the table even more complex and macros would impede the implementation of the model artefacts depending on the used configuration, thus contradicting the objective of having a freely available and widely implementable reference model.

- The two-directed ERM notation in the metamodel as suggested by one expert was not pursued, because firstly, the chosen notation is a widely implemented and accepted notation in the field and secondly, because this notation was generally approved by all other interviewed experts.
- The 3D illustrations suggested by one expert were also not implemented firstly because the chosen modelling notation does not include a three dimensional illustration and secondly once again, because all other interviewed experts assessed the chosen notation as appropriate.

# 4.2.3.4 Critical Reflection of the Modelling Actions Undertaken in the Second Iteration of the "Building" Phase

The critical reflection is conducted based on the quality criteria framework by Gerber et al. (2018). As outlined in section 3.4, firstly integrity and trustworthiness and secondly the contextual rigour demonstrated in this iteration will be discussed in this subsection.

# 4.2.3.5 Critical Reflection on Integrity and Trustworthiness in the Second Iteration of the "Building" Phase

The critical reflection on integrity and trustworthiness in the second iteration of the "Building" phase turned out to be identical to the critical reflection on integrity and trustworthiness in the first iteration of the "Building" phase (cf. subsection 4.2.2.7.1).

# 4.2.3.6 Critical Reflection on Contextual Rigour in the Second Iteration of the "Building" Phase

As outlined in subsection 4.2.2.7.2, with the decision to apply the Design Science Research approach, the inherent corresponding quality criteria were explicitly observed, not only during the setup of the research design and the modelling actions in the first iteration of the "Building" phase, but also in this second iteration of the "Building" phase, where the design aspects could be enhanced due to a systematic assessment and validation based on existing frameworks during the first iteration of the "Evaluating" phase (cf. subsection 4.3.1). The epistemic validation was explicitly planned to be assessed in the second iteration of the "Evaluating" phase.

# 4.2.3.7 Chapter Summary of the Second Iteration of the "Building" phase – Presentation of the Procedure Reference Model and its Integral Parts

The goal of the second iteration of the "Building" phase was to implement the findings from the first iteration of the "Evaluating" phase in order to reach a better model quality. Based on the analysis of the first iteration of the "Evaluating" phase (cf. subsection 4.3.1.7), the procedure reference model including its integral parts was corrected where necessary, slightly redesigned and adapted. The major re-modelling actions were

- the introduction of consistent colours in all artefacts
- the specification of model representations
- the re-structuring of the documentation

The re-modelled and finalised artefacts are presented in the following subsections.

In Figure 39, the modelling actions conducted in the second iteration of the "Building" phase are shown within the overall research design.

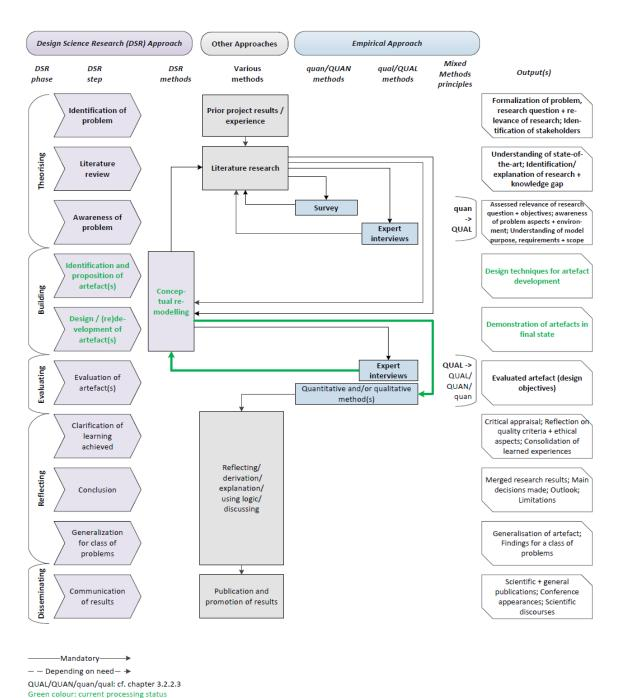




Figure 39: Illustration of the modelling actions in the second iteration of the "Building" phase within the overall research design

**Bold: proceeded** 

# 4.2.3.8 Procedure Reference Model for the Alignment of Non-Medical Support Service Applications in Hospitals

The procedure reference model for the alignment of non-medical support service applications in hospitals consists of

- the illustration of the model including the legend of its corresponding modelling language notation
- six component models including a tabular step by step instruction
- two input documents in Microsoft Excel table form
- the documentation for application, explaining how to apply the model

The procedure reference model for the alignment of non-medical support service applications in hospitals is presented in Figure 40 and its corresponding modelling language notation is shown in Figure 41.

The procedure reference model consists of two iterations:

- the KPI Assessment Iteration [I] and
- the Socio-technical Analysis Iteration [II]

Each iteration consists of three component models.

The KPI Assessment Iteration [I] includes the three sub-processes

- KPI Stakeholder Involvement Assessment
- KPI Parameter Assessment
- KPI Reporting Need Assessment

The Socio-technical Analysis Iteration [II] includes the three sub-processes

- Stakeholder Management
- KPI Reporting Implementation Analysis
- Application Alignment Analysis

The stakeholder management was put in the centre of the model also visually as preceding findings had shown that the crucial part was not the technical implementation, but the stakeholder management.

The primary procedure principle is iterativeness, both within as well as between the two iterations. The iterations can, according to the specific need, be proceeded in varying sequence as often as necessary and/or desired.

All model parts, the input documents and the documentation will – after the approval of this thesis – be freely accessible and will be able to be used and adapted according to the need of the implementation context.

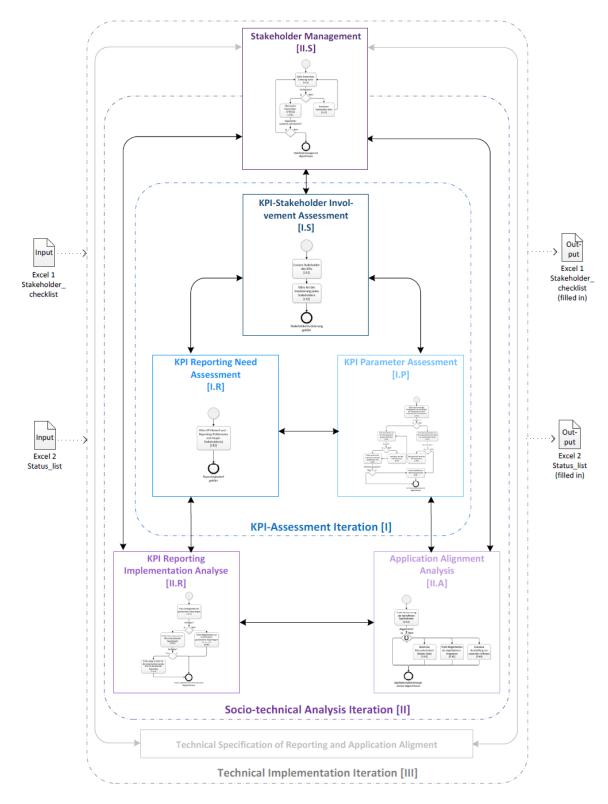


Figure 40: Procedure reference model for the alignment of non-medical support service applications in hospitals

### Modelling Notation BPMN 2.0

based on Allweyer (2010), BPMN Offensive Berlin (2011), Freund & Rücker (2017) and OMG (2011)

	Activity: Denotes a unit of work
	Sub-process: Denotes a part of an entire process
	Group: Groups graphical elements of a category
$\downarrow$	Sequence flow: Defines the succession of the tasks
♪ \$	Iterations: Indicate the possible repetitions of activities
$\bigcirc$	Start: Beginning of a process
0	End: End of a process
$\sim$	Exclusive gateway: Exclusive decision; only one of the paths can be continued
$\langle 0 \rangle$	Inclusive gateway: Inclusive decision; at least one path is has to be continued
Input	Input: Document/Template necessary for task
Out- put	Output: Document specified in the course of the task; can be the input for another task
······>	Data association: Link data objects with activites, processes or transactions
	Blue colour: KPI Assessment Iteration [I]
	Purple colour: Socio-technical Analysis Iteration [II]
	<b>Grey colour</b> : Content is out of scope of this documentation, information is displayed to show the broader context
[ x.y.n]	Abbreviation for a unequivocal ID of the respective activity according to the principle Iteration.Sub-process-Initial.Number

Figure 41: Modelling language notation of procedure reference model for the alignment of non-medical support service applications in hospitals

## 4.2.3.9 Component Models

The procedure reference model for the alignment of non-medical support service applications in hospitals consists of six component models showing the sub-processes

- KPI Stakeholder Involvement Assessment
- KPI Parameter Assessment
- KPI Reporting Need Assessment
- Stakeholder Management
- KPI Reporting Implementation Analysis
- Application Alignment Analysis

The component models are displayed in Figure 42 – Figure 47, each complemented with a tabular explanation of the process steps as shown in Table 17 – Table 22.

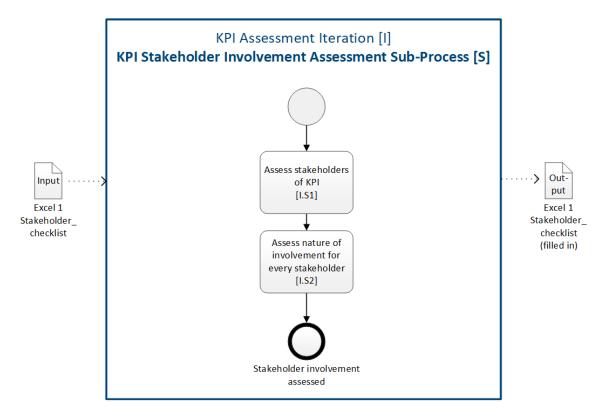


Figure 42: Component Model KPI Stakeholder Involvement Assessment

ID	Activity	Explanation
I.S1	Asses stakeholders of KPI	The input document serves as a checklist for identifying the stakeholders of the desired/required KPI. The goal is that all the essential stakeholders from the different areas are known in order to facilitate stakeholder management The input document has to be filled in accordingly.
1.S2	Assess nature of involvement for every stakeholder	In order to derive the stakeholder management measures, it is important to clarify in what form and to what extent a stakeholder is involved in the further process. The input document has to be filled in accordingly.

Table 17: Tabular Explanation KPI Stakeholder Involvement Assessment

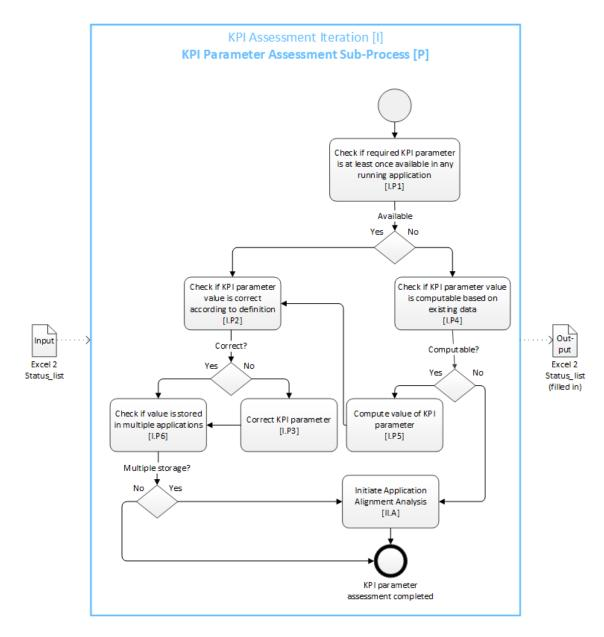


Figure 43: Component KPI Parameter Assessment

ID	Activity	Explanation
I.P1	Check if required KPI parameter is at least once available in any running application	Is the desired/necessary KPI and its parameters available at least once in any application? The input document has to be filled in accordingly.
I.P2	Check if KPI parameter value is correct according to definition	Is the desired/necessary KPI and its parameters correct according to the KPI definition (either defined in-house or under https://www.zhaw.ch/en/lsfm/institutes- centres/ifm/about-us/hospitality-management/fm-in- healthcare/remos/kenkas/. The input document has to be filled in accordingly.
I.P3	Correct KPI parameter	If the value is not correct according to the definition, it has to be corrected with the appropriate measures. The input document has to be filled in accordingly.

Table 18: Tabular Explanation KPI Parameter Assessment

Continued

Table 18: Tabular Explanation KPI Parameter Assessment - Continued

LP4	Check if KPI parameter value	If the desired/necessary KPI parameter value is not yet
1.1 4	-	
	is computable based on	available, check if the value can be calculated according to the
	existing data	definition on the basis of the available partial values.
		The input document has to be filled in accordingly.
I.P5	Compute value of KPI	If the desired/necessary KPI parameter values can be
	parameter	calculated on the basis of available partial values, the
		calculation has to be executed.
		The input document has to be filled in accordingly.
I.P6	Check if value is stored in	In order to avoid redundancies, check if the KPI parameter is
	multiple applications	stored in multiple applications.
		The input document has to be filled in accordingly.
IIA	Initiate Application Alignment	cf. Figure 47 and Table 22
	Analysis	
	(II.A)	

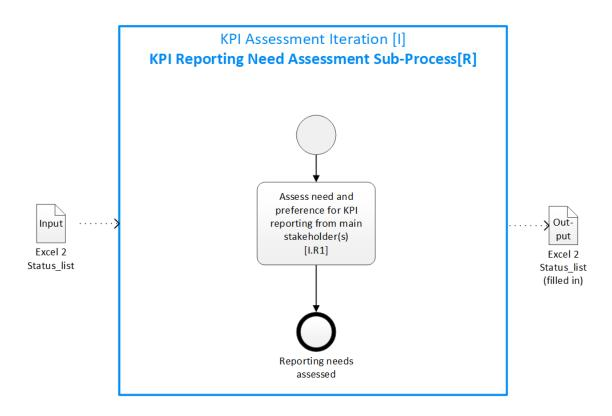


Figure 44: Component Model KPI Reporting Need Assessment

ID	Activity	Explanation
I.R1	Assess need and preference for KPI reporting from main stakeholder(s)	The input document supports the assessment of the KPI need and the reporting preferences. The goal is to carry out the KPI reporting as optimally as possible with respect to the cost- benefit relationship. The input document has to be filled in accordingly.

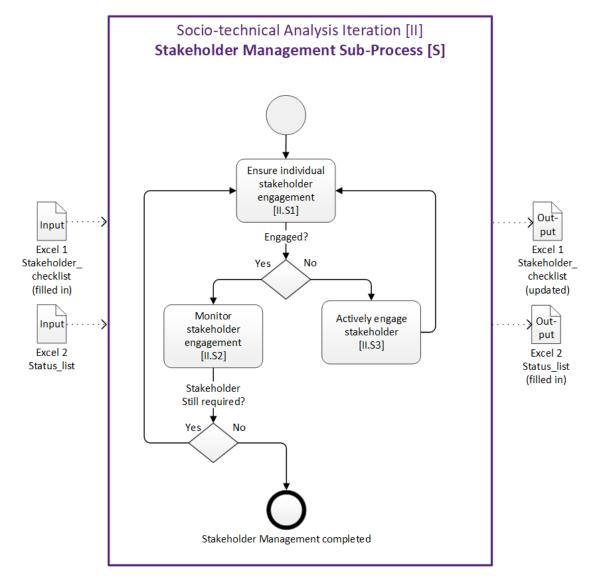


Figure 45: Component Model Stakeholder Management

ID	Activity	Explanation
II.S1	Ensure individual stakeholder engagement	In addition to the content and technological related aspects, it is important, to pursue sensible stakeholder management. It is important that the engagement of stakeholders is continuously secured. The input document has to be filled in accordingly.
II.S2	Monitor stakeholder engagement	The assurance of stakeholder engagement has to be consciously monitored regularly. The input document has to be filled in accordingly.
II.S3)	Actively engage stakeholder	If the engagement of stakeholders is not secured, the engagement has to be actively induced. The input document has to be filled in accordingly.

 Table 20: Tabular Explanation Stakeholder Management

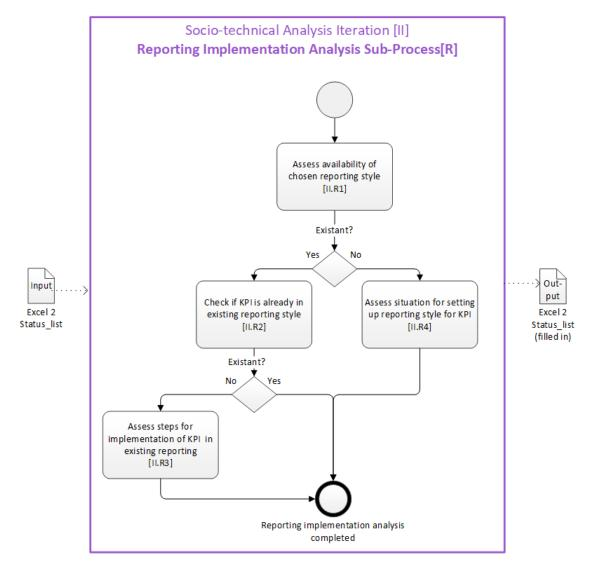


Figure 46: Component Model KPI Reporting Implementation Analysis

ID	Activity	Explanation
II.R1	Assess availability of chosen reporting style	It must be clarified whether the desired reporting style of the main stakeholder is already being applied. The input document has to be filled in accordingly.
II.R2	Check if KPI is already in existing reporting style	If the reporting style is available, clarify if the concerned KPI is already or could be configured. The input document has to be filled in accordingly.
II.R3	Assess steps for implementation of KPI in existing reporting	If the concerned KPI is not yet configured in the desired reporting style, check if the KPI can be implemented. The input document has to be filled in accordingly.
II.R4	Assess situation for setting up reporting style for KPI	If the reporting style is not available, check if the desired reporting style can be set up and implemented. The input document has to be filled in accordingly.

Table 21: Tabular Explanation KPI Reporting Implementation Analysis

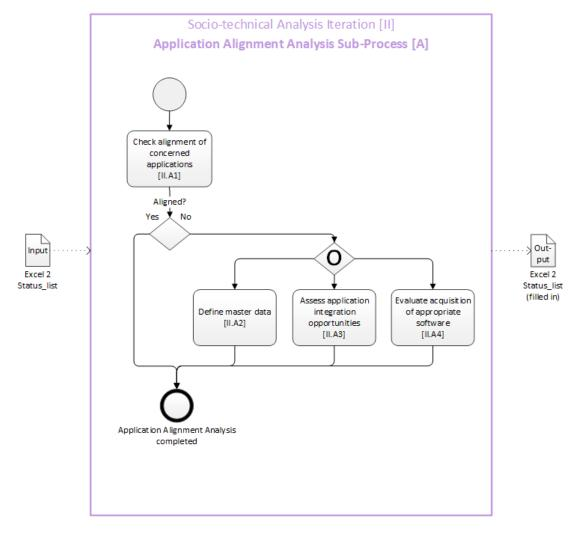


Figure 47: Component Model Application Alignment Analysis

Table 22: Tabular Ex	rolanation Application	Alianment Ana	lvsis
		і лііўнінені ліа	iyəiə

ID	Activity	Explanation
II.A1	Check alignment of concerned applications	The goal is to reach a compatible, redundancy-free application alignment. Therefore, it must be clarified whether the applications involved in the KPI reporting are aligned. The input document has to be filled in accordingly.
II.A2	Define master data	If the applications involved in the KPI reporting are not aligned, it has to be clarified which of the existing systems is the leading one. The input document has to be filled in accordingly.
II.A3	Assess application integration opportunities	If the applications involved in the KPI reporting are not aligned, the possibilities for an application integration should be assessed. The input document has to be filled in accordingly.
II.A4	Evaluate acquisition of appropriate software	If the applications involved in the KPI reporting are not aligned, the acquisition of a suitable software can be evaluated. The input document has to be filled in accordingly.

The application of the component models in practice is described in detail in the documentation in Appendix 10.

## 4.2.3.10 Input Documents

There are two input documents of the procedure reference model for the alignment of non-medical support service applications:

- Excel1\_Stakeholder\_checklist.xlsx
- Excel2\_Status\_list.xlsx.

Both documents contain a neutral template in the first sheet and then 15 sheets pre-filled with the KPIs developed by Gerber et al. (2017a) for every non-medical support service (cf. subsections 2.4.2).

Figure 48 illustrates the first sheet and as such the neutral template of the input document Excel1\_Stakeholder\_checklist, Figure 49 exemplary for all subject-areas the second sheet of the Excel1\_Stakeholder\_checklist, subject-area "Procurement". The same applies for Figure 50 showing the first sheet and as such the neutral template of the input document Excel2\_Status\_list and Figure 51 the second sheet of the Excel2\_Status\_list, again exemplary for all subject-areas the subject-area "Procurement". A legible version of the documents can be found in Appendix 11 and Appendix 12.

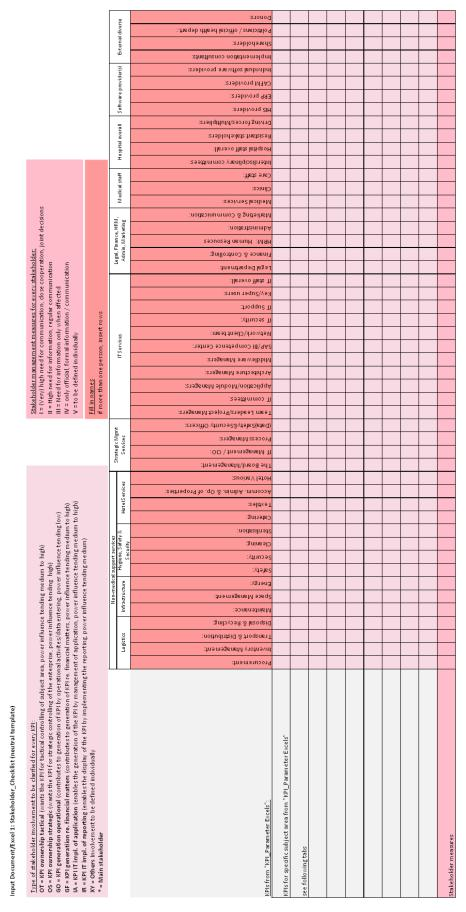


Figure 48: First sheet of input document Excel1\_Stakeholder\_checklist

	Type of stateholder involvement to be darified for every RP: OT = KPI ownership tactical (wants the KPI for tactical controlling of subject area, power influence tending medium to high) OS = RP0 wownership stategic (wants the KPI for staregic controlling of the enterprise, nower influence tending MpI) GO = KPI generation operational (contributes to generation of KPI by operational activities/data entering), power influence tending MpI) GF = KPI generation operational (contributes to generation of KPI by operational activities/data entering), power influence tending medium to high) GF = KPI generation of enables the generation of KPI by operational activities/data entering, power influence tending medium to high JA = KPI TimpL of periodizion (enables the generation of KPI by immomenting the neutron prover influence tending medium to high) IB = KPI TimpL of periodizion (enables the generation of KPI by immomenting the neutron prover influence tending medium to high) IB = KPI TimpL of periodizion (enables the generation of kPI by immomenting the neutron prover influence tending medium to high)	ea, power influence tendi cerprise, power influence t nal activites/data entering financial matters, power her renorting, power influe	ing medium to h tending high) g, power influen influence tendir ence tending me	g medium to high) nding high) power mituence tending low) filuence tending medium to hig hence tending medium to hi ce tending medium to hi	£ £		<u>Stakehold</u> I = (Very) I II = High n III = Need IV = only o V = to be d	Saleholder management measures for every statehobler: 1 = VVery) high need for communication, close cooperation, joint decisions 11 = High meed for information, neglator communication 11 = Need for information only when affected 12 = only official, formal information / communication V = to be defined individually	t measures for mmunication, tion, regular of only when aff iformation / co ally	every stakeh close cooper ommunicatio acted ammunicatio	ation, joint dec n	sions				
	XY = Others Investor to be defined individually * = Main stakeholder		0				Fill in nam if more the	es In one person, i	nsert rows							
		Infra			otel Services	Strategic Mgmt Services		T &⊓	ces		Legal, Finance, HR Ad min, Marhetin		Hospita		rre providen(s)	External dive
		entory Management: nsport & Distribution: posal & Recycling:	:Ata	g :nobeziln :anbez	tel Various:	Nanagement / CIO: Deess Managers:	im Leaders/Project Managers: committees:	hitecture Managers: ddleware Managers:	work/Client team: ecurity:	:Ilsievo fist	ance & Controlling: M: Human Resouces Ministration:	irkeäng & Communication: dical Services:	erdisciplinary committees: spital staff overall:	ving forces/Multipliers: i providers:	M providers: inidual software providers:	:зарјоцал
Consideration of a contract of a contracont of a contract of a contract of a contra	KPIs from "KPI Parameter Excels":		ug dş	215	ю Рас Но		TI S	nA Mi	эN П	Ш	лія ЯН	N	он Iut	ын Ри	oul VO	ЧS
Teled construction:       Teled construction:<	Proportion of costs of externally rendered producement services in 78. Costs of Costs of externally rendered producement services			10191					_				_	_		_
Total cost in the subject are a procurement / humber of napater ases Total cost in the subject are a procurement / humber of angaler ases Total cost in the subject are a procurement / humber of angaler ases Total cost in the subject are a procurement / humber of angaler ases Total cost in the subject are a procurement / humber of angaler ases Total cost in the subject are a procurement per regulation and and and and and and and and and an	Total costs of rendered procurement services															
Remericis on the subject area of procuments         Remericis on the subject area of procuments         Final of the subject area of procument         Final of t	Total costs in the subject area of procurement per inpatient case: Total costs in -	in the subject area of pro	curement / Nu	mber of inpatie	nt cases								_		-	-
To did cets the subject area of procurrents per organized and a function of the subject area of procurrents. The subject area of procurrents are of procurrents are of procurrents are of procurrents. The subject area of procurrents are of procurrents are of procurrents. The subject area of procurrents are of procurrents are of procurrents are of procurrents. The subject area of procurrents are of procurrents are of procurrents are of procurrents. The subject area of procurrents are of procurrents are of procurrents are of procurrents. The subject area of procurrents are of procurrents are of procurrents are of procurrents are of procurrents. The subject area of procurrents are of procurrents are of procurrents are of procurrents. The subject area of procurrents are of procurrents are of procurrents are of procurrents. The subject area of procurrents are of procurrents are of procurrents. The subject area of procurrents area of	lotal costs in the subject area or procurement. Number of inpatient cases															
In the clock in the case of procurement.       In the clock in the case of procurement in the clock in the case of procurement.       In the clock in the case of procurement in the clock in the case of procurement.       In the clock in the case of procurement in the clock in the case of procurement.       In the clock in the case of procurement in the clock in the case of procurement.       In the clock in the case of procurement in the clock in the case of procurement.       In the clock in the case of procurement.       In the clock in the case of procurement.       In the clock in the clock in the case of procurement.       In the clock of the clock in the clock of the clock of the clock in the clock of the cloc	Total costs in the subject area of procurement per outpatient case: Total costs i		ocurement / N	umber of outpa-	tient cases											
Table and the subject area of proturement. The subject area of proturement for a lock in the subject area of proturement. The subject area of proturement is an and in a subject area of proturement is an and in a subject area of proturement. The subject area of proturement is an and in a subject area of proturement is an and in a subject area of proturement. The subject area of proturement is an and in a subject area of proturement is an and in a subject area of proturement. The subject area of proturement is an and in a subject area of proturement is an and in a subject area of proturement. The subject area of proturement is an and in a subject area of proturement is an and in a subject area of proturement. The subject area of proturement is an and in a subject area of proturement is an and in a subject area of proturement. The subject area of proturement is an and in a subject area of proturement. The subject area of proturement is an and in a subject area of proturement. The subject area of proturement is an and in a subject area of proturement. The subject area of proturement is an and in a subject area of proturement. The subject area of proturement is an and in a subject area of proturement. The subject area of proturement is an and in a subject area of proturement. The subject area of proturement is an and in a subject area of proturement. The subject area of proturement is an and in the subject area of proturement. The subject area of proturement is an and in a subject area of proturement is an and in a subject area of proturement. The subject area of proturement is an and in a subject area of proturement is an and in a subject area of proturement. The subject area of proturement is an and in a subject area of proturement is an and in a subject area of proturement is an and in a subject area of proturement is an and area and are	Total costs in the subject area of procurement															
Diract Costs the debiet area of procurement       Image: Second Sec	Number of outpatient cases Total costs in the subject area of procurement per care day: Total costs in the si		hent / Number	of care days												_
An induct of case of procurement in relation to the total casts in the subject area of procurement. Trait casts in the subject area of procurement. Cooles value in the subject area of procurement. Trait casts in the subject area of procurement. Cooles value of the procurement. Trait casts in the subject area of procurement. Cooles value of the cooles value of the procurement. Cooles value of the cooles value of	Total costs in the subject area of procurement															
Trait casts in the subject area of protocenter. The subject area of protocenter is the subject area of protocenter is an interval of the subject a	Number of care days Total costs in the subject area of investigation to the total costs of th		n the cubiect a	of procin		of the hoen	Ŧ				_		_		_	_
Protection of the goods value of non-medical procurement. Total prodivative in the subject area of procurement in the subject area of procurement in the subject area of procurement. Total prodivative of non-medical procurement in the subject area of procurement	Total costs in the subject area of procurement															
Goods where in medical procurement:       Final Procurement:       Final Procurement:       Final Procurement:       Final Procurement:         Relation goods where in the subject area of procurement:       Final Procurement:       Final Procurement:       Final Procurement:       Final Procurement:         Relation goods where in the subject area of procurement:       Final Procurement:       Final Procurement:       Final Procurement:       Final Procurement:         Relation goods where in the subject area of procurement:       Final Procurement:       Final Procurement:       Final Procurement:       Final Procurement:       Final Procurement:         Relation for the subject area of procurement:       Final Procurement:       Final Procurement:       Final Procurement:       Final Procurement:       Final Procurement:         Relation for the subject area of procurement:       Final Procurement       Final Procurement       Final Procurement       Final Procurement         Relation for the subject area of procurement       Final Procurement       Final Procurement       Final Procurement       Final Procurement         Relation for the subject area of procurement       Final Procurement       Final Procurement       Final Procurement       Final Procurement         Relation states of procurement       Final Procurement       Final Procurement       Final Procurement       Final Procurement       Final Procurement	Proportion of the goods value of non-medical procurement to the total goods v	value in the subject area	procu	Goods value		irement / Tot	tal goods value	the subj	area of procur	ement * 100						_
Total goods value in the subject area of procurement.       Total goods value in the subject area of procurement.       Total goods value of medical procurement.         Roads value of medical procurements.       Total goods value of medical procurement.       Total goods value of medical procurement.       Total goods value of medical procurement.         Roads value of menedical procurement.       Total costs in the subject area of procurement.       Total costs in the subject area of procurement.       Total costs in the subject area of procurement.         Roads value of menedical procurement.       Total costs in the subject area of procurement.       Total costs in the subject area of procurement.       Total costs in the subject area of procurement.         Roads value of menedical procurement.       Total costs in the subject area of procurement.       Total costs in the subject area of procurement.       Total costs in the subject area of procurement.         Roads value in the subject area of procurement.       Total costs in the subject area of procurement.       Total costs in the subject area of procurement.       Total costs in the subject area of procurement.         Proportion of personnel expenditures in the subject area of procurement.       Total costs in the subject area of procurement.       Total costs in the subject area of procurement.         Roads value in the subject area of procurement.       Total costs in the subject area of procurement.       Total costs in the subject area of procurement.       Total costs in the subject area of procurement.         R	Goods value of medical procurement															
and or definition of the subject area of procurement. You share a manual protocomment water and	Total goods value in the subject area of procurement	ade undure of modical avec	-	de victorie de memor	andical associate						_					_
Goods value of non-medical procurement       Image: Second contraction of the subject area of procurement       Image: Second contraction of the subject area of procurement       Image: Second contraction of the subject area of procurement         Total costs in the subject area of procurement       Image: Second contraction of the subject area of procurement       Image: Second contraction of the subject area of procurement       Image: Second contraction of the subject area of procurement         Total costs in the subject area of procurement       Image: Second contraction of the subject area of procurement       Image: Second contraction of the subject area of procurement       Image: Second contraction of the subject area of procurement         Total costs in the subject area of procurement       Image: Second contraction of the subject area of procurement       Image: Second contraction of the subject area of procurement       Image: Second contraction of the subject area of procurement         Poportion of procurement       Image: Second contraction of the subject area of procurement       Image: Second contraction of the subject area of procurement       Image: Second contraction of the subject area of procurement         Poportion of procurement       Image: Second contraction of the subject area of procurement       Image: Second contraction of the subject area of procurement       Image: Second contraction of the subject area of procurement         Poportion of procurement       Image: Second contraction of the subject area of procurement       Image: Second contraction of the subject area of procurement       Image: Second contrac	Kato or goods value medical procurement vs. non-medical procurement: 0000 Goods value of medical procurement	das value or medical proc	<u> </u>	ds value or non-	medical procure	ment										_
Total costs in the subject area of procurement from the subject area of procurement / Total number of order items. Table costs in the subject area of procurement is the subject area of procurement / Total number of order items. Table costs in the subject area of procurement / Total number of order items. Table costs in the subject area of procurement / Total number of order items. Table costs in the subject area of procurement / Total number of order items. Table costs in the subject area of procurement / Total number of order items. Table costs in the subject area of procurement / Total number of order items. Table costs in the subject area of procurement / Total number of order items. Table costs in the subject area of procurement / Total number of order items. Table costs in the subject area of procurement / Total number of order items. Table costs in the subject area of procurement / Total number of order items. Table costs in the subject area of procurement / Total number of executed orders. Table cost subject area of procurement / Total number of executed orders. Table costs and the subject area of procurement / Total number of executed orders. Table costs and the subject area of procurement / Total number of executed orders. Table costs and the subject area of procurement / Total number of executed orders. Table costs and the subject area of procurement / Total number of executed orders. Table costs and co	Goods value of non-medical procurement															
Total costs the subject area of procurement: Total costs the subject area of procurement: Total costs the subject area of procurement: Fersonale expenditures in the subject area of procurement / Goods value in the subject area of procurement. Fersonale expenditures in the subject area of procurement / Goods value in the subject area of procurement. Fersonale expenditures in the subject area of procurement / Goods value in the subject area of procurement. Fersonale expenditures in the subject area of procurement / Goods value in the subject area of procurement. Fersonale expenditures in the subject area of procurement / Goods value in the subject area of procurement. Fersonale expenditures in the subject area of procurement / Goods value in the subject area of procurement. Fersonale expenditures in the subject area of procurement / Goods value in the subject area of procurement. Fersonale expenditures in the subject area of procurement / Goods value in the subject area of procurement. Fersonale expenditures in the subject area of procurement / Goods value in the subject area of procurement. Fersonale expenditures in the subject area of procurement / Goods value in the subject area of procurement. Fersonale expenditures in the subject area of procurement / Goods value in the subject area of procurement. Fersonale expenditures in the subject area of procurement / Goods value in the subject area of procurement. Fersonale expenditures of all executed orders Fersonale expendences Fersonale expendenc	Total costs in the subject area of procurement per number of order item: Total	al costs in the subject are	1.2	/ Total	5	ş										
Proportion of personnel expenditures in the subject area of procurement. Personnel expenditures in the subject area of procurement.  Proportion of personnel expenditures in the subject area of procurement.  Presonnel expenditures in the subject a	Total costs in the subject area of procurement Total number of order items															
ss in the subject area of procurement blact area of procurement blact area of procurement imme order processing: Number of effective throughput times of all executed orders / Tetal number of executed roughput times of all executed orders the	Proportion of personnel expenditures in the subject area of procurement to go	goods value in the subject	area of procur	ement: Personn	el expenditures	in the subjec	t area of procu	rement / Good	ts value in the	subject area	of procureme	Ŧ				-
Discretaria or procuement. The precarea or procuement. The precarea or procuement. The precarea or and executed orders The precarea order order orders The precarea order order orders The precarea order order order order orders The precarea order or	Personnel expenditures in the subject area of procurement															
The other processing: Number of effective in oughput unless of all executed orders of all executed orders for the other	Goods value in the subject area or procurement		Total annual	The of successful is											_	
Unit of the second of	Average unoughput une other processing, runner of enerties unoughput un Number of effective throughput times of all executed orders				sianio											_
	Total number of executed orders															
	Stakeholder measures															

Figure 49: Second sheet of input document Excel1\_Stakeholder\_checklist (pre-filled KPIs of subject-area Procurement)

	ag em en t	in which are an advectation of the second and a second advectation of the second advectation of	
	Stakeholder Management [II.5]	ensured? field: drop	
		In Add If to a variantic Stateholder application of the application of applications of the applications of	
	aliy ala	in the second se	
	Application Alignment Analysis [II.A]	A contract of the contract of	
	Apr	(a) (b) (b) (b) (b) (b) (b) (b) (b) (b) (b	
		De Al Directoria de La Al	
		In the line of the	
	KPI Reporting Implementation Analysis (ILR)	(1) (1) (2) (2) (2) (2) (2) (2) (2) (2) (2) (2	
	KPI Reporting Imple	E. G. Bosoniero energy (E. D. Bosoniero). E. M. Bosoniero energy (E. D. Bosoniero). P. Announce and a statistical metamental in equilibrium of the SI of the measurement of the statistic metamental in each of the statistic metamental in each of the statistic metamental	
		The Third Research and the second sec	
	KPI Reporting Need Assessment [I.R]	<ul> <li>(1) all Resources and (1) all Resources for main entropy of the second se</li></ul>	
	KPI Parameter Assessment [1.P]	(1.2.1.02) (1.2.1.02) eccarge following more than we have any agreement of the the constraints (d) connect the the constraints	
	KPI Parame I	(12) + 10) Constants of 10 processory deviced by (eff. comment facility) (eff. comment facility)	
		<ul> <li>D. U. O. F. De servez- ne SAM and the servez- ne servez and the servez and delapped on a function of delapped on a function of delapped on a function of the delapped of the servez and the servez and the servez and the delapped of the servez and the delapped of the servez and the servez</li></ul>	
a coo mpa my ng tuot u ma ma ma tuo n		All differences (25.4.2.1) subfluct that a constrained of the constraint of the cons	

lospitals (Template)

ment/Excel 2

Figure 50: First sheet of input document Excel2\_Status\_list

a. I must use uprate no concernance readout a no ou a second a s																
		KPI Paramet	KPI Parameter Assessment [1,P]		KPI Reporting Need Assessment [I.R]		KPI Reporting Implementation Analysis [11.8]	plementation Analysis [II.R]			ldy	Application Alignment Analysis [II.A]	hysis		Stakeholder Management [II.5]	an ng em en t ]
O wa 180 ar ankjest ana 1896 fram "189 Parameter Social" O wa 180 ar ankjest ana 1896 fram "189 Parameter Social" More Johnson Marca Marca Marca Marca Marca Marca Marca	(1.P.1) IPI Parameter available at least once? (drop down function)	(1.P2 + 1.P3) Correctmens of KPI parameter checked by: (cf.comment field)	(1.P4+1.P5) If necessary: Following data a ggregation for missing KPI parameter compilation: (cf. comment field)	(1.96) KPI parameter stored in various applications? (drop down function)	(1.R.1) Reporting need	(il.R.1) Requested reporting form already available/in use? (drop down function)	[ILR2] KPI already [I available in requested it reporting form? c (drop down function) ?	ULR3 if KPIs has to be [ init agrated in existing to reporting form: Necessary steps:	[11.64] If requested [ reporting is not yet a available: Necessary f arsipt for implementation:	(II.A1) List of a pplication(s) involved for the compilation of the KPI	(II.A.1) If various involved applications: Applications aligned ? (deep down function)	(01.42) If various applications exist in parallel: Which system is the master?	(II.A.3) in case of various non-slig ned applications: Integration possible ? (dio pdown function)	(11.44) If no available application/integratio in: Acquisition of software possible? (drop down function)	Stalkeholder involvement ensured? i Ef.comment field; drop r down function)	If no stakeholder involvement: planned measures: (cf. comment field)
Proportion of costs of externally rendered procurement services in %: Costs of externally rendered procurement services / Total costs of rendered procurement services * 100																
Costs of exterine lly rendered procurement services To shorte of an advised more namena services																
Total costs in the subject area of procurement per inpatient case: Total costs in the subject area of procurement // Number of inpatient cases																
Total costs in the subjecta rea of procurement Number of intertoses																
Total costs in the subject area of procurement per outpatient case: Total costs in the subject area of procurement / Number of outpatient cases	4															
Total costs in the subjectaries of procurement Number of outputs intraver																
Total contain the aubject area of procurement per care day: Total contain the aubject area of procurement / Number of care days																
Totalcosts in the subjecta real of procurement Number of care dows																
Total costs in the super Total costs in the bubject area of procurement in relation to the total costs of the hospital: Total costs in the subject area of procurement T oral costs of the hospital																
Total costs in the subject area of procurement Total costs of the process.																
Propertion of the good value of non-medical procurement propertion of the good value of non-medical procurement: Good value of realized procurement / Total good value in the subject area of procurement * 100																
Goods value of medical procurement Total goods value in the subjectarea of procurement																
Ratio of goods value medical procurement vs. non-medical procurement: Goods value of medical procurement / Goods value of non-medical procurement Goods value of needical procurement																
Goods value of non-medical processement Total costs in the subject area of processement per number of	ų															
order item: Total costs in the subject area of procurement / Total number of order items																
Total costs in the subject a rea of procurement Total number of order mens			_													
Proportion of personnel expenditures in the subject area of procurement to goods while in the subject area of procurement. Fersonnel expenditors in the subject area of procurement / Goods whule in the subject area of																
procurement Perconnel erroend frues in the cubiects as of procure react																
Goods value in the subjecta rea of procure ment																
Average throughput time order processing: Number of effective throughput times of all executed orders/Total number of executed orders																
Number of effective throughput times of all executed orders																
Total number of executed orders																

Figure 51: Second sheet of input document Excel2\_Status\_list (pre-filled KPIs of subject-area Procurement)

By continuously filling in the sheets, the input documents become the output documents of the processes.

The application of the input documents in practice is described in detail in the documentation in Appendix 10.

### 4.2.3.11 Metamodel

The procedure reference model for the alignment of non-medical support service applications in hospitals is based on the metamodel presented in Figure 52. The metamodel was set up with the Modified Entity Relationship Model notation (Modified Chen-Notation) based on Academic dictionaries and encyclopedias (n.d.)., Chen (1976), Chen (1981), Chen (1991) and Chen (2002).

Modified Entity Relationship Model notation (Modified Chen-Notation) based on Academic dictionaries and encyclopedias (n.d).; Chen (1976); Chen (1981); Chen (1991); Chen (2002)

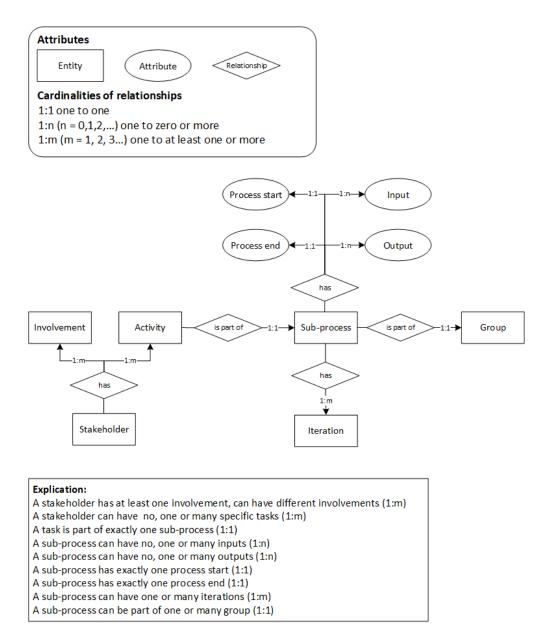


Figure 52: Metamodel of the procedure reference model for the alignment of non-medical support service applications in hospitals

## 4.2.3.12 Documentation

As presented in Appendix 10, the documentation is divided into three parts:

- Part 1: Introduction / objectives / benefits
- Part 2: Instructions for the application in practice
- Part 3: Background information

Its context is literally self-explanatory.

## 4.2.4 Summary of the "Building" Phase

The goal of the "Building" phase according to Gerber et al. (2018) (cf. Figure 19) is to develop artefacts satisfying the given requirements, explicitly choose techniques and tools for artefact development and evaluation and finally demonstrate the artefacts in their functional state.

In a first iteration of the "Building" phase, the following artefacts were developed (cf. Appendix 9):

- a procedure reference model including six component models constructed with the BPMN 2.0 notation using Microsoft Visio as modelling tool
- an underlying metamodel in the Modified Chen Notation also using Microsoft Visio as modelling tool
- two model input documents set up in Microsoft Excel
- a documentation explaining the context and the application of the model

In a second iteration of the "Building" phase, based on the analysis of the first iteration of the "Evaluating" phase,

- consistent colours were introduced in all artefacts
- model representations were specified
- the documentation was re-structured

The final procedure reference model with its integral parts is presented in subsections 4.2.3.8 - 4.2.3.12.

## 4.3 Research Conducted in the "Evaluating" Phase

In this section, the research conducted in the "Evaluating" phase is presented. The methods were chosen in order to validate the developed procedure reference model in a systematic manner on the basis of the multiperspective framework for reference model evaluation by Frank (2007a). In the first iteration of the "Evaluating" phase, expert interviews were conducted evaluating the design objectives (cf. subsection 3.2.6.5). In a second iteration, focus group discussions were performed in order to validate the epistemic objectives (cf. subsection 3.2.6.5). The data collection and analysis of both iterations will be explained in detail, concluding with a critical reflection of the research conducted and a summary of each iteration as well as the whole "Evaluating" phase.

#### 4.3.1 Research Conducted in the First Iteration of the "Evaluating" Phase

In this subsection, the research conducted in the first iteration of the "Evaluating" phase is presented. In the first iteration of the "Evaluating" phase, the goal was to validate the design objectives including, as discussed in subsection 3.2.6.4, (formal) correctness, systematic design, clarity, comparability, construction adequacy and language adequacy. In order to reach this goal, problem-centred, semi-structured, face-to-face expert interviews according to Easterby-Smith (2012), Flick (2016), Lamnek (2010), Mayer (2009), Mayring (2016), Meuser and Nagel (2009), Saunders (2016) and Wilson (2014) were chosen as the qualitative data collection method.

Like in the second iteration of the "Theorising" phase, the research was conducted following the steps "sampling", "sensitising concept", "interview guideline", "pre-test", "conducting interviews", "analysis" and "reporting" proposed by Mayer (2009, p. 42), complemented with the steps "transcribing" and "critical reflection" as illustrated in Figure 34.

The steps will be discussed in detail in the following subsections.

#### 4.3.1.1 Target Population and Sampling in the First Iteration of the "Evaluating" Phase

The sampling strategy and the given conditions of the first iteration in the "Evaluating" phase were identical with the sampling strategy of the expert interviews in the first iteration of the "Theorising" phase described in subsections 4.1.2.1. Again it was sampled by people according to Boyatzis (1998) representing hospital ICT staff/managers concerned with non-medical applications and/or hospital ICT architecture as the goal was again to obtain the necessary information and estimates about the current and possible future procedure of integration of data and applications by experts, representing their specific professionalization according to Flick (2016). In order to represent the hospital industry and thus have a high potential for generalization and reflect the complexity of the industry (Flick, 2016), out of the 216 German-speaking hospitals in Switzerland (cf. subsection 4.1.2.1), again a non-probability, purposive heterogeneous population approach according to Saunders et al. (2016) was chosen, trying to include as many hospital categories according to the Federal Office of Public Health (BAG Bundesamt für Gesundheit, 2018) (cf. subsection 2.1.2.5.2) in the sample for the qualitative data collection as possible. First, all participating experts of the second iteration in the "Theorising" phase were contacted again to be experts in the "Evaluating" phase. Half of the sample was still willing and available to participate. The other half was not available due to different business or personal reasons. Thus, additional experts had to be contacted keeping in mind the necessity to cover the above-mentioned diversity of category representation.

#### 4.3.1.2 Sensitising Concept of the First Iteration of the "Evaluating" Phase

The bases for the interview guideline were the multi-perspective framework for evaluating reference models by Frank (2007a) and all the guidelines for modelling principles described in detail in subsections 3.2.6.4 et. seq. Due to the focus of the thesis, within the multi-perspective framework for evaluating reference models by Frank (2007a), only the aspects about type 3 models focusing on "organisational or strategic issues *(business (re-) design*" (p. 124) were selected (cf. Appendix 13).

#### 4.3.1.3 Interview Guideline for the First Iteration of the "Evaluating" Phase

Following the principles of the sensitising concept, a mostly theory-driven semi-structured interview guideline was set up, including mainly theory-driven questions according to Flick (2016). However, as it became clear that the basis failed to explicitly include the aspects of in-/output documents of the model, questions for this aspect were inductively introduced. The questions listed were first of all consolidated and corresponding questions were systematically derived as shown in Appendix 14. The questions were then assigned to epistemic objectives or design objectives (cf. subsections 1.3.2.1 and 1.3.2.2) and further consolidated as shown in Appendix 15. The assigned and consolidated questions were then grouped logically as the basis for setting up the interview guideline (cf. Appendix 16). The final, translated guideline is displayed in a compact manner in Appendix 17.

#### 4.3.1.4 Pre-test in the First Iteration of the "Evaluating" Phase

Like in the second iteration of the "Theorising" phase, the interview guideline was pre-tested in two ways: Firstly, the understandability of the questions and the logic of the setup were challenged by a non-expert in the field. Secondly, the guideline was discussed with an ICT expert who did not take part in the interview.

#### 4.3.1.5 Conducting Interviews in the First Iteration of the "Evaluating" Phase

As in the qualitative data collection of the "Theorising" phase (cf. subsection 4.1.2.5), again the following five aspects according to Easterby-Smith et al. (2012) were judged as important to consider for the interview conducting:

- Obtaining trust
- Social interaction
- Using the appropriate language
- The location of the interview
- Recording interviews

For the experts participating repeatedly, obtaining trust and social interaction was potentially easier. For the new experts, the same principles as in the interviews of the first iteration of the "Theorising" phase (cf. subsection 4.1.2.5) were applied. All the different integral parts of the model (metamodel, procedure reference model, component models, input documents, documentation) were available as printouts throughout the interview. Unclear terms were clarified when necessary. The interviews were again mostly conducted in meeting rooms provided by the experts in their working environment, one interview was conducted in a public

space chosen by the expert. The interviews were recorded digitally, specific indications about the illustration were captured as sketches or drafts on the printout.

## 4.3.1.6 Transcribing in the First Iteration of the "Evaluating" Phase

Like in the second iteration of the "Theorising" phase (cf. 4.1.4.6), the following transcription procedure based on Kuckartz (2010, p. 52) was chosen:

- Choice of transcription type
- Definition of transcription rules
- Proofreading of transcripts and ensuring anonymization
- adding as the model as an artefact was in the centre of the investigation the step
  - Decision about included objects/artefacts

Para-verbal inputs like breaks between words, voice intonations etc. (Dresing, et al., 2015; Kowal & O'Connell, 2015; Kuckartz, 2010) were again not the focus of the analysis. As the interviews were recorded, record-based but focusing on the question about model evaluation summarised transcripts according to Dresing (2015), Kuckartz (2010) and Mayring (2016) were electronically captured in order to be able to import them in the analysis tool. As the situation about the transcription and translation was again the same as described in subsection 4.1.2.6, accordingly the defined transcription rules as well as the procedure about proofreading and anonymization were adopted. In terms of the included model as an artefact, all the sketched inputs were verbalized and included as text in the transcripts.

Appendix 18 shows an extract of an example of an anonymized interview transcript of one qualitative interview in the "Evaluating" phase.

## 4.3.1.7 Data Analysis in the First Iteration of the "Evaluating" Phase

The goal of the first iteration of the "Evaluating" phase was to validate the model by assessing the design objectives. As the guideline was set up in an a priori research-driven approach (cf. subsection 4.3.1.3), the category system and the coding started with an a priori, research-driven thematic code development, according to Bernard et al. (2017), Boyatzis (1998) and Kuckartz (2018), however developing the category system and data classification in an iterative manner and thus extending the initial system in a deductive-inductive hybrid approach according to Bernard et al. (2017), Boyatzis (1917), Boyatzis (1998) and Flick (2016).

The categories of the first iteration of the "Evaluating" phase were, as described in subsection 4.3.1.2 and listed in detail in Appendix 19:

- Clarity / understandability
- Structure / readability
- Notation
- Consistency
- Extendibility
- Realistic / relevance
- Completeness
- Reduced to the max

Documentation

As in the second iteration of the "Theorising" phase, the classification approach of content structuring within qualitative context analysis according to Mayring (2010) was chosen, illustrated in Figure 35. The different steps included the following specific activities:

1st step - Determining of entities of analysis:

All the eight conducted interview transcripts (cf. sample in subsection 4.3.1.1) were chosen for the analysis.

2nd step – Theory-driven definition of content-related main categories and 3rd step – Determining of the specification (theory-driven) compilation of the category system:

Due to the fact that the interview guideline was already set up according to a theory-driven categorization (cf. subsection 4.3.1.2) and according to the relevant dimensions of comparison by Kelle and Kluge (2010), steps 2 and 3 could be merged.

The content-related categories are listed in Appendix 19.

4th step – Formulation of definitions, anchor examples and coding rules for the individual categories: Step 4 could be treated in a reduced manner focusing on the content and not on the coordination between different coders, as the whole coding was done by the author.

5th step – Material processing: coding of found information: The coding itself was conducted with the help of the coding and analysis software MAXQDA. The applied codes are displayed in Appendix 20.

6th step – Material processing: Treatment and extraction of coded information:

The coded information was extracted to individual Excel tables for every artefact, assigning them to the following classifications:

- Indicated Corrections
- Mentioned Improvements
- Mentioned "Nice to haves"

The corresponding material processing is displayed in Appendix 21.

7th step - Revision: if necessary review of category system and category definitions:

Due to the fact that the categories had already been very specifically set up and that the generated data was not vast, no revision of the category system became necessary.

8th step - Paraphrasing of extracted material:

The paraphrasing of the data was done with the goal of re-modelling in mind, thus in note form instead of fully formulated sentences.

#### 9th step - Summary per category

The summary per category was done in order to document the relevant content from the first iteration of the "Evaluating" phase to involve in the re-modelling and is listed in detail in subsection 4.2.3.1.

10th step - Summary per main category:

As the procedure of coding was already conducted in a summarising manner, no further summarisation was necessary.

## 4.3.1.8 Reporting and Interpretation of the Findings of the First Iteration of the "Evaluating" Phase

The goal of the first iteration of the "Evaluating" phase was to evaluate the design objectives of the procedure reference model. The material was clustered in tables (cf. Appendix 21) as a basis for a transparent formulation of the following re-modelling, structured by the different artefacts (metamodel, procedure reference model, component models, documentation), completed by an overall model context validation.

According to the interviewed experts, the extendibility of the model, the adequacy of the modelling language as well as the reduction to the most essential aspects were clearly given. Mostly given, according to their indications, were the intuitive access of the graphical representation, the clear structure and the consistency within the model. Concerning the consistency with the real world, it became clear that principally this would be given according to the interviewed experts, however currently the illustrated context seems not to be proceeded within practice. It also became apparent that the idea of an underlying metamodel is seen as theoretically necessary by the experts, however not being the first priority in practice.

The contribution of the interviewed experts revealed that the relevance, the extendibility of the model, the adequacy of the modelling language, the consistency within the model, the focus on the most important aspects, the completeness and the consistency both within the model and with the metamodel were clearly given. Again, the consistency with the real world was seen as ambiguous by some experts: A procedure according to the proposed model would be appreciated, however it currently doesn't seem to be state of the art in practice. What the interviewed experts indicated as having to be improved in the model was the description of the model scope and its specific application.

In terms of the component models, the interviewed experts saw the adequacy of the modelling language, the extendibility of the model, the consistency with the real-world, the relevance and the consistency and completeness according to the metamodel as given. The interviewed experts evaluated the intuitive understanding of the graphical representation, the clear structure and good readability, the consistency with the metamodel and within the model as well as the focus on the most important aspects within the model as mostly given.

In terms of the documentation, the interviewed experts clearly evaluate the adequacy of Microsoft Visio in the context as given. However, the precision and justification of the documentation were not yet seen as completely given by the interviewed experts.

The adequacy of using Microsoft Excel for the input documents was seen as clearly given. The clear structure and the completeness were seen as partially given.

In addition to the specifically asked questions, the interviewed experts made overall indications about the design objectives:

• Consistent colours in the model, the Excel sheets and the documentation should be introduced, keeping in mind black and white printouts.

- The combination of the model with the documentation seems good and necessary.
- The model should also be applicable for small contexts by enabling the summarising of steps.

# 4.3.1.9 Critical Reflections of the Qualitative Research Undertaken in the First Iteration of the "Evaluating" Phase

The critical reflection is conducted based on the quality criteria framework by Gerber et al. (2018). As outlined in section 3.4, firstly integrity and trustworthiness and secondly the contextual rigour demonstrated in this iteration will be discussed.

# 4.3.1.10 Critical Reflection on Integrity and Trustworthiness in the First Iteration of the "Evaluating" Phase

The critical reflection about the integrity and trustworthiness in this iteration turned out to be identical with the critical reflection in the second iteration of the "Theorising" phase (subsection 4.1.2.9.1).

# 4.3.1.11 Critical Reflection on Contextual Rigour in the First Iteration of the "Evaluating" Phase

The sampling strategy and participation of this iteration can be summarised as shown in Table 23.

Method	Popu- lation	Sampling	Effective sample size	Hospital profile	Participant profile/ Function
Semi- structured	216 hospi-	non-probability, purposive	Total of 8 experts		
expert interviews (QUAL)	tals	heterogeneous sampling by people (hospital ICT	1	General hospitals, Centrum care (Level 1, University Hospitals)	ICT
		staff/managers concerned with non- medical applications and/or hospital ICT architecture)	4	General hospitals, Centrum care (Level 2)	ICT
			1	Primary care (Level 4)	ICT
			1	Psychiatric clinics (Level 2)	ICT
			1	Rehabilitation clinics and Special clinics (Surgery, Gynaecology/Neonatology, Paediatrics, Geriatrics, Diverse)	ICT

Table 23: Summary of sampling strategy and participation in the first iteration of the "Evaluating" phase

For testing the quality of the sample, the same evaluation criteria as in the qualitative interviews of the "Theorising" phase were applied. Unfortunately, the number of at least 12 participants as suggested by Saunders et al. (2016, p. 297) for a heterogeneous population could not be reached – even though numerous experts within the population were contacted, only eight experts were available and willing to participate at the time. However, the sufficient variety of the sampling according to Boyatzis (1998) can be seen as mostly given, as the four categories centrum care, primary care, psychiatric clinics and rehab/special clinics (cf. subsection 2.1.2.5.2) could be covered, backed by the fact that the experts again partially represented more than one hospital (sub-)unit. In addition, as in the interviews in the second iteration of the "Theorising" phase, a certain saturation of the answers according to Kelle and Kluge (2010) could be recognized, also indicating that the

size of the sample was adequate. It has to be mentioned however that not all experts as representatives of their field of action – managers of non-medical ICT or applications in hospitals – according to Flick (2016) had the same knowledge about all the applied modelling methods and notations. In this iteration, the interviews were digitally recorded after having received the consent of the participants to do so. Still, as a summarising transcription was done translating the German answers of the experts into English for the documentation of the thesis, again a heuristic reduction of the answers needed for the remodelling and a smoothing of the interviews occurred according to Kuckartz (2010) and Mayring (2016) by translating. The quality of the data collection was therefore potentially influenced. The other quality aspects for qualitative data collection already described in subsection 4.1.2.9 also applied for this interview iteration (pre-testing of the interview guideline, capability of researcher to capture complex context in reduced time, balancing act between openness in order to capture different aspects and structuring with regard to scope and future analysis, risk of influencing, absence of personally sensitive or privately critical questions and conscious deception, compensation of method disadvantage, intersubjective transparency, indication, balancing confidentiality, comfort and trust) and can again be assessed as given.

As the interviews were again completely coded and analysed by one researcher, divergence of data handling was, on one hand, once again minimized according to Lamnek (1995) and Mayer (2009). On the other hand, inter-coder reliability according to Mayring (2010) and Kuckartz (2010) could not be assured. As the theory-driven codes were already in a research pragmatic range according to Lamnek (2010) and Kluge (1999), a reduction and simplification of dimensions wasn't necessary this time.

With the explicit documentation, explanation and reasoning of the conducted research steps and procedures, the intersubjective transparency and indication according to McLeod (2011), Steinke (1999), Saunders et al. (2016) and Yardly (2015) was again ensured. The methods to analyse the data can be assessed as pragmatic and adequate for the context and the findings generated in this first iteration of the "Evaluating" phase can again be declared as empirically anchored according to Steinke (1999) and thus fit as a basis for the second iteration of the "Building" phase.

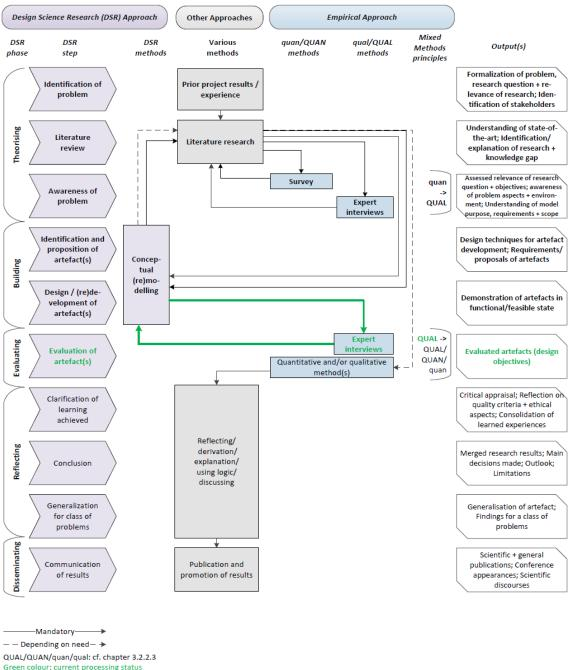
#### 4.3.1.12 Chapter Summary of the First Iteration of the "Evaluating" Phase

The goal of the first iteration of the "Evaluating" phase was to validate the design objectives including the aspects of (formal) correctness, systematic design, clarity, comparability, construction adequacy and language adequacy. In order to reach this goal, problem-centred, semi-structured, face-to-face expert interviews with hospital ICT staff/managers concerned with non-medical applications/ICT architecture were conducted with a non-probability, purposive heterogeneous sampling approach. As a conceptual basis, the multi-perspective framework for evaluating reference models by Frank (2007a) was chosen. The eight conducted and recorded interviews were transcribed, categorized and coded.

Generally speaking, the design objectives of the chosen modelling tools and languages, the included aspects, the relevance of the context and the extendibility of the model could be classified as given according to the interviewed experts. Several minor adjustments enhancing the intuitive access, the understandability, the consistency and the understandability by the future target group in practice in all the different integral parts of the procedure reference models could be determined as inputs for the second iteration of the "Building" phase (cf. subsection 4.2.3).

In Figure 53, the qualitative research conducted in the first iteration of the "Evaluating" phase is shown within the overall research design.

```
Research Design - First Iteration of Evaluating Phase (based on Gerber et al., 2018, p. 7)
```



Bold: proceeded

Figure 53: Illustration of the qualitative research in the first iteration of the "Evaluating" phase within the overall research design

## 4.3.2 Research Conducted in the Second Iteration of the "Evaluating" Phase

In this subsection, the research conducted in the second iteration of the "Evaluating" phase is presented. In this iteration, the goal was to validate the epistemic objectives (cf. subsection 1.3.2.1) including, as listed in Appendix 15, aspects concerning organisational mindset, communication, knowledge, need for training,

maintenance, change and cost-benefit in connection with the procedure reference model. In order to reach this goal, focus group discussions according to Krueger and Casey (2009), Morgan (1988), Stewart et al. (2011) and Chiarini Tremblay et al. (2010) were chosen as the method. As the focus group discussions were conducted in the context of the underlying Design Science Research principles, the "Focus Group Steps for "Artifact Refinement and Evaluation in Design Research" suggested by Chiarini Tremblay et al. (2010) were chosen as the sensitising concept, including the steps "formulation of research objective", "identification for sample frame", "identification of moderator", "development", "pre-test of questioning route", "recruitment of participants", "conduct of focus group discussions", adding – as in the data collection in the second iteration of the "Theorising" phase as well as in the first iteration of the "Evaluating" phase – the aspects of "transcribing" and "critical reflection" as illustrated in Figure 54.

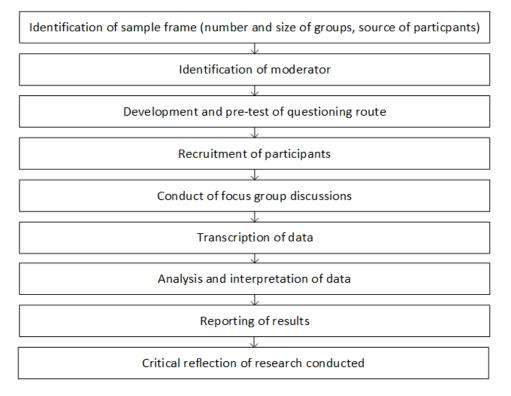


Figure 54: Data collection steps in focus group discussions applied in the second iteration of the "Evaluating" phase adapted from Chiarini Tremblay et al. 2010

The steps will be discussed in detail in the following subsections.

### 4.3.2.1 Identification of Sample Frame

As stated above, the goal of the second iteration of the "Evaluating" phase was to validate the procedure reference model by evaluating the epistemic objectives in focus group discussions. In order to represent the hospital industry and thus have a high potential for generalization according to Flick (2016), out of the 216 German-speaking hospitals in Switzerland (cf. subsection 4.1.2.1), again a non-probability, purposive heterogeneous population approach according to Saunders et al. (2016) was chosen, trying to include as many hospital categories according to Federal Office of Public Health (BAG Bundesamt für Gesundheit, 2018) (cf. subsection 2.1.2.5.2) in the sample as possible, with the goal to reflect the complexity of the industry (Flick, 2016). Again it was sampled by people according to Boyatzis (1998). However, in this iteration, in addition to the experts representing hospital ICT staff/managers concerned with non-medical applications and/or hospital

ICT architecture, also managers involved in controlling and KPI reporting in the same hospital as well as managers of non-medical support services working with non-medical support service KPI reporting in the same hospital, all representing their specific professionalization according to Flick (2016), were targeted as the sample.

#### 4.3.2.2 Identification of Moderator

The background and skills necessary to conduct focus group discussions according to Stewart et al. (2011) was assessed to be suitable in the person of the author in order to be selected as a moderator. As the author had been intensely involved in the content as well as the hospital context and was already experienced in conducting workshops and moderating group discussions, the moderator preparation according to Gibson and Arnott (2007) and Stewart et al. (2011) was judged to be adequate. However, as additional preparation, literature on moderator tactics and styles in focus group discussions (Braun & Clarke, 2013; Chiarini Tremblay, et al., 2010; Stewart, et al., 2011) was consulted.

#### 4.3.2.3 Development and Pre-Test of Questioning Route

The context of the discussions had already been prepared by choosing the multi-perspective framework for evaluating reference models by Frank (2007a) for the "Evaluating" phase. After having assessed the design objectives in the previous iteration (cf. subsection 4.3.1), now the part of the epistemic aspects was the focus of validation in this iteration. By proceeding in this manner, again a mostly theory-driven semi-structured interview guideline was set up, including mainly theory-driven questions according to Flick (2016). The basis for the formulation of questions is listed in detail in Appendices 7 – 10. For the formulation, choice and structuring of the questions, the specific circumstances of focus group discussions according to Stewart et al. (2011) were kept in mind. The interview guideline was pre-tested by challenging the understandability of the questions and the logic of the setup by a non-expert in the field. The guideline is displayed in a compact manner in Appendix 22.

#### 4.3.2.4 Recruitment of Participants

The intention was to find at least three focus groups in different hospital categories with at least one ICT staff/manager concerned with non-medical applications and/or hospital ICT architecture, one manager involved in controlling or KPI reporting and/or one manager of non-medical support services in the same hospital. Principally, all the 216 German speaking hospitals in Switzerland (cf. subsection 4.1.2.1) were the population for the sampling. However, it turned out that it was very difficult to find the intended experts for this validation iteration willing to take the necessary time for preparation and ready to challenge the model content with colleagues. Finally, it was possible to recruit four focus groups from four different hospital categories. In all focus groups, one ICT staff member or manager concerned with non-medical applications and/or hospital ICT architecture was present. However, the remaining groups were composed differently, including controllers, reporting managers, other ICT managers and/or non-medical support service application users – some participants were brought along without having been announced in advance, some announced participants failed to appear due to individual reasons.

## 4.3.2.5 Conduct of Focus Group Discussions

Three focus group discussions were conducted in meeting rooms provided by the experts in their working environment, one was held virtually via WebEx. The setup of the physical arrangement of the discussion was therefore mainly influenced by the local context. The focus group discussions were recorded digitally after receipt of the corresponding consent by all participants. For the conduct of the focus group discussions, the following steps according to Braun and Clarke (2013), Chiarini Tremblay et al. (2010), Morgan (1988), Stewart et al. (2011) and Wilson (2014) were proceeded with:

- Summarising the research context, the research goal and the previously conducted steps
- Introducing ground rules and setup of discussion
- Beginning the discussion and the recording
- Ensuring participation
- Ensuring time management
- Concluding the discussion and ending the recording
- Debriefing

## 4.3.2.6 Transcription of Data

Like in previous settings (cf. 4.1.2.6 + 4.3.1.6), the following transcription procedure based on Kuckartz (2010, p. 52) was chosen:

- Choice of transcription type
- Definition of transcription rules
- Proofreading of transcripts and ensuring anonymization

As in the first iteration of the "Evaluating" phase, para-verbal inputs like breaks between words, voice intonations etc. (Dresing, et al., 2015; Kowal & O'Connell, 2015; Kuckartz, 2010) were again not the focus of the analysis, but the specific content. As the interviews were recorded, record-based but focusing on the question about model evaluation summarised transcripts according to Dresing (2015), Kuckartz (2010) and Mayring (2016) were electronically captured with the goal to import them into the analysis tool.

As again only the author was involved in the transcription as well as the translation and as no para-verbal context needed to be registered, the transcript rules according to Dresing et al. (2015), Kuckartz (2010) and Ludwig-Mayerhofer (1999) could be kept short and were defined as follows:

- The question posed by the interviewer was copied from the interview guideline and marked in bold, prefixed with an "NG" as abbreviation of the interviewer's name.
- The answers from the discussion partners were registered subsequently.
- For the anonymized indication of the person giving an answer or statement, the anonymized function
  or department was prefixed. If several people of the same department/function were present, they
  were differentiated by adding numbers.
- Between the answer and the next question from the guideline, an empty line was introduced.
- While proofreading the transcripts, further anonymization and a correct translation into English was checked.

Appendix 23 shows an example extract of an anonymized transcript of one of the focus group discussions in the "Evaluating" phase.

During this procedure, a deeper understanding of what was said and a familiarization with the data according to Wilson (2014) took place preparing for the next steps, the coding, analysis and concluding.

## 4.3.2.7 Analysis and Interpretation of Data in the Second Iteration of the "Evaluating" Phase

The goal of the analysis and interpretation of the second iteration of the "Evaluating" phase was to conclude the evaluation by completing the validation assessing the epistemic objectives.

As the guideline was again set up in an a priori research-driven approach (cf. subsection 4.3.2.3), the coding as well started with an a priori, research-driven thematic code development according to Bernard et al. (2017), Boyatzis (1998) and Kuckartz (2018), however allowing the development of the category system and data classification in an iterative manner and thus extending the initial system in a deductive-inductive hybrid approach according to Bernard et al. (2017), Boyatzis (1998) and Flick (2016). For this purpose, as in previous iterations, the classification approach of content structuring within qualitative context analysis according to Mayring (2010) was chosen, illustrated in Figure 35.

The different steps of the content structuring framework of Mayring (2010) included the following specific activities:

1st step – Determining of entities of analysis: All the four conducted focus group transcripts were chosen for the analysis.

2nd step – Theory-driven definition of content-related main categories and 3rd step – Determining of the specification (theory-driven) compilation of the category system:

Due to the fact that the interview guideline was already set up according to a theory-driven categorization (cf. subsection 4.3.2.3) and according to the relevant dimensions of comparison by Kelle and Kluge (2010), steps 2 and 3 could be merged. The content-related categories are listed in detail in Appendix 24.

4th step – Formulation of definitions, anchor examples and coding rules for the individual categories: Step 4 could be treated in a reduced manner focusing on the content and not on the coordination between different coders, as the whole coding was once again done by the author.

5th step – Material processing: coding of found information:

The coding itself was conducted with the help of the coding and analysis software MAXQDA. The applied codes are displayed in Appendix 25.

6th step – Material processing: treatment and extraction of coded information:

The coded information was extracted to individual Excel tables for every cluster of questions, assigning them to the following classifications:

- Decision-making support
- Contribution
- Benefit
- Cost-benefit relationship
- Influence of model development context

Other applications/aspects

The corresponding material processing is displayed in Appendix 26.

7th step – Revision: if necessary review of category system and category definitions: Due to the fact that the categories had already been very specifically set up and that the generated data was not vast, again no revision of the category system became necessary.

8th step – Paraphrasing of extracted material:

The data was, as in the first iteration of the "Evaluating" phase, paraphrased within the lists of the Excel files.

9th step – Summary per category: The summary per category was done in order to reach the final formulation of the validation.

10th step - Summary per main category:

As the procedure of coding was already conducted in a summarising manner, no further summarisation was necessary.

#### 4.3.2.8 Reporting of Results

The goal of the interpretation of the findings of the second iteration of the "Evaluating" phase was to conclude with the validation of the model. As in the first iteration of the "Evaluating" phase, the material was clustered in tables (cf. Appendix 26) as a basis for a transparent formulation of the following validation.

In terms of decision-making support, the contributions of the focus group discussion participants revealed that the value of the procedure reference model is mainly seen in the application alignment – the decision-making support for the KPI implementation and the reporting form was discussed with controversy. Here, apparently another different procedure dealing with the question about the appropriate KPIs would have to be developed as a separate pre-step before applying the procedure reference model concerned with the involved applications. The discussions also showed that the procedure reference model is perceived to be suitable for a more structured stakeholder management and for a more transparent decision-making process.

In terms of contribution of the procedure reference model, the focus group participants expressed that they assess the procedure reference model as contributory to customer-orientation, internal and external communication, knowledge management as well as cost reduction in processes. Again, the structured basis and the potential for more transparency by applying the model were seen as major aspects. However, the discussions also showed that the experts are critical about finding and assigning suitable people to apply the procedure reference model and are unsure if the prevailing organisational culture would embrace the application of the procedure reference model.

Another aspect to be validated was the overall cost-benefit relationship. When asked about the effort-benefitrelationship of the application of the procedure reference model overall, the focus group participants mainly estimated that the benefit would be higher than the effort. However, some considered that in the beginning, the initiation effort would be higher but then be compensated after a while. Nevertheless, within the subquestions, the inputs of the focus group participants showed a broad range of estimations: While some saw no need for strategic or organisational adaptation, others estimated a moderate need. In terms of training, it was mostly seen to have little need in the circle of the focus group participants, however high need for other stakeholders, if they were to be involved in the model application. In terms of model adaptation, different opinions were expressed as well: While some participants would simply take over the model as it is, some saw potential adaptation needs within their context. In terms of model maintenance, most participants estimated that for serious maintenance of the content, a moderate need would be necessary.

When asked about the greatest benefit of the procedure reference model, the participants mainly mentioned

- stakeholder management support/stakeholder involvement
- more structured application handling
- more transparency with applications and KPIs
- the structured and consistent approach
- the possibility to adjust the model

Asked if how the procedure reference model had been developed (as a PhD thesis) would influence the application and/or the acceptance, the participants expressed no negative but rather positive influence.

In terms of other applications or aspects of the procedure reference model, the focus group participants mentioned the advantage of the systematic, encompassing, transparent, iterative, pragmatic procedure as a basis for collaboration, it was however also mentioned once again that the model moderator should be chosen wisely and that a glossary and a connection to strategic KPI selection should be considered.

# 4.3.2.9 Critical Reflection of the Qualitative Research Undertaken in the Second Iteration of the "Evaluating" Phase

The critical reflection is conducted based on the quality criteria framework by Gerber et al. (2018). As outlined in section 3.4, firstly integrity and trustworthiness and secondly the contextual rigour demonstrated in this iteration will be discussed.

# 4.3.2.9.1 Critical Reflection on Integrity and Trustworthiness in the First Iteration of the "Evaluating" Phase

The critical reflection about the integrity and trustworthiness in this iteration turned out to be mostly identical with the critical reflection in the second iteration of the "Theorising" phase (subsection 4.1.2.9.1). What had to be handled differently in this iteration was the group moderation which was necessary because more than one expert was present. A challenge was the attempt of the moderator to balance out influential factors and to manage group dynamics according to Braun and Clarke (2013), Morgan (1988) and Stewart et al. (2011). Even though moderator preparation took place following Gibson and Arnott (2007) and Stewart et al. (2011), it was not always possible to involve all the participants approximately equally in the discussions, particularly when higher ranked participants with strong opinions were present together with more quiet subordinates.

## 4.3.2.9.2 Critical Reflection on Contextual Rigour in the First Iteration of the "Evaluating" Phase

The sampling strategy and participation of this iteration can be summarised as shown in Table 24.

Method	Popu- lation	Sampling	Effective sample size	Hospital profile	Participant profile/ Function
Focus group discus-	216 hospi-tals	non-probability, purposive heterogeneous	Total of 4 focus groups, 13 individiuals		
sions (QUAL)		sampling by people (hospital staff/managers concerned with non-medical applications	1	General hospitals, Centrum care (Level 1, University Hospitals)	ICT, Reporting, Controlling, Controlling, Space Management
		and/or hospital ICT architecture and/or KPIs from Controlling/Reporti ng and/or non- medical support	1	Primary care (Level 4)	ICT, Controlling, Reporting
		services subject- areas	1	Psychiatric clinics (Level 2)	ICT, ICT, ICT
			1	Rehabilitation clinics and Special clinics (Surgery, Gynaecology/Neonatolo gy, Paediatrics, Geriatrics, Diverse)	ICT, Controlling

Table 24: Summary of sampling strategy and participation in the second iteration of the "Evaluating" phase

There is no consistent definition in literature about the minimal number of focus group participants nor the number of discussions, but instead the saturation of answers as an indication of an adequate number is suggested by Braun and Clarke (2013), Kelle and Kluge (2010) and Krueger (2009). While the sufficient variety of the sampling according to Boyatzis (1998) can be seen as given, as the four categories centrum care, primary care, psychiatric clinics and rehab/special clinics were represented (cf. subsection 2.1.2.5.2), saturation could not be reached in all the questions, partially also because it turned out that not all the focus group discussion participants were equally skilled to answer the questions. On the other hand, confronting people other than the ICT experts with the model for the first time in the research process, it clearly showed that the target group of the model are ICT staff in healthcare and that within the hospitals, a cross-disciplinary dialogue even in the non-medical areas doesn't seem to be widely established yet.

In this iteration, the interviews were again digitally recorded after having received the consent to do so. Still, as a summarising transcription was done translating the German answers of the experts into English for the documentation of the thesis, the quality of the data was potentially influenced by the translation. In addition, the heuristic reduction of the answers needed for a summarised validation led to a smoothing of the interviews according to Kuckartz (2010) and Mayring (2016), also potentially influencing the quality of data. The other quality aspects for qualitative data collection already described in subsection 4.1.2.9 (pre-testing of the interview guideline, capability of researcher to capture complex context in reduced time, balancing act between openness in order to capture different aspects and structuring with regard to scope and future analysis, risk of influencing, absence of personally sensitive or privately critical questions and conscious deception, compensation of method disadvantage, intersubjective transparency, indication, balancing confidentiality, comfort and trust) also applied for this interview iteration and can again be assessed as given. The critical reflection about other aspects concerning coding, analysing and documenting turned out to be identical as in the first iteration of the "Theorising" phase (cf. subsection 4.1.2.9.2).

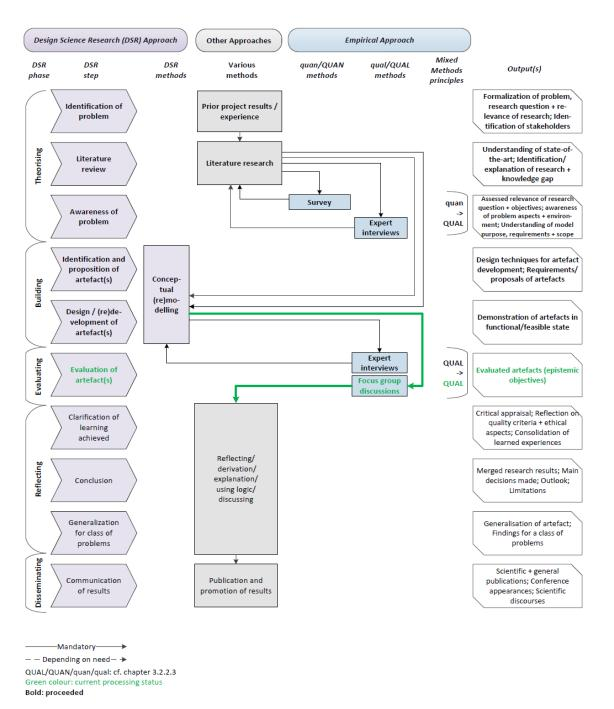
With this second iteration of the "Evaluating" phase, the research was decided to be concluded, moving to the final reporting and the formulation of conclusions.

#### 4.3.2.10 Chapter Summary of the Second Iteration of the "Evaluating" Phase

In the second iteration of the "Evaluating" phase, the goal was to validate the epistemic objectives including aspects concerning organisational mindset, communication, knowledge, need for training, maintenance, change and cost-benefit in connection with the procedure reference model. In order to reach this goal, focus group discussions were chosen for data collection. As conceptual bases, the Artifact Refinement and Evaluation in Design Research by Chiarini Tremblay et al. (2010) and the multi-perspective framework for evaluating reference models by Frank (2007a) were chosen. Four focus groups in four different hospital categories could be conducted. Based on the assessments of the focus group discussion participants, the model can be validated as follows:

- The main decision support of the procedure reference model can be seen within the application alignment rather than for the decision support of KPI introductions or new reporting forms.
- The procedure reference model is seen as suitable for a more structured stakeholder management and as an enabler for a more transparent decision-making process.
- The procedure reference model is mostly seen as contributory to customer-orientation, internal and external communication, knowledge management as well as cost reduction in processes.
- The structured basis and the potential for more transparency by applying the model were seen as major potentials offered by the procedure reference model.
- When applying the procedure reference model seriously, the need for its maintenance is seen as medium.
- The application of the procedure reference model is seen to lead to a favourable cost-benefit relationship overall.
- The stakeholder management support and stakeholder involvement, the more structured application
  handling, the increased transparency with applications and KPIs, the structured, consistent,
  encompassing, pragmatic approach and the possibility to adjust the model were declared as the
  greatest benefits of the procedure reference model by the focus group participants.
- However, the discussions revealed that the people applying the procedure reference model must be chosen wisely and the organisational culture must be kept in mind when applying the model.
- As an extension to the procedure reference model, the aspect of how to choose appropriate KPIs could be considered as a future add-on.

In Figure 55, the qualitative research conducted in the second iteration of the "Evaluating" phase is shown within the overall research design.



#### Research Design - Second Iteration of Evaluating Phase (based on Gerber et al., 2018, p. 7)

Figure 55: Illustration of the qualitative research in the second iteration of the "Evaluating" phase within the overall research design

#### 4.3.3 Summary of the "Evaluating" Phase

The goal of the "Evaluating" phase according to Gerber et al. (2018) (cf. Figure 19) was to validate the procedure reference model in two iterations. In the first iteration, the design objectives were evaluated by eight experts leading to corrections and adaptations of the model (cf. second iteration of the "Building" phase, subsection 4.2.3). In the second iteration of the "Evaluating" phase, the epistemic objectives were evaluated in four focus group discussions. The result of the "Evaluating" phase is a validated procedure reference model.

# 5 Conclusions, Discussions and Outlook

This chapter includes the conclusions, critical reflections and limitations of the research conducted and findings as well as recommendations and an outlook about the developed research output. Figure 56 shows chapter 5 in the context of the whole thesis.

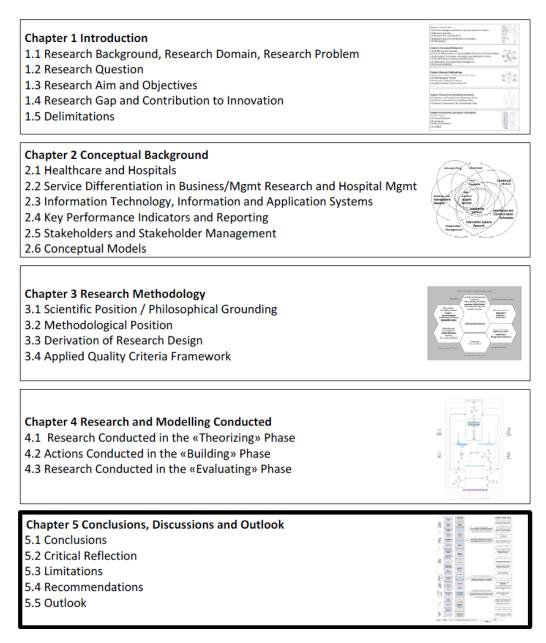


Figure 56: Context of chapter 5 within the whole thesis

# 5.1 Conclusions

In this thesis, a procedure reference model for the alignment of non-medical support service applications in hospitals was developed as a framework for ensuring the correct reporting and configuration of key performance indicators.

The development of the model was done based on a pragmatic philosophical grounding in a multimethodological iterative approach, including Design Science Research (DSR) principles for the modelling actions and mixed methods principles for the empirical research. The development of the model was conducted in the three phases "Theorising", "Building" and "Evaluating". In the "Theorising" phase, a sequential mixed methods approach combining a quantitative survey with qualitative expert interviews was chosen. In the two iterations of the "Building" phase, the modelling and re-modelling actions were conducted while in the "Evaluating" phase, the model was validated in two iterations based on expert interviews and focus group discussions.

The presented procedure reference model consists of

- six component models
- the metamodel
- two input documents
- a documentation for application

All artefacts are explained in detail in subsections 4.2.3.8 - 4.2.3.12.

The evaluation of the model revealed that the developed procedure reference model is seen as

- supporting decisions about application alignment
- suitable for a more structured stakeholder management and an enabler for more transparent decision-making processes
- contributory to customer-orientation, internal and external communication, knowledge management
  as well as cost reduction in processes and potentially a favourable cost-benefit relationship in the
  long-term.

As the main advantages of the procedure reference model, the following aspects were determined in the "Evaluating" phase:

- the support for stakeholder management and stakeholder involvement
- the potential for more structured application handling
- the possibility for increased transparency with applications and KPIs
- the structured, consistent, encompassing, pragmatic approach suggested by the model
- the possibility to adjust the model.

As major challenges, the following aspects were discovered throughout the "Evaluating" phase:

- the people applying the procedure reference model should have the necessary personal and professional expertise and competences and should thus be chosen wisely
- the organisational culture must be kept in mind when applying the model

By developing the procedure reference model, the research question could be answered and the research aims and objectives could be reached (cf. sections 0 and 1.3). Based on the systematic assessment of quality criteria throughout the whole research process (cf. critical reflection subsections in every iteration) as well as overall in section 5.2, both the research process and the research output can be assessed as credible and contributory. The comparison of the developed output compared to the conceptual background didn't reveal any significant inconsistences. The application of the model can potentially have implications for hospital organisation management practice and healthcare provision in general; for the scientific community implications were found to be in the methodological context (details cf. subsection 5.1.4).

# 5.1.1 Conclusions about Answering the Research Question and Reaching the Research Aims and Objectives

The research question of this thesis was "What is the procedure and its significant aspects for aligning nonmedical-support service applications in hospitals so that relevant key performance indicators for a systematic controlling and optimization can be generated and configured as effectively and efficiently as possible?".

In terms of "procedure", the research has led to the identification of two iterations with three sub-processes in each iteration:

The first iteration is the "KPI Assessment Iteration" with the sub-processes

- KPI Stakeholder Involvement Assessment
- KPI Parameter Assessment
- KPI Reporting Need Assessment

The second iteration is the "Socio-technical Analysis Iteration" with the sub-processes

- Stakeholder Management
- KPI Reporting Implementation Analysis
- Application Alignment Analysis

The iterations and sub-processes are explained in detail in subsections 4.2.3.8 - 4.2.3.12.

In terms of "significant aspects", the research has revealed that the model

- has to provide the possibility to assess and deal with every non-medical support subject-area individually
- has to allow to be adapted, depending on the maturity levels of the ICT and/or hospital management and/or overall hospital culture
- has to clearly focus on stakeholder management and stakeholder involvement rather than on technical aspects
- should encompass a vast list of potential stakeholders to be considered
- should have a favourable cost-benefit relationship and should be well understandable in order to ensure manageability and acceptance
- should include the idea of iterations
- should explicitly include the aspect of documentation.

Detailed information can be found in subsection 4.1.2.10.

By systematically developing and validating the procedure reference model for the alignment of non-medical support service applications in hospitals, the research aim of this thesis – to develop a reference model providing the necessary information about a standardized procedure and its significant aspects for aligning non-medical support service applications in hospitals so that relevant key performance indicators for systematic controlling and optimization can be generated and configured as a decision basis for managers – could be reached.

The corresponding research objectives of this thesis were defined as to develop a relevant and economically efficient artefact which is (formally) correct, has a systematic design, is clear and comparable and has an adequate construction. The evaluation in two separate iterations showed that the developed procedure reference model is relevant, is seen to be – when applied in certain conditions – economically efficient, is judged to be formally correct and clear, having a systematic design and an adequate construction;

comparability turned out not to be a significant aspect in this context (details cf. subsection 4.3.1.8). Due to these findings, the research objectives can be assessed as reached.

# 5.1.2 Conclusion about Quality Criteria of the Research Process and the Research Output

For the conclusion about the quality criteria of the research process and the research output, the quality criteria framework of Gerber et al. (2018) already applied throughout the whole research process is used as a basis once again, assessing the main criteria of credibility and contribution.

#### 5.1.2.1 Conclusion about Credibility of the Research Process and the Research Output

According to Gerber et al. (2018), a conclusion about the credibility can be drawn by assessing the integrity and trustworthiness of the researcher and the contextual rigour of the research.

To reach credibility within this thesis, quality criteria were systematically followed and explicitly formulated from the beginning and throughout the whole process. The sensibility of method pluralism was outlined in detail in chapter 3. Ethical considerations were specifically made transparent and discussed in detail in every empirical research iteration throughout the whole thesis. By doing so, the author has explicitly sought to demonstrate integrity and trustworthiness.

In order to reach contextual rigour, firstly existing theories and frameworks were applied and explained throughout the whole research and modelling process. Secondly, the research methods were chosen in accordance with an overall research design framework, refined based on the course of research. As a multimethod research approach was applied, quality aspects of rigour in the quantitative, the qualitative and the DSR context had to be considered. While the quality aspects in the qualitative research and the DSR context in the modelling could clearly be demonstrated, rigour in the quantitative context was weak. However putting it into the context of the whole research design and overall process, the reduced quantitative rigour can be seen as being compensated by the rigour of the other contexts.

The degree of credibility of the research conducted in this thesis can thus be assessed as high.

# 5.1.2.2 Conclusion about Contribution of the Research Process and the Research Output

In order to conclude about the degree of contribution of the research process and the research output, Gerber et al. (2018) suggest assessing the relevance of the research question, the presented (generalizable) problem solving and the innovation as well as the degree of accessibility and transparency, fitness to the target group and reduction of the academia-practice gap.

The relevance of the research question was assumed based on previously conducted research projects by the author and by literature research. This assumption was confirmed not only by a first conducted research iteration specifically investigating this aspect (cf. subsection 4.1.1), but throughout the whole research process.

The interpretations of the research in the "Evaluating" phase show that the relevance of the research question as well as the research output is given for the context of ICT in German-speaking Swiss hospitals.

Due to the fact that the experts and focus group discussion participants estimated the developed procedure reference model as supportive, suitable and contributory in different perspectives (details cf. subsection 4.3.2.8), the relevance of the model as a problem solving tool in the context of German-speaking Swiss hospitals can be seen as given.

Assessing the originality and innovation of the research output as well as the research process based on the different indications suggested by Phillips and Pugh (2015, p. 75), originality can be determined in at least two aspects:

- The thesis presents empirical work not having been done before by investigating the non-medical support service applications in hospitals in terms of a systematic procedure for alignment.
- The thesis systematically applies DSR principles combined with empirical mixed methods in the context of healthcare in a novel manner.

The degree of transparency can be assessed as very high, as all the different assumptions, procedures and critical reflections have intentionally been revealed throughout the whole thesis. The degree of accessibility of the research and research result in terms of obtainability is also very high as the thesis will officially be published and after that, all the model artefacts will be published online both in English and German and thus freely available. In addition, after the thesis publication, appearances in conferences as well as publications in journals are planned, ensuring further access. The assessment of the degree of accessibility of the research and research results in terms of understandability has to be differentiated: Within the thesis, the academic community is the target group and a scientific language style is appropriate which might not be intuitively accessible for practice. Therefore, the language style of the documentation of the procedure reference model as a research output was chosen differently. The accessibility of the documentation for application was evaluated in the first iteration of the "Evaluating" phase and can be assessed as given. This fact also leads to the conclusion that both the degree of fitness of the research output for the target group (ICT staff member or manager concerned with non-medical applications and/or hospital ICT architecture) as well as the reduction of the academia-practice gap can be assessed as high.

It can thus be determined that the thesis contributes

- to handling some of the numerous challenges of the current structural changes in healthcare by offering a model as a tool
- to knowledge by filling research gaps
- methodologically by further developing the DSR approach suitable for complex environments and for multi-disciplinary environments.

The degree of contribution of both the research process as well as the research output developed in this thesis can be seen as high.

#### 5.1.3 Conclusion of Output Compared to Conceptual Background

Where the findings of the thesis can be compared with existing literature, no significant inconsistences can be reported. In terms of the healthcare and hospital content, the inputs given by the experts involved throughout the research process correspond with the challenges and trends in (Swiss) healthcare and hospital ICT

investigated and described in literature. In terms of the application of DSR in healthcare, documentation has been scarce as discussed in subsection 2.3.5.3. In Management Research, DSR has so far also only marginally been mentioned (Hanhart, 2008; Rosenkranz, et al., 2007). A comparison is therefore not indicated; however, it can be referred to the identified contributions in the previous and the implications in the following subsection.

#### 5.1.4 Conclusion about Implications

The conclusion about the implications is divided into the perspective of practice and the perspective of the scientific community.

For practice, the research output can be assessed as

- providing a systematic basis for communication between different non-medical support service application stakeholders and thus
- enabling managers responsible for the non-medical support services and/or applications in this area and
- contributing to the development of a more effective healthcare provision and thus

potentially enabling a better sustainability in hospitals.

The author hopes that in a long-term perspective, the developed procedure reference model as well as the initiated discussions with the experts can contribute to a sustainable development of healthcare and particularly hospital management by:

- improving data transparency and interdisciplinarity,
- enabling synergy effects between different disciplines,
- helping to optimise the effectiveness and efficiency of the non-medical support processes and the IT application management,
- reducing waste of resources,
- reducing cost in non-medical support and IT services in healthcare by reducing interfaces, complexity, risk, support and lifecycle management,
- raising quality,
- and thus improving health of humans overall.

The implications for the scientific community can mainly be seen in the methodological context. The thesis provides an example for a systematically conducted multi-methodological approach combining mixed methods principles for the empirical research and DSR principles for the modelling actions. It would be interesting to see other research projects conducted in a similar process in order to have the possibility to compare approaches and also to discuss further developments. In addition, existing frameworks could be considered to be adjusted based on their application in this thesis.

### 5.2 Critical Reflection

In this section the answering of the research question, the achieving of the research aim and objectives, the fit of the scientific position together with the applied research methodology, the research process and the research outcome are critically reflected.

# 5.2.1 Critical Reflection on Answering the Research Question and Reaching the Research Aims/Objectives

Before having defined this thesis' research question, aims and objectives, a deep involvement in the context of the thesis had taken place. By the specific formulation of the research question, aim and objectives, a balance was sought between the possibility of developing the output in an innovative manner, however formulating a certain guidance. The answering of the research question as well as reaching the research aims and objectives did not pose significant problems as such.

# 5.2.2 Critical Reflection on the Fit of the Scientific Position and the Applied Research Methodology

The definition of the scientific position of philosophical grounding including the basic belief, ontology, epistemology, concept of truth and axiology and the methodological position including the research approach, the research strategy and the research timeframe were the result of very intensive literature research. In order to have a solid foundation, overarching research philosophical literature was consulted as well as specific research done in the context of conceptual modelling and within the DSR approach. However, following the controversial debates between the different representatives within and between the different paradigms - and particularly within the context of the young approach of DSR - was confusing in the beginning. The personal discourse with other researchers as well as previous research experience with a corresponding knowledge about the personal scientific grounding helped in finding the bearings in the vast area of research philosophical discussions and discourses.

Following the broad understanding in literature that pragmatism offers a philosophically and methodologically middle position for applied research not only for a mixed/multiple method research design but particularly for DSR (which itself is seen as suitable for Mode 2 Business and Management Research, cf. subsections 2.2.1 and 2.3.5.2), the chosen scientific position and the applied research methodology can be seen to fit. A deeper discourse about research philosophical aspects was not the goal of this thesis conducted in an applied research context. A further discussion with more research theoretical representatives would however be interesting (cf. subsection 5.4.2).

#### 5.2.3 Critical Reflection on the Chosen Research Design

Like the definition of the scientific position, the development of the research design was done after a very intensive literature research as well. It deliberately tried to balance the need for complying with existing criteria about the definition of good research design while at the same time trying to prove creativity and use independent approaches.

As outlined in subsection 3.2.2.3, the degree of suitability and quality of mixed and multi-method approaches can be evaluated and assessed differently. The fact that the research design of this thesis is not only mixed in the sense of empirical research but additionally mixed with DSR principles adds another level of critical reflection. Starting with the critical reflection on empirical mixed methods, it must be said that initially, it was intended to conduct another quantitative validation iteration with the goal to not only reach good quality criteria degrees in the quantitative context (validity, reliability, objectivity), but also to reach a good balance between

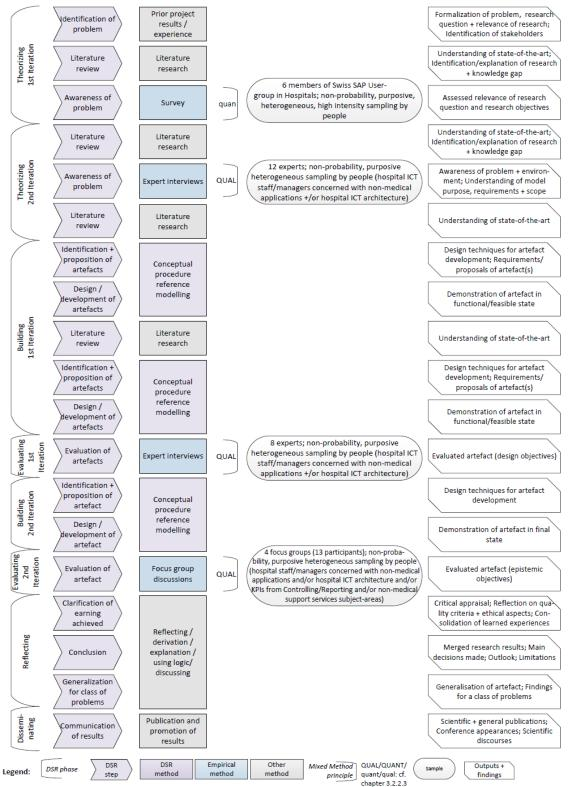
quantitative and qualitative empirical methods. However, it turned out that assessing a specific model requires a certain understanding and potentially evokes the need for explanation. This led to the assessment that a quantitative method would not be an expedient validation method in this context. The intended truly balanced empirical mixed methods approach could therefore not be delivered within this context – the quantitative part of the research design has to be declared as minimal. However, starting with a quantitative survey in order to verify the relevance of the research followed by a qualitative expert interview iteration in a sequential way turned out to be a suitable manner for the "Theorising" phase generating the basis for the modelling. This approach provided the possibility to learn quickly for the subsequent iteration, it enabled the management of separate approaches, it provided a possibility to gain access to experts and potential disadvantages of every method could partially be compensated. Applying two different qualitative methods in the "Evaluating" phase adds to the method pluralism at least within the qualitative paradigm.

#### 5.2.4 Critical Reflection on Samples

The sample strategy and the samples are critically reflected on in every iteration. However, as in all the research, some kind of expertise of the participating members was sought, the term "expert" is critically reflected. In literature, the definition of "experts" is discussed with controversy (Bogner & Menz, 2005; Gläser & Laudel, 2009; Liebold & Trinczek, 2009; Meuser & Nagel, 2009). In this thesis, particularly in the "Evaluating" phase, the degree of expertise of the participating sample diverged considerably. While this can be seen as an enrichment particularly in the focus group discussions, it can also be judged as being critical in the expert interview concerned with the design objectives (cf. subsection 4.3.1). However, the limited availability of the sample reduced the scope of expert choice (cf. section 5.3) leading to the fact that it was not possible to involve completely different experts for the different iterations. The limited expert choice also must be mentioned in respect to the participating members in the focus groups where not all the agreed participants turned up in the end or other people were brought along, not allowing us to present a consistent sample profile of all focus group discussions.

#### 5.2.5 Critical Reflection on Research Process Overall

Based on the overall research design presented in Figure 24, the course of research and development is presented throughout chapter 4. The fact that the chosen research design allowed iterations and the fact that the effectively conducted course of research was iterative might cause difficulties in following the process. Therefore, the research process is also presented in a sequential manner in Figure 57. Compared to the iterative research process illustrations, this figure additionally includes information on the sample as well as the research output.



#### Research Design – Linear Illustration of effectively conducted research (based on Gerber et al., 2018, p. 7)

Figure 57: Sequential illustration of research process

Concerning the overall research process with an underlying multi-methodological approach, it can be said that even with a founded know-how about empirical mixed methods as well as DSR principles, the endeavour to follow a method pluralistic approach turned out to be challenging in many different ways. In terms of transparency of the applied methods, a lot of background information is required in order to ensure the common understanding of every paradigm and chosen context. This fact can be seen as a threat. Depending on their background, it might be overstraining for some people while creating the impression to be too shallow in certain aspects for others. This could potentially lower the degree of accessibility and thus the quality criterion of communication (cf. subsection 5.1.2.2). Furthermore, in-depth know-how not only of the different research methods but also about the impact of combining them is necessary. For the author, this led to an increased potential of insecurities particularly because the confrontation with specific questions revealed a big range of opinions. However, this circumstance offered a great chance for the author to form her own opinions and to learn more on how to deal with dissonances. Overall, it can be said that all the different methods require different competencies and interests – to combine them all in one person seems to be a noble objective. In the future, the author will preferably conduct method-pluralistic research projects together with research colleagues, having the chance to amalgamate the different competencies and knowledge in a research team.

#### 5.2.6 Critical Reflection on Research Outcome

The research output has already been critically reflected throughout the iterations of the "Building" and the "Evaluating" phase as well as in subsection 5.1.2. One has to keep in mind that if the model is supposed to be applied in practice, additional communication and support measures as well as additional research and development projects have to be initiated beyond this thesis bearing in mind that the procedure reference model will most likely not be successfully applicable if the top management in hospitals doesn't understand the importance of the ICT and the support service context (cf. chapter 5.4.1).

#### 5.3 Limitations

The individual quality criteria and implications of methods have to be discussed in their specific context as done throughout chapters 4 and 5. In terms of the overall research project, the following limitations have to be mentioned:

- Initially, the sample size per iteration was planned to be larger. Even though a great effort was made to identify and motivate further participants in all iterations, this turned out to be harder than expected. However, considering the impact of the current structural change of the healthcare sector on the targeted population (cf. subsection 2.1.2.3), dealing with more urgent daily business seems like a logical consequence.
- The generalisation of the research result is limited, as only German-speaking hospitals in Switzerland could be included in the different samples.
- The English version of the research outputs necessary for the documentation of this thesis could not be validated with a corresponding sample in English-speaking countries within this context.

#### 5.4 Recommendations

In this section, recommendations for practice and the scientific community are outlined, including suggestions for action planning and potential next steps.

### 5.4.1 Recommendations for Practice

The attention about the need for the alignment of non-medical support service applications in hospitals as well as the availability of the freely available procedure reference model as a systematic tool has to be drawn to hospital (top) managers. This can be done by

- contacting interested parties directly to transfer the information (e. g. the participating experts within this thesis)
- collaborating with hospital ICT communities (e. g. ICT in healthcare focus groups) using their communication channels both in writing as well as in person
- publishing practice-oriented articles in magazines read by hospital managers
- presenting during hospital organization management conferences and fairs, being present in person and online on the event website
- collaborating with political healthcare organizations publishing a corresponding whitepaper
- cooperating with consultancies specializing in healthcare ICT to offer guidance with the implementation of the procedure reference model in the specific context
- convincing healthcare politicians to formulate political proposals about healthcare ICT

Managers in hospitals (in general or in the ICT context) interested in applying the procedure reference model in their organisation are advised to identify the appropriate person to entrust with the application of the model. For a potentially successful application of the model, the person entrusted with this task should

- work with applications and/or software architecture within the hospital ICT,
- understand the principle of how to apply models,
- have stakeholder management know-how and experience,
- know how to edit Microsoft Excel files and
- officially be given the responsibility and the accordingly necessary resources and competences in order to proceed.

The recommended steps for the people entrusted with the project of introducing the procedure reference model are:

- familiarisation with the context by reading the documentation (cf. Appendix 10) and sifting the two input documents; further indications about this step are described in the documentation
- starting with one specific context and/or stakeholder
- adapting the documents to the internal context if necessary
- proceeding iteratively until the intended alignment can be done; further indications about this
  procedure are described in the documentation
- adding new areas to be aligned and starting with a new iteration

In addition, the author recommends the exchange of the lived experience in peer-to-peer networks.

As the application landscape is subject to evolution and as the involved stakeholders and their roles change, the application of the procedure reference model has – after the completion of the introduction project – to be included in the continual service improvement (CSI) measures of the day-to-day operations of the ICT service provision including, according to Ebel (2015), assessments, benchmarking, scorecards and the Deming Cycle (Plan, Do, Check, Act).

Whoever decides on the application of the procedure reference model should be aware that on one hand, this might contribute to

- the development of a culture of more fact-oriented, iterative, error-friendly decisions instead of emotional, hierarchical one-person-decisions,
- the breaking of silo-thinking and the enablement of systematic inter-/cross-disciplinary dialogues,
- the improvement of explicit stakeholder management,
- a more holistic view, encompassing all aspects contributing to a patient-centred service provision and
- iterative learning and knowledge management,

but on the other hand can also

- provoke resistance as a reaction to change,
- be time-intensive, if stakeholder management leads to further professional or personal discussions and
- evoke the need for (philosophical) discussions about balancing human and technological aspects.

### 5.4.2 Recommendations for Scientific Community

The research design chosen in this thesis was deliberately thought of as a contribution to the development of DSR in the context of information systems and business administration. The combination of different methods and the iterative procedure revealed several advantages and challenges (cf. subsections 5.1.2.2 and 5.2.5). It would be valuable if other research projects were conducted in this iterative, multi-methodological DSR approach to exchange experience and findings in terms of the design and procedure and subsequently (collaboratively) further develop the approach. In addition, the impact of this development in a research philosophical perspective would be interesting to be discussed with researchers representing different paradigms. In addition, since the application, adaptations and adjustments of different frameworks throughout the whole research project were described in detail, some of those frameworks could be considered to be updated. As an example, the framework "Mixed methods research designs with emphasis on design research process" presented by Huysmans and Verelst (2012, p. 116) could be complemented by adding the sequential evaluative approach (cf. Table 12).

# 5.5 Outlook

Digitalisation in general and in healthcare in particular will most likely occupy humankind in the next few years all over the world. This will encompass many different aspects, including how to handle software applications necessary for fulfilling the service provision in healthcare organisations. If the procedure reference model developed throughout this thesis is applied in practice, it can potentially contribute to this development – however small that part might be.

For the procedure reference model, the following future developments could be interesting:

- It would be an advantage, if the model were available in French and Italian, so the model could be applied and validated all across Switzerland and not only in the German-speaking part.
- After an in-depth application of the model in several contexts (and potentially also in other countries), the model could be re-evaluated and adjusted based on the practical experience and gained practical insights. Then, empirical validation could potentially be done with a higher degree of validity, reliability and objectivity.

- If enough institutions would apply the model, it could also be considered to adjust the model to different aspects like e. g. type of organisation, size or maturity of organisational culture.
- The model could also be implemented as a programmed tool including the possibilities to link different aspects dynamically and to directly jump between documents/contexts; this measure would however potentially reduce the possibility to easily implement individual adjustments.
- Another possibility would be to examine, to what extent the procedure reference model could also be applied for the alignment of medical applications or even software applied in healthcare organisations in general and what adjustments would be necessary if done so.

It could also be interesting to add the aspect of measuring the efficiency of ICT departments or healthcare organisations in general before and after the application of the model. This however would require a long-term timeframe as well as a broad setup considering direct and indirect cause and effect relationships.

Next to the procedure reference model itself, a new model dealing with the choice of the important KPIs for healthcare organisations mentioned by several representatives of the hospital finance departments in the focus group discussions could also be a valuable add-on, however requiring a completely new perspective and involving different stakeholders and thus triggering a new research project.

# References

- Abel, J., 2009. Ein produkteorientiertes Verrechnungssystem für Leistungen des Facility Management im Krankenhaus. Dissertation, Karlsruhe: Universitätsverlag.
- Abel, J. & Lennerts, K., 2006. Cost allocation for FM services in hospitals. *The Australian Hospital Engineer,* Volume 29, pp. 41-47.
- Academic dictionaries and encyclopedias, n.d.. *Modifizierte Chen Notation,* http://deacademic.com/dic.nsf/dewiki/968169
- Accenture & Private Universität für Gesundheitswissenschaften, Medizinische Informatik und Technik UMIT, 2004. Verwaltungsdienstleistungen im Krankenhaus Stauts und Lösungen für die Service-Erstellung in Akut- und Reha-Einrichtungen, : .
- Aier, S. & Winter, R., 2008. Virtuelle Entkoppelung von fachlichen und IT-Strukturen f
  ür das IT/Business Alignment - Grundlagen, Architekturgestaltung und Umsetzung am Beispiel der Dom
  änenbildung, Universit
  ät St. Gallen: Institut f
  ür Wirtschaftsinformatik.
- Alexander, C., 1973. Notes on the Synthesis of Form. Cambridge: Harvard University Press.
- Alexander, C., Ishikawa, S. & Silverstein, M., 1977. *A Pattern Language: Towns, Buildings, Construction.* Oxford: Oxford University Press.
- Alfen, H. B. F., D., D. & Weidemann, P., 2005. Public Private Partnership im Krankenhaus. *Das Krankenhaus*, Volume 97, pp. 1083-1088.
- Allweyer, T., 2010. *BPMN 2.0 Introduction to the Standard for Business Process Modelling.* 2nd edition. Norderstedt: Books on Demand.
- Allweyer, T., 2012. Geschäftsprozessmanagement Strategie, Entwurf, Implementierung, Controlling. Herdecke, Bochum: W3L-Verlag.
- Alvesson, M. & Sandberg, J., 2014. Problematization meets creation: Generating new ideas and findings through assumption-challenging research. In: E. Jeanes & T. Huzzard, eds. *Critical Managment Research - Reflections from the Field.* Los Angeles et al.: Sage.
- Ammenwerth, E., n.d.. Anwendungssysteme im Gesundheitswesen. In: Enzyklopädie der Wirtschaftsinformatik. http://www.enzyklopaedie-der-wirtschaftsinformatik.de/wienzyklopaedie/lexikon/informationssysteme/Sektorspezifische-Anwendungssysteme/Gesundheitswesen--Anwendungssysteme-im/index.html/?searchterm=krankenhaus
- Anderson, J., Donnellan, B. & Hevner, A., 2012. Exploring the Relationship between Design Science Research and Innovation: A Case Study of Innovation at Chevron. Heidelberg et al., Springer.
- Angerer, A., Auerbach, H. & Früh, M., 2012. SpitalPuls 2012 Prozess- und Changemanagement in Schweizer Spitälern. Vom Symptom zur Diagnose. Crossing Borders. Winterthur: ZHAW SML, Abteilung General Management.
- Angerer, A. et al., 2017. *Digital Health Die Zukunft des Schweizer Gesundheitswesens,* WInterthur: ZHAW Winterthurer Institut für Gesundheitsökonomie (WIG).
- Antonova, A., 2010. Systematization Approach for Exploring Business Information Systems: Management Dimensions. New Jersey et al.: World Scientific.
- Apel, R., n.d.. Unternehmensführung mit dem Kennzahlen-Cockpit. Freiburg: Haufe.
- BAG Bundesamt für Gesundheit, 2018. Kennzahlen der Schweizer Spitäler Statistiken zur Krankenversicherung, Bern: Schweizerische Eidgenossenschaft, Bundesamt für Gesundheit.
- Bange, C., 2013. Werkzeuge für analytische Informationssysteme. In: P. Chamoni & P. Gluchowski, eds. Analytische Informationssysteme - Business Intelligence-Technologien und -Anwendungen. Vierte, vollständig überarbeitete Auflage. Heidelberg et al.: Springer, pp. 131-156.

Banks, C. I. I. & Nelson, N., 2014. Discrete-Event System Simulation. Essex: Pearson Education Limited.

- Barbour, R. S., 2009. Introducing Qualitative Research A Student's Guide to the Craft Doing Qualitative Research. Los Angeles et al: SAGE.
- Bartsch, C., 2010. *Modellierung und Simulation von IT-Dienstleistungsprozessen.* Karlsruhe: KIT Scientific Publishing.
- Baskerville, R., 2007. Forms of Design Research and the Role of Rigor and Relevance. *Wirtschaftsinformatik,* Volume 49, pp. 403-409.
- Baskerville, R., Lyytinen, K., Sambamurthy, V. & Straub, D., 2011. A response to the design-oriented information systems research memorandum. *European Journal of Information Systems,* Volume 20, pp. 11-15.
- Baskerville, R., Pries-Heje, J. & Venable, J., 2009. Soft Design Science Methodology. Malvern, DESRIST '09, May 7-8, 2009.
- Baumgartner, I., 2012. Handling interpretation and representation in multilingual research: A meta-study of pragmatic issues resulting from the use of multiple languages in a qualitative Information Systems research work. *The Qualitative Report,* Volume 17, pp. 1-21.
- Becker, J., 2010. Gestaltungsorientierte Wirtschaftsinformatik, http://memo.iwi.unisg.ch/: Österle, Hubert; Becker, Jörg; Frank, Ulrich; Hess, Thomas; Karagiannis, Dimitris; Krcmar, Helmut; Loos, Peter; Mertens, Peter; Oberweis, Andreas; Sinz, Elmar.
- Becker, J., Delfmann, P., Knackstedt, R. & Kuropka, D., 2002. *Konfigurative Referenzmodellierung.* Berlin et al.
- Becker, J., Holten, R., Knackstedt, R. & Niehaves, B., 2003. *Arbeitsberichte des Instituts für Wirtschaftsinformatik.* Westfälische Wilhelms-Universität Münster: Institut für Wirtschaftsinformatik.
- Becker, J., Knackstedt, R., Kuropka, D. & Delfmann, P., n.d.. Subjektivitätsmanagement für die Referenzmodellierung: Vorgehensmodell und Werkzeugkonzept, Münster.
- Becker, J., Krcmar, H. & Niehaves, B., n.d.c. Wissenschaftstheorie und gestaltungsorientierte Wirtschaftsinformatik. Arbeitsbericht Nr. 120. Heidelberg: Becker, J; Grob, H. L.; Klein, S; Kuchen, H.; Müller-Funk, U.; Vossen, G.
- Becker, J. & Pfeiffer, D., 2006. *Beziehungen zwischen behavioristischer und konstruktionsorientierter Forschung in der Wirtschaftsinformatik,* http://link.springer.com/chapter/10.1007%2F978-3-8350-9199-3\_1#page-1
- Becker, J. & Pfeiffer, D., 2007. Konzeptionelle Modellierung wissenschaftstheoretische Prämissen für eine pluralische Forschung. Berlin: GITO.
- Becker, J., Probandt, W. & Vering, O., 2012. *Grundsätze ordnungsmässiger Modellierung Konzeption und Praxisbeispiel für ein effizientes Prozessmanagement.* Berlin Heidelberg: Springer Gabler.
- Becker, J., Rosemann, M. & von Uthmann, C., 2000. Guidelines of Business Process Modeling. In: W. van der Aalst, J. Desel & A. Oberweis, eds. *Business Process Management. Models, Techniques, and Empirical Studies*. Berlin et al.: Springer, pp. 30-49.
- Beha, H.-D., 2016. Der Krankenhaus-IT-Leiter Eine aussterbende Spezies. *Krankenhaus-IT,* Volume 6, pp. 38-39.
- Behrendt, I., 2009. Klinische Informationssysteme im Krankenhausmanagement: Eine neue Sicht auf die Entwicklung und die Einführung innovativer KIS. In: I. Behrendt, H. König & U. Krystek, eds. Zukunftsorientierter Wandel im Krankenhausmanagement. Outsourcing, IT-Nutzenpotenziale, Kooperationsformen, Changemanagement. Berlin Heidelberg: Springer.
- Benbasat, I. & Zmud, R. W., 1999. Empirical Research in Information Systems: The Practice of Relevance. *MIS Quarterly*, Volume 23, pp. 3-16.
- Berger, S., Bienlein, B., Schürch, D. & Wegmüller, B., 2015. Gesundheitswesen Schweiz 2015 2017 Eine aktuelle Übersicht. In: W. Oggier, ed. Bern: hogrefe, pp. 393-411.

Bernard, H. R., Wutich, A. & Ryan, G. W., 2017. *Analyzing Qualitative Data - Systematic Approaches.* Second Edition. Los Angeles: Sage.

BFS Bundesamt für Statistik, n.d.. Spitäler 2016,

- https://www.bfs.admin.ch/bfs/de/home/statistiken/gesundheit/gesundheitswesen/spitaeler.html: Bern: Schweizerische Eidgenossenschaft, Departement des Innern EDI.
- Bichler, M., 2016. Thories in Business and Information Systems Engineering. In: M. Bichler, et al. eds. *Theories in Business and Information Systems Engineering.* Wiesbaden: Springer.
- Biesta, G. J. J. & Burbules, N. C., 2003. *Pragmatism and Educational Research.* Lanham et al.: Rowman & Littlefield Publishers. Inc.
- Bilandzic, M. & Venable, J., 2011. Towards Participatory Action Design Research: Adapting Action Research and Design Science Research Methods for Urban Informatics. *The Journal of Community Informatics*, Volume 7.
- Binner, H., 2004. Handbuch der prozessorientierten Arbeitsorganisation Methoden und Werkzeuge zur Umsetzung. München: Hanser.
- Birbili, M., 2000. Translating form one language to another. *Social Research Update*, Issue 31(http://sru.soc.surrey.ac.uk/SRU31.html).
- Birkinshaw, J., Healey, M. P., Suddaby, R. & Weber, K., 2014. Debating the Future of Management Research. *Journal of Management Studies*, Volume 51, p. 38 55.
- Blair, J. D. et al., 2002. From Stakeholder Management Strategies to Stakeholder Management Styles: Serendipitous Research on Organizational Configurations. Advances in Health Care Management, Volume 3, pp. 319-346.
- Blair, J. D. et al., n.d.. Strategic Management of Stakeholder Relationships. http://library.armstrong.edu/eres/docs/eres/MHSA7620-1\_CROSBY/762011croStrategic.pdf, pp. 136-159.
- Blair, M. M., 1998. For Whom Should Corporations Be Run?: An Economic Rationale for Stakeholder Management. *Long Range Planning*, Volume 31, pp. 195-200.

Bögel, S., Schlieter, H. & Esswein, W., 2011. Compliance Check of Health Care Process Models.

- Bogner, A. & Menz, W., 2005. Das theoriegenerierende Experteninterview Erkenntnisinteresse, Wissensformen, Interaktion. In: A. Bogner, B. Littig & W. Menz, eds. Das Experteninterview. Theorie, Methode, Anwendung. 2. Auflage. Wiesbaden: VS Verlag für Sozialwissenschaften/GWV Fachverlage.
- Bogusz, T., 2013. Was heisst Pragmatismus? Boltanski meets Dewey. Berliner Journal für Soziologie. Berlin: Springer.
- Borek, A., Helfert, M., Woodall, P. & Parlikad, A. K., 2012. Design and Evaluation of Management Process in IS: Application of a Process-Based Research Approach. Practical Aspect of Design Science. Revised Selected Papers, European Design Science.
- Bork, D. & Sinz, J., n.d.. Ein Multi-View-Modellierungswerkzeug für SOM-Geschäftsprozessmodelle auf Basis der Meta-Modellierungsplattform ADOxx.
- Bornewasser, M., 2013. Prozessreorganisation im Krankenhaus: Lassen sich auch logistische Konzepte der Industrie im Krankenhaus umsetzen?. In: R. Bouncken, M. Pfannstiel & A. Reuschl, eds. Dienstleistungsmanagement im Krankenhaus I - Prozesse, Produktivität und Diversität. Wiesbaden: Springer Gabler.
- Borzekowski, R., 2002. Measuring the cost impact of hospital information systems: 1987–1994, http://www.federalreserve.gov/pubs/feds/2002/200242/200242pap.pdf
- Botta, V., 1997. Kennzahlensysteme als Führungsinstrumente Planung, Steuerung und Kontrolle der Rentabilität im Unternehmen. In: *Grundlagen und Praxis der Betriebswirtschaft. Band 49. 5. neubearbeitete Auflage.* Berlin: Erich Schmidt.

- Bourne, L., 2009. Stakeholder Relationship Management A Maturity Model for Organisational Implementation. Surrey, Burlington: Gower.
- Boyatzis, R. E., 1998. *Transforming Qualitative Information Thematic Analysis and Code Development.* Thousands Oaks et al.: Sage.

BPM Offensive Berlin, 2011. BPMN 2.0 - Business Process Model and Notation, http://bpmb.de/poster

- Braun von Reinersdorff, A., 2007. Strategische Krankenhausführung Vom Lean Management zum Balanced Hospital Management. 2., unveränderte Auflage. Bern: Verlag Hans Huber.
- Braun von Reinersdorff, A. & Rasche, C., 2014. *Mobilisierung strategischer und operativer Leistungsreserven im Krankenhaus - Gestaltungsfelder und Grenzen der Service-Industrialisierung.* Wiesbaden: Springer Gabler.
- Braun, C., Hafner, M. & Wortmann, F., 2004. *Methodenkonstruktion als wissenschaftlicher Erkenntnisansatz,* St. Gallen: Universität St. Gallen, Institut für Wirtschaftsinformatik.
- Braun, R., Esswein, W., Gehlert, A. & Weller, J., 2007. Configuration Management for Reference Models. In: P. Fettke & P. Loos, eds. *Reference Modeling für Business Systems Analysis*. Hershey: IDEA Group Publishing.
- Braun, V. & Clarke, V., 2013. Successful Qualitative Research a practical guide for beginners. Los Angeles et al.: Sage.
- Breitner, M. H., n.d.. Vorgehensmodell. In: *Enzyklopädie der Wirtschaftsinformatik.* http://www.enzyklopaedie-der-wirtschaftsinformatik.de/lexikon/ismanagement/Systementwicklung/Vorgehensmodell
- Brinkmann, S. & Kvale, S., 2015. (2015) InterViews Learning the Craft of Qualitative Research Interviewing. Third Edition. Los Angeles et al.: Sage.
- Brücher, H. & Endl, R., 2002. Erweiterung von UML zu geschäftsregelorientierten Prozessmodellierung. In: J. Becker & R. Knackstedt, eds. Wissensmanagement mit Referenzmodellen - Konzepte für die Anwendungssystem- und Organisationsgestaltung. Heidelberg: Physica-Verlag.

Bryman, A. & Bell, E., 2015. Business Research Methods. Fourth Edition. Oxford: Oxford University Press.

- Büchi, M. & Rassadi, S., 2011. IT-Governance Schlüssel zur Umsetzung der "Strategie eHealth Schweiz". In: *eHealth in der Praxis.* Vereinigung von SW-Herstellern und Leistungserbringern.
- Burgoyne, J. & Turnbull James, K., 2006. Towards Best or Better Practice in Corporate Leadership Development: Operational Issues in Mode 2 and Design Science research. *British Journal of Management*, Volume 17, pp. 303-316.
- Burkert, M., 2008. Qualität von Kennzahlen und Erfolg von Managern Direkte, indirekte und moderierende Effekte. In: U. Schäfler, ed. *Research in Management Accounting & Control.* Wiesbaden: Gabler Edition Wissenschaft.
- Burwitz, M., Schlieter, H. & Esswein, W., 2013. Modeling Clinical Pathways Design and Application of a Domain-Specific Modeling Language. Wirtschaftsinformatik Proceedings.
- Busato, A. & von Below, G., 2010. The implementation of DRG-based hospital reimbursement in Switzerland: A population-based perspective. *Health Research Policy and Systems,* Volume 8, pp. http://www.health-policy-systems.com/content/8/1/31.
- BusinessDirectory.com, n.d.a. decision model, http://www.businessdictionary.com/definition/decisionmodel.html
- BusinessDirectory.com, n.d.b. *descriptive model*, http://www.businessdictionary.com/definition/descriptivemodel.html
- BusinessDirectory.com, n.d.c. *deterministic model,* http://www.businessdictionary.com/definition/deterministic-model.html

- BusinessDirectory.com, n.d.d. normative model, http://www.businessdictionary.com/definition/normativemodel.html
- BusinessDirectory.com, n.d.e. stochastic model, http://www.businessdictionary.com/definition/stochasticmodel.html
- Busse, R. & Geissler, A., 2017. Ziele des Gesundheitssystems, Strategien der Gesundheitspolitik und Herausforderungen für Krankenhäuser. Eine kurze Einführung. In: E. A. Debatin, B. Schulte & A. Tecklenburg, eds. Krankenhausmanagement – Strategien, Konzepte, Methoden. 3. vollständig aktualisierte und erweiterte Auflage. Berlin: Medizinisch Wissenschaftliche Verlagsgesellschaft, pp. 3-8.
- Busse, R., Tiemann, O. & Wörz, M., 2009. Veränderungen des Krankenhausmanagements im Kontext des Wandels internationaler Gesundheitssysteme. In: I. Behrendt, H. König & U. Krystek, eds. Zukunftsorientierter Wandel im Krankenhausmanagement. Outsourcing, IT-Nutzenpotenziale, Kooperationsformen, Changemanagement. Berlin Heidelberg: Springer.
- Camenzind, P., 2016. The Swiss Health Care System, 2015. In: T. C. F. Robin Osborn & Dana Sarnak, eds. The Commonwealth Fund International Profiles of Health Care Systems 2015. Elias Mossialos and Martin Wenzl London School of Economics and Political Science, pp. 161-169.
- Capone, R., 2015. Nachhaltiges Vertriebscontrolling für Elektrotechniker. Wiesbaden: Springer Fachmedien.
- Chamoni, P. & Gluchowski, P., 2013. Analytische Informationssysteme Einordnung und Überblick. In: P. Chamoni & P. Gluchowski, eds. Analytische Informationssysteme - Business Intelligence-Technologien und -Anwendungen. Vierte, vollständig überarbeitete Auflage. Heidelberg et al: Springer.
- Checkland, P., 1999b. Soft Systems Methodology: a 30-year retrospective. Chichester: John Wiley & Sons.
- Chen, P., 2002. Entity-Relationship Modeling: Historical Events, Future Trends, and Lessons Learned. In: M. Broy & E. Denert, eds. Software Pioneers: Contributions to Software Engineering. Berlin Heidelberg: Springer, pp. 296-310. https://doi.org/10.1007/978-3-642-59412-0\_17.
- Chen, P. P.-S., 1976. The Entity-Relationship Model--Toward a Unified View of Data. ACM Transactions on Database Systems, 1(March), pp. 9-36.
- Chen, P. P. S., 1981. A Preliminary Framework for Entity-Relationship Model. Washington, D.C. pp. 19-28.
- Chen, P. P. S., 1991. Der Entity-Relationship-Ansatz zum logischen Systementwurf Datenank- und Programmentwurf. In: P. P. S. Chen & H. Knöll, eds. Mannheim, Wien, Zürich: BI-Wissenschaftsverlag, pp. 15-109.
- Chiarini Tremblay, M., Hevner, A. R. & Berndt, D. J., 2010. Focus Groups for Artifact Refinement and Evaluation in Design Research. *Communications of the Association for Information Systems*, Volume 26, pp. 599-618.
- Clark, V. L. P. & Creshwell, J. W., 2008. *The Mixed Methods Reader.* Los Angeles et al.: SAGE Publications.
- Classen, R., 2009. Basisinformationen zum Gesundheitswesen. In: C. Johner & P. Haas, eds. *Praxishandbuch IT im Gesundheitswesen. Erfolgreich einführen, entwickeln, anwenden und betreiben.* München: Hanser.
- Cleven, A., Mettler, T. & Rohner, W. R., 2016. Healthcare Quality Innovation and Performance Through Process Orientation: Evidence from General Hospitals in Switzerland. *Technological Forecasting & Social Change*, Volume 113, pp. 386-395.
- conhIT, 2013. Ressourcenmanagement im Krankenhaus: Potenziale längst noch nicht ausgeschöpft, http://www.conhit.de/Presse-Service/Pressemitteilungen/index.jsp?lang=de&id=286272: conhIT.
- Cosandey, J., Roten, N. & Rutz, S., 2018. Gesunde Spitalpolitik Mehr Transparenz, mehr Patientensouveränität, weniger "Kantönligeist", Zürich: Avenir Suisse.

Cotton, B., 2010. Dashboard Control. Chartered Accountant Journal, Volume 89, pp. 56-57.

Credit Suisse, 2013. Gesundheitswesen Schweiz 2013 - Der Spitalmarkt im Wandel.

- Creswell, J. W., 2014. Research Design. International Student Edition. Qualitative, Quantitative, and Mixed Methodes Approaches. Los Angeles: Sage.
- Creswell, J. W. & Plano Clark, V. L., 2018. *Designing and Conducting Mixed Methods Research*. Third Edition. Los Angeles et al.: Sage.
- Czap, H., n.d.. Krankenhausinformationssystem / Klinisches Arbeitsplatzsystem. In: *Enzyklopädie der Wirtschaftsinformatik.* http://www.enzyklopaedie-der-wirtschaftsinformatik.de/wienzyklopaedie/lexikon/informationssysteme/Sektorspezifische-Anwendungssysteme/Gesundheitswesen-Anwendungssysteme-im/Krankenhausinformationssystem/index.html/?searchterm=krankenhaus
- Dannemaier, G., Clasen, C. & Burkart, S., 2009. IT und KTQ (R) zur Unterstützung des Qualitätsmanagements und der Managementbewertung. In: I. Behrendt, H. König & U. Krystek, eds. Zukunftsorientierter Wandel im Krankenhausmanagement. Outsourcing, IT-Nutzenpotenziale, Kooperationsformen, Changemanagement. Berlin Heidelberg: Springer.
- De Pablos Heredero, C. & De Pablos Heredero, M., 2010. Tools for the Decision-Making Process in the Management Information System of the Organization. In: A. Gunasekaran & M. Sandhu, eds. *Handbook on Business Information Systems.* New Jersey et al.: World Scientific.
- Delfmann, P., 2006. Adaptive Referenzmodellierung Methodische Konzepte zur Konstruktion und Anwendung wiederverwendungsorientierter Informationsmodelle. Berlin: Logos.
- Department of Health & Human Services, U., 2017. *Consumer Task Force,* Department of Health & Human Services, USA, Collaboration of the Health I. T. Policy; Standards Committees, Policy; on Health Information Technology to the National Coordinator, Standards Federal Advisory Committees. https://www.healthit.gov/FACAS/sites/faca/files/CTF\_Meeting\_Slides\_2017-03-02.pptx.
- Devearaj, S. & Kohli, R., 2000. Information Technology Payoff in the Health-Care Industry: A Longitudinal Study. *Journal of Management Information Systems,* Volume 16, pp. 41-67.
- Diez, K., 2009. Ein prozessorientiertes Modell zur Verrechnung von Facility Management Kosten am Beispiel der Funktionsstelle Operationsbereich im Krankenhaus. Karlsruhe: Universitätsverlag.
- DIN 13080, 1999. *Gliederung des Krankenhauses in Funktionsbereiche und Funktionsstellen*: DIN Deutsches Institut Normung e. V.
- DIN, 1996. DIN-Fachbericht 50: Geschäftsprozessmodellierung und Workflow-Management. DIN Deutsches Institut Normung e. V.
- DIN, 2000. *DIN-Fachbericht 80: Geschäftsprozessgestaltung Typisierung und Modellierung.* DIN Deutsches Institut Normung e. V..
- Drauschke, S. & Rottleb, R., 2018. Anlass und Konzeption von IT-Projekten im Gesundheitswesen Den Changeprozess professionell angehen. *Krankenhaus-IT*, Volume 01/2018, pp. 38-40.
- Dresch, A., Lacerda, D. P., Jr., V. A. & Antônio, J., 2015. Design Science Research A Method for Science and Technology Advancement. Cham et al.: Springer.
- Dresing, T., Pehl, T. & Schmieder, C., 2015. *Manual (on) Transcription. Transcription Conversions, Software Guides and Practical Hints for Qualitative Researchers.* 3rd English Edition. Marburg: audiotranskription.de. http://www.audiotranskription.de/english/transcription-practicalguide.htm.
- Duignan, B., Fumerton, R., Quinton, A. M. & Quinton, B., n.d.. *Empiricism.* Encyclopaedia Britannica. https://www.britannica.com/topic/empiricism.
- EABPM, 2014. BPM CBOK ® Business Process Management BPM Common Body of Knowledge -Leitfaden für das Prozessmanagement. Version 3.0. Giessen: European Association of Business Process Management. Verlag Dr. Götz Schmidt.
- Easterby-Smith, M., Thorpe, R. & Jackson, P., 2012. *Management Research.* 4th Edition. Los Angeles et al.: Sage.
- Ebel, N., 2015. Basiswissen ITIL 2011 Edition Grundlagen und Know-how für das IT Service Management und die ITIL-Foundation-Prüfung. Heidelberg: dpunkt.verlag.

- Eekels, J. & Roozenburg, N. F. M., 1991. A methodological comparison of the structures of scientific research and engineering design: their similarities and differences. *Design Studies*, Volume 12, pp. 197-203.
- EFQM, n.d.. EFQM, http://www.efqm.ch/
- Eichhorn, S., 2008a. Von der Krankenhausbetriebslehre zur Krankenhaus-Managementlehre. In: B. Schmidt-Rettig & S. Eichhorn, eds. Krankenhaus-Managementlehre - Theorie und Praxis eines integrierten Konzepts. Stuttgart: W. Kohlhammer, pp. 105-123.
- Eichhorn, S., 2008b. Krankenhausbetriebliche Grundlagen. In: B. Schmidt-Rettig & S. Eichhorn, eds. Krankenhaus-Managementlehre - Theorie und Praxis eines integrierten Konzepts. Stuttgart: W. Kohlhammer, pp. 81-104.
- Encyclopaedia Britannica, n.d.. Software, https://www.britannica.com/technology/software: Encyclopaedia Britannica.
- Engelke, D.-R., 2008a. Grundlagen der Aufbau- und Ablauforganisation. In: B. Schmidt-Rettig & S. Eichhorn, eds. Krankenhaus-Managementlehre - Theorie und Praxis eines integrierten Konzepts. Stuttgart: W. Kohlhammer, pp. 196-216.
- Engelke, D.-R., 2008b. Leistungen der administrativen Bereichen und Versorgungsbereiche. In: B. Schmidt-Rettig & S. Eichhorn, eds. Krankenhaus-Managementlehre - Theorie und Praxis eines integrierten Konzepts. Stuttgart: W. Kohlhammer, pp. 347-378.
- Esposito, N., 2001. From Meaning to Meaning: The Influence of Translation Techniques on Non-English Focus Group Research. *Qualitative Health Research*, Volume 11, pp. 568-579.
- Fähling, J., Köbler, F., Leimeister, J. M. & Krcmar, H., 2009. Wahrnehmung des Wertbeitrags von Informationstechnologie in deutschen Krankenhäusern - Eine empirische Studie. Österreichische Computer Gesellschaft, pp. 709-718.
- Felder, S., 2016. Tarif- und Finanzierungsunterschiede zwischen öffentlichen Spitälern und Privatkliniken. Gutachten im Auftrag der Privatkliniken. Universität Basel, Health Economics.
- Fettke, P., 2009. How Conceptual Modeling Is Used. *Communications of the Association for Information Systems*, Volume 25, pp. 572-593.
- Fettke, P. & Loos, P., 2003a. *Multiperspective Evaluation of Reference Models Towards a Framework.* LNCS 2814. Berlin, Heidelberg, Springer.
- Fettke, P. & Loos, P., 2003b. Ontological Evaluation of Reference Models using the Bunge-Wand-Weber Model. Ninth Americas Conference on Information Systems, pp. 2944-2955.
- Fettke, P. & Loos, P., 2003c. Classification of reference models a methodology and its application. Information Systems and e-Business Management, Volume 1, pp. 35-53.
- Fettke, P. & Loos, P., 2004a. *Referenzmodellierungsforschung. Langfassung eines Aufsatzes.* Mainz: Johannes Gutenberg Universität.
- Fettke, P. & Loos, P., 2004b. Systematische Erhebung von Referenzmodellen Ergebnisse der Voruntersuchung. Mainz: Johannes Gutenberg Universität.
- Fettke, P. & Loos, P., 2004c. Referenzmodellierungsforschung. *Wirtschaftsinformatik,* Volume 5, pp. 331-340.
- Fettke, P. & Loos, P., 2006. Using Reference Models for Business Engineering State-of-the-Art and Future Development. Innovations in Information Technology, IEEE, Dubai, United Arab Emirates: 2006 Innovations in Information Technology.
- Fettke, P. & Loos, P., 2007. Perspectives on Reference Modeling. In: P. Fettke & P. Loos, eds. *Reference Modeling für Business Systems Analysis.* Hershey: IDEA Group Publishing.
- Fettke, P. & Loos, P., 2012. On the Relevance of Design Knowledge for Design-Oriented Business and Information Systems Engineering - Conceptual Foundations, Application Example, and Implications. Business & Information Systems Engineering, Volume 6, pp. 347-358.

- Fettke, P., Loos, P. & Zwicker, J., 2006. Business Process Reference Models: Survey and Classification. Berlin, Heidelberg, Springer, pp. 469-483.
- Fettke, P. & vom Brocke, J., 2013. Referenzmodell. In: *Enzyklopädie der Wirtschaftsinformatik.* www.enzyklopaedie-der-wirtschafsinformatik.de
- Fichman, R. G., Kohli, R. & Ranjani, K., 2011. The Role of Information Systems in Healthcare: Current Research and Future Trends. *Information Systems Research,* Volume 22, pp. 419-428.
- Figl, K., Koschmider, A. & Simone, K., 2013. Visualising Process Model Hierarchies. Proceedings of the 21st European Conference on Information Systems ECIS. Completed Research. Paper 180. http://aisel.aisnet.org/ecis2013\_cr/180
- Fischer, A., 2017. Serviceorientierung: Der Patient im Fokus. In: J. F. Debatin, A. Ekkernkamp, B. Schulte & A. Tecklenburg, eds. Krankenhausmanagement – Strategien, Konzepte, Methoden. 3., vollständig aktualisierte und erweiterte Auflage. Berlin: Medizinische Wissenschaftliche Verlagsgesellschaft, pp. 267-277.
- Fischlein, J. & Pfänder, T., 2008. Industrielles Klinikmanagement. München: FinanzBuch Verlag.
- Flemming, J., 2015. Digitalisierung: wie weit wir sind, was kommen wird. *Krankenhaus-IT,* Volume 4, pp. 10-14.
- Flessa, S., 2014. *Grundzüge der Krankenhhausbetriebslehre.* 2. aktualisierte und überarbeitete Auflage. München: Oldenbourg.
- Flick, U., 2007. Designing Qualitative Research. Los Angeles et al.: Sage.
- Flick, U., 2016. *Qualitative Sozialforschung Eine Einführung.* 7. Auflage. Reinbeck bei Hamburg: rowohlts enzyklopädie.
- Fosco, B., 2017. Gesundheitswesen Schweiz: vorerst keine Änderungen in Sicht. Best Partner für Kliniken, Spitäler und Heime, pp. 6 9.
- Fottler, M. D., Blair, J. D., Whitehead, C. J. & Laus, M. D., 1989. Assessing Key Stakeholder: Who Matters to Hospitals and Why?. *Hospital & Health Services Administration,* Volume 34, pp. 525-545.
- Frank, U., 1997. Erfahrung, Erkenntnis und Wirklichkeitsgestaltung Anmerkung zur Rolle der Empirie in der Wirtschaftsinformatik. In: O. Grün & L. J. Heinrich, eds. Wirtschaftsinformatik - Ergebnisse empirischer Forschung. Berlin, Heidelberg et al.: Springer.
- Frank, U., 2000a. Modelle als Evaluationsobjekt. In: L. Heinrich & I. Häntschel, eds. *Evaluation und Evaluationsforschung in der Wirtschaftsinformatik*. München, Wien: Oldenbourg.
- Frank, U., 2000b. Evaluation von Artefakten in der Wirtschaftsinformatik. In: L. Heinrich & I. Häntschel, eds. *Evaluation und Evaluationsforschung in der Wirtschaftsinformatik.* München, Wien: Oldenbourg.
- Frank, U., 2007a. Evaluation of Reference Models. In: P. Fettke & P. Loos, eds. *Reference Modeling für Business Systems Analysis.* Hershey: IDEA Group Publishing.
- Frank, U., 2007b. Ein Vorschlag zur Konfiguration von Forschungsmethoden in der Wirtschaftsinformatik. In: F. Lehner & S. Zelewski, eds. Wissenschaftstheoretische Fundierung und wissenschaftliche Orientierung der Wirtschaftsinformatik. Berlin: GITO.
- Frank, U., 2009. Die Konstruktion möglicher Welten als Chance und Herausforderung der Wirtschaftsinformatik. In: J. Becker, H. Krcmar & B. Niehaves, eds. Wissenschaftstheorie und gestaltungsorientierte Wirtschaftsinformatik. Heidelberg: Physica.
- Frank, U., 2014. Multi-perspective enterprise modeling: foundational concepts, prospects and future research challenges. Springer.
- Frank, U., n.d.a. Zur methodischen Fundierung der Forschung in der Wirtschaftsinformatik. In: H. Österle, R. Winter & W. Brenner, eds. *Gestaltungsorientierte Wirtschaftsinformatik: Ein Plädoyer für Rigor und Relevanz.* Book on demand.

- Frank, U., n.d.b. Multiperspektivische Unternehmensmodellierung. In: *Enzyklopädie der Wirtschaftsinformatik.* http://www.enzyklopaedie-der-wirtschaftsinformatik.de/wienzyklopaedie/lexikon/daten-wissen/Informationsmanagement/Business-Engineering/-Business-Engineering--Ansatze-des/Multiperspektivische-Unternehmensmodellierung-/index.html?searchterm=multiperspektiv.
- Frank, U., n.d.c. Konstruktionsorientierter Forschungsansatz. In: *Enzyklopädie der Wirtschaftsinformatik.* http://www.enzyklopaedie-der-wirtschaftsinformatik.de/wienzyklopaedie/lexikon/uebergreifendes/Forschung-in-WI/Konstruktionsorientierter-Forschungsansatz/index.html?searchterm=konstruktionsorientierter
- Frank, U. et al., 2014. Das Forschungsfeld "Modellierung betrieblicher Informationssysteme" Gegenwärtige Herausforderungen und Eckpunkte einer zukünftigen Forschungsagenda. Wirtschaftsinformatik, Volume 1, pp. 49-54.
- Frank, U., Strecker, S. & Koch, S., 2007. "Open Model" ein Vorschlag für ein Forschungsprogramm der Wirtschaftsinformatik. Langfassung, Universität Duisburg-Essen: ICB-Research Report No. 8.
- Freeman, R. E., 2010. Strategic Management A Stakeholder Approach. Cambridge University Press.
- Freund, J. & Rücker, B., 2017. *Praxishandbuch BPMN Mit Einführung in CMMN und DMN.* 5. Auflage. München: Hanser.
- Fritsche, A. & Hermann, M., 2009. Prozessorientierte Organisation in öffentlichen Spitälern der Schweiz. Bern: KPM-Verlag.
- Furter, T., 2016. Was braucht es für ein erfolgreiches KIS-Projekt? Komplexitätsreduktion dank strategischem und operativem Know-how. *clinicum*, Volume 2, pp. 148-150.
- Gadatsch, A., 2013. IT-gestütztes Prozessmanagement im Gesundheitswesen Methoden und Werkzeuge für Studierende und Praktiker. Wiesbaden: Springer Vieweg.
- Galliers, R. D., 1992. Choosing Information Systems Research Approaches. In: R. Galliers, ed. Information Systems Research - Issues, Methods and Practical Guidelines. Information Systems Series. Oxford et al.: Blackwell Scientific Publications.
- GEFMA 100-1, 2004-07. Facility Management Grundlagen, German Facility Management Association.
- GEFMA 400, 2013-03. Computer Aided Facility Management CAFM Begriffsbestimmungen, Leistungsmerkmale. German Facility Management Association.
- GEFMA 812, 2014-09. *Gliederungsstruktur für FM-Kosten im Gesundheitswesen.* German Facility Management Association.
- Gemino, A. & Wand, Y., 2003. Evaluating Modeling Techniques Based On Models Of Learning. *Communications of the ACM,* Volume 46, pp. 79-84.
- Gerber, N., 2014b. Umfang und Anforderungen eines IT-gestützten, nicht-medizinischen, operativen Ressourcenmanagements im Spital - Qualitative Vorstudie, Winterthur: Zurich University of Applied Sciences, Institute of Information Systems.
- Gerber, N., 2014. Transferring Industry Approaches to Resource Management for FM in Hospitals A Theoretical Reflection. *International Journal of Facility Management,* Volume 5. http://www.ijfm.net/index.php/ijfm/article/view/120/123.
- Gerber, N., 2016. LemoS 3.0 Service Allocation Model for non-medical Support Services in Hospitals adapted to new findings (Translation of the German original). Working Paper, Wädenswil: Zurich University of Applied Sciences, Institute of Facility Management. https://www.zhaw.ch/index.php?id=3809.
- Gerber, N., 2018. Development of a procedure reference model for the alignment of non-medical support service applications in hospitals ensuring the correct delivery and display of relevant key performance indicators. Liverpool John Moores University, Faculty of Engineering and Technology, pp. 145-149.

- Gerber, N. & Hofer, S., 2017a. RemoS Reference Model for Non-medical Support Services in Hospitals based on German original, Wädenswil: Zurich University of Applied Sciences, Institute of Facility Management.
- Gerber, N. & Läuppi, V., 2015. Service Catalogue for non-medical support services in hosppitals SN EN 15221-4 adapted, expanded and commented branchspecifically. Wädenswil: ZHAW Institut für Facility Management.
- Gerber, N. & Perschel, W., 2016. Aus neuen Erkenntnissen folgen neue Herausforderungen. *clinicum,* Volume 3, pp. 98-99.
- Gerber, N. et al., 2017c. ApplikaS Application catalogue for Non-medical Support Services in Hospitals based on German original, Wädenswil: Zurich University of Applied Sciences, Institute of Facility Management.
- Gerber, N., Tschümperlin, C., Mohd-Noor, N. & Hofer, S., 2016. Towards Enterprise Application Integration Principles for Facility Management Software in Hospitals. International Facilities Management Association, pp. 19-26.
- Gerber, N., Tschümperlin, C., Wattenhofer, D. & Hofer, S., 2017a. KenkaS Key Performance Catalogue for Non-medical Support Services in Hospitals incl. KenmoS - KPI-Model for Non-medical Support Services in Hospitals – based on German original, Wädenswil: Zurich University of Applied Sciences, Institute of Facility Management.
- Gerber, N., Tucker, M. & Hofer, S., 2018. A Proposed Conceptual Basis for Mode 2 Business and Management Research and Development Projects Based on Design Science Research Principles. In: *Working Paper*. Wädenswil: Zurich University of Applied Sciences, Institute of Facility Management, pp. https://www.zhaw.ch/storage/lsfm/forschung/ifm/11-working-paper-proposed-conceptual-basis.pdf.
- Gericke, A., 2009. Konstruktion situativer Artefakte Beiträge zur Konstruktionsforschung und zur Artefaktkonstruktion. Dissertation. Universität St. Gallen.
- Gericke, A. & Winter, R., 2009. Entwicklung eines Bezugsrahmens für Konstruktionsforschung und Artefaktkonstruktion in der gestaltungsorientierten Wirtschaftsinformatik. In: J. Becker, H. Krcmar & B. Niehaves, eds. *Wissenschaftstheorie und gestaltungsorientierte Wirtschaftsinformatik.* Heidelberg: Physica.
- Gibbons, M. et al., 2000. The New Production of Knowledge The Dynamics of Science and Research in Contemporary Societies. London et al.: SAGE.
- Gibson, M. & Arnott, D., 2007. *The Use of Focus Groups in Design Science Research*. Toowoomba, 18th Australasian Conference on Information Systems, 5-7 Dec 2007.
- Gladen, W., 2014. *Performance Measurement Controlling mit Kennzahlen.* 6. Auflage. Wiesbaden: Springer Gabler.
- Gläser, J. & Laudel, G., 2009. On Interviewing "Good" and "bad" Experts. In: A. Bogner, B. Littig & W. Menz, eds. *Interviewing Experts.* Houndmills et al.: palgrave macmillan, pp. 117-137.
- Gluchowski, P., Gabriel, R. & Dittmar, C., 2008. *Management Support Systeme und Business Intelligence. Computergestützte Informationssysteme für Fach- und Führungskräfte.* Zweite, vollständig überarbeitete Auflage. Berlin, Heidelberg: Springer.
- Gocke, P., 2006. Vom Aktensucher zum Information Broker. In: J. F. Debatin, M. Goyen & C. Schmitz, eds. Zukunft Krankenhaus - Überleben durch Innovation. Berlin: ABW Wissenschaftsverlag, pp. 152-165.
- Gocke, P. & Schneider, H., 2017. IT follows function. In: J. F. Debatin, A. Ekkernkamp, B. Schulte & A. Tecklenburg, eds. *Krankenhausmanagement – Strategien, Konzepte, Methoden. 3., vollständig aktualisierte und erweiterte Auflage.* Berlin: Medizinische Wissenschaftliche Verlagsgesellschaft, pp. 642-650.
- Goedereis, K., 2008. Facility Management. In: B. Schmidt-Rettig & S. Eichhorn, eds. Krankenhaus-Managementlehre - Theorie und Praxis eines integrierten Konzepts. Stuttgart: W. Kohlhammer, pp. 596-618.

- Goeken, M., 2003. Die Wirtschaftsinformatik als anwendungsorientierte Wissenschaft Symptome, Diagnose und Therapievorschläge. Fachbericht Nr. 01/03. Philipps-Universität Marburg, Institut für Wirtschaftsinformatik.
- Goldkuhl, G., 2012. Activity Cycles in Design Research: A Pragmatic Conceptualisation of Inter-related Practices. Cham et al.: Springer.

Gräber, S. et al., n.d.. Rahmenkonzepte für das Informationsmanagement in Krankenhäusern: ein Leitfaden.

- Grbich, C., 2007. Qualitative Data Analysis An Introduction. London et al.: SAGE Publications.
- Greene, J. C., 2007. Mixed Methods in Social Inquiry. San(Francisco): John Wiley & Sons.
- Greene, J. C. & Hall, J. N., 2010. Dialectics and Pragmatism. In: A. Tashakkori & C. Teddlie, eds. SAGE Handbook of Mixed Methods in Social & Behavioral Research. Second Edition. Los Angeles et al.: Sage, pp. 119-143.
- Gregor, S. & Hevner, A. R., 2013. Positioning and Presenting Design Science Research for Maximum Impact. *MIS Quarterly*, Volume 37, pp. 337-355.
- Gregor, S. & Jones, D., 2007. The Anatomy of a Design Theory. *Journal of the Association for Information Systems*, Volume 8, pp. 312-336.
- Greiffenberg, S., n.d.. Methoden als Theorien der Wirtschaftsinformatik.
- Grochla, E., 1974. Integrierte Gesamtmodelle der Datenverarbeitung Entwicklung und Anwendung des Kölner Integrationsmodells (KIM). In: E. Grochla, P. Schmitz & N. Szyperski, eds. *Reihe Betriebsinformatik.* Wien: Carl Hanser.
- Gronau, N., 2014. Enterprise Resource Planning Architektur, Funktionen und Management von ERP-Systemen. 3. Auflage. München: De Gruiyter Oldenbourg.
- Gubler, P., 2012. Agiles Projektmanagement für analytische Informationssysteme: Konstruktion und Evaluation einer situativen Methode. Dissertation, Göttingen: Sierke.
- Günther, U. & Hartmann, L., 2007. Organisation der Krankenhaus-IT. Krankenhaus-IT, Volume 2, pp. 22-23.
- Günther, U. & Kunhardt, H., 2007. Klinikübergreifende Zusammenarbeit der Krankenhaus-IT. Krankenhaus-IT, Volume 3, pp. 18-20.
- Haas, P., 2009. Gesundheitstelematik. In: C. Johner & P. Haas, eds. *Praxishandbuch IT im* Gesundheitswesen. Erfolgreich einführen, entwickeln, anwenden und betreiben. München: Hanser.
- Haas, P. & Röhrig, R., 2009. Institutionelle Informationssysteme im Gesundheitswesen. In: C. Johner & P. Haas, eds. Praxishandbuch IT im Gesundheitswesen. Erfolgreich einführen, entwickeln, anwenden und betreiben. München: Hanser.
- Habermas, J., 2008. Erkenntnis und Interesse. Hamburg: Felix Meiner Verlag.
- Hafner, M., Schelp, J. & Winter, R., n.d.. Architekturmanagement als Basis effizienter und effektiver Produktion von IT-Services. *HMD*, Volume 237, pp. 54-66.
- Hahne, M., 2013. Mehrdimensionale Datenmodellierung für analyseorientierte Informationssysteme. In: P. Chamoni & P. Gluchowski, eds. Analytische Informationssysteme - Business Intelligence-Technologien und -Anwendungen. Vierte, vollständig überarbeitete Auflage. Heidelberg et al.: Springer.
- Hanhart, D., 2008. Mobile Computing und RFID im Facility Management Anwendungen, Nutzen und serviceorientierter Architekturvorschlag. Berlin Heidelberg: Springer.
- Harris, J. E., 1977. The Internal Organization of Hospitals: Some Economic Implications. *The Bell Journal of Economics*, Volume 8, pp. 467-482.
- Hars, A., 1994. Referenzdatenmodelle Grundlagen effizienter Datenmodellierung. Wiesbaden: Gabler.
- Hartmann, L. & Günther, U., 2015. Moderne IT-Strukturen im Krankenhaus. *Krankenhaus-IT,* Volume 2, pp. 30-31.

- Hassmann, J., 2018. Informationsmanagement. In: Hogrefe, ed. Betriebswirtschaft und Management in der Gesundheitswirtschaft. 6. vollständig überarbeitete und erweiterte Auflage. Bern: Haubrock, Manfred, pp. 733-803.
- Hatchuel, A., 2005. Towards an epistemology of collective action: management research as a responsive and actionable discipline. *European Management Review*, Volume 2, pp. 36–47.
- Haubrock, M., 2009. Grundlagen der Gesundheitsökonomie. In: M. Haubrock & W. Schär, eds. Betriebswirtschaft und Management in der Gesundheitswirtschaft. 5., vollständig überarbeitete und erweiterte Auflage. Bern: Hans Huber, pp. 25-82.
- Haubrock, M., 2018b. Materialmanagement. In: M. Haubrock, ed. *Betriebswirtschaft und Management in der Gesundheitswirtschaft. 6. vollständig überarbeitete und erweiterte Auflage.* Bern: Hogrefe, pp. 685-707.
- Haubrock, M., 2018d. Steuerungsinstrumente zur Realisierung des Unternehmensziele. In: M. Haubrock, ed. Betriebswirtschaft und Management in der Gesundheitswirtschaft. 6. vollständig überarbeitete und erweiterte Auflage. Bern: Hogrefe, pp. 805-828.
- Haubrock, M., 2018f. Vom Gesundheitssystem zur Gesundheitswirtschaft. In: M. Haubrock, ed. Betriebswirtschaft und Management in der Gesundheitswirtschaft. 6. vollständig überarbeitete und erweiterte Auflage. Bern: Hogrefe, pp. 477-492.
- Haux, R., 1995. Stand und weitere Entwicklung von Krankenhausinformationssystemen: die Empfehlung der Deutschen Forschungsgemeinschaft. In: W. Buchholz & R. Haux, eds. *Informationsverarbeitung in den Universitätsklinika Baden-Württembergs.* Informationsverarbeitung in den Universitätsklinika Baden-Württembergs: Heidel.
- Haux, R. et al., 1998. Management von Informationssystemen Analyse, Bewertung, Auswahl, Bereitstellung und Einführung von Informationssystemkomponenten am Beispiel von Krankenhausinformationssystemen. Stuttgart: Teubner, B. G.
- Haux, R., Winter, A., Ammenwirth, E. & Brigl, B., 2010. *Strategic Information Management in Hospitals. An Introduction to Hospital Information Systems.* New York et al.: Springer.
- Health Information and Quality Authority, 2013. *Guidance on Developing Key Performance Indicators and Minimum Data Sets to Monitor Healthcare Quality. Version 1.1,* Dublin: Health Information and Quality Authority.
- Health IT, n.d. The Office of the National Coordinator for Health Information Technology, www.healthit.gov
- Heathfield, H. et al., 1999. Issues in the multi-disciplinary assessment of healthcare information systems. Information Technology & People, Volume 12, pp. 253-275.
- Heckmann, S., 2017. Healthcare-IT-Systeme der Zukunft offen und beliebig kombinierbar?. *Krankenhaus IT*, Volume 02/2017, pp. 28-29.
- Heinrich, L. J., 2000. Bedeutung von Evaluation und Evaluationsforschung in der Wirtschaftsinformatik. In: L. Heinrich & I. Häntschel, eds. Evaluation und Evaluationsforschung in der Wirtschaftsinformatik. München, Wien: Oldenbourg.
- Heng, S., 2016. Digitalisierung der Gesundheitswirtschaft Industrie 4.0 als Vorbild der e-Health-Entwicklung. *Krankenhaus-IT*, Volume 1, pp. 26-27.
- Henke, N., Kelsey, T. & Whately, H., 2011. Transparency the most powerful driver of health care improvement? McKinseyś Health Systems and Services Practice.
- Herrler, R., 2007. Agentenbasierte Simulation zur Ablaufoptimierung in Krankenhäusern und anderen verteilten, dynamischen Umgebungen. Dissertation, Julius-Maximilans-Universität Würzburg.
- Heslenfeld, G., Maicher, M., Sauerzapf, G. & Smorenberg, H., 2007. Application Services Library ein Beitrag zur Industrialisierung der Applikationswartung. *HMD*, Volume 256, pp. 64-76.
- Hess, H., 2005. Von der Unternehmensstrategie zur Prozess-Performance Was kommt nach Business Intelligence?. Berlin et al.: Springer.

- Hess, M., 2014. Modellierung im Gesundheitswesen Tagungsband des Workshops im Rahmen der Modellierung 2014. Universität Duisburg Essen.
- Hess, T., 2010. Erkenntnisgegenstand der (gestaltungsorientierten) Wirtschaftsinformatik. In: Ö. Hubert, et al. eds. *Memorandum zur gestaltungsorientierten Wirtschaftsinformatik.* http://memo.iwi.unisg.ch/
- Hess, T., n.d.. Erkenntnisgegenstand der (gestaltungsorientierten) Wirtschaftsinformatik. In: H. Österle, R. Winter & W. Brenner, eds. *Gestaltungsorientierte Wirtschaftsinformatik: Ein Plädoyer für Rigor und Relevanz.* Book on demand.
- Hevner, A. & Chatterjee, S., 2010. Design Research in Information Systems Theory and Practice. New York et al.: Springer.
- Hevner, A. & March, S., 2003. The Information Systems Research Cycle. *Computer*, Volume 36, pp. 111-113.
- Hevner, A., March, S., Park, J. & Ram, S., 2004. Design Science in Information Systems Research. *MIS Quarterly*, Volume 28, pp. 75-104.
- Hevner, A. R., 2007a. A Three Cycle View of Design Science Research. *Scandinavian Journal of Information Systems*, Volume 19, pp. 87-92.
- Hevner, A. R., 2007b. Rigor and Relevance Viewed as a 2x2 Matrix. *Wirtschaftsinformatik,* Volume 49, pp. 403-409.
- Hipp, R., 2016. IT: Statt Business Partner als interner Dienstleister ignoriert. *Krankenhaus-IT*, Volume 3, p. 25.
- Hizgilov, T. & Redlein, A., 2011. Einsparungspotenziale, Produktivitätssteigerungen und Kostentreiber im Facility Management. Journal für Facility Management - Wissenschaft trifft Praxis. *TU, IFM*, Volume 3/2011, pp. 18-25.
- Hoerbst, A., Hackl, W. O., Blomer, R. & Ammenwerth, E., 2011. The status of IT service management in health care ITIL® in selected European countries. *BMC Medical Informatics and Decision Making,* Volume 11.
- Höhnel, W., Krahl, D. & Schreiber, D., 2007. Lessons Learned in Reference Modeling. In: P. Fettke & P. Loos, eds. *Reference Modeling für Business Systems Analysis*. Hershey: IDEA Group Publishing.
- Huysmans, P. & Verelst, J., 2012. Towards a Normalized Systems Analysis Method: A Design Science Project Incorporating Empirical Research Methodologies. Revised Selected Papers. Cham et al., Springer.
- imbi, 2001. Anforderungskatalog für die Informationsverarbeitung im Krankenhaus. Abteilung Medizinische Informatik, Institut für Medizinische Biometrie und Informatik, Universität Heidelberg, DFG Deutsche Forschungsgemeinschaft.
- Ingenerf, J. & Stausberg, J., 2005. Klinische Arbeitsplatzsysteme. In: T. M. Lehmann, ed. Handbuch der Medizinischen Informatik. 2. vollständig neu bearbeitete Auflage. München, Wien: Carl Hanser, pp. 626-647.
- ISO 21500-2013, 2013. Leitlinien Projektmanagement, Berlin: DIN Deutsches Institut für Normung.
- ISO 41011:2017 (E), 2017. Facility management Vocabulary. ISO.
- ITWissen.info, n.d.a. AIM (application integration and middleware), http://www.itwissen.info/definition/lexikon/application-integration-and-middleware-AIM.html
- ITWissen.info, n.d.b. *EAI*, http://www.itwissen.info/definition/lexikon/enterprise-application-integration-EAI.html
- ITWissen.info, n.d.c. Integrationsbroker, http://www.itwissen.info/definition/lexikon/Integrationsbrokerintegration-broker.html

ITWissen.info, n.d.d. Middleware, http://www.itwissen.info/definition/lexikon/Middleware-middleware.html

- ITWissen.info, n.d.e. Webservice, http://www.itwissen.info/definition/lexikon/Webservice-WS-webservices.html
- James, W., 2006. Pragmatismus und radikaler Empirismus. Frankfurt(am): Suhrkamp.
- Janssen, H. & Meissen, T., 2013. Zukunftsorientierte Ausgestaltung der IT-Strategie im Krankenhaus. *Krankenhaus-IT*, Volume 2/2013, pp. 30-31.
- Järvinen, P., 2005. Action research as an approach in design science. Department of Computer Sciences Universyt of Tampere.
- Jobst, F., 2010. IT zur Prozessgestaltung im Krankenhaus Wie bekommt man die optimale Kombination von IT-Anwendungen?. In: H. Schlegel, ed. *Steuerung der IT im Klinikmanagement Methoden und Verfahren.* Wiesbaden: Vieweg + Teubner, pp. 225-251.
- Jobst, F. & Pelikan, E., 1995. Hardware und Netze: Die Migration zu Client/Server-Systemen und Hochgeschwindigkeitsnetzen. In: Buchholz, W. & Haux, R. ed. Informationsverarbeitung in den Universitätsklinika Baden-Württembergs. Heidelberg: , pp. 46-53.
- Johannesson, P., 2001. Design principles for process modelling in enterprise application integration. *Information Systems,* Volume 26, pp. 165-184.
- Johner, C., 2009. Das Umfeld der IT im Gesundheitswesen. In: C. Johner & P. Haas, eds. *Praxishandbuch IT im Gesundheitswesen. Erfolgreich einführen, entwickeln, anwenden und betreiben.* München: Hanser.
- Johner, C., 2016. Notwendige Qualifikationen in der Healthcare-IT Aktuelle und künftige Situation. *Krankenhaus-IT*, Volume 5, pp. 52-53.
- Johnson, R. B. & Onwuegbuzie, A. J., 2004. Mixed Methods Research: A Research Paradigm Whose Time Has Come. *Educational Researcher*, Volume 33, pp. 14–26.
- Joosten, S. M., 2000. Why Modellers Wreck Workflow Innovations. In: W. van der Aalst, J. Desel & A. Oberweis, eds. Business Process Management. Models, Techniques, and Empirical Studies. Berlin et al.: Springer.
- Joosten, S. M. M., 2000. Why Modellers Wreck Workflow Innovations. Berlin et al.: Springer.
- Juhrisch, M., Hannes, S. & Dietz, G., n.d.. Konzeptuelle Modellierung im klinischen Umfeld. *HMD*, Volume 281, pp. 99-108.
- Kainsner, M., 2017. Die IT wandelt sich zum Game-Changer. Clinicum, Volume 5, pp. 178-179.
- Kalyani, K., 2012. Recent Trends and Challenges in Enterprise Application Integration. International Journal of Application or Innovation in Engineering & Management, Volume 1, pp. 62-71.
- Kamal, M., Weerakkody, V. & Irani, Z., 2010. Analyzing the role of stakeholders in the adoption of technology integration solutions in UK local government: An exploratory study. *Government Information Quarterly*, Volume 28, pp. 200-210.
- Kappler, A., 2010. *Mit Kennzahlen diie Führungs-Herausforderungen in Spitälern und Kliniken aufnehmen,* Hedingen: Kappeler Management AG.
- Keller, G. & Teufel, T., 1997. SAP R/3 prozessorientiert anwenden Iteratives Prozess-Prototyping zur Bildung von Wertschöpfungsketten. 2., durchgesehene und korrigierte Auflage. Bonn et al.: Addison Wesley Longman.
- Kelle, U. & Erzberger, C., 2000. Qualitative und quantitative Mehoden: kein Gegensatz. In: U. Flick, E. von Kardoff & I. Steinke, eds. Qualitative Forschung - Ein Handbuch. Reinbek bei Hamburg: Rowohlt, pp. 299-308.
- Kelle, U. & Kluge, S., 2010. Vom Einzelfall zum Typus Fallvergleich und Fallkontrastierung in der qualitativen Sozialforschung. 2. überarbeitete Auflage. Wiesbaden: VS Verlag.
- Kenneally, J., Curley, M., Wilson, B. & Porter, M., 2012. Enhancing Benefits form Healthcare IT Adoption Using Design Science Research: Presenting a Unified Application of the IT Capability Maturity Framework and the Electronic Medical Record Adoption Model. Cham et al.: Springer.

- Khoumbati, K. & Themistocleous, M., 2006. Integrating the IT Infrastructures in Healthcare Organisations: a Proposition of Influential Factors. *The Electronic Journal of e-Government*, Volume 4, pp. 27-36.
- Khoumbati, K. & Themistocleous, M., 2007. Application of fuzzy simulation for the evaluation of enterprise application integration in healthcare organisations. *Transforming Government: People, Process and Policy*, Volume 1, pp. 230-241.
- Khoumbati, K. & Themistocleous, M., 2008. Information Systems and Healthcare XXIV: Factors Affecting the EAI Adoption in the Healthcare Sector. *Communications of the Association for Information Systems*, Volume 22, pp. 87-103.
- Khoumbati, K., Themistocleous, M. & Irani, Z., 2005. *Integration Technology Adoption in Healthcare Organisations: A Case for Enterprise Application Integration.* Big Island, Proceedings of the 38th Hawaii International Conference on Systems Sciences 2005 IEEE.
- Khoumbati, K., Themistocleous, M. & Irani, Z., 2006. Evaluating the Adoption of Enterprise Application Integration in Health-Care Organizations. *Journal of Management Information Systems,* Volume 22, pp. 69-108.
- Kipperhardt, D., Steinert, M. & Teufel, S., 2006. Krankenhausmanagementsysteme. In: B. Herbig & A. Büssing, eds. Informations- und Kommunikationstechnologien im Krankenhaus - Grundlage, Umsetzung, Chancen und Risiken. Stuttgart & New York: Schattauer.
- Kirstein, A. & Lurati, A., 2017. Key Performance Indicators (KPI) im Krankenhaus. In: J. F. Debatin, A. Ekkernkamp, B. Schulte & A. Tecklenburg, eds. *Krankenhausmanagement – Strategien, Konzepte, Methoden. 3., vollständig aktualisierte und erweiterte Auflage.* Berlin: Medizinische Wissenschaftliche Verlagsgesellschaft, pp. 431-441.
- Kirstein, A. & Schmitz, C., 2006. Zukunft Krankenhaus Überleben durch Innovation. In: J. F. Debatin, M. Goyen & C. Schmitz, eds. Berlin: ABW Wissenschaftsverlag, pp. 18-31.
- Klaus, P., 2012. Geleitwort. In: J. Kriegel, ed. Krankenhauslogistik Innovative Strategien für die Ressourcenbereitstellung und Prozessoptimierung im Krankenhauswesen. Wiesbaden: Springer Gabler.
- Kleemann, T., 2010. Die dritte Generation von Krankenhausinformationssystemen Workflowunterstützung und Prozessmanagement. In: H. Schlegel, ed. *Steuerung der IT im Klinikmanagement Methoden und Verfahren.* Wiesbaden: Vieweg + Teubner, pp. 267-276.
- Klein, R., 2014. Big Topic: "Big Data". clinicum, Volume 2, pp. 128-129.
- Klemm, D., 2018. Auf dem Weg zur wirklich digitalen Organisation Kernhandlungsfelder für ein ganzheitliches Zielbild. *Krankenhaus-IT*, Volume 01/2018, pp. 22-23.
- Klesse, M., Wortmann, F. & Schelp, J., 2005. Erfolgsfaktoren der Applikationsintegration. *Wirtschaftsinformatik,* Volume 47, pp. 259-267.
- Kluge, S., 1999. Empirisch begründete Typenbildung Zur Konstruktion von Typen und Typologien in der qualitativen Sozialforschung. Opladen: Leske + Budrich.
- Knoth, S., von Allmen, U., Radnic, S. & Riggenbach, U., 2012. *Exzellenzmanagement Bausteine eines* strategischen und operativen Managements im Krankenhaus. Bern: Hans Huber.
- Köbler, F., Fähling, J., Krcmar, H. & Leimeister, J. M., 2010. ITGovernance und IT-Entscheidertypen in deutschen Krankenhäusern. Eine empirische Untersuchung unter Krankenhaus IT-Leitern. *Wirtschaftsinformatik*, Volume 52, pp. 353-365.
- König, M., 2015. Interdisziplinäre Kommunikation und produktive IT-Investitionen Das Krankenhausmanagement als wichtiger Katalysator. *Krankenhaus-IT*, Volume 5, pp. 14-16.
- Korff, U., 2012. Patient Krankenhaus Wie Kliniken der Spagat zwischen Ökonomie und medizinischer Spitzenleistung gelingt. Heidelberg: Springer Gabler.
- Kowal, S. & O'Connell, D. C., 2015. Zur Transkription von Gesprächen. In: U. Flick, E. Kardorff & I. Steinke, eds. *Qualitative Forschung - Ein Handbuch. 11. Auflage.* Reinbeck bei Hamburg: Rowohlt, pp. 437-447.
- Krcmar, H., 2015. Informationsmanagement. 6., überarbeitete Auflage. Berlin, Heidelberg: Springer Gabler.

- Kreglinger, K. & Günther, U., 2016. Einkaufs- und Logistiksysteme in klinischen Einrichtungen. *Krankenhaus-IT*, Volume 2, pp. 22-24.
- Kriegel, J., 2012. Krankenhauslogistik Innovative Strategien für die Ressourcenbereitstellung und Prozessoptimierung im Krankenhauswesen. Wiesbaden: Springer Gabler.
- Kronz, A., 2005. *Management von Prozesskennzahlen im Rahmen der ARIS-Methodik.* Berlin et al.: Springer.
- Krueger, R. A. & Casey, M. A., 2009. Focus Groups. A Practical Guide for Applied Research. Los Angeles et al.: Sage.
- Kruse, C., 1996. Referenzmodellgestütztes Geschäftsprozessmanagement Ein Ansatz zur prozessorientierten Gestaltung vertribeslogistischer Systeme. Wiesbaden: Gabler.
- Kruse, C. & Scheer, A.-W., 1992. Modellierung und Analyse dynamischen Systemverhaltens. Heft 94.
- Kuckartz, U., 2010. *Einführung in die computergestützte Analyse qualitativer Daten Lehrbuch.* 3., aktualisierte Auflage. Wiesbaden: VS Verlag für Sozialwissenschaften.
- Kuckartz, U., 2014. Mixed Methods Methodologie, Forschungsdesgns und Analyseverfahren. Wiesbaden: Springer.
- Kuckartz, U., 2018. Qualitative Inhaltsanalyse. Methoden, Praxis, Computerunterstützung. 4. Auflage. Weinheim, Basel: Beltz Juventa.
- Kuechler, W., Vaishnavi, V. K. & Petter, S., 2008. The Aggregate General Design Cycle as a Perspective on the Evaluation of Computing Communities of Interest. In: V. K. Vaishnavi & W. J. Kuechler, eds. Design Science Research Methods and Patterns - Innovating Information and Communication Technology. Boca(Raton): Auerbach, pp. 31-39.

Kümmel, K., 2017. Der digitale Spielraum wird ausgeweitet. Krankenhaus-IT, Volume 02/2017, p. 20.

- Kurbel, K., 2014. Software. In: Enzyklopädie der Wirtschaftsinformatik. http://www.enzyklopaedie-derwirtschaftsinformatik.de/lexikon/technologien-methoden/Software/software/?searchterm=software.
- Kutter, J., 2016. Das Spital: Arbeits- und Lebenswelten in einem Hybrid. clinicum, Volume 3, pp. 28-33.
- Lafortune, G., Balestat, G. & Durand, A., 2012. Comparing activities and performance of the hospital sector in Europe: how many surgical procedures performed as inpatient and day cases. In: *Final Report on Work Package II. OECD Directorate for Employment, Labour and Social Affairs.*
- Lagasse, J., 2018. What hospitals can learn from Twitter, Uber, Lyft and other data-first approaches, https://www.healthcarefinancenews.com/news/what-hospitals-can-learn-twitter-uber-lyft-and-other-datafirst-approaches
- Lamnek, S., 1995. *Qualitative Sozialforschung. Band 1. Methodologie.* 3., korrigierte Auflage. Weinheim: Belz Psychologie Verlags Union.
- Lamnek, S., 2010. Qualitative Sozialforschung. Lehrbuch. 5., überarbeitete Auflage. Weinheim Basel: Beltz.
- Lange, C., 2006. Entwicklung und Stand der Disziplinen Wirtschaftsinformation und Information Systems -Interpretative Auswertung von Interviews: Teil III - Ergebnisse zur Wirtschaftsinformatik. Universität Duisburg-Essen.
- Larkin, P. J., Casterlé, B. & Schotsmans, P., 2007. Multilingual Translation Issues in Qualitative Research: Reflections on a Metaphorical Process. *Qualitative Health Research*, Volume 17, pp. 468-476. http://journals.sagepub.com/doi/abs/10.1177/1049732307299258?journalCode=qhra.
- Laudon, C. K., Laudon, J. P. & Schoder, D., 2016. Wirtschaftsinformatik Eine Einführung. 3. vollständig überarbeitete Auflage. München et al.: Pearson.
- Laux, H., 2009. Dokumentation und Informationsverarbeitung in der Gesundheitswirtschaft. In: M. Haubrock
   & W. Schär, eds. Betriebswirtschaft in der Gesundheitswirtschaft. 5., vollständig überarbeitete und erweiterte Auflage. Bern: Hans Huber, pp. 683-739.

- Lavy, S. & Shohet, I. M., 2007. Computer-Aided Healthcare Facility Management. *Journal of Computing in Civil Engineering*, pp. 363-372.
- Lavy, S. & Shohet, I. M., 2008. Integrated healthcare facilities maintenance management model: case studies. *Facilities*, Volume 27, pp. 107-119.
- Lehmann, O. F., 2016. Situational Project Management The Dynamics of Success and Failure. In: L. E. Ginger, ed. Boca Raton, London, New York: CRC Press.
- Lehner, F., 2001. Wirtschaftsinformatik, Forschungsgegenstände und Erkenntnisverfahren. In: P. Mertens, ed. *Lexikon der Wirtschaftsinformatik. 4. vollständig neu bearbeitete und erweiterte Auflage.* Berlin et al.: Springer, pp. 505-507.
- Lennerts, K., Abel, J., Pfründer, U. & Sharma, V., 2003. Reducing health care costs through optimised facility management-related processes. *Journal of Facilities Management*, Volume 2, pp. 192-206.
- Letsholo, K. J., Chioasca, E.-V. & Zhao, L., 2014. An integrative approach to support multi-perspective business process modeling. *International Journal of Services Computing*, Volume Vol. 2, pp. 11-24.
- Liebold, R. & Trinczek, R., 2009. Experteninterview. In: S. Kühl, P. Strodtholz & A. Taffertshofer, eds. Handbuch Mehtoden der Organisationsforschung - Quantitative und Qualitative Methoden. Wiesbaden: VS Verlag für Sozialwissenschaften.

Linthicum, D. S., 2000. Enterprise Application Integration. Boston et al.: Addison-Wesley.

- Löbus, P. & Meier, P.-M., 2013. Ist die IT endlich bei Krankenhausdirektoren angekommen?. *Krankenhaus- IT*, Volume 2, pp. 6-9.
- Lohfert, P., 2017. Management und Planungsaufgaben. In: J. F. Debatin, A. Ekkernkamp, B. Schulte & A. Tecklenburg, eds. Krankenhausmanagement Strategien, Konzepte, Methoden. 3., vollständig aktualisierte und erweiterte Auflage. Berlin: Medizinische Wissenschaftliche Verlagsgesellschaft, pp. 515-532.
- Lohmann, H., 2009. Erfolgsfaktor Medizin: Anforderungen an ein modernes Krankenhausmanagement. In: I. Behrendt, H. König & U. Krystek, eds. Zukunftsorientierter Wandel im Krankenhausmanagement. Outsourcing, IT-Nutzenpotenziale, Kooperationsformen, Changemanagement. Berlin Heidelberg: Springer.
- Lorenz, W.-D., 2015. Digitalisierung: Die "Killerapplikation" für das digitale Krankenhaus. *Krankenhaus-IT,* Volume 4, pp. 6-9.
- Losavio, F., Ortega, D. & Pérez, M., 2005. Comparison of EAI Frameworks. *Journal of Object Technology*, Volume 4, pp. 93-114. http://www.jot.fm.

Ludwig-Mayerhofer, W., 1999. Transkription, http://wlm.userweb.mwn.de/Ilmes/ilm\_t9.htm

- Lünendonk, 2015. Sekundärprozesse im Gesundheitswesen Trendpapier. Kaufbeuren: Lünendonk.
- Madritsch, T., 2009. Best practice benchmarking in order to analyze operating costs in the health care sector. *Journal of Facilities Management*, Volume 7, pp. 61-73.
- Madritsch, T. & May, M., 2009. Successful IT implementation in facility management. *Facilities,* Volume 27, pp. 429-444.
- Maicher, M., 1999. Informationsmodellierung im Management Consulting. Heidelberg: Physica-Verlag.
- Maier, G. & Wübbenhorst, K., n.d.. Reliabilität. In: *Gabler Wirtschaftslexikon*, ed. http://wirtschaftslexikon.gabler.de/Definition/reliabilitaet.html
- Maier, R., 1996. *Qualität von Datenmodellen. Information Engineering und IV-Controlling.* Wiesbaden: Gabler Edition Wissenschaft.

Manson, N. J., 2006. Is operations research really research?. ORiON, Volume 22, pp. 155-180.

- Mantzana, V. & Themistocleous, M., 2004. Identifying and Classifying Benefits of Integrated Healthcare Systems Using an Actor-Oriented Approach. *Journal of Computing and Information Technology CIT*, Volume 12, pp. 265-278.
- Mantzana, V. & Themistocleous, M., 2005. Towards a Conceptual Framework of Actors and Factors Affecting the EAI Adoption in Healthcare Organizations. Regensburg, European Conference on Information Systems ECIS 2005.
- Mantzana, V. & Themistocleous, M., 2006. *Benefits and barriers related to eai adoption: the case of a healthcare organisation.* Gothenburg, European Conference on Information Systems (ECIS).
- Mantzana, V., Themistocleous, M., Irani, Z. & Khoumbati, K., 2008. Information Systems and Healthcare XXV: Factors and Actors Affecting the EAI Adoption in the Healthcare Sector. *Communications of the Association for Information Systems,* Volume 22, pp. 103-117.
- March, S. T. & Smith, G. F., 1995. Design and natural science research on information technology. *Decision Support Systems,* Volume 15, pp. 251-266.
- March, S. T. & Storey, V. C., 2008. Design Science in the Information Systems Discipline: An Introduction to the Special Issue on Design Science Research. *MIS Quarterly*, Volume 32, pp. 725-730.
- Marr, B., 2012. Key performance indicators The 75 measures every manager needs to know. Harlow et al.: Pearson.
- Marsolek, I. & Friesdorf, W., 2009. Changemenagement im Krankenhaus im Mittelpunkt der Mensch. Berlin Heidelberg: Springer.
- Martensson, A. & Martensson, P., 2007. Extending Rigor and Relevance: Towards Credible, Contributory and Communicable Research. St. Gallen, Association for Information Systems AIS Electronic Library (AISeL). ECIS 2007 Proceedings European Conference on Information Systems (ECIS).

Martinelli, R. J. & Milosevic, D. Z., 2016. Project Management Toolbox. Second Edition. Hoboken: Wiley.

- Marx Gomez, J. C., n.d.. Serviceorientierte Architektur. In: *Enzyklopädie der Wirtschaftsinformatik.* http://www.enzyklopaedie-der-wirtschaftsinformatik.de/wi-enzyklopaedie/lexikon/ismanagement/Systementwicklung/Softwarearchitektur/Architekturparadigmen/Serviceorientierte-Architektur/index.html/?searchterm=soa
- Mason, J., 2002. Qualitative Researching. Second Edition. Los Angeles et al.: Sage.
- Mauboussin, M. J., 2012. Erfolg messen Aber mit den richtigen Kennzahlen. *Harvard Business Manager,* Volume Dezember 2012, pp. 50-60.
- Mauro, C., 2012. Serviceorientierte Integration medizinischer Geräte. Informationsmanagement und Computer Aided Team. Wiesbaden: Springer Gabler.
- Maxcy, S. J., 2003. Pragmatic Threads in Mixed Methods Research in thee Social Sciences: The Search for Multiple Modes of Inquiry and the End of the Philosophy of Formalism. In: A. Teddlie & T. Charles, eds. Handbook of Mixed Methods In Social & Behavioral Research. Thousand Oaks et al.: SAGE Publications.
- Mayer, H. O., 2009. Interview und schriftliche Befragung Entwicklung, Durchführung, Auswertung. 5. Auflage. München: Oldenbourg.
- Mayer, H. O., 2013. Interview und schriftliche Befragung Grundlage und Methoden empirischer Sozialforschung. 6. Auflage. München: Oldenbourg Verlag.
- May, M., 2013. CAFM-Handbuch IT im Facility Management erfolgreich einsetzen. Berlin Heidelberg: Springer Vieweg.
- Mayring, P., 2010. Qualitative Inhaltsanalyse. 11., aktualisierte und überarbeitete Auflage. Weinheim: Beltz Verlag.
- Mayring, P., 2016. *Einführung in die qualitative Sozialforschung Eine Anleitung zu qualitativem Denken.* 6. Auflage. Weinheim: Beltz.

McLeod, J., 2011. Qualitative Research in Counselling and Psychotherapy. Los Angeles et al.: Sage.

- Mendling, J., Neumann, G. & Nüttgens, M., 2007. Interchange Formats for Reference Models. In: P. Fettke & P. Loos, eds. *Reference Modeling für Business Systems Analysis*. Hershey: IDEA Group Publishing.
- Mentges, G., 2006. Vom Prinzip Zufall zum geordneten Patientenpfad. In: J. F. Debatin, M. Goyen & C. Schmitz, eds. Zukunft Krankenhaus - Überleben durch Innovation. Berlin: ABW Wissenschaftsverlag, pp. 100-124.
- Merriam-Webster, n.d.. *Empiricism,* https://www.merriam-webster.com/dictionary/empiricism): Merriam-Webster.
- Mettler, T. & Rohner, P., 2009. *Performance Management in Health Care: The Past, The Present, and The Future. Band 2.* Wien, Österreichische Computer Gesellschaft, pp. 699-708.
- Meuser, M. & Nagel, U., 2009. The Expert Interview and Changes in Knowledge Production. In: A. Bogner, B. Littig & W. Menz, eds. *Interviewing Experts*. Houndmills et al.: palgrave macmillan, pp. 17-42.
- Meyer, M. & Kenneally, J., 2012. Applying Design Science Research in Enterprise Architecture Business Value Assessments. Revised Selected Papers. Leixlip, European Design Science Symposium EDSS 2011.
- Mishra, A. & Dwivedi, Y. K., 2012. Information Systems Theory Explaining and Predicting Our Digital Society, Vol. 1. In: Y. K. Dwivedi, M. R. Wade & S. L. Schneberger, eds. New York et al.: Springer, pp. 471-488.
- Mocker, M., 2009. What Is Complex About 273 Applications? Untangling Application Architecture Complexity in a Case of European Investment Banking., http://ieeexplore.ieee.org/xpl/login.jsp?tp=&arnumber=4755701&url=http%3A%2F%2Fieeexplore.ieee.or g%2Fxpls%2Fabs\_all.jsp%3Farnumber%3D4755701: Proceedings of the 42nd Hawaii International Conference on System Sciences 2009, Waikoloa.
- Möller, K., Hülle, J. & Kahle, S., 2011. Kennzahlencockpits zur Steuerung und zum Monitoring der Standardisierung. Zeitschrift für wirtschaftlichen Fabrikbetrieb, Volume 106, pp. 741-745.
- Moness, V., 2010. Gestaltung von Qualitätskennzahlensystemen für Geschäftsprozesse Eine theoretische und empirische Untersuchung. Dissertation. Technische Universität München.
- Morgan, D., 2007. Paradigms Lost and Pragmatism Regained Methodological Implications of Combining Qualitative and Quantitative Methods. *Journal of Mixed Methods Research,* Volume 1, pp. 48-76.
- Morgan, D. L., 1988. Focus Groups as Qualitative Research. Qualitative Research Methods, Volume 16.
- Morse, J. M. & Niehaus, L., 2009. *Mixed Method Deisgn Principles and Procedures.* Walnut Creek: Left Coast Press.
- Moturi, C. A., Knu, G. G. & Mwaura, K. A., 2013. Process Model for Enterprise Application Integration: Case for a Customs Department. Volume 6. Newbury Park, Sage Publications.
- Moustakas, C., 1990. *Heurstic Research Design, Methodology, and Applications*. Newbury Park: Sage Publications.
- Müller, M. & Johner, C., 2009. Prozessmanagement. München: Hanser.
- Müller, R., 1983. Zur Geschichte des Modelldenkens und des Modellbegriffs. In: H. Stachowiak, ed. *Modelle Konstruktion der Wirklichkeit*. München: Wilhelm Fink.
- Müller, W., 2017. Das Gesundheitswesen hat ein Zukunftsproblem, http://www.digitalewelten.ch/it/dasgesundheitswesen-hat-ein-zukunftsproblem

Neri, V., 2013. Raus aus dem Finanzdesaster: IT oder Prozesse?. Krankenhaus-IT, Volume 6, pp. 46-47.

Niederhäuser, P., 2016. Zehn Jahre Logicare: Von der verlängerten Werkbank zum marktorientierten Unternehmen. *clinicum,* Volume 3, pp. 114-115.

- Niehaves, B., n.d.. *Epistemological perspectives on multi-method information systems research.* Münster: University of Münster, European Research Center for Information Systems.
- Niemann, H. et al., 2002. Kopplungsstrategien für Anwendungssysteme im Krankenhaus. *Wirtschaftsinformatik,* Volume 44, pp. 425-434.
- Noran, O., 2004. UML vs. IDEF: An Ontology-oriented Comparative Study in View of Business Modelling. Porto, Portugal, Proc. 6th International Conference on Enterprise Information Systems (ICEIS 2004), Vol. 3, pp. 674-682.
- Noran, O., 2007. Using Reference Models in Enterprise Architecture: An example. Hershey: IDEA Group Publishing.
- Nunamaker, J. F., Minder, C. & Purdin, T. D. M., 1991. Systems Development in Information Systems Research. *Journal of Management Information Systems*, Volume 7, pp. 89-106.
- Obelené, V., 2009. Expert versus Researcher: Ethical Considerations in the Process of Bargaining a Study. Interviewing Experts. Houndmills et al.: palgrave macmillan.
- OECD, 2017. *Health Statistics. Health Expenditure and Financing,* http://stats.oecd.org/Index.aspx?DataSet-Code=SHA: OECD Organisation for Economic Co-operation Development.
- Oetiker, M., Meyer, C. & Westerhoff, C., 2014. Prozesse stärken durch flächendeckendes Vernetzen. *clinicum*, Volume 2, pp. 112-115.
- Oggier, W., 2015. Gesundheitswesen Schweiz 2015 2017 Eine aktuelle Übersicht. In: W. Oggier, ed. Bern: hogrefe, pp. 197-203.
- OMG Object Management Group, 2011. Business Process Model and Notation (BPMN) Version 2.0, http://www.omg.org/spec/BPMN/2.0: OMG.
- Orts, D., 2005. Dashboard Implementation Methodology. DM Review, Volume 15, pp. 16-17.
- Österle, H. et al., 2010. Memorandum zur gestaltungsorientierten Wirtschaftsinformatik. Zeitschrift für betriebswirtschaftliche Forschung (zfbf), Volume 62, pp. 662-679.
- Österle, H. et al., 2011. Memorandum on design-oriented information systems research. *European Journal* of Information Systems, Volume 20, pp. 7-10.
- Österle, H. et al., n.d.a. Gestaltungsorientierte Wirtschaftsinformatik: Ein Plädoyer für Rigor und Relevanz. In: H. Österle, R. Winter & W. Brenner, eds. *Memorandum zur gestaltungsorientierten Wirtschaftsinformatik.* Book on demand, http://memo.iwi.unisg.ch/.
- Österle, H. & Otto, B., 2009. A Method For Consortial Research, University of St. Gallen, Institute of Information Management.
- Österle, H. & Otto, B., 2010b. Konsortialforschung Eine Methode für die Zusammenarbeit von Forschung und Praxis in der gestaltungsorientierten Wirtschaftsinformatikforschung. *Wirtschaftsinformatik*, Volume 5, pp. 273-285.
- Österle, H. & Otto, B., 2010. Consortium Research A Method for Research-Practitioner Collaboration in Design-Oriented IS Research. *Business & Information Systems Engineering*, Volume 5, pp. 283-293.
- Ostrowski, L., 2012. *Detailed Design Science Research and Its Impact on the Quality of Design Artefacts.* Berlin Heidelberg, Springer, pp. 60-70.
- Ostrowski, L., Petkov, P. & Helfert, M., 2012. Process for Assessment Data Quality in Complex Service Oriented Architectures Using Design Science Approach. Cham et al.: Springer.
- Paeger, A., 2017. Krankenhaus und DRG-Systematik eine Einführung in die Anreizsysteme. In: J. F. Debatin, A. Ekkernkamp, B. Schulte & A. Tecklenburg, eds. Krankenhausmanagement – Strategien, Konzepte, Methoden. 3., vollständig aktualisierte und erweiterte Auflage. Berlin: Medizinische Wissenschaftliche Verlagsgesellschaft, pp. 380-386.
- Parmenter, D., 2015. *Key Performance Indicators Developing,Implementing, and Using Winning KPIs.* Third Edition. Hoboken: Wiley & Sons.

- Patton, M. Q., 1990. Qualitative Evaluation and Research Methods. Second Edition. Newbury Park: Sage Publications.
- Peffers, K., Tuunanen, T., Rothenberger, M. A. & Chatterjee, S., 2007. A Design Science Research Methodology for Information Systems Research. *Journal of Management Information Systems*, Volume 24, pp. 45-78.
- Perros, H., 2009. Computer Simulation Techniques: The definitive introduction!. Computer Science Department NC State University Raleigh, N. C.
- Pervan, G. P. & Klass, D. J., 1992. The Use and Misuse of Statistical Methods in Information Systems Research. In: R. Galliers, ed. *Information Systems Research - Issues Methods and Practical Guidelines*. Oxford et al.: Blackwell Scientific Publications.
- PESTLE Analysis, n.d.. PESTLE, http://pestleanalysis.com/what-is-pestle-analysis/
- Pettigrew, A. M., 2001. Management Research After Modernism. *British Journal of Management*, Volume 12, pp. 61–70.
- Phillips, E. M. & Pugh, D. S., 2015. *How to Get a PhD A Handbook for Students and their Supervisors.* Sixth edition. Berkshire: Open University Press.
- Picot, A., 2010. Richtungsdiskussion in der Wirtschaftsinformatik. Zeitschrift für betriebswirtschaftliche Forschung (zfbf), pp. 662-679.
- Pidd, M., 2003. Tools for Thinking Modelling in Management Science. Second edition. Chichester: Wiley.
- Pidd, M., 2004. Computer Simulation in Management Science. Fifth Edition. Chichester: John Wiley & Sons.
- Pidd, M., 2009. Tools for Thinking Modelling in Management Science. Chichester: Wiley.
- Porter, M. E., 1985. *Competitive Advantage Creating and Sustaining Superior Performance.* New York: The Free Press.
- Pouloudi, A., 1998. Stakeholder Analysis for Interorganisational Information Systems in Healthcare. Thesis. London School of Economics and Political Science.
- Prabha, K. R. & Belokrinitsky, I., 2014. How Engineering Principles Can Improve Healthcare This four-part approach can help outpatient clinics treat more. PWC: strategy+business.
- Preissler, P., 2008. Betriebswirtschaftliche Kennzahlen Formeln, Aussagekraft, Sollwerte, Ermittlungsintervalle. München, Wien: Oldenbourg.
- Prilla, M., 2010. Wissensmanagement-Unterstützung für die Entwicklung und Nutzung von Prozessmodellen als wissensvermittelnde Artefakte. Lohmar - Köln: Josef Eul.
- Prince2, n.d.. Prince2, www.prince2.ch/de/prince2\_tm
- Project Management Institute, 2017. A Guide to the Project Management Body of Knowledge (PMBOK Guide). Sixth Edition. Newton Square: Project Management Institute.
- Purao, S., 2002. Design Research in the Technology of Information Systems: Truth or Dare. Atlanta: College of Business.
- Purchase, H. C., Welland, R., McGill, M. & Colpoys, L., 2004. Comprehension of diagram syntax: an empirical study of Entity Relationship notations. *International Journal of Human-Computer Studies*, Volume 61, pp. 187-203.
- pwc, 2016. Schweizer Spitäler: So gesund waren die Finanzen 2016, www.pwc.ch/gesundheitswesen
- Ralyté, J., Rolland, C. & Ayed, M. B., 2003. An Approach for Evaluation-Driven Method Engineering. Klagenfurt/Velden, Proceedings of the 8th International Workshop on Evaluation of Modeling Methods in Systems Analysis and Design (EMMS AD'03).
- Ramb, B.-T. & Wübbenhorst, K., n.d.. Objektivität. In: Gabler Wirtschaftslexikon, ed. http://wirtschaftslexikon.gabler.de/Archiv/8649/objektivitaet-v8.html

- Raphael, H., 2013. Business Intelligence im Krankenhausmanagement Herausforderungen an Kliniken im DRG-Zeitalter. Wiesbaden: Springer Gabler.
- Rasche, C., Margaria, T. & Braun von Reinersdorff, A., 2010. Value delivery through IT-based healthcare architectures - Towards a competence-based view of services. In: 25 Jahre ressourcen- und kompetenzorientierte Forschung Strategisches Kompetenz-Management. Wiesbaden: Springer, pp. 419-443.
- Ratia, M., Myllärniemi, J. & Helander, N., n.d.. Benefits and Required Capabilities of BI-tools in the Private Healthcare.
- Rautenstrauch, C. & Schulze, T., 2003. Informatik für Wirtschaftswissenschaftler und Wirtschaftsinformatiker. Berlin: Springer.
- Recker, J., Rosemann, M., van der Aalst, W. M. P. & Jansen-Vullers, D. A., 2007. *Configurable Reference Modeling Languages.* Hershey: IDEA Group Publishing.
- Reichmann, T., Kissler, M. & Baumöl, U., 2017. Controlling mit Kennzahlen Die systemgestützte Controlling-Konzeption. 9. Auflage. München: Vahlen.
- Reiter, C., 1999. Toolbasierte Referenzmodellierung State-of-the-Art und Entwicklungstrends. In: J. Becker, M. Rosemann & R. Schütte, eds. *Referenzmodellierung - State-of-the-Art und Entwicklungsperspektiven.* Heidelberg: Physica-Verlag.
- Renner, G., G., R. & Linzatti, R., 2001. Outsourcing: Formeln Ziele, Bereiche, Entwicklungstendenzen, Chancen und Risiken. In: E. Frosch; G. Hartinger & G. Renner, eds. *Outsourcing und Facility Management im Krankenhaus. Strategien – Entscheidungstechniken – Vorgehensweisen.* Wien, Frankfurt: Ueberreuter, pp. 19-71.
- Reuschl, A. & Bouncken, R., 2014. Determinanten der Krankenhausproduktivität. In: R. Bouncken, M. Pfannstiel & A. Reuschl, eds. *Dienstleistungsmanagement im Krankenhaus II Prozesse, Produktivität und Diversität.* Wiesbaden: Springer Gabler.
- Richter, A., 1995. Der Begriff der Abduktion bei Charles Sanders Peirce. Frankfurt et al.: Peter Lang.
- Richter, D. & Götz, G., 2013. Eine Sanierung erfolgreich auf den Weg bringen. *Krankenhaus-IT,* Volume 5, pp. 18-21.
- Richter, F., 2008. Entwicklung eines validierten Prozessreferenzmodells zur effizienten Modellierung und Simulation klinischer Prozesse. Illmenau: Technische Universität, Fakultät für Informatik und Automatisierung.
- Riege, C., Saat, J. & Bucher, T., 2009. Systematisierung von Evaluationsmethoden in der gestaltungsorientierten Wirtschaftsinformatik. In: J. Becker, H. Krcmar & B. Niehaves, eds. Wissenschaftstheorie und gestaltungsorientierte Wirtschaftsinformatik. Heidelberg: Physica.
- Rockstroh, M., 2016. Das vernetzt Krankenhaus der Zukunft. Krankenhaus-IT, Volume 3, pp. 26-28.
- Roeder, N. & Bunzenmeier, H., 2017. Strukturierte Organisationsentwicklung. In: E. A. Debatin & A. Schulte, eds. Krankenhausmanagement – Strategien, Konzepte, Methoden. 3. vollständig aktualisierte und erweiterte Auflage. Berlin: Medizinisch Wissenschaftliche Verlagsgesellschaft, pp. 477-486.
- Rohner, P., 2013. Wie kann ein Spital den zunehmenden Kostendruck begegnen?.
- Rosemann, M., 1996. Komplexitätsmanagement in Prozessmodellen. Methodenspezifische Gestaltungsempfehlungen für die Informationsmodellierung. Wiesbaden: Gabler.

Rosemann, M. & Schütte, R., 1999. Multiperspektivische Referenzmodellierung. Heidelberg: Physica-Verlag.

- Rosenkranz, C., Holten, R. & Laumann, M., 2007. Varietäts-Engineering Analyse und Gestaltung von Informations- und Kommunikationsstrukturen in Hybriden Wertschöpfungsnetzen.
- Roworth-Stokes, S., 2006. Research Design in Design Research: a practical farmework to develop theory from case studies. International Conference in Lisbon, Design Research Society. IADE.

Rübel, H.-W., 2017. Vielschichtiges KIS-Herausforderungen. Krankenhaus-IT, Volume 02/2017, p. 19.

- Rüegg-Stürm, J., 2003. Das neue St. Galler Management-Modell Grundkategorien einer integrierten Managementlehre. Der HSG-Ansatz. 2. durchgesehene Auflage. Bern, Stuttgart, Wien: Haupt.
- Ruehle, J. & Amelung, C. C., 2000. Facility Management im Krankenhaus. People make it happen. Führen und Wirtschaften im Krankenhaus, Volume 17, pp. 486-491.
- Ruh, W. A., Maginnis, F. X. & Brown, W. J., 2001. *Enterprise Application Integration A Wiley Tech Brief.* New York et al.: John Wiley & Sons.
- Rutz, S., Cosandey, J. & Noémie, R., 2018. Nicht zielführende Rationierung im Gesundheitswesen, https:// www.avenir-suisse.ch/30510
- Salfeld, R., Hehner, S. & Wichels, R., 2009. *Modernes Krankenhausmanagement Konzepte und Lösungen.* Berlin Heidelberg: Springer.
- santésuisse, n.d.. Spitäler, http://www.santesuisse.ch/de/tarife-leistungen/spitalfinanzierung/spitaeler/
- Santinelli, S., 2014. Die Spital-IT im Spannungsfeld zwischen Innovation und täglichem Geschäft. *Krankenhaus-IT*, Volume 1, pp. 46-48.
- Saunders, M., Lewis, P. & Thornhill, A., 2009. *Research methods for business students.* Harlow: Person Education Limited.
- Saunders, M., Lewis, P. & Thornhill, A., 2016. *Research Methods for Business Students*. Seventh Edition. Harlow: Pearson.
- Savage, G. T., Nix, T. W., Whitehead, J. & Blair, J. D., 1991. Strategies for assessing and managing organizational stakeholders. *Academy of Management Executive*, Volume 5, pp. 61-75.
- Schalles, C., Rebstock, M. & Creagh, J., n.d.. Ein generischer Ansatz zur Messung der Benutzerfreundlichkeit von Modellierungssprachen.
- Scheer, A.-W., 1999. ARIS House of Business Engingeering. Heidelberg: Physica-Verlag.
- Scheer, A.-W., 2001. Unternehmensdatenmodell. Berlin et al.: Springer.
- Scheer, A.-W., 2002. ARIS Vom Geschäftsprozess zum Anwendungssystem. Berlin et al.: Springer.
- Scheer, A.-W. & Nüttgens, M., 2000. ARIS Architecture and Reference Models for Business Process Management. Berlin et al.: Springer.
- Schermann, M., Böhmann, T. & Krcmar, H., 2009. Explicating Design Theories with Conceptual Models: Towards a Theoretical Role of Reference Models. In: J. Becker, H. Krcmar & B. Niehaves, eds. *Wissenschaftstheorie und gestaltungsorientierte Wirtschaftsinformatik.* Heidelberg: Physica.
- Scheruhn, H.-J., 1997. Einführung betrieblicher Anwendungssysteme. Wiesbaden: Gabler.
- Schlagheck, B., 2000. Objektorientierte Referenzmodelle für das Prozess- und Projektcontrolling. Grundlagen - Konstruktion - Anwendungsmöglichkeiten. Wiesbaden: Gabler.
- Schlieter, H., 2012. Ableitung von Klinischen Pfaden aus Medizinischen Leitlinien Ein modellbasierter Ansatz. Dissertation, s.l: Technischen Universität Dresden, Fakultät für Wirtschaftswissenschaften.
- Schlieter, H., Bürger, M. & Esswein, W., n.d.. Konstruktion eines adaptiven Referenzmodells f
  ür den ambulanten Sektor. Dresden: Lehrstuhl f
  ür Wirtschaftsinformatik. TU Dresden: Lehrstuhl f
  ür Wirtschaftsinformatik, insb. Systementwicklung.
- Schmidt, H. & Häntschel, I., 2000. Verbreitung von Evaluation und Evaluationsforschung in der Wirtschaftsinformatik. In: L. Heinrich & I. Häntschel, eds. *Evaluation und Evaluationsforschung in der Wirtschaftsinformatik.* München, Wien: Oldenbourg.

Schmidt, S., 2011. Anpacken - Projektmanagement in Gesundheitsberufen. Berlin, Heidelberg: Springer.

Schmincke, M., 1997. Ganzheitliche und prozessorientierte Unternehmensgestaltung - Auf Basis von Vorgehens- und Referenzmodellen am Beispiel der ARIS-Methoden und -Modelltypen. Wiesbaden: Gabler.

- Scholes, E. & Clutterbuck, D., 1998. Communication with Stakeholders: An Integrated Approach. Long Range Planning, Volume 31, pp. 227-238.
- Schuld, J. et al., 2011. Impact of IT-supported clinical pathways on medical staff satisfaction. A prospective longitudinal cohort study. *International Journal of Medical Informatics*, Volume 80, pp. 151-156.
- Schult, R., n.d.. Data Mining für das Ressourcenmanagement im Krankenhaus, Otto-von-Guericke-Universität Magdeburg: Arbeitsgruppe KMD, Fakultät für Informatik.
- Schulze, J., 2018. Digitale Transformation in einem Unternehmen Wie sich die IT-Organisationen ausrichten müssen. *Krankenhaus-IT*, Volume 01/2018, pp. 28-29.
- Schütte, R., 1998. Grundsätze ordnungsmässiger Referenzmodellierung Konstruktion konfigurations- und anpassungsorientierter Modelle. Wiesbaden: Gabler.
- Schwegmann, A., 1999. Objektorientierte Referenzmodellierung. Theoretische Grundlagen und praktische Anwendung. Wiesbaden: Gabler.
- Schweiger, A. A., 2007. Agentenbasiertes Konstruieren von verteilten Systemen am Beispiel Gesundheitswesen. Dissertation, Technische Universität München: Institut für Informatik.
- Schwinn, A., 2005. Entwicklung einer Methode zur Gestaltung von Integrationsarchitekturen für Informationssysteme. Dissertation 3144. Universität St. Gallen.
- Seibt, D., 2001. Vorgehensmodell. Berlin et al.: Springer.
- Sein, K. et al., 2011. Action Design Research. MIS Quarterly, Volume 35, pp. 37-56.
- Seubert, M., 1997. Business Objekte und objektorientiertes Prozessdesign. Institut für Wirtschaftsinformatik der Westfälischen Wilhelms-Universität.
- Shanks, G., Tansley, E. & Weber, R., 2003. Using Ontology to validate Conceptual Models. *Communications of the ACM,* Volume 46, pp. 85-89.
- Sharp, H., Finkelstein, A. & Galal, G., 1999. Stakeholder Identification in the Requirements Engineering Process.
- Shohet, I. M., Lavy, S.-L. & Bar-On, D., 2004. Healthcare facilities management: state of the art review. *Facilities*, Volume 22, pp. 210-220.
- Siau, K. & Rossi, M., 1998. Evaluation of Information Modeling Methods A Review. IEEE Proceedings 31st Annual Hawaii International Conference on System Sciences, pp. 314-322.
- Siegenthaler, A. & Schwinn, A., 2006. Modellierung von Integrationsaspekten in Applikationslandschaften. In: J. Schelp & W. Robert, eds. Integrationsmanagement - Planung, Bewertung und Steuerung von Applikationslandschaften. Berlin Heidelberg: Springer.
- Simon, A., 2018. Mangelnde Benutzerfreundlichkeit der klinischen Applikationen Studie zeigt ernüchternde Ergebnisse. *Krankenhaus-IT*, Volume 01/2018, pp. 44-46.
- Simoneit, M., 1998. Informationsmanagement in Universitätsklinika. Konzeption und Implementierung eines objektorientierten Referenzmodells. Wiesbaden: Springer Fachmedien.

Simon, H. A., 1996. The Sciences of the Artificial. Cambridge, London: MIT Press.

- Sinz, E. J., n.d.. Konstruktionsforschung in der Wirtschaftsinformatik: Was sind die Erkenntnisziele gestaltungsorientierter Wirtschaftsinformatik-Forschung?. In: H. Österle, R. Winter & W. Brenner, eds. Gestaltungsorientierte Wirtschaftsinformatik: Ein Plädoyer für Rigor und Relevanz. Book on demand.
- SN EN 15221-4, 2011-12. Facility Management Teil 4: Taxonomie, Klassifikation und Strukturen im Facility Management, Winterthur: Schweizerische Normenvereinigung SNV.

Snedaker, S. T., 2017. Leading Healthcare IT - Managing to Succeed. Boca Raton: CRC.

Song, I.-Y., Evans, M. & Park, E. K., 1995. A Comparative Analysis of Entity-Relationship Diagrams. *Journal of Computer and Software Engineering*, Volume 3, pp. 427-459.

- Sonntag, G., 2017. Betriebswirtschaftliches Controlling. In: E. A. Debatin, B. Schulte & A. Tecklenburg, eds. Krankenhausmanagement – Strategien, Konzepte, Methoden. 3. vollständig aktualisierte und erweiterte Auflage. Berlin: Medizinisch Wissenschaftliche Verlagsgesellschaft, pp. 442-454.
- Speck, M. C., 2001. Geschäftsprozessorientierte Datenmodellierung Ein Referenz-Vorgehensmodell zur fachkonzeptionellen Modellierung von Informationsstrukturen. Berlin: Logos.
- Sreejesh, S., Mohapatra, S. & Anusree, M. R., 2014. *Business Research Methods An Applied Orientation.* Cham et al.: Springer.
- Stachowiak, H., 1973. Allgemeine Modelltheorie. Wien, New York: Springer.
- Staehle, W. H., 1969. Kennzahlen und Kennzahlensysteme als Mittel der Organisation und Führung von Unternehmen. Wiesbaden: Betriebswirtschaftlicher Verlag Dr. Th. Gabler.
- Stahl, B. C., 2009. The Ideology of Design: A Critical Appreciation of the Design Science Discourse in Information Systems and Wirtschaftsinformatik. In: J. Becker, H. Krcmar & B. Niehaves, eds. Wissenschaftstheorie und gestaltungsorientierte Wirtschaftsinformatik. Heidelberg: Physica.
- Stahlknecht, P., 2001. Anwendungssoftware. In: P. Mertens, ed. *Lexikon der Wirtschaftsinformatik.* Berlin et al.: Springer, pp. 44 45.
- Steinke, I., 1999. Kriterien qualitativer Forschung Ansätze zur Bewertung qualitativ-empirischer Sozialforschung. Weinheim & München: Juventa.
- Stewart, D. W., Shamdasani, P. N. & Rook, D. W., 2011. *Focus Groups.* Thousand Oaks: SAGE Publications.
- Stockmann, R., 2006. Evaluation in Deutschland. In: R. Stockmann, ed. *Evaluationsforschung Grundlagen und ausgewählte Forschungsfelder. 3. Auflage.* Münster et al: Waxmann, pp. 15-46.
- Storey, V. & Thalheim, B., 2017. Conceptual Modeling: Enhancement Through Semiotics. In: H. Mayr, G. Guizzardi, H. Ma & O. Pastor, eds. Conceptual Modeling. ER 2017. Lecture Notes in Computer Science. vol 10650. Cham: Springer, pp. 182-190.
- Stöttinger, K., 1989. Das OSI-Referenzmodell. Pullheim: Datacom Buchverlag.
- Strecker, S. & Fettke, P., 2014. Das Forschungsfeld "Modellierung betrieblicher Informationssysteme". Wirtschaftsinformatik, Volume 1, pp. 49-53.
- Tashakkori, A. & Teddlie, C., 2003. The Past and Future of Mixed Methods Research: From Data Triangulation to Mixed Model Designs. In: A. Tashakkori & C. Teddlie, eds. *Handbook of Mixed Methods in Social & Behavioral Research.* Thousand Oaks et al.: SAGE Publications, pp. 671-701.
- Teddlie, C. & Tashakkori, A., 2003. Major Issues and Controversies in the Use of Mixed Methods in the Social and Behavioral Sciences. In: A. Tashakkori & C. Teddlie, eds. *Handbook of Mixed Methods in Social & Behavioral Research*. Thousand Oaks et al.: SAGE Publications, pp. 3-50.
- Teddlie, C. & Tashakkori, A., 2010. Overview of contemporary issues in mixed methods research. In: A. Tashakkori & C. Teddlie, eds. *SAGE Handbook of Mixed Methods in Social & Behavioral Research. Second Edition.* Los Angeles et al.: Sage, pp. 1-41.
- Teegavarapu, S. & Summers, J. D., 2008. Case Study Method for Design Research. Proceedings of IDETC/DTM 2008. New York City, ASME 2008 International Design Engineering Technical Conferences & Computers and Information in Engineering conference, August 3-6, 2008.
- Temple, A., 2004. Qualitative Research and Translation Dilemmas. *Qualitative Research,* Volume 4, pp. 161-178.
- Teubner, R. A., 1990. Organisations- und Informationssystemgestaltung Theoretische Grundlagen und integrierte Methoden. Wiesbaden: DeutscherUniversitätsVerlag.
- Thalheim, B. & Tropmann-Frick, M., 2016. Models and their Capability. In: *Models of Rationality*. College Publications Series, pp. 34-56.

- Themistocleous, M. & Irani, Z., 2002. Novel taxonomy for application integration. *An International Journal,* Volume 9, pp. 154-165.
- Themistocleous, M. & Irani, Z., 2003. *Towards a Novel Framework for the Assessment of Enterprise Application Integration Packages.* Proceedings of the 36th Hawaii International Conference on System Sciences (HICSS'03).
- Themistocleous, M. & Irani, Z., 2006. Towards a Methodology for the Development of Integrated IT Infrastructures. IEEE.
- Thiede, M., 2017. Bedeutung des internen Finanzcontrollings f
  ür die Strukturentwicklung von Krankenh
  äusern. In: E. A. Debatin & A. Schulte, eds. Krankenhausmanagement – Strategien, Konzepte, Methoden. 3. vollst
  ändig aktualisierte und erweiterte Auflage. Berlin: Medizinisch Wissenschaftliche Verlagsgesellschaft, pp. 277-284.
- Thiex-Kreye, M., 2009. Controlling im Gesundheitswesen. In: C. Johner & P. Haas, eds. *Praxishandbuch IT im Gesundheitswesen. Erfolgreich einführen, entwickeln, anwenden und betreiben.* München: Hanser.
- Thomas, O., 2006a. Management von Referenzmodellen Entwurf und Realisierung eines Informationssystems zur Entwicklung und Anwendung von Referenzmodellen. Dissertation. Berlin: Logos.
- Thomas, O., 2006b. Das Referenzmodellverständnis in der Wirtschaftsinformatik: Historie, Literaturanalyse und Begriffsexplikation. Heft 187, Institut für Wirtschaftsinformatik IWI: Loos, Peter.
- Thomas, O., 2007. Reference Model Management. In: P. Fettke & P. Loos, eds. *Reference Modeling für Business Systems Analysis.* Hershey: IDEA Group Publishing.
- Thommen, J.-P., 2004. *Lexikon der Betriebswirtschaftslehre Managementkompetenz von A biz Z.* 3., überarbeitete und erweiterte Auflage. Zürich: Versus.
- Thommen, J.-P., 2016. *Betriebswirtschaft und Management Eine managementorientierte Betriebswirtschaftslehre.* 10., überarbeitete und erweiterte Auflage. Zürich: Versus.
- Thun, S., 2009a. Medizinische Dokumentation und Kommunikation. In: C. Johner & P. Haas, eds. *Praxishandbuch IT im Gesundheitswesen. Erfolgreich einführen, entwickeln, anwenden und betreiben.* München: Hanser.
- Thun, S., 2009b. Integrierte Behandlungspfade. In: J. Ch. & P. Haas, eds. *Praxishandbuch IT im Gesundheitswesen. Erfolgreich einführen, entwickeln, anwenden und betreiben.* München: Hanser.

Timm, A. & Fazlic, R., 2017. Das KIS der Zukunft. Krankenhaus-IT, Volume 2, pp. 10-12.

- Trill, R., 2014. Vom Schrauber zum Informationsnetzwerker ein Paradigmenwechsel bei den Dienstleistungsprozessen in der Krankenhaus IT. Wiesbaden: Springer Gabler.
- Trill, R., 2017. IT-Management im Krankenhaus heute und morgen. In: J. F. Debatin, A. Ekkernkamp, B. Schulte & A. Tecklenburg, eds. Krankenhausmanagement Strategien, Konzepte, Methoden. 3., vollständig aktualisierte und erweiterte Auflage. Berlin: Medizinische Wissenschaftliche Verlagsgesellschaft, pp. 629-641.
- Trinczek, R., 2009. How to Interview Managers? Methodical and Methodological Aspects of Expert Interviews as a Qualitative Method in Empirical Social Research. In: A. Bogner, B. Littig & W. Menz, eds. *Interviewing Experts*. Houndmills et al.: palgrave macmillan, pp. 203-216.
- Tsang, E. W. K., 2017. The Philosophy of Management Research. London & New York: Routledge.
- Tucker, A. L., Heisler, W. S., Janisse & Laura, D., 2013. Organizational Factors that Contribute to Operational Failures in Hospitals. Harvard Business School.
- Utler, C., 2006. Von der Schuldzuweisung zum Risikomanagement. In: J. F. Debatin, M. Goyen & C. Schmitz, eds. Zukunft Krankenhaus - Überleben durch Innovation. Berlin: ABW Wissenschaftsverlag, pp. 125-151.
- Vaishnavi, V. K. & Kuechler, W. J., 2008. Design Science Research Methods and Patterns Innovating Information and Communication Technology. Boca(Raton): Auerbach.

- Vaishnavi, V. & Kuechler, W., 2004. Design Science Research in Information Systems, http://www.desrist.org/design-research-in-information-systems/: Association of Information Systems.
- van Aken, J. E., 2004. Management Research Based on the Paradigm of the Design Sciences: The Quest for Field-Tested and Grounded Technological Rules. *Journal of Managment Studies*, Volume 41, pp. 219-246.
- van Aken, J. E., 2012. Design Science: Valid Knowledge for Socio-technical System Design. Cham et al.: Springer.
- van den Bosch, M. A. P. M., 2010. A selection-method for Enterprise Application Integration solutions. Utrecht University.
- van Rooijen, M., Goedvolk, R. & Houwert, T., 2013. A vision for the Dutch health care system in 2040 -Towards a sustainable, high-quality health care system. A report from the World Economic Forum, prepared in collaboration with McKinsey & Company., Amsterdam: World Economic Forum.
- VDI, 2., 1999. Praxisorientierte Logistikkennzahlen für kleine und mittelständische Unternehmen. Verein Deutscher Ingenieure.
- Venable, J. R., 2007. Relevance vs. Rigour or Relevance and Rigour? Contingence and Invariance in Standards for IS Research. *Wirtschaftsinformatik*, Volume 49, pp. 403-409.
- V-Modell, 2006. V-Modell XT. Version 1.3. ftp://ftp.heise.de/pub/ix/ix\_listings/projektmanagement/vmodell/V-Modell-XT-Gesamt-Deutsch-V1.3.pdf
- Volz, B. W., 2011. Werkzeugunterstützung für methodenneutrale Metamodellierung. Dissertation. Universität Bayreuth.
- vom Brocke, J., 2003. Referenzmodellierung Gestaltung und Verteilung von Konstruktionsprozessen. In: J. Becker, et al. eds. Advances in Information Systems and Management Science. Band 4. Berlin: Logos.
- vom Brocke, J. & Fettke, P., 2018. Referenzmodellierung. In: *Enzyklopädie der Wirtschaftsinformatik.* http://www.enzyklopaedie-der-wirtschaftsinformatik.de/lexikon/datenwissen/Informationsmanagement/referenzmodellierung
- von Trotha, K., 1995. Informationsverarbeitung bei den Universitätsklinika Baden-Württembergs -Informationsverarbeitung in den Universitätsklinika Baden-Württembergs. In: W. Buchholz & R. Haux, eds. *Informationsverarbeitung in den Universitätsklinika Baden-Württembergs*. Heidelberg: Symposium September 1995, pp. 11-19.
- VUD Verband der Universitätsklinika Deutschlands, 2014. Medizinischer Fortschritt braucht leistungsstarke IT-Lösungen. Road-Map des VUD für die Weiterentwicklung der IT-Infrastruktur. Positionspapier, Berlin: Verband der Universitätsklinika Deutschlands e. V.
- Wahler, K., 2009. A Framework for Integrated Process and Object Life Cycle Modeling. Thesis, University of Zurich: Faculty of Economics, Business Administration and Information Technology.
- Walser, K., 2012. Möglichkeiten und Grenzen des Einsatzes von IT Governance und IT Service Management im Krankenhaus. University of Applied Sciences Bern, Competence Center Public Management & E-Government.
- Walser, K., Huber, E. & Meister, A., 2013. Planning, budgeting and performance management at Swiss hospitals - Are Swiss hospitals at a crossroads - Will these medical specialist organisations in the future develop into institutions with a business orientation?. *GMS Medizinische Informatik, Biometrie und Epidemiologie*, pp. http://www.egms.de/static/de/journals/mibe/2013-9/mibe000142.shtml.
- Walther, M., 2005. Auf der Suche nach operativer Exzellenz im Krankenhaus Logistik als Rationalisierungsinstrument und strategischer Wettbewerbsfaktor in einem dynamischen Marktumfeld. Dissertation, Erlangen-Nürnberg: Friedrich-Alexander-Universität.
- Walther, S. & Becker, K., 2009. Betrieb von IT-Systemen im Gesundheitswesen. In: C. Johner & P. Haas, eds. *Praxishandbuch IT im Gesundheitswesen. Erfolgreich einführen, entwickeln, anwenden und betreiben.* München: Hanser.

- Wand, Y., Monarchi, D. E., Parsons, J. & Woo, C. C., 1995. Theoretical foundations for conceptual modelling in information systems development. *Decision Support Systems*, Volume 15, pp. 285-304.
- Waring, T. & Wainwright, D., 2002. Enhancing clinical and management discourse in ICT implementation. *Journal of Management in Medicine*, Volume 16, pp. 133-149.
- Wasem, J., 2017. Wichtige Umfeldbedingungen. In: E. A. Debatin, B. Schulte & A. Tecklenburg, eds. Krankenhausmanagement – Strategien, Konzepte, Methoden. 3. vollständig aktualisierte und erweiterte Auflage. Berlin: Medizinisch Wissenschaftliche Verlagsgesellschaft, pp. 9-12.
- Wei, N., 2015. Research on an Information Application Integration Platform Based on SOA and Web Service. *International Journal of Multimedia and Ubiquitous Engineering*, Volume 10, pp. 165-174.
- Welle, R., 2015. KIS: Kompetenz, Kompromiss oder Krise?. clinicum, Volume 1, pp. 78-79.
- WGKT-Empfehlung, 2009. Betriebswirtschaftliche Kennzahlen von Krankenhäusern.
- Wheeler, D. & Sillanpää, M., 1998. Including the Stakeholders: The Business Case. *Long Range Planning,* Volume 31, pp. 201-210.
- WHO World Health Organisation, n.d.. Hospitals. .
- WHO, 2006. Constitution of the World Health Organization. Basic Documents. Forty-fifth edition. http://www.who.int/hospitals/en/
- Wibbeling, S. & Hintze, M., 2018. Das Krankenhaus der Zukunft heute, morgen, übermorgen. Teil 1. *Krankenhaus-IT*, Volume 01/2018, pp. 20-21.
- Widmer, T., 2006. Qualität der Evaluation Wenn Wissenschaft zur praktischen Kunst wird. In: R. Stockmann, ed. Evaluationsforschung - Grundlagen und ausgewählte Forschungsfelder. 3. Auflage. Münster et al.: Waxmann, pp. 85-112.
- Wieringa, R. J., 2014. Design Science Methodology for Information Systems and Software Engineering. Berlin Heidelberg: Springer.
- Wieringa, R. & Morah, A., 2012. Technical Action Research as a Validation Method in Information Systems Design Science. In: K. Peffers, M. Rothenberger & B. Kuechler, eds. *DESRIST*. Berlin Heidelberg: Springer, pp. 220-238.
- Wilde, T. & Hess, T., 2006. Methodenspektrum der Wirtschaftsinformatik: Überblick und Portfoliobildung.
- Wilde, T. & Hess, T., 2007. Forschungsmethoden der Wirtschaftsinformatik Eine empirische Untersuchung. Wirtschaftsinformatik, Volume 49, pp. 280-287.
- Wilson, J., 2014. Essentials of Business Research A Guide to Doing Your Research Project. London et al.: Sage.
- Winter, A., Ammenwerth, E., Brigl, B. & Haux, R., 2006. Grundlagen von Informations- und Kommunikationstechnologien im Krankenhaus. In: B. Herbig & A. Büssing, eds. Informations- und Kommunikationstechnologien im Krankenhaus - Grundlage, Umsetzung, Chancen und Risiken. Stuttgart & New York: Schattauer.
- Winter, A., Ammenwerth, E., Brigl, B. & Reinhold, H., 2005. Krankenhausinformationssysteme. In: T. M. Lehmann, ed. Handbuch der Medizinischen Informatik. 2. vollständig neu bearbeitete Auflage. München, Wien: Carl Hanser, pp. 549-623.
- Winter, A. et al., n.d.. Referenzmodelle für die Unterstützung des Managements von Krankenhausinformationssystemen - Reference Models to support the Management of Hospital Information Systems.
- Winter, R., 2006. Ein Modell zur Visualisierung der Anwendungslandschaft als Grundlage der Informationssystem-Architekturplanung In: Integrationsmanagement - Planung, Bewertung und Steuerung von Applikationslandschaften. Berlin, Heidelberg: Springer.
- Winter, R., 2007. Relevance and Rigour What are Acceptable Standards and How are they influenced?. *Wirtschaftsinformatik,* Volume 49, pp. 403-409.

- Winter, R., 2008. Design science research in Europe. *European Journal of Information Systems*, Volume 17, pp. 470-475.
- Winter, R., 2013. Analytische Informationssysteme aus Managementsicht: Unternehmensweite Informationslogistik und analytische Prozessunterstützung. In: P. Chamoni & P. Gluchowski, eds. Analytische Informationssysteme - Business Intelligence-Technologien und -Anwendungen. Vierte, vollständig überarbeitete Auflage. Heidelberg et al.: Springer.
- Winter, R. & Aier, S., n.d.. Informationssystem-Architektur. In: *Enzyklopädie der Wirtschaftsinformatik.* http://www.enzyklopaedie-der-wirtschaftsinformatik.de/wi-enzyklopaedie/lexikon/datenwissen/Informationsmanagement/Information-/Informationssystem-Architektur/index.html/?searchterm=informationssystem-architektur
- Winter, R. & Schelp, J., 2006. Reference Modeling and Method Construction A Design Science Perspective - Proceedings. pp. 1561-1562.
- Wirtschaftslexikon24.com, 2018a. Entscheidungsmodell, http://www.wirtschaftslexikon24.com/d/entscheidungsmodell/entscheidungsmodell.htm
- Wirtschaftslexikon24.com, 2018b. *Erklärungsmodell,* http://www.wirtschaftslexikon24.com/d/erkl%C3%A4rungsmodell/erkl%C3%A4rungsmodell.htm
- Wottawa, H. & Thierau, H., 2003. Lehrbuch Evaluation. 3., korrigierte Auflage. Bern et al.: Hans Huber.
- Wroblewski, A. & Leitner, A., 2009. Between Scientific Standars and Claims to Efficiency: Expert Interviews in Programme Evaluation. In: A. Bogner, B. Littig & W. Menz, eds. *Interviewing Experts*. Houndmills et al.: palgrave macmillan, pp. 235-251.
- Wübbenhorst, K., n.d.. Validität. In: *Gabler Wirtschaftslexikon*, ed. http://wirtschaftslexikon.gabler.de/Definition/validitaet.html
- Wurth, A. P., 2018. Krankenhaus 4.0 sind wir schon bereit?. Krankenhaus-IT, Volume 01/2018, pp. 75-76.
- Yardly, L., 2015. Demonstrating Validity in Qualitative Psychology. In: J. A. Smith, ed. *Qualitative Psychology A practical guide to research methods.* 3rd Edition. Los Angeles et al.: Sage.
- Zachmann, J. A., 1987. A framework for information systems architecture. *IBM Systems Journal*, Volume 26, pp. 276-292.
- Zapp, W., 2010. Kennzahlen im Krankenhaus Band 2. In: W. Zapp & M. Haubrock, eds. *Controlling und Management in Gesundheitseinrichtungen*. Lohmar: Josef Eul.
- Zeibig, S., 2011. Branchenprozessmodell Telekommunikation. Eintwicklung eines industriespezifischen Referenzmodells zur Unterstützung der Entgeltermittlung regulierter Produkte. Baden-Baden: Nomos.
- Zelewski, S., 2009. Wirtschaftsinformatik und Wissenschaftstheorie Zwischen Konformität und organisiertem Wildwuchs. In: J. Becker, H. Krcmar, Niehaves & B., eds. *Wissenschaftstheorie und gestaltungsorientierte Wirtschaftsinformatik.* Dordrecht et al.: Springer, pp. 225-243.
- Zikmund, W. G., Babin, B. J., Carr, J. C. & Griffin, M., 2013. *Business Research Methods*. Australia et al.: South-Western Cengage Learning.

## Appendix 1 – Translation of Questionnaire Applied in The First Iteration of the "Theorising" Phase – Visible Part for Participants

Please note: As the survey was conducted in the German-speaking part of Switzerland, the original survey questionnaire was applied in German (for the discussion of translation issues cf. section 3.4).

#### Introduction for online survey questionnaire

This survey intends to get clarification on how to develop an ideal display of interrelations and characteristics of nonmedical support services in hospitals in terms of software applications as a basis for a more transparent software architecture management in the hospital industry.

The survey is voluntary, anonymous with no possibility to track your information and you can stop your participation at any time.

Shoud you have any questions, you can contact me at any time. Nicole Gerber

MSc in Business Administration / MAS in Wirtschaftsinformatik Wissenschaftliche Mitarbeiterin / Projektleiterin Tel. Zentrale: +41 58 934 50 00 Tel. direkt: +41 58 934 53 91 n.gerber@2014.ljmu.ac.uk

To start the questionnaire, please click [here: Button]

---

#### Questionnaire of online survey

Have you conducted application integrations measures during the past 5 years or have planned to do so in the area of: 1. Logistics

□ Procurement yes/no/no information, not known

- □ Warehousing yes/no/no information, not known
- □ Transport & Provision yes/no/no information, not known
- Disposal & Recycling yes/no/no information, not known

2. Infrastructure

- □ Maintenance yes/no/no information, not known
- □ Space Management yes/no/no information, not known
- □ Energy yes/no/no information, not known

3. Facility Services

- □ Safety & Security yes/no/no information, not known
- □ Cleaning yes/no/no information, not known
- □ Sterilization yes/no/no information, not known

4. Hospitality

- □ Catering yes/no/no information, not known
- □ Textiles yes/no/no information, not known
- □ Operation of accommodation & Operation of properties yes/no/no information, not known
- □ Hotel Services Diverse yes/no/no information, not known

Concerning applications in the area of xy [to be generated automatically for all indications with yes above]:

## Which integration mechanisms of the application integration was conducted or is planned in the area of xy? EAI

□ File Transfer [Explanation if necessary as pop-up: One application writes a file that another later reads. The applications need to agree on the filename and location, the format of the file, the timing of when it will be written and read, and who will delete the file.]

□ Shared Database [Explanation if necessary as pop-up: Multiple applications share the same database schema, located in a single physical database. Because there is no duplicate data storage, no data has to be transferred from one application to the other]

□ Remote Procedure [Explanation if necessary as pop-up: One application exposes some of its functionality so that it can be accessed remotely by other applications as a remote procedure. The communication occurs real-time and synchronously.]

□ Messaging [Explanation if necessary as pop-up: One applications publishes a message to a common message channel. Other applications can read the message from the channel at a later time. The applications must agree on a channel as well as the format of the message. The communication is asynchronous.]

🗆 soa

Web Services

□ Other integration mechanisms, namely:

□ No information / not know

Remarks:

#### On which integration layer was the application integration in the area of xy conducted or is planned?

□ Connectivity - [Explanation if necessary as pop-up: The connectivity-layer plays a role in interfacing with source systems in order to retrieve the data.]

□ Transportation - [Explanation if necessary as pop-up: After the data has been retrieved, the transportation-layer takes care in transferring the data to the centralized integration infrastructure.]

□ Translation - [Explanation if necessary as pop-up: The translation-layer then translates the data to the format of the target application.]

□ Process Automation – [Explanation if necessary as pop-up: The process-automation layer supports routing to the target systems and executes events.]

□ Other integration layer, namely:

□ No information / not known

Remarks:

#### Which form of solution was applied or is planned?

Integrated product
 Toolkit application
 Other form of solution, namely
 No information / not known
 Remarks:

#### Which degree of integration (coupling) was chosen or is planned?

tight coupling
 loose coupling
 No information / not known
 Remarks:

#### Which target applications was chosen or is planned?

Standard application/purchased software
 Customer specific application/in-house development
 No information / not known
 Remarks:

Thank you very much for your participation!

## Appendix 2 – Translation of Questionnaire Applied in the First Iteration of the "Theorising" Phase – All Programmed Selection Options

Please note: As the survey was conducted in the German-speaking part of Switzerland, the original survey questionnaire was applied in German (for the discussion of translation issues cf. section 3.4).

# Application integration in hospitals 1. Select the areas where you have performed or planned application integration actions in the recent 5 years \* □ Procurement (Logistics)

Storage Management (Logistics) Transport & Fleet Management (Logistics) **Disposal & Recycling (Logistics)** Maintenance (Infrastructure) Space management (Infrastructure) Energy (Infrastructure) Safety & Security (Facility Services) Cleaning (Facility Services) Sterilization (Facility Services) Catering (Hotel Services) Textiles (Hotel Services) Operation of accommodation & Operation of properties (Hotel Services) Hotel Services Div. (Hotel Services)

2. Which Enterprise Application Integration Mechanism (EAI) was performed respectively planned for the procurement field? \*

File Transfer Shared Database Remote Procedure Messaging SOA Web Services No information/unbeknownst Other integration mechanism, namely:

3. Which Enterprise Application Integration Mechanism (EAI) was performed respectively planned for the storage management field? \*

File Transfer	
Shared Database	
Remote Procedure	
Messaging	
SOA	
Web Services	
No information/unbeknownst	
Other integration mechanism, namely:	

4. Which Enterprise Application Integration Mechanism (EAI) was performed respectively planned for the transport & fleet management field? \* File Transfer Shared Database Remote Procedure Messaging SOA Web Services No information/unbeknownst Other integration mechanism, namely:

5. Which Enterprise Application Integration Mechanism (EAI) was performed respectively planned for the disposal & recycling field? \*

File Transfer Shared Database Remote Procedure Messaging SOA Web Services No information/unbeknownst Other integration mechanism, namely:

6. Which Enterprise Application Integration Mechanism (EAI) was performed respectively planned for the maintenance field? \*

File Transfer Shared Database Remote Procedure Messaging SOA Web Services No information/unbeknownst Other integration mechanism, namely:

7. Which Enterprise Application Integration Mechanism (EAI) was performed respectively planned for the space management field? \*

File Transfer Shared Database Remote Procedure Messaging SOA Web Services No information/unbeknownst Other integration mechanism, namely:

8. Which Enterprise Application Integration Mechanism (EAI) was performed respectively planned for the energy field? \*

File Transfer Shared Database Remote Procedure Messaging SOA Web Services No information/unbeknownst Other integration mechanism, namely:

#### 9. Which Enterprise Application Integration Mechanism (EAI) was performed respectively planned for the safety & security field? \*

File Transfer Shared Database Remote Procedure Messaging SOA Web Services No information/unbeknownst Other integration mechanism, namely:

10. Which Enterprise Application Integration Mechanism (EAI) was performed respectively planned for the cleaning field? \*

File Transfer Shared Database Remote Procedure Messaging SOA Web Services No information/unbeknownst Other integration mechanism, namely:

11. Which Enterprise Application Integration Mechanism (EAI) was performed respectively planned for the sterilization field? \*

File Transfer Shared Database Remote Procedure Messaging SOA Web Services No information/unbeknownst Other integration mechanism, namely:

12. Which Enterprise Application Integration Mechanism (EAI) was performed respectively planned for the catering field? \*

File Transfer Shared Database Remote Procedure Messaging SOA Web Services No information/unbeknownst Other integration mechanism, namely:

13. Which Enterprise Application Integration Mechanism (EAI) was performed respectively planned for the textiles field? \*

File Transfer Shared Database Remote Procedure Messaging SOA Web Services No information/unbeknownst Other integration mechanism, namely:

14. Which Enterprise Application Integration Mechanism (EAI) was performed respectively planned for the operation of accommodation & operation of properties field? \*

File Transfer Shared Database Remote Procedure Messaging SOA Web Services No information/unbeknownst Other integration mechanism, namely:

15. Which Enterprise Application Integration Mechanism (EAI) was performed respectively planned for the hotel services div. field? \*

File Transfer Shared Database **Remote Procedure** Messaging SOA Web Services No information/unbeknownst Other integration mechanism, namely: Which was the Integration Layer where the application integration / EAI for the field of procurement 16. had taken place respectively is planned? \* Connectivity Transportation Translation **Process Automation** No information/unbeknownst Other Integration layer, namely: Which was the Integration Layer where the application integration / EAI for the field of storage 17. management had taken place respectively is planned? \* Connectivity Transportation Translation **Process Automation** No information/unbeknownst П Other Integration layer, namely:

18. Which was the Integration Layer where the application integration / EAI for the field of transport & fleet management had taken place respectively is planned? \*

- □ Connectivity
- □ Transportation
- □ Translation

- □ Process Automation
  - No information/unbeknownst

#### □ Other Integration layer, namely:

19.	Which was the Integration Layer where the application integration / EAI for the field of disposal &
	recycling had taken place respectively is planned? *
	Connectivity Transportation Translation Process Automation No information/unbeknownst Other Integration layer, namely:
20.	Which was the Integration Layer where the application integration / EAI for the field of maintenance had taken place respectively is planned? *
	Connectivity Transportation Translation Process Automation No information/unbeknownst Other Integration layer, namely:
21.	Which was the Integration Layer where the application integration / EAI for the field of space management had taken place respectively is planned? *
	Connectivity Transportation Translation Process Automation No information/unbeknownst Other Integration layer, namely:
22.	Which was the Integration Layer where the application integration / EAI for the field of energy had taken place respectively is planned? *
	Connectivity Transportation Translation Process Automation No information/unbeknownst Other Integration layer, namely:
23.	Which was the Integration Layer where the application integration / EAI for the field of safety & security had taken place respectively is planned? *
	Connectivity Transportation Translation Process Automation No information/unbeknownst Other Integration layer, namely:
24.	Which was the Integration Layer where the application integration / EAI for the field of cleaning had taken place respectively is planned? *

	Connectivity Transportation Translation
	Process Automation No information/unbeknownst Other Integration layer, namely:
25	Which was the Integration Layer where the application integration / EAI for the field of sterilization had taken place respectively is planned? *
	Connectivity Transportation Translation Process Automation No information/unbeknownst Other Integration layer, namely:
26	Which was the Integration Layer where the application integration / EAI for the field of catering had taken place respectively is planned? *
	Connectivity Transportation Translation Process Automation No information/unbeknownst Other Integration layer, namely:
27	Which was the Integration Layer where the application integration / EAI for the field of textiles had taken place respectively is planned? *
	Connectivity Transportation Translation Process Automation No information/unbeknownst Other Integration layer, namely:
28	Which was the Integration Layer where the application integration / EAI for the field of operation of accommodation & operation of properties had taken place respectively is planned? *
	Connectivity Transportation Translation Process Automation No information/unbeknownst Other Integration layer, namely:
29	Which was the Integration Layer where the application integration / EAI for the field of hotel services div. had taken place respectively is planned? *
	Connectivity Transportation Translation

- □ Process Automation
- □ No information/unbeknownst

□ Other Integration layer, namely:

30.	Which form of solution was thereby selected respectively planned for the field of procurement? *
	Integrated product Toolkit application No information/unbeknownst Other form of solution, namely:
31.	Which form of solution was thereby selected respectively planned for the field of storage management? *
	Integrated product Toolkit application No information/unbeknownst Other form of solution, namely:
32.	Which form of solution was thereby selected respectively planned for the field of transport & fleet management? *
	Integrated product Toolkit application No information/unbeknownst Other form of solution, namely:
33.	Which form of solution was thereby selected respectively planned for the field of disposal & recycling? *
	Integrated product Toolkit application No information/unbeknownst Other form of solution, namely:
34.	Which form of solution was thereby selected respectively planned for the field of maintenance? *
	Integrated product Toolkit application No information/unbeknownst Other form of solution, namely:
35.	Which form of solution was thereby selected respectively planned for the field of space management? *
	Integrated product Toolkit application No information/unbeknownst Other form of solution, namely:
36.	Which form of solution was thereby selected respectively planned for the field of energy? *
	Integrated product Toolkit application No information/unbeknownst Other form of solution, namely:

37.	Which form of solution was thereby selected respectively planned for the field of safety & security?
	Integrated product Toolkit application No information/unbeknownst Other form of solution, namely:
38.	Which form of solution was thereby selected respectively planned for the field of cleaning? *
	Integrated product Toolkit application No information/unbeknownst Other form of solution, namely:
39.	Which form of solution was thereby selected respectively planned for the field of sterilization? *
	Integrated product Toolkit application No information/unbeknownst Other form of solution, namely:
40.	Which form of solution was thereby selected respectively planned for the field of catering? *
	Integrated product Toolkit application No information/unbeknownst Other form of solution, namely:
41.	Which form of solution was thereby selected respectively planned for the field of textiles? *
42.	Integrated product Toolkit application No information/unbeknownst Other form of solution, namely: Which form of solution was thereby selected respectively planned for the field of operation of
	accommodation & operation of properties? *
	Integrated product Toolkit application No information/unbeknownst Other form of solution, namely:
43.	Which form of solution was thereby selected respectively planned for the field of hotel services div.? *
44.	Integrated product Toolkit application No information/unbeknownst Other form of solution, namely: Which degree of integration (coupling) has been chosen or planned for the field of procurement?
44.	

- □ Tight coupling
- □ Loose coupling
- □ No information/unbeknownst
- □ Comments:

4	5.	Which c	degree	of	integration	(coupling)	has	been	chosen	or	planned	for	the	field	of	storage
		manage	ment?	*												

- □ Tight coupling
- □ Loose coupling
- □ No information/unbeknownst
- □ Comments:
  - 46. Which degree of integration (coupling) has been chosen or planned for the field of transport & fleet management? \*
- □ Tight coupling
- □ Loose coupling
- □ No information/unbeknownst
- □ Comments:

## 47. Which degree of integration (coupling) has been chosen or planned for the field of disposal & recycling? \*

- □ Tight coupling
- □ Loose coupling
- □ No information/unbeknownst
- □ Comments:
  - 48. Which degree of integration (coupling) has been chosen or planned for the field of maintenance?
     \*
- □ Tight coupling
- □ Loose coupling
- □ No information/unbeknownst
- □ Comments:
  - 49. Which degree of integration (coupling) has been chosen or planned for the field of space management? \*
- □ Tight coupling
- □ Loose coupling
- □ No information/unbeknownst
- □ Comments:

50. Which degree of integration (coupling) has been chosen or planned for the field of energy? \*

- □ Tight coupling
- □ Loose coupling
- □ No information/unbeknownst
- □ Comments:

51.	Which degree of integration (coupling) has been chosen or planned for the field of safety & security? *
	Tight coupling Loose coupling No information/unbeknownst Comments:
52.	Which degree of integration (coupling) has been chosen or planned for the field of cleaning? *
	Tight coupling Loose coupling No information/unbeknownst Comments:
53.	Which degree of integration (coupling) has been chosen or planned for the field of sterilization? *
	Tight coupling Loose coupling No information/unbeknownst Comments:
54.	Which degree of integration (coupling) has been chosen or planned for the field of catering? *
	Tight coupling Loose coupling No information/unbeknownst Comments:
55.	Which degree of integration (coupling) has been chosen or planned for the field of textiles? *
	Tight coupling Loose coupling No information/unbeknownst Comments:
56.	Which degree of integration (coupling) has been chosen or planned for the field of accommodation & operation of properties? *
	Tight coupling Loose coupling No information/unbeknownst Comments:
57.	Which degree of integration (coupling) has been chosen or planned for the field of hotel services div.? *
	Tight coupling Loose coupling No information/unbeknownst Comments:
58.	Which target applications have been chosen or planned for the field of procurement? *


□ Standard application/Purchased software

	Customer specific application/In-house development No information/unbeknownst Comments:	
59.	Which target applications have been chosen or plann	ed for the field of storage management? *
	Standard application/Purchased software Customer specific application/In-house development No information/unbeknownst Comments:	
60.	Which target applications have been chosen or p management? *	planned for the field of transport & fleet
	Standard application/Purchased software Customer specific application/In-house development No information/unbeknownst Comments:	
61.	Which target applications have been chosen or plann	ed for the field of disposal & recycling? *
	Standard application/Purchased software Customer specific application/In-house development No information/unbeknownst Comments:	
62.	Which target applications have been chosen or plann	ed for the field of maintenance? *
	Standard application/Purchased software Customer specific application/In-house development No information/unbeknownst Comments:	
63.	Which target applications have been chosen or plann	ed for the field of space management? *
	Standard application/Purchased software Customer specific application/In-house development No information/unbeknownst Comments:	
64.	Which target applications have been chosen or plann	ed for the field of energy? *
	Standard application/Purchased software Customer specific application/In-house development No information/unbeknownst Comments:	
65.	Which target applications have been chosen or plann	ed for the field of safety & security? *
	Standard application/Purchased software Customer specific application/In-house development No information/unbeknownst Comments:	

66.	Which target applications have been chosen or plann	ed for the field of cleaning? *
	Standard application/Purchased software Customer specific application/In-house development No information/unbeknownst Comments:	
67.	Which target applications have been chosen or plann	ed for the field of sterilization? *
	Standard application/Purchased software Customer specific application/In-house development No information/unbeknownst Comments:	
68.	Which target applications have been chosen or plann	ed for the field of catering? *
	Standard application/Purchased software Customer specific application/In-house development No information/unbeknownst Comments:	
69.	Which target applications have been chosen or plann	ed for the field of textiles? *
	Standard application/Purchased software Customer specific application/In-house development No information/unbeknownst Comments:	
70.	Which target applications have been chosen or p operation of properties? *	lanned for the field of accommodation &
	Standard application/Purchased software Customer specific application/In-house development No information/unbeknownst Comments:	
71.	Which target applications have been chosen or plann	ed for the field of hotels services div.? *
	Standard application/Purchased software Customer specific application/In-house development No information/unbeknownst Comments:	

## Appendix 3 – Example of Quantitative Results of Question 1 out of 71 in Survey Questionnaire in the "Theorising" Phase

Please note: As the survey was conducted in German, the results are only available in German – however, the documentation of the results presented in subsection 4.1.1.7 were translated (for the discussion of translation issues cf. section 3.4).



19.70

hung 4.44

6.52

Sie die Bereiche, bei denen Sie innerhalb der Uahre Applikationsintegrationsmassnahmen

uhrt haben oder planen, dies zu tun.

1. Wählen Sie die Bereiche, bei denen Sie innerhalb der letzten 5 Jahre Applikationsintegrationsmassnahmen durchgeführt haben oder planen, dies zu tun.

## Appendix 4 – Translation of Interview Guideline in the Second Iteration of the "Theorising" Phase

Please note: As the interviews were conducted in the German-speaking part of Switzerland, the original guideline was therefore applied in German (for the discussion of translation issues cf. section 3.4).

#### **Questionnaire / Interview Guideline**

Thank you very much for your time and your willingness to participate.

To start with: the title of my Research Study is "Development of a reference model with the interrelations and specific characteristics of non-medical support services (FM) in hospitals including the corresponding impact on the software architecture". So the goal of this interview is to receive expert knowledge about how a reference model with the focus on interrelations of non-medical support services in hospitals has to be developed, including the impacts on the software architecture.

#### You have received all the administrative information by e-mail. Do you have any question concerning this?

The interview will include questions including the aspects of the PESTEL analysis (Political, Economic, Social, Technological, Ecological, Legal aspects). But to start with:

Could you please quickly describe the IT organisation in your hospital so I can get a general understanding?

How high would you assess the degree of integration of your IT infrastructure in your hospital and what are your reasons for this assessment?

How high would you assess the IT maturity in your hospital ans what are your reasons for this assessment?

As previous projects have shown, the applications of non-medical support services are currently often not well aligned on the software architecture and therefore, Managers of FM in Healthcare (comprising Logistics, Infrastructure, Safety & Security and Hospitality, see appendix [-> http://pd.zhaw.ch/publikation/upload/210956.pdf] often don't receive the necessary data and key performance indicators to effectively control their areas. My thesis has the goal to change this. In your expert opinion: what would be possible solutions in order to align the non-medical support service applications better and to provide FM in HC Managers with regular KPIs?

#### [This will further down be referred to as "your suggested solution"]

General question about <u>Technology</u>: Which technical or technological aspects have to be taken into consideration in order to implement your suggested solution?

Is there any technical/technological internal or external pressure concerning this solution?

What would be the technical/technological advantages/chances for this solution?

What would be the technical/technological disadvantages/risks for this solution

Specific question about Technology: Schwinn (2005) developed a procedure model for application integration in general. Here you can see the different steps with their outputs of his developed model:

I Design	of integration on application level
I.1.1	Action: Business process + parameters
	Output: Business process and KPI parameter list
I.1.2	Action: Analyze application support
	Output: Application domain directory process/application domain matrix
I.1.3	Action: Identify applications
	Output: Application directory (name, domain, responsibility, financing, classification [confidential],)
1.1.4	Action: Describe applications and information flows
	Output: Application description and information flows between applications
I.2.1	Action: Investigate requirements and characteristic of application relationships
	000

**Output: Application relationship directory** 

1.2.2	Action: Assign application relationship patterns Output: Application relationship pattern ("Morphology")
1.2.3	Action: Observe applications context Output: Application context diagram
II Design of	integration of the software components and data structure level
II.1.1	Action: Assess technical requirements
	Output: Technical requirements and parameters
II 1.2	Action: Assign implementation patterns
	Output: Implementation patterns
II.2.1	Action: Identify implementation components
	Output: Directory of implementation components (What has to be added so that it's applicable?)
II.2.2.	Action: Specify solution
	Output: Implementing diagram

[Schwinn, A. (2005). Entwicklung einer Methode zur Gestaltung von Integrationsarchitekturen für Informationssysteme. Dissertation Nr. 3144. Universität St. Gallen.]

Would this procedure, according to your opinion, also be applicable in your hospital? If not: Why not? If yes: would it have to be specifically amended? How?

Specific question about Stakeholders as a <u>Social</u> aspect According to your knowledge, who has to be involved in order to be able to apply your suggested solution?

IT staff? Software providers? FM staff? Administration / Legal Department? Board? Other internal committees? Medical staff? Care staff? R&D staff? Patients and their dependants? Clinics? Other hospitals? Insurers? Politicians or official health departments? Any others?

General question about Social aspects: Are there further social aspects apart from stakeholders to be considered in terms of you suggested solution?

If yes: is there internal or external pressure about this social aspect in reference to your suggested solution?

What are the advantages/chances about this social aspect in reference to your suggested solution?

What are the disadvantages/risks about this social aspect in reference to your suggested solution?

Specific question about an <u>Economic</u> aspect: Cost pressure Does cost pressure have to be taken into consideration in order to implement your suggested solution?

Is there any internal or external pressure concerning cost pressure in context with your suggested solution?

What would be advantages/chances concerning cost pressure for your suggested solution?

What would be the disadvantages/risks about cost pressure for your suggested solution

General question about Economy

Is there other economic aspects that have to be taken into consideration in order to implement your suggested solution?

Is there any economic internal or external pressure concerning your suggested solution?

What would be the economic advantages/chances for your suggested solution?

What would be the economic disadvantages/risks for your suggested solution

General question about Political aspects:

Is there political aspects that have to be taken into consideration in order to implement your suggested solution?

Is there political internal or external pressure concerning your suggested solution?

What would be the political advantages/chances for your suggested solution?

What would be the political disadvantages/risks for your suggested solution

Specific question on <u>Legal</u> aspects: Data protection / Data governance: Is there data protection/data governance aspects that have to be taken into consideration in order to implement your suggested solution?

Is there data protection/data governance internal or external pressure concerning your suggested solution?

What would be the data protection/data governance advantages/chances for your suggested solution?

What would be the data protection/data governance disadvantages/risks for your suggested solution

General question on <u>Legal</u> aspects Is there other legal aspects that have to be taken into consideration in order to implement your suggested solution?

Is there other legal internal or external pressure concerning your suggested solution?

What would be the legal advantages/chances for your suggested solution?

What would be the legal disadvantages/risks for your suggested solution

General question on Ecological aspects

Is there other ecological aspects that have to be taken into consideration in order to implement your suggested solution?

Is there other ecological internal or external pressure concerning your suggested solution?

What would be the ecological advantages/chances for your suggested solution?

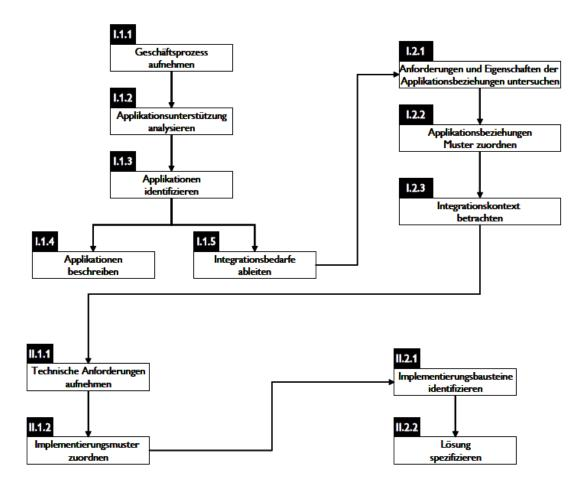
What would be the ecological disadvantages/risks for your suggested solution

#### **Others**

Is there any other aspect that has to be taken into consideration about your suggested solution?

Thank you very much for your time and your expertise!

Appendix 5 – Integrated Procedure Model of the Method for the Project-Specific Design of the Application and Software Component and Data Structure Layer by Schwinn (2005, p. 152)



### Abbildung 50: Integriertes Vorgehensmodell der Methode zur projektspezifischen Gestaltung der Applikations- und Softwarekomponenten- und Datenstrukturebene

(Source: Schwinn, A. (2005). Entwicklung einer Methode zur Gestaltung von Integrationsarchitekturen für Informationssysteme. Dissertation Nr. 3144. Universität St. Gallen. p. 152)

## Appendix 6 – Extract of Example of Anonymized Interview Transcript of Interview in the Second Iteration of the "Theorising" Phase

Please note: As the interviews were conducted with German-speaking experts, the interviews were held and recorded in German; for documentation reasons within this thesis, the transcripts were translated into English (for the discussion of translation issues cf. section 3.4).

[...]

NG: As previous projects have shown, the applications of non-medical support services are currently often not well aligned on the software architecture and therefore, Managers of FM in Healthcare (comprising Logistics, Infrastructure, Safety & Security and Hospitality, see 1 page printed out separately) often don't receive the necessary data and key performance indicators to effectively control their areas. My thesis has the goal to change this. In your expert opinion: what would be possible solutions in order to align the non-medical support service applications better and to provide FM in HC Managers with regular KPIs?

The goal should be to integrate or couple as much as possible (2 - 5 systems should be removed) Reportings exist in several areas

SAP-BW is the central reporting, in the background, everything is put together.

The goal would be to have end-to-end processes in SAP as reports also for FM in HC, overarching (up and downstream!) and independently of architecture based on patient process. The process will become more clear because of more transparency.

For the integration, we have to think about the cost/benefit relationship, also for interim solutions, otherwise applications should be integrated directly. We have to draw a roadmap, prioritize: mandatory stuff has to be done first, the rest has to follow.

We will introduce SAP RE-FX and will actively strive to reduce the FM application landscape. This means that the necessary applications will be enlarged and enforced, not necessary applications will be reduced or integrated in existing software.

#### NG: General question about <u>Technology</u>: Which technical or technological aspects have to be taken into consideration in addition to the already mentioned ones in order to implement your suggested SAP integrated solution?

The interlinking of the systems and their data has to be done and will then have to be made accessible to the management.

#### NG: Is there any technical/technological internal or external pressure concerning this solution? Mobile topics will have to be tackled

NG: What would be the technical/technological advantages/chances for this SAP integrated solution? Increase of efficiency and quality, reduction of cost, professional operations, rational decision making concerning services, work becomes more interesting and more exciting (e. g. mobile solutions), less bureaucracy

#### NG: What would be the technical/technological disadvantages/risks for this SAP integrated solution

Organisational changes are triggered and roles might get superfluous. We have to deal with fears: technical and existential fears. Some professions will be externalized. In addition, more data means more transparency which some people don't really want.

There is a great interdependency amongst each other and therefore things take longer.

## NG: Specific question about Technology: Schwinn (2005) developed a procedure model for application integration in general:

[1 page printed out separately]

## NG: Would this procedure, according to your opinion, also be applicable in your hospital? If not: Why not? If yes: would it have to be specifically amended? How?

For I.1.2 Action: Analyze application support / Output: Application domain directory process/application domain matrix: Application must be applicable otherwise the best tool is no use.

Analysis should have enough time for strategy - architecture - landscape alignment

For II.1.1 Action: Assess technical requirements / Output: Technical requirements and parameters: It's good that the technical requirements come late.

For the model in general: Documentation should be shown from the beginning and beyond step II.2.2 It is important to document even afterwards and to have a central storage/documentation

#### NG: Any other remarks about Technology?

Technically, a lot is possible but the people are not ready yet, are not very affine with technology. This means we have to develop together with the people in small steps. We have to pick them up and show them what will be better in the future but also increase the awareness that the complexity grows even though the surface appears to be simple. In the beginning, we should take small steps so that the people concerned can learn how to use the new technology. We have to create acceptance and to have to steadily implement new things and include all the stakeholders.

#### NG: Specific question about Stakeholders as a Social aspect

## According to your knowledge, who has to be involved in order to be able to apply your suggested SAP integrated solution?

#### NG: Let's start with IT:

CIO: Has to approve strategic options on the highest level and decide together with the board Application/Module Managers: Have to be involved depending on the content Architecture Manager: Have to be involved depending on the content Team leaders, Project managers / Department heads: Have to be involved depending on the content IT Key Users/Super users: Have to be involved depending on the content External IT consultants: Have to be involved depending on the content KIS software providers and provider support: We have to distinguish between software provider and implementation provider. We have to check with them, in what extent applications (also small ones and not only SAP) can be integrated.

Mostly, they come for product presentations, then we validate and maybe go for a reference visit. Depending on the content, we have an invitation process to follow (restrictions!) or even a WTO/GATT tender.

#### NG: What about FM staff?

FM Process managers: For every process, the process manager has to be picked up and we have to invest a lot of time for the transfer. We have to develop the solution as a team

FM subject areas: We have to educate the users and make marketing for the new solution when implementing Subject Quality Manager: Has to be involved for the process guidelines and requirements Process Manager (high level): Has to be involved for accompanying the change management process Project leaders of subject or sub-project: Have to be involved depending on the content

#### NG: And the Administration or Legal department?

They have to be contacted only for process of tender, for checking legal aspects of cloud solutions, for surveillance aspects and for patient data aspects.

#### NG: What about the Board?

Normally specifically the Head of operations department or the Heads of divisions

#### NG: Do you have any other internal committees?

No, not in this context

#### NG: What about medical staff?

Depending on the content accompanying them when there are interfaces with patients -> this is done in a team approach

#### NG: And care staff?

Depending on the content accompanying them when there are interfaces with patients -> this is done in a team approach

#### NG: Do you have R&D involved?

Not in this context

#### NG: And what about patients and their dependents?

Neither

#### NG: Do you have other clinics to consider?

The individuals are "Stakeholders - medical staff". The clinics have to be involved upon the roll-out and on a process level. They have to be accompanied.

Sometimes they have to decide, make the process definition, have to consolidate material. It is very important to involve them early!

[...]

# Appendix 7 – Applied Codes in Qualitative Data Analysis in the Second Iteration of the "Theorising" Phase

Please note: Based on the translated interview transcripts and again for documentation reasons, the analysis and the coding were conducted in English (for the discussion of translation issues cf. section 3.4).

• Dokumente	555
🛯 🗹 Transcript 1	85
Transcript 2	33
Transcript 3	43
🛯 🗏 Transcript 4	29
🛯 🗏 Transcript 5	71
🛯 🗏 Transcript 6	45
Transcript 7	27
Transcript 8	49
Transcript 9	51
Transcript 10	48
Transcript 11	34
• 🗏 Transcript 12	40

9	Liste der Codes	â		6	C	æ	۶	₽≍×
培						C	#	
~	📲 Codesystem							555
	🗙 📲 External							0
	<ul> <li>Pressure/Triggers for IT alignment</li> </ul>							0
	• Pressure/Triggers Technology							1
	Pressure/Triggers Shareholder ex	pecta	ation	s				2
	•							16
	• Pressure/Triggers Law							9
	<ul> <li>Risk/Challenges of IT alignment</li> </ul>							0
	•• Risks/Challenges Law							13
	•• Risk/Challenges Politics							13
	🗙 📲 Internal							0
	✓ ■ Pressure/Triggers for IT alignment							0
	•							11
	• Pressure/Triggers Operations							17
	•	e						3
	•							3
	Pressure/Triggers Construction or	f hos	pitals	5				2
	•							2
	🗙 📲 Measures for IT alignment							0
	• • Measures Stakeholdermanageme	ent						202
	Measures HC IT							88
	Measures Opertations							7
	• Measures Business policies							5
	<ul> <li>Risks/Challenges IT alignment</li> </ul>							0
	•• Risk/Challenges Hospital IT							37
	•• Risk/Challenges Stakeholders							24
	•• Risk/Challenges Business practice	es						15
	•• Risk/Challenges Organisation							8
	•• Risk/Challenges Hospital culture	s)						5
	•• Risk/Challenges Hospital overall							2
	<ul> <li>Benefits of IT alignment</li> </ul>							0
	Benefit Hospital Business							42
	Benefit HC IT							13
	Benefit Ecology							7
	Benefit more transparency							5
	• • Benefit Stakeholders							2
	Benefit increased security							1

Liste der Codes	#
Codesystem	563
External	0
Measures for IT alignment	0
Little proactive involvement of politics	2
Triggers/General conditions for IT alignment	0
Triggers/General conditions Technology	0
loT = more IT	1
Triggers/General conditions Shareholders	2
Triggers/General conditions Health Politics	0
New regulations create pressure	1
Profitability requested	2
More transparency requested	3
Ask for static KPIs	1
Pressure for bundling services/networking	1
Political and not rational decisions	1
Very slow regulations	2
Costs a lot of tax money	1
Cost saving intentions without knowing how	1
Big impact	2
Being on governmental hospital list	1
Triggers/General conditions Law	0
Different application of health law	1
Many regulations for medical technical devices	1
Legal tenders to follow	1
Legal requirements have to be respected	9
Risk/Challenges of IT alignment	0
Risks/Challenges Law	0
Legal changes need quick implementation	1
Big pressure for/restrictions because of data protection	1
Legal changes influence IT implementations	1
Slow down of IT projects	2
Many legal requirements to be coordinated	4
Less freedom	1
Risk/Challenges Politics	0
Too much transparency might increase regulations	1
Unfit regulations about tendering	1
Financial regulations/no market prices	2
More complex tariffs	1
Insecure political decisions	4
Risk measure clear positioning	1
Federalism	0
Makes it difficult	2
Slow down of projects	1
Risk Measure Standardization	1
Political rope pulling	0
Internal	0

Triggers/general conditions for IT alignment	0
Triggers/General conditions HC IT	0
Much room for improvement	1
Architectural view/end-user driven strategy	1
Not all aspects in tools are used (yet)	1
Track & Trace	1
Software providers	0
Providers offer less features/speed than in other industries	2
Long-term relationships	
KIS providers slow and unflexible	1
	1
Secure full availability Maacura Emergency scaparies	1
Measure Emergency scenarios Complexity within hospital context	1
Variety of topics	3
Different profiles	
Triggers/General conditions Competitive Advantage	1
	1
Triggers/General conditions Finances	0
Reduction of overhead	0
Increasing cost awareness	1
Need for process efficiency	2
No idea on how to reduce cost through automatization	1
Cost pressure	6
Financial restrictions/regulations	1
Triggers/General conditions Management	0
Different KPI definitions = no benchmarking possible	2
Missing definition of necessary numbers	1
Missing figures/more controlling	3
Missing basis for reflection/discussion	0
Missing decision basis	2
Triggers/General conditions Hospital culture	1
Growing stability	1
Increasing process thinking	1
Not enough ressource management	1
Subsidiary enterprises for staff retention	1
IT behind industry standards	2
Many different cultures	1
Low IT budgets	3
Backlog in IT investment	1
Missing lifecycle cost considerations	1
Doctors require individual solutions	1
Little IT security awareness/culture (Med/Care)	1
Unclear roles	1
Missing cooperation culture	2
Triggers/General conditions Operations	0
More time for the patients	1
Paperless	1
Process improvement for more patient satisfaction	1

More reports would be requested	1
Mobile applications/solutions requested	4
Triggers/General conditions Construction of hospitals	2
Triggers/General conditions Organisation	0
New professionals with good knowledge help to break traditions	
Faster organisational change	1
Triggers/General conditions Ecology Food waste	0
	1
Simplifying and automatization would be the best eco impcat	1
Energy saving	3
In the building phase	1
Resource Management	0
Big potential	1
Partially considered	1
Ecology no/marginal argument	7
Measures for IT alignment	0
Measures Business policies	0
Internal data should stay internal	1
Clarify requirements	1
Business-oriented not political prices	1
Measures Stakeholders	0
Stakeholdermap defining roles and services	1
Donors	1
Information = Marketing = Fundraising	1
Resistant stakeholders	0
Think openly	1
Time investment	2
Early invovlement	2
Process Manager (high level)	0
Accompanying change management	1
Management	1
Allocators	1
Hospital Directors	2
Safety/Security delegates / data protection officer	4
Hospital staff overall	0
Accept/see new roles as a benefit	0
Understand processes	2
IT	0
IT Management	0
for better understanding/decisions	1
Interaction team	1
Technical IT	0
Infrastructure alignment	1
Middleware Managers	0
Alignment	1
SAP/BI Competence Center	0
Allocation of necessary figures in SAP modules	1
	1

Driving forces	0
Identify and use as Change Agents	1
(End)Users	3
Architecture Managers	2
(BI) strategy and conception overall	1
Involvement dependent on content	1
Consultants	1
Involvement dependent on context	2
Team leaders/project managers/department heads	3
Promoters / Idea pushers	1
Involvement dependent on content	1
Application/Module Managers	4
 for BI cubes and MIS	1
 Involvement dependent on content	2
 IT security	2
 Involvement depending on context	0
 IT commitees (depending on subject)	2
 IT staff overall	2
 General setup and interlinks have to be understood	1
 (Project) Team Meetings	1
 KIS provider (support)	0
 Providers (support) / Implementation partners	6
 For development	1
 Agreements for penalties	1
 Less contact with replaced providers	1
 Close contact	2
 Contact for integration possibilities	1
 Involvement dependant on context	4
 Key/Super users	0
 Involvement depending on content	1
 Contact with users	1
 Support	0
 To understand the complexity	1
 Increasing importance for mobile device handling	1
 Guarantee success of roll-out	1
 Enough resources reserved	
 High involvement	1
 Documentation	1
 Education	2
	2
 Optimal service	2
 Central IT/Network/Client teams	1
 Involvement dependent on project	1
 Guarantee success of roll-out	1
 High involvement	1
Enough resources reserved	1
Contact with site support	1
CIO	4

Approval on top-level	1
Motivation/enthusiasm	1
Official support of project	1
Role concepts	1
Financial needs	2
Alignment of project fit	1
Shareholdercontact	1
FM staff	0
Report receivers	1
Small groups depending on context	1
The closer to the patient the more requirements	1
Involvement depending on context	6
Project leaders	0
Involvement depending on content	1
Subject Quality Manager	0
Process guidelines and requirements	1
Subject area	0
Marketing for new solution	1
Education of the users	1
Process Managers/Owners	1
Solution development in teamwork	1
Interdisciplinary commitees	3
IT commitee	1
Strategic commitee	0
have to be highly remunerated	1
Informal steering commitee	1
Internal customers with IT	0
Overarching topics	1
Requirements/applications	1
Weekly meetings	1
Legal Department	0
External specialist upon request	1
Involvement depending on context	1
Patient data aspects	1
Cloud solution checks	1
Compliance with governmental requirements/tenders	2
Suitability for revision	1
Provider contracts / overarching contracts	5
Board	6
CFO crucial	1
Board reporting	2
KPIs/variable and need have to be clear	4
Head of Divisions	1
Head of Operations	3
Involvement depending on context	2
specifically for expensive projects	1
Medical staff	0

Later involvement	1
MedUseBoard	1
For medical interfaces (HIS, Logistics)	
No direct contact	2
	1
Little contact	1
Contact difficult/roles not clear	1
Simplified official communication paths	1
Special Change Management Measures necessary	1
Involvement depending on context	2
R&D	0
Involvement depending on context	1
Care staff	0
Interlinks with patient applications	1
No direct contact	1
Important for interfaces between patient and technology	1
Specific Change Management Measures necessary	1
Involvement depending on context	4
Patients/Dependants	0
Clinics	1
Early involvement	1
Involvement/accompanying from roll-out	1
Involvement depending on context	4
Other hospitals	0
Situational cooperations	2
Insurances	0
Official requirements	1
Politicians/Official health departments	1
Satisfaction measuring institute	1
Shareholders	0
Reputation	1
Financial optimization	2
Measures Change Management	0
Step by step development toghether with people	1
Small steps to learn new technology	2
Measures Communication	1
Involve all stakeholders	1
Create acceptance	1
Awareness of growing complexity	1
Show the future benefit	1
Common communication culture	1
Common Vocabulary	1
Measures Opertations	0
Reduction of variety	-
Standardized/centralized offer	2
	2
Outsourcing	1
expert knowledge vs. connecting solutions	1
Partially a topic/unclear	1

	4
Measures HC IT	1
Interdisciplinary automatized data capturing	1
More granularity	1
KPI parameter definition/common nomenclatura	2
No shadow IT	1
Create appreciation for IT	1
Decision on application landscape	1
cost-benefit view	1
Suggested Reporting Solutions	0
Common platform for integration	0
common definitions and master data necessary	1
Data Warehouse	2
end-to-end process reports (both ways) based on patient process	1
Adaptation of reportings and cockpit	3
Individual reports (possibly mixed)	3
Necessary KPIs individually by operational level	1
MIS: Cockpit with reports	4
SAP on toplevel	3
Dashboard adaptable	1
BI /BI cube	8
Interlinks on a strategic level need to be clear	1
Creation of a BI standard	1
Applications	0
Reduce number of applications	1
Integrate in ERP	1
Necessary applications enlarged/enforced	1
Evaluation of HIS first	1
Specifically important logistics/dispo/transport	2
Interfaces	1
Creation of an interface standard	1
Direct/close coupled interfaces	2
Reduction of interfaces	2
Documentation	1
Filled in CMDB as a basis for understanding	1
Including Change Management process	1
Including Controlling	1
Including process definition	1
Simple/intuitively to use solutions	5
More social media touch for interdisciplinary understanding	2
Benchmarking with others	2
With few KPIs	1
Suggested process	0
Roadmap for priorisation	3
Interim solutions if necessary	1
1. Align domain architecture	1
Within hospital + all additional entities	
a) what is really necessary	1
aj what is really necessally	1

b) clustering of functionalities /assign to applications	
c) consolidate	
2. Define master date and main repository	
3. Implementation of Data Warehouse	
4. Enlarge to Bl	
Benefit has to be clear	
Subject areas as drivers	
Interlinks	
Cost-benefit relationship	
Integrate/couple as much as possible	
Comparable master data	
Benefits of IT alignment	
Benefit hospital culture	
Being all in the same boat	
Benefit more transparency	
Benefit increased security	
Benefit better information flow	
Benefit HC IT	
IT for more time with patients	
IT for overhead reduction	
IT for paperless	
consolidation/less interlinks/less providerhandling	
More creative solutions	
Better (reflection on) alignment	
Pragmatic/useful solutions	
No oversizing	
Centralized standards	
Harmonization	
more manageability	
central bundling with situational adjustments	
Benefit Stakeholders	
More time for patients/better treatment	
No market prices/better social conditions for staff	
Benefit Hospital Business	
More automatization = improved processes	
More holistic/strategic business thinking	
More efficiency	
Saving resources/money	
Saved money available for patients	
Better prices because of bigger contracts	
Better service	
Weaker clinics/hospitals can profit	
Learn from other industries	
Better quality	
More professional operations	
Rational decision making	
Job enrichment	

	4
Less bureaucracy	1
Reporting is possible	1
Enforcement to cooperate in networks	1
Provide services for external institutions	2
Using existing potential	1
Benchmarking possible	3
Better understanding = better argumentation	6
Risks/Challenges IT alignment	0
Risk/Challenges Hospital overall	0
No standstill time in hospital	1
Great interdependencies take much time	1
Risk/Challlenges Organisation	0
Pressure in th same points	1
Overstraining of organisation	2
Unclear necessary effort	1
Superfluous/outsourced roles	3
Changes are triggered	1
Risk/Challenges Hospital culture(s)	0
Missing communication culture	1
Integration of many different cultures	1
Risk/Challenges Stakeholders	0
Hospital staff overall	0
No willingness for paying for IT services	1
Little IT knowhow / affinity	1
The human users in general	1
Not used to change	1
Overstraning of people	1
Resistance	1
Hidden agendas	1
People are not ready for technical possibilities	1
Fear	0
Fear of transparency	2
Existential fear	1
Technical fear	1
Board	0
Board not ready for BI	1
Management	0
Missing conviction by top management	1
Medical staff	0
Older/senior medical staff stick to their known processes	1
Acceptance of developments by medical staff	3
IT staff	0
Overtime	1
Missing experts	1
FM	0
Low education level with little IT knowhow	-
Risk/Challenges Hospital IT	1
	0

	-
Little risk when put together correctly	2
Missing IT ressources/experts	1
Unclear interrelations	1
BI	0
Currently not enough resources to deal with it	1
Wrong computations = wrong results = wrong measures	1
More data handling	1
Security	0
Include externals in security concept	1
Dilemma: public building vs. security	1
Interfaces	0
Missing interface standard	2
Smaller applications = more interfaces	1
Provider relations	0
Dependency on providers	2
Not all integrateable	1
Slow change implementations	1
Problems with technology provider	1
No total integration	1
Different existing partners	1
Complexity	1
Risk/Challenges Business practices	0
Overreaction leads to more pressure	2
Reportings	0
Uncomparable report situations	1
Wrong calculations	2
Unknown necessary KPIs	1
Unscrutinized reports	1
Missing internal information	1
Operations	0
More difficult handling of reduced storage	1
Risk Measure Safety stock	1
Resources	0
Never enough resources available	1
Risk Measure Priorization	1
Finances	0
Dilemma: need for investmens vs. savings	1

### Appendix 8 – Material Processing in First Iteration of "Theorising" Phase

#### Material processing: Reporting style, Degree of aggregation, Degree of integrations

Main categories Summarized categories		Time horizon
	Individual independent reports (for every subject area out of different sources)	short-term
Reporting style	SAP/ERP reports for subject areas in combination with Controlling/Finance reports	short-/mid-term
	(Adjustable) Management Information System (MIS) / Dashboard / Cockpit	short-/mid-/long-term
	No aggregation / Directly from source	short-term
Degree of Aggregation	Data Warehouse	short-/mid-term
	Business Intelligence	long-term
	No integration	short-term
Degree of Integration	Integration on User Interface	short-/mid-/long-term
	Full integration / replacing applications	long-term

Material processing: Suggested simplification of application alignment and integration for the healthcare context

Phase	Actions	Outputs	Important for HC	Incorporation of the phases by Schwinn (2005)
1: Analysis of	- Analyze application support	- Application domain	- Take enough time for	1.1.2 + 1.1.3 + 1.1.4
integration	- applications and information flows	directory process/application	strategy - architecture -	
requirements	- Application description and	domain matrix	landscape alignment	
	information flows between	- Application directory	- Integration of as many	
	applications		interfaces as possible	
2: Determine	- Investigate requirements and	- Application relationship	- Mind the many	I.2.1 + I.2.2 + I.2.3
application	characteristic of application	directory or Application	different interfaces	
relationships	relationships	relationship pattern or		
requirements	- Assign application relationship	Application context diagram		
	patterns			
	- Observe applications context			
3: Design of	- Assess technical requirements	- Technical requirements and		II.1.1 + II.1.2 + II.2.1
integration of the	- Assign implementation patterns	parameters		
software	- Identify implementation	- Implementation patterns		
components and	components	- Directory of implementation		
data structure level		components		
4: Specify solution	- Specify solution	Implementing diagram		11.2.2

		Assessed pressures/triggers	Proposed measures	Expected risks/challenges	Expected benefits
	Health Politics	- Regulations create pressure but also slowness	- Central standardization with regional adaptation	<ul> <li>Insecure political decisions</li> </ul>	- More transparency on processes
:		- Political request for profitability, bundling of	possibilities	- Federalistic procedures	
txə		services, more transparency and KPIs		<ul> <li>Financial restrictions/regulations</li> </ul>	
tuo				- Increased transparency might cause more	
o le				desires/pressures from political actors	
นมล	Economica	- Shareholder expectations			
ht.	Technological	- More loT = more IT			
3		- Faster change/digitalisation is a fact			
	Legal	- Legal requirements	- Ensure documentation	- Unfit tendering regulations	
	Finances	- Cost pressure	- Check cost-benefit relationships	- Backlog in IT investments	- More efficiency, saving resources / reducing cost
		- Increasing cost awareness			
	Management	- Need for more figures/controlling as basis for	- Find and implement adequate reporting and	- Missing readiness for sophisticated/BI solutions	- More transparency -> better information flow ->
		decision/argumentation and benchmarking	ben chmarking solutions	<ul> <li>Missing management conviction</li> </ul>	better understanding -> better argumentation +
		- Creation of competitive advantage	- Ensure common definitions of parameters		better decisions = better services, better quality
			- Check automatized data capturing		and more security
			- Prioritization		<ul> <li>More holistic business thinking</li> </ul>
					- Possibility of comparisons/benchmarking with
					others
	Operations /	- More reports requested	- Userfriendly (mobile) solutions	- Resistance due to existential/technical/change	- More time for patients
	Business	- Mobile/paperless applications	- Standardisation	fears of involved stakeholders	
ţX	practices	- Patient orientation		- Fear of too much transparency by some actors	
(əti		- New knowledge carriers enable breaking with		Low IT affinity/maturity of users	
uoo		old traditions		- Hidden agendas	
len				- Missing willingness of cooperation	
ter				- Unclear roles	
uļ				<ul> <li>Incorrect/non-comparable/useless reports</li> </ul>	
				<ul> <li>Overstraining of organisation</li> </ul>	
	Hospital culture	Hospital culture - Increasing resource/process thinking	- Create appreciation for IT	- Handling the hospital complexity and its	- More a feeling to sit in the same boat
				different existing discipline cultures	
				- Missing corporate culture	
				- Time consuming interdependencies	
	Healthcare IT	- Growing maturity	- Adequate stakeholder and change management	<ul> <li>Dependencies on (unfit) providers</li> </ul>	- Reduction of applications and interfaces and
		- Complexity increasingly difficult to handle	step-by-step co-development/learning	<ul> <li>Missing resources/experts for sophisticated/BI</li> </ul>	pragmatic solutions enable better manageability of
				solutions	interlinks, applications and providers
				<ul> <li>Generated data might be incorrect</li> </ul>	- Centralized standards allow better alignment
				- Missing interface standards	
				- Difficulty to secure full availiability	

Material processing: Assessed pressures/triggers, suggested measures, expected risks/challenges and benefits for internal and external view

#### Material processing: Analysed stakeholder clusters

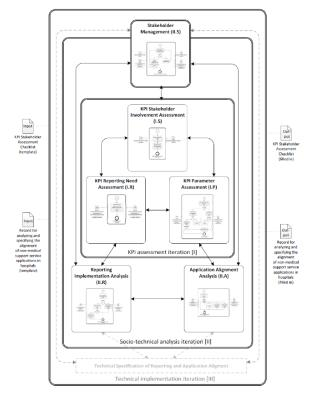
Con- text	Main category	Category	Specific stakeholders	Reason/goal for stakeholder involvement		
					The Board/Management	to ensure the financing, to legitimize and endorse the projects, for strategic
		Strategic	IT Management / CIO	alignment		
		Management Services	Process Managers	to ensure the overall alignment		
		wanagement services	Safety & Security Delegates /	to ensure safety/security and data protection depending on the context		
			Data Protection Officers	to ensure salety/security and data protection depending on the context		
			Team Leaders / Project	for alignment, acceptance and implementation accross teams and projects		
			IT commmittees	for alignment, acceptance and implementation accross IT fields		
			Application / Module Managers			
			Architecture Managers			
		Managament Support	Middleware Managers	to analyze, understand, develop and implement the technical aspects		
		Management Support	SAP / BI Compentence Center			
		Services: IT Services	Network/Client team			
			IT security	to ensure the security		
			IT Support	for a thorough understanding of the whole context in order to be able to		
			Key/Super users	for understanding, acceptance and implementation in the operational		
			IT staff oveall	for understanding and acceptance accross IT fields		
			Legal Department	in case of contractual needs		
			Finance & Controlling			
		Management Support	HRM	to analyze the current situation and requirements, to ensure acceptance		
		Services: Legal	Administration	and delivery of necessary data		
			Marketing & Communication	to analyze the current situation and requirements and to ensure		
al			Procurement			
nternal	Service Levels	Non-medical Support	Inventory Management			
lī		Services: Logistics	Transport & Distribution	-		
		0	Disposal & Recycling			
		Non-medical Support	Maintenance			
		Services:	Space Management			
		Infrastructure	Energy			
			Safety	to name the exact requirements, to ensure acceptance and to implement in		
		Non-medical Support	Security	the operational mode		
		Services: Hygiene,	Cleaning			
		Safety & Security	Sterilisation			
			Catering			
		Non-medical Support	Textiles			
		Services: Hotel	Accomodation Administration			
		Services	& Operation of Properties			
			Hotel Various			
		Medical Support Services	Care staff	to name the exact requirements, to ensure acceptance and to implement in		
			Medical staff	the operational mode		
		Medical Core Services	Clinics			
			Interdisciplinary committees			
		Hospital overall	Hospital staff overall	to ensure alignment, acceptance and implementation accross disciplines		
			Resistant stakeholders	to assess and overcome reasons for resistance		
			Driving forces	for lobbying and to profit from positive motivation		
	IT	Software provider(s)	HIS providers	/		
			ERP providers			
			CAFM providers	to assess technical requirements for integration or to ensure connectivity		
			Individual software providers			
al		H	Implementation consultants	to acquire missing knowhow		
ernal		Consultants				
External		Consultants Privately owned				
External		Privately owned	Shareholders			
External	Ownership			depending on legal structure, need for communication and financing		

# Appendix 9 – Documentation of the Procedure Reference Model Including the Metamodel, the Component Models and the Intput Documents to be Evaluated in the First Iteration of the "Evaluating" Phase

Please note: As the interviews were conducted with German-speaking experts, the documentation was also provided in German (for the discussion of translation issues cf. section 3.4).

### Procedure Reference Model for the Alignment of Non-medical Support Services Applications in Hospitals

# - for the correct configuration and display of relevant key performance indicators



- 1. Brief guide (p. 2)
- 2. Documentation and background information (p. 3 23)

### Procedure Reference Model for the Alignment of Non-medical Support Services Applications in Hospitals

# - for the correct configuration and display of relevant key performance indicators

### 1. Brief guide

#### For whom?

All those who manage and/or align applications in the context of non-medical support services in hospitals

#### Why?

To ensure that all desired or necessary KPIs of non-medical support services can be provided in the desired form of reporting and aligned following a structured procedure

#### How?

- Choose the non-medical support area where reporting or an alignment is to be undertaken
- Open the file KPI\_Stakeholder\_Assessment\_Checklist.xlsx; go through all individual KPIs and fill in the table according to your needs (note the cell comments); if actions are necessary: schedule and execute
- Open the file Record\_for\_analysis+specification\_(template).xlsx; go through all individual KPIs and fill in the table according to your needs (note the cell comments); if actions are necessary: schedule and execute
- · If more background information is needed: read the explanations on the following pages

### Procedure Reference Model for the Alignment of Non-medical Support Services Applications in Hospitals

- for the correct configuration and display of relevant key performance indicators

# 2. Documentation and Background Information

3/23

#### **Table of Contents**

Table of	f Figu	ires	5
1 Intr	oduc	tion	6
1.1	Def	initions	6
1.1	.1	Definition of non-medical support services	6
1.1	.2	Definition of KPIs per subject-area	6
1.1	.3	Definition of Stakeholder	6
1.2	Sta	rting position	6
1.3	Goa	al and benefit of the procedure reference model	6
1.4	Ove	erarching Goal	7
1.5		ntent and Goal of this Documentation	
1.6	Tar	get group of the document	7
1.7	Del	imitation	7
1.8	Cor	ntact / Feedback	7
2 Doo medical	cume supp	entation of the procedure reference model for the alignment of applications port services applications in hospitals	non- 8
2.1		oduction to the basic principles of the model	
2.2	Met	tamodel	9
2.3	Pro	cedure reference model	10
2.4	Pro	cess models	12
2.4	.1	Process model of the KPI Assessment Iteration [I]	12
2.4	.2	Socio-technical Analysis Iteration [II]	17
2.5	Inpu	ut documents	20
2.5	.1	Input document: KPI Stakeholder Assessment Checklist	20
2.5 me		Input document: Record for analysing and specifying the alignment of support service applications in hospitals (template)	
3 Ref	ieren	ces	22
4 App	bendi	ices	23
4.1	Dig	ital models in Microsoft Visio	23
4.1	.1	Metamodel	23
4.1	.2	Procedure reference model	23
4.2	Dig	ital input documents in Microsoft Excel	23
4.2	.1	Input document: KPI Stakeholder Assessment Checklist	23
4.2 me		Input document: Record for analysing and specifying the alignment of support service applications in hospitals (template) [URL]	

#### Table of Figures

Figure 1: Metamodel of the procedure reference model for the alignment of non-medi support service applications in hospitals	
Figure 2: Notation of the procedure reference model	10
Figure 3: Procedure reference model for the alignment of non-medical support service applications in hospitals	
Figure 4: Input document "KPI Stakeholder assessment checklist"	20
Figure 5: Tabs in the input documents	20
Figure 6: Input document: Record for analysing and specifying the alignment of non-medi support service applications in hospitals (template)	
Figure 7: Show comments in input document	21

5/23

#### 1 Introduction

#### 1.1 Definitions

#### 1.1.1 Definition of non-medical support services

Non-medical support services in hospitals are defined according to Gerber (2016):

<u>Area</u> Logistics	<u>Subject-area</u> Procurement, Inventory Management, Transport & Distribution, Disposal & Recycling
Infrastructure	Maintenance, Space Management, Energy
Hygiene, Safety & Security	Safety, Security, Cleaning, Sterilization
Hotel Services	Catering, Textiles, Accommodation Administration & Operation of Properties, Hotel Various

#### 1.1.2 Definition of KPIs per subject-area

The necessary KPIs in the subject areas mentioned above were developed in a previous project together with industry and hospital partners. The development and documentation of the corresponding KPIs are available on <a href="https://www.zhaw.ch/en/lsfm/institutes-centres/ifm/about-us/hospitality-management/fm-in-healthcare/remos/kenkas/">https://www.zhaw.ch/en/lsfm/institutes-centres/ifm/about-us/hospitality-management/fm-in-healthcare/remos/kenkas/</a>. A KPI always has at least two parameters. Key performance indicator and KPI are applied synonymously.

#### 1.1.3 Definition of Stakeholder

Stakeholders are all those who are concerned or involved in any way.

#### 1.2 Starting position

Projects which have conducted have revealed that many Swiss hospitals currently have not only implemented many different non-aligned applications in the context of non-medical support services, but also that the managers responsible in the non-medical area do not have all the necessary KPIs and reporting available. The first fact presents a high risk of errors and is inefficient and expensive, the second one means that services and resources cannot be verified and controlled systematically.

To respond to this problem, a procedure reference model for the alignment of non-medical support services applications in hospitals was developed in the context of a dissertation with the goal to ensure the correct reporting and display of relevant KPIs.

#### 1.3 Goal and benefit of the procedure reference model

The goal of the procedure reference model is to make it possible for managers responsible for non-medical support services and application management in hospitals to ensure that all desired or necessary KPIs for non-medical support services are available in the desired reporting form and that they can be aligned with the help of a structured procedure. The procedure reference model is intended to support the clarification and the reporting of specific KPIs and/or the alignment of the applications involved in the context of non-medical support services if needed.

The intention of the model is that on the one hand it is systematic and holistic, while also being applicable in practice and thus pragmatic.

#### 1.4 Overarching Goal

By the means of a better alignment of applications in the non-medical area of hospitals and by the generation of necessary KPIs, a cost reduction in the operational execution and the maintenance of the applications is expected as well as better control of the non-medical services and thus more cost transparency and resource optimization, not only in the sense of a sustainable business, but also in the sense of an optimised service towards the patients.

#### 1.5 Content and Goal of this Documentation

This documentation explains the basic principles and interdependencies of the procedure reference model for the alignment of non-medical support services applications in hospitals.

The goal of this documentation is that people who want to use the model can easily comprehend the interrelations and basic ideas, and quickly and simply find answers to possible questions.

#### 1.6 Target group of the document

This document is intended for the use for all people who manage and/or align applications in the context of non-medical support services in hospitals.

#### 1.7 Delimitation

The model – and thus also the documentation – addresses the analysis, but not with the technical implementation of the application alignment.

Medical applications will not be addressed either.

#### 1.8 Contact / Feedback

Nicole Gerber +41 (0)58 934 53 91 <u>n.gerber@2014.ljmu.ac.uk</u> www.zhaw.ch, www.zhaw.ch/ifm, www.zhaw.ch/de/ueber-uns/person/geri

#### 2 Documentation of the procedure reference model for the alignment of applications non-medical support services applications in hospitals

#### 2.1 Introduction to the basic principles of the model

- The principles of the procedure reference model are defined in the metamodel.
- The procedure principle is iterative, both within and between the KPI assessment iteration and the socio-technical analysis iteration
- The two input documents are the two spreadsheet templates 1<sup>st</sup> KPI\_Stakeholder\_Assessment\_Checklist.xlsx 2<sup>nd</sup> Record\_for\_analysis+specification\_(template).xlsx
- The input documents are filled out continuously and thus become output documents
- All model parts, input documents as well as this documentation will be [after the
  publication of the dissertation] freely available and can be applied and adapted
  according to the requirements of the individual institutions; the tools chosen were
  therefore consciously the widely-applied Microsoft Office applications as well as
  standardised modelling languages.

#### 2.2 Metamodel

The metamodel was designed using the Entity Relationship Diagram notation and is presented in Figure 1.

Modified Entity Relationship Model notation (Modified Chen-Notation) based on Academic dictionaries and encyclopedias (n.d).; Chen (1976); Chen (1981); Chen (1991); Chen (2002)

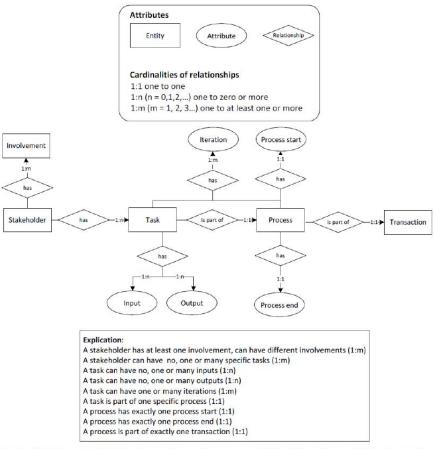


Figure 1: Metamodel of the procedure reference model for the alignment of non-medical support service applications in hospitals

#### 2.3 Procedure reference model

The procedure reference model was designed using the BPMN 2.0 notation. The notation is presented in Figure 2 and the model itself in Figure 3.

#### Modelling Notation

based on Allweyer (2010) BPMN Offensive Berlin (2011); Freund & Rücker (2017)

#### Activities



Task: An activity that has to be carried out

Transaction: A group af activites logically belonging together



Sequence Flow: Defines the succession of the tasks



Iterations: Indicate the possible repetitions of activities

#### Events

Start: Beginning of a process



End: End of a process

#### Gateways





Exclusive gateway: Exclusive decision; only one of the paths can be continued



Inclusive gateway: Inclusive decision; at least one path has to be continued

#### Data



put

Input: Document/Template necessary for task

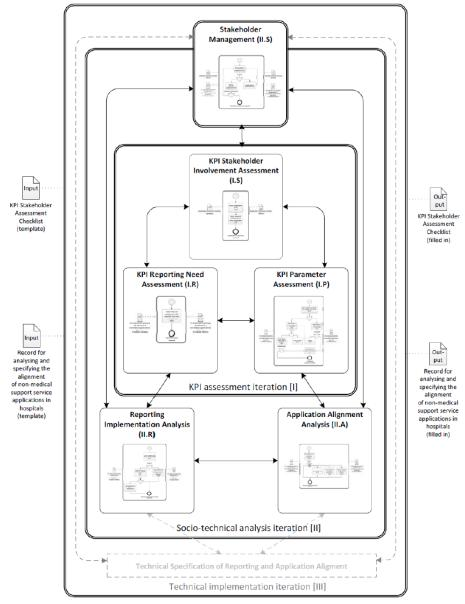
Output: Document specified in the course of the task; can be the input for another task

Data Association: Links data objects with activites, processes or transactions

Out of Scope

\_ \_ \_ \_ Grey color: Content is out of scope of this documentation, information is displayed to show the broader context

Figure 2: Notation of the procedure reference model



Confidential: for internal use only - Procedure Reference Model for the Alignment of Non-medical Support Services Applications in Hospitals

Figure 3: Procedure reference model for the alignment of non-medical support service applications in hospitals

The procedure reference model comprises two iterations: the KPI Assessment Iteration and the Socio-technical Analysis Iteration. Every iteration consists of three process models: KPI Assessment Iteration:

- Stakeholder Involvement Assessment
- Parameter Assessment
- Reporting Need Assessment

Socio-technical Analysis Iteration

- Reporting Implementation Analysis
- Application Integration Analysis
- Stakeholder Management

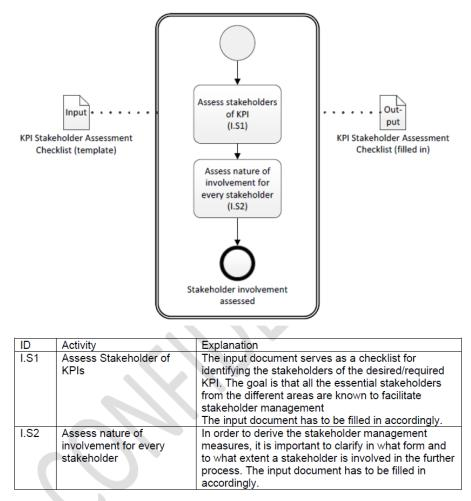
A previously conducted survey has shown that the technical implementation is not the main issue, but much more the stakeholder management; this aspect was therefore positioned as the visual centre of the model.

#### 2.4 Process models

The process models are, like the procedure reference model, designed in the BPMN 2.0 notation as illustrated in Figure 2.

#### 2.4.1 Process model of the KPI Assessment Iteration [I]

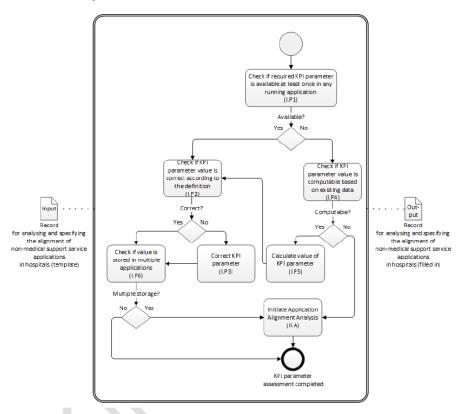
The processes are iterative (c.f. chapter 2.1) and can therefore be dealt with in various orders according to the specific needs – therefore, the order presented below is not mandatory.



#### 2.4.1.1 KPI-Stakeholder Involvement Assessment Process [S]

Input document: KPI\_Stakeholder\_Assessment\_Checklist.xlsx (URL see chapter 4.2)

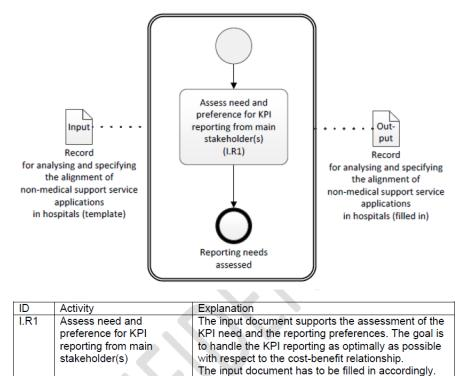
2.4.1.2 KPI Parameter Assessment Process [P] As a KPI consists of at least two parameters (compare chapter 1.1.2), for every KPI the corresponding parameters have to be assessed separately, which means at least two iterations for every KPI.



ID	Activity	Explanation
I.P1	Check if required KPI parameter is available at least once in any running application	Is the desired/necessary KPI and its parameters available at least once in any application? The input document has to be filled in accordingly.
I.P2	Check if KPI parameter value is correct according to the definition	Is the desired/necessary KPI and its parameters correct according to the KPI definition (either defined in-house or under https://www.zhaw.ch/en/lsfm/institutes- centres/ifm/about-us/hospitality-management/fm-in- healthcare/remos/kenkas/.) The input document has to be filled in accordingly.
I.P3	Correct KPI parameter	If the value is not correct according to the definition, it has to be corrected with the appropriate measures. The input document has to be filled in accordingly.

I.P4	Check if KPI parameter value is computable based on existing data	If the desired/necessary KPI parameter value is not yet available, check if the value can be calculated according to the definition on the basis of the, available partial values. The input document has to be filled in accordingly.
I.P5	Calculate value of KPI parameter	If the desired/necessary KPI parameter values can be calculated on the basis of available partial values, the calculation has to be executed. The input document has to be filled in accordingly.
I.P6	Check if value is stored in multiple applications	In order to avoid redundancies, check if the KPI parameter is stored in multiple applications. The input document has to be filled in accordingly.
IIA	Initiate Application Alignment Analysis (II.A)	See chapter 2.4.2.2

Input document: Record\_for\_analysis+specification\_(template).xlsx (URL see chapter 4.2)

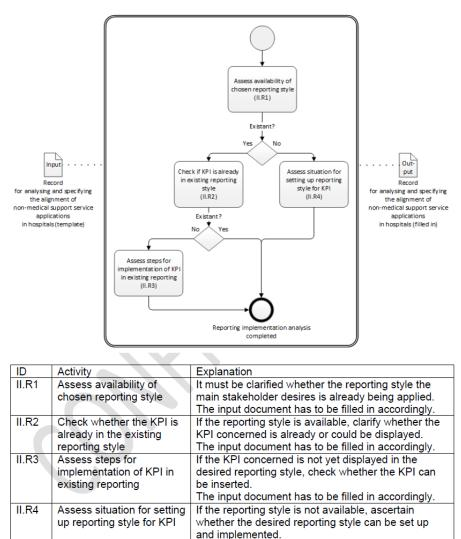


#### 2.4.1.3 KPI Reporting Need Assessment-Process [R]

Input document: Record\_for\_analysis+specification\_(template).xlsx (URL see Chapter 4.2)

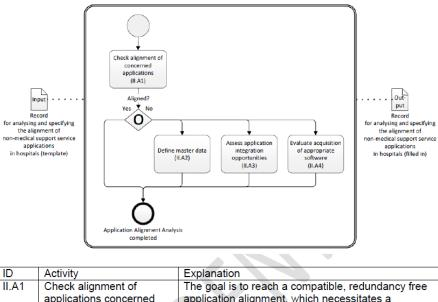
#### 2.4.2 Socio-technical Analysis Iteration [II]

#### 2.4.2.1 Reporting Implementation Analysis Process [R]



Input document: Record\_for\_analysis+specification\_(template).xlsx (URL see Chapter 4.2)

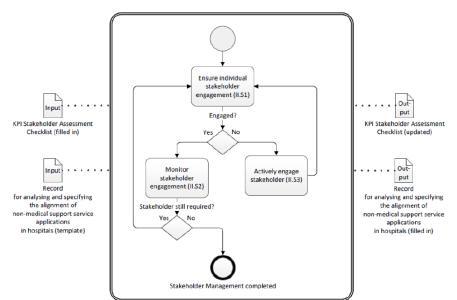
The input document has to be filled in accordingly.



#### 2.4.2.2 Application Alignment Analysis Process [A]

ID	Activity	Explanation
II.A1	Check alignment of applications concerned	The goal is to reach a compatible, redundancy free application alignment, which necessitates a clarification of whether the applications involved in the KPI reporting are aligned. The input document has to be filled in accordingly.
II.A2	Define master data	If the applications involved in the KPI reporting are not aligned, it has to be clarified which of the existing systems is the master. The input document has to be filled in accordingly.
II.A3	Assess application integration possibilities	If the applications involved in the KPI reporting are not aligned, the possibilities for an application integration should be assessed. The input document has to be filled in accordingly.
II.A4	Evaluate acquisition of appropriate software	If the applications involved in the KPI reporting are not aligned, the acquisition of a suitable software can be evaluated. The input document has to be filled in accordingly.

Input document: Record\_for\_analysis+specification\_(template).xlsx (URL see Chapter 4.2)



#### 2.4.2.3 Stakeholder Management Process [S]

ID	Activity	Explanation
II.S1	Ensure individual stakeholder engagement	Alongside the content and technology-related aspects, it is essential to be aware of the importance of stakeholder management. It is important that the engagement of stakeholders is continuously ensured. The input document has to be filled in accordingly.
II.S2	Monitor stakeholder engagement	The maintenance of stakeholder engagement has to be consciously monitored regularly. The input document has to be filled in accordingly.
II.S3)	Actively engage stakeholder	If the engagement of stakeholders is not ensured, the engagement has to be actively induced. The input document has to be filled in accordingly.

Input documents : KPI\_Stakeholder\_Assessment\_Checklist.xlsx and Record\_for\_analysis+specification\_(template).xlsx (URLs see chapter 4.2)

#### 2.5 Input documents

#### 2.5.1 Input document: KPI Stakeholder Assessment Checklist

The input document "KPI Stakeholder assessment checklist" is a Microsoft Excel document.

The goal of the input documents is to support the process.

The document consists of four areas displayed in different colours as illustrated in Figure 4:

- Grey: Space for KPIs/parameters
- Darker blue: Within the different subject areas, typical stakeholders are listed. The list can • be modified according to individual needs by inserting or deleting rows. The specific names have to be recorded within the different subject-areas for every KPI.
- Light blue: Nature of stakeholder involvement; in the top left legend, there are different • suggestions which can be selected from the drop-down list within the correspondingly coloured section. If needed, further/other differentiations can be used.
- Yellow: Stakeholder management measures; in the top right legend, there are different suggestions which can be selected from the drop-down list within the correspondingly coloured section. If needed, further/other differentiations can be used.




Figure 4: Input document "KPI Stakeholder assessment checklist"

In addition to a neutral template, a corresponding tab is prepared for each subject area, as shown in Figure 5.

n Dispos\_Recycl. Maintenance Space Mgmt EnergY Safety & Security Cleaning Steri Catering Textiles Accomm. Admin. Hotel Various Figure 5: Tabs in the input documents

tral P

For the access to the input document, see chapter 4.2

2.5.2 Input document: Record for analysing and specifying the alignment of non-medical support service applications in hospitals (template) The input document "Record for analysing and specifying the alignment of non-medical support

service applications in hospitals (template)" is a Microsoft Excel document.

The goal of the input document is to support the process.

As illustrated in Figure 6: Input document: , the document consists of, the section with the listed KPIs (analogous to input document "KPI Stakeholder assessment checklist") and the detailed activities according to the process models which can easily be identified by the explicit ID. As shown in Figure 6, the document consists of the area with the listed KPIs (analogous to the input document "KPI Stakeholder Assessment Checklist") and the individual activities according to the process models - to be clearly identified by the ID.

	Kalafulderen	caperand (C.S. 3)		Accession (1.7)				Contractor and the second	fye [LA]			All Reporting being be	stature & implement		
in an 100, Feanute Leads' pet 1 Ma Dea An d'Although ann an Priore	a interpreter 1. "Of insets the lim/Altrage Datkity * au UJ	Statute Includes	jarg + LPS Konstellunt die RM Parameter geseilit darih	(M4-145) faits ning Engenite Detemprogetion no Generatoring des tech Manufes KS- Progeneters	1-Pij 10 Presente In makenan Applikationen Waltatalen?	(kori) Antoney Institutes Application(and to Errathing ion UPb	(IAA)/adk materies materies Applicationan Applicationan alignational?	(DA) fabrication Applications period biologication adultes (ption at Strend?	(A.A.) Be reteres with algoritories Applications Integration might?	(A.H) februare Application/Integration is surfamelies: Softwarelesschaffung softg/mäglich?	(inter ) waar nagaanaa ana Magaanaa daa daa (n.)*	(16.64) december 700 Reportingform bounds werkighen/im/Encast?	(n.A.) who productive Reportingform Security workpades?	Annotation Aspertuglion relegiet series all Vilge ichitte	Interior and the second second sector and the second second Solution are Solution are Solution are
. Se querfactor factores au "11" (facerare Luns"															
nigende Felter															

Figure 6: Input document: Record for analysing and specifying the alignment of non-medical support service applications in hospitals (template)

Where appropriate, a comment was added, identifiable by a red triangle in the cell in the upper right hand corner. By placing the cursor on the red triangle, the comment appears as shown in Figure 7.

	KPI Parameter	Assessment (I.P)		[]
r	(I.P2 + I.P3) Correctness of KPI parameter verified by:	(I.P4 + I.P5) If necessary: Following	6	Gerber Nicole (geri): Note every individual necessary data/parameters for the creation of every KPI

Figure 7: Show comments in input document

Yes/No answers can be chosen via dropdown lists, all other cells can be filled in with free text.

In addition to a neutral template, a corresponding tab is also prepared for each subject-area (see Figure 5).

For the access to the input document see chapter 4.2.

#### 3 References

- Academic dictionaries and encyclopedias, n.d. *Modifizierte Chen Notation*. [Online] Available at: <u>http://deacademic.com/dic.nsf/dewiki/968169</u>.
- Allweyer, T., 2010. *BPMN 2.0 Introduction to the Standard for Business Process Modelling.* 2nd ed. Norderstedt: Books on Demand.
- BPM Offensive Berlin , 2011. *BPMN 2.0 Business Process Model and Notation*. [Online] Available at: <u>http://bpmb.de/poster</u>.
- Chen, P.P.-S., 1976. The Entity-Relationship Model--Toward a Unified View of Data. ACM Transactions on Database Systems, 1.
- Chen, P.P.S., 1981. A Preliminary Framework for Entity-Relationship Model. Washington, D.C., October 1981.
- Chen, P.P.S., 1991. Der Entity-Relationship-Ansatz zum logischen Systementwurf Datenankund Programmentwurf. Mannheim, Wien, Zürich: Bl-Wissenschaftsverlag. Ch. Der Entitiy-Relationship-Ansatz zum logischen Datenbankentwurf. pp.15-109.
- Freund, J. & Rücker, B., 2017. *Praxishandbuch BPMN Mit Einführung in CMMN und DMN.* 5th ed. München: Hanser.
- Gerber, N., 2016. LemoS 3.0 Leistungszuordnungsmodell für nicht-medizinische Supportleistungen in Spitälern angepasst an neue Erkenntnisse. Working Paper. Wädenswil: Zürcher Hochschule für Angewandte Wissenschaften, Institut für Facility Management.

#### 4 Appendices

#### 4.1 Digital models in Microsoft Visio

[In a final version the documents will be online and linked. Until the dissertation is published, the documents remain confidential and only available by bilateral agreements]

4.1.1 Metamodel [URL]

4.1.2 Procedure reference model

4.1.2.1 KPI Stakeholder Involvement Assessment Process [S] [URL]

4.1.2.2 KPI Parameter Assessment Process [P] [URL]

4.1.2.3 KPI Reporting Need Assessment Process [R] [URL]

4.1.2.4 Reporting Implementation Analysis Process [R] [URL]

4.1.2.5 Application Alignment Analysis Process [A] [URL]

4.1.2.6 Stakeholder Management Process [S] [URL]

#### 4.2 Digital input documents in Microsoft Excel

[In a final version the documents will be online and linked. Until the dissertation is published, the documents remain confidential and only available by bilateral agreements]

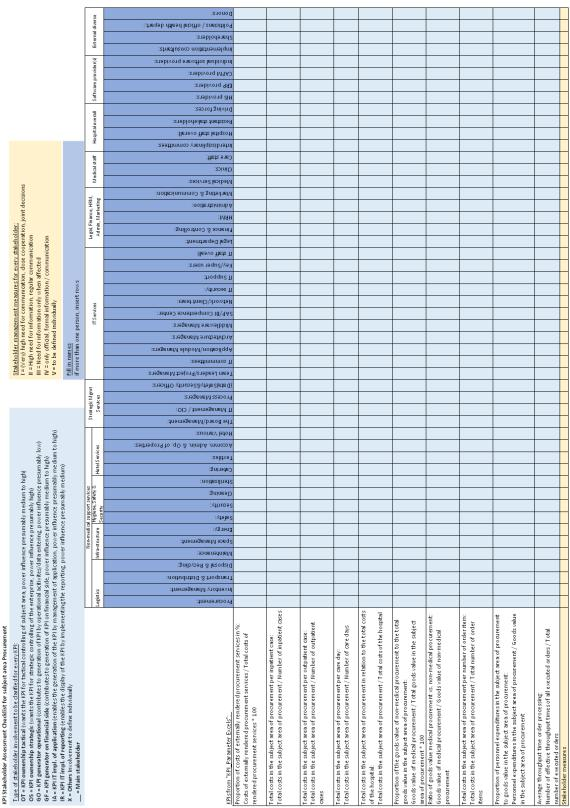
4.2.1 Input document: KPI Stakeholder Assessment Checklist [URL]

# 4.2.2 Input document: Record for analysing and specifying the alignment of non-medical support service applications in hospitals (template) [URL] [URL]

the extractioners traccontractic encounter for and an extraction																																						
Type of stakeholder involvement to be darfied for every kpt: OT = RP1 ownership tactical (wants the RP1 for tactical controlling of subject area, power influence presumably medium to high) OS = RP1 ownership tactical (wants the RP1 for stategic controlling of the enterprise, power influence presumably high) OS = RP1 generator operational (contributes to generation of RP1 by operational activites/data entering, power influence presumably high) GO = RP1 generator on financial field (contributes to generation of RP1 by operational activites/data entering, power influence presumably low) GF = RP1 generator on financial field (contributes to generation of RP1 by management of application, power influence presumably medium to high) IA = RP1 Finnpl. of application (enables the generation of RP1 by management of application, power influence presumably medium to high)	of subject ar ng of the ent by operation KPI on fin an by managem	rea, po terpris nal acit icial sio nent of	ower ise, po itivites ide, pc of appl	influe pw.er.li s/data ower.i	ence p influer a ente influer on, por	rresun n ce pr ering, 1 m ce pr w er in	nably r esuma power resum	mediur ably hi influe ably m ce pres	m tohi gh) encepr iedium sumabl	gh) esuma ly med	bly lov (h) fium to	v) (high)		wi – – = = >	itakeh = (Ver I = Hig II = Ne V = on	older ry) hig bed for ily offic be defi	Stakeholder management mi 1 = (Very) high need for comm 11 = High need for information 11 = Need for information on 11 = only official, formal infor 12 = only official, formal infor	gemer d for c mation ormal i ndividi	Stakeholder management measures for every stakeholder: 1 = {very} high needfor communication, close cooperation, joint decisions 11 = High meedfor information, regular communication 111 = Needfor information only when affected V = only official, formal information / communication V = to be defined individually	asures un icati regula wh en nation	for evenue of the form of the	<u>ery st</u> ose co imuni ted munic	<u>opera</u> opera cation ation	tion, j	oint d	ecision	2											
IK = kNt impl. or reporting (enablish the display of the kPI by implementing the reporting power influence presumably medium). X = Others Involvement to define individually = Main stakeholder	lementingt	there	porti	od 3 u	ower II	n flu en	ice pre	esuma	bly me	(ump				m / F	Fill in names if more than	than	one pe	erson,	<del>fill in names</del> if more than one person, insert rows	t rows																		
	Logistics		N. Infra-st	Non-medic Infra-structure		al support s Hygiene, 5 Security	ll support services Hygene, Safety & Security		Hotel Services	<u>10</u>		Strateg	Strategic Mgmt Services					IT Services	lice				/ Le	Legal, Finance, HRM. Admin, Marketing	ance, H Marketi	RM, ng	Medi	Medical staff		Hospital overall	overal		Software provider(s)	provide	r(s)	Externa	External diverse	a
KPI Parameter Excels";	Procurement: Inventory Management: 	Disposal & Recycling:	Maintenance:	Space Management:	S afety: Energy:	נ פּכּתּגעָלא: אורכנא:	:BninselD	terilisation:	Catering: Textiles:	Accomm. Admin. & Op. of Properties:	H otel Various: The Board/Management:	T Management / CIO:	Process Managers:	(Data)S afety&S ecurity Officers: Team Leaders/Project Managers:	ream readers/rroject managers.	stegeneM = book / and a state of the state o	Architecture Managers: Middleware Managers:	Middleware Managers: 5 AP/BI Compentence Center:	Network/Client team:	iT security:	tion(s) in some states in the second states in the	Key/Super users: IT staff oveall:	Legal Department:	Finance & Controlling:	ням: Administration:	Marketing & Communication:	Medical S ervices:	Clinics: Care staff:	care scan. Interdisciplinary committees:	Hospital staff overall:	Resistant stakeholders:	Driving forces: HIS providers:	ERP providers:	CAFM providers:	Individual software providers: Implementation consultants:	s pareholders:	Politicians / official health depart.:	D on or s:
KPIs for specific subject area from "KPI_Parameter Excels"								-																				-										
see following tabs																					-														-			
																																			H			
					-									-																								
								-						-											-			-							-			
Stakeholder measures																																						

KPI Stakeholder Assessment Checklist (neutral template)

# Input document KPI\_Stakeholder\_Assessment\_Checklist, first sheet [Original presented in A3 format]



# Input document KPI\_Stakeholder\_Assessment\_Checklist, second sheet [Original presented in A3 format]

# Input Document Record\_for\_analysis+specification\_(template), first sheet [Original presented in A3 format]

ר מירווים גיע כמומיום גם /וו ווו בפש ממתוח שיותם משתוחם רשמ ממוחשים מי כווומספש יוומ מרמקי ממעות ווופנ	1211 UMaa-dava avaa															
	Stakeholder Management (I	nagement (ILS1-3)		KPI Parameter	KPI Parameter Assessment (I.P)			Applice	Application Alignment Analysis (II.A)	e (II.A)			KPI Reporting Need Ass	KPI Reporting Need Assessment & Implementation Analysis (I.R+II.R)	on Analysis (I.R + II.R)	
	Stakeholder	If no stakeholder	(I.P.1) KPI parameter (I.P2 +I.P3)		(I.P4+I.P5) If	(I.P6) KPI parameter in	(II.A.1) List of involved	(II.A1) If multiple	(ILA2) If multiple	(ILPS) KPI parameter in (II.A.1) List of involved (II.A.1) If multiple ((ILA2) If multiple (II.A3) If multiple non- (II.A4) If no	(ILA4) If no (	(I.R.1) Reporting need (	(II.R1) Desired form of	(I.R.1) Reporting need (II.R.1) Desired form of (II.R.2) KPI in desired (II.R3) If KPI shall be	II.R3) If KPI shall be (	=
	involvement assessed?	engagement yet:	available at least	Correctness of KPI	necessary: Following	tiple	application(s) for the	involved applications:	applications shall	aligned applications:	application/integratio		reporting already	form of reporting in	integrated in existent r	9
	(see KPI Stakeholder	planned action:	once?	parameter verified by:	parameter verified by: data integration for applications?		generation of the KPI	applications aligned?	remain existent in	generation of the KPI applications aligned? remain existent in Integration possible? In available:		stakeholder(s)? a	available/in use? already available?		form of reporting: a	2
Pipirana "PDI Decements Freedo"	Assessment Checklist "				the creation of the				parallel: which one is	_	Acquisition of			c	necessary steps: n	2
former of the second seco	from LS)				missing KPI				the master data?		soft ware					÷

(II. R4) If de. reporting is available yet. necessary ste, the implement

ible?

# Input Document Record\_for\_analysis+specification\_(template), second sheet [Original presented in A3 format]

	Stakeholder Management (II.SI-3)		KPI Parameter As	Parameter Assessment (I.P)			Applicati	Application Alignment Analysis (II.A)	(IT-M)			XPI Reporting Need Ass.	KPI Reporting Need Assessment & Implementation Analysis (I.R + II.R)	tion Analysis (I.R + II.R)	
	Stakeholder If no stakeholder involvement assessed? engagement yet:		(LP2 + LP3) Correctness of KPI n	(LP4+LP5) If (LP4+LP5) If necessary: Following ex	(I.P5) KPI parameter in (I existent in multiple a	PS) KPI para meter in (ILA1) List of involved (ILA1) If multiple xistent in multiple application(s) for the involved application	is i	(II.A2) If multiple (I applications shall a	II.A3) If multiple non- (i ligned applications: a	(ILA4) If no application/integratio	(LR1) Reporting need of main	(II.R.1) Desired form of (II.R.2) KPI in desired reporting already form of reporting	(II.RZ) KPI in desired form of reporting	(II.R3) If KPI shall be integrated in existent	(II.R4) If desired reporting is not
KPIs aus "KPI_Parameter Excels" Representations of the second of the second of the Account of th	(see Arr scarcenoter planned action: Assessment Checklist" from I.S)	80000		5				.12		n avenaore: Acquisition of software necessarv/possible?				necessary steps:	available yes: necessary steps for the implementation:
Proportion of contrast in the and end procure ment services in 1/4: Cost of externally rendered procurement services / Total costs of rendered procurement services '1000															
Toral costs in the subject area of procurement per in patient case: Total costs in the subject area of procurement / Number of in patient cases															
Total costs in the subject area of procurement per outpatient case: Total costs in the subject area of procurement / Number of outpatient cases															
Total costs in the subject area of procurement part care day: Total costs in the subject area of procurement / Number of care days															
Total costs in the subject area of procurement in relation to the ton locut of the loophait: Total costs in the subject area of procurement / Total costs of the lospital															
Proportein of the goods value of how-modical procurement to the total goods value in the subject seas of procurement: Goods value of medical procurement / Total goods value in the subject area of procurement / 100															
Partis of goods value medical procurement us, no w-medical procurement: Goods value of medical procurement / Goods value of nor-medical procurement															
Total costs in the subject area of procurement per number of order frem: Total costs in the subject area of procurement / Total number of order freme															
Proportion of person netle upenditures in the subjectance of procurement to goods a fine in the subjectances of procurements: Person netle upenditures in the subjectances of procurement / Goods value in the subjectance of procurements															
Ave rage throug kpert time order processing: If unber of effective through pert times of all evec weed orders / Tota I a un ber of evec weed orders															

### Appendix 10 – Documentation for Application

The documentation can be viewed and downloaded under <u>www.zhaw.ch/ifm/fm-healthcare/procedure\_reference\_model</u> or <u>www.projektschrittmacherin.ch</u>

### Appendix 11 – Input Document Excel1\_Stakeholder\_checklist.xlsx

The input document Excel1\_Stakeholder\_checklist.xlsx can be viewed and downloaded under www.zhaw.ch/ifm/fm-healthcare/procedure\_reference\_model or www.projektschrittmacherin.ch

### Appendix 12 – Input Document Excel2\_Status\_list.xlsx

The input document Excel2\_Status\_list.xlsx can be viewed and downloaded under <u>www.zhaw.ch/ifm/fm-healthcare/procedure\_reference\_model</u> or <u>www.projektschrittmacherin.ch</u>

## Appendix 13 – Basis for Interview Guideline: Multi-Perspective Framework for Evaluating Reference Models (Type 3) and Modelling Principles

Consolidation of multi-perspective framework for evaluating reference models (type 3) according to Frank (2007a)

Perspective	Focus	Phase	Aspect
Economic	Costs	Introduction	Acquisition
Economic	Costs	Introduction	Training
Economic	Costs	Introduction	Adaptation
Economic	Costs	Introduction	Strategic re-design
Economic	Costs	Introduction	Organisational re-design
Economic	Costs	Introduction	Integration
Economic	Costs	Transformation and analysis	Suitability
Economic	Costs	Transformation and analysis	Tools
Economic	Costs	Transformation and analysis	Training/Support
Economic	Costs	Maintenance	Conceptual support
Economic	Costs	Maintenance	Tools
Economic	Costs	Maintenance	Skills
Economic	Benefits	Efficiency/effectiveness	Software development and maintenance
Economic	Benefits	Efficiency/effectiveness	Business/Management
Economic	Benefits	Efficiency/effectiveness	Business/Management
Economic	Benefits	Efficiency/effectiveness	Business/Management
Economic	Benefits	Flexibility/integration	Dependence from IT-vendors
Economic	Benefits	Flexibility/integration	Openness
Economic	Benefits	Flexibility/integration	Expressive power
Economic	Benefits	Flexibility/integration	Relationship to other IT Artifacts
Economic	Coordination/Kno wledge management	Coordination/knowledge management	Coordination
Economic	Coordination/Kno wledge management	Coordination/knowledge management	Knowledge management
Economic	Investments	Protection of investments	Spreading/Commitment
Economic	Investments	Protection of investments	Technological change
Deployment	-	-	Understandability models (meta, reference, partial)
Deployment	-	-	Understandability documentation
Deployment	-	-	Appropriateness
Deployment	-	-	Attitude
Engineering	-	-	Definition
Engineering	-	-	Explanation
Engineering	-	-	Language features
Engineering	-	-	Technical model features
Epistemological	-	-	Evaluation of theories
Epistemological	-	-	Generic principles

Epistemological	-	-	Critical distance
Epistemological	-	-	Scientific progress

----

#### **Consolidated Modelling Principles**

(cf. subsection 3.2.6.4)

#### Principle of Relevance

- The estimation of the goal and the purpose of orientation is relevant
- The object system or modelled elements are relevant
- All relevant aspects from the real world were selected to be modeled
- The mapping relationships between the real world and the model are relevant
- Model system or the application of the modelling method is relevant

#### Principle of economic efficiency

The relationship between the cost of the model (development, duration of use, sustainability and flexibility for adaptation without fundamental changes of model) and the benefit (increase in revenue) or reduction of cost by applying the model.

#### Principle of (formal) correctness

Syntactic correctnessdefines the consistency and completeness according to the requirementsdefined in the meta-modelmeans that the modelling structure and the behaviour is consistent with the realvorld (homomorphy)means that the modelling structure and the behaviour is consistent with the realvorld (homomorphy)are hard to be validatedCurrencyare hard to be validatedHorizontal consistencythe consistency on a described level within a modelVertical consistencyconsistency between described levels

### Principle of systematic design

The model architecture and the metamodel encompass different compatible perspectives and/or views so that the inter-model consistency of structural and behavioural views and the possibility to integrate different component models in a model is given.

### Principle of clarity

- Subjective clarity: if the model is clear to one model user (type)
- Intersubjective clarity: if the model is clear to all model users (user types)
- Clearly structured
- Intuitively understood
- Well readable
- Syntactical simplicity: using as few methodical constructs as necessary)

- Semantic simplicity: depicting of only relevant aspects instead of the complete context including special cases

#### Principle of comparability

- Recognizability of identities
- The equivalences and compatibilities on the meta-model
- The equivalences and compatibilities on the model layer
- Explicit definition and compliance with conventions
- Consistent use of methods

#### Principle of construction adequacy

Clear definition and consensus of

- the problem
- the goal of the model usage
- the name conventions
- the content (intention, meaning)
- the scope (extension, totality of the items)

### Principle of language adequacy

- The adequacy and problem centredness of a language for the description of a specific context or problem
- The correctness of use of syntax (the syntax has to be defined in the meta-model and complied with in the models; a model is correct, if the language of a model complies with the meta-model)
- The degree of formalization
- The language intelligibility (which depends on the experience of the model user)

### Appendix 14 – Derivation of Questions Based on Consolidated Multi-Perspective Framework for Evaluating Reference Models (Type 3) and Modelling Principles

Derivation of questions based on consolidated multi-perspective framework for evaluating reference models (type 3) according to Frank (2007a)

Per- spective	Focus	Aspect	Criteria to be evaluated	Remarks	Questions to be assessed within thesis for procedure reference model
		Acquisition	Cost of purchasing, licensing and inhouse development	The reference model will be available as open access, therefore no acquisition cost	-
			Economies of scale	-	-
			Familiarity of own staff with modelling language/terminology		How would you assess the need for training in order to apply the model
			Inhouse modelling expertise		- based on the existing familiartiy
		Training	Availability of training offers		with modelling
	Costs / Introduction		Overall complexity of model		language/terminology in your organisation? - based on the complexity of the model?
	introduction	Adaptation	Availability of concepts that support adaptation in a safe and convenient way		How would you assess the need for adaptation of the model to your organisation?
		Adaptation	Availability and cost of tools for adaptation	n/a	-
			Cost of integrating with existing tools/systems	1	
		Strategic re-design	Degree of required change and strategic adaptation		How high do you assess the need for a strategic re-design in your organisation when applying the model?
Economic		Organisational re- design	Degree of required change and organisational adaption		How high do you assess the need for organisational re-design when applying the model?

		Degree of required integration with existing models required	n / a	-
	Integration	Degree of required integration with business partners		
		Degree of compatibility of modelling concepts		
		Degree to which modelling concepts allow for automatic transformation into implementation level documents	n / a	-
Costs / Transformation and analysis	Suitability	Degree of support of the modelling concept for the required types of analysis	-	
		If necessary: cost for adapting model for transformation/analysis		
		Availability and cost of tools that feature transformation/analysis functions	n/a	-
	Tools	Cost of integrating tool with existing software development environment		
	Training/Support	Skills required for performing transformation/analysis tasks available	n/a	-
		Cost of training and external support	1	
	Conceptual support	Availability of concepts that support adaptation in a safe and convenient way		Would you need further conceptual support for further adaptation?
Costs / Maintenance	- /	Availability of tools that support model management (versions, users)		Do you think that using Micros Office Programmes is adequate
	Tools	Cost of tools that support model management (versions, users)		
	Skills	Cost of internal and external skills		How high do you estimate the effort for internal and/or exter skills for the model maintenan
Benefits / Efficiency/effective ness	Software development and maintenance	Degree of improvement of productivity and software quality	n / a	-

		Degree of functionality of available tools		
		Degree of maturity of available tools		
		Degree of compatibility with existing abstractions		
		Skill level of software developers		
		Degree of willingness to use reference model		
		Amount of increased efficiency of affected business processes		According to your estimation: what would be the biggest
		Amount of cost reduction within business processes		benefit(s) when applying the model? How would you assess the
	Business/Manageme nt	Availability of support for specific decision scenarios		<ul> <li>- increased efficiency?</li> <li>- cost reduction in the processes</li> </ul>
		Familiarity with model based decision making		- support for decision scenarios?
		Degree of willingness to use model within decision scenarios		- improved customer-orientatior
		Degree of improved customer-orientation		
	Dependence from IT-	Number of relevant IT-vendors that support model and number of users	n/a	-
	vendors	Degree of customization and standardisation	-	
		Level of industry commitment	-	
		Degree of compatibility to relevant standards	n/a	-
Benefits / Flexibility/integrati	Openness	Degree of possibility of integration with further reference models	n/a	-
on		Coverage of possible future business models	n/a	-
E	Expressive power	Degree of (ontological) completeness of modelling language		Do you think the modelling language is complete? If not: wh is messing?
	Relationship to other IT Artifacts	Availability of concepts that foster integration/transformation into other relevant representations	n/a	-
Benefits / Coordination/kno	Coordination	Degree of helping to overcome communication barriers within company		Do you think the model would help to overcome communication

	wledge		Degree of fostering communication with		barriers
	management		external partners to improve coordination of		- within your organisation?
			business processes Degree of fostering the establishment of inter-		- with external partners? Or even fosters the extablishment
			organisational coordination		of inter-organisational
			organisational coordination		coordination?
			Degree of contribution to internal dissemination of relevant knowledge		Do you think the model would contribute to - the dissemination of relevant
			Degree of contribution to cross-organisational exchange of knowledge		knowledge? - cross-organisational exchange of
		Knowledge	Degree of contribution towards a unified, enterprisewide terminology		knowledge? - a unified, enterprisewide terminology?
		management	Degree of supporting the development of relevant skills of employees		- support the development of relevant skills of employees? - support the incorporation of
			Degree of supporting the incorporation of relevant, external knowledge		relevant, external knowledge? - support the decrease of time to bring new empoloyees and
			Degree of supporting the decrease of time to bring new employees and business partners up to date		business partners up to date?
			Number of organisations that use the model	Model is freely available, set up with	-
		Spreading/Commitm	Number of vendors and service providers that support the model	world-wide available Microsoft Office tools and with standardizes notations	
	Protection of investments	ent	Degree of standardisation of modelling language Degree of standardisation of model		
	nivestinents				
		Technological	Degree of independence from a particular technology		
		change	Degree of supporting technologies that can be expected in near future		
ent			Degree of elaboration of structure for documentation (e.g., with design patterns)		Do you think that the documentation of the model is - elaborated enough?
тус		Understandability	Degree of comprehensiveness of documentation		- comprehensive?
Deployment			Availability of scenarios and examples	n/a	-

			Degree of familiarity with modelling language and terminology		Do you understand - the modelling language? - the terminology?
			Degree of intuitive access to graphical representation		Do you have intuitive access to the graphical representation?
			Availability of views for different groups of stakeholders		Are the views of the different stakeholders given?
			Amount of support for purposes relevant for users		Does the model support your business tasks?
		Appropriateness	Degree of support of technologies that can be expected in near future	n/a	-
			Degree of "Not invented here"-syndrome		How high is the willingness of applying models in general?
			Degree of reputation of model developers		Do you think the context of how the model was developed influences the potential application in your organisation?
		Attitude	Degree of resistance to organisational change		How high do you estimate the organisational change due to the application of the model in your organisation?
			Degree of resistance to cultural barriers		How high do you estimate the resistance or the cultural barriers to apply the model in your organisation?
		Definition	Degree of comprehensiveness of description of intended application domains		Do you think the description of the intended application is comprehensive?
	Definition	Degree of comprehensiveness of description of intended purposes		Do you think the description of the intended purpose is comprehensive?	
			Degree of assessing model elements to requirements		Do you think - the model meets the
Engineering		Explanation	Degree of justification/substantiation of design decisions		requirements? - the justification of the design decision is given?
Engi			Degree of discussed design compromises	n/a	-

			Degree of discussed resulting drawbacks	n/a	-
			Degree of discussed alternative approaches	n/a	-
			Level of formalization	BPMN, ERMN are standardized languages	-
			Level of extensibility		Do you think the model could be extended if necessary
		Language features	Level of supported conceptual views	model is a conceptual model	-
			Level of integration of views		Do you think it is important to integrate other views? If so: do you think this would be possible in this model?
		Level of tool support	n/a	-	
			Level of concepts to support the adaptation of models	n/a	-
			Level of concepts to support the concept to foster model integrity	n/a	-
			Degree of formal correctness/consistency		Do you assess the following aspects are given?
		Technical model	Degree of model architecture		<ul> <li>formal correctness</li> <li>consistency</li> <li>model architecture</li> </ul>
		features	Degree of use of classes	n/a	-
			Degree of generalisation/specialisation	n/a	-
			Degree of modularisation/encapsulation	n/a	-
		Evaluation of theories	Degree of precision of description of core concepts with respect to corresponding real world concepts	Validation by Thesis geri	-
			Degree of underlying assumptions	Validation by Thesis geri	-
			Degree of abstraction	Validation by Thesis geri	-
ical		Generic principles	Degree of originality	Validation by Thesis geri	-
Epistemological			Degree of judgement	Validation by Thesis geri	-
emc			Degree of subjective nature	Validation by Thesis geri	-
Epist		Critical distance	Degree of underlying decisions	Validation by Thesis geri	-

	Degree of bias through familiarity with modelling language	Validation by Thesis geri	-
	Availability of discussion of longterm goals of research	Validation by Thesis geri	-
	Availability of comparison with alternatives	Validation by Thesis geri	-
Scientific progress	Degree of elaboration of documentation of model with respect to generic principles	Validation by Thesis geri	-
	Degree of elaboration of documentation of longterm research goals	Validation by Thesis geri	-

### Derivation of questions based on consolidated guidelines of modelling principles (cf. subsection 3.2.6.4)

	Aspect	Remarks	Question
	Syntactic correctness: defines the consistency and completeness according to the requirements defined in the meta-model		Is the model consistent according to the meta- model? Is the model complete according to the meta- model?
Principle of (formal) correctness	Semantic correctness: means that the modelling structure and the behaviour is consistent with the real world (homomorphy)		Is the model consistent with the real-world?
I) co	Semantic consistency	are hard to be validated	-
rma	Currency	are hard to be validated	-
le of (fo	Horizontal consistency: the consistency on a described level within a model		Is the consistency within the model given?
Princip	Vertical consistency: consistency between described levels		Is the consistency between the different levels given?
e,	The estimation of the goal and the purpose of orientation is relevant	Relevance clarified in Awareness of Problem iteration	-
vanc	The object system or modelled elements are relevant		Are the modelled elements relevant?
Principle of Relevance	All relevant aspects from the real world were selected to be modeled		Are all relevant aspects from the real world modeled?
rinciple	The mapping relationships between the real world and the model are relevant		Are the mapping relationships between the real world and the model given?

	Model system or the application of the modelling method is relevant	Relevance clarified in Awareness of Problem iteration	-
Principle of economic efficiency	The relationship between the cost of the model (development, duration of use, sustainability and flexibility for adaptation without fundamental changes of model) and the benefit (increase in revenue) or reduction of cost by applying the model		Is the relationship between the cost of the applying the model and the benefit (reduction of cost) given?
Principle of systematic design	The model architecture and the metamodel encompass different compatible perspectives and/or views so that the inter-model consistency of structural and behavioural views and the possibility to integrate different component models in a model is given		Does the model encompass the relevant perspectives? Does the model include the relevant component models?
	Subjective clarity: if the model is clear to one model user (type)		Is the model clear to you?
	Intersubjective clarity: if the model is clear to all model users (user types)	-> Focus Group	-
	Clearl structure		Is the model clearly structured?
	Intuitively understood		Do you understand the model intuitively?
5	Well readable		Do you think the model is well readable?
of clari	Syntactical simplicity: using as few methodical constructs as necessary)		Do you think the model uses as few methodical constructs as necessary?
Principle of clarity	Semantic simplicity: depicting of only relevant aspects instead of the complete context including special cases		Do you think the model illustrates only the relevant aspects? If not: which aspects could be dropped?
	Recognizability of identities	n/a	-
>	The equivalences and compatibilities on the meta-model	n/a	-
of bilit	The equivalences and compatibilities on the model layer	n/a	-
ciple	Explicit definition and compliance with conventions	n/a	-
Principle of comparability	Consistent use of methods	n/a	-
Principl e of constru <sup>l</sup> ction adequa	Clear definition and consensus of the problem	Problem definition clarified in Awareness of Problem iteration	-

	Clear definition and consensus of the goal of the model usage	Goal definition clarified in Awareness of Problem iteration	-
	Clear definition and consensus of the name conventions	n/a	-
	Clear definition and consensus of the content (intention, meaning)		Is the intention and meaning of the model clear to you?
	Clear definition and consensus of the scope (extension, totality of the items)		Is the scope of the model clear to you?
acy	The adequacy and problem centredness of a language for the description of a specific context or problem		Do you think the language / notation is adequate?
of language adequacy	The correctness of use of syntax (the syntax has to be defined in the meta-model and complied with in the models; a model is correct, if the language of a model complies with the meta-model)		Is the syntax itself correct? Is the syntax correct according to the meta-model?
	The degree of formalization	ERM & BPMN are standardized	-
Principle	The language intelligibility (which depends on the experience of the model user)		Is the language intelligible to you?

## Appendix 15 – Consolidation of Derived Questions, Clustered

### by Categories

		Design objective	Epistemic objective
Categories	Questions Do you understand the model intuitively?	x	Ep
Clarity / Understanability	Do you have intuitive access to the graphical representation?	x	
anal	Is the intention and meaning of the model clear to you?	x	
lerst	Is the scope of the model clear to you?	x	
Unc	Do you think the description of the intended application is comprehensive?	x	
ity /	Do you think the description of the intended application is comprehensive?	x	
Clar	Do you think the justification of the design decision is given?	x	
ure/ bility	Is the model clearly structured?	x	
Structure/ Read-ability	Do you think the model is well readable?	x	
	Do you think the language / notation is adequate?	х	
5	Do you understand the modelling language?	x	
Notation	Do you think the modelling language is complete?	х	
Ő	Is the syntax itself correct?	х	
	Is the syntax correct according to the meta-model?	х	
	Do you assess the formal correctness is given?	x	
ncy	Is the model consistent according to the meta-model?	х	
Consistency	Is the model consistent with the real-world?	х	
Con	Is the consistency within the model given?	х	
	Is the consistency between the different levels given?	х	
Exten- dib.	Do you think the model could be extended if necessary	x	
	Are the modelled elements relevant?	х	
ic / nce	Are all relevant aspects from the real world modeled?	х	
Realistic , Relevance	Does the model support your business tasks?	x	
Realist	Does the model encompass the relevant perspectives?	х	
	Does the model include the relevant component models?	х	
te-	Is the model complete according to the meta-model?	х	
Com-plete- ness	Are the views of the different stakeholders given?	x	
Corr	Do you think it is important to integrate other views?	x	
uce the ax	Do you think the model uses as few methodical constructs as necessary?	x	
Reduce d to the max	Do you think the model illustrates only the relevant aspects?	x	
	Do you think that using Microsoft Office Programme is adequate?	x	
Docu-men- tation	Do you think that the documentation of the model is elaborated enough?	x	
Doc	Do you think that the documentation of the model is comprehensive?	x	

la	How high is the willingness of applying models in general?	x
Organisational mindset	How high do you estimate the resistance or the cultural barriers to apply the model in your organisation?	x
Organ mir	Do you think the context of how the model was developed influences the potential application in your organisation?	x
	Do you think the model would help to overcome communication barriers within your organisation?	x
Communication	Do you think the model would help to overcome communication barriers with external partners?	x
iun	Or even fosters the establishment of inter-organisational coordination?	х
Comn	Do you think the model would contribute to support the decrease of time to bring new empoloyees and business partners up to date?	x
	Do you think the model would contribute to a unified, enterprisewide terminology?	х
	Do you think the model would contribute to the dissemination of relevant knowledge?	x
Knowledge	Do you think the model would contribute to cross-organisational exchange of knowledge?	x
Know	Do you think the model would contribute to support the incorporation of relevant, external knowledge?	x
	Do you think the model would contribute to support the development of relevant skills of employees?	x
Need for training	How would you assess the need for training in order to apply the model based on the existing familiartiy with modelling language/terminology in your organisation?	x
Nee tra	How would you assess the need for training in order to apply the model based on the complexity of the model?	x
Mainte- nance	How high do you estimate the effort for internal and/or external skills for the model maintenance?	x
	How high do you assess the need for a strategic re-design in your organisation when applying the model?	x
Change	How high do you assess the need for organisational re-design when applying the model?	x
0	How high do you estimate the organisational change due to the application of the model in your organisation?	x
	Is the relationship between the cost of the applying the model and the benefit (reduction of cost) given?	x
	How would you assess the need for adaptation of the model to your organisation?	х
	Would you need further conceptual support for further adaptation?	х
refit	How would you assess the increased efficiency?	х
Cost-Benefit	How would you assess cost reduction in the processes?	х
Cost	How would you assess support for decision scenarios?	х
-	How would you assess improved customer-orientation?	х
	Do you think the model meets the requirements?	х
	According to your estimation: what would be the biggest benefit(s) when applying the model?	х

## Appendix 16 – Structuring of Questions as Basis for Evaluation

### Design objectives assessment -> Expert interviews (first evaluating iteration) Every Model (metamodel, reference model, component models)

Do you understand the model intuitively? / Do you have intuitive access to the graphical representation? If not: what is confusing?

Is the model clearly structured and well readable? If not: what is not clear?

Is the consistency within the model given? If not: what is not consistent?

Do you think the model could be extended if necessary? If not: why not?

Is the model consistent with the real-world? Are the mapping relationships between the real world and the model given? If not: what has to be added/changed?

Are the modelled elements relevant and are all relevant aspects and perspectives from the real world modeled? If not: what is missing or what should be dropped?

Do you think the model uses as few methodical constructs and aspects as necessary? If not: which aspects could be dropped?

Do you think the language / notation is adequate? / Is the language intelligible to you? / Do you understand the terminology? If not: what is unclear, missing or wrong?

### Procedure Reference Model specifically

Is the scope, the intended application and the purpose of the model clear to you? If not: what is unclear?

Is the model consistent and complete and the syntax correct according to the meta-model? If not: what is inconsistent, incomplete or incorrect?

Is the consistency between the different levels given? If not: what is inconsistent?

### Component Models specifically

Is the model consistent and complete and the syntax correct according to the meta-model?

### Documentation

Do you think that the documentation of the model is comprehensive and elaborated enough? If not: what is missing?

Do you think that using Microsoft Office Programmes (Excel and Visio) for applying the model is adequate? If not: what tools would you suggest?

### In-/Output Documents

Do you think that the application of Microsoft Excel is adequate for the input documents?

Is the structure of the input documentclear to you?

Do you think that the input document is complete?

Do you have any observations or comments on the input document ?

Is the structure of the input document clear to you?

Do you think that the input document is complete?

Do you have any observations or comments on the input document?

### Epistemic objectives assessment-> focus group discussions (second evaluating iteration)

#### **Decision-making**

Do you think the model would support decision-making scenarios?

#### **Customer-orientation**

Do you think the model would improve customer-orientation?

#### Communication

Do you think the model would help to overcome communication barriers within your organisation?

Do you think the model would help to overcome communication barriers with external partners?

### **Knowledge management**

Do you think the model would help to support knowledge management?

#### Cost-Benefit

How would you assess cost reduction in the processes?

Is the relationship between the cost of the applying the model and the benefit (reduction of cost) given?

How would you assess the need for adaptation of the model to your organisation?

#### Change

How high do you assess the need for a strategic re-design in your organisation when applying the model? How high do you assess the need for organisational re-design when applying the model?

#### Need for training

How would you assess the need for training in order to apply the model based on the existing familiartiy with modelling language/terminology in your organisation?

#### Need for maintenance

How high do you estimate the effort for internal and/or external skills for the model maintenance?

#### Benefit

According to your estimation, what would be the greatest benefit(s) when applying the model?

#### **Organisational mindset**

Do you think the context of how the model was developed influences the potential application in your organisation?

### Appendix 17 – Translation of Qualitative Interview Guideline of the First Iteration in the "Evaluating" Phase

Please note: As the interviews were conducted in the German-speaking part of Switzerland, the original guideline was applied in German (for the discussion of translation issues cf. section 3.4).

### **Guideline Expert Interviews Evaluation Phase**

Thank you very much for your availability and willingness to contribute to my PhD thesis and the development of the domain of ICT in Healthcare!

I have sent you the documentation including the metamodel, the reference model and the process models to be evaluated upfront. Did you have time to go through it?

<u>If so</u>: do you have specific need for clarification? Otherwise, I suggest we go through the interview guideline assessing your inputs and feedbacks.

<u>If not</u>: then let's go through the documentation together before we start with assessing your inputs and feedbacks.

If you do not wish to answer one of the questions, we can skip it and if you feel like interrupting or aborting the interview, you can indicate so at any time.

The content of the guideline follows the research done by Frank, U. (2007) Evaluation of Reference Models In: Reference Modeling für Business Systems Analysis. Fettke, Peter; Loos, Peter (eds.) Hershey: IDEA Group Publishing as well as Schütte, Reinhard (1998) Grundsätze ordnungsmässiger Referenzmodellierung – Konstruktion konfigurations- und anpassungsorientierter Modelle. Wiesbaden: Gabler.

The interview consists of three parts:

1 the models: metamodel, procedure reference model, component model

2 the documentation

3 the input documents

We start the evaluation with the assessment of your impression about the model with its component models. First, we will look at the **metamodel**.

### 1.1 Do you intuitively understand the model? Do you have intuitive access to the graphical representations?

Yes
No: What is not clear?
Comment:

### 1.2 According to your opinion, is the model well-structured and easily readable?

Yes
No: What is not clear?
Comment:

1.3 Do you think that the chosen notation / modelling language is adequate? Is the notation understandable and do you understand the terminology?

Yes
No: What is unclear, missing or wrong?
Comment:

### 1.4 Do you think that the consistency within the model is given?

	]Yes
	No: What is not consistent?
С	omment:

### 1.5 Do you think the model could be extended if necessary?

🗌 Yes	
🗌 No: Why	not?
Comment:	

### 1.6 Does the model, according to your opinion, correspond to the real world in practice? Are the relationships within the model realistic?

🗌 Yes

No: What should be added or changed? Comment:

### 1.7 Are the modelled elements according to your opinion relevant and/or are all relevant aspects and perspectives from the real world present in the model?

Yes

No: What is missing or should be omitted? Comment:

### 1.8 Do you think that the depicted areas and aspects in the model are reduced to the max? 🗌 Yes

No: What aspects should be omitted? Comment:

Let's now look at the procedure reference model.

### 2.1 According to your opinion, are the scope, the intended application and the goal of the model clear?

🗌 Yes No: What is not clear? Comment:

### 2.2 Do you intuitively understand the model? Do you have intuitive access to the graphical representations?

	Yes	
	No: What is	not clear?
С	omment:	

2.3 According to your opinion, is the model well-structured and easily readable?

	Yes
	No: What is not clear?
C	omment:

### 2.4 Do you think that the chosen notation / modelling language is adequate? Is the notation understandable and do you understand the terminology?

🗌 Yes No: What is unclear, missing or wrong? Comment:

### 2.5 Is the model according to your opinion consistent and the syntax according to the metamodel

CC	л	e	Cι	ſ
	ΙY	'e	s	

No: What is unclear, missing or wrong? Comment:

### 2.6 Do you think that the consistency within the model is given?

	Yes
	No: What is not consistent?
C	omment:

### 2.7 According to your opinion, is the consistency between the different levels given?

Yes	
No.	V

No: What is not consistent?
Comment:

### 2.8 Do you think the model could be extended if necessary?

	Yes		
		Why	not?
С	omm	ent:	

### 2.9 Does the model, according to your opinion, correspond to the real world in practice? Are the relationships within the model realistic?

_ Yes
No: What should be added or changed?
Comment:

2.10 Are the modelled elements according to your opinion relevant and/or are all relevant aspects and perspectives from the real world present in the model?

🗌 Yes

No: What is missing or should be omitted? Comment:

### 2.11 Do you think that the depicted areas and aspects in the model are reduced to the max?

Yes
 No: What aspects should be omitted?
 Comment:

Let's now look at the **component model**.

### 3.1 Do you intuitively understand the model? Do you have intuitive access to the graphical representations?

Yes
 No: What is not clear?
 Comment:

### 3.2 According to your opinion, is the model well-structured and easily readable?

Yes No: What is not clear? Comment:

### 3.3 Do you think that the chosen notation / modelling language is adequate? Is the notation understandable and do you understand the terminology?

res			
🗌 No: What is	unclear,	missing	or wrong?
Comment:			

### 3.4 Is the model according to your opinion consistent and the syntax according to the metamodel correct?

Yes
No: What is unclear, missing or wrong?
Comment:

### 3.5 Do you think that the consistency within the model is given?

	Yes
	No: What is not consistent?
С	omment:

### 3.6 Do you think the model could be extended if necessary?

Yes No: Why not? Comment:

### 3.7 Does the model, according to your opinion, correspond to the real world in practice? Are the relationships within the model realistic?

∐ Yes

No: What should be added or changed? Comment:

### 3.8 Are the modelled elements according to your opinion relevant and/or are all relevant aspects and perspectives from the real world present in the model?

- | Yes
- No: What is missing or should be omitted? Comment:

### 3.9 Do you think that the depicted areas and aspects in the model are reduced to the max?

Yes
No: What aspects should be omitted?
Comment:

Let us continue with assessing the **documentation of the model**.

### 4.1 Do you think that the model documentation is comprehensible in general?

🗌 Yes

No: What is unclear/missing? Comment:

**4.2 Do you think that the model documentation is precise and justified enough?** 

Comment:

4.3 Do you think that the use of Microsoft Office Visio for the application of the model is adequate?  $\hfill Yes$ 

No: What else would you suggest instead?
Comment:

To conclude with, let's assess at input documents of the model.

## 5.1 Do you think that the application of Microsoft Excel is adequate for the input documents? $\hfill Yes$

No: What else would you suggest instead? Comment:

----

### 5.2 Is the structure of the input document "KPI\_Stakeholder\_Assessment\_Checklist.xlsx" clear to you?

Yes
No: What is unclear/missing?
Comment:

### 5.3 Do you think that the input document "KPI\_Stakeholder\_Assessment\_Checklist.xlsx" is complete?

🗌 Yes	
No: What is	missing?
Comment:	

### 5.4 Do you have any observations or comments on the input document "KPI\_Stakeholder\_Assessment\_Checklist.xlsx"?

No	
Yes,	namely:

---

### 5.5 Is the structure of the input document "Record\_for\_analysis+specification\_(template)" clear to you?

☐ Yes No: What is unclear/missing?

Comment:

### 5.6 Do you think that the input document "Record\_for\_analysis+specification\_(template)" is complete?

Yes
No: What is missing?
Comment:

### 5.7 Do you have any observations or comments on the input document "Record\_for\_analysis+specification\_(template)"?

🗌 No	
🗌 Yes,	namely:

Thank you very much for your time and your expertise!

After conducting all the expert interviews, I'll update the model according to the findings. It will then once again be evaluated. With your permission, I will contact you again – maybe you'll be able to contribute one last time to this project.

In any case: I will provide you with the output of my research if you are interested – just let me know.

### Appendix 18 – Extract of Example of Anonymized Interview Transcript of Interview in the First Iteration of the "Evaluating" Phase

Please note: As the interviews were conducted with German-speaking experts, the interviews were held and recorded in German; for documentation reasons within this thesis, the transcripts were translated into English (for the discussion of translation issues cf. section 3.4).

#### Transcript 4 Expert Interviews Evaluation Phase [...] NG: Do you intuitively understand the model? Do you have intuitive access to the graphical representations? [2.2]

I: I don't know this notation and it wasn't very easy to me to understand. But thinking about it I think it is clear.

NG: According to your opinion, is the model well-structured and easily readable? [2.3] I: Yes.

NG: Do you think that the chosen notation / modelling language is adequate? Is the notation understandable and do you understand the terminology? [2.4]

I: I personally haven't used it in detail. But it is a known notation so I think it is good.

### NG: Is the model according to your opinion consistent and the syntax according to the meta-model correct? [2.5]

I: The question about the Transaction has to be checked and my question is, where the Process is in the model – I think there should be a representation of this.

I doubt if the statement that it is possible to enter in any point is correct. I believe there is a logical, sequential procedure to be followed in order to succeed.

#### NG: Do you think that the consistency within the model is given? [2.6]

I: Yes but noting again that I'm not sure if the arrows can be applied as easily as illustrated here. If this is the case, then it is consistent in my opinion.

#### **NG: According to your opinion, is the consistency between the different levels given? [2.7]** I: I think so.

NG: Do you think the model could be extended if necessary? [2.8] I: Yes, I like this.

### NG: Does the model, according to your opinion, correspond to the real world in practice? Are the relationships within the model realistic? [2.9]

I: Yes I think so. The question is, how much effort would it need and what else should be added.

### NG: Are the modelled elements according to your opinion relevant and/or are all relevant aspects and perspectives from the real world present in the model? [2.10] I: Yes it makes sense.

NG: Do you think that the depicted areas and aspects in the model are reduced to the max? [2.11] I: Yes, I think so.

NG: Let's now look at the component model. Do you intuitively understand the model? Do you have intuitive access to the graphical representations? [3.1] I: Yes.

**NG: According to your opinion, is the model well-structured and easily readable?** [3.2] I: Yes – if the symbols of Transaction and Process are corrected.

NG: Do you think that the chosen notation / modelling language is adequate? Is the notation understandable and do you understand the terminology? [3.3] I: Yes

NG: Is the model according to your opinion consistent and the syntax according to the meta-model correct? [3.4]

I: I saw, that in 2.4.2.1 there is a "No" missing on the arrow between step II.R4 and the end. But other than that I found no errors.

NG: Do you think that the consistency within the model is given? [3.5] I: Yes

NG: Do you think the model could be extended if necessary? [3.6] I: Yes

### NG: Does the model, according to your opinion, correspond to the real world in practice? Are the relationships within the model realistic? [3.7]

I: At first sight, I think so. How it specifically would be implemented is another question.

NG: Are the modelled elements according to your opinion relevant and/or are all relevant aspects and perspectives from the real world present in the model? [3.8] I: Yes, I think so.

NG: Do you think that the depicted areas and aspects in the model are reduced to the max? [3.9] I: Yes.

### NG: Let us continue with assessing the documentation of the model. Do you think that the model documentation is comprehensible in general? [4.1]

I: Yes it is comprehensible. What I had trouble with is the notation where I had to go back and forth.

### NG: Do you think that the model documentation is precise and justified enough? [4.2]

I: I would have liked more indication about goal and objectives of it all. In the beginning it was hard for me to get into the subject, the whole context, what's the goal. So the derivation of it would have helped me. If someone has no clue about it, it would be difficult to orient themselves.

### NG: Do you think that the use of Microsoft Office Visio for the application of the model is adequate? [4.3]

I: It is good as a widespread software.

NG: To conclude with, let's assess at input documents of the model. Do you think that the application of Microsoft Excel is adequate for the input documents? [5.1] I: Yes, it's good.

### NG: Is the structure of the input document "KPI\_Stakeholder\_Assessment\_Checklist.xlsx" clear to you? [5.2]

I: Once I got into it, it was comprehensible. Particularly the interlink between the two documents. In the beginning, I wasn't sure about the connection of the two documents. But afterwards it became clear.

### NG: Do you think that the input document "KPI\_Stakeholder\_Assessment\_Checklist.xlsx" is complete? [5.3]

I: Yes, I think there is already a lot on it. However, when applying it, I would reduce the things that I wouldn't need or expand it in an area when necessary. A grouping function within Excel could support that. But I think to have the overall spectrum is good like that. Handling the Excel will then depend on the skills of the individual user.

### NG: Do you have any observations or comments on the input document

"KPI\_Stakeholder\_Assessment\_Checklist.xlsx"? [5.4] I: No

### NG: Is the structure of the input document "Record\_for\_analysis+specification\_(template)" clear to you? [5.5]

I: I see that all comes together in this file. However, in the beginning it was hard to understand how the different steps come together. But I don't know how it could be done in an easier way. Because once it becomes clear, it is comprehensive. The abbreviations were sometimes a bit confusing in the beginning. But bringing the whole thin together is complex and I wouldn't know how to make it simpler because otherwise something would be missing. But one has to be aware that it takes some time to dive in. It think it would be interesting to have specific, simple example which goes through the different documents and steps so it is visible, what the whole context is. But I would leave it all together as it is now.

### NG: Do you think that the input document "Record\_for\_analysis+specification\_(template)" is complete? [5.6]

I: I think so. The essential thing is that it has to be done in practice.

### Appendix 19 – A Priori Categories Applied for Analysis in the First Iteration of the "Evaluating" Phase, Clustered by Artefacts

### 1 Metamodel

- 1.1 Understandability/intuitive access
- 1.2 Structure/Readability
- 1.3 Adequacy of notation/modelling language
- 1.4 Consistency within the model
- 1.5 Extensibility
- 1.6 Realistic/Correspondence to real world practice
- 1.7a Relevance
- 1.7b Completeness
- 1.8 Reduced to the max

### 2 Procedure Reference Model

- 2.1 Clarity of scope and goal
- 2.2 Understandability/intuitive access
- 2.3 Structure/Readability
- 2.4 Adequacy of notation/modelling language
- 2.5 Consistency of syntax with metamodel
- 2.6 Consistency within the model
- 2.7 Consistency between the levels
- 2.8 Extensibility
- 2.9 Realistic/Correspondence to real world practice
- 2.10a Relevance
- 2.10b Completeness
- 2.11 Reduced to the max

### **3 Component Models**

- 3.1 Understandability/intuitive access
- 3.2 Readability
- 3.3 Adequacy of notation/modelling language
- 3.4 Consistency of syntax with metamodel
- 3.5 Consistency
- 3.6 Extensibility
- 3.7 Realistic/Correspondence to real world practice
- 3.8a Relevance
- 3.8b Completeness
- 3.9 Reduced to the max

### 4. Documentation

- 4.1 Comprehensibility
- 4.2 Precision/Justification
- 4.3 Adequacy of Microsoft Office Visio

### 5. Input Documents

5.1 Adequacy of Microsoft Office Excel

Input document Excel 1

5.2 Clarity

5.3 Completeness

5.4 Observations

Input document Excel 2

5.5 Clarity

5.6 Completeness

5.7 Observations

# Appendix 20 – Codes Applied During Qualitative Analysis in the First Iteration of the "Evaluating" Phase

Please note: Based on the translated interview transcripts and again for documentation reasons, the analysis and the coding were conducted in English (for the discussion of translation issues cf. section 3.4).

Dokumente	430
• 🗹 Transcript 1	65
Transcript 2	66
Transcript 3	51
🛯 🗏 Transcript 4	53
Transcript 5	44
• 🗏 Transcript 6	45
• Transcript 7	62
Transcript 8	44

### 🗙 📲 Codesystem

### 🗙 📲 1 Metamodel

- > •= 1.1 Understandability/intuitive access given
  - •= 1.2 Structure/Readability given
- > •= 1.3 Adequacy of notation/modelling language given
- I.4 Consistency given
- > •••• 1.5 Extensibility given
- > I.6 Realistic/Correspondence to real world practice given
- I.7a Relevance given
  - •• 1.7b Completeness given
  - •= 1.8 Reduced to the max
- 2 Procedure Reference Model
  - > •= 2.1 Clarity of scope and goal given
  - > •= 2.2 Understandability/intuitive access given
  - > 2.3 Structure/Readability given
    - •= 2.4 Adequacy of notation/modelling language given
  - > •= 2.5 Consistency of syntax with metamodel given
  - > •= 2.6 Consistency within the model given
  - > •= 2.7 Consistency between the levels given
  - •= 2.8 Extensibility given
  - > •= 2.9 Realistic/Correspondence to real world practice given
    - •= 2.10a Relevance given
    - •= 2.10b Completeness given
  - > •== 2.11 Reduced to the max
- ✓ 3 Component Models
  - •= 3.1 Understandability/intuitive access given
    - 3.2 Readability given
    - •= 3.3 Adequacy of notation/modelling language given
  - > •= 3.4 Consistency of syntax with metamodel given
  - •= 3.5 Consistency given
    - 3.6 Extensibility given
  - > •= 3.7 Realistic/Correspondence to real world practice given
  - •= 3.8a Relevance given
  - •= 3.8b Completeness given
  - •= 3.9 Reduced to the max
- ✓ 4 Documentation
  - •==4.1 Comprehensibility given
  - •= 4.2 Precision/Justification given
  - > 4.3 Adequacy of Microsoft Office Visio given
- ✓ •≡ 5. Input Documents
  - > •= 5.1 Adequacy of Microsoft Office Excel given
  - ✓ Input document Excel 1
    - •= 5.2 Clarity of structure given
      - •= 5.3 Completeness of document given
    - > 5.4 Observations
  - ✓ Input document Excel 2

    - > •= 5.5 Clarity of structure given
    - •= 5.6 Completeness of document given
    - •= 5.7 Observations

List of Codes	#
	430
1 Metamodel	0
1.1 Understandability/intuitive access given	8
Check understandability of Attribute, Iteration and Transaction	1
Check necessity for documentation for practical application	2
Model knowhow necessary	1
Focus to understand needed	1
Time to understand needed	2
1.2 Structure/Readability given	8
1.3 Adequacy of notation/modelling language given	7
Check about two-directed ERM notation	1
Check if both in BPMN	1
No experience with ERM	1
1.4 Consistency given	8
"Transaction" not clear	3
1.5 Extensibility given	7
Check indication who would extend	1
1.6 Realistic/Correspondence to real world practice given	3
For complex processes	1
Should be tested in practice	1
Not for all hospital stakeholders	1
Depending on effort-benefit situtaion	1
Not in current practice	3
IT not in the lead	1
Late involvement of IT	2
Little documentation	1
No good documentation tools	1
No time to document	1
It would be good in an ideal world	4
1.7a Relevance given	8
For software evaluation	1
Basis for common understanding for discussions/developments	1
Documentation possibility	1
1.7b Completeness given	7
1.8 Reduced to the max	7
2 Procedure Reference Model	0
2.1 Clarity of scope and goal given	5
Importance and time need has to be clear	1
Combination with documentation good	2
Benefit of it not very clear	2
Time to read/understand needed	2
2.2 Understandability/intuitive access given	6
Check indication of In-/Output documents being Excels	1
Scenarios would help for practical application	1
Check indication of starting point	1

Check 3D model illustration       1         Consistent colours would help       2         Ensure visibility when printed in b/w       1         Examples of scenarios would be good       1         Check if really no specific starting point + specific procedure       2         Together with documentation       2         2.3 Structure/Readability given       7         Use room of sheet better       1         Text should be more dominant than lines       1         Check better visibility of IDs       1         Text of component models should be readable at least when zoomi       2         Switching between Excel and model difficult       1         ID abbreviations not explained enough / should be improved       2         Differentiation I as letter and Roman number       1         Check neation of Transactoin       3         2.4 Adequacy of notation/modelling language given       8         2.5 Consistency within the model given       7         Check notation of Transactoin       1         Check definition of "Activity"       1         Check definiticon of "Activity"       1		
Ensure visibility when printed in b/w1Examples of scenarios would be good1Check if really no specific starting point + specific procedure2Together with documentation22.3 Structure/Readability given7Use room of sheet better1Text should be more dominant than lines1Check better visibility of IDS1Text of component models should be readable at least when zoomi2Switching between Excel and model difficult11D abbreviations not explained enough / should be improved2Differentiation I as letter and Roman number12.4 Adequacy of notation/modelling language given82.5 Consistency of syntax with metamodel given32.6 Consistency of syntax with metamodel given7Check notation of Transactoin32.6 Consistency within the model given7Check indicated freedom of procedure as indicated by arrows1Check indicated freedom of procedure as indicated by arrows1Check after corrections12.9 Realistic/Correspondence to real world practice given7Should be tested in practic1The question is the effort-benefit relationship1In ideal world systematical application32.10a Relevance given72.10b Completeness given72.10a Relevance given72.10b Completeness given72.10b Completeness given72.10b Completeness given72.10b Completenes given7<	Check 3D model illustration	1
Examples of scenarios would be good1Check if really no specific starting point + specific procedure2Together with documentation22.3 Structure/Readability given7Use room of sheet better1Text should be more dominant than lines1Check better visibility of IDs1Text of component models should be readable at least when zoomi2Switching between Excel and model difficult110 abbreviations not explained enough / should be improved2Differentiation I as letter and Roman number12.4 Adequacy of notation/modelling language given82.5 Consistency of syntax with metamodel given5Check representation of "Process"1Check notation for arrows for association1Check indicated freedom of procedure as indicated by arrows1Check difficition of "Activity"1Check difficition of "Activity"1Check indicated free order of procedure as indicated by arrows12.7 Consistency between the levels given6Has to be rechecked after corrections111Check infinition of "Activity"1Check difficition of association112.8 Extensibility given82.9 Realistic/Correspondence to real world practice given7Should be tested in practice112In ideal world systematical application32.10b Completeness given72.11 Reduced in dy systematical application113Chack dropping lines i	Consistent colours would help	2
Check if really no specific starting point + specific procedure       2         Together with documentation       2         2.3 Structure/Readability given       7         Use room of sheet better       1         Text should be more dominant than lines       1         Check better visibility of IDs       1         Text of component models should be readable at least when zoomi       2         Switching between Excel and model difficult       1         ID abbreviations not explained enough / should be improved       2         Differentiation I as letter and Roman number       1         2.4 Adequacy of notation/modelling language given       8         2.5 Consistency of syntax with metamodel given       7         Check nepresentation of "Process"       1         1       Check notation for arrows for association       1         1       Check indicated freedom of procedure as indicated by arrows       1         1       Check indicated free corrections       1         2.7 Consistency between the levels given       6       1         2.8 Extensibility given       8       2.9 Realistic/Correspondence to real world practice given       7         Should be tested in practice       1       1       1         1       The question is the effort-benefit relationsh	Ensure visibility when printed in b/w	1
Together with documentation       2         2.3 Structure/Readability given       7         Use room of sheet better       1         Text should be more dominant than lines       1         Check better visibility of Ios       1         Text of component models should be readable at least when zoomi       2         Switching between Excel and model difficult       1         ID abbreviations not explained enough / should be improved       2         Differentiation I as letter and Roman number       1         2.4 Adequacy of notation/modelling language given       8         2.5 Consistency of syntax with metamodel given       5         Check notation of "Process"       1         Check notation for arrows for association       1         Check notation of rorastoris for association       1         Check indicated freedom of procedure as indicated by arrows       1         Check indicated freedom of procedure as indicated by arrows       1         Check indicated free corrections       1         2.7 Consistency between the level given       6         Has to be rechecked after corrections       1         1.7 The question is the effort-benefit relationship       1         1.7 The question is the effort-benefit relationship       1         1.7 Involved too late	Examples of scenarios would be good	1
2.3 Structure/Readability given       7         Use room of sheet better       1         Text should be more dominant than lines       1         Check better visibility of Ibs       1         Text of component models should be readable at least when zoomi       2         Switching between Excel and model difficut       1         ID abbreviations not explained enough / should be improved       2         Differentiation I as letter and Roman number       1         2.4 Adequacy of notation/modelling language given       8         2.5 Consistency of syntax with metamodel given       7         Check notation of Transactoin       3         2.6 Consistency within the model given       7         Check notation of activity"       1         Check representation of "process"       1         Check definition of adjuettivity"       1         Check definition of adjuettivity"       1         Check definition of adjuettivity"       8         2.7 Consistency between the levels given       6         Has to be rechecked after corrections       1         2.8 Extensibility given       8         2.9 Realistic/Correspondence to real world practice given       7         Should be tested in practice       1         In ideal world systematical applic	Check if really no specific starting point + specific procedure	2
Use room of sheet better1Text should be more dominant than lines1Check better visibility of IDs1Text of component models should be readable at least when zoomi2Switching between Excel and model difficult1ID abbreviations not explained enough / should be improved2Differentiation I as letter and Roman number12.4 Adequacy of notation/modelling language given82.5 Consistency of syntax with metamodel given5Check representation of "Process"1Check notation for arrows for association1Check notation of rarows for association1Check indicated freedom of procedure as indicated by arrows1Check definition of "Activity"1Check right of yeinen6Has to be rechecked after corrections12.9 Realistic/Correspondence to real world practice given7Should be tested in practice5IT involved too late2Not in current practice1In ideal world systematical application32.10b Relevance given72.11 Reduced to the max7Reduce In-/Output docu symbol in process illustratio13.2 Check dropping lines if possible or show them thinner1Check dropping lines if possible or show them thinner11Check dropping lines if possible or show them thinner13.3 Ludnerstandability/Intuitive access given73.4 Consistency of syntax with metamodel given73.4 Consistency of syntax with met	Together with documentation	2
Instruction       Image: Construction         Instruction       Image: Construction         Image: Construction       Image: Construction         Image: Constructin       Image: Construction	2.3 Structure/Readability given	7
Check better visibility of IDs       1         Text of component models should be readable at least when zoomi       2         Switching between Excel and model difficult       1         ID abbreviations not explained enough / should be improved       2         Differentiation I as letter and Roman number       1         2.4 Adequacy of notation/modelling language given       8         2.5 Consistency of syntax with metamodel given       7         Check notation of Transactoin       3         2.6 Consistency within the model given       7         Check notation for arrows for association       1         Check notation of "Activity"       1         Check definition of association       1         2.7 Consistency between the levels given       6         Has to be rechecked after corrections       1         2.8 Extensibility given       7         Should be tested in practice       1         The question is the effort-benefit relationship       1         IT involved to late       2         Missing awareness of IT involvement       1         In ideal world systematical applicatoin       <	Use room of sheet better	1
Text of component models should be readable at least when zoomi2Switching between Excel and model difficult1ID abbreviations not explained enough / should be improved2Differentiation I as letter and Roman number12.4 Adequacy of notation/modelling language given82.5 Consistency of syntax with metamodel given5Check representation of "roccess"1Check notation for arrows for association32.6 Consistency within the model given7Check notation for arrows for association1Check indicated freedom of procedure as indicated by arrows1Check indicated freedom of procedure as indicated by arrows1Check "process" in legend12.7 Consistency between the levels given6Has to be rechecked after corrections12.8 Extensibility given82.9 Realistic/Correspondence to real world practice given7Should be tested in practice1The question is the effort-benefit relationship1IT involved too late2Missing awareness of IT involvement1In ideal world systematical applicatoin32.10b Relevance given72.11R Reduced to the max7Reduce In-/Output document text1Check dropping lines if possible or show them thinner1Check dropping of in-/output docu symbol in process illustratio13.2 Component Models03.3.1 Understandability/intuitive access given7Time needed to get into context <td>Text should be more dominant than lines</td> <td>1</td>	Text should be more dominant than lines	1
Switching between Excel and model difficult1ID abbreviations not explained enough / should be improved2Differentiation I as letter and Roman number12.4 Adequacy of notation/modelling language given82.5 Consistency of syntax with metamodel given5Check representation of "Process"1Check notation of Transactoin32.6 Consistency within the model given7Check notation for arrows for association1Check notation for arrows for association1Check definition of "Activity"1Check definition of "Activity"1Check definition of "Activity"12.7 Consistency between the levels given6Has to be rechecked after corrections12.8 Extensibility given82.9 Realistic/Correspondence to real world practice given7Should be tested in practice1IT involved too late2In small contexts steps are summarised1In ical world systematical application32.100 Relevance given72.11 Reduced to the max7Reduce In-/Output document text1Check dropping lines if possible or show them thinner1Check dropping of in-/output docu symbol in process illustratio13.2 Adequacy of notation/modelling language given73.3 Adequacy of notation/modelling language given73.4 Consistency of syntax with metamodel given7	Check better visibility of IDs	1
Switching between Excel and model difficult1ID abbreviations not explained enough / should be improved2Differentiation I as letter and Roman number12.4 Adequacy of notation/modelling language given82.5 Consistency of syntax with metamodel given5Check representation of "Process"1Check notation of Transactoin32.6 Consistency within the model given7Check notation for arrows for association1Check notation for arrows for association1Check definition of "Activity"1Check definition of "Activity"1Check definition of "Activity"12.7 Consistency between the levels given6Has to be rechecked after corrections12.8 Extensibility given82.9 Realistic/Correspondence to real world practice given7Should be tested in practice1IT involved too late2In small contexts steps are summarised1In ical world systematical application32.100 Relevance given72.11 Reduced to the max7Reduce In-/Output document text1Check dropping lines if possible or show them thinner1Check dropping of in-/output docu symbol in process illustratio13.2 Adequacy of notation/modelling language given73.3 Adequacy of notation/modelling language given73.4 Consistency of syntax with metamodel given7	Text of component models should be readable at least when zoomi	2
ID abbreviations not explained enough / should be improved       2         Differentiation I as letter and Roman number       1         2.4 Adequacy of notation/modelling language given       8         2.5 Consistency of syntax with metamodel given       5         Check representation of "Process"       1         Check notation of Transactoin       3         2.6 Consistency within the model given       7         Check notation for arrows for association       1         Check indicated freedom of procedure as indicated by arrows       1         Check definition of "Activity"       1         Check definition of "Activity"       1         Check indicated freedom of procedure as indicated by arrows       1         Check indicated freedom of procedure as indicated by arrows       1         Check definition of "Activity"       1         Check definition of "Activity"       1         2.7 Consistency between the levels given       6         Has to be rechecked after corrections       1         2.8 Extensibility given       8         2.9 Realistic/Correspondence to real world practice given       7         Should be tested in practice       1         IT involved too late       2         Missing awareness of IT involvement       1		1
Differentiation I as letter and Roman number12.4 Adequacy of notation/modelling language given82.5 Consistency of syntax with metamodel given5Check representation of "Process"1Check notation of Transactoin32.6 Consistency within the model given7Check notation for arrows for association1Check notation of procedure as indicated by arrows1Check definition of "Activity"1Check definition of "Activity"12.7 Consistency between the levels given6Has to be rechecked after corrections12.8 Extensibility given82.9 Realistic/Correspondence to real world practice given7Should be tested in practice1The question is the effort-benefit relationship1IT involved too late2Missing awareness of IT involvement1Not in current practice5In nideal world systematical applicatoin32.10 Reduced to the max7Reduce In-//output document text1Check dropping lines if possible or show them thinner1Check dropping lines if possible or show them thinner13.1 Understandability//intuitive access given7Time needed to get into context33.2 Adequacy of notation/modelling language given73.3 Adequacy of syntax with metamodel given7	-	2
2.5 Consistency of syntax with metamodel given5Check representation of "Process"1Check notation of Transactoin32.6 Consistency within the model given7Check notation for arrows for association1Check indicated freedom of procedure as indicated by arrows1Check definition of "Activity"1Check definition of "Activity"1Check definition of "Activity"1Check definition of "Activity"12.7 Consistency between the levels given6Has to be rechecked after corrections12.8 Extensibility given82.9 Realistic/Correspondence to real world practice given7Should be tested in practice1The question is the effort-benefit relationship1IT involved too late2Missing awareness of IT involvement1In ideal world systematical applicatoin32.108 Relevance given72.118 Reduce to the max7Reduce In-/Output document text1Check dropping lines if possible or show them thinner1Check dropping of in-/output docu symbol in process illustratio13 Component Models03.1 Understandability/intuitive access given7Time needed to get into context13.2 Readability given83.3 Adequacy of notation/modelling language given73.4 Consistency of syntax with metamodel given7		1
2.5 Consistency of syntax with metamodel given5Check representation of "Process"1Check notation of Transactoin32.6 Consistency within the model given7Check notation for arrows for association1Check indicated freedom of procedure as indicated by arrows1Check definition of "Activity"1Check definition of "Activity"1Check definition of "Activity"1Check definition of "Activity"12.7 Consistency between the levels given6Has to be rechecked after corrections12.8 Extensibility given82.9 Realistic/Correspondence to real world practice given7Should be tested in practice1The question is the effort-benefit relationship1IT involved too late2Missing awareness of IT involvement1In ideal world systematical applicatoin32.108 Relevance given72.118 Reduce to the max7Reduce In-/Output document text1Check dropping lines if possible or show them thinner1Check dropping of in-/output docu symbol in process illustratio13 Component Models03.1 Understandability/intuitive access given7Time needed to get into context13.2 Readability given83.3 Adequacy of notation/modelling language given73.4 Consistency of syntax with metamodel given7	2.4 Adequacy of notation/modelling language given	8
Check representation of "Process"1Check notation of Transactoin32.6 Consistency within the model given7Check notation for arrows for association1Check indicated freedom of procedure as indicated by arrows1Check definition of "Activity"1Check definition of "Activity"1Check definition of "Activity"1Check ''process'' in legend12.7 Consistency between the levels given6Has to be rechecked after corrections12.8 Extensibility given82.9 Realistic/Correspondence to real world practice given7Should be tested in practice1The question is the effort-benefit relationship1IT involved too late2Missing awareness of IT involvement1In indeal world systematical applicatoin32.100 Completeness given72.111 Reduced to the max7Check dropping lines if possible or show them thinner1Check dropping in-/output document text13 Component Models03.1 Understandability/intuitive access given7Time needed to get into context13.2 Readability given83.3 Adequacy of notation/modelling language given73.4 Consistency of syntax with metamodel given7		5
Check notation of Transactoin32.6 Consistency within the model given7Check notation for arrows for association1Check notation for arrows for association1Check definition of "Activity"1Check definition of "Activity"1Check "process" in legend12.7 Consistency between the levels given6Has to be rechecked after corrections12.8 Extensibility given82.9 Realistic/Correspondence to real world practice given7Should be tested in practice1The question is the effort-benefit relationship1IT involved too late2Missing awareness of IT involvement1Not in current practice5In ideal world systematical applicatoin32.10b Completeness given72.11 Reduced to the max7Check dropping lines if possible or show them thinner1Check dropping of in-/output docu symbol in process illustratio13.1 Understandability/intuitive access given7Time needed to get into context13.2 Readability given83.3 Adequacy of notation/modelling language given73.4 Consistency of syntax with metamodel given7		
2.6 Consistency within the model given7Check notation for arrows for association1Check indicated freedom of procedure as indicated by arrows1Check definition of "Activity"1Check "process" in legend12.7 Consistency between the levels given6Has to be rechecked after corrections12.8 Extensibility given82.9 Realistic/Correspondence to real world practice given7Should be tested in practice1The question is the effort-benefit relationship1IT involved too late2Missing awareness of IT involvement1Not in current practice5In ideal world systematical applicatoin32.100 Completeness given72.11 Reduced to the max7Check dropping lines if possible or show them thinner1Check dropping of in-/output docu symbol in process illustratio13.1 Understandability/intuitive access given7Time needed to get into context13.2 Readability given83.3 Adequacy of notation/modelling language given73.4 Consistency of syntax with metamodel given7		3
Check notation for arrows for association1Check indicated freedom of procedure as indicated by arrows1Check definition of "Activity"1Check "process" in legend12.7 Consistency between the levels given6Has to be rechecked after corrections12.8 Extensibility given82.9 Realistic/Correspondence to real world practice given7Should be tested in practice1The question is the effort-benefit relationship1IT involved too late2Missing awareness of IT involvement1In ideal world systematical applicatoin32.10a Relevance given72.10b Completeness given72.11 Reduced to the max7Reduce In-/Output document text1Check dropping lines if possible or show them thinner1Check dropping of in-/output docu symbol in process illustratio13.2 Component Models03.1 Understandability/intuitive access given7Time needed to get into context13.2 Readability given83.3 Adequacy of notation/modelling language given73.4 Consistency of syntax with metamodel given7		
Check indicated freedom of procedure as indicated by arrows1Check definition of "Activity"1Check "process" in legend12.7 Consistency between the levels given6Has to be rechecked after corrections12.8 Extensibility given82.9 Realistic/Correspondence to real world practice given7Should be tested in practice1The question is the effort-benefit relationship1IT involved too late2Missing awareness of IT involvement1In ideal world systematical applicatoin32.10a Relevance given72.10b Completeness given72.11 Reduced to the max7Reduce In-/Output document text1Check dropping lines if possible or show them thinner13 Component Models03.1 Understandability/intuitive access given7Time needed to get into context13.2 Readability given83.3 Adequacy of notation/modelling language given73.4 Consistency of syntax with metamodel given7		
Check definition of "Activity"1Check "process" in legend12.7 Consistency between the levels given6Has to be rechecked after corrections12.8 Extensibility given82.9 Realistic/Correspondence to real world practice given7Should be tested in practice1The question is the effort-benefit relationship1IT involved too late2Missing awareness of IT involvement1Not in current practice5In ideal world systematical applicatoin32.10a Relevance given72.11 Reduced to the max7Check dropping lines if possible or show them thinner1Check dropping of in-/output docu symbol in process illustratio13 Component Models03.1 Understandability/intuitive access given7Time needed to get into context13.2 Readability given83.3 Adequacy of notation/modelling language given73.4 Consistency of syntax with metamodel given7		
Check "process" in legend12.7 Consistency between the levels given6Has to be rechecked after corrections12.8 Extensibility given82.9 Realistic/Correspondence to real world practice given7Should be tested in practice1The question is the effort-benefit relationship1IT involved too late2Missing awareness of IT involvement1Not in current practice5In ideal world systematical applicatoin32.10a Relevance given72.10b Completeness given72.11 Reduced to the max7Check dropping lines if possible or show them thinner1Check dropping of in-/output docu symbol in process illustratio13 Component Models03.1 Understandability/intuitive access given7Time needed to get into context13.2 Readability given83.3 Adequacy of notation/modelling language given73.4 Consistency of syntax with metamodel given7		
2.7 Consistency between the levels given6Has to be rechecked after corrections12.8 Extensibility given82.9 Realistic/Correspondence to real world practice given7Should be tested in practice1The question is the effort-benefit relationship1IT involved too late2Missing awareness of IT involvement1In ideal world systematical applicatoin32.10a Relevance given72.10b Completeness given72.11 Reduced to the max7Reduce In-/Output document text1Check dropping lines if possible or show them thinner13 Component Models03.1 Understandability/intuitive access given7Time needed to get into context13.2 Readability given83.3 Adequacy of notation/modelling language given73.4 Consistency of syntax with metamodel given7	· · · · · · · · · · · · · · · · · · ·	
Has to be rechecked after corrections12.8 Extensibility given82.9 Realistic/Correspondence to real world practice given7Should be tested in practice1The question is the effort-benefit relationship1IT involved too late2Missing awareness of IT involvement1Not in current practice5In ideal world systematical applicatoin32.10a Relevance given72.10b Completeness given72.11 Reduced to the max7Check dropping lines if possible or show them thinner13 Component Models03.1 Understandability/intuitive access given7Time needed to get into context13.2 Readability given83.3 Adequacy of notation/modelling language given73.4 Consistency of syntax with metamodel given7		
2.8 Extensibility given82.9 Realistic/Correspondence to real world practice given7Should be tested in practice1The question is the effort-benefit relationship1IT involved too late2Missing awareness of IT involvement1Not in current practice5In small contexts steps are summarised1In ideal world systematical applicatoin32.10a Relevance given72.10b Completeness given72.11 Reduced to the max7Reduce In-/Output document text1Check dropping of in-/output docu symbol in process illustratio13.1 Understandability/intuitive access given7Time needed to get into context13.2 Readability given83.3 Adequacy of notation/modelling language given73.4 Consistency of syntax with metamodel given7		
2.9 Realistic/Correspondence to real world practice given7Should be tested in practice1The question is the effort-benefit relationship1IT involved too late2Missing awareness of IT involvement1Not in current practice5In small contexts steps are summarised1In ideal world systematical applicatoin32.10a Relevance given72.10b Completeness given72.11 Reduced to the max7Reduce In-/Output document text1Check dropping lines if possible or show them thinner13 Component Models03.1 Understandability/intuitive access given7Time needed to get into context13.2 Readability given83.3 Adequacy of notation/modelling language given73.4 Consistency of syntax with metamodel given7		
Should be tested in practice1The question is the effort-benefit relationship1IT involved too late2Missing awareness of IT involvement1Not in current practice5In small contexts steps are summarised1In ideal world systematical applicatoin32.10a Relevance given72.10b Completeness given72.11 Reduced to the max7Reduce In-/Output document text1Check dropping lines if possible or show them thinner1Check dropping of in-/output docu symbol in process illustratio13 Component Models03.1 Understandability/intuitive access given7Time needed to get into context13.2 Readability given83.3 Adequacy of notation/modelling language given73.4 Consistency of syntax with metamodel given7		
The question is the effort-benefit relationship1IT involved too late2Missing awareness of IT involvement1Not in current practice5In small contexts steps are summarised1In ideal world systematical applicatoin32.10a Relevance given72.10b Completeness given72.11 Reduced to the max7Reduce In-/Output document text1Check dropping lines if possible or show them thinner1Check dropping of in-/output docu symbol in process illustratio13 Component Models03.1 Understandability/intuitive access given7Time needed to get into context13.2 Readability given83.3 Adequacy of notation/modelling language given773.4 Consistency of syntax with metamodel given7		
IT involved too late2Missing awareness of IT involvement1Not in current practice5In small contexts steps are summarised1In ideal world systematical applicatoin32.10a Relevance given72.10b Completeness given72.11 Reduced to the max7Reduce In-/Output document text1Check dropping lines if possible or show them thinner1Check dropping of in-/output docu symbol in process illustratio13 Component Models03.1 Understandability/intuitive access given7Time needed to get into context13.2 Readability given83.3 Adequacy of notation/modelling language given73.4 Consistency of syntax with metamodel given7		
Missing awareness of IT involvement1Not in current practice5In small contexts steps are summarised1In ideal world systematical applicatoin32.10a Relevance given72.10b Completeness given72.11 Reduced to the max7Reduce In-/Output document text1Check dropping lines if possible or show them thinner1Check dropping of in-/output docu symbol in process illustratio13 Component Models03.1 Understandability/intuitive access given7Time needed to get into context13.2 Readability given83.3 Adequacy of notation/modelling language given73.4 Consistency of syntax with metamodel given7		
Not in current practice5In small contexts steps are summarised1In ideal world systematical applicatoin32.10a Relevance given72.10b Completeness given72.11 Reduced to the max7Reduce In-/Output document text1Check dropping lines if possible or show them thinner1Check dropping of in-/output docu symbol in process illustratio13 Component Models03.1 Understandability/intuitive access given7Time needed to get into context13.2 Readability given83.3 Adequacy of notation/modelling language given73.4 Consistency of syntax with metamodel given7		
In small contexts steps are summarised1In ideal world systematical applicatoin32.10a Relevance given72.10b Completeness given72.11 Reduced to the max7Reduce In-/Output document text1Check dropping lines if possible or show them thinner1Check dropping of in-/output docu symbol in process illustratio13 Component Models03.1 Understandability/intuitive access given7Time needed to get into context13.2 Readability given83.3 Adequacy of notation/modelling language given73.4 Consistency of syntax with metamodel given7		
In ideal world systematical application32.10a Relevance given72.10b Completeness given72.11 Reduced to the max7Reduce In-/Output document text1Check dropping lines if possible or show them thinner1Check dropping of in-/output docu symbol in process illustratio13 Component Models03.1 Understandability/intuitive access given7Time needed to get into context13.2 Readability given83.3 Adequacy of notation/modelling language given73.4 Consistency of syntax with metamodel given7	-	
2.10a Relevance given72.10b Completeness given72.11 Reduced to the max7Reduce In-/Output document text1Check dropping lines if possible or show them thinner1Check dropping of in-/output docu symbol in process illustratio13 Component Models03.1 Understandability/intuitive access given7Time needed to get into context13.2 Readability given83.3 Adequacy of notation/modelling language given73.4 Consistency of syntax with metamodel given7		
2.10b Completeness given72.11 Reduced to the max7Reduce In-/Output document text1Check dropping lines if possible or show them thinner1Check dropping of in-/output docu symbol in process illustratio13 Component Models03.1 Understandability/intuitive access given7Time needed to get into context13.2 Readability given83.3 Adequacy of notation/modelling language given73.4 Consistency of syntax with metamodel given7	· · · · ·	
2.11 Reduced to the max7Reduce In-/Output document text1Check dropping lines if possible or show them thinner1Check dropping of in-/output docu symbol in process illustratio13 Component Models03.1 Understandability/intuitive access given7Time needed to get into context13.2 Readability given83.3 Adequacy of notation/modelling language given73.4 Consistency of syntax with metamodel given7		
Reduce In-/Output document text1Check dropping lines if possible or show them thinner1Check dropping of in-/output docu symbol in process illustratio13 Component Models03.1 Understandability/intuitive access given7Time needed to get into context13.2 Readability given83.3 Adequacy of notation/modelling language given73.4 Consistency of syntax with metamodel given7		
Check dropping lines if possible or show them thinner1Check dropping of in-/output docu symbol in process illustratio13 Component Models03.1 Understandability/intuitive access given7Time needed to get into context13.2 Readability given83.3 Adequacy of notation/modelling language given73.4 Consistency of syntax with metamodel given7		
Check dropping of in-/output docu symbol in process illustratio13 Component Models03.1 Understandability/intuitive access given7Time needed to get into context13.2 Readability given83.3 Adequacy of notation/modelling language given73.4 Consistency of syntax with metamodel given7		
3 Component Models03.1 Understandability/intuitive access given7Time needed to get into context13.2 Readability given83.3 Adequacy of notation/modelling language given73.4 Consistency of syntax with metamodel given7		
3.1 Understandability/intuitive access given7Time needed to get into context13.2 Readability given83.3 Adequacy of notation/modelling language given73.4 Consistency of syntax with metamodel given7		
Time needed to get into context13.2 Readability given83.3 Adequacy of notation/modelling language given73.4 Consistency of syntax with metamodel given7		
3.2 Readability given83.3 Adequacy of notation/modelling language given73.4 Consistency of syntax with metamodel given7		
3.3 Adequacy of notation/modelling language given73.4 Consistency of syntax with metamodel given7		
3.4 Consistency of syntax with metamodel given 7		
"No" missing on the arrow between step II.R4 and the end 1		
	ino missing on the arrow between step II.R4 and the end	1

Check notation of Transaction Activity + Dragoes	n
Check notation of Transaction, Activity + Process	2
3.5 Consistency given	
Check start describing with Stakeholders in both iterations	1
3.6 Extensibility given	8
3.7 Realistic/Correspondence to real world practice given	
Helps to ask the right questions	1
Some theoretical background is necessary	1
One has to be aware of the workload	1
Realistic for bigger projects	1
3.8a Relevance given	8
The process needs time and might trigger more questions	1
3.8b Completeness given	7
3.9 Reduced to the max	8
4 Documentation	0
4.1 Comprehensibility given	7
Important to address the correct profiles to read it	1
Back and forth for notation	1
Quick guide not helpful / too short	1
Spelling mistakes	1
4.2 Precision/Justification given	7
Indication about effort-benefit relationship / future gain	1
Quick introduction with main idea and context would be helpful	1
Has to reduce the psychological barrier to the context	1
More information about goal/objectives	2
Indication of involvement of Controlling would be helpful	1
Explanation of KPIs with examples needed	1
4.3 Adequacy of Microsoft Office Visio given	8
Option: html based website	1
Check features of MindJet Manager	1
Drill down possibility / linked content would be good	1
Check mouse roll-over feature for explanations or links	1
5. Input Documents	0
5.1 Adequacy of Microsoft Office Excel given	8
Automatisation of documents	1
Input document Excel 1	0
5.2 Clarity of structure given	8
Underline for main stakeholder -> improve e.g. with asterisk	2
Help about abbreviations would be helpful	1
Comments in first line for indications	1
Documentation needed for explanation about KPIs	1
Colour legend not intuitively understood	2
5.3 Completeness of document given	8
5.4 Observations	0
Handling depends on Excel knowhow of user	1
Legends on top good	1
Check grouping function for reduced complexity without deleting	3
Check all links	1
	·

Not for "everybody"	1
Definition of super users / savvy document owners	2
Input document Excel 2	0
Missing awareness of benefit: not easy to fill in	1
5.5 Clarity of structure given	6
Complex and confusing	1
Check merging cells functions	1
Check applicaiton of consistent colours for clarification	4
Check clear indication that this is where it all comes together	1
Check support about abbreviaitons	1
Check introduction of legend	1
Check conversion of lines and columns	1
Check clustering/grouping function	3
Check clustering possibilities for specific stakeholders	1
Check separate areas in different tables	1
5.6 Completeness of document given	6
Indication on how to adjust comment cells in Excel	1
Check specific marking of fields with comments	1
5.7 Observations	0
Check possibility to interlink Excels	1
Has to be done in practice - needs time an dedication	2
Clever grouping rather than partitioning the sheets	2
Has to be printable on A3	1
Verification of context as an overview	1

### Appendix 21 – Material Processing in the First Iteration of the "Evaluating" Phase

Material Processing Metamodel

Evaluation	Indicated Corrections	Mentioned Improvements	Mentioned "Nice to haves"
Intuitive understanding /	- Change "Transaction" to	- Explain terms Attribute,	
intuitive access to the	"Grouping"	Iteration and Transaction	
graphical representation?		more clearly	
Clear structure and good	- Include aspect of "(Sub-		
readability?	)Process" in model		
Consistency within model?	- Align use of "Activity"		
Extendibility of model?			- Indicate when extension
			makes sense and by whom
Consistency with real-world?			
Relevance?		- Use metamodel	
		documentation only as	
		background information	
Reduction to the max?			
Adequacy of modelling			- Two-directed ERM notation
language?			

### Material Processing Procedure Reference Model

Evaluation	Indicated Corrections	Mentioned Improvements	Mentioned "Nice to haves"
Intuitive understanding /	- Change "Transaction" to	Introduce consequent colours	Clearer differentiation
intuitive access to the	"Grouping"	Add indication of starting	between I as letter and I as
graphical representation?		point if adequate	Roman number
			Easier connection between
			Excels and documentation
Clear structure and good	Include aspect of "(Sub-	Reduce in-/output text to get	3D illustration
readability?	)Process" in model	more space	
		Indicate that in-/output	
		documents are Excels	
		Use room of sheet better	
		Make lines less dominant	
		than text	
		Give more visibility for IDs	
		Check introduction of arrow	
		heads for association lines	
		Readibility of component	
		model text when zooming in	
Consistency within model?	Align use of "Activity"		
Extendibility of model?			Indicate when extension
			makes sense and by whom
Consistency with real-world?			
Relevance?			
Reduction to the max?		Check possibility of dropping	
		lines	
		Drop in-/output symbol in sub	
		process illustration	
Adequacy of modelling			
language?			
Scope / intended application		Explain and show intended	
clear?		goals / objectives and benefit	
		better.	
Consistency / completeness			
according to metamodel?			
Consistency between			
different levels given?			

### Material Processing Component Models

Evaluation	Indicated Corrections	Mentioned Improvements	Mentioned "Nice to haves"
Intuitive understanding /		Use consequent colours	
intuitive access to the			
graphical representation?			
Clear structure and good		Give more visibility for IDs	
readability?			
Adequacy of modelling			
language?			
Consistency with metamodel	Align use of "Activity" also in		
	tables		
	"No" missing on the arrow		
	between step II.R4 and the		
	end		
Consistency within model?		Use the same documentation	
· · · · · · · · · · · · · · · · · · ·		order in both iterations	
		(stakeholders first etc.)	
		(,	
Extendibility of model?			Indicate when extension
			makes sense and by whom
Consistency with real-world?			
Relevance?			
Reduction to the max?		Check possibility of dropping	
Reddellon to the max.		lines	
		Drop in-/output symbol in	
		sub-process illustration	
Adequacy of modelling			
language?			
Consistency / completeness			
according to metamodel?			

### Material Processing Documentation

Evaluation	Indicated Corrections	Mentioned Improvements	Mentioned "Nice to haves"
Understandibility?		Extend quick guide in the	Design documentation as to
		sense of an overview of it all	reduce psychological barrier
		Distinguish between	of the complex context
		Application Information and	Check possibility to avoid
		Background Information	having to go back and forth
		Add clear descprition with	for the notation
		Excel 2 indicating that this is	
		where it all comes together	
		Introduce scenario examples	
		and add indication of	
		corresponding starting points	
		and the roles (specifically of	
		Controlling)	
		Explain logic of IDs more	
		prominently / give ID	
		overview	
		Add KPI examples in text	
Precision and Justification		Explain benefit and	Use for argumentation /
given?		objectives/goals of model	enabling IT as important
		(application) more clearly	driver (IT is currently often
		Indicate the relevance also	not in the lead, is involved
		for software evaluation, basis	late and isn't used to good
		for common understand for	documentation)
		discussions and development	Establish model as applicable
		and as a documentation tool	tool for systematic procedure
		Indication that time is	and documentation managed
		needed if model is applied;	by IT
		indication of effort-benefit	
		situation	
		Show illustration of overview	
		including the Excels	
Adequacy of Microsoft Office			
Visio?			
Additional comments	Include corrections made in	Try to add drill down	html based website
	models	possibilities or at least link	Features like in MindJet
	Check for spelling mistakes	content more	Manager
			Mouse roll-over feature for
			explanations or for links

### Material Processing Input Documentation

Evaluation	Indicated Corrections	Mentioned Improvements	Mentioned "Nice to haves"
Adequacy of Microsoft Office			
Excel?			
Clear structure?		Introduce grouping function, enable further clustering	Mark fields with comments or dropdown possibilities
		Apply colors corresponding to	
		model	possibilities of cells
Completeness?		Introduce legend / comments	
		for explanations also in Excel	
		2	
		Introduce more indications	
		about KPI background in	
		Excel 2	
Observations?	Exchange underline for main	Interlink Excels	Automatisation of documents
	stakeholder with other	Introduce indication on how	
	symbol (e.g. asterisk)	to adjust comment cells in	
	Verify correctness of all links	Excel	

#### Material Processing Overall

#### Overall indications by experts

Clarify target group / profiles of model/documentation: not for everybody but specific model savvy specialists (PM, IT expert) The model should also be applicable for small contexts, by enabling summarizing steps

Total "package" should be tested in practice

A detailed scruitinizing assessment would be desired, but it is not the current practice in hospitals

Combination of model with documentation is good and necessary

Consistent colours in the model, the Excels and the documentations have to be introduced, keeping in mind b/w printouts Helps to ask the right questions - awareness that process might trigger more questions

Combination of theory and practice seems well-received

# Appendix 22 – Translation of the Interview Guideline in the Second Iteration of the "Evaluating" Phase

Please note: As the Focus Group discussions were conducted with German-speaking experts, they were held and recorded in German; for documentation reasons within this thesis, the transcripts were translated into English (for the discussion of translation issues cf. section 3.4).

### **Guideline for Focus Group discussion**

1. General model application 1.1 Do you think the model would support decision-making with respect to implementing key performance indicators? How? / Why not? / Comments?

**1.2 Do you think the model would support the decision-making with respect to the reporting of key performance indicators?** How? / Why not? / Comments?

**1.3 Do you think the model would support the decision-making about the alignment of applications?** How? / Why not? / Comments?

**1.4 Do you think the model would support another decision scenario?** Yes, namely:

**1.5 Do you think the model would improve customer-orientation?** How? / Why not? / Comments?

**1.6 Do you think the model would help to foster internal and/or external communication?** How? / Why not? / Comments?

**1.7 Do you think the model would help to support knowledge management?** How? / Why not? / Comments?

**1.8 Do you think the model would contribute to cost reduction in the processes?** How? / Why not? / Comments?

**1.9 According to your estimation, what would be the greatest benefit(s) when applying the model?** Benefits? Comments?

### 2. for specific model application

2.1 How high do you assess the nee	d for a strategic re-design in your	r organisation when applying the
model?		

Low need	Moderate need	LI High need	└┘ I don't know
Comment(s):			
2.2 How high do you	u assess the need for organisatio	onal re-design when applyin	n <b>g the model?</b> □ I don't know
Comment(s):		-	

2.3 How would you assess th	ne need for training	if you were to implement the mode	el in your context?
Low need	Moderate need	High need	I don't know

2.4 How would you assess the need for adaptation of the model if you were to apply the model in your context?

Low need	Moderate need	High need	l don't know

Comment(s):

2.5 How high do you estimate the internal and/or external effort required in your context for the model maintenance if you were to apply the model?			
Low effort	Moderate effort	☐ High effort	I don't know
Comment(s):			
2.6 How would you assess th	e relation between effort and	benefit when applying the r	nodel?
Effort > Benefit	Effort = Benefit	Effort < Benefit	I don't know
Comment(s):			
2.7 Do you think the context influence the potential applic Yes, namely: No, because: Comment(s):	of how the model was develo ation in your context?	ped (in the context of a Ph	D thesis) would

2.8. Would you like to add something else?

### Appendix 23 – Extract of one Anonymized Transcript of the Focus Group Discussions in the Second Iteration of the "Evaluating" Phase

[...]

NG: Do you think the model would help to foster internal and/or external communication? ICT: I definitively say yes. Controlling 2: Yes. ICT: Once you sit on a table, when you know your stakeholders, then I can ask them what is useful for them on this basis.

#### NG: Do you think the model would help to support knowledge management?

ICT: Well I think, it's one beginning point. Controlling 1: Yes.

ICT: I think with the model, how it's described, a lot of things can be done with it. Be it the generation of KPIs, whatever. But the structured procedure I find good!

Controlling 1: Yes that's good.

ICT: That I can repeat things: first one topic, then another topic.

Controlling 2: Yes I think so.

### NG: Do you think the model would contribute to cost reduction in the processes (even though this wasn't the main focus of the model development)?

Controlling 1: Yes, I can imagine that it can help. It forces people to think about processes, procedures. Therefore. ICT: I believe that it leads to it directly or indirectly. Directly because many people simply don't know what their process costs and then maybe are surprised saying "if I had known that, then I would have maybe done something else". If we get more transparent and visible, we might suddenly see aspects that we haven't seen before.

Controlling 1: Yes, the awareness of things: "Oh I haven't thought about that".

ICT: Yes exactly. Like not getting as many externals for example.

Controlling 1: This can be done when the people get involved, asking the right questions.

ICT: In project management, we say, make the affected people involved people. That's for sure the topic. When the are involved and can follow the whole process from A to B to C and when they are accompanied, then they don't just get a numbers in their face, but seeing: that's us, there are other people involved. Controlling 1: Exactly

ICT: So they know how are the numbers composed, what are the parameters, where are the adjustment possibilities. I think this is great. And this is why I'm sure this will lead to cost reduction.

Controlling 1: I think so too

Controlling 2: Yes.

### NG: According to your estimation, what would be the greatest benefit(s) when applying the model?

ICT: I see two aspects: as I said involving the people affected, also called stakeholder management, that's one of the big benefits. But also, that it leads to an overall overview: where do I get which data and how to I compose them. So the overview overall is one of the big benefits.

Controlling 1: I find the structured procedure is a benefit. Away from "just do something no". And in the end as a basis for discussion if this was the right thing to do. So the structured procedure would help us.

NG: Just to make sure: do you think that the structure is pragmatic and applicable?

Controlling 1: Yes, it is not too complicated.

**ICT: Yes, I find it pragmatic. And also freed from unnecessary frills, reduced to the most important facts.** Controlling 1: Exactly

### NG: How high do you assess the need for a strategic re-design in your organisation when applying the model?

Controlling 1: I think it can be applied in daily business, in the operational area. ICT: It wouldn't need much adaptation as you have done the big step with the MIS already. So that exists already. There is therefore not much need for strategic steps. Controlling 1: Yes Controlling 2: Well to ask about the needs and requirements.

[...]

## Appendix 24 – A Priori Categories Applied for Analysis in the Second Iteration of the "Evaluating" Phase

### 1. General model application

- 1.1 Contribution of decision-making support for KPI implementation
- 1.2 Contribution of decision-making support for KPI reporting
- 1.3 Contribution of decision-making support for application alignment
- 1.4 Contribution of decision-making support for other application
- 1.5 Contribution to improve customer-orientation
- 1.6 Contribution to Internal/external communication
- 1.7 Contribution to knowledge management
- 1.8 Contribution to cost reduction in processes
- 1.9 Greatest benefits of model application

### 2. Specific model application

- 2.1 Need for strategic re-design for model application
- 2.2 Need for organisational re-design for model application
- 2.3 Need for training for model application
- 2.4 Need for model adaptation
- 2.5 Need for internal/external model maintenance effort
- 2.6 Effort-benefit-relationship when applying model
- 2.7 Influence of model development context (PhD thesis)
- 2.8 other model application possibilities
- 2.9 Other aspects about the model

## Appendix 25 – Codes Applied During Qualitative Analysis of the Second Iteration the in "Evaluating" Phase

🗸 🔎 Dokumente

• 🗹 Transcript 1	57
🛯 🗏 Transcrip 2	77
Transcript 3	63
Transcript 4	59

### 📲 Codesystem

> •= 1.1 Contribution of decision-making support for KPI implement.

256

- •= 1.2 Contribution of decision-making support for KPI reporting
- > •= 1.3 Contribution of decision-making support for appl. alignment
- •= 1.4 Contribution of decision-making support for other appl.
- Interview 1.5 Contribution to improve customer-orientation
- > •= 1.6 Contribution to Internal/external communication
- I.7 Contribution to knowledge management
- I.8 Contribution to cost reduction in processes
- I.9 Greatest benefits of model application
- •= 2.1 Need for strategic re-design for model application
- •= 2.2 Need for organisational re-design for model application
- •= 2.3 Need for training for model application
- > 2.4 Need for model adaptation
- > •= 2.5 Need for internal/external model maintenance effort
- •= 2.6 Effort-benefit relationship when appl. model
- > •= 2.7 Influence of model development context (PhD thesis)
- > •= 2.8. Other model application possibilities
- •= 2.9 Other aspects about the model

Liste der Codes	#
Codesystem	256
1.1 Contribution of decision-making support for KPI implement.	0
utile for decision-making support for KPI implementation	3
for stakeholder involvement/management	3
for (dynamic) parametrisation	1
for personal identification with KPIs	1
for the discussion about the right KPIs	1
for assessment of the stakeholders and their context	1
partially utile for decision-making support for KPI impl.	2
would be utile but current culture would overrun the idea	1
if the overal goal/strategic mission is clear	2
not utile for decision-making support for KPI implementation	1
not for definition of correct/crucial/really necessary KPIs	4
no estimation possible	3
1.2 Contribution of decision-making support for KPI reporting	0
utile for decision-making support for KPI reporting	2
for (iterative) discussion of reporting form	2
for awareness of different stakeholders + their reporting needs	1
partially utile for decision-making support for KPI reporting	2
suggestion about best presentation is not provided	1
would be utile but culture would overrun the idea	0
040	

no estimation possible	1
1.3 Contribution of decision-making support for appl. alignment	0
utile for contribution of decision-making support for appl. alig	7
for harmonisation	2
to ensure common understanding	1
to talk about functionalities not products	2
to rank applications	1
to handle interfaces	1
to know details about parameters	1
for a structured process	2
for proactive / transparent planning	2
1.4 Contribution of decision-making support for other appl.	0
to determine penetration rate	1
to determine degree of standardisation of applications/solutions	1
to define staff productivity	1
as a basis for discussion based on pre-defined KPIs	5
for a clarification of responsibilites, functions, roles	1
for transparency about decision making	2
to check feasibility of KPI generation	1
1.5 Contribution to improve customer-orientation	0
utile to improve customer-orientation	1
for structured discussions	1
for dialogue/collaboration with customers	2
for service-orientation	1
for transparency of decision making / reasoning	2
partially utile to improve customer-orientation	1
if a trained person moderates	1
not utile to improve customer orientation	0
some terminologies are not clear for certain stakeholders	3
1.6 Contribution to Internal/external communication	0
utile for internal/external communication	2
to demonstrate development / trends	3
to foster transparency	1
to enable fact-based discussions instead of emotion-based	3
for goal oriented instead of error-centered discussions	1
to get people at one table	1
1.7 Contribution to knowledge management	0
utile for knowledge management	0
to have tangibility/transparency about consequences/actions	2
to involve staff	1
to proceed step by step	2
for a structured procedure	2
partially utile for knowledge management	0
if documentation is well done	2
as a beginning point	2
1.8 Contribution to cost reduction in processes	0
utile to reduce cost in processes	2
	-

by accelerating processes	1
transparency = awareness/synergies = more efficiency	12
because people are forced to think about processes	1
directly or indirectly	1
possibly utile to reduce cost in processes	1
if the right questions are asked	1
partially utile to reduce cost in processes	0
more the KPIs than the model	1
not really utile to reduce cost in processes	1
more effort for handling = more cost	1
no estimation possible	1
1.9 Greatest benefits of model application	0
application alignment	1
stakeholder specific procedure	4
fact-based decision making instead of emotion-based	1
objective instead of subjective decision making	1
help to reach decision making by specialists	1
to reach transparency for good decision making	1
to get an overview on parameters and KPI compositions	3
possibility for stakeholder involvement	1
possibility for adjustments	1
consistent/structured/complete approach	4
2.1 Need for strategic re-design for model application	0
no need for strategic re-design	2
little need for strategic re-design	2
ask about the needs and requirements	1
medium need for strategic re-design	1
no estimation possible	1
depending on the specific context	1
start and then decide	1
2.2 Need for organisational re-design for model application	0
no need for organisational re-design	7
moderate need for organisational re-design	1
organisational change will happen after model application	2
2.3 Need for training for model application	0
little need for training	0
existing documentation well done	1
only a few people to be trained	2
getting familiar, then daily business	1
little need for controlling	1
little need for ICT	5
medium need for training	0
for technically oriented people	2
overall	1
high need for training	0
for further stakeholders	1
no estimation possible	2

no need for model adaptation	
low need for model adaptation	
adding to introduction of new employees	
moderate need for model adaptation	
precision of model	
extension of model	
high need for adaptation	
for strategic KPI pre-step	
no estimation possible	
would have to be assessed after a while	
2.5 Need for internal/external model maintenance effort	
low effort for internal/external model maintenance	
moderate effort for internal/external model maintenance	
sometimes more, sometimes less	
because of fluctuation	
should be dealt with regularly/monthly	
no estimation possible	
2.6 Effort-benefit relationship when appl. model	
1. effort > benefit; 2. benefit > effort	
effort clearly smaller than benefit	
no estimation possible/difficult to say	
2.7 Influence of model development context (PhD thesis)	
no influence	
positive influence	
no estimation possible	
2.8. Other model application possibilities	
particular application on a tactical level	
to introduce more qualitative KPIs	
as an iterative approach	
independent, systematic, structured, transparent procedure	
to enforce a standardised procedure	
as a checklist / to include all relevant aspects	
2.9 Other aspects about the model	
positive comments	
good to initiate discussions and collaborative learning	
model with pragmatic approach	
model with no unnecessary frills	
practical orientation / manageable model	
challenges	
a method is only good with a good consultant/application	
internal consultants/moderators should be implemented	
challenge to combine methodology + business knowl.	
consider adding to the model introduction of a glossary	

### Appendix 26 – Material Processing in the Second Iteration of the "Evaluating" Phase

	Yes, particularly	Maybe if	No because
Model supports	Stakeholder-management-related:	Organisation-related:	KPI-related:
decision-making	- for the assessment of the stakeholders and	<ul> <li>organisational culture allows true</li> </ul>	- it doesn't help to
about KPI	their context	application with all consequences	define the
implementation	- for discussions about the right KPIs	- the overall goal/strategic mission is clear	correct/crucial/really
	- for the involvement of the stakeholders in		necessary KPIs
	the process		
	<ul> <li>for the identification of stakeholders with</li> </ul>		
	chosen KPIs		
Model supports	Stakeholder-management-related:	Organisation-related:	
decision-making	<ul> <li>for (iterative) discussions of reporting form</li> </ul>	<ul> <li>organisational culture allows true</li> </ul>	
about KPI reporting	- for the awareness of different stakeholders +	application with all consequences	
	their reporting needs		
		Reporting-related	
		- suggestion about best presentation were	
Model supports	Application-handling related:		
decision-making	- to reach harmonisation		
about application	- to rank applications		
alignment	- to handle interfaces		
	- to know details about parameters		
	Stakeholder-management-related:		
	<ul> <li>to ensure common understanding</li> </ul>		
	- to talk about functionalities not products		
	Process-related:		
	- for having a structured process		
	<ul> <li>for proactive / transparent planning</li> </ul>		
Model supports	Stakeholder-management-related:		
decision-making in	- for having a basis for discussion based on pre-		
further contexts	defined KPIs		
	<ul> <li>for the clarification of responsibilities,</li> </ul>		
	functions, roles		
	<ul> <li>providing transparency about decision</li> </ul>		
	making		
	- for the definition staff productivity		
	Application-handling-related:		
	- for determining penetration rate		
	- for determining degree of standardisation of		
	applications/solutions		
	- for checking the feasibility of KPI generation		

	Yes, particularly	Maybe if	No because
Model contributes to	- for structured discussions	- a trained person moderates	- some terminologies
improve customer-	- for the dialogue/collaboration with customers		are not clear for certain
orientation	- for service-orientation		stakeholders
	- for offering transparency of decision making /		
	reasoning		
Model contributes to	- for demonstrating developments / trends		
internal/external	- to foster transparency		
communication	- to enable fact-based discussions instead of		
	emotion-based / goal oriented instead of error-		
	centred discussions		
	- to get people at one table		
Model contributes to	<ul> <li>for having tangibility/transparency about</li> </ul>	- documentation is well done	
knowledge	consequences/actions	- if it's seen as a beginning point	
management	- for involvement of staff		
	- for proceeding step by step		
	<ul> <li>to have a a structured procedure</li> </ul>		
Model contributes to	- because of more transparency, leading to	<ul> <li>the right questions are asked</li> </ul>	- more effort for
cost reduction in	more awareness in general and for synergies	more the KPIs than the model	handling more reports
processes	leads to more efficiency		means rather more cost
	- by accelerating processes		
	<ul> <li>because people are forced to think about</li> </ul>		
	processes		
	- because it will happen directly or indirectly		

Greatest benefit of the	Stakeholder-management-related:	
model application	- the allowance for stakeholder specific procedure	
	- the basis for fact-based decision making instead of emotion-based	
	(objective instead of subjective decision making, help to reach	
	decision making by specialists)	
	- the possibility for stakeholder involvement	
	Application-handling-related:	
	- for application alignment	
	- to reach transparency for good decision making	
	KPI-handling-related:	
	- to get an overview on parameters and KPI compositions	
	Process-related:	
	- to have a consistent/structured/complete approach	
	Model-related:	
	- the inherent possibility for adjustments	

	None	Little/low need	Medium/moderate	High	Note
	because				
If the model were to be	no need	-because needs and	-generally speaking		- depending on the
applied, how high is the		requirements have to be			specific context
need for strategic re-design		assessed			- start and then decide
be estimated					
If the model were to be	noneed		-generally speaking		<ul> <li>organisational change</li> </ul>
applied, how high is the					will happen after model
need for organisational re-					application
design be estimated					
If the model were to be		-because only specific/few	- for technically oriented	- for further	
applied, how high is the		positions have to be trained	people	stakeholders due to	
need for training estimated		- for controlling and ICT	-generally speaking	missing understanding	
		stakeholders due to existing			
		understanding			
		- existing documentation is well			
		done			
		- because it's only necessary to			
		familiar with it, then it becomes			
		daily business			
If the model were to be	noneed	- e. g. adding to introduction of	- e.g. specification of the	- for aligning and	
applied, how high is the		new employees	model	introducing strategic KPI	
need for model adaptation			- e. g. extension of the	alignment pre-step	
estimated			model		
If the model were to be		- generally speaking	- because it should be		
applied, how high is the			dealt with		
internal/external effort for			regularly/monthly		
the model maintenance			- because sometimes		
estimated			more, sometimes less		
			effortnecessary		
			- due to fluctuation		

	Benefit bigger than effort	Effort bigger than benefit	Note
If the model were to be applied,	- clearly so	- most likely in the beginning (initial effort)	- difficult to estimate
how is the effort-benefit	- after a while		
relationship estimated			

Influence of model development context	No or positive influence
(PhD thesis vs. consulting)	

What would be other model	would be other model - to have an independent, systematic, structured, transparent procedure	
application possibilities	- to enforce a standardised procedure	
	<ul> <li>having a checklist / to include all relevant aspects</li> </ul>	
	- having an iterative approach	
	- for particular application on a tactical level	
	- to introduce more qualitative KPIs	

	Positive comments	Challenges	Consider adding to the model
Other mentioned aspects about the model	- good to initiate discussions and collaborative learning - model with pragmatic approach - model with no unnecessary frills - practical orientation / manageable model	- a method is only good with a good consultant/application -> internal consultants/moderators should be implemented -> challenge to find the combination of methodology + business knowledge	- introduction of a glossary - pre-step with strategic KPI setup should be added