European Scientific Journal October 2015 /SPECIAL/ edition Vol.1 ISSN: 1857 – 7881 (Print) e - ISSN 1857-7431

# DISASTER MANAGEMENT IN COAL MINE INDUSTRY OF BALOCHISTAN

Dr. Salahuddin Azad, PhD National University of Science and Technology Pakistan Dr Maqsood Ahmad Khan Prof. Zarmina Akbar

#### Abstract

The room and pillar mining method is responsible for high death toll and disability rate of coal mine workers in Baluchistan. The frequent incidents of roof falls day to day accidents, and suffocation due to sufficient emission of methane are the main causes of increased death rate. Substantial increase in injuries are also causing complications in the life of poor coal workers

**Keywords:** Threshold limits, exposure limits, death toll, partial disability, complete disability, obsolete mining methods

#### Introduction

The basic causes of accidents and injuries in mines are unsafe conditions, unsafe acts, or both Rosen and James, 2005. Disasters occur in mines as a result of large mine fires, obsolete mining method, powerful mine explosions, violent rock gas outbursts Sernia and Hwang, 2007. Fatality rates reveal that even though there are variations in the fatality rates per 1000 persons employed, however, it is found that accident rate in Baluchistan coalmines in high as compared to other countries. All operating mines have to contend with the real danger of being overtaken by one or more disasters at some point of time during their lifespan. Plans for disaster management are, therefore, drawn by the mine managements. Due to the large number of high-risk industrial activities, Baluchistan coalfields are highly disaster prone. Underground fires are quite frequent phenomena. The need for strengthening disaster mitigation efforts at national level has been felt.

#### **Objective of the Study**

To point out the reasons for higher death toll in underground coal mining of Baluchistan and suggest the disaster mitigation plan to overcome the frequent accidents in underground coal mine.

#### **Subjects and Methods**

Two types of data were collected. Primary data was obtained through topographic survey and questionnaire while Secondary data about the health issues, medical facilities and other allied facilities of coal mine workers of Baluchistan were collected from; Mine& Mineral department of Quetta, hospitals and medicals facilities in coal mine fields. Three mine fields i.e. Mach, So-range-Degari, and Chamalong coal fields were selected for research purpose.

#### Results

The average emission of Methane (CH4) and Carbon monoxide (CO) in coal mine fields was 11.8m3/ton and 36ppm respectively which exceeded the permissible limits of 1-10m3/ton and 30ppm.

The concentration of coal dust (Carbon and Quartz) was 4-5mg/m3 and 0.35mg/m3 respectively which excedes the threshold limits of 2mg/m3 and 0.05-0.1 mg/m3 and are the source of heath degradation and increase death toll.

# Conclusion

Government of Baluchistan and coal mine owners should take concrete steps to improve the adverse mining conditions.

# **Material and Methods**

To investigate the reasons for high death tolls in coal mine industry the concerned departments like mine and Mineral, Hospitals, Dispensaries, Environmental protection agency, were approached for the collection of data. Whereas the high quality analytical equipment of Baluchistan Environmental Protection Agency (BEPA) was mobilized and used on selected coal mine sites to find out the reasons for disaster in coal mines. For the simplicity three sub-mines from each selected coal fields were selected and marked as  $M_1$ ,  $M_2$ , and  $M_3$  at Mach coal field; SD1, SD<sub>2</sub> and SD<sub>3</sub> at So-range-Degari and  $C_1$ ,  $C_2$  and  $C_3$  at Chamalong coal fields. Approximate 10% sample size (n = 228 coalmine workers), 65 coalmine workers from Mach ( $M_1$ ,  $M_2$ ,  $M_3$ ), 77 coalmine workers from So-range-Degari (SD<sub>1</sub>, SD<sub>2</sub>, SD<sub>3</sub>), and 86 coalmine workers from Chamalong ( $C_1$ ,  $C_2$ ,  $C_3$ ) were selected for this research study (Table-1).The coalmine workers were divided into age group ranged between 15 years and 45 years and above with medium age of 32 years. The percentage of coal drillers, helpers, coal loaders (laborers) and coal transporters were 60%, 15%, 20% and 5% respectively. The total strength of coal workers was further divided into four age groups (Table-2)

MS excel and Statistical Package for the Social Sciences SPSS 20 was used to examine the data collected from the questionnaire. The reliability of data was also conducted with the help of a test i.e. Cronbach's Alpha. To verify the data being parametric or non-parametric Shapiro-Wilk Normality Test was used, to identify weather the data is normally distributed or not. To identify the variances in perception Kruskal-Wallis test was conducted. The significance level was considered to be 5% to show the statistically significant relationships. Barriers to sustainable building of Pakistan were assessed using mean value method.

#	Mine Field	Iine Field Sub-mines	
1	Mach Coal Fields	$M_1, M_2, M_3$	65
2	So-range-Degari Coal Fields	$SD_1,SD_2,SD_3$	77
3	Chamalong Coal Fields	$C_1, C_2, C_3$	86

Table-1 Sample Sizes of Different Coalmining Fields

Source: Field data.

Table- 2 Distribution of Selected Coal Workers into Age Groups (N=228)

Age Groups in years	Coal Workers (Nos.)	Sample Size (%)
Under-15	15	6.5
15-24	37	16.2
25-35	121	53.2
36-49	39	17.1
50 & above	16	7
Total	228	100

Source: Field data.

#### **Results and discussions**

An accident can occur anytime and can disrupt the day to day life Ditya and Michael, 2004: carelessness, negligence, sudden roof collapse because of obsolete mining techniques Roet and Choi, 2004, suffocation due to high rate of emission of gases and inadequate training are the main causes of disaster Talli and Jiang, 2004, which could result in injury or even death in Baluchistan coal mine industry. The research has revealed that no death/ injury/disability record of coal workers was being maintained at any level like at acal fields by the coal mine owners or in the hearitale or government like at coal fields by the coal mine owners or in the hospitals or government agencies like Mines and Mineral Department of Baluchistan etc resultantly no attention was drawn to this gray area and coal workers remained neglected. There are many reasons for high death toll in Baluchistan coal mine industry like using obsolete mining methods, suffocation, Exposure to over-emission of gases and coal dust etc. In this regard a comparison with

# other coal producing countries and Baluchistan has been drawn in below mention table-3, 4 and 5;

Table -3 Deaths due to va	rious Incidents in coal mine industry	of

Tał	ole -3 Deaths due to var	stry of	Baluchistan			
#	Cause	Death ca	ses			
#	Cause	2005	2006	2007	2008	2009
1	Roof collapse	1120	1050	1230	995	1110
2	Over exposure of	774	885	622	915	814
	Gases (Suffocation)					
3	Over exposure of	77	46	180	345	278
	coal dust					

Source: MMD of Baluchistan.

#### Table -4 Comparison in Coal Production and deaths

#	Country	Year	Coal Produced in	Deaths in
π	Country	i cai	Million Tons	No
		2004-	1.89	77
		2005	2.02	246
		2005-	1.92	180
		2006	2.30	345
1	Delriston (Delushiston)	2006-	1.98	78
1	Pakistan (Baluchistan)	2007		
		2007-		
		2008		
		2008-		
		2009		
		2004-	60.44	55
		2005	50.27	45
		2005-	46.01	42
2	China	2006	41.35	38
2	China	2006-		
		2007		
		2007-		
		2008		
		2004-	198.3	180
		2005	80.2	73
		2005-	116.9	136
3	India	2006	147	163
3	India	2006-		
		2007		
		2007-		
		2008		

Source: MMD Baluchistan, EPA India and China

Table -5 Annual Comparison of death cases in Coal producing co	untries
--	---------

#	Country		Death cases					
#		2005	2006	2007	2008	2009		
1	Australia	8	7	2	4	5		
2	U.S.A	4	12	26	15	14		
3	PAK (	77	246	180	345	78		
	Baluchistan)							
4	China	3938	3306	4746	3712	3302		

Source: Respective EPAs of Coal producing countries

The above mentioned tables-3.4 and 5 show that although the amount of coal produced in Baluchistan is less as compared to other countries but the rate of causalities in mine industry of Baluchistan is more and the reasons which have been noticed during research are poor mining techniques . Efforts have also been made to work out how many coal workers die at the cost of production of million ton of coal so as to find out whether the production of coal at the cost of life is carried out or not. The table-6&7 clearly shows that the coal production in Baluchistan is very less while the death ratio and injury trend respectively is very high as compared to India and China. This all happens due to least interest of Government, Poor mining conditions and inadequate mining techniques;

#	<b>X</b> 7	G	D-4-	Injury	у <b>Туре</b>	1
#	Year	Source of	Data	Major	Minor	
		Civil Hospita	l Quetta	375	-	
		Miss Fatima Ji	nnah T.B.,	520		
		Clinic,	Quetta	520	-	
		Bolan Medical	-	275	_	
			l, Quetta	215	_	
		Fatima Jinnah		745	-	
1	2004-	Chest Hospita				_
1	05	Sajjad Clinic	-	175	-	_
		Akram Hospit	-	429	-	_
		Dispensaries in		-	6,250	_
		Sub To		2,519	6,250	_
		Grand t		8,7		_
				number of injuries÷		
			Baluchistan)	$\times 100 = (8,769 \div 40,$	$(000) \times 100 = 22\%$	
		Fatima Jinnah		349		-
		T.B., Clinic,				
		Quetta		10.1		
		Bolan Medical		494		-
		Complex Hospital,				
		Quetta				
		Fatima Jinnah		382		
		General &		562		-
2	2005-	Chest Hospital,				
2	06	Quetta				
		Asthma Clinic,		714		-
		Quetta		,		
		Sajjad Clinic,		109		-
		Quetta				
		Akram		382		-
		Hospital,				
		Quetta				
		Dispensaries in		-		7,016

Table-6 Annual rates of Injury Trends in Coal Worker of Baluchistan

		the field		
		Sub Total	2,430	7,016
		Grand total	9,446	,,010
			Rate = (total number of injuries $\div$ total number of	
			$Baluchistan) \times 100 = (9,446 \div 40,000) \times 100 =$	
			24%	
		Miss Fatima	396	-
		Jinnah T.B.,		
		Clinic, Quetta		
		Bolan Medical	505	-
		Complex		
		Hospital,		
		Quetta		
		Fatima Jinnah	392	-
		General		
		& Chest		
		Hospital,		
		Quetta		
	2006-	Asthma Clinic,	629	-
3	07	Quetta		
	07	Ali Clinic,	122	-
		Quetta		
		Sajjad Clinic,	111	-
		Quetta	224	
		Akram	336	-
		Hospital,		
		Quetta		6 920
		Dispensaries in the field	-	6,829
		Sub Total	2,491	6,829
		Grand Total	9,320	0,829
			3,520 tte = (total number of injuries ÷ total number of coal	_
			$uchistan) \times 100 = (9,320 \div 40,000) \times 100 = 23\%$	
		Miss Fatima	442 -	
		Jinnah T.B.,	112	
		Clinic, Quetta		
		Bolan Medical	- 642	
		Complex		
		Hospital,		
		Quetta		
	2007-	Fatima Jinnah	407 -	
4	08	General		
		& Chest		
		Hospital,		
		Quetta		
		Asthma Clinic,	696 -	
		Quetta		
		Sajjad Clinic,	179 -	
		Quetta		

		Akram	441	-			
		Hospital,					
		Quetta					
		Dispensaries in		7,410			
		the field					
		Sub Total	2,807	7,410			
		Grand Total	10,217	,			
		Annual Injury Ro	$tate = (total number of injuries \div tot)$	tal number of coal workers			
		in Bal	$uchistan) \times 100 = (10,217 \div 40,00)$	$0) \times 100 = 26\%$			
5	2008-	Miss Fatima	439	-			
	09	Jinnah T.B.,					
		Clinic, Quetta					
		Bolan Medical	779	-			
		Complex					
		Hospital,					
		Quetta					
		Fatima Jinnah	326	-			
		General &					
		Chest Hospital,					
		Quetta					
		Asthma Clinic,	642	-			
		Quetta					
		Sajjad Clinic	182	-			
		Akram	453	_			
		Hospital,					
		Quetta					
		Dispensaries in	-	6,920			
		the field		,			
		Sub Total	2,821	6,920			
		Grand total 9,741					
			y Rate = (total number of injuries -	total number of coal			
			Baluchistan) $\times$ 100 = (7,941 $\div$ 40				
		$Workers in Datachistan) \times 100 - (7,941 + 40,000) \times 100 - 2470$					

Source: field work.

**Note**: Approximate total number of coal workers in Baluchistan = 40,000

Table -7 Occupational Injuries comparison between Baluchistan and U.S.A

#	Nature of Occupation	Injury (%age)		
#	Nature of Occupation	Baluchistan	U.S.A.	
1	Continuous Mine Operator	45.7	29.6	
2	Mine Helper	44.9	32.7	
3	Loader / laborer	46.2	45.4	
4	Shuttle Car Operator (Belt	27.5	38.1	
4	Conveyor)	21.5	30.1	
5	Load Haul Dump (Truck	34.5	26.5	
Э	Loader)	54.5	20.5	

Source: Field Work and EPA of U.S.A.

The trends in injuries due to occupation especially in underground mines are more pronounce and prominent in Baluchistan than the other mining countries. The comparison between Baluchistan and U.S.A has been given in table-7. It clearly shows that Baluchistan was leading in all steps of mining and this was just because of negligence from all stake holders. No one was ever bothered to force the mine owners to import the new mining and mine safety equipment, adaptation of new mining techniques, installation of coal dust and gases control devices or just to ensure the safety measures. If only pay and other allied benefits were increased, the working hours of coal workers would automatically reduce and resultantly, the injury rend would decline. The above mentioned statistics can also be represented in graphical shapes in Figures-1 and 2 whereas overall injuries trends in Baluchistan coal mines has been shown in Figure-3

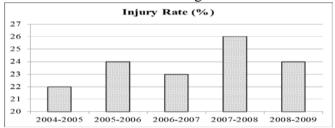


Figure-1 Yearly Injuries Trends in Coal Workers of Baluchistan

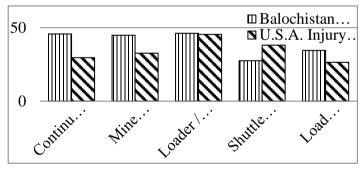


Figure -.2 Comparisons of jobs oriented Injuries in Coal Workers of

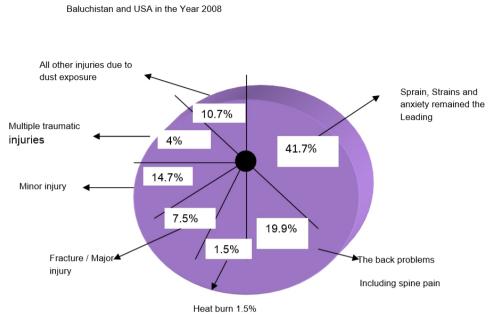


Figure -3 Injuries Reported from Coal Mine Fields of Baluchistan. (Data from different hospitals of Baluchistan)

The figure 3 shows that most frequently occurring injuries are due to strain/stress, and back problems due to working position in the coal mine. The main reasons were inadequate working facilities, non-availability of modern mining techniques and allied facilities. Another important factor which can lead us to evaluate the reason of high death/ fatalities rate in Baluchistan coal field is the age factor of coal worker. This indicates at what age the coal workers are more prone to injury/disability. A comparison between the Baluchistan and U.S.A has been shown in table-8

Т	able -8 Age Fa	actor in Injur	y/Disability	Trends in	n Coal V	Workers	of Baluchistan ar	nd USA
			0/ 0.00	ofC	~1			

#	Occupation	Coal Workers% age with respect to Occupation in	Injury/Disability Amongst Various Age Groups in Baluchistan out of Total %age	age with respect to	Disabili Various	ity s Ag	amongs e Group	)	
		Baluchistan		15-44	45 and above		IX-54		45 and above
1	(Continuous Miner)	15.7	4.7	12.5	28.5	29.6	5	'.4	16
2	Mine Helper	14.9	8.9	11.2	29.8	32.7	7	0.9	11.9
3	Mine (Loader)	46.2	7.5	13.2	25.5	45.4	3.10	6	21.3

4	Shuttle Car Operator (Belt conveyor)	27.5	5.2	8.9	13.4	38.1	7.13	11.2	19.77
5	Dump Truck loader	34.5	2.7	14.9	16.9	26.5	3.9	8.2	4.4

Source: Research work and	I EPA U.S.A
---------------------------	-------------

The table-8 shows that the injury trends in old age coal workers of Baluchistan is more pronounce especially in 45 and above age workers. Reason was quite obvious that coal mining up to the age of 45 years and above, the coal workers remained exposed to coal dust, coal gases, and coal effluents for longer duration, and develop multiple diseases. Moreover, working under similar conditions/positions, make them prone to different types of stresses and strains that sometimes, made it hard for them to properly handle the equipment .Inadequate medical facilities and their financial position force them working without treatment and weaken them continuously

# Mitigation Measures

In Baluchistan, the underground mining is carried out mostly with Room and Pillar method of extraction which is the oldest and most dangerous method and this mining technique has been rejected all over the world Nitish and Yardarshu, 2008. The most common form of subsidence from room and pillar mining are skin hole collapse Leckne and Zhang, 2001, and saucer shape depression Anderson and McLoren, 2006 following pillar failure and pillar mining surface subsidence can occur many years after mining is done Kalin and Feng, 2005. Timber remains too far from the face that creates more gaps between the face of mine and pillar, and becomes less sustainable and ultimately collapses Deulas and Giang, 2002. Miners work under loose roof Yohi and Wang, 2007. The strength of column support is not properly analyzed and designed for the dead load Alker and Julien, 2001. Timbering began to be seen as a critical bottle neck in the mechanical mining process Miller and Julien, 2005, which causes death and injuries Edward and Coln, 2008. some of the following mitigation measures can be suggested;

The emergency response plan and training should be made compulsory, so that prevention of fatalities and serious injuries through a systematic and comprehensive risk management based planning and designs process can be made possible. The plans specify the measures to be taken to address specific hazards at the mine. Incorporate the use of strategically located ventilation or escape shafts equipped with escape hoists when feasible and consistent with a risk analysis as a strategy to reduce escape times from a mine during an emergency.

• Safety devices are to be ensured at each coal field and worn by all miners.

• Install life lines, preferably with metal core, to facilitate emergency communications, or other direction Indicating devices in all designated escape ways.

• Make tag lines available at strategic locations in a mine, including near the beginning of all designated escape ways.

• Locate oxygen supply device in substantially constructed or protected areas between adjacent designated escape.

• The minimum medical facilities which in case of emergency are required are to be maintained by the mine owner.

• The miner should have understanding how to overcome the stress and slow their pace when they encounter resistance to breathe.

• The department has quite sophisticated laboratory equipment but not used to measure the emissions of greenhouse gases through coal mining, effluent and hazardous waste, its disposal, health, and environmental effects due to mining activities are not reported by this agency.

• The pollution tax and penalty which is required to be imposed on excess emission of gases and coal effluent is not charged, since no physical monitoring is carried out. The reduction in emission is possible through implementing aggressive renewable energy and energy efficiency policies for the power generation.

# Recommendations

During the research the main focus remained on the evaluation of those factors which are causing the numerous deaths and deleterious effects on the health of coal workers. In this regards the laid down criterion of the coal mining countries was compared with the prevailing situation of the coal mining in Baluchistan, especially the latest techniques and innovations which have been developed all over the mining countries to avoid and minimize the death, accident ratio and coal dust exposure. Although the mining industry in Baluchistan must be abreast with all new methodology as rest of the world, however following bear minimum recommendations are suggested for implementation

• It is recommended that the personnel safety and mine safety equipment like dust mask, goggles, safety lamps, respirator, good helmet, mine shoes, washable suite firefighting equipment, oxygen cylinder, gas concentration detection appliances, self-rescue kit, rescue station, Gravimeter and first aid equipment should be provided by mine owners to coal workers.

Medical History Sheet of each coal worker should be maintained with all stake holders.

Mining methods to be revised

If Government cannot afford disability, injury and death benefits to the dependent family then efforts should be made to get all the coal workers insured at minimum premium rate.

# **References:**

S.Rosen and B.R James, 2005"Land Degradation due to Coal extraction" American journal of environmental sciences Vol. 3-4(5); 45-56

B.Sernia and Jang, M, Hwang 2007 "Coal mining dangers" International journal of occupational health, Vol. 1-5(9): 3-18.
H. Ditya and Jang, Michael.2004" How Environment is Degraded Due to Coal Mining" Journal of occupational and environmental sciences Vol. 2, 2(1): 19-23

R.J Roet and J.S., Choi, 2004"Environmental Assessment of mining projects ".Environment department World Bank Note Number 22: 36-39 J.A Talli.and W Jiang, 2004 "Indigenous Environmental Justice issues enter the Global Ring" Australian journal of environmental studies Vol. 1, 14(1): 14-15.

J.S Nitish and V.P yadarshi 2008 "Impacts of mining industries in Jharkhand" Indian journal of occupational Medicines Vol. 6-3(31): 36-43. N.S Leckne and S.Zhang, 2001 "Why to concern about environment" International journal of eco sciences Vol. 7, 4(6): 15-27 J.Anderson and Karen McLaren 2006 "How Environment changes due to coal mining" American journal of occupational safety and health Vol, 2, 5(9), 12-23

S(9), 12-23 S. Kalin and Stephan.M.Feng 2005 "How mining conditions can be improved" International journal of science and health Vol-8, 2(3), 11-17 J.S. Deulas and Zhu, Yun.Giang, 2002 "Environmental Problems" American journal of occupational safety and health Vol. 13, 8(4), 21-29 R.J Yohi and Kim, K.Wong. 2007 "The true cost of coal in India" Indian journal of mining Vol-6, 7(10), 61-110 N.K Alker Kumpiene, Julien, 2001"What is dust" Poland journal of

environmental studies, Vol-6, 2(3), 12-15

R.K Miller and Kumpiene, Julien, .2005 The clean coal, Indian journal of environmental sciences Vol. 5, 4(15): 53-64.

John Edward and Montesinos I. Coln, 2008 "Environmental disasters of coal" International environmental journal Vol-18: 23-56.