#### **Bowling Green State University**

#### ScholarWorks@BGSU

National Center for Family and Marriage Research Family Profiles

Sociology

2018

### FP-18-08 Characteristics of First-Time Mothers Aged 40 and Older

Karen Benjamin Guzzo Bowling Green State University, kguzzo@bgsu.edu

Follow this and additional works at: https://scholarworks.bgsu.edu/ncfmr\_family\_profiles

Part of the Family, Life Course, and Society Commons

#### **Repository Citation**

Guzzo, Karen Benjamin, "FP-18-08 Characteristics of First-Time Mothers Aged 40 and Older" (2018). *National Center for Family and Marriage Research Family Profiles*. 167. https://scholarworks.bgsu.edu/ncfmr\_family\_profiles/167

This Report is brought to you for free and open access by the Sociology at ScholarWorks@BGSU. It has been accepted for inclusion in National Center for Family and Marriage Research Family Profiles by an authorized administrator of ScholarWorks@BGSU.

## FP-18-08 **Characteristics of First-Time Mothers** Aged 40 and Older BGSU

Karen Benjamin Guzzo

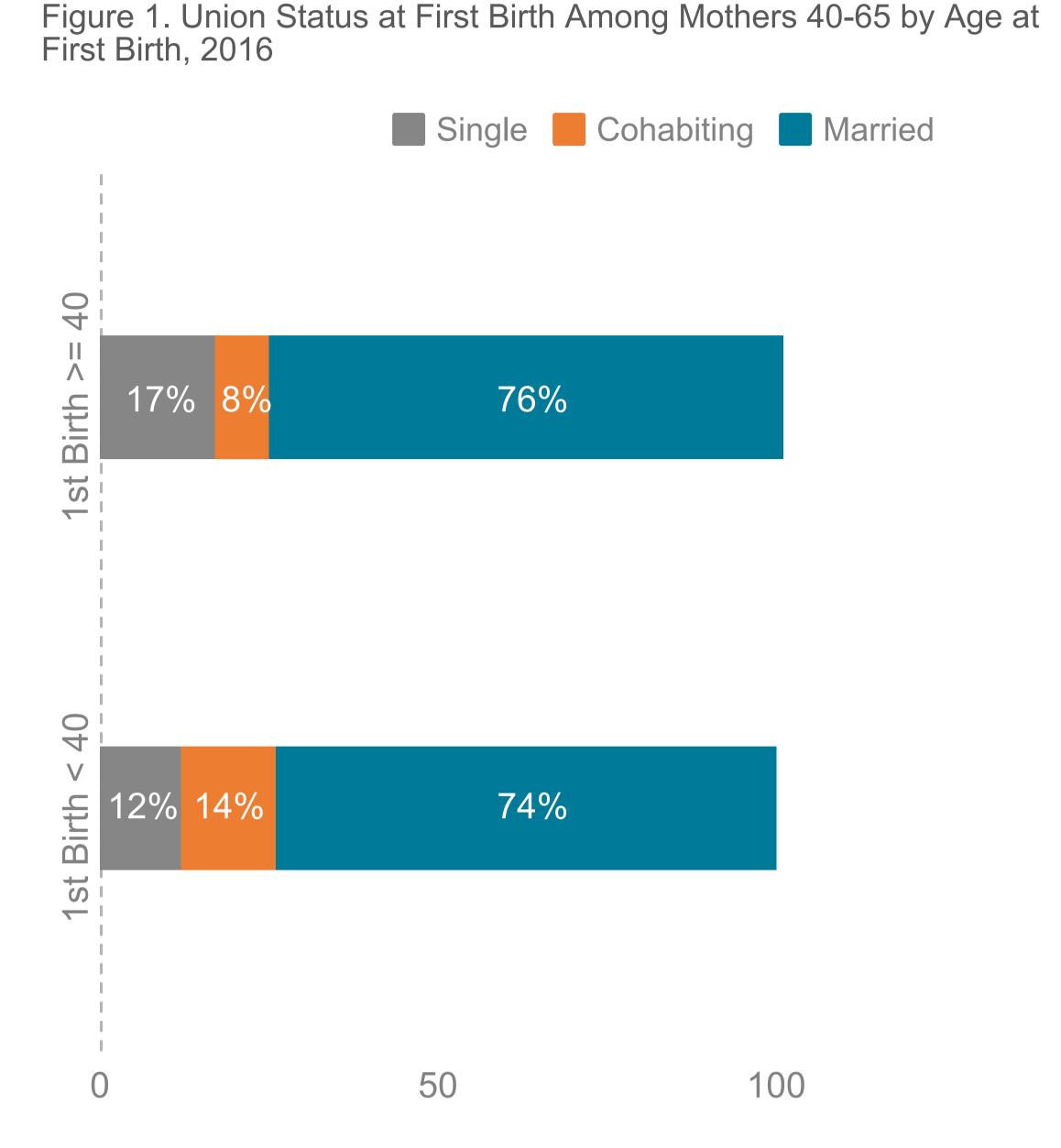
National Center for Family & Marriage Research BGSU GREEN STATE UNIVERSITY

As childbearing has been increasingly delayed, birth rates for women aged 40 and older have increased. The majority of births to mothers 40 and older are second or later births, however, about a fifth of such births are first births. Little is known about first-time mothers 40 and older or how they compare to mothers who began childbearing earlier. This profile uses the 2016 Current Population Survey June Fertility Supplement to compare the characteristics of mothers aged 40-65 among those who began childbearing prior to age 40 and those who began childbearing at age 40 or older. Of mothers 40-65, only 2.1% had their first birth after age 40, representing about 400,000 women.

## **Union Status and Age at First Birth**

NCFMR

- Among all mothers aged 40-65 in 2016, the majority (about three fourths) reported being married at their first birth.
- Cohabiting at first birth was more common among mothers who began childbearing prior to age 40 (14%) than among mothers who began childbearing later (8%).
- About one in six mothers (17%) who began childbearing at 40 or later was single at first birth, whereas one in eight mothers (12%) who began childbearing earlier was neither married nor cohabiting.



In 2016, there were about 66,000 single mothers between the ages of 40 and 65 who had their first child at age 40 or older.

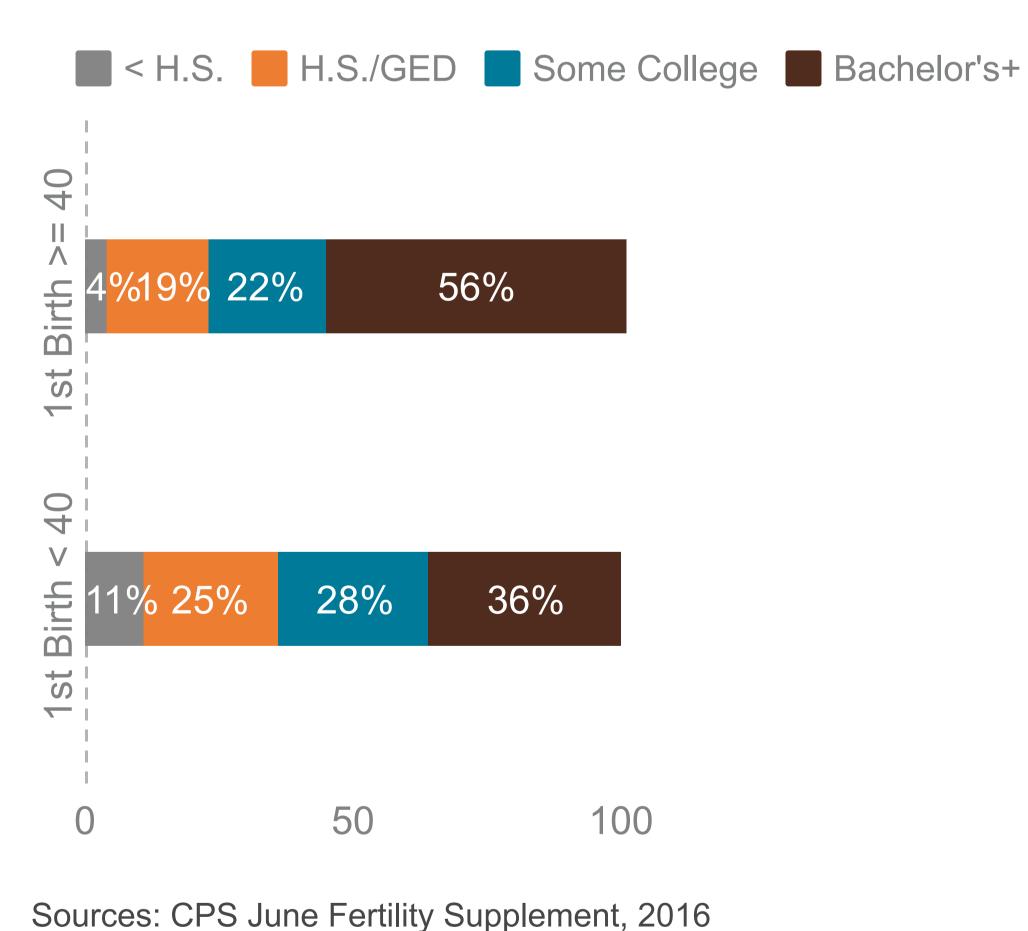
Sources: CPS June Fertility Supplement, 2016

Of mothers 40-65, only 2.1% had their first birth after age 40, representing about 400,000 women.

# **Education and Age at First Birth**

- Mothers who delayed childbearing until age 40 or later were better educated than their peers who entered into parenthood earlier.
- Fifty-six percent of older first-time mothers had at least a Bachelor's degree compared to 36% of mothers who began childbearing earlier.

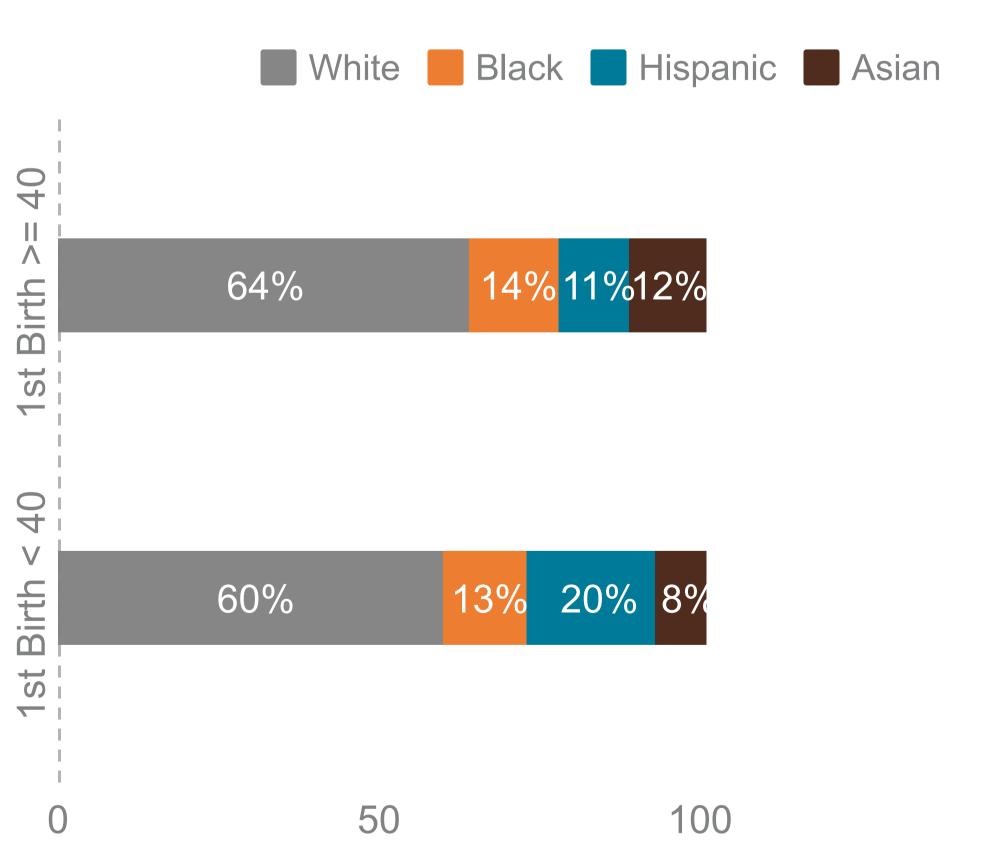
Figure 2. Education Among Mothers 40-65, by Age at First Birth, 2016



# **Race-Ethnicity and Age at First Birth**

- Slightly more mothers who had their first birth at age 40 or older were White compared to those who had their first birth prior to age 40 (64% and 60%, respectively).
- Nearly twice as many mothers who began childbearing prior to age 40 were Hispanic (20%) compared to mothers who delayed childbearing (11%).
- Asians comprised a larger percentage of older first-time mothers (12%) than mothers who began childbearing younger than age 40 (8%).

Figure 3. Race/Ethnicity Among Mothers 40-65, by Age at First Birth, 2016



Sources: CPS June Fertility Supplement, 2016



### **Data Source**:

Sarah Flood, Miriam King, Steven Ruggles, and J. Robert Warren. Integrated Public Use Microdata Series, Current Population Survey: Version 5.0. [dataset]. Minneapolis: University of Minnesota, 2017. https://doi.org/10.18128/D030.V5.0.

## **Suggested Citation:**

Guzzo, K. B. (2018). Characteristics of First-Time Mothers Aged 40 and Older. *Family Profiles*, FP-18-08. Bowling Green, OH: National Center for Family & Marriage Research. https://doi.org/10.25035/ncfmr/fp-18-08.



### **BOWLING GREEN STATE UNIVERSITY**

This project is supported with assistance from Bowling Green State University. From 2007 to 2013, support was also provided by the U.S. Department of Health and Human Services, Office of the Assistant Secretary for Planning and Evaluation. The opinions and conclusions expressed herein are solely those of the author(s) and should not be construed as representing the opinions or policy of any agency of the state or federal government.

**Family Profiles:** Original reports summarizing and analyzing nationally representative data with the goal to provide the latest analysis of U.S. families. These profiles examine topics related to the NCFMR's core research themes.



## http://www.bgsu.edu/ncfmr

**419.372.3119**