#### **Bowling Green State University**

### ScholarWorks@BGSU

National Center for Family and Marriage Research Family Profiles

Sociology

2018

### FP-18-12 Men's Birth Expectations

Colette A. Allred Bowling Green State University, callred@bgsu.edu

Karen Benjamin Guzzo Bowling Green State University, kguzzo@bgsu.edu

Follow this and additional works at: https://scholarworks.bgsu.edu/ncfmr\_family\_profiles

Part of the Family, Life Course, and Society Commons

#### **Repository Citation**

Allred, Colette A. and Guzzo, Karen Benjamin, "FP-18-12 Men's Birth Expectations" (2018). *National Center for Family and Marriage Research Family Profiles*. 163. https://scholarworks.bgsu.edu/ncfmr\_family\_profiles/163

This Report is brought to you for free and open access by the Sociology at ScholarWorks@BGSU. It has been accepted for inclusion in National Center for Family and Marriage Research Family Profiles by an authorized administrator of ScholarWorks@BGSU.

NCFMR

BGSU

# FP-18-12 Men's Birth Expectations

Colette A. Allred & Karen B. Guzzo



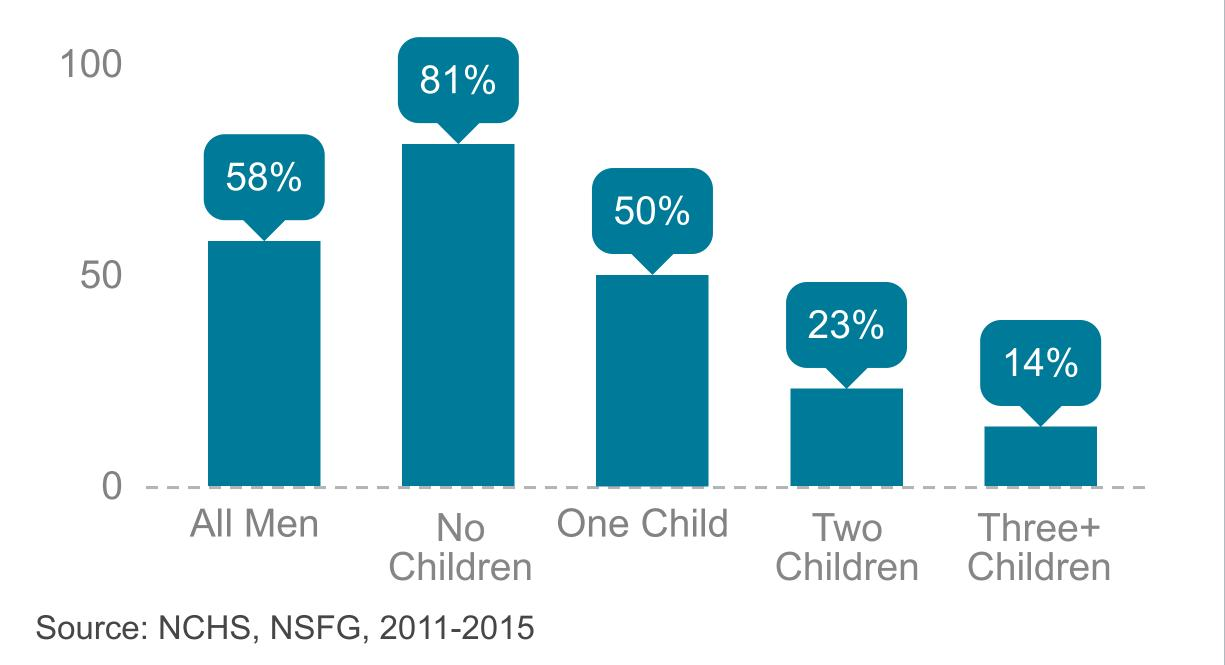
Having children remains a central part of American men and women's lives, yet most research on childbearing behaviors and expectations focuses on women. In this profile, we use data from the 2011-2015 cycles of the National Survey of Family Growth to examine birth expectations among men aged 15-44. We examine the proportion who report expecting any births in the future, the total number of expected births (combining current number of children with number of expected births), and the expected timing of the next (or first) birth by key demographic factors. In this sample of men, 62% had no children, 15% one child, 13% two children, and 10% had three or more children.

# Birth Expectations by Number of Current Children

Overall, almost 60% of men aged 15-44 expected to have a child in the future, but this varied widely by the number of children they had.


Figure 1. Percentage of Men Aged 15-44 Who Expected to Have a Child in the Future, by Current Number of Biological Children, 2013

- Four out of five childless men expected to have a child in the future—only one in five men who did not have biological children did not intend to have any children.
- Half of men with one child wished to have another child in the future.
- Only 23% of men with two children and 14% of men with three or more children expected to have more children.



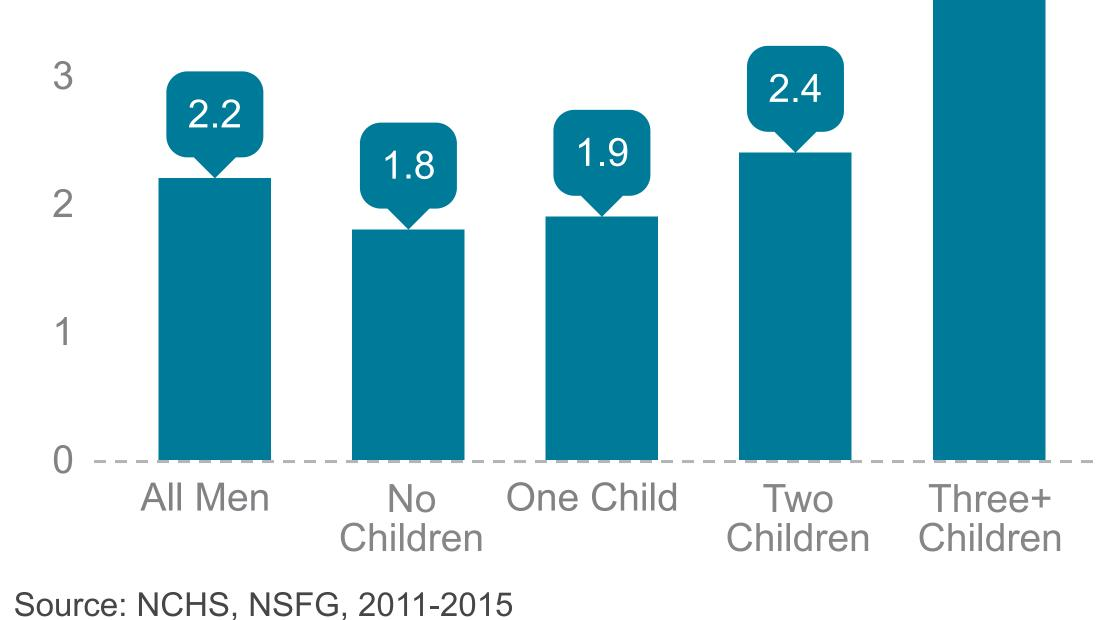
## Total Number of Expected Children

Figure 2. Total Number of Expected Children Among Men Aged 15-44, by Current Number of Biological Children, 2013



Overall, men expected to have an average of 2.2 total children (combining current number of children and the number of expected children).

> The average number of expected children in total increased as the number of current



### children increased.

- Men with no children and men with one child expected to have a total of just under two children on average, at 1.8 and 1.9, respectively.
- The average number of total expected children for men with three or more children was 3.7, which differs from the overall average (2.2) by 1.5 children, and was the largest variation observed.

## Variation in Total Number of Expected Children, by **Demographic Characteristics**

There was little variation in the total number of expected children by age or education (not shown). However, there was some variation by race and ethnicity.

- At 2.0 total expected births, White men had the lowest expected children of any race or ethnic group.
- Both Black and Hispanic men expected to have an average of 2.4 children, with similar numbers of children already born and additional children expected.
- Men in the "Other" category had the fewest current number of biological children and the highest number of additional children expected, with a total expected of 2.2 children.

Figure 3. Average Number of Children Already Born, Additional Children Expected, and Total Births Expected Among Men, by Race, 2013

# **Timing of Expected Childbearing**

As men grow older, those who have not yet reached their desired number of children shortened their childbearing timeline.

- Among men in the youngest age group who expected to have a child in the future, only 5% intended to have a child in the next two years and 25% within a two to five-year timeframe.
- Among men aged 25-34 who expected a child in the future, nearly 60% intended to have a child within the next two to five years.
- Nearly half (45%) of older men (35-44) who expected to have a child in the future intended to do so within two years, and a nearly equal percentage (46%) expected to do so in two to five years.

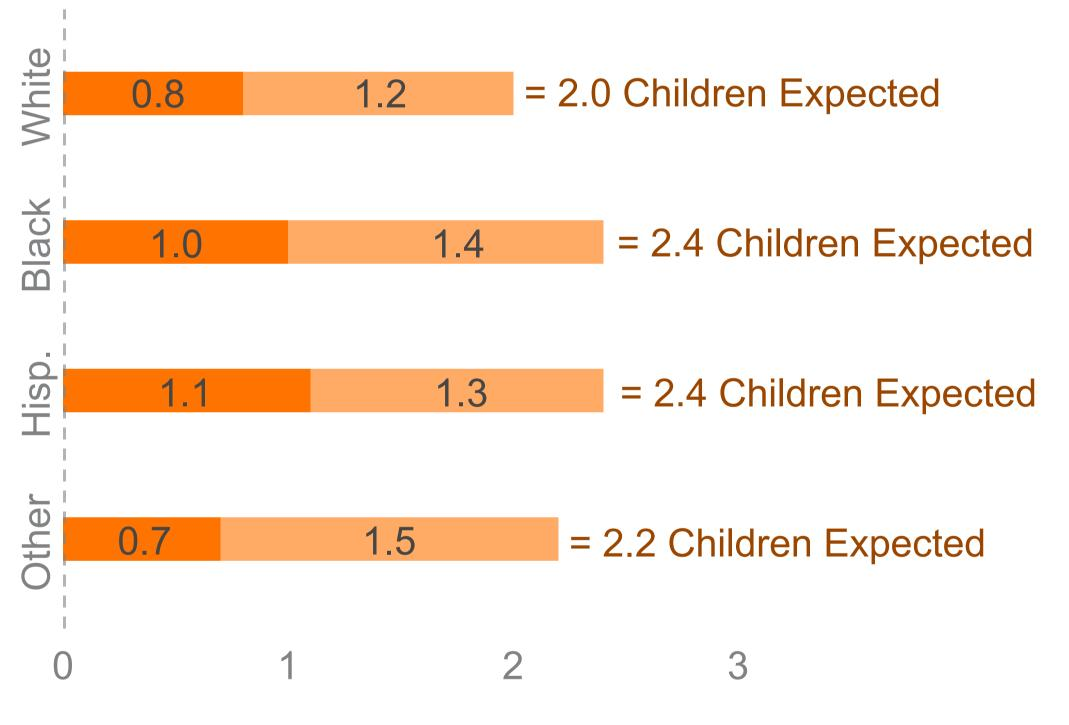
Figure 4. Expected Timing of First or Next Child Among Men Who Do Expect to Have a Child in the Future, by Age, 2013

Within 2 Years 2-5 Years More Than 5 Years

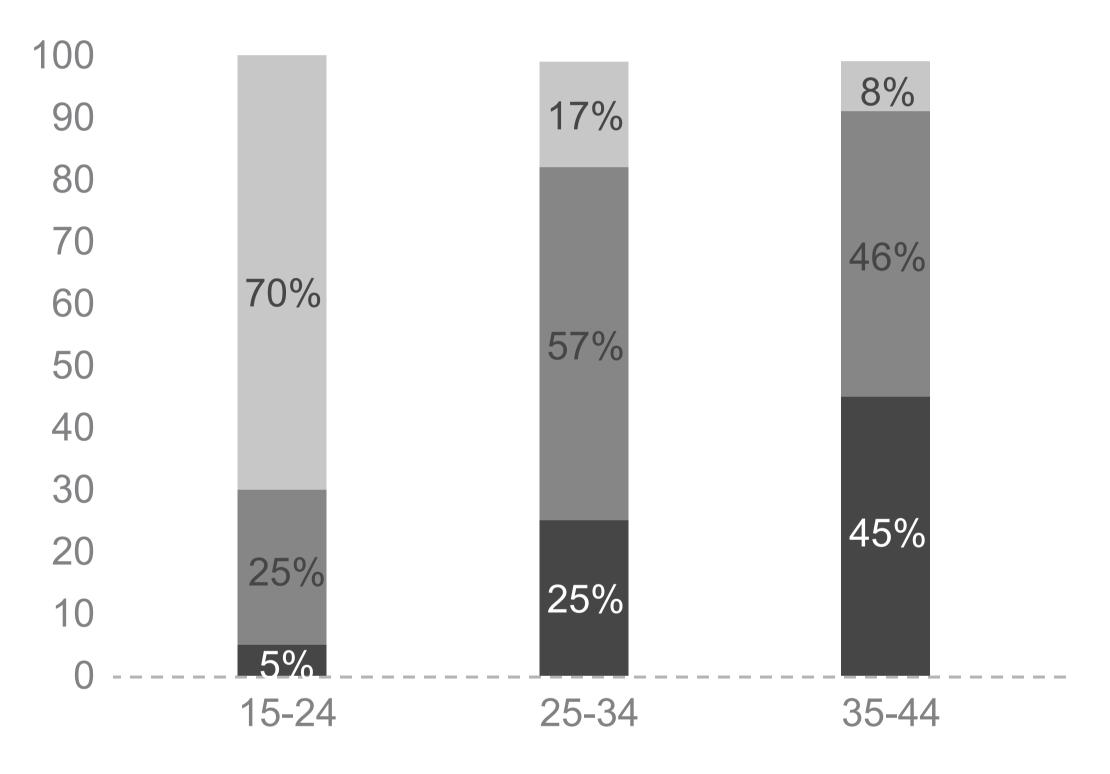


Avg. Number of Children Born

Avg. Number of Additional Children Expected



Source: NCHS, NSFG, 2011-2015



Source: NCHS, NSFG, 2011-2015

### **Data Source**:

National Center for Health Statistics (NCHS). (2016). 2011-2013, 2013-2015 National Survey of Family Growth Public Use Data and Documentation. Hyattsville, MD: CDC National Center for Health Statistics. Retrieved from https://www.cdc.gov/nchs/nsfg/index.htm

## **Suggested Citation:**

Allred, C. A. & Guzzo, K. B. (2018). Men's birth expectations. *Family Profiles*, FP-18-12. Bowling Green, OH: National Center for Family & Marriage Research. https://doi.org/10.25035/ncfmr/fp-18-12.

## National Center for Family & Marriage Research **BGSU**<sub>®</sub>

### **BOWLING GREEN STATE UNIVERSITY**

This project is supported with assistance from Bowling Green State University. From 2007 to 2013, support was also provided by the U.S. Department of Health and Human Services, Office of the Assistant Secretary for Planning and Evaluation. The opinions and conclusions expressed herein are solely those of the author(s) and should not be construed as representing the opinions or policy of any agency of the state or federal government.

**Family Profiles:** Original reports summarizing and analyzing nationally representative data with the goal to provide the latest analysis of U.S. families. These profiles examine topics related to the NCFMR's core research themes.







ncfmr@bgsu.edu

http://www.bgsu.edu/ncfmr