# **Technical Disclosure Commons**

**Defensive Publications Series** 

March 04, 2019

# Interactive, Mobile Internet of Things Device with Image Capture Capability

Melissa Daniels

Matthew Bennice

Denia Del Cid

Brittany M. Wilbert

Vaas Krishnamurthy

Follow this and additional works at: https://www.tdcommons.org/dpubs series

### Recommended Citation

Daniels, Melissa; Bennice, Matthew; Cid, Denia Del; Wilbert, Brittany M.; and Krishnamurthy, Vaas, "Interactive, Mobile Internet of Things Device with Image Capture Capability", Technical Disclosure Commons, (March 04, 2019) https://www.tdcommons.org/dpubs\_series/2001



This work is licensed under a Creative Commons Attribution 4.0 License.

This Article is brought to you for free and open access by Technical Disclosure Commons. It has been accepted for inclusion in Defensive Publications Series by an authorized administrator of Technical Disclosure Commons.

**Interactive, Mobile Internet of Things Device with Image Capture Capability** 

Inventors: Melissa Daniels, Matthew Bennice, Denia Del Cid, Brittany M. Wilbert, and Vaas Krishnamurthy

**Summary** 

Aspects of the present disclosure are directed to an interactive, mobile Internet of Things

(IoT) device with image capture capability. In particular, one example embodiment of the present

disclosure is a "life-size" (e.g., around 4-6 feet in height) anthropomorphic device that can move

around an environment and interact with humans and/or other devices in the area. For example,

the device can respond to commands and/or capture images of and/or with humans in the area. As

one example, the captured images can be in the style of a self-portrait photograph (also known as

a "selfie") and can depict the device positioned alongside one or more humans.

Thus, a mobile IoT device can be configured to interact with people and/or other devices

and can perform various actions including capturing photographs, recognizing gestures, and

responding to spoken commands. Sensors of the robotic device can detect the surrounding

environment such as determining when a person is nearby, perceiving objects to navigate around,

and/or receiving verbal commands. The IoT device can include various machine-learning

capabilities which process the collected sensor data to enable the device's interactive functions

such as capturing photographs, recognizing gestures, and responding to spoken commands. The

use of machine-learning techniques can improve the effectiveness with which the robotic device

recognizes and interacts with people. For example, machine-learning techniques can be used to

improve facial and gesture recognition by the robotic device. The robotic device can be built using

an embedded operating system platform that can interact with other IoT devices.

In some embodiments, the IoT device can be self-propelled and/or capable of autonomous

motion. Alternatively or additionally, motion of the robotic device can be controlled (e.g., remotely

controlled) based on control inputs provided by a human operator. In some embodiments, the IoT device can include a number of wheels and one or more electric motors that propel motion of the IoT device.

In some embodiments, the mobile IoT device can be produced using manufacturing techniques including three-dimensional printing (3D printing). For example, the robotic device can include a 3D printed outer enclosure in the form of a stylized android with human features. One example of the aspects described herein includes a robotic device that can be referred to as "Rosie the Robot", an homage to Rosie the Riveter. By using an anthropomorphic enclosure that conjures memories of a cultural icon (Rosie the Riveter), the appearance of the robotic device can encourage a greater level of user interaction with the robotic device.

Thus, aspects of the present disclosure are directed to the application of robotics and sensors to create a robotic device that can move through an environment and interact with objects and people in that environment.

#### **Example Figures**

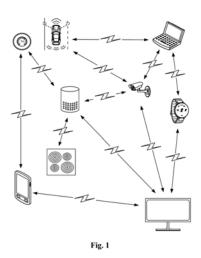




Fig. 3

## **Detailed Description**

The present disclosure is directed to an anthropomorphic mobile robotic device that can move through an area and interact with people and other devices in that area. Further, the robotic device can operate as an Internet of Things (IoT) device within an IoT environment.

Referring first to Figure 3 which is included in this document, example embodiments of robotic devices are described herein. The robotic device can include a computing device that uses an operating system that can operate on embedded hardware of the robotic device. Further, the robotic device can include various sensors that can detect the environment around the robotic device as well as interactions by a user (e.g., a user placing an arm on a tactile sensor on the robotic device).

In some implementations, the robotic device can include a chassis that is constructed from various materials that can include metal, wood, and/or plastic and can be covered by an enclosure that is 3D printed using a variety of plastics. The enclosure of the robotic device can be a stylized

anthropomorphic robot that resembles various famous human beings or other characters including non-human characters (e.g., Pinocchio). One example character that can be mimicked is the Rosie the Riveter character (e.g., a woman with red lipstick wearing a red head scarf and blue coveralls). The robotic device can also include a moveable arm portion that includes a selfie stick to which a camera is attached.

In some embodiments, the robotic device can operate in two modes, a machine learning mode where pictures are triggered by Machine Learning and posing or via a "best friend button" embedded in the back of the device which uses a sensor to detect when someone places their arm around

Thus, in some embodiments, the robotic device can include one or more sensors that can detect when a user is touching the robotic device. For example, the one or more sensors of the robotic device can include a button or capacitive sensor that can detect when a user is in contact with the sensor. By way of further example, a capacitive sensor on a rear portion of the robotic device can detect when a user is touching (e.g., hugging the robotic device) the capacitive sensor and, with the consent of the user, trigger the deployment of a camera to capture a photograph of the user (e.g., a selfie that includes the user posing alongside the robotic device).

In some implementations, the robotic device can include a machine-learned model that has been trained to perform various operations including object recognition and gesture recognition. For example, the robotic device can be trained to recognize a user performing a flex gesture (e.g., raising one arm and bending the forearm past the perpendicular towards the user). Based on recognition of the user performing the flex gesture, the robotic device can perform operations including illuminating lights (e.g., lights that represent eyes) on the robotic device, moving a camera into a position to capture a photograph of the user with the robotic device, and/or receiving

a user's permission to capture a photograph and capturing a photograph of a user. Further, the machine-learned model can recognize faces and facial expressions of a user. For example, the robotic device can include a speaker device that can generate audio (e.g., "say cheese") and can determine the location of a user's face and when the user's face is smiling, thereby triggering a camera to capture a photograph of the user when the user smiles. As such, machine learning can be used to detect a starting pose such as a Rosie flex pose which can trigger picture taking.

Figure 4 depicts sensors of the robotic device. The robotic device can include capacitive sensors that detect when the surface of the robotic device is touched (e.g., touched by a user's hand). Detection of a touch by a user can be used to trigger the robotic device to initiate a countdown that, with the consent of the user, concludes with capture of a photograph of the user with the robotic device.

Figure 5 depicts an example flow of the operation of the robotic device at a location through which one or more users may pass. The robotic device can be remotely operated by a human operator who can maneuver the robotic device in a manner that attracts attention and direct the robotic device to a location with a greater amount of foot traffic or to a designated location at which users can form a queue to have photographs taken with the robotic device. Once a user is positioned near the robotic device an audible countdown (e.g., three second countdown) can be performed with a photograph captured at the conclusion of the countdown. The robotic device can then print the photograph which can include a code that can be used by the user to retrieve a digital copy of the photograph that can, for example, be shared on social media sites.

Figure 6 depicts an example flow of the operation of the robotic device in a parked state. The robotic device can be in a parked state (e.g., stationary at a location) and can include a monitor that prompts a user to take a photograph with the robotic device. Upon the approach of a user, a

human operator can maneuver the robotic device to face the user and prompt the user to strike a pose (e.g., the Rosie the Riveter flexed arm pose). The robotic device can implement a machine-learned model that detects when a user strikes the pose and then provide an indication (e.g., blinking lights that represent the robotic device's eyes) to the user when the pose is detected. A camera mounted on a protuberance (e.g., a selfie stick shaped like an arm) of the robot device can then capture and print a photograph of the user with the robotic device. The robotic device can retract the protuberance when the photograph has been captured or prepare to capture another photograph if another user approaches the robotic device within a predetermined period of time.

Figure 7 depicts an example flow of the operation of the robotic device in a roving state. The robotic device can be in a roving state in which a human operator remotely controls the robotic device from a distance. Upon the approach of a user, a human operator can maneuver the robotic device to face the user and prompt the user to place an arm on the robotic device's back portion and pose (e.g., pose with a flexed arm like Rosie the Riveter). After the user places their arm on the robotic device's back portion, the robotic device can implement a machine-learned model that detects when a user strikes the pose and then provide an indication (e.g., blinking lights that represent the robotic device's eyes) to the user when the pose is detected. A camera mounted on the robot device can then capture and print a photograph of the user with the robotic device. After capturing the photograph, the human operator can then cause the robotic device to retract the protuberance and prepare the robotic device to interact with another user.

Referring now to Figure 1, Figure 1 depicts a block diagram of an example IoT environment according to example implementations of the present disclosure. As illustrated in Figure 1, in some implementations, the IoT environment includes a plurality of different devices, each of which can be referred to as an IoT device. An example IoT device can be an intelligent,

environmentally-sensing, and/or network-connected device configured to communicate with a central server or cloud service, a control device, and/or one or more additional IoT devices to perform any number of operations (e.g., in response to received commands). IoT devices can, in some instances, also be referred to as or include "smart" devices and/or "connected" devices.

Each IoT device can be a stand-alone physical device or can, in some instances, be an embedded device that is embedded within a larger device or system. Each IoT device can include electronics, software, sensors, actuators, and/or other components, including various components that sense, measure, control, and/or otherwise interact with the physical world. An IoT device can further include various components (e.g., a network interface, antennas, receivers, and/or the like) that enable the IoT device to send and/or receive data or other information from one or more other IoT devices and/or to a central system.

In particular, the various IoT devices can be communicatively connected to one another via one or more communications networks. The networks can be wide area networks, local area networks, personal area networks, piconets, cellular networks, other forms of networks, and/or combinations thereof. The networks can be wired and/or wireless. The networks can be private and/or public. As examples, two or more of the IoT devices can communicate with one another using a Wi-Fi network (e.g., a home network), Bluetooth, Bluetooth Low Energy, Zigbee, Radio-Frequency Identification (RFID), machine to machine connections, inductive communications, optical communications, infrared communications, other communications techniques or protocols, and/or combinations thereof. For example, an IoT device might communicatively connect with a first nearby device using Bluetooth while also communicatively connecting with a second nearby device using Wi-Fi.

In some implementations, each IoT device can have a unique identifier. For example, the identifier for each IoT device can include and/or be based on an Internet Protocol address associated with such IoT device, a manufacturer associated with such IoT device, a location at which such IoT device is positioned, a model number of such IoT device, a functionality of such IoT device, and/or other device characteristics. In some implementations, a given IoT device can locate and/or communicate with another IoT device based on its unique identifier. In some implementations, the identifier assigned to an IoT device can be modified by a user and/or owner of such IoT device.

In particular, in some implementations, a user can assign one or more identifiers to the IoT devices within a device topology representation. The device topology representation can describe and/or organize a group of IoT devices (e.g., based on location with one or more structures such as one or more homes, offices, vehicles, and/or the like). The identifiers can be chosen by the user and associated with the respective IoT devices within the device topology representation. The identifier(s) can include but are not limited to names, nicknames, and/or aliases selected for the IoT devices by the user. In this manner, the identifiers can be names or aliases of the respective IoT devices that the user is likely to use when identifying the IoT devices for requested control or command operations (e.g., "turn on the kitchen lights").

An IoT device can be mobile or can be stationary. In some implementations, an IoT device can be capable of autonomous or semi-autonomous motion.

In some implementations, an IoT device can be controlled or perform operations in response to communications received by the IoT device over a network. For example, an IoT device can be controlled by a control device that is communicatively connected to the IoT device. The control device can communicate directly with the IoT device or can communicate indirectly

with the IoT device (e.g., over or using a mesh network). The control device can itself be an IoT device or the control device can be a device that is not considered part of the IoT environment. For example, the control device can be a server device that operates as part of cloud computing system. The commands can be in response to or generated based on a user input or can be generated without user input.

Thus, in one example, an IoT device can receive communications from a control device and the IoT device can perform operations in response to receipt of such communications. The performed operations can be internal operations (e.g., changing an internal setting or behavior) or external operations (e.g., interacting with the physical world in some way). The IoT device and the control device can be co-located or can be remotely located from each other.

As an example, the control device can be or include a user device such as a smartphone, tablet, computing device that is able to be worn, laptop, gaming console or device, virtual or augmented reality headset, and/or the like. As another example, the control device can be a server computing device. As another example, the control device can itself be an IoT device. For example, the control device can be a so-called "smart speaker" or other home control or automation device.

In some implementations, a user can interact with a control device (e.g., which can be an IoT device) to input data into or otherwise control the IoT environment. For example, the control device can include and execute a software application and/or other software programs that provide a user interface that enables entry of user input. The software applications can be executed entirely at the control device or can be web applications where some portion of the program or functionality is executed remotely (e.g., by a server connected over the Internet) and, in some implementations, the client-side logic runs in a web browser. Thus, in some implementations, a web server capable of sending, receiving, processing, and storing web pages or other information may be utilized.

In some implementations, a cloud service may be used to provision or administer the IoT devices. For example, a cloud computing system can enable or perform managed and/or integrated services that allow users to easily and securely connect, manage, and ingest IoT data from globally dispersed IoT devices at a large scale, process and analyze/visualize that data in real time, and/or implement operational changes and take actions as needed. In particular, in some implementations, the cloud computing system can employ a publication subscription model and can aggregate dispersed device data into a single global system that integrates seamlessly with data analytics services. An IoT data stream can be used for advanced analytics, visualizations, machine learning, and more to help users improve operational efficiency, anticipate problems, and/or build rich models that better describe and optimize the user's home or business. The cloud system can enable any number of dispersed IoT device to connect through protocol endpoints that use automatic load balancing and horizontal scaling to ensure smooth data ingestion under any condition.

In some implementations, the cloud system can include or implement a device manager. For example, the device manager can allow individual IoT devices to be configured and managed securely in a fine- or coarse-grained way. Management can be done through a console or programmatically. The device manager can establish the identity of a device and can provide the mechanism for authenticating a device when connecting. The device manager can also maintain a logical configuration of each device and can be used to remotely control the device from the cloud.

In some implementations, an IoT device can include an artificial intelligence-based assistant or software agent. A user can interact with the artificial intelligence-based assistant via a control device, directly through the IoT device, or any other method of interaction. The artificial intelligence-based assistant can perform tasks or services based on user input and/or contextual awareness (e.g., location awareness), including acting as a control device to control other IoT

devices. In some implementations, an IoT device (e.g., an artificial intelligence-based assistant on such device) can access information from a variety of online sources (such as weather conditions, traffic congestion, news, stock prices, user schedules, retail prices, etc.).

The artificial intelligence-based assistant or software agent can be stored and implemented by a single device (e.g., a single IoT device) or can be spread across multiple devices and implemented by some (e.g., dynamically changing) combination of such multiple devices.

In some implementations, an IoT device can include (e.g., as part of an artificial intelligence-based assistant) one or more machine-learned models that assist in understanding user commands, determining context, and/or other actions. Example machine-learned models include artificial neural networks such as feed-forward neural networks, recurrent neural networks, convolutional neural networks, autoencoders, generative adversarial networks, and/or other forms, structures, or arrangements of neural networks. Additional example machine-learned models include regression models, decision tree-based models (e.g., random forests), Bayesian models, clustering models, linear models, non-linear models, and/or other forms, structures, or arrangements of machine-learned models. Machine-learned models can be trained using supervised learning techniques or unsupervised learning techniques. Machine-learned models can be stored and implemented on the IoT device or can be stored and implemented in the cloud and the IoT device can leverage the models by communicating with cloud devices. Feedback or other forms of observed outcomes can be used to re-train models to improve their performance. Models can be personalized to one or more users or environments by re-training on data specific to such users or environments.

In some implementations, the artificial intelligence-based assistant can perform conciergetype tasks such as, for example, making dinner reservations, purchasing event tickets, making travel arrangements, and/or the like. In some implementations, the artificial intelligence-based assistant can provide information based on voice input or commands (e.g., by accessing information from online sources). In some implementations, the artificial intelligence-based assistant can automatically perform management or data-handling tasks based on online information and events, including, in some instances, without user initiation or interaction.

In some implementations, a control device (e.g., which may be an IoT device) can include components such as a mouse, a keyboard, buttons, knobs, a touch-sensitive component (e.g., touch-sensitive display screen or touch pad), and/or the like to receive input from the user via physical interaction.

In some implementations, the control device can include one or more microphones to capture audio signals and the device can process the audio signals to comprehend and respond to audio commands (e.g., voice commands) provided by a user or by some other device. Thus, in some implementations, the IoT devices can be controlled based on voice commands from a user. For instance, a vocalization from a user can be received by a control device. The vocalization can be a command spoken by a user proximate to the control device. The control device can control itself and/or one or more of the IoT devices based on the vocalization.

In some implementations, one or more vocalization(s) may be used as an interface between a user and an artificial intelligence-based assistant. For example, a user may vocalize a command which the artificial intelligence-based assistant may identify, process, and/or execute or cause to be executed. The vocalized command may be directed at the artificial intelligence-based assistant.

As one example, the vocalization may indicate a user desire to interact with or control another IoT device (e.g., lowering a thermostat setting, locking a door, turning off a light, increasing volume, etc.). The artificial intelligence-based assistant may communicate the

command to the desired IoT device which can respond by executing or otherwise effectuating the user command. As another example, the vocalization can include a user commanding the artificial intelligence based assistant to perform a task (e.g., input an event into a calendar, retrieve information, set a reminder, make a list, define a word, read the first result of an internet search, etc.).

In some implementations, speech recognition or processing (e.g., natural language processing) can be performed on the vocalization to comprehend the command provided by the vocalization. For instance, data indicative of the vocalization can be provided to one or more language models (e.g., machine-learned models) to determine a transcription of or otherwise process the vocalization.

In some implementations, processing the vocalization or other user input can include determining one or more IoT devices to control and/or one or more actions to be performed by the selected IoT devices. For instance, a semantic interpretation of the vocalization (e.g., a transcript of the vocalization) can be determined using one or more semantic interpretation techniques (e.g., natural language processing techniques). The semantic interpretation can provide a representation of the conceptual meaning of the vocalization, thereby also providing an interpretation of the intent of the user.

In some implementations, the interpretation of the vocalization can be determined based at least in part on the device topology representation. For instance, the device topology representation can be accessed to determine the one or more selected IoT devices and/or actions to be performed. As one example, the device topology representation can be accessed and compared against a transcription of the vocalization to determine a match between one or more terms included in the transcription and one or more terms associated with the IoT device topology representation (e.g.,

"kitchen lights"). In some implementation, the identity of the speaker can be ascertained and used to process the vocalization (e.g., such as to process commands that include possessive modifiers: "brew a cup of my favorite roast of coffee").

In some implementations, the control device (e.g., which may be an IoT device) can include a vision system that includes one or more image sensors (e.g., visible-spectrum cameras, infrared cameras, LIDAR systems, and/or the like) that capture imagery. The device can process the imagery to comprehend and respond to image-based commands or other input such as, for example, gesture commands provided by the user. In some implementations, the vision system may incorporate or perform facial movement identification (e.g. lip reading) capabilities while, in other implementations, the vision system may additionally or alternatively incorporate hand shape (e.g. hand gestures, sign language, etc.) identification capabilities. Facial movement and/or hand shape identification capabilities may allow a user to give commands a control device in addition or alternatively to voice control.

In some implementations, in response to the image data of the facial or hand gesture, the control device can determine one or more IoT devices to control and/or one or more actions to be performed (e.g., by the selected IoT devices). Interpretation of image data that depicts lip reading and/or sign language may be achieved through any method of image data analysis. The interpretation can provide a representation of the conceptual meaning of the image data. In this manner, the interpretation of the image data can provide an interpretation of the intent of the user in performing the gesture(s).

In some implementations, the interpretation can be determined based at least in part on the device topology representation. For instance, the device topology representation can be accessed to determine the one or more selected IoT devices and/or the action to be performed. For example,

the device topology representation can be accessed and compared against the image data to determine a match between one or more aspects of the image data and one or more aspects associated with the IoT device topology representation (e.g., the user may be pointing to a specific IoT device when providing a voice command or a gesture command).

In further implementations, gaze recognition can be performed on the captured imagery to identify an object or device that is the subject of a gaze of the user. A user command (e.g., voice or gesture) can be interpreted in light of (e.g., as applied to) the object or device that is the subject of the gaze of the user.

In some implementations, the vision system may be used as an interface between a user and an artificial intelligence-based assistant. The captured image data may be interpreted and/or recognized by the artificial intelligence-based assistant.

In some implementations, the selected IoT devices and/or the actions to be performed can be determined based at least in part on contextual data (e.g., location of user, day of the week, user data history, historical usage or command patterns, user wardrobe, etc.) For instance, in response to receiving a command from a user, a location of the user, a time of day, one or more past commands, and/or other contextual information can be determined. The location can be determined using various suitable location determination techniques. The location determination technique can, for example, be determined based at least in part on the control device to which the user provides the vocalization.

As one example, if the control device is an IoT device that is specified in the device topology representation, the user location can be mapped to the structure and/or room to which the control device is assigned in the device topology representation. As another example, if the control device is a user device not specified in the device topology representation, the user location can be

determined using one or more location determination techniques, such as techniques using wireless access points or short range beacon devices associated with one or more IoT devices, and/or other suitable location determination techniques. In some implementations, the user location can be mapped to one or more structures and/or rooms specified in the device topology representation. In some implementations, the control device and/or other IoT devices can also process audio signals and/or imagery to comprehend and respond to contextual information. As examples, triangulation and/or beamforming techniques can be used to determine the location of the user based on receipt of the voice command at multiple different audio sensors. In some implementations, multiple possible user commands or requests can be disambiguated based on the contextual information.

Further to the descriptions above, a user may be provided with controls allowing the user to make an election as to both if and when systems, devices, or features described herein may enable collection of user information (e.g., information about a user's preferences, a user's activities, or a user's current location), and if the user is sent content or communications from a server. In addition, certain data may be treated in one or more ways before it is stored or used, so that personally identifiable information is removed. For example, a user's identity may be treated so that no personally identifiable information can be determined for the user, or a user's geographic location may be generalized where location information is obtained (such as to a city, ZIP code, or state level), so that a particular location of a user cannot be determined. Thus, the user may have control over what information is collected about the user, how that information is used, and what information is provided to the user.

Figure 2 provides a block diagram of an example software stack that can be included on an IoT device. The software stack shown in Figure 2 is provided as one example only.

Various different IoT devices can have any number of different software and/or hardware configurations which may be of greater or lesser complexity to that shown in Figure 2.

In some implementations, an IoT device can include and execute one or more computer applications (also known as software applications) or other computing programs. The IoT device can execute the application(s) to perform various functions, including collection of data, communication of data, and/or responding to or fulfilling received commands. In some implementations, the software applications can be native applications.

In some implementations, the software application(s) on an IoT device can be downloaded and installed by or at the direction of the user. In other implementations, the software application(s) can be default applications that come pre-programmed onto the IoT device. In some implementations, the software application(s) can be periodically updated (e.g., via download of update packages). The software application(s) can be closed source applications or can be open source applications. The software applications can be stand-alone applications or can be part of an operating system of the IoT device. The software applications can be embodied in computer-readable code or instructions that are stored in memory and then accessed and executed or followed by one or more processors of the IoT device.

In some implementations, the software application(s) on an IoT device can be user-facing applications such as a launcher or a browser. In other implementations, the IoT device does not include any user-facing applications but, for example, is instead designed to boot directly into applications developed specifically for the device.

More particularly, in some implementations, an IoT device can include or otherwise be implemented upon or in conjunction with an IoT platform that includes a number of elements. The IoT platform can include an operating system. The operating system can, for example, have been

optimized for use in the IoT environments (tuned for faster boot times and/or lower memory footprint). The operating system and other platform elements may be able to receive secure and managed updates from the platform operator. The IoT platform can include hardware that is accessible and easy to integrate.

The IoT platform can also enable application developers to build applications using a rich framework provided by an operating system software development kit (SDK) and platform services, including, for example, the same user interface toolkit, multimedia support, and connectivity application programming interfaces (APIs) used by developers of mobile applications for larger devices such as smartphones. Applications developed for the IoT device can integrate with various services using one or more client libraries. For example, the applications can use the libraries to interact with services such as application deployment and monitoring services, machine learning training and inference services, and/or cloud storage services. The applications can use the APIs and/or support libraries to better integrate with hardware, including, for example, custom hardware. This can include support for peripheral interfaces and device management. The device can also include a number of native libraries, including, for example, C/C++ libraries, runtime libraries, core libraries, and/or the like. Updates to one or more of these components can be deployed over the air and/or automatically when updates are available.

In some implementations, an IoT device (e.g., the software applications executed thereby) can utilize APIs for communicating between a multitude of different software applications, operating systems, databases, libraries, enterprises, graphic interfaces, or any other component of the IoT environment disclosed herein. For instance, a first software application executed on a first IoT device can invoke a second software application via an API call to launch the second software application on a second IoT device.

In some implementations, the applications can run on a single or variety of operating system platforms including but not limited to OS X, WINDOWS, UNIX, IOS, ANDROID, SYMBIAN, LINUX, or embedded operating systems such as VxWorks.

The IoT device can include one or more processors and a memory. The one or more processors can be any suitable processing device (e.g., a processor core, a microprocessor, an application specific integrated circuit (ASIC), a field programmable gate array (FPGA), System on a Chip (SoC), a controller, a microcontroller, etc.) and can be one processor or a plurality of processors that are operatively connected. The memory can include one or more non-transitory computer-readable storage mediums, such as RAM, ROM, EEPROM, EPROM, flash memory devices, magnetic disks, etc., and combinations thereof. The memory can store data and instructions which are executed by the processor to cause the IoT device to perform operations. The IoT devices can, in some instances, include various other hardware components as well, including, for example, a communications interface to enable communication over any number of networks or protocols, sensors, and/or other components.

In some implementations, the IoT device can include or be constructed using one or more System on Module (SoM) architectures. Each SoM can be a fully integrated component that can be dropped directly into a final design. Modules can be manufactured separately and combined to form the device. In some implementations, the device software can include a hardware abstraction layer and kernel which may be packaged as a board support package for the modules. In other implementations, different, non-modular architectures can be used.

Example IoT devices include or can be associated with an air conditioning or HVAC system, lighting device, a television or other home theater or entertainment system, security system, automatic door or window locking system, thermostat device, home energy manager,

home automation system, audio speaker, camera device, treadmill, weight scale, smart bed, irrigation system, garage door opener, appliance (e.g., refrigerator, dishwasher, hot water heater, furnace, stove, fireplace, etc.), baby monitor, fire alarm, smoke alarm, medical devices, livestock tracking devices, cameras, beacon devices, a phone (e.g., smartphone), a computerized watch (e.g., a smart watch), a fitness tracker, computerized eyewear, computerized headwear (e.g., a head mounted display such as a virtual reality of augmented reality display), other types of computing devices that are able to be worn, a tablet, a personal digital assistant (PDA), a laptop computer, a desktop computer, a gaming system, console, or controller, a media player, a remote control, utility meter, an electronic book reader, a navigation system, a vehicle (e.g., car, boat, or plane/drone) or embedded vehicle system, an environmental, food, or pathogen monitor, search and rescue devices, a traffic control device (e.g., traffic light), traffic monitor, climate (e.g., temperature, humidity, brightness, etc.) sensor, agricultural machinery and/or sensors, factory controller, GPS receivers, printers, motor (e.g., electric motor), and/or other suitable device or system.

The technology discussed herein makes reference to servers, databases, software applications, and other computer-based systems, as well as actions taken and information sent to and from such systems. One of ordinary skill in the art will recognize that the inherent flexibility of computer-based systems allows for a great variety of possible configurations, combinations, and divisions of tasks and functionality between and among components. For instance, server processes discussed herein may be implemented using a single server or multiple servers working in combination. Databases and applications may be implemented on a single system or distributed across multiple systems. Distributed components may operate sequentially or in parallel.

# Figures

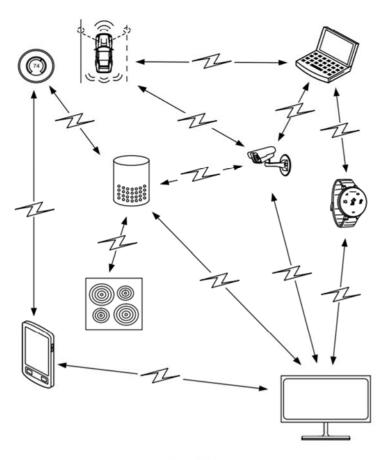


Fig. 1

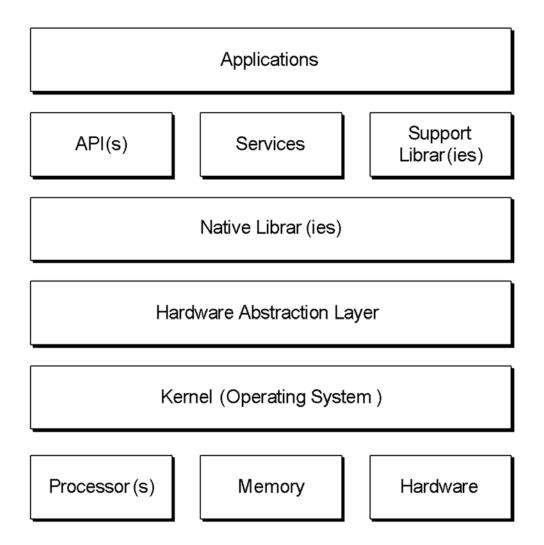


Fig. 2



Fig. 3

## Best Friend Button Treatment Option 1

# Hidden Sensors

This option feels the most magical, creating a sense of wonder when Rosie 'seems' to know the user is ready for the photo.

#### How we'll do it:

 We'll place capacitive touch sensors inside the body that will detect when a hand is placed on the surface.

#### How it works:

- The B/A would direct the user to put their hand around Rosie. The IR would detect their arm and start the selfie countdown.
- Downside: Reaching up through the body may be problematic.



Fig. 4

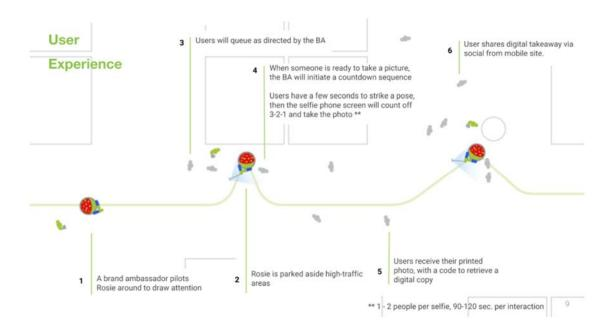


Fig. 5

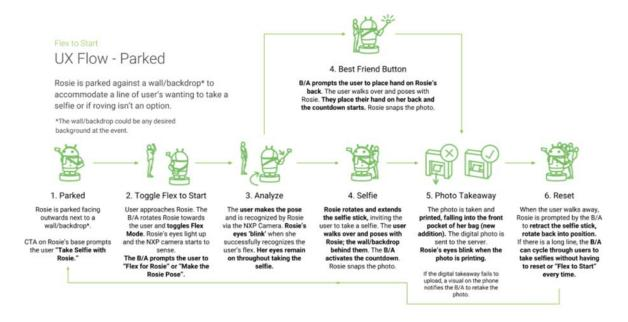
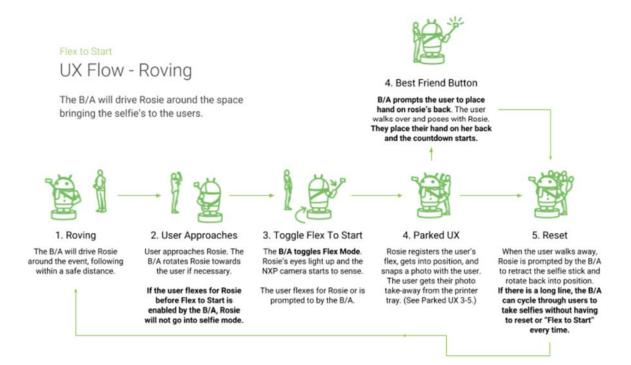


Fig. 6



**Fig. 7** 

# **Example Photographs**

