Comparative study between third and sixth year of medical students regarding basic science in Al-Nahrain College of medicine

*Assistant prof .Mohammed Asaad Ibrahim MBChB,FICMS/CM Corresponding author

Al-kindy college of medicine, albayaty66@yahoo.com

**Maitham Sabah Sadiq M.B.Tech. of Anesthesia

Abstract.

Background: The basic sciences have a fundamental role in the development of physicians, there is now an urgent need to facilitate and enhance student retention of basic science knowledge, concepts and principles delivered to the students in the preclinical years .**The aim of this research is to :**(1) Assess the level of integration of basic medical sciences in the clinical training of medical students.(2) Determine the opinion of medical students about basic medical science. **Subjects and Methods:** A descriptive Cross sectional study which carried out on one hundred students using consecutive non random sampling technique, there is no inclusion or exclusion criteria. The study was done in Baghdad and conducted during the period from May through July 2012 in Al-Nahrain College of medicine . to determine the integration of the basic medical sciences to the clinical training. Fifty students were participant from third year and the same numbers were from sixth year. The basic medical sciences information was collected by using questions in six main basic medical sciences branches, there were five core multiple choice questions in each branch, the questions were selected from United State Medical License Examination. The study also includes a questionnaire survey which contains ten questions. **Statistical analysis** :using soft ware MINITAB ,p value bellow 5 representation for significances.

Result: this study shows that the percentage of success in passing the test in third year was (54%) in comparison with (34%) in sixth year, the success rate in pathology was higher in six year in comparison with third year while in other branches was higher in third year. The students' test score categories in the sixth year reach to (60-69) while in third year was up to (80-89). The opinion of students' about integration of the basic medical sciences was (46%) for good in the third year while the sixth year choose (56%) for average, the third year choose (40%) for enough for the bulk of information in comparison with (46%) for overcrowded in sixth year. The two groups was agreed in chosen the same opinion in method of teaching was accepted, and for the interest it was limited, this results supported with a lot of international studies.

Conclusions: this study concluded on the important of integration and change teaching method are one of the tool which can help to reach the target .

Key word; basic medical science ,third year ,sixth year ,integration

1.Introduction

1.1 The basic sciences will continue to have a fundamental role in the development of tomorrow physicians, there is now an urgent need to facilitate and enhance student retention of basic sciences knowledge, concepts and principles delivered to the students in the preclinical years. Flexner's report provided the main impetus for designing the undergraduate medical curriculum with a foundational pre-clinical phase, aimed primarily at providing medical students with the scientific basis (foundation) of medical education, followed by a clinical phase of education.^[1]

1.2 many problems based models have been adapted by integrating patient contact across all six years of study, an emphasis on basic sciences remains^[2]

there is a general agreement that as teaching new information have implications on patient's care, the interrelations of the basic sciences and clinical training are readily apparent. There is a need to emphasize areas of sciences that can best be taught after some clinical training has been completed (for example, clinical pharmacology and therapeutics, clinical decision-making, or nutrition)^[3].

www.iiste.org

The purposes of basic sciences input into graduate medical education are to provide ,a rational basis for medical practice ,development of critical thinking in physicians ,fundamental knowledge of the human body is essential for clinical application.

The aims of this study are:

(1) Assess the level of integration of basic medical sciences in the clinical training of medical students.

(2) Determine the opinion of medical students about basic medical sciences.

2. Methodology

2.1 study design : A descriptive Cross sectional study which carried out on one hundred students using consecutive non random sampling technique, there is no inclusion or exclusion criteria.

2.2setting: The study was done in Baghdad and conducted during

2.3 duration: the period from May through July 2012 in Al-Nahrain College of medicine to determine the integration of the basic medical sciences to the clinical training.

2.3 sample: Fifty students were participant from third year (29 males and 21 females) and the same numbers were from sixth year (29 males and 21 females).

2.4 ethical consideration : the study approved by ethical and scientific committee of the college .with complete confidentiality was guaranteed to the participants were no name contain .

2.5 data collection : The basic medical sciences information was collected by using questions in six main basic medical sciences branches which are (microbiology, medical biochemistry, pathology, anatomy, physiology and pharmacology)... There were five core multiple choice questions in each branch, the questions were selected from United State Medical License Examination (USMLE) by medical basic sciences teachers. The same questions given to both students groups and then each right answer are multiplied by 3.3333 to get final result score (100), for the test see appendix number one. The study also includes a questionnaire survey which contains ten questions about Basic medical sciences importance. Integration of basic medical sciences to the clinical training. The bulk of information in lectures of basic medical sciences. The methods of teaching. The students interest to the basic medical sciences. The students' attention span during lectures of basic medical sciences information guerned basic medical sciences are five and the methods of teaching. And how much basic medical sciences information can student remember after a day of attending lecture. For the questionnaire see appendix number two.

The last question in questionnaire survey asking a student to rate basic medical branches in a rank according to their importance regarding his opinion .The data then collected and analyzed. The result of this question is analyzed by an equation done by researcher which is 11-X=Y(X) =rate of branch chosen by the students, (Y) = is the score number that gain summation of final score.

2.6 The statistical analysis: was done by using Microsoft Office Excel 2007 to find the percentage and use Minitab 18 to finds the P value.

3. Result and discussion:

3.1 (tomorrow doctors) are in need to be armed with basic sciences, to increase their performance. in the past several decades, curriculum reforms with the primary aim of enhancing integration of the basic sciences with clinical medicine have been initiated in many medical schools, including schools in Asia and Europe . However the process of integration varied greatly among them and with significant differences in design structure, including; time allocation, sequencing, electives or compulsory courses, and pedagogy.^[28]

3.2: As it seems that in figure (1) student results declined with increases in academic years(p=0.004) and still in third year bellow accepted level, this may be due the information is not memorable, so the student lost the information with time, this in consistent with a study stated that there is loss of basic sciences knowledge among medical students.^[29]

3.3: Raising issue of integrations we see that third year success rate is higher in all branches except pathology the sixth year is higher in this subject, may be due to that sixth year continue to read pathology and pharmacology because they need it in the clinical diagnosis and treatment, while the anatomy and medical biochemistry was the less successful rate because they never return to it figure (2). ^[29]

3.4 Another very important fact shown in figure (3) (p=0.128) that the decrease in two directions the quality and the quantity of the information in the sixth year in comparison with the third year we see the sixth year

college.

never passed the (70) score while the third year reach to the (89) score, this may be due to the lost of information with time. Raising the point of (life-long learning).^[30]

3.5: Again we facing a problem in getting our target sixth year started to loss interest in BMS as it shown in figure (4), in spite of there is not statistical significant (p=0.202), and if we know that its help them to make correct decision to be five star doctors, supported by study stated that some evidence indicates that basic sciences knowledge that relates causation to disease symptoms can improve diagnostic accuracy.^[31]

3.6: Concerning students opinion about integration shown in figure (5) students in the third year expect a good integration in the future by chosen (46%) for good in comparison with the sixth year (10%) for good (p=0.001), on the contrast to what Jason observed, that students frequently see the basic sciences as having little relation to the goals of patient care that attracted many of them to careers in medicine in the first place $[^{32][33]}$

3.7: Over crowded information is the picture in six year as in figure (6) Shows students agree in the point of more than need(p=0.001). and in both third and six year it was (32%) in both groups, the sixth stage is reveals the real situation, maybe there is a need to revise the basic medical sciences curriculum and concentrate on core and most important information that the physician need them in his practical life to be given in lectures in order to make lectures more understandable and memorable to the students.

3.8: An agreement about the method of teaching as in figure (7) it was (52%) for third year and (50%) for sixth year students said accepted and then they chosen poor method (28%) in third year and (38%) in sixth year $^{[23]}$

3.9: Limited interest is the picture concerning BMS (48%) for third year and (40%) for sixth year, might be due as some study stated due to the stiffness, boring and overcrowded of these branches as in figure (8). $^{[34]}$

3.10: table (1) shows that the pathology, physiology and pharmacology are the most important basic medical sciences branches to the physician in the opinion of the sixth year.Each department is responsible for some part of the education of a medical student, but no department should forget that it is no more than a part of the whole which is responsible for the education of a whole student and the fulfillment of the overall objective." ^[50]. Wilkerson, Stevens and Krasne have already emphasized the importance of designing learning experiences for students based on sound pedagogy to enhance more effective integration of the basic sciences with clinical medicine.^[51]

For medical education, the question is not only what to teach and what to leave out but also how to teach it.

4. Conclusions and Students in both year started to loss interest and forget what they taken in the college .pathology and pharmacology are exception.

• Causes of this phenomena as student opinion are bulk information, poor memorial subject ,overcrowded material , more than needed ,poor teaching techniques , discounted during the last three year of the

5. Recommendations

There is a need to improve curriculum, teaching, learning methods and integration .

References

1. Cooke Molly, Irby DM, Sullivan W, Ludmerer KM. American Medical Education 100 Years after the Flexner Report. N Eng J Med 2006; 355: 1339-1344.

2. Flores-Mateo G, Argimon JM. BMC Health Serv Res 26 July 2007;7: 119.

3. Yagi F. Selection process of medical students [in Japanese]. In: Japan Society for Medical Education, ed. A White Paper on Medical Education 2006. Tokyo: Shinohara Shuppan Shinsha; 2006:20 –26.

4. Marieb, Elaine . Human Anatomy & Physiology. San Francisco: Pearson Education, Inc. 2010; 12.

5. Patel VL, Dauphinee WD. Return to basic sciences after clinical experience in undergraduate medical training. Med Educ. 1984; 18:244 –248.

6.Publisher's page for Gray's Anatomy. 39th edition (UK). 2004. Archived from the original on 12 October 2007.

7. Henry Gray. "Anatomy of the Human Body". 20th edition. 1918". Archived from the original on 16 March 2007. 19 March 2007.

8. "Publisher's page for Gray's Anatomy. 39th edition (US). 2004. Archived from the original on 9 February 2007.

9. Henry Gray. "Anatomy of the Human Body". 39th edition. 1918". 2007.Ch.1 introduction.

10. CellPhys. Undergraduate Program. http://en.wikipedia.org/wiki/PhysiologyCellphys.ubc.ca. Retrieved 2012-03-10

11. Campbell, Neil A.; Brad Williamson; Robin J. Heyden. Biology: Exploring Life. Boston, Massachusetts: Pearson Prentice Hall 2006. Ch.1,p.1-4.

12. Vallance P, Smart TG. "The future of pharmacology". British Journal of Pharmacology January 2006; 147 (1): S304–7

13. Robbins, Stanley . Robbins and Cotran pathologic basis of disease. (8th ed. / ed.). Philadelphia PA: Saunders/Elsevier 2010.

14. Aquarena Wetlands: Project glossary of terms.Texas StateUniversity.www.bio.txstate.edu/~wetlands/Glossary/glossary.html.

15. Madigan M, Martinko J. Brock Biology of Microorganisms (13th ed.). Pearson Education. 2006; p. 1096.

16. George Rice: Are viruses'life Educational resources. Microbial life, 2007.

http://serc.carleton.edu/microbelife/yellowstone/viruslive.html

17. Flexner, A.. Medical Education in the United States and Canada: A Report to the Carnegie Foundation for the Advancement of Teaching. New York: Carnegie Foundation for the Advancement of Teaching. 1910.

18. Saffran, M; and Yeasting Journal of Medical Education. October 1985 60(10):793-7.

19. Khalid A.& Bin Abdulrahman. Factors influencing academic achievement of medical students in the basic medical sciences at a conventional College of Medicine 2007.

20. Anique B. H. de Bruin, MSc, Henk G. Schmidt, PhD, and Remy M. J. P. Rilcers, PhD Academic Medicine, August 2005; Vol. 80, No. 8.

21. DeBruin ABH, Schmidt HG, Rikers RMJP: The role of basic science knowledge and clinical knowledge in diagnostic reasoning: a structural equation modeling approach. Acad Med. 2005;80:765–773.

22. Matthew C., Dujeepa S. & Tan Chay-Hoon: Role of Basic Sciences in 21st Century Medical Education: An Asian Perspective.J. of the Inter. Assoc. of Med. Sci. Educators 2006.No. 3.

23. Rappleye WC. J High Educ. 1930. Academic Medicine. The Teaching of Basic Sciences in Medical Schools. May 2006; 81(5):413-414,

24. Friedman CP, Purcell E, De Bliek R (eds). The New Biology and Medical Education: Merging the Biological, Information, and Cognitive Sciences. New York: Josiah Macy, Jr. Foundation, 1983.

25. Marston RQ, Jones RM. Commission on Medical Education: The Sciences of Medical Practice. Medical Education in Transition. Princeton, NJ: The Robert Wood Johnson Foundation, 1992.

26. Smith HC. A course director's perspectives on problem-based learning curricula in biochemistry. Acad Med. 2002;77:1189-98.

27. Crown, V, Academic Medicine. April 1991; 66(4):226-31.

28. Spencer AL, Brosenitsch Teresa, Levine AS. Back to the Basic Sciences: An Innovative Approach to Teaching Senior Medical Students How Best To Integrate Basic Science and Clinical Medicine. Acad Med 2008; 83: 662-669.

29. D'Eon MF. Knowledge loss of medical students on first year basic science courses at the University of Saskatchewan. BMC Med Educ. 2006;6:5.

30. Grande JP. Training of Physicians for the Twenty-first Century: Role of the Basic Sciences. Med Teacher 2009; 31: 802-806.

31. Woods NN, Neville AJ, Levinson AJ, Howey EH, Oczkowski WJ, Norman GR. The value of basic science in clinical diagnosis. Acad Med. 2006;81(10 suppl):S124 –S127.

32. Jason, H. Evaluation of Basic Science Learning: Implications of and for the'GAP Report.' 7. *Med Educ*. 1974; 49:1003-1004.

33. Stalburg CM, Stein TA. An interdisciplinary course in women's health integrating basic and clinical sciences: Clinical anatomy and women's health. Am J Obstet Gynecol. 2002; 187(3 suppl):S49 –S52.

34. Bligh, Donald A. What's the use of lectures? San Francisco: Jossey-Bass. 2000; p. 53.

35. Bridge, PD, Jackson, M, and Robinson, L. The effectiveness of streaming video on medical student learning: a case study. Med Educ Online. 2009; **14**: 11.

36. Cardall, S, Krupat, E, and Ulrich, M. Live lecture versus video-recorded lecture: are students voting with their feet? *Acad Med.* 2008; **83** (12):1174-8.

37. Craig, PS, Wozniak, H, SHyde, S, and Burn, D. Student use of web based lecture techniques in blended learning: Do these reflect study patterns? *Proc asclite Auckland* 2009; 158-67.

38. Lovell, K, and Geraud-Plantegenest, MA. Student utilization of digital versions of classroom lectures. *JIAMSE*. 2009; **19** (1):20-5.

39. Parvati, D, Rindfleisch, TC, Kusch, SJ, and Stringer, JR. An analysis of technology usage for streaming digital video in support of a preclinical currlculum. *Proc Amer Med Informatics Assoc.* 2000; 180-4.

40. Romanov, K, and Nevgi, A. Do medical students watch video clips in eLearning and do these facilitate learning? *Med Teach*. 2007; **29** (5):484-8.

41. Saxena, V, Natarajan, P, O'Sullivan, PS, and Jain, S. Effect of the use of instructional anatomy videos on student performance. *Anat Sci Ed.* 2008; **1**: 159-65.

42. Stain, SC, Mitchell, M, Belue, R, Mosley, V, Wherry, S, Adams, CZ, Lomis, K, and Williams, PC. Objective assessment of videoconferenced lectures in a surgical clerkship. *Am J Surg.* 2005; **189** (1):81-4.

43. McNulty, JA, Hoyt, A, Gruener, G, Chandarasekhar, A, Espiritu, B, Price, R, Jr., and Naheedy, R. An analysis of lecture video utilization in undergraduate medical education: associations with performance in the courses. *BMC Med Ed*. 2009; **9**: 6.

44. Schneider Fuhrmann, Barbara. A Practical Handbook for College Teachers. Boston: Little, Brown and Company. 1983;p.57.

45. Wilkerson LuAnn, Stevens CM, Krasne Sally. No Content Without Context: Integrating Basic, Clinical, and Social Sciences in a Pre-clerkship Curriculum. Medical Teacher, 2009; 31: 812-821.

46. Kiewra, K. A. (2002). How classroom teachers can help students learn and teach them how to learn. Theory into Practice, 41, 71-80.

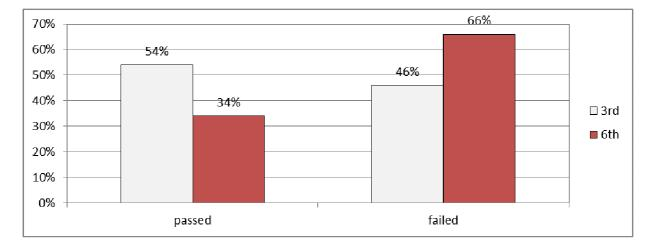
47. Reynolds CF, Adler S, Kanter SL, Horn JP, Harvey J, Bernier GM. The undergraduate medical curriculum: Centralized versus departmentalized. Acad Med. 1995;70: 671–675.

48. Bernier GM, Adler S, Kanter SL, Meyer WJ. On changing curricula: Lessons learned at two dissimilar medical schools. Acad Med. 2000;75:595–601.

49. Association of American Medical Colleges. Contemporary Issues in Medicine: Basic Science and Clinical Research. Available at: (<u>https://services.aamc.org/Publications/index</u>. cfm?fuseaction_Product.displayForm&prd_id_201&prv_id_242). Accessed March 19, 2008.

50. MILLER GE. The Objectives of Medical Education In: Teaching and Learning in Medical School, 1961; Ed. Miller G.E., Cambridge, MA: Harvard University Press. 1961.

51. Wilkerson LuAnn, Stevens CM, Krasne Sally. No Content Without Context: Integrating Basic, Clinical, and Social Sciences in a Pre-clerkship Curriculum. Medical Teacher 2009; 31: 812-821.



P=0.004

Figure (1): percentage of successful and failed students in research test

38%

32%

Medical

biochemistry

80%

70%

60%

50%

40%

30%

20%

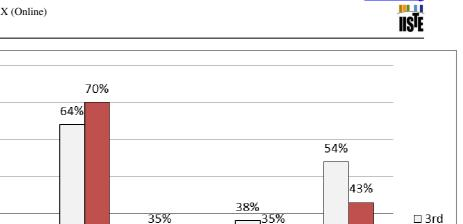
10%

0%

45%

34%

Microbiology



Physiology

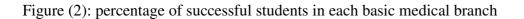
Pharmacology

30%

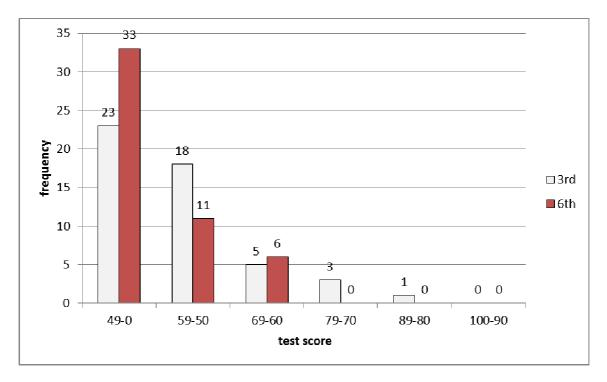
Anatomy

www.iiste.org

🔳 6th

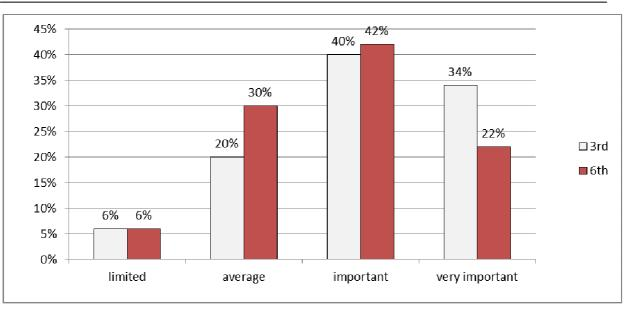


Pathology



P=0.128

Figure (3): frequency of students according to the test score categories



www.iiste.org

IISTE



Figure (4): Students' opinion about the importance of basic medical sciences to the physician

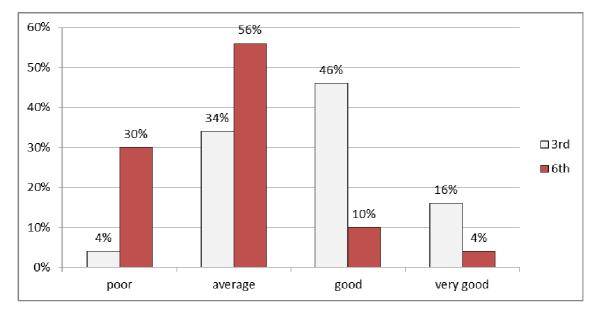
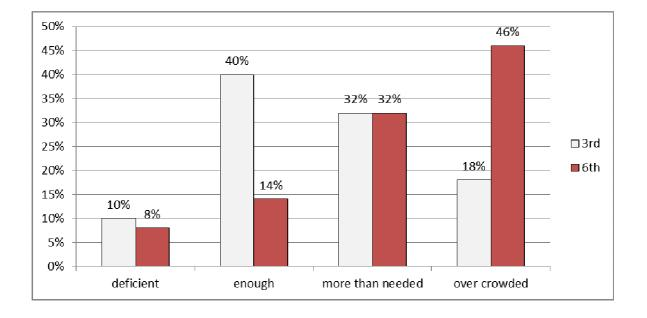




Figure (5): Students' opinion about the integration of basic

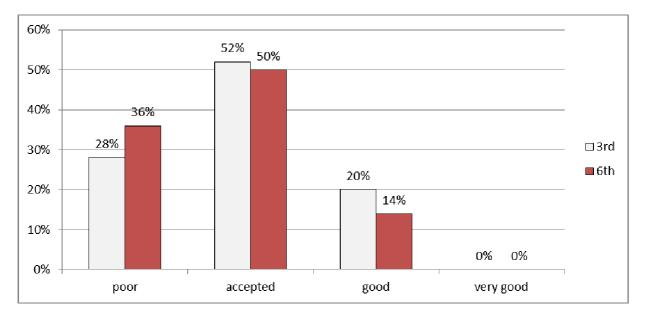
medical sciences to clinical training



P=0.001

Figure (6): Students' opinion about the bulk of information in

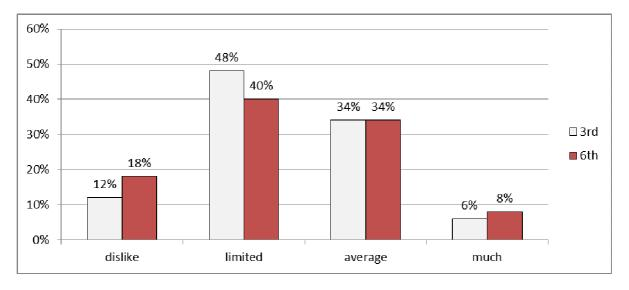
lectures of basic medical sciences



0.321

.

Figure (7): Students' opinion about the method of teaching of basic medical sciences



www.iiste.org

0.534

Figure (8): students' interest to the basic medical sciences

Rank	3 rd year	Score	6 th year	Score
1	physiology	352	pathology	392
2	anatomy	345	physiology	388
3	pathology	316	pharmacology	355
4	microbiology	312	anatomy	331
5	histology	308	histology	242
6	pharmacology	294	parasitology	222
7	parasitology	233	biochemistry	218
8	biochemistry	209	microbiology	214
9	medical physics	202	medical physics	204
10	embryology	179	embryology	184

The IISTE is a pioneer in the Open-Access hosting service and academic event management. The aim of the firm is Accelerating Global Knowledge Sharing.

More information about the firm can be found on the homepage: <u>http://www.iiste.org</u>

CALL FOR JOURNAL PAPERS

There are more than 30 peer-reviewed academic journals hosted under the hosting platform.

Prospective authors of journals can find the submission instruction on the following page: <u>http://www.iiste.org/journals/</u> All the journals articles are available online to the readers all over the world without financial, legal, or technical barriers other than those inseparable from gaining access to the internet itself. Paper version of the journals is also available upon request of readers and authors.

MORE RESOURCES

Book publication information: <u>http://www.iiste.org/book/</u>

Recent conferences: http://www.iiste.org/conference/

IISTE Knowledge Sharing Partners

EBSCO, Index Copernicus, Ulrich's Periodicals Directory, JournalTOCS, PKP Open Archives Harvester, Bielefeld Academic Search Engine, Elektronische Zeitschriftenbibliothek EZB, Open J-Gate, OCLC WorldCat, Universe Digtial Library, NewJour, Google Scholar

