Introduction

I am a Third Year Undergraduate Student at Kutztown University; my major is Graphics and Advertising Design.

During this past Fall semester, in my Intro to Photography class, there was an assignment to create a photo essay. Anything that tells a story would be acceptable. Guidelines were provided that we were encouraged to follow but were not mandatory such as shooting a large group, head-shots, sequence of steps, and more. Since I am fortunate enough to have my dad work at PCOM, I thought it would be cool to show a day in the life of an osteopathic medical student!

Methods

On November 3, 2016, I visited the campus to explore opportunities for my project. The camera I used is my Canon EOS Rebel T5.

I took many pictures of the library, a computer study area, the Osteopathic Manipulative Medicine (OMM) lab, Clinical Learning Assessment Center where simulations were conducted, and then the Anatomy Lab

Results

My presentation follows a sequence from obtaining information in the library and a computer lab to learning skills necessary for a physician in OMM and simulation labs to exploring the anatomy to learn deep details of the body structure.

My grade for this project was an A.

Jonclusion

I presented a photo essay of one day in the life of an osteopathic medical student.

Acknowledgements

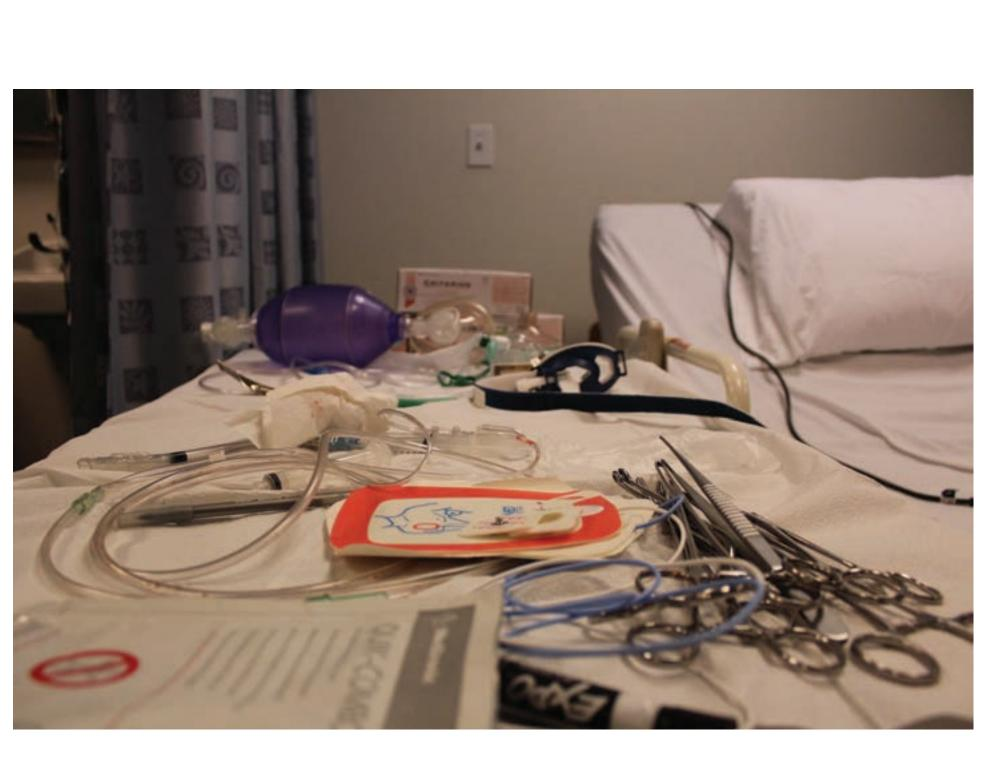
I appreciate the assistance of Dr. Denah Appelt, Dr. Arthur Sesso, Dr. Joseph Georges, Dr. Donald Allison and Dr. Michael McGuiness, & I thank them for giving me permission to do my chosen assignment.

Tova Goldstein

A DAY IN THE LIFE OF AN OSTEOPATHIC MEDICAL STUDENT Tova Goldstein,¹ Arthur Sesso, DO,² Michael McGuiness, PhD,³ Denah Appelt, PhD⁴

1. Third Year Undergraduate Student, Graphics and Advertising Design Major, Kutztown University 2. Chair, Dept of Surgery, PCOM, and Medical Director, Clinical Learning Assessment Center 3. Professor of Anatomy, PCOM 4. Professor of Neuroscience, PCOM







Simulation Lab: Instuments Prep



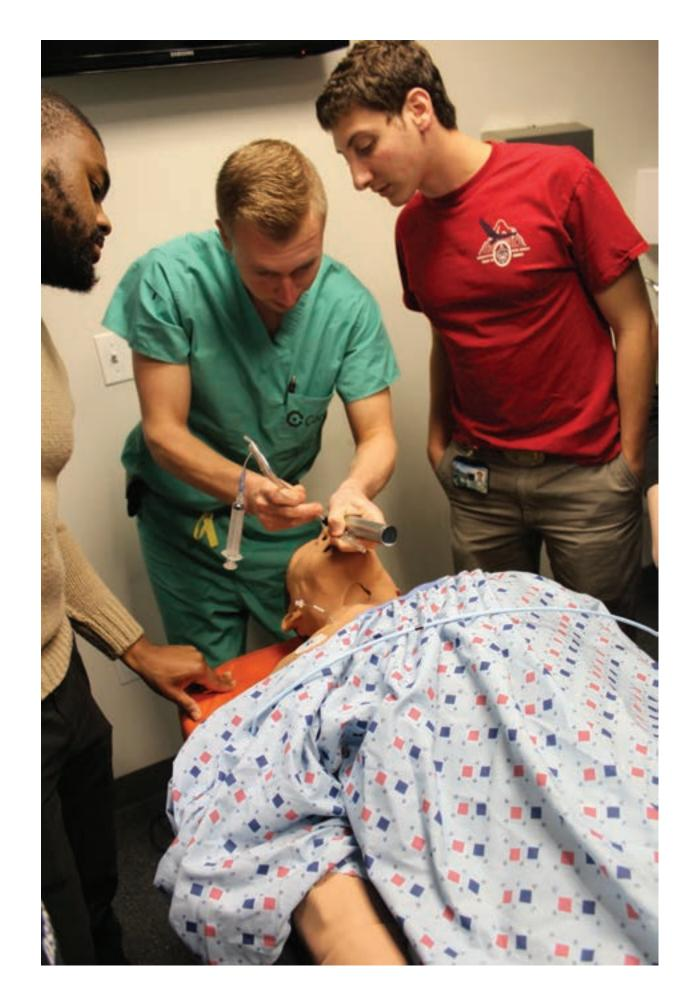
Zein Al-Atrache, OMS II (left); Joseph Georges, DO PhD, Neurosurgery Resident



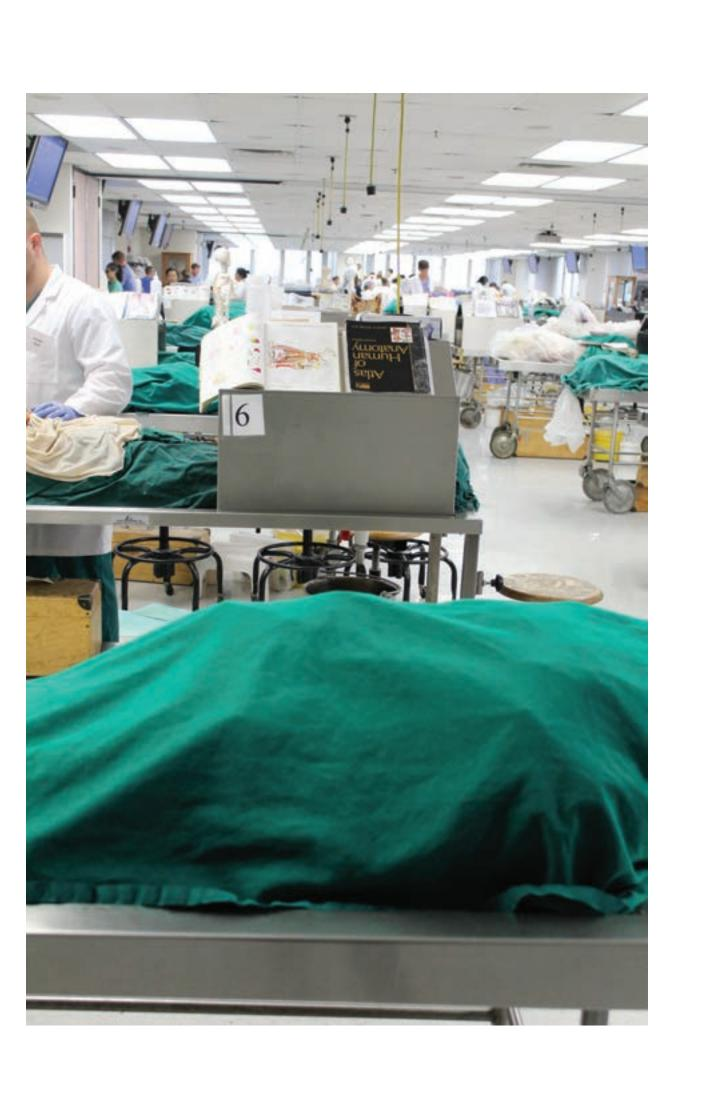


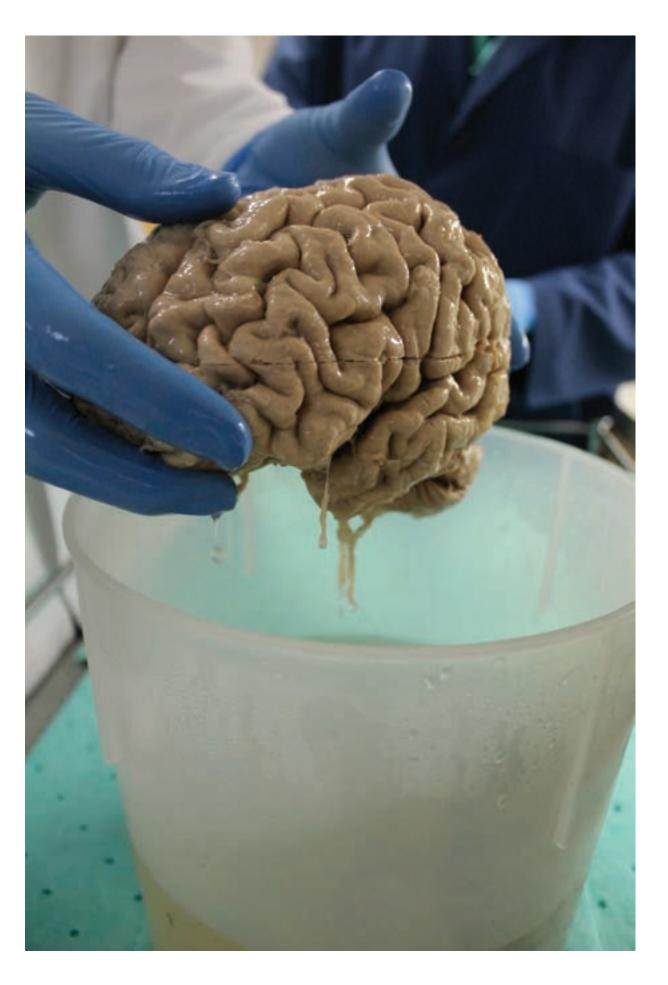


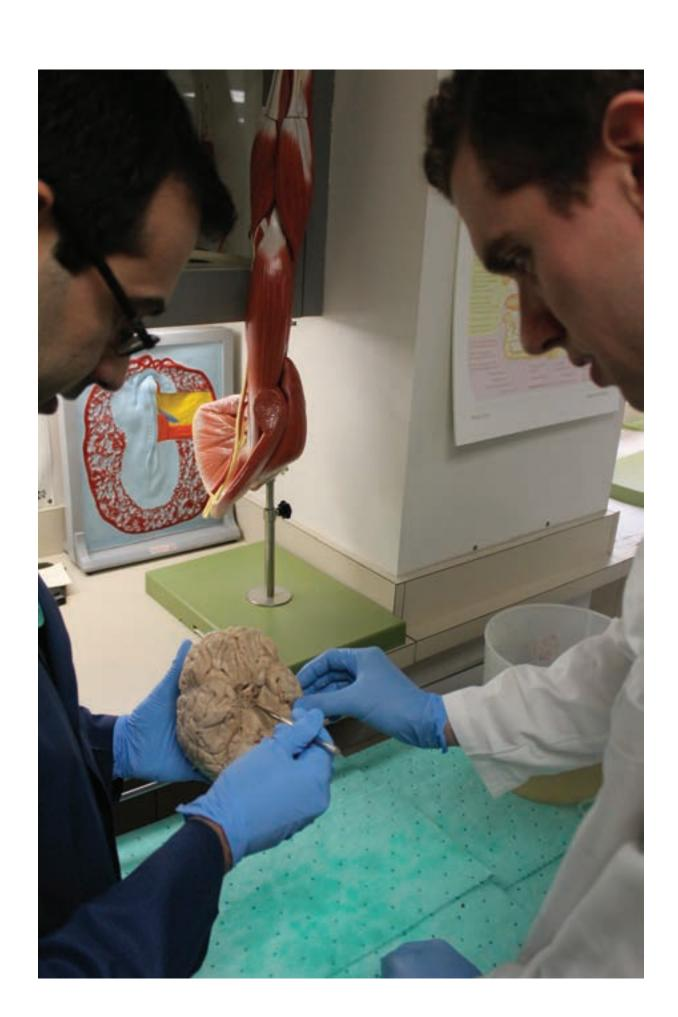
Instruction in OMM Lab: Dr Donald Allison with Channa Blakely, OMS II



Simulation Lab: Intubation









Simulation Lab: Dr Arthur Sesso with OMS II Students



