ISSN:

Print - 2277 - 0593 Online - 2315 - 7461 © **FUNAAB 2016**  Journal of Natural Science, Engineering and Technology

# AN EFFECTIVE HEALTH CARE INSURANCE FRAUD AND ABUSE DETECTION SYSTEM

\*1A. J. IKUOMOLA AND 2O. E. OJO

<sup>1</sup>Ondo State University of Science and Technology, Okitipupa, Ondo State. <sup>2</sup>Federal University of Agriculture, Abeokuta, Post Code 110001. Ogun State

\*Corresponding author: deronikng@yahoo.com Tel: +2348025290427

#### **ABSTRACT**

Due to the complexity of the processes within healthcare insurance systems and the large number of participants involved, it is very difficult to supervise the systems for fraud. The healthcare service providers' fraud and abuse has become a serious problem. The practices such as billing for services that were never rendered, performing unnecessary medical services and misrepresenting non-covered treatment as covered treatments etc. not only contribute to the problem of rising health care expenditure but also affect the health of the patients. Traditional methods of detecting health care fraud and abuse are time-consuming and inefficient. In this paper, the health care insurance fraud and abuse detection system (HECIFADES) was proposed. The HECIFADES consist of six modules namely: claim, augment claim, claim database, profile database, profile updater and updated profiles. The system was implemented using Visual Studio 2010 and SQL. After testing, it was observed that HECIFADES was indeed an effective system for detecting fraudulent activities and yet very secured way for generating medical claims. It also improves the quality and mitigates potential payment risks and program vulnerabilities.

**Keywords:** Claims, Fraud, Detection System, Healthcare, Insurance

#### INTRODUCTION

Electronic health records and growing use of computerized systems has led to newly emerging opportunities for better detection of fraud and abuse (Joudaki *et al.*, 2015).

Frauds occur in different forms, and are conducted by different participants of the healthcare domain: patients, suppliers of medicine and medical technical devices, and medical service providers, etc. Therefore, insurers' investigators are not only fighting fraud in the narrow sense of the word, but also losses, caused by anomalies, bad practices, errors, irregularities, abuse and insufficient control.

Health care fraud is an intentional deception used in order to obtain unauthorized benefits (Busch, 2007; NHCAA, 2001).

Health care abuse is produced when either the provider practices are inconsistent with sound fiscal, business or medical practices, and result in an unnecessary cost or in reimbursement of services that are not necessary medically or that fail to meet professionally recognized standards for health care (NHCAA, 2001).

Health insurance systems are either sponsored by governments or managed by the private sector, to share the health care costs in those countries (Yang and Hwang, 2005; Opit, 1984).

Processing medical claims is an exhausting manual task that involves analysis, checking, resolution and audit of high volumes of medical claims daily within a limited period of three days from their reception. These control activities are done by few medical experts who have the responsibility of approving, modifying or rejecting the subsidies solicited.

In traditional methods of health care fraud and abuse detection, a few auditors handle thousands of paper healthcare claims. In reality, they have little time for each claim, focusing on certain characteristics of a claim without paying attention to the comprehensive picture of a provider's behavior (Rashidian *et al.*, 2012). This method is time-consuming and inefficient.

Due to the complexity of the processes within healthcare insurance systems and the large number of participants, it is very difficult to supervise healthcare insurance systems for fraud and abuse

Detecting service provider's fraudulent and abuse, needs intensive medical knowledge and currently the task is often conducted by experts that manually review insurance claims and identify suspicious ones. Therefore, an effective fraud detection system is necessary for improving the quality and reducing the cost of health care services.

In order to assure the healthy operation of a healthcare insurance system, fraud and abuse detection mechanisms are imperative. In this work, a healthcare insurance fraud and abuse detection system is proposed. The system is capable of detecting service

providers who are practicing inappropriately, such as those who perform more services more than necessary, see their patient more often than warranted or even bill non-rendered services. The development of this system will overcome the limitation of existing approaches.

#### Fraudulent and Abusive Acts

The common fraudulent and abusive behaviour pertaining to the three parties (service providers, insurance subscriber's and insurance carriers) involved in healthcare insurance services cannot be overemphasized. The service providers fraud and abuse include: billing for services that were never rendered, performing more expensive services and procedures, performing unnecessary medical services solely for the purpose of generating insurance payments, misrepresenting non-covered treatment as necessary medically covered treatment for the purposes of obtaining insurance payments and falsification of patients diagnosis and/or treatment histories. The insurance subscriber's fraud and abuse include: misrepresenting application for obtaining lower premium rate, falsification of records of employment/ eligibility and falsification of medical claims. The insurance carrier's fraud and abuse include: falsification of reimbursements and benefit/ service statements.

#### LITERATURE REVIEW

A study for fraud indicators and rules from the knowledge and experience of human experts to develop a computer-based expert to facilitate the work of insurance carriers were carried out by Herb and Tom (1995).

A neural networks was used by Brockett *et al.* (1998) to classify fraudulent and non-fraudulent claims for automobile bodily injury in healthcare insurance claims.

The classification algorithm C4.5 was applied for fraud and abuse detection by using the discovered temporal patterns as predictive features. Some data mining-based approaches which can be used to extract medical knowledge for diagnosis, screening, prognosis, monitoring, therapy support or overall patient management were presented by Lavrac (1999).

Wei et al. (2000) and Hwang et al. (2004) presented a temporal pattern mining algorithms to identify a set of frequent temporal patterns gathering insurance claim instances about pelvic inflammatory disease from regional hospitals in Taiwan.

Tasks performed in support of a data mining project for Health Care Financing Administration (HCFA) such as customer discussions, data extraction and cleaning, transformation of the database, and auditing of the data was described in Sokolet al. (2001).

Shapiro (2002) in his overview applied the merger of neural networks, fuzzy logic and genetic algorithms to the insurance industry. A data mining framework that uses the concept of clinical pathways (or integrated care pathways) was utilized for detecting unknown fraud and abusive cases in a real-world data set gathered from the National Health Insurance (NHI) program in Taiwan (Yang and Hwang, 2005).

A supervised method was used by Liou *et al.* (2008) to review claims submitted to Tai-

wan's National Health Insurance for diabetic outpatient services. The authors selected nine expense-related variables and compared them in two groups of fraudulent and nonfraudulent claims for building the detection models. The input variables were average drug cost, average diagnosis fee, average amount claimed, average days of drug dispense, average medical expenditure per day, average consultation and treatment fees, average drug cost per day, average dispensing service fees and average drug cost per day. They further compared three data mining methods including logistic regressions, neural networks and classification trees for the detection of fraudulent or abusive behavior. Liou et al. (2008) concluded that while all three methods were accurate, the classification tree model performs the best with an overall correct identification rate of 99%.

Shin et al. (2012) carried out a study to identify abuse in 3705 internal medicine outpatient clinics'. In their study, they gathered data from practitioner outpatient care claims submitted to a health insurance organization. The authors calculated a risk score for indicating the degree of likelihood of abuse by the providers; and then classified providers using a decision tree. The advantage is that they used a simple definition of anomaly score and extracted 38 features for detecting abuse.

Ekina *et al.* (2013) applied Bayesian coclustering methods to identify potential fraudulent providers and beneficiaries who might have perpetrated a "conspiracy fraud".

#### **METHODOLOGY**

## Architecture of a health care insurance fraud and abuse detection system (HECIFADES)

The architecture of HECIFADES is presented in Figure 1. The HECIFADES consist of six components namely: claim, augment claim, claim database, profile database, profile updater and Updated Profiles.

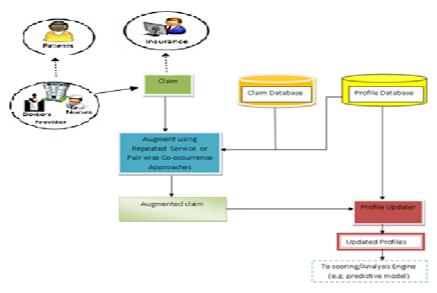


Figure 1: Architecture of a health care insurance fraud and abuse detection system (HECIFADES)

#### System Architecture

- (a) Claim: A medical claim typically includes data such as date of service, performing provider (as well as billing and referring providers), amount paid, patient ID, service-code, diagnosis codes, etc.
- (b) **Augment Approach**: medical claims are evaluated using repeated service and/or pair wise co-occurrence approach to derive an augmented claim record.
- (c) **Claim Database:** usually found in the healthcare line of insurance either follows the professional services standard format, the facilities standard format or the dental standard format.
- (d) **Profile Database:**includes profiles of providers, clients, and provider/client pairs.

- (e) **Profile Updater:** The augmented claim records are combined with the profiles database to update the profiles according to profile updater.
- (f) **Updated Profiles**: are sent to a scoring/analysis engine (e.g., a predictive model) so that a decision can be made whether to investigate suspicious activity, either at the claim, client, or provider level.

#### Conceptual Flow

In Figure 2, the provider provides a service to client. A transaction record of the service is submitted as claim to, e.g., a health insurance company for reimbursement. Analysis engine scores the claim to determine the likelihood that the claim is fraudulent. The claim and score are provided to a claims analyst. If

above the threshold, the claim, the client, either reimbursed or not.

the score is below a certain threshold, the and/or the provider are further investigated claim is reimbursed or otherwise disposed for fraudulent activity. Depending on the of without investigation. If the score is outcome of the investigation, the claim is

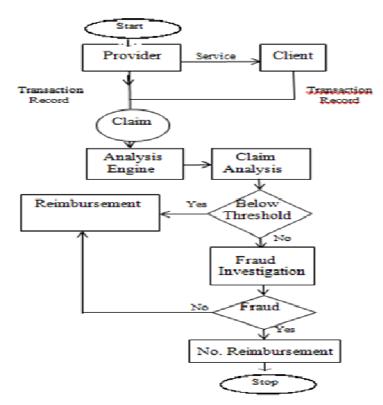


Figure 2: Flow Chart of a Health Care Insurance Fraud and Abuse Detection

### **IMPLEMENTATION AND** SYSTEM PERFORMANCE

In this section the HECIFADES design was implemented based on the following software and the hardware requirements.

#### Choice of Software Tools

Visual Studio 2010 was chosen as the application programming language for the development of the GUI and the front-end applications. Similarly, SQL was chosen as the choice language for our back-end applications. Internet Information System 7 (IIS 7) and Entity Framework 5 are other software

requirements that support the running of developed system.

#### Choice of Hardware Tools

This project works fully with the following hardware components: a Pentium® Dual-Core CPU, 256MB RAM, 10GB HDD and at least 1200MHZ processor's speed.

#### Database Model and Structure

Figure 3 shows the database model and structure while Figure 4 shows the class diagram of the HECIFADES design.

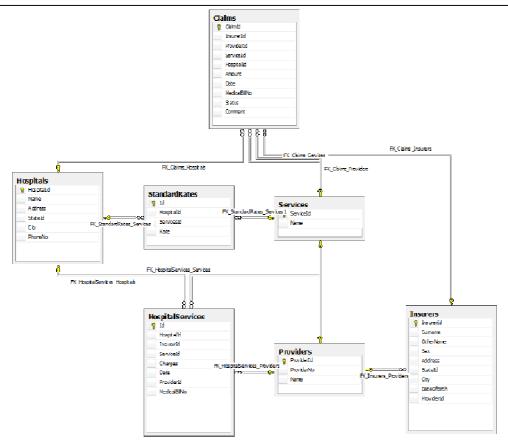


Figure 3: Database Model and Structure

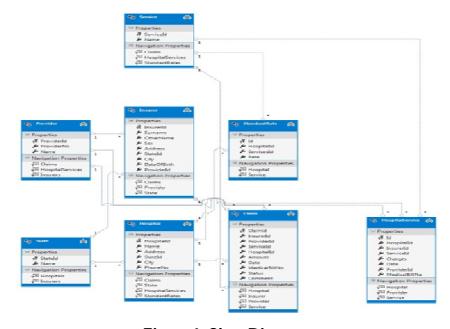


Figure 4: Class Diagram

#### User Interface

Interfaces of the HECIFADES design shows the home page, setup, operation, report, contact and help menu respectively.

The hospital setup interface as shown in Figure 5, is where the hospital name, ad-

dress, city id, phone number are been created while Figure 6 shows the hospital standard service rate setup where the hospital name, the service render and the rate for each services are been created.



Figure 5: Hospital Setup

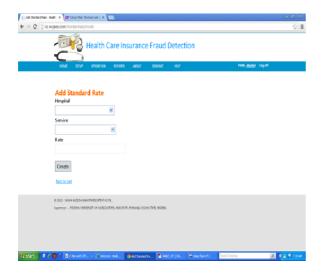


Figure 6: Hospital Standard Service Rate Setup

created while Figure 8 shows the insurer birth and provider name are entered.

Figure 7 shows the provider setup where setup interface where the insurer surname, the provider number and name are been other name, sex, address, state, city, date of



Figure 7: Provider Setup

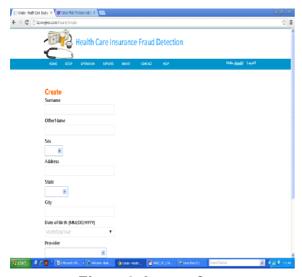


Figure 8: Insurer Setup

Data about the service render by the hospithe HECIFADES as shown in Figure 9. The data entered include hospital name,

insurer id, types of service render, charges, tal are created under the operation menu of date in which the service was rendered, provider name and medical id number.

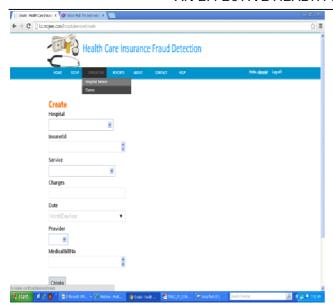


Figure 9: Operation - Hospital Services

The report generated on services provider, of insurers and claims are shown in Figures hospital standard rate, hospital services, list 10, 11, 12, 13 and 14 respectively.



Figure 10: Report on Services Provider



Figure 11: Report on Hospital Standard Rate



Figure 12: Report on Hospital Services

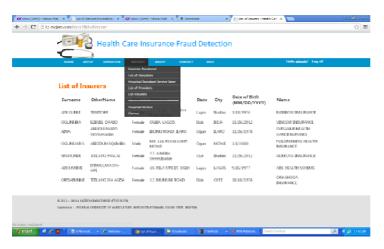


Figure 13: Report on List of Insurers



Figure 14: Report on Claims

#### CONCLUSION

As more people commit health care fraud, the more complex types of fraud are being created. This study has presented architecture for health care insurance fraud and abuse detection. The new design targeted at minimizing fraudulent activities and abuse of claims found in health care insurance.

The system detects, prevents and decreases improper payments associated with fraud, and also improves the ability to identify and mitigate potential payment risks and program vulnerabilities.

The best way to prevent health care fraud and abuse is to address these issues now, and in order to do so it is expected that in future mobile devices (e.g., smartphone, tablet PC's, etc) which are increasingly becoming an essential part of human life which is the most effective and convenient communication tools will be incorporated into the health care insurance system. It might also be necessary that cloud technology will be adapted to health care insurance.

#### **REFERENCES**

Brockett P. L., Xia X., Derrig R. A. 1998. "Using Kohonen's self-organizing feature map to uncover automobile bodily injury claims fraud," *The Journal of Risk and Insurance*, 65(2): 245–274.

**Busch**, **R. S.** 2007. *Healthcare fraud: auditing and detection guide*. New Jersey: John Wiley and Sons, Inc.

**Ekina, T., Leva, F., Ruggeri, F. & Soyer, R.** 2013. Application of Bayesian Methods in Detection of Healthcare Fraud. In: *Chemical Engineering Transaction, 33*.

**Herb W., Tom M.** 1995. "A scientific approach for detecting fraud," Best's Review, 95(4): 78–81.

Hwang S. Y., Wei C. P., Yang W. S., 2004. "Process mining: Discovery of temporal patterns from process instances," *Computers in Industry*, 53(3): 345-364.

Joudaki H., Rashidian A., Minaei-Bidgoli B., Mahmoodi M, Geraili B., Nasiri M., Arab M. 2015. Using Data Mining to Detect Health Care Fraud and Abuse: A Review of Literature. Global Journal of Health Science; 7(1).

National Health Care Anti-Fraud Association (NHCAA) 2005. Health care fraud, "Health care fraud: A serious and costly reality for all Americans". Available on http://www.nhcaa.org, April 2005.

**Opit L. J.** 1984. The cost of health care and health insurance in Australia: Some problems associated with the fee-for-service. *Soc. Sci. Med.* 18(11): 967–97.

Rashidian, A., Joudaki, H., Vian, T. 2012. No Evidence of the Effect of the Interventions to Combat Health Care Fraud and Abuse: A Systematic Review of Literature. *PIOS One, 7*(8).

**Shapiro A.F.** 2002. The merging of neural networks, fuzzy logic, and genetic algorithms. *Insurance: Mathematics and Economics*, 31:115–131

**Shin, H., Park, H., Lee, J., Jhee, W. C.** 2012. A scoring model to detect abusive billing patterns in health insurance claims. *Expert Systems with Applications*, 39(8): 7441-7450.

**Sokol L., Garcia B., West M., Rodriguez J., Johnson K**. 2001. "Precursory steps to mining **HCFA health** care claims", *Proceedings of the Hawaii International Conference on System Sciences*, Hawaii, 6019.

**Sokol L., Garcia B., Rodriguez J., West M. Johnson K**. 2001. "Using data mining to find fraud in HCFA health care claims. *Top Health Information Management*, 22(1):1-13

Wei C. P., Hwang S. Y., Yang W. S. 2000. "Mining frequent temporal patterns in process databases," Proceedings of International Workshop on Information Technologies and Systems, Australia: Brisbane, 175-180,

**Yang W. S. A, Hwang S. Y.** 2005. "A process-mining framework for the detection of healthcare fraud and abuse," *Expert Systems with Applications*, Article in Press.

(Manuscript received: 7th April, 2014; accepted: 5th March, 2015).