# Available online at www.centmapress.org

Proceedings in System Dynamics and Innovation in Food Networks 2018



# Applying System Analysis and System Dynamics Modelling In Complex Research Projects - The Case Of VALUMICS

Anna Hulda Olafsdottir\*<sup>1</sup>, Ingunn Gudbrandsdottir<sup>1</sup>, Harald U. Sverdrup<sup>1</sup>, Sigurdur G. Bogason<sup>2</sup>, Gudrun Olafsdottir<sup>2</sup>, Gunnar Stefansson<sup>2</sup>

1-Icelandic System Dynamic Centre, (ISDC), Faculty of Industrial Engineering, Mechanical Engineering and Computer Science, University of Iceland, VR-II, Hjardarhagi 6, IS-107 Reykjavik, Iceland 2-ASCS- Applied Supply Chain Systems Research Group - Faculty of Industrial Engineering, Mechanical Engineering and Computer Science, University of Iceland, VR-II, Hjardarhagi 6, IS-107 Reykjavik, Iceland

\*Corresponding author, annahulda@hi.is; iyg1@hi.is; hus@hi.is; siqboqa@hi.is; go@hi.is; qunste@hi.is

#### **ABSTRACT**

VALUMICS is a Horizon 2020 project funded by the European Commission (2017-2021). The project structure is highly integrated and transdisciplinary, building on the expertise of over 30 specialists in various fields of research including knowledge integration through systems analysis and system dynamics modelling, food science, supply chain management, life cycle assessment, logistics, economics and social science. The aim of the project is to analyze the dynamics of food supply systems using a structural analysis including system analysis and perform system simulations using system dynamics. The VALUMICS research approach and the project design are explained and it is justified why system analysis is needed to obtain an understanding of the complex connections and interactions of the distinct parts of food systems. Patterns will be recognized and thus causes and effects of complex relations within the selected food supply system and networks will be identified. This understanding of the functioning of the system can in turn be used to identify policy interventions.

Keywords: food system network, value chains, supply chains, dynamic modelling, system dynamics

# INTRODUCTION

Contemporary food supply chains tend to be complex, including many stakeholders, stretch across countries and even continents (Hearnshaw and Wilson, 2013; Dhanan et al., 2017). In addition to stakeholders involved in the physical processes along the supply chains, many others are involved. In addition to the producers and final consumer stakeholders such as governments, monitoring and control organizations, insurance companies, financial institutes, and various service providers, to name some, are involved (Grimm et al., 2014). Furthermore, throughout the supply chain, the value is generated by many of these stakeholders and in an incorporated supply chain, value chain can be identified and defined.

Frequently, descriptions and analysis of supply chains have somewhat limited scope of single upstream or downstream processes, flows of materials such as raw materials, components or finished goods, information flow in addition to financial flow between stakeholders. Typical units of analysis are efficiency and economic performance, time aspects of processes, quality of products, environmental impacts together with societal impacts of each undertaken supply chain (Schoenfuss and Lillemo, 2014)

Commonly, only one or maybe two of the above units of analysis are being embraced in many research designs, often due to the complexity when involving more units or simply due to time or financial constraints. Hence, the output of such research tends to be an analysis of simplified supply chains missing many of the important interactions between important components and stakeholders of the system being analyzed. This

374

simplification may also be necessary due to the fact that the analytical frameworks and tools being applied cannot manage too many nor too complex relations as is the fact with many simulation tools and visualizations tools available and used by researchers (Trienekens et al., 2012).

From the early start of designing the VALUMICS project, the ambition was to go beyond traditional research design and try to understand and describe the complexity of contemporary food supply chains and value chains. Henceforth, a methodology applying system analysis and system dynamics was selected to further understand these complex chains and furthermore generate models that can show the effects through analyzing and visualizing the causal effects found in the system when one or more factors are changed, such as market price, lead times, availability or scarcity, etc. The benefits of such approach are miscellaneous as various issues can be addressed, such as how to increase resilience of the undertaken supply chain, how integrity can be increased as many modern consumers insist on knowing about the origin of the products (David et al., 2017), who the manufacturer is in addition to ingredients (Lemke and Luzio, 2014). Furthermore, despite positive advances in health and quality of life, the modern lifestyles can have negative and unsustainable aspects, particularly in relation to overproduction and overconsumption (Backhaus et al., 2011). Additionally, food production has large environmental impacts where e.g. meat and dairy consumption account for almost one quarter of all final consumption impacts – by far the largest share in the food and drink sector (Weidema et al. 2008). Supply-side efficiencies are essential to mitigate these impacts, but will not be enough without addressing the consumption behaviors and lifestyle patterns that lie at their source (see e.g. UNEP, 2015; Ranganathan, 2016). This implies that the interpretation of sustainability, social responsibility, integrity and resilience has to be translated into the food sectors, in a way that is relevant and meaningful. The VALUMICS system dynamics team come from a long experience of working with long term sustainability of food supply systems in many variations (Haraldsson 2004, Sverdrup and Svensson 2004, Haraldsson and Sverdrup 2005, Öborn et al., 2005, Modin-Edman et al., 2007, Missimer et al., 2010, Sverdrup et al., 2017a,b), and environmental life cycle assessment of food products (Ramos et al., 2015).

Recently, FAO published a report where the definition of sustainable Food Value Chain is presented as: "the full range of farms and firms and their successive coordinated value-adding activities that produce particular raw agricultural materials and transform them into particular products that are sold to final consumers and disposed of after use, in a manner that is profitable throughout, has broad-based benefits for society and does not permanently deplete natural resources"

In the quotation, the definition of the "full range of farms and firms" refers to both value chain actors who take direct ownership of the product, and various business service providers (e.g. banks, transporters, extension agents, input dealers and processors who charge a fee) (FAO, 2014). From the FAO report, the complex framework described in the literature has been drawn up into a systems presentation that the VALUMICS project will adapt as a useful concept for developing the project's approach. Further to this, the following definitions influence the work:

- The food value chain is comprised of the stages of the path of the food products starting with inputs, primary production, manufacturing, logistics and transportation, grocery and retail sectors until consumers. Further, consumers generate waste which can be partially recycled, closing the loop. The viewpoint of economic value addition is emphasised.
- Food system comprises the food value chains/networks and in addition, waste management and all the supporting and interacting activities such as administration and policies (governance), education and research, financing activities etc. The food system can be viewed as a social-ecological system.

This background confirms the need to employ dynamic systems analysis to capture within the food systems under study both value chain complexities and the supply chain system and decision structures to progress from the current state of art. System analysis involves identifying the components of a system, building a mental model of how they relate to one another and presenting it as a causal loop diagram (CLD). Once a mental model has been constructed, the dynamics of the system can be recreated using mathematical simulation models. Such models can then be used to explain past behavior of the system and predict and influence future outcomes.

### **METHODS**

For any modelling, three basic steps are required for the modelling to be successful. These are illustrated as follows from Figure 1. In VALUMICS project the system thinking methodology, carried out through iterations of

the learning loop, is the key driver of the project and its application is essential for successful execution and for meeting its ambitious goals (Figure 2).

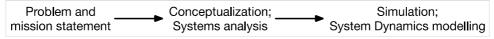


Figure 1. The formal steps of any modelling

In the VALUMICS project the benefits of system thinking are exploited to the fullest extent. This includes the

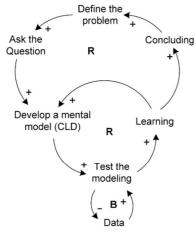


Figure 2: The learning loop (R=reinforcing loop; B= balancing loop)

inherent learning mechanism of the CLD building process which is described as the learning loop (Figure 2). Building a CLD involves identifying, sorting and drawing the relevant variables into a CLD. The CLD is the foundation on which a mathematical simulation model is built. The model is tested using actual historical data and conclusions made based on the current knowledge and understanding. New insights can then be developed based on these conclusions which calls for a redefinition of the problem and the question starting a new iteration of the learning loop.

The initial mapping of food systems is driven by a combination of internal and external stakeholder workshops, four in total, where the transdisciplinary expertise of the various participants is used to analyze the system in terms of its causal relationships and feedback structure. All of the consortium members will initially attend the workshops to provide expert input. They have

broad and in-depth experience from earlier projects and scientific merits to analyze gaps and develop further the additional relevant research questions needed to ensure the scientific and innovative approach of the VALUMICS activities during all phases of work.

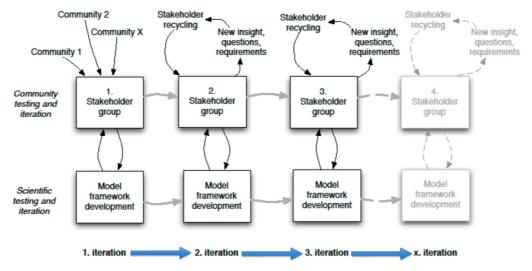


Figure 3: Workshop format used in VALUMICS. The work alternaties between model framework and system dynamics development and workshops with stakeholder, being a broad collection of stakeholders or a narrow collection of concerned scientists working in the project.

Furthermore, external stakeholders will be involved in the workshops to provide specific inputs to ensure the relevance of the approaches and provide complementary expertise and background information linked to case studies. After each workshop, new insights and questions are formed and addressed which adds to the overall understanding. Figure 3 demonstrates the dynamics and iterative nature of the project approach reflecting the learning loop process. The VALUMICS systems method is successfully tested in earlier projects in Scandinavia like the large Swedish Research programmes SUFOR I+II, ASTA I+II or Food21 I+II, or in EU Research Projects like CONVERGE.

#### **RESULTS**

The VALUMICS project will implement a holistic approach and causality based system framework, supported by new advances in theory, modelling and data gathering, which is required to capture and understand the dynamics and interactions in food systems from providers of farm inputs to consumers, including the waste managers and policy makers. The overall objective of the VALUMICS project is to provide decision makers throughout food value chains with a comprehensive suite of approaches and tools that will enable them to evaluate the impact of strategic and operational policies to enhance the resilience, integrity and sustainability of food value chains for European countries. This overall objective is divided into specific aims, which are associated with the four operational phases of the project where key activities have been defined (see Figure 4).

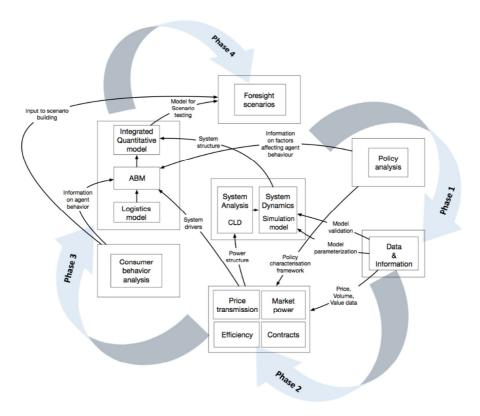


Figure 4 - Conceptual diagram of the VALUMICS model building, showing the four project phases, and the flow of information and analysis across the project (ABM: agent based modelling; CLD: causal loop diagrams)

Phase 1: Development phase – Fundamental groundwork:

- 1. Develop approaches and tools to analyse the structure, dynamics, resilience and impact of food chains on food security, economic development and the environment:
  - Develop an overarching causality based conceptual model framework to analyse the structure, dynamics and governance of selected food value chains,
  - Prioritise relevant key indicators/determinants and metrics based on their capacity to explain
    influences on resilience, and impacts on governance, food security and sustainable development,
    including economic, environmental and social dimensions,
  - Apply specific tools to analyse quantitatively and qualitatively the functioning of food value chains and assess their impact.

Phase 2: Integration phase – Case studies, data gathering, primary and secondary analysis

2. Analyse further the suitability of selected indicators to capture the evolution of resilience, the sustainability and the integrity of a set of major food value chains across Europe, and their transformative capacity:

- Explore relationships, value and risk distribution, power asymmetries including perceptions of fairness
  and information exchange along food chains and examples of best practice in actor relationships
  leading to greater equity,
- Map dynamics of material and energy flows, environmental impacts, cost structures and price transmission,
- Assess collaborative governance forms and consumer relations, drawing on innovative good practice.

## Phase 3: Exploration phase – Integrated quantitative model leading to future studies

3. Develop an integrated modelling approach and use for the analysis of external and internal drivers influencing the performance of food value chains and demonstrate options for improved business strategies. Explore also the impact of public regulations (quotas, subsidies, public procurement policies etc.) and private initiatives (certification, Corporate Social Responsibility, marketing, retailer standards, fair trade etc.), which have shaped these food chains to assess the conditions under which these interventions enhance or not resilience, integrity and sustainability.

# Phase 4: Policy and use phase – Fit for purpose tests and scenarios

4. Build foresight scenarios to reflect on the possible evolution of those food chains and on the kind of public, private and civil society instruments that would enable enhancing their decirable outcomes or counteract

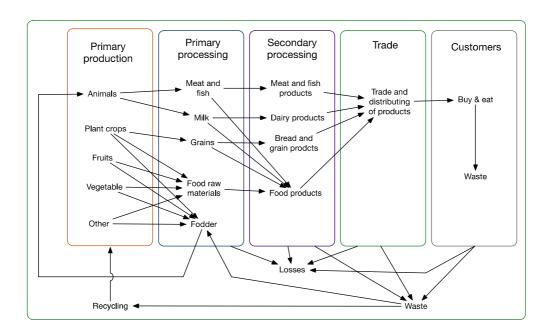


Figure 5 - The case studies will grasp larger or smaller parts of the value chains and combine many aspects at systems level, and cover specific food product cases interactions, and governance systems.

Drivers that influence chains' sustainability performance will be analysed and mapping performed of a wide range of value chains. The selected chains will cover various sectors and represent short and local food chains in regions across Europe as well as global chains, to give a thorough insight in upstream and downstream chain flows and interactions between chains (examples in Figure 5).

The work on the case studies are designed around the modelling process. To ensure adherence to the systematic approach the case studies are implemented using common guidelines. The case studies are selected based on their potential to support the goals of the VALUMICS project to explore resilience, sustainability and integrity of food supply chains and systems. The case study process is divided into the following five steps:

1. *Problem articulation* involves describing the food systems to be addressed, including e.g product functional unit, spatial scale, temporal scale, key mechanisms and transformations inside the system, system boundaries and timeframes and identification of key stakeholders in the systems. Goals are

defined and problems to be addressed identified based on historical behavior and potential future behavior

- 2. System conceptualization starts with mapping product flow using EPC (event driven process) methodology. Then the system is mapped using using CLD's and flow charts where the mapping is based on the idea of an integrated supply-, value- and decision chain and include the flow of physical food products, money and the decision linkage. The information on causal relationships and flow are based on information gathered in the EPC model, literature review and interviews with stakeholders. The drivers of change in terms of the problematic system behavior (e.g. resilience, sustainability, integrity issues) will be identified. The data is identified for the simulation model (for parametiziation and validation). This is sorted into data for starting conditions, boundary conditions, parameter settings for different processes and mechnisms, and data on system state. The system states are not used to initialize the model, but rather to evaluate the performance of the model and identify scenarios for testing and potential policy implementations
- 3. Simulation model formulation is based on collecting the relevant data and formulate simulation (system dynamics) model based on the CLD created in the case studies. The model is built using Stella, and the model parameterized using the data collected (e.g. price and demand curves).
- 4. *Model evaluation* includes checking if the model can reproduce the historical behavior using part of the data collected and sensitivity analysis
- 5. *Model implementation* will focus on testing scenarios identified for policy implementations with relevance to resilience, sustainability and integrity of food supply chains and systems.

In addition to the central dynamic analysis modelling, VALUMICS will compare this output with several traditionally used modelling methods, e.g., for econometric analysis, to validate advances made in new theories in dynamic quantitative modelling. Stakeholders will be consulted at appropriate points in the work, both to involve them in co-creation activities, and to prime them for take up of information disseminated and communicated by the project. The systems will be tested for sustainability in all aspects, in terms of physical sustainability and resilience, economic sustainability and stability and in terms of social sustainability. Social sustainability represents challenges, but can in no serious integrated assessment study be omitted (Sverdrup and Svensson 2004, Missimer et al., 2010). Validating the model outputs on historical data is important to do when this is possible. If the model is capable of reconstruction the observed history, then we have a very strong case for getting useful predictions about the future. If the model turns out to not be able to reconstruct the past sufficiently well, then the model will lack explanatory power and should not be used for future planning or policy development.

### DISCUSSION

One of the benefits of mapping the system in a causality loop form from the beginning is that the data gathering will be much more efficient. As a result of the workshops only the data needed will be gathered. The work will collate existing information on the VALUMICS challenges, drawing on theory and literature, other projects, clusters, and existing information channels, and use these for:

- Building a conceptual model on dynamics of food value chains and networks to capture their resilience, integrity, sustainability and efficiency, and further guide data collection and for quantitative modelling work;
- Mapping food value chains to determine critical points where key indicators must be recorded, and confirm the indicators identified through stakeholder interactions, at the various nodes in the often complex value chains;
- Establishing parameters (metrics) to identify and measure/quantify the structure, dynamics and
  governance in selected food value chains, including local vs. global drivers, networks for resilience
  (including adaptability and transformability), integrity, sustainability, efficiency, food security, taking
  into account economic, social and environmental impacts;
- Analysis of the food supply-, value- and decision chains to include the primary production, processing, production of consumer products, trade with logistics, commercialization, consumption stages and the production of waste. These stages include six functions placed in a sequential order: farming inputs, farming/breeding, food processors, food machines manufacturers, services, and traders/retailers. Then consumer analysis will be added to provide a comprehensive perspective of the food chain functioning and dynamics.

From the analytical point of view, the proposed approach includes: i) main actors who operate in order to add value to the food they "produce" and then sell (farmers, processors, traders/retailers); ii) supplier actors who provide inputs and services such as farming inputs, food industry machinery and services; iii) consumers for their role of final recipients of the food chain outputs.

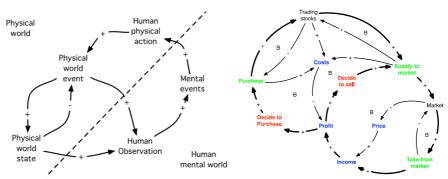


Figure 6-. Integrating physical supply systems (black) and the value flows (Green), with decisions made that govern the system (Red). All have to be properly analyzed to constitute a proper system.

Many classical engineering approaches have an overemphasis on the physical parts with flows and stocks, and seem to forget or hide the human interaction (Haraldsson and Sverdrup 2005, see also Figure 6). The connections are often under the excuse that it is "too difficult" or "too uncertain". Likewise, the economics of the system is done with statistical or linear approaches under similar excuses. If the human interaction or decisions are important or required for realistic representations, then such excuses are invalid. If the physical flows are not exactly represented by the economic flows, then the system representation will be flawed. We put emphasis on integrating physical supply systems and the value flows they create with the decisions made that govern the system in the VALUMICS project, in order to overcome such short-comings. All necessary and required components will have to be included and their interactions properly mapped and analyzed to constitute a proper system.

## CONCLUSION

The system approach in the VALUMICS project is designed to obtain an understanding of the complex connections and interactions of the distinct parts of food systems. Patterns will be recognized and thus causes and effects of complex relations within the food systems identified. The VALUMICS project will provide an understanding of the functioning of the food systems which in turn can then be used to identify policy interventions. This will be achieved by the following:

- i. Model assessments through policy development of the physical, social and economic domains Policy is developed in a recursive manner, where a policy proposal is always followed by an assessment of the outcome from that policy with respect to the goal, as well as being investigated for side effects and goal conflicts. The process will incorporate the conflicts, political contexts, and the power relationships and asymmetries, to provide optimal potential policy and governance recommendations based in real life value chain scenario.
  - ii. Mapping of advanced market mechanisms and causalities

An aggregated first draft of causality link diagram to grasp those issues will be developed. Price transfer will be studied in selected food value and supply chains, which implies coupling such models along the chains and studying price transfer dynamics. The transfer of a price signal along a chain depends on transaction speeds, signal delays, supply chain delays, degree of transparency, extraction of costs and rents, and a number of other factors that needs to be explored and researched.

### **ACKNOWLEDGEMENTS**

The VALUMICS project "Understanding Food Value Chain and Network Dynamics" has received funding from the European Union's Horizon 2020 research and innovation programme under grant agreement No 727243

# **REFERENCES**

Backhaus, J. Backhaus, J., Breukers, S., Mont, O., Paukovic, M., Mourik, R., (2011). Sustainable lifestyles: today's facts and tomorrow's trends. D1.1. Sustainable lifestyles baseline report. SPREAD Sustainable Lifestyles

- 2050 project, 2011. Available at: http://www.sustainable-lifestyles.eu/fileadmin/images/content/D1.1 Baseline Report.pdf
- David C. W., Ashok, C. Wang, D. D. Van Fleet (2017). Food integrity: A market-based solution, British Food Journal, Vol.119 No. 1, pp. 7-19.
- Dhanan S. U., Bhakti S. O, Stephen E., (2017). Applications of agent-based modelling and simulation in the agrifood supply chains, European Journal of Operational Research, In press, pp.1-12. https://doi.org/10.1016/j.ejor.2017.10.041
- FAO (2014). Developing sustainable food value chains Guiding principles. Rome; Accessed by Internet 15.01.2018.
- Grimm J.H., Hofstetter J.S., Sarkis J. (2014). Critical factors for sub-supplier management: A sustainable food supply chains perspective, International Journal of Production Economics, Vol 152, pp. 159-173
- Haraldsson, H. V. (2004). Introduction to systems thinking and causal loop diagrams. Technical report, Lund University, Department of Chemical Engineering. Reports in Ecology and Environmental Engineering, 2004:1. pp. 1–49.
- Haraldsson H. and Sverdrup, H. (2005). On aspects of systems analysis and dynamics workflow. Proceedings of the systems dynamics society, July 17-21, 2005 International Conference on systems dynamics, Boston, United States of America. 1-10 pages.
  - http://www.systemdynamics.org/conferences/2005/proceed/papers/HARAL310.pdf
- Hearnshaw E.J.S., Wilson M.M.J., (2013). A complex network approach to supply chain network theory International Journal of Operations & Production Management, Vol. 33, No. 4, pp. 442-469.
- Lemke, F., & Luzio, J. P. P. (2014). Exploring Green Consumers' Mind-Set Towards Green Product Design and Life Cycle Assessment: The Case of Sceptical Brazilian and Portuguese Green Consumers. Journal of Industrial Ecology, 18, 619-630.
- Missimer, M., Robert, K.-H., Broman, G., Sverdrup, H. (2010). Exploring the possibility of a systematic and generic approach to social sustainability. Journal of Cleaner Production 18:1107-1112
- Modin-Edman, A.K., Öborn, I., Sverdrup, H. 2007 FARMFLOW–A Dynamic Model for Phosphorus Mass Flow, Simulating Conventional and Organic Management of a Swedish Dairy Farm Agricultural Systems. Agricultural systems 94:431-444.
- Ramos, S., Larrinaga, L., Albinarrarte, U., Jungbluth, N., Doublet, G., Ingolfsdottir, G.M., Yngvadottir, E., Lanquist, B., Aronsson, A.K.S., Olafsdottir, G., Esturo, A., Perez-Villareal, B., (2015). SENSE tool: Easy-to-use web-based tool to calculate food product environmental impact. Int. J. Life Cycle Assess. 21, (5), 710-721. <a href="http://link.springer.com/article/10.1007%2Fs11367-015-0980-x">http://link.springer.com/article/10.1007%2Fs11367-015-0980-x</a>
- Ranganathan, J. et al. (2016). Shifting Diets for a Sustainable Food Future. Creating a Sustainable Food Future, Installment Eleven. World Resources Institute, April 2016, Available at: http://www.wri.org/sites/default/files/Shifting\_Diets\_for\_a\_Sustainable\_Food\_Future\_0.pdf.
- Schoenfuss T.C., Lillemo J.H., (2014), Food safety and quality assurance S. Clark, S. Jung, B. Lasmal (Eds.), Food Processing: Priciples and applications, Jon Wiley & Sons, Ltd, pp. 233-247.
- Sverdrup, H., Koca, D., Ragnarsdottir K.V. (2017a). Defining a free market: Drivers of unsustainability as illustrated with an example of shrimp farming in the mangrove forest in South East Asia. Journal of Cleaner Production, 140; 299-311, DOI: 10.1016/j.jclepro.2015.06.087.
- Sverdrup, H. U., Olafsdottir, A.H., Ragnarsdottir, K.V., (2017b). Modelling Global Wolfram Mining, Secondary Extraction, Supply, Stocks-in-Society, Recycling, Market Price and Resources, Using the WORLD6 System Dynamics Model. Biophysical Economics and Resource Quality 3: 4-22. DOI 10.1007/s41247-017-0028-x.
- Sverdrup, H., Svensson, M. (2004). Defining the concept of sustainability, a matter of systems analysis. In: M. Olsson; G. Sjöstedt (Eds.); *Revealing Complex Structures -- Challenges for Swedish Systems Analysis*, 122-142. Kluwer Academic Publishers.
- Trienekens J.H., Wognum P.M., Beulens A.J.M, van der Vorst J.G.A.J., (2012). Transparency in complex dynamic food supply chains, Advanced Engineering Informatics, Vol. 26, No 1, pp. 55-65,
- UNEP (2015). Post 2015 Note #2: Sustainable Consumption and Production and the SDGs. Available at: https://www.cbd.int/financial/monterreytradetech/unep-scp.pdf.
- Weidema, B. P., Wesnæs, M., Hermansen, J., Kristensen, T. & Halberg, N. (2008). Environmental Improvement Potentials of Meat and Dairy Products, P. Eder & L. Delgado (Eds.), JRC/IPTS, available at <a href="http://www.saiplatform.org/uploads/Library/EnvironmentalImprovementsPotentialsofMeatandDairyProducts.pdf">http://www.saiplatform.org/uploads/Library/EnvironmentalImprovementsPotentialsofMeatandDairyProducts.pdf</a>
- Öborn, I., Modin-Edman, A. K., Bengtsson, H., Gustafson, G., Salomon, E., Nilsson, S. I., Holmqvist, J., Jonsson, S., Sverdrup, H. (2005). A Systems Approach to Assess Farm-Scale Nutrient and Trace Element Dynamics: A Case Study at the Öjebyn Dairy Farm. Ambio 34:298-308.