## Supplementary data for article:

Filipović, N. R.; Borna, M.; Klisurić, O.; Pregelj, M.; Jagodić, M.; Anđelković, K. K.; Todorović, T. Synthesis, Characterization, and Thermal Behavior of Cu(II) and Zn(II) Complexes with (E)-2-[N-(1-Pyridin-2-Yl-Ethylidene)Hydrazino]Acetic Acid (AphaOH). Crystal Structure of [Zn-2(AphaO)(2)Cl-2]. *Journal of Coordination Chemistry* **2013**, *66* (9), 1549–1560. <a href="https://doi.org/10.1080/00958972.2013.786052">https://doi.org/10.1080/00958972.2013.786052</a>

## Supplemental data

Synthesis, characterization and thermal behavior of Cu(II) and Zn(II) complexes with (E)-2-[ $\dot{N}$ -(1-pyridin-2-yl-ethylidene)hydrazino]acetic acid (aphaOH). Crystal structure of [Zn<sub>2</sub>(aphaO)<sub>2</sub>Cl<sub>2</sub>]

NENAD FILIPOVIĆ, MARIJA BORNA, OLIVERA KLISURIĆ, MATEJ PREGELJ, MARKO JAGODIČ, KATARINA ANĐELKOVIĆ and TAMARA TODOROVIĆ\*

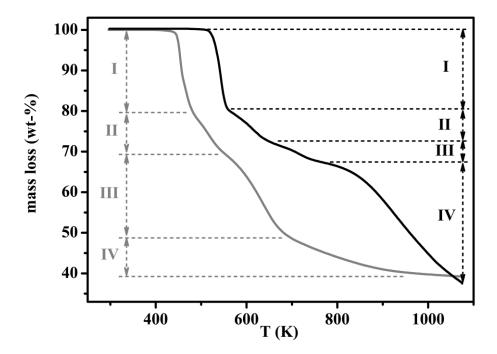


Figure S1. TGA curves of **1** and **2** (denoted by gray and black line, respectively), together with decomposition stages for both compounds indicated by corresponding colors.

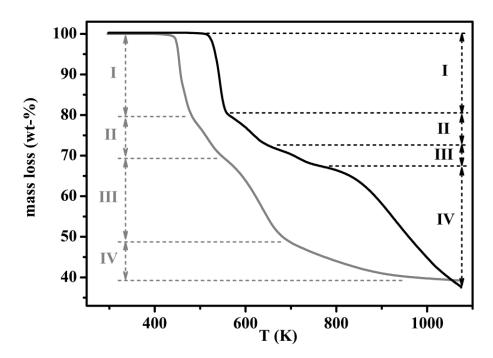


Figure S2. Comparison of observed powder X-ray diffraction pattern of the resulting product from long term annealing of **1** and calculated diffraction pattern for *n*-diamond [24].

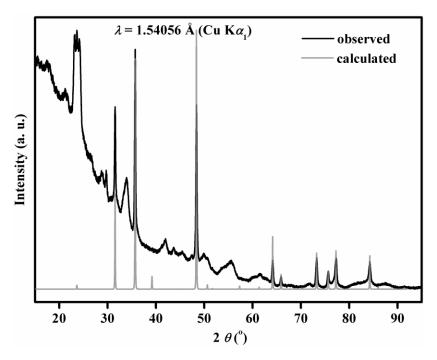


Figure S3. Comparison of observed powder X-ray diffraction pattern of the resulting product from long term annealing of  $\bf 2$  and calculated diffraction pattern for ZnO, isotypic to Nb<sub>0.92</sub>S [25].