Influence of neuromuscular fatigue on the reliability of gait variability measures



Nicholas Reynolds and Vivien Marmelat University of Nebraska at Omaha, Omaha, NE 68182

INTRODUCTION

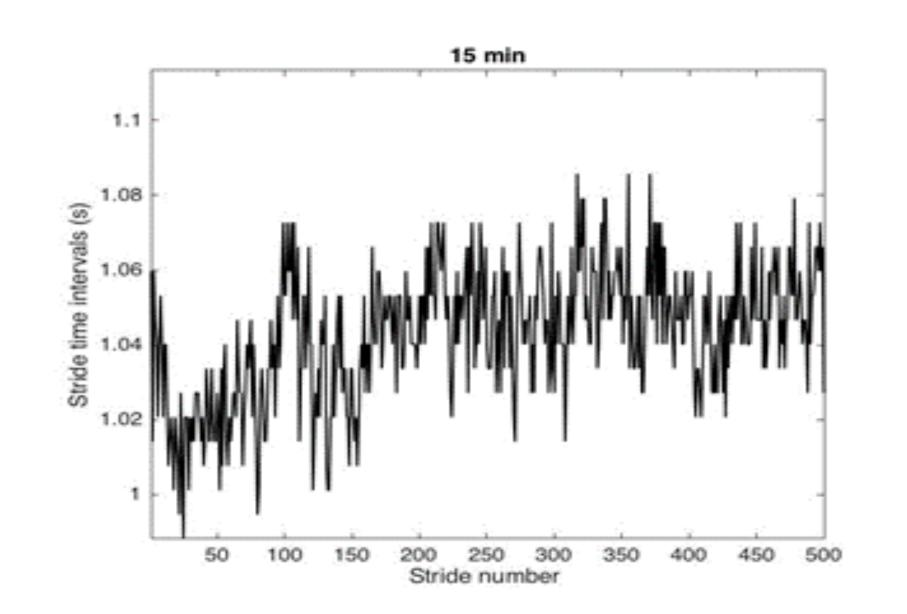
- Walking in healthy young adults display an optimal pattern of variability from one stride to the next. (1,2)
- This level ensures that each step taken is not stereotyped but also not completely unpredictable.
- Previous studies have investigated differences in strideto-stride characteristics comparing groups of young to groups of elderly. (3)
- The first aim of this study is to determine the between day and between trial consistency of gait variability measures in healthy young adults.
- While a decrease of optimal gait variability is evident with aging, the origins of this are unclear.
- It's possible that impairments of the muscular and neuromuscular systems increasing fatigue causes this inherent decrease in optimal gait variability.
- The second aim of this study is to determine how neuromuscular fatigue will affect stride-to-stride variability.

METHODS

- Fifteen healthy young subjects (age 19 -35) will participate in a five-day collection (Figure 1).
- Reflective markers will be placed in specific anatomical locations to collect spatiotemporal measures using a 12-camera system (stride time, stride with, stride length & stride speed).
- Lower body fatigue will be induced by asking subjects to perform a squat and calf raise task until they reach exhaustion and can no longer perform the task.
- Detrended fluctuation analysis (DFA) will be applied to spatiotemporal measures to quantify the amount of variability for each series (Figure 2). This will give us a scaling exponent, alpha, which estimates the pattern of variability for a given time series.

METHODS CONT.

 Cronbach's alpha from Intra-Class correlation will be used to estimate the reliability of alpha.



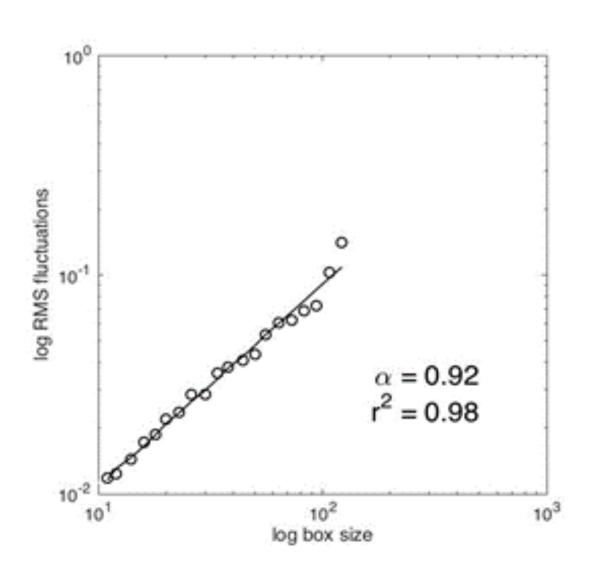


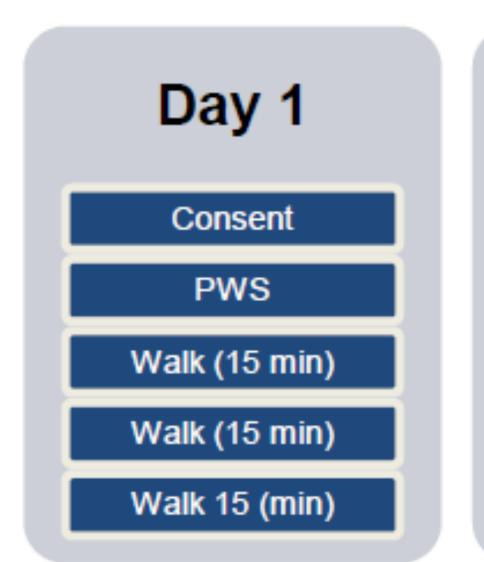
Figure 2: Stride time series and corresponding DFA value

DISCUSSION

- Aim 1: Determine the reliability of gait variability measures
- Hypothesis 1.1. The between-day intra-class correlation (ICC) will be above 0.7 for measures of gait variability, suggesting a high consistency from day-to-day.
- Hypothesis 1.2. The within-day ICC will be above 0.7 for measures of gait variability, suggesting a high consistency between trials for a given individual.
- Aim 2: Determine the effect of neuromuscular fatigue on stride-to-stride variability
- Hypothesis 2.1. Gait variability will be more random immediately after fatigue protocol
- Hypothesis 2.2. Gait variability will be back to normal values one day after the fatigue protocol.

CONCLUSIONS

• If confirmed, our results would suggest that any changes in DFA values observed for a given individual would likely be the result of experimental constraints, not an artifact from the measurement.



Day 2

Walk 15 (min)

Walk 15 (min)

Day 3

Walk 15 (min)

Walk 15 (min)





REFERENCES

[1] Hausdorff, J. M (2007). *J. Biomech*, 38, 1861-1868.

[2] Stergiou *et al.* (2006) *JNPT*, 30, 120-129.
[3] Goldberger *et al.* (2002) *Proc. Natl. Acad. Sci. U.S.A.*, 99, 2466-2472.

