Marshall University Marshall Digital Scholar

Management Faculty Research

Management, Marketing and MIS

2008

Racial/Ethnic Differences in Exposure to Environmental Volatile Organic Compounds in the U.S. General Population: The National Health and Nutrition Examination Survey 1999–2000

Y. S. Lin

Alberto Coustasse Marshall University, coustassehen@marshall.edu

W.H.Ho

K. Singh


A. Arif

Follow this and additional works at: http://mds.marshall.edu/mgmt_faculty Part of the <u>Health and Medical Administration Commons</u>, <u>Health Information Technology</u> <u>Commons</u>, and the <u>Management Information Systems Commons</u>

Recommended Citation

Lin, YS. Coustasse, A., Ho, WH., Singh, K, and Arif, A. (2008). Racial/Ethnic Differences in Exposure to Environmental Volatile Organic Compounds in the U.S. General Population: The National Health and Nutrition Examination Survey 1999–2000. (2008). Poster presentation delivered at the 136th APHA Annual Meeting & Exposition (October 29, 2008), San Diego, CA.

This Article is brought to you for free and open access by the Management, Marketing and MIS at Marshall Digital Scholar. It has been accepted for inclusion in Management Faculty Research by an authorized administrator of Marshall Digital Scholar. For more information, please contact zhangj@marshall.edu.



Racial/Ethnic Differences in Exposure to Environmental Volatile Organic Compounds in the U.S. General Population: the National Health and Nutrition Examination Survey 1999–2000

Lin YS, ScD¹, Coustasse A, DrPH, MD¹, Ho WC, PhD², Singh KP, PhD¹, Arif AA, PhD³ ¹ University of North Texas Health Science Center, School of Public Health, Fort Worth, TX ² China Medical University, Institute of Environmental Medicine, Taichung, Taiwan ³ University of North Carolina at Charlotte, College of Health and Human Services, Charlotte, NC

ABSTRACT

Background : Exposure to volatile organic compounds (VOCs) has been associated with many health disorders. A better understanding of unequal health risk from exposure to environmental VOCs is critical to the elimination of health disparities.

Objective : The goal of this study was to investigate racial/ethnic differentials in exposure to airborne VOCs within a national sample of the U.S. population and assessed socio-demographic determinants that may contribute to these racial differences.

Methods: We used data from a stratified sample of 576 participants (aged 20–59 years) who provided personal air samples for VOC measurements in the National Health and Nutrition Examination Survey (NHANES) in 1999–2000. We used Analysis of Variance (ANOVA) and multiple regression models for statistical analyses.

Results: Compared to the exposure of the majority populations in the United States, a disproportionate burden of exposure to airborne VOCs fell on minority populations: The levels of total VOC exposure were 52% and 37% higher in Mexican Americans and non-Hispanic blacks, respectively, than in non-Hispanic whites after adjusting for socioeconomic and other covariates (p< 0.001). Socio-demographic and lifestyle factors, including education, tobacco exposure, presence or absence of a window for ventilation inside the home, and gasoline use/storage, also affected levels of personal exposure to VOCs.

Discussion and Conclusion: This research study demonstrates that race/ethnicity is associated with VOC exposure independent of socioeconomic and other demographic factors. To help promote public health for communities and individuals, further efforts should be made to investigate underlying causes of racial/ethnic disparities in exposure to environmental VOCs.

INTRODUCTION

 Volatile organic compounds (VOCs), such as benzene, are a group of ubiquitous environmental chemicals generated from petroleum products, anthropogenic activities (i.e., cigarette smoking and automobile exhaust), and industrial sources.

Exposure to VOCs is associated with a series of health disorders including leukemia and asthma in both the workplace and the environment. However, limited studies have examined racial/ethnic differences in exposure to environmental VOCs. There is a need for better understanding of environmental health disparities.

OBJECTIVES

To investigate if there is racial/ethnic differentials in exposure to airborne VOCs within a national sample of the U.S. population

To assess socio-demographic determinants that may contribute to racial differences in exposure to airborne VOCs.

METHODS

576 persons aged 20-59 years with valid measurement of airborne VOCs from the National Health and Nutrition Examination Survey (NHANES, 1999-2000) database.

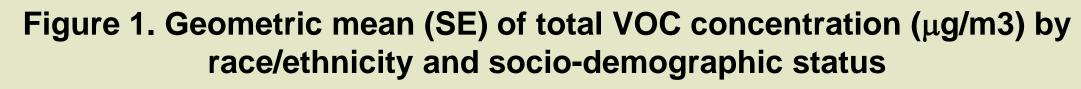
Major variables: Socio-demographic and lifestyle characteristics were obtained from questionnaire. VOC exposure levels were measured in personal samples for benzene, chloroform, 1,4-dichlorobenzene, ethylbenzene, tetrachloroethene, m-/p-xylene, and o-xylene. We estimated the concentration of total VOCs by summing the levels of individual VOCs.

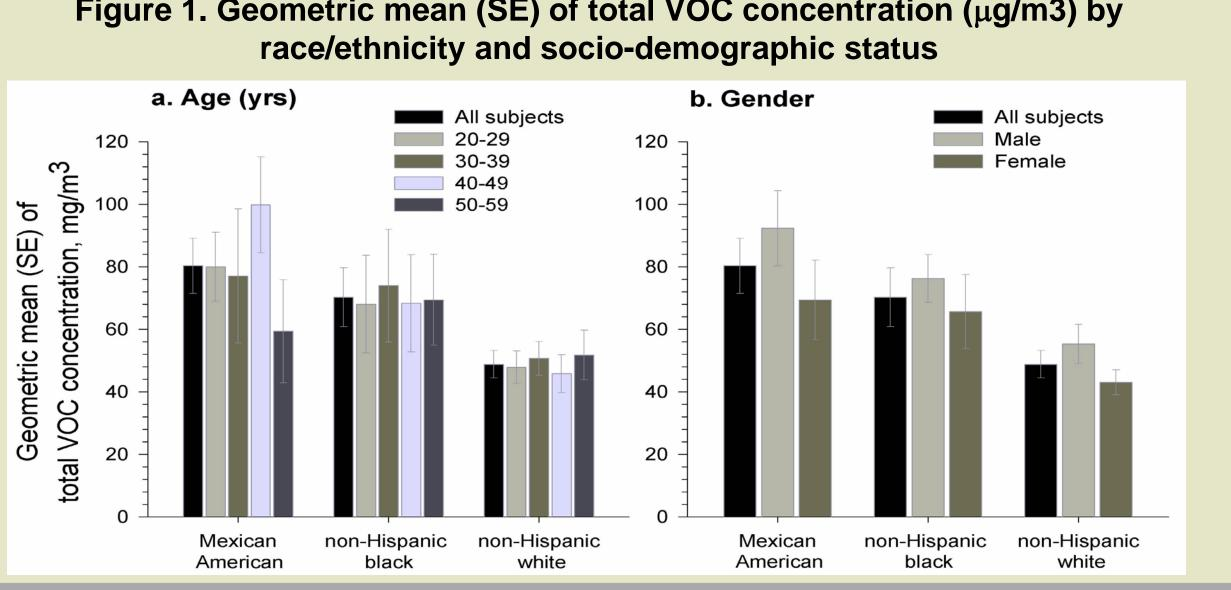
Analysis of variance and Cochran-Mantel-Haenszel chi-square were used for comparisons among racial/ethnic groups. Multiple regression analyses were used to investigate the combined effect of variables on VOC exposure. SAS 9.12 and SUDAAN 9.01 were used for statistical analyses.

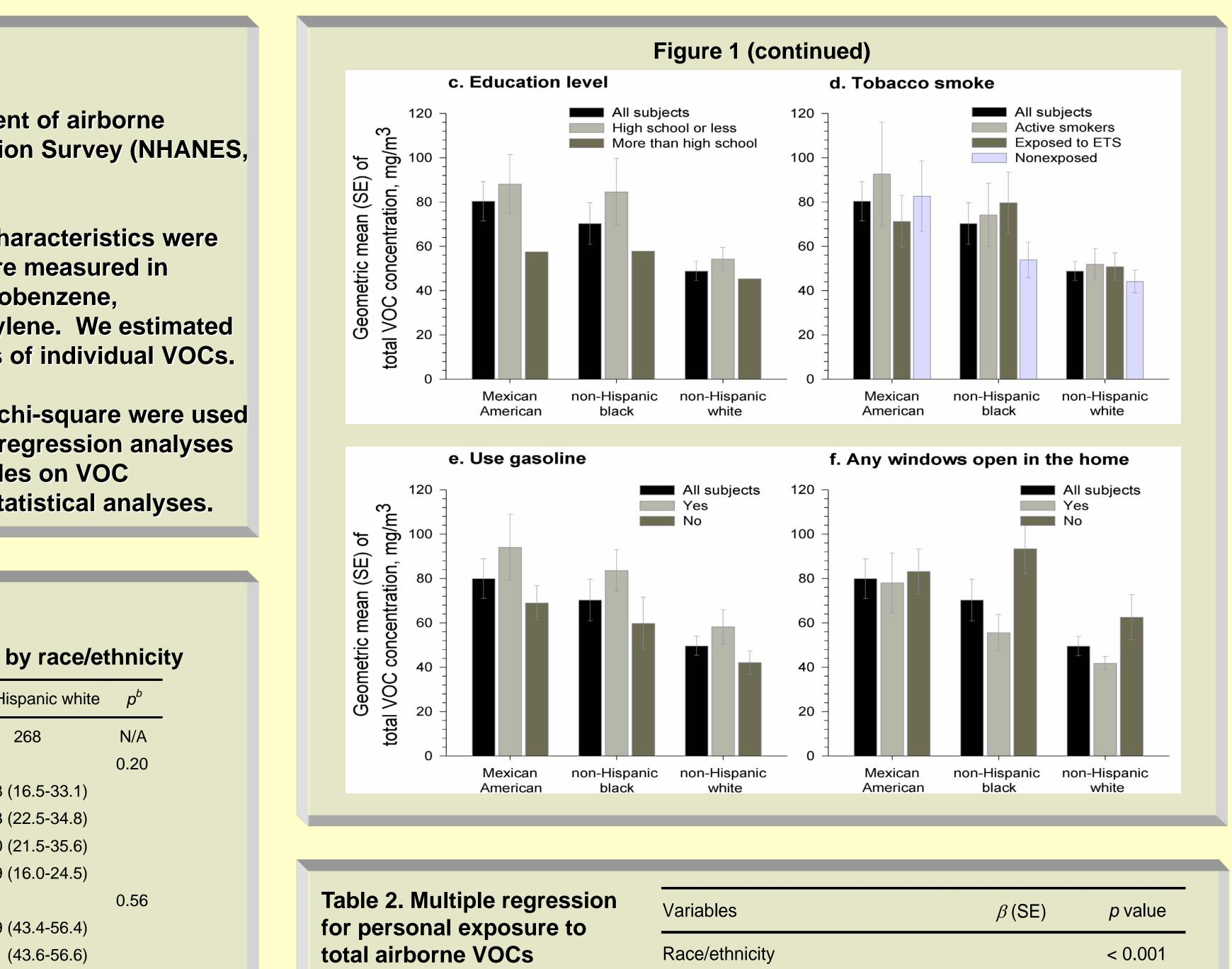
RESULTS

Table 1. Demographic characteristics of participants by race/ethnicity

	Mexican American	non-Hispanic black	non-⊦
Sample size (<i>n</i>)	182	126	
Age in years (percent in cate	gory, 95% CI)		
20-29	38.6 (31.1-46.8)	26.0 (19.5-33.6)	23.8
30-39	27.5 (20.0-36.5)	33.5 (23.8-44.8)	28.3
40-49	22.2 (15.2-31.2)	23.6 (17.5-31.1)	28.0
50-59	11.7 (8.86-15.3)	16.9 (10.2-26.8)	19.9
Gender (percent in category,	95% CI)		
Male	48.8 (40.0-57.7)	54.4 (46.0-62.6)	49.9
Female	51.2 (42.3-60.0)	45.6 (37.4-54.0)	50.1
Education (percent in categor	ry, 95% CI)		
More than high school	21.6 (13.9-32.1)	48.6 (39.5-57.9)	59.1
High school or less ^c	78.4 (67.9-86.1)	51.4 (42.1-60.5)	40.9
Tobacco exposure (percent ir	n category, 95% CI)		
Active smokers	22.3 (15.8-30.5)	33.0 (21.2-47.5)	35.4
Exposed to ETS	36.1 (25.6-48.0)	40.9 (31.8-50.7)	30.9
Nonexposed	41.6 (30.9-53.3)	26.1 (17.2-37.4)	33.7
Use gasoline (percent in cate	gory, 95% CI) ^d		
Yes	47.4 (40.4-54.6)	48.4 (39.9-57.0)	50.9
No	52.6 (45.5-59.6)	51.6 (43.0-60.2)	49.1
Any windows open in the hon	ne (percent in catego	ory, 95% CI)	
Yes	62.9 (46.3-77.0)	54.8 (38.2-70.4)	57.7
No	37.1 (23.0-53.8)	45.2 (29.6-61.8)	42.3







Note: For a given predictor, the regression coefficient (β) is the multiplier that depicts fold increases (or decreases) in total VOCs, compared with a reference group. For example, the predicted level of total VOCs in air would be 1.52 (i.e., e0.417) times greater in for Mexican Americans than in for non-Hispanic whites (reference group) after adjusting for other covariates.

(µg/m3, log-transformed)

Mexican American non-Hispanic black non-Hispanic white Age (years) Any windows open at h

Gender (male) Tobacco exposure Active smokers Exposed to ETS Nonexposed

Use gasoline (yes)


Education (high school

Model R²


DISCUSSION and CONCLUSION

The current study found that race/ethnicity is associated with VOC exposure in that levels of total VOC exposure were higher for Mexican Americans and non-Hispanic blacks compared to non-Hispanic whites, both with or without adjusting for other socio-demographic variables.

Given increasing evidence that many health disorders were associated with VOC exposure, especially for vulnerable subpopulations (i.e., children), further efforts are needed to investigate underlying causes of racial/ethnic disparities in exposure to environmental VOCs.



7 (26.3-41.9) 0.81 9 (42.7-59.0) 1 (41.0-57.3) 0.65 (44.3-70.1) 3 (29.9-55.6)



	β (SE)	<i>p</i> value
		< 0.001
	0.417 (0.119)	
	0.316 (0.116)	
	Reference	
	0.005 (0.002)	0.02
nome (yes)	-0.415 (0.107)	< 0.001
	0.169 (0.089)	0.06
		0.10
	0.011 (0.091)	
	0.166 (0.090)	
	Reference	
	0.256 (0.163)	0.12
or less)	0.269 (0.115)	0.02
	0.11	