

Western Washington University
Western CEDAR

Salish Sea Ecosystem Conference

2016 Salish Sea Ecosystem Conference (Vancouver, BC)

Jan 1st, 12:00 AM - 12:00 AM

#### 2015 Olympia oyster, Ostrea lurida, brooding results from northern Puget Sound

Jackie E. Dexter Swinomish Indian Tribal Community, jedexter@gmail.com

Sarah K. Grossman Swinomish Indian Tribal Community, sgrossman@swinomish.nsn.us

Courtney M. Greiner Swinomish Indian Tribal Community, cgreiner@skagitcoop.org

Julie S. Barber Swinomish Indian Tribal Community, jbarber@skagitcoop.org

James T. McArdle Swinomish Indian Tribal Community, jmcardle@skagitcoop.org

Follow this and additional works at: https://cedar.wwu.edu/ssec

🔮 Part of the Marine Biology Commons, and the Natural Resources and Conservation Commons

Dexter, Jackie E.; Grossman, Sarah K.; Greiner, Courtney M.; Barber, Julie S.; and McArdle, James T., "2015 Olympia oyster, Ostrea lurida, brooding results from northern Puget Sound" (2016). *Salish Sea Ecosystem Conference*. 2.

https://cedar.wwu.edu/ssec/2016ssec/species\_food\_webs/2

This Event is brought to you for free and open access by the Conferences and Events at Western CEDAR. It has been accepted for inclusion in Salish Sea Ecosystem Conference by an authorized administrator of Western CEDAR. For more information, please contact westerncedar@wwu.edu.

# 2015 Olympia Oyster, Ostrea lurida, Brooding Results From Northern Puget Sound

Jackie E. Dexter, Sarah K. Grossman, Courtney M. Greiner, Julie S. Barber, and James T. McArdle Swinomish Indian Tribal Community—Fisheries and Environmental Protection Departments

## Introduction

Olympia oyster, Ostrea lurida, restoration efforts have increased recently in an attempt to re-establish this ecosystem engineer to its native habitat along the eastern Pacific coast. In 2012, the Swinomish Indian Tribal Community began a small-scale Olympia oyster enhancement effort in two tidal lagoons with the intention of eventually establishing self-sustaining populations.

Understanding reproductive activity within specific O. lurida populations is particularly important to restoration efforts because spawning conditions appear to vary geographically (Pritchard et al. 2015). Water temperature is thought to be a primary metric in the initiation of spawning activity. Once a critical temperature threshold is reached, O. lurida spawn and brood their larvae for a period of 10 to 12 days as they progress from unshelled early-stage larvae (i.e. "white sic") to shelled late-stage larvae (i.e. "black sic") (Hopkins 1937). While it is relatively straightforward to quantify the onset of brooding and larval development in conjunction with the collection of environmental data, only a few published records exist (Hopkins 1937, Carson 2010) and results are likely to vary by site.

#### The goals of our research were to:

- 1. Quantify the onset of reproductive activity in northern Puget Sound and relate these data to water temperature and previous reproductive studies.
- 2. Determine if there was a difference in brooding by site and time.
- Describe temporal change in larval development.

## Methods

The Lone Tree (LT) and Kiket (KI) lagoons are located in Skagit and Similk Bays, respectively, in northern Puget Sound on the Swinomish Reservation (Fig. 1). The Olympia oyster plots are located in lagoon channels that are inundated with water even at extreme low tides. Olympia oysters were outplanted to both sites in 2012, 2013, and 2015.

#### Sampling methods:

- Water temperature was logged at 15 min. intervals at each site from April to October 2015 using HOBO UA-002-64 and daily minimum water temperature (DMWT) was determined.
- Oysters were collected from three to five 1/16th m<sup>2</sup> quadrats per site, totaling roughly 500 individuals per lagoon per week from 6 May through 25 August 2015 (n=17 sampling dates) (Fig. 2A).
- Individuals were desiccated for a minimum of 45 minutes and transferred into a treatment of 75g/L Epsom salt mixed with a 50/50 seawater/freshwater solution for 45 minutes (Fig. 2B) (Heare et al. in prep)
- Oysters were removed from the solution and open individuals were inspected for brooding (Fig. 2C & 2D) using a black zip tie to visually check for brooded larvae (Fig. 2E).
- Length of brooding oyster and the stage of larval development were recorded (Fig. 2F).




Figure 2. Depiction of sampling methods from collection to documentation of brooding oysters.



Figure 1. Map of restoration sites within the Swinomish Reservation.

## Results

- Early-stage larvae were recorded at LT on 6 May when the DMWT was 10.6°C. Late-stage larvae were first documented at LT on 21 May with a DMWT of 10.8°C (Figs. 3 & 4). Brooding activity was detected at LT for almost a full month before the previously reported critical DMWT threshold of 12.5°C for southern Puget Sound (Hopkins 1937) was recorded.
- Brooding, including the presence of late-stage larvae, in KI oysters was first recorded on 11 May 2015 at a DMWT of 12.6°C (Fig. 4).
- We found no significant difference in mean percent brooding by site (two-way ANOVA on arc-sin transformed data,  $F_{1.104} = 0.005$ , p = 0.944) and no significant interaction between site and date ( $F_{16,104} = 1.129$ , p = 0.339).
- oysters brooding in late May to mid-June (Fig. 3).

#### Discussion

- in Puget Sound, 14.5 to 16.0 °C in Oregon, 16.0 °C in California (Hopkins 1937 & Pritchard et al. 2015)].
- several weeks before 12.5 °C was recorded at LT or KI.
- increased feeding opportunities or lower physiological stressors.
- represents just one factor of many that initiates brooding.
- recruitment could be expected to occur in northern Puget Sound by mid to late June.
- overwinter until more favorable conditions are attained in spring (Joyce et al. 2013).
- variation.

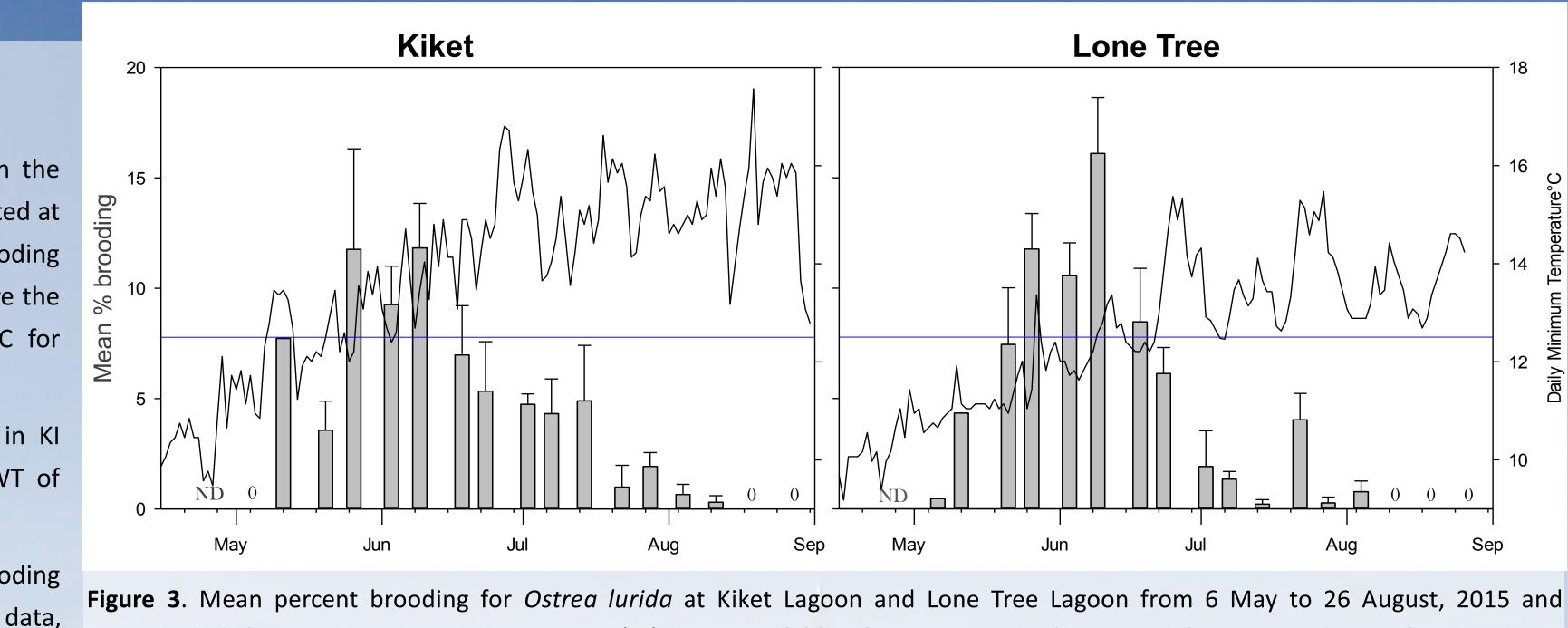
## Suggestions

Future high latitude brooding studies should start quantifying reproductive activity in mid-April and consider sampling twice a week to ensure documentation of early brooders. Furthermore, we suggest monitoring water temperature and other environmental conditions (e.g. salinity, pH, chlorophyll  $\alpha$ ) in order to examine which environmental metrics are influencing reproductive timing at study sites. These results may improve the ability of restoration managers to capitalize on spat recruitment and settlement and promote restoration success.

#### References

Carson, H.S. 2010. Population connectivity of the Olympia oyster in southern California. *Limnol. Oceanogr.* 55:134–148. Hopkins, A. E. 1937. Experimental observations on spawning, larval development, and setting in the Olympia oyster, Ostrea lurida. Bull. Bureau Fish. 68:437-502.

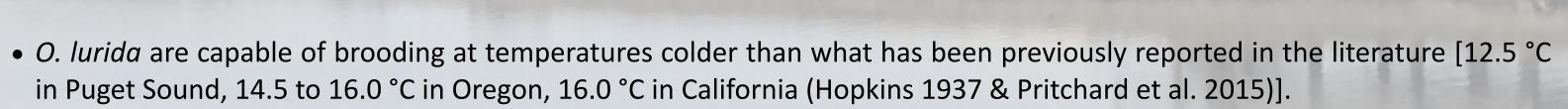
Joyce, A., T. D. Holthuis, G. Charrier & S. Lindegarth. 2013. Experimental effects of temperature and photoperiod on synchrony of gametogenesis and sex ratio in the European oyster Ostrea edulis (Linnaeus). J. Shellfish Res. 32:447-458. Pritchard, C., A. Shanks, R. Rimler, M. Oates & S. Rumrill. 2015. The Olympia oyster Ostrea lurida: recent advances in natural history, ecology, and restoration. J. Shellfish Res. 34:259-271.



associated daily minimum water temperature (°C). Horizontal blue line represents the previously supported critical temperature threshold (12.5°C) needed to initiate spawning in Puget Sound (Hopkins 1937). ND = no data and 0 = zero brooders.

• The number of oysters brooding changed temporally (F<sub>16,104</sub> = 14.13, p < 0.000). Follow-up Tukey tests showed significantly more

• No obvious temporal pattern was noted in the proportion of early-stage larvae versus late-stage larvae by site and time (Fig. 4).



• The presence of late-stage larvae in the brooding oysters indicates that larvae had successfully reached viable development

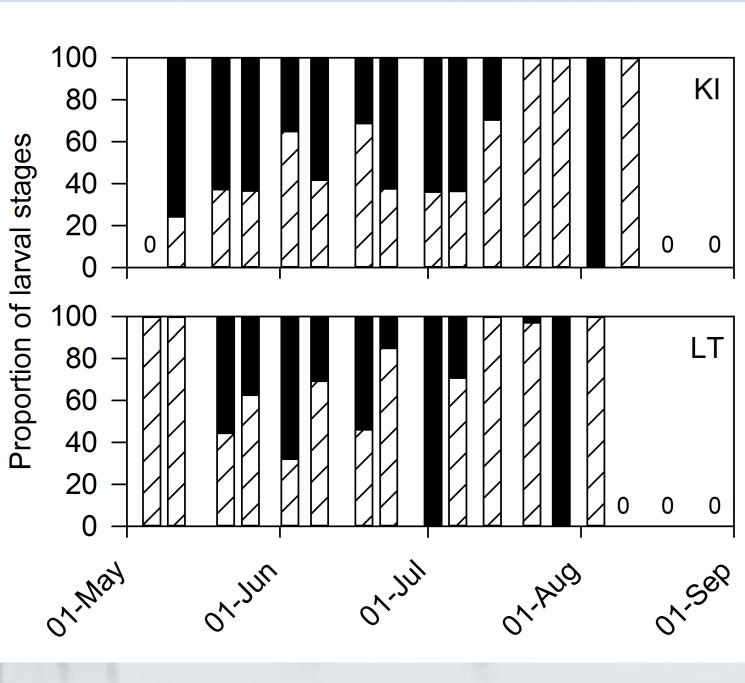
• O. lurida populations located subtidally or in tidal lagoons may be capable of brooding at colder temperatures because of

• Because KI minimum water temperatures were higher than LT, one would expect to record brooding first in KI oysters. Yet, no significant difference in mean percent brooding by site was found; this most likely means that water temperature

• Results from this study indicate that northern Puget Sound brooding peaks in late May and early June (Fig. 3). Thus, peak

• An unseasonably warm winter may have been partially responsible for the surprisingly early start to brooding. Studies in a similar northern latitude species show it is possible to initiate incomplete reproduction in the fall. These gonads can then

• This study demonstrates the importance of collecting site-specific data due to the possibility of inter-annual and/or site





#### Acknowledgements

We thank all of our partners and collaborators in Olympia oyster restoration: Lorraine Loomis, Lindy Hunter, and all other staff and tribal members at the Swinomish Indian Tribal Community, Brady Blake, Joth Davis, Paul Dinnel, Jim Gibson, Jake Heare, Brent Vadopalas, and the Puget Sound Restoration Fund. This research was funded by a US Fish and Wildlife Tribal Wildlife Grant #F14AP00495 and by Conservation, Research, and Education **Opportunities International.** 





Figure 4. Larval stage proportions in brooding female Ostrea *lurida* at Kiket Lagoon (KI) and Lone Tree Lagoon (LT) from 6 May to 26 August 2015. 0 = zero brooders.