New Jersey Institute of Technology Digital Commons @ NJIT

Computerized Conferencing and Communications Center Reports

Special Collections

11-1-1972

Conference system user's guide

Rod L. Renner

United States. General Services Administration. Office of Preparedness. Mathematics and Computation Laboratory.

Follow this and additional works at: https://digitalcommons.njit.edu/ccccreports




Part of the <u>Digital Communications and Networking Commons</u>

Recommended Citation

Renner, Rod L. and United States. General Services Administration. Office of Preparedness. Mathematics and Computation Laboratory,, "Conference system user's guide" (1972). Computerized Conferencing and Communications Center Reports. 33. https://digitalcommons.njit.edu/ccccreports/33

This Report is brought to you for free and open access by the Special Collections at Digital Commons @ NJIT. It has been accepted for inclusion in Computerized Conferencing and Communications Center Reports by an authorized administrator of Digital Commons @ NJIT. For more information, please contact digitalcommons@njit.edu.



GEORGE A. LINCOLN DIRECTOR, OFFICE OF EMERGENCY PREPAREDNESS

WILLIAM C. TRUPPNER
ASSISTANT DIRECTOR FOR RESOURCE ANALYSIS

TM-225 November 1972

C 488

CONFERENCE SYSTEM USER'S GUIDE

Rod L. Renner

Mathematics and Computation Laboratory
Information Analysis Division

Executive Office of the President
Office of Emergency Preparedness
Office of the Assistant Director for Resource Analysis

		I

ABSTRACT

This paper describes three methods of group communication utilizing computer terminals as the vehicle for conducting a group discussion. The system that provides these methods was developed by OEP for a UNIVAC 1108 as a convenient form of communication among geographically dispersed individuals and/or as an adjunct to oral communications. Completely normal language is used. Use of the computer permits maintaining a written record automatically and allowing discussions in which participants need not talk and listen in synchronism (in contrast to conventional meetings and telephone conference calls). In two of the methods, the discussants need not even be participating simultaneously. Several other useful features are offered in order to facilitate group solution to problems when that is the conference objective. The system is simple to use and is relatively inexpensive for groups that already possess the necessary computer time-sharing facilities.

		_ i
		1
		-
		- -

ACKNOWLEDGMENTS

The Conference System was written as a reentrant ASSEMBLER language processor for the UNIVAC 1108 by Mr. Rod L. Renner. It is an expanded version of the program PARTY-LINE, designed by Dr. Murray Turoff, OEP, and implemented in the XBASIC language by Mr. Thomas W. Hall, Language and Systems Development, Inc.

		-
		1
		-
		-
		1
		_
		=
		.
		•
		1
		-
		_
		I
		•
		I
		I
		-

TABLE OF CONTENTS*

					ı ağe
ABS	BSTRACT				1
ACI	CKNOWLEDGMENTS		• • • • •		111
I.	INTRODUCTION				
	A. General Information	••••	• • • • • •	• • • • •	1
	B. Party-Line, Discussion, and Conference	· · · ·			2
II.	PARTY-LINE				
	A. Signing On and Off - Option Letters				3
	B. Entering and Editing Messages		• • • • •		4
	C. "+" Commands - Interrupt Procedures	, .		• • • • •	4
	D. Private Messages	,	• • • • •	• • • •	6
III.	I. DISCUSSION		• • • • •		7
īv.	CONFERENCE				9
V.	MODERATOR'S INSTRUCTIONS				. 11
VI.	I. ADVANCED TOPICS				
	A Setting the Number of Messages Received	~	, .		. 13
	B. "+" Commands - Option Letters		- • • · · ·	· · · · · · •	13
	C. Batch Operation				.14

		1
		1

TABLE OF CONTENTS (Continued)

A.	System Messages and Meanings
В.	One Page User's GuideB-
C.	Bibliography

	•	,
	ļ	
		j
		Ì
		I
	•	
		Ì
		}
		ĺ

CONFERENCE SYSTEM USER'S GUIDE

I. INTRODUCTION

A. General Information

The Conference system is the implementation of a form of group communication called Computer Conferencing, by means of which several individuals may carry on a highly interactive conversation, using remote typewriter-like terminals connected to a central computer as the communications medium. The participants can be geographically dispersed. In many instances, this coupling of human interaction with the power and speed of a computer offers substantial convenience, as well as time, space, and cost saving advantages over more "conventional" forms of verbal interaction. These advantages include automatic hard copy generation of the conversation, asynchronous interaction for large groups, store-and-forward capabilities, and selective retrieval and recall. Even for groups comprised largely of individuals having only a "casual" typing skill, computer conferencing can provide a convenient and efficient mechanism for communication, or at least a useful adjunct to oral conversations. A more detailed description of the various advantages appears in the papers listed in the bibliography.

The Conference system was designed for use by persons with little or no knowledge of a computer; its user interaction and operating procedures are accordingly very simple. Carrying on the simplest form of computer conference is analogous in operation to carrying on a telephone conference call: at an agreed-upon time, each member goes to his nearest typewriter or visual display type computer terminal, picks up the telephone receiver, dials the computer, signs onto the machine and joins the conference. The first person to call the system (usually a few minutes before the others) starts the conference and is called the moderator. Once in the conference, each person either "talks" by typing a message or "listens" by receiving messages entered by the other members. This conversation differs from oral discussion in that each participant is "asynchronous" with the system; i.e., all can be typing or all reading at once, or any arbitrary combination thereof. Each message entered by a member is stored in the computer, then automatically forwarded to each other member as the latter is ready to receive it. In the more advanced forms of computer conferencing, participants need not even be connected to the computer simultaneously, because of the computer storage capabilities. In this mode members go to their terminals not at "an agreed-upon time," but rather when it is convenient for them on an individual basis. When the last member signs off, depending upon the type of conference, the proceedings are either automatically erased from the computer's memory or saved for later continuation or review of the discussion.

In addition to the basic "talk-and-listen" modes, numerous special commands and options have been incorporated into the system. These include special retrieval alternatives (e.g., by sender), the ability to send and receive private messages among subsets of the total conference membership, and arrangements to enter and vote on a set of proposals. This manual provides all information necessary to use every feature of the Conference system from its most complex options (for those who want them) to its simplest form (for those who do not).

B. Party-Line, Discussion, and Conference

This system represents three versions of computerized conferencing systems. The first is *Party-Line* which simulates a telephone conference call. All the participants for Party-Line get on their terminals at about the same time, just as for a telephone conference call; however, each person in the computerized party-line may participate at his own speed. The record of the proceedings is erased from the computer's memory after the last member signs off.

The Discussion version permits a continuing conference for which the proceedings are kept by the computer and participants may enter or reenter the discussion whenever they find a convenient time to do so. A discussion may last for days, weeks, or months as circumstances warrant. The moderator who initially starts the discussion is also the only person who can end it.

The third version of the computerized systems, Conference, enables members to enter a set of proposals which may be voted upon by the group for both desirability and feasibility. The computer keeps a tabulation of the votes and allows each member to change his vote at any time.

Any of these conference systems may be used in a DELPHI (anonymous) mode by having users specify code names instead of real names.

II. PARTY-LINE

A. Signing On and Off - Option Letters

The Party-Line version of the Conference system is called by typing either of the following statements:

@CONFERENCE

@CONFERENCE, options

In the second statement above, options indicates the one or more letters used to turn on special features of the system. The options also may be turned on and off during the interaction (See "+0" command). The following list includes the most commonly used options for Party-Line:

OPTION

L

M

N

ACTION

C -	Activates the display pause for users on CRT-type terminals or those wanting to avoid long, uninterrupted
	printouts. In this mode, a pause is generated every few lines during any listing of messages or proposals. The printing is continued by pressing the "RETURN" key, or aborted by typing anything else (followed by "RETURN").

Lists the explanation before the user enters the conference. (To obtain a list during the conference, see the "+L" command.)

Inhibits echoing back messages entered by the user (See also "+0" command for echo back of lines of input.)

Skips listing the explanation, status of conference members and selected messages to allow a faster user interaction.

An example of the call is: @CONFERENCE,CMN

To end interaction with the Conference system, type "@" or "@FIN" When ready to sign off the terminal, hold down the "CTRL" key and press the "D" key.

B. Entering and Editing Messages

When asked to enter or edit a message, the user may enter one to nine lines of up to 72 characters each. As each line is finished, a carriage "RETURN" must be entered. If a message is completed before using nine lines, type a "+" as the first character on the next new line. (Except where noted, all special commands must be entered as the first characters on a new line). For editing the text of a message, the following commands are available:

To step back one line.

To leave the current lime as is and move to the next.

= n To leave the current line as is and jump to line n.

"CTRL" and "X" keys Holding down the "CTRL" key and pressing the "X"

key causes the current line of input to be deleted; the line may then be retyped. This procedure may be done

anytime before hitting the "RETURN" key.

SHIFT and "0" keys Holding down the "SHIFT" key and pressing the letter

"0' key at anytime deletes the last character entered (a back arrow is printed). This procedure is repeatable for

successive characters to be deleted (erased).

Terminates message input and switches the user to

receive messages.

C. "+" Commands - Interrupt Procedures

Instead of entering a message, the user may enter a "+" command to direct the system to perform certain special tasks. Once a special command is entered, the printing of new messages is suspended until the user enters a new message, a "+", "+M" or "+W" command. The following "+" commands are recognized by Party-Line:

List Messages:

+M n

+

Prints messages indicated by n which can be any list of numbers: e.g., 8, 10, 2 TO 6, 28, etc.

+M name

Prints all messages written by name

+? key phrase

Prints all messages containing key phrase (To avoid a long list of messages, it is advisable to turn on the display pause C-option.)

Set/Reset Option Letters:

+0* options

Turns on and off option letters. Letters following a "-" sign are turned off; those following a "+" sign are turned on. Example: "+0 C-M+N" turns on C and N, turns off M.

Note: The S, E and L options are examined only at the beginning of the Conference; hence, they may be turned on and off by "+0" but will produce no effect

Status of Conference Members:

+S

Lists the current status of each conference member, his date and time of last recorded activity, and number of messages received.

+S name

Lists the status of name only

+S#

Lists the current number of messages in the conference

Wait or Pause

(A wait is limited to 5 minutes.)

+W

Terminal becomes inactive until a new message is entered or a conference member joins or leaves the conference

+W name

Terminal becomes inactive until name enters a message or leaves the conference

Note: In order to prevent a terminal from remaining on-line for a long period of time with no activity occurring, the system will allow a maximum of two 5-minute wait periods per hour.

^{*}Letter O

List Explanation:

+L

+C

+EC

Immediately lists the explanation.

The "BREAK" or "INTERRUPT" key may be used at any time to end a wait condition or suspend a printout of messages in order to enter a new message or "+" command. After hitting the "BREAK" key the user will receive the message "INTRPT LAST LINE", at which time he should hit the "RETURN" key. The conference will then become active in about 30 seconds; if not, type a "+" followed by the "RETURN" key.

D. Private Messages

The system allows any conference member to send a private, individual message to any other member. The sender is notified when the message has been received. Each member may send at most one private message at a time. An attempt to enter a second private message before the first has been received will be rejected by the system. The commands are:

+C name Send a private message to name. The user will be asked to supply the message after entering this command.

+EC name

This copies the user's current private message and sends it to another name. It may be used to send the same private message to several members one at a time.

Kills the sending of any active private message. The message text is not affected, however; and the user may re-send it using "+EC name". Also, a new private message may be entered using "+C name".

Same as "+C".

Ш **DISCUSSION**

All options and commands described for Party-Line are available in Discussion. Since Discussion may take place over a long period of time, two additional features are available. The author of a message may edit or delete his messages at any time and the moderator may edit or delete any participant's message. The date and time a message is entered, edited or deleted are kept and the user may retrieve messages according to this information. The commands are:

+EM n	Edits the messages specified by n
+EM -n	Deletes the messages with numbers preceded by a "-" sign.
+D date	Retrieves all messages written on date.
+D date-time	Retrieves all messages written on date after tune
+D date TO date	Retrieves all messages written between the dates.
+ED date TO date	Retrieves all messages edited between the dates.
	Date and date-time are in the form:
	MM/DD/YY-HH:MM:SS


Example: $+D \frac{4}{13}/72$ +D 4/12-12:00

+D 4/10/72-17.00 TO 4/11/72-10 30:25

In order to join a Discussion, the user will need to know its name, i.e., the designation the moderator has supplied The Discussion name then appears on the Conference call statement as follows:

@CONFERENCE, options Discussion-name

Note: Discussion-name must be ended by a period



IV. CONFERENCE

+VP n

Conference allows the group to enter up to 72 proposals (or up to the maximum allowed by the moderator when he sets up the conference) The proposals are voted upon by the conference group on the scales of desurability (DES) and feasibility (FEA). When joining a conference, the user is asked to declare a vote code which he will need to gain entry to the conference each time he reenters. The additional commands for Conference are:

+EP	Allows entry of proposals until a "+" is typed on the first line Each proposal is assigned to the next free proposal slot
+EP n	Allows the user to edit or enter proposals in the positions indicated by n . Only the author of a proposal or the moderator may edit a proposal. When the moderator edits a proposal, he has the option to retain or clear the votes made on the edited proposal. If someone other than the moderator edits a proposal, the votes are automatically cleared.
+EP -n	Allows proposals specified by n to be deleted
+P n	Lists the proposals specified by n .
+V n	Allows the user to vote on the proposals specified by n
+PV n	Combines the above two commands
+PS n	Provides a quick summary of the number of votes and vote changes made to each proposal

Provides the vote distribution and averages for each proposal number n. This is also given with the "+P" command along with printout of the text. However, the vote results will only be printed out when 80 percent or more of the votes are in and the user requesting the

vote has voted upon the particular proposal

+VC code

Allows the user to change his current vote code to a new code (or the moderator to change his edit code).

On the above commands, if the list n is omitted, all the proposals will be listed.

The voting scales and the numeric code used to vote with are as follows:

DESIRABILITY (DES)	FEASIBILITY (FEA)	NUMERIC CODE
Very Desirable	Definitely Feasible	1
Desirable	Possibly Feasible	2
Undesirable	Not Determinable	3
Very Undesirable	Possibly Infeasible	, 4
Not Pertinent	Definitely Infeasible	5
No Judgment	No Judgment	6

The Conference system is called in exactly the same manner as Discussion, namely:

@CONFERENCE, options Conference-name.

V. MODERATOR'S INSTRUCTIONS

The moderator is the person who starts a conference. In the case of the Party-Line, he is simply the first person to call up the Conference program and he participates in the discussion as a regular member. In the case of Discussion or Conference, however, he has certain responsibilities (and accompanying privileges) that go with the position.

To start Discussion or Conference, the moderator first selects a 1 to 12-character conference name which he specifies on the Conference call statement, and to insure privacy, discloses the name only to the desired conference members. To insure moderate security of the conference proceedings from unauthorized entry or purging, the moderator may append 1 to 6-character read and write keys to the name; example:

STUDYGROUP10/RDKEY/WRKEY.

The remaining starting procedures are self-explanatory; however, there are two special points which must be mentioned. The moderator will be asked to declare an edit code which must be specified to gain reentry at a later time. This procedure helps prevent others from masquerading as the moderator. Also, the moderator is asked to declare the maximum number of proposals allowed. He should enter 0 (zero) to declare Discussion, or enter a number between 1 and 72 to declare a Conference.

Within the discussion, the moderator can exercise some control over the proceedings. He may edit anyone's messages in order to clarify the wording or summarize results. He may delete outdated messages or proposals and he may edit proposals without having the current votes cleared

The moderator is the only person who may end Discussion or Conference it his is accomplished by specifying the E-option on the final Conference call statement. The proceedings are erased when the moderator signs off

The following Conference call option letters are reserved for the moderator

S

Start a Discussion or Conference It the S-option is omitted, the user will be asked if he wishes to start the conference.

E

End the Discussion or Conference and erase the proceedings from the computer's memory after the moderator signs off. The Party-Line is automatically erased; however, this is the only way to end a Discussion or Conference.

V

Allow the moderator of a conference to view the votes ("+VP") without regard to the 80 percent rule or whether he has voted. This may be turned on or off by the "+0" command.

VI. ADVANCED TOPICS

A. Setting the Number of Messages Received

The number of messages each conference member has received is automatically recorded by the system; however, there are occasions where the user may wish to reset this value. The user may specify the new value when he calls the Conference system by typing:

@CONFERENCE, options Conference-name, number-of-messages

where number-of-messages is the new value. The user's number of messages received is set to this value or the current number of messages, whichever is less Example:

@CONFERENCE,N AGENDA,30

B. "+" Commands - Option Letters

The following "+" commands and option letters are designed for advanced and special users:

+@Control statement	Performs a CSF\$ executive request using the image "@Control statement."
+ES name	Allows the moderator to change the status (on to off) of name if that member's status is incorrect.
D	Places the Conference system in "debug mode." In the event of a system error, a snapshot dump of critical memory locations is taken.
O	Echoes back the user's input in the demand mode, or skips echoing back card images in the batch mode (See M-option for echo back of messages)
Т	During any message (or proposal) retrieval or update, only the title line of the retrieved items is listed. This is most useful in locating items without having to list them

W

Places the user into a passive wait ("sleep") mode in which he receives new messages but is not requested to enter any message or "+" command. The "sleep" mode is ended by initiating a "BREAK" key interrupt, pressing the "RETURN" key, then typing "+O-W" to turn off the W-option. The wait restriction imposed on the "+W" commands (a maximum of two 5-minute wait periods per hour) also applies to the "sleep" mode.

X


In the event of a contingency, an EABT\$ (abort) exit rather than a normal exit is taken in order to preserve memory for post-mortem examination.

C. Batch Operation

The Conference system may be run in either the demand mode or the batch mode; however, because the second mode does not involve human interaction, and hence, cannot respond properly to dynamic situations, the Conference system handles the two modes differently. Anyone running in the batch mode should be aware of the following differences:

- 1. Provided the "O" option is not set, card input is automatically echoed back as it is read.
- 2. With a single exception, no question requiring a "YES" or "NO" answer is ever asked; in particular:
- a. "ARE YOU A NEW MEMBER?". The batch member is assumed to be a new member.
- b. "ARE YOU THE SAME 'NAME' ALREADY IN THE CONFERENCE?". The batch member is assumed to be same member rejoining the conference.
 - c. "OKAY TO DELETE?". "YES" is always assumed.
 - d. The display pause is inoperative.
- e The explanation pause at the start of each section is inoperative; the entire explanation is printed.

- f Exception "OKAY TO CLEAR VOTES?" asked of the moderator when he is editing a proposal
- 3. Any unexpected or error condition causes an immediate exit by the system.



APPENDIX A

SYSTEM MESSAGES AND MEANINGS

MESSAGE	MEANING	ACTION
CONFERENCE SYSTEM (VERSION X.X) - date - time	Sign on message by the Conference None system.	
IF YOU NEED HELP, TYPE '+L' IN RESPONSE TO 'L#1?'.	Informative message on how to list the explanation during the conference.	
SORRY, THE EXPLANATION IS NOT AVAILABLE.	The system was unable to read the Contact a computer operate explanation.	
HIT RETURN TO CONTINUE, '4' TO SKIP, '-' TO END?	The system has reached the start of a section in the explanation and is giving the user the opportunity to list or skip the section or to skip the rest of the explanation.	Hit the "RETURN" key to list the section; type a "+" to skip the section; type "-" to skip the explanation and continue in the conference; type "@" to quit the conference.
THE CONFERENCE WILL END WHEN YOU SIGN OFF.	The user as moderator, specified @CONFERENCE,E. When he signs off, the system will purge the conference proceedings from the computer.	None. (To abort the purge, immediately hit the "BREAK" key: receive the message "INTRPT LAST LINE"; type "X" followed by the "RETURN" key; then enter the correct @CONFERENCE statement of @FIN.)
THE CONFERENCE HAS ALREADY STARTED. DO YOU WISH TO JOIN (YES OR NO)?	The user specified @CONFERENCE,S (to start a new conference as the moderator), but a conference with the conference name already exists.	Type "YES" (or "RETURN" key) to join this conference; type "NO" to sign off.
THE CONFERENCE HAS ALREADY ENDED.	The user specifical @CONFERENCE,E (to purge the conference), but the conference proceedings already have been purged.	None.
THE CONFERENCE HAS NOT STARTED. DO YOU WISH TO START IT (YES OR NO)?	No conference pseceedings exist.	Type "YES" (or "RETURN" key) to start the conference as the moderator; type "NO" to sign off
SORRY, UNABLE TO ASSIGN THE CONFERENCE - XXXXXXXXXXXXXX	The conference exists, but the system was unable to assign the file containing the conference. XXXXXXXXXXXX is a coded number returned to the system explaining the cause for rejection of the assignment. Try again in 5 minus problem persists, con operator.	

MESSAGE	MEANING	ACTION	
SORRY, THE CONFERENCE IS FULL.	The conference contains 27 members, the maximum allowed in any one conference.	None.	
WHAT IS YOUR NAME?	The system is requesting the name by which the user is or will be known within the conference.	Enter the name (1-18 characters).	
ARE YOU A NEW MEMBER?	(Demand only.) The name the user entered (possibly misspelled) does not match any other name in the list of conference members.	Type "YES" to join the conference; type "NO" to try again with the correct name.	
ARE YOU THE SAME 'name' ALREADY IN THE CONFERENCE?	(Demand only.) The user's name matches a name in the list of confegence members.	Type "YES" to rejoin the conference as name, type "NO" to enter a different (unique) name.	
ENTER A DIFFERENT NAME?	The previous name entered was discarded.	Enter the correct name.	
YOU WERE ALREADY A MEMBER.	(Batch only.) The user's name matches a name in the list of conference members. The system assumes he is the same member rejoining the conference.	None.	
ENTER EDIT CODE?	(Discussion and Conference moderator only.) The system is requesting the edit code verifying the user as the moderator.	If initially starting the conference, enter a 1-6 character identity code; if rejoining, reenter code to verify identity.	
ENTER VOTE CODE?	(Conference member only.) Same as for edit code. as edit code except the user is not the moderator.		
INVALID EDIT CODE of INVALID VOTE CODE.	The code the user entered does not match the code kept by the system. Call the Conference system a supply the correct code.		

MESSAGE	MEANING	ACTION	
ENTER MAXIMUM# OF PROPOSALS ALLOWED (0-72)?	(Moderator only.) Before the system starts a conference, it requires the maximum number of proposals that will be entered into the proceedings in order to determine whether to start a Discussion or Conference and to determine how much storage to reserve for proposals.	Type "0" (zero) if this is a Discussion and no proposals and oc allowed; otherwise, type the maximum number (1 to 72) of proposals that will be entered at any one time	
YOU ARE NOW THE MODERATOR OF THE CONFERENCE.	The conference has been started successfully and the user is the moderator.	None.	
YOU ARE NOT THE MODERATOR.	The user has attempted to perform a task reserved for the moderator (i.e., ending a conference, editing or deleting another member's message). The request is rejected.	None	
CONFERENCE MEMBER STATUS LAST ACTIVITY #MESSAGES RECEIVED	This heading is printed at the beginning of a conference, in response to a "+S" command, and at any point in which a member signs on or off, to identify the current status of the member.	None.	
CURRENTLY THERE ARE m MESSAGES AND p PROPOSALS.	The Message is printed whenever the user joins the conference or in response to a "+S" command.	None.	
ENTER A MSG OR + COMMAND: L#1?	The system is ready to accept line number 1 of a message (or a "+" command). (The "ENTER" message is not printed if the N-option is set.)	Enter a message (up to 9 lines of 72 characters each), ending the message with a "+" on a separate line; otherwise, enter a "+" command on line number 1	
THAT'S ALL THE LINES ALLOWED AT ONE TIME + ASSUMED.	The ninth line of a message has been entered. The message is considered to be complete and the system continues as though "+" had been typed.	None.	
INVALID NUMBER	The format of a number or group of numbers on a "+" command is incorrect. An example of the confect form is: +M S, 10 TO 20, 35	Reenter the command in the correct form	

MESSAGE	MEANING	ACTION	
'name' IS NOT A CONFERENCE MEMBER.	The <i>name</i> ' entered on a "+" command was not found in the list of conference members. The "+" command was rejected.	Reenter the command using the correct name.	
NO PROPOSALS ARE ALLOWED.	A "+" command involving proposals was entered in a Party-Line or Discussion.	Refrain from using "+" commands referencing proposals.	
SORRY, NO ROOM FOR THIS PROPOSAL.	The maximum number of proposals allowed by the moderator has already been entered.	Delete unnecessary proposals to make room.	
name HAS RECEIVED YOUR PRIVATE MESSAGE.	The user's private message sent to name has been received.	The user may now enter another private message or send the current one to someone else	
name HA\$ NOT YET RECEIVED YOUR PRIVATE MESSAGE.	The user is attempting to send a second private message before the first one has been received. The request is rejected.	Kill sending the outstanding message by typing "+EC" or wait until the first message has been received.	
NO PRIVATE MESSAGE TO SEND.	A "+EC name" was attempted but there is no private message to send.	Type "+C name" to enter a private message.	
DISPLAY PAUSEHIT RETURN KEY TO CONTINUE?	(Demand only.) The display pause (set by the C-option) has been activated and the system has paused to allow the user to read the messages.	When the user is ready to continue, he must press the "RETURN" key to continue the listing or type another character followed by "RETURN" to skip the rest of the listing.	
OKAY TO DELETE?	(Demand only.) The system is requesting user verification that this message or proposal should be deleted.	Type "YES" (or "RETURN" key) to delete the message; type "NO" to petain the message.	
OKAY TO CLEAR VOTES?	(Moderator only.) The system is requesting whether or nos the votes on the proposal the moderator has just edited should be cleared or erased. (This question is asked in the batch mode, also.)	Type "YES" to have the votes cleared; type "NO" to have the votes retained	
STATUS FROM CSF\$: XXXXXXXXXXXXX	As a result of a "+@" command, the status returned was not 0, but was XXXXXXXXXXXXXX.	None	

MESSAGE	MEANING	To enter a new vote choice enter the new number (1-6); to let the previous vote stand, type the "RETURN" key only	
ENIER YOUR CURRENT DES (FEA) VOTE (1-6)?	The system is requesting the user's new proposal vote on the scale of desirability (feasibility).		
PROPOSAL #DES VOTES #VOTE CHANGES #FEA VOTES #VOTE CHANGES	Proposal summary heading for "+PS" command. Information includes the proposal number, the number of members who voted on each scale and the number of vote changes	None	
YOUR VOTE SUMMARY: PROPOSAL DES VOTE FEA VOTE LAST VOTED	Vote summary heading for "+VS" command Information includes the proposal number, the user's last vote on each scale (blank if he did not vote), and the date on which he last voted		
#p CODE: (1) (2) (3) (4) (5) (6) AVERAGE	Vote heading for "+P," "+PV," or "+VP" command provided the user is entitled to see the votes Information includes the number of votes cast for each code under both scales and the average excluding No Judgment (6) votes	None.	
YOUR NEW CODE IS 'code'.	As a result of typing "+VC code", the user's new yote (or edit) code has been changed	None	
ILLEGAL INTERRUPT.	The "BREAK" key procedure has been initiated before the system has signed the user into the conference. The system stops	Call the system again and refrain from using the "BREAK" key until signed into the conference	
UNRECOVERABLE SYSTEM ERROR.	An error has occurred from which the conference system cannot recover The system stops	Resun using a "D" option to a @CONFERENCE,D) If the error occurs again, contact a compact operator	
(ONFERENCE ENDED - date - time	The Conference system has signed off	To sign off the ferinmal, hold to the "CTRL" key and press the key, then hang up the phone, to reenter the Conference system type the @CONFERENCE call statements.	

MESSAGE	MEANING	ACTION	
DATA IGNORED - IN CONTROL MODE	The Conference system is no longer under control.	Type the @CONFERENCE call statement.	
NO RUN ACTIVE	The user's run is not active.	Enter the @RUN statement again, receive "DATE: TIME:" message, then call the Conference system	
***WAIT ***	The user has been put into a temporary hold condition while the computer processes someone else's job.	Wait until a "READY" message is received before continuing input if a "READY" is not received within 10 minutes, hold down the "CTRL" key and press the "D" key, hang up the phone, and try again in 5 minutes. Contact the computer operator if the problem persists	

APPENDIX B

USER'S GUIDE OEP COMPUTERIZED CONFERENCING (July 1972)

Party-Line, Discussion, Confe	rence Commands	Calling Statements	:
+	end or receive new messages	@CONFERENCE	
+M numbers	retrieve messages by numbers (+M 2,10 TO 20,13)	@CONFERENCE	conference-name
+M name	retrieve messages by author		ptions conference-name.
+? key phrase	retrieve messages by content		ptions conference-name#-messages-received
+L	list explanation	GCOM ERENCE,	prions conjerence-name., w-messages-received
+C name	send confidential message to name	Examples: @CC	ONFERENCE AGENDA
+EC name	send previous confidential message to name	, .	ONFERENCE.CN AGENDA30
+C or +EC	kill sending confidential message		INFERENCE, CL BOBA MEETING/PASS/CODES.
+EC author	to see what user wrote	ecc	ANTERENCE, CL BOBA MEETING/FASS/CODES.
+O options	turn option letters on and off	Option Letters:	
+\$	list status of all members	Option Letters.	
+S name	list status of name only	C auto	motio mouse for CRT associate
+S #	list current number of messages		matic pause for CRT terminals
+W	wait until someone else does something		on debug mode
+W name	wait until name does something		the conference (moderator)
@	to sign off (then press CTRL and D keys)		explanation
	to angle of their pleas circliand b keys)	,,,,,,,,,,,,,,,,,,,,,,,,,,,,,,,,,,,,	t scho author's messages
Discussion and Conference Co	ommande:		t interaction mode
Discussion and Conference C	Ullimands		demand user as batch, or vice-versa
+EM			the conference (batch)
+EM numbers	enter a new message		eve message titles only
+EM -numbers	edit messages by number		r sleep mode (no user input request)
	delete messages by number		xit, press BREAK key, RETURN and type "+O-W"
+D date	retrieve messages written or edited on date	X abor	t if error occurs
+D date-time	retrieve on date after time		# an a
+D date TO date	retrieve over range		"+O" (letter O) command to turn options on or off
+D date-time TO date-time	retrieve over range	Exa	mples: +O N
+D time	retrieve messages written today after time		+O -M+CT
+ED date	retrieve messages edited on date		
	date and date-time form: MM/DD/YY-HH:MM:SS	Message Editing.	
	Examples +D 1/1/72 TO 1/5/72		
	+D 14:30	-	character delete (CTRL & O keys)
	+ED 1/5/72-13:35		delete the current line
		†	back up one line
Conference Commands		=	leave line as is
. 55		=n	jump to line n (1 to 9)
+EP	enter proposals	RETURN key	carriage return (CR) key blanks the line
+EP numbers	edit proposals by number		
+EP -numbers	delete proposals by number	Voting Scales	
+P numbers	list proposals by number		
+V numbers	vote on proposals	Desirability (DES)	Feasibility (FEA) Numeric Code
+PV numbers	combines +P and +V		
		Verv Desirable	Definitely Feasible 1
+PS numbers	short summary of voting status	Desirable	Possibly Feasible 2
+VP numbers	provides just vote results on proposals	Undesirable	Not Determinable 3
+VS numbers	user vote summary	Very Undesirable	
+VC code	allows user to specify new vote code	Not Pertinent	
TTE ECATE	whoma and to sheelth tiem agte come.		
Note: All proposals are lists	ed if numbers is omitted	No Judgment	No Judgment 6
The property and the	wante		

Answers to Questions:

Designer - Murray Turoff Implementor - Rod Renner

			1
			·
			1
			-
			.
•			
			-

APPENDIX C

BIBLIOGRAPHY

The "parents" of the Party-Line and Discussion sections of the Conference system are parts of OEP's large scale management information system, EMISARI. Articles which describe their use within the context of an MIS are:

67

EMISARI: A Management Information System Designed to Aid and Involve People by R. Renner, R. Bechtold, C. Clark, N. Goldstein, D. Marbray and R. Wynn; submitted to the Fourth International Symposium on Computers and Information Science (COINS-72), 1972.

EMISARI: An On-Line Management System in a Dynamic Environment by R. H. Wilcox and R. H. Kupperman; submitted to the International Conference on Computer Communications, 1972.

66

×

A discussion of economic tradeoffs between computerized and verbal conferences may be found in:

"PARTY-LINE" and "DISCUSSION": Computerized Conference Systems by
Murray Turoff; submitted to the International Conference on
Computer Communications, 1972.

45

An article which describes the use of a computerized conferencing system involving more complex interaction is:

DELPHI Conferencing: Computer-Based Conferencing with Anonymity by Murray Turoff, Office of Emergency Preparedness - Systems Evaluation Division, Technical Memorandum 125, March 1971. (Also published in Journal of Technological Forecasting and Social Change, Volume 3, Number 2, 1971.)

¥4 >

The philosophy and impact of computer communications is discussed in:

DELPHI and Its Potential Impact on Information Systems by Murray Turoff, Proceedings of the Fall Joint Computer Conference, 1971, Volume 39, AFIPS press.

ψ3 ×