

# Edinburgh Research Explorer

# Single-particle shell strengths near the doubly magic nucleus 56Ni and the 56Ni(p,)57Cu reaction rate in explosive astrophysical burning

Citation for published version:

Kahl, D, Woods, PJ, Poxon-Pearson, T, Nunes, FM, Brown, BA, Schatz, H, Baumann, T, Bazin, D, Belarge, JA, Bender, PC, Elman, B, Estrade, A, Gade, A, Kankainen, A, Lederer-Woods, C, Lipschutz, S, Longfellow, B, Lonsdale, S-J, Lunderberg, E, Montes, F, Ong, WJ, Perdikakis, G, Pereira, J, Sullivan, C, Taverner, R, Weisshaar, D & Zegers, R 2019, 'Single-particle shell strengths near the doubly magic nucleus 56Ni and the 56Ni(p,)57Cu reaction rate in explosive astrophysical burning', Physics Letters B, vol. 797. https://doi.org/10.1016/j.physletb.2019.134803

## **Digital Object Identifier (DOI):**

10.1016/j.physletb.2019.134803

## Link:

Link to publication record in Edinburgh Research Explorer

### **Document Version:**

Peer reviewed version

## Published In:

Physics Letters B

**General rights** 

Copyright for the publications made accessible via the Edinburgh Research Explorer is retained by the author(s) and / or other copyright owners and it is a condition of accessing these publications that users recognise and abide by the legal requirements associated with these rights.

Take down policy

The University of Edinburgh has made every reasonable effort to ensure that Edinburgh Research Explorer content complies with UK legislation. If you believe that the public display of this file breaches copyright please contact openaccess@ed.ac.uk providing details, and we will remove access to the work immediately and investigate your claim.



# Single-particle shell strengths near the doubly magic nucleus $^{56}$ Ni and the $^{56}$ Ni( $p,\gamma$ ) $^{57}$ Cu reaction rate in explosive astrophysical burning

D. Kahl<sup>a,\*</sup>, P. J. Woods<sup>a</sup>, T. Poxon-Pearson<sup>b,c,d</sup>, F. M. Nunes<sup>b,c,d</sup>, B. A. Brown<sup>b,c,d</sup>, H. Schatz<sup>b,c,d</sup>, T. Baumann<sup>b</sup>, D. Bazin<sup>b</sup>, J. A. Belarge<sup>b</sup>, P. C. Bender<sup>b,\*</sup>, B. Elman<sup>b,c</sup>, A. Estrade<sup>e</sup>, A. Gade<sup>b,c,d</sup>, A. Kankainen<sup>f</sup>, C. Lederer-Woods<sup>a</sup>, S. Lipschutz<sup>b,c,d</sup> B. Longfellow<sup>b,c</sup>, S.-J. Lonsdale<sup>a</sup>, E. Lunderberg<sup>b,c</sup>, F. Montes<sup>b,d</sup>, W. J. Ong<sup>b,c,d</sup>, G. Perdikakis<sup>e</sup>, J. Pereira<sup>b,d</sup>, C. Sullivan<sup>b,c,d</sup>, R. Taverner<sup>b,c,d</sup>, D. Weisshaar<sup>b</sup>, R. Zegers<sup>b,c,d</sup>

> <sup>a</sup>School of Physics & Astronomy, University of Edinburgh, Edinburgh EH9 3FD, United Kingdom <sup>b</sup>National Superconducting Cyclotron Laboratory, Michigan State University, East Lansing, MI 48824, USA <sup>c</sup>Department of Physics & Astronomy, Michigan State University, East Lansing, MI 48824, USA <sup>d</sup>JINA Center for the Evolution of the Elements, Michigan State University, East Lansing, MI 48824, USA <sup>e</sup>Central Michigan University, Mount Pleasant, MI 48859, USA

\*\*Department of Physics & Astronomy, Michigan State University, East Lansing, MI 48824, USA "Central Michigan University, Mount Pleasant, MI 48839, USA "Central Michigan University, Mount Pleasant, MI 48839, USA "University of Jyväskylä, P.O. Box 35, FI-40014 University of Jyväskylä, Finland

\*\*Department of Physics & Astronomy, Michigan State University, East Lansing, MI 48824, USA "Central Michigan University, Mount Pleasant, MI 48839, USA "University of Jyväskylä, Finland

\*\*Department of Physics & Astronomy, Michigan State University, Last Lansing, MI 48824, USA "Central Michigan University, Mount Pleasant, MI 48839, USA "University of Jyväskylä, Finland

\*\*Department of Physics & Astronomy, Michigan State University, Last Lansing, MI 48824, USA "Central Michigan University, Mount Pleasant, MI 48839, USA "University of Jyväskylä, Finland

\*\*Department of Physics & Astronomy, Michigan State University, Last Lansing, MI 48824, USA "Central Michigan University, Mount Pleasant, MI 48839, USA "University of Jyväskylä, Finland

\*\*Department of Physics & Astronomy, Michigan State University, Land University, Mount Pleasant, MI 48824, USA "Central Michigan University, Mount Pleasant, MI 48839, USA "University of Jyväskylä, Finland

\*\*Department of Physics & Astronomy, Michigan State University, Land University of Jyväskylä, Finland

\*\*Department of Jyväskylä, P.O. Dex 35, FI-40014 University of Jyväskylä, Finland

\*\*Department of Jyväskylä, P.O. Dex 35, FI-40014 University of Jyväskylä, Finland

\*\*Department of Jyväskylä, P.O. Dex 35, FI-40014 University of Jyväskylä, Finland

\*\*Department of Jyväskylä, P.O. Dex 35, FI-40014 University of Jyväskylä, Finland

\*\*Department of Jyväskylä, P.O. Dex 35, FI-40014 University of Jyväskylä, Finland

\*\*Department of Jyväskylä, P.O. Dex 35, FI-40014 University of Jyväskylä, Finland

\*\*Department of Jyväskylä, P.O. Dex 35, FI-40014 University of Jyväskylä, Finland

\*\*Department of Jyväskylä, P.O. Dex 36, Nil in mich sense performed to determine the single-partment on space univ physical burning scenarios such as x-ray bursters, impeding the rate of flow of material further along the proton drip-line via the  $^{56}$ Ni $(p,\gamma)^{57}$ Cu reaction in the rp (rapid proton capture) process [6, 7]. <sup>56</sup>Ni is the longest-lived waiting point nucleus and historically was originally thought to represent the termination point of the rp-process [6]. A direct measurement of the  $^{56}$ Ni(p, $\gamma$ ) breakout reaction is not currently feasible with existing radioactive beam intensities. Therefore, to constrain the  $^{56}$ Ni $(p,\gamma)^{57}$ Cu reaction rate used in astrophysical models, an indirect approach

onance contributions of the two low-lying analog excited states in  ${}^{57}$ Cu [9, 10] for the  ${}^{56}$ Ni $(p,\gamma)$  ${}^{57}$ Cu reaction rate, assuming isospin symmetry. Subsequently, an attempt was made to measure the single-particle strengths of these states directly in <sup>57</sup>Cu using the <sup>56</sup>Ni(<sup>3</sup>He,d)<sup>57</sup>Cu proton transfer reaction; however, due to the limited resolution of  $\sim 700 \text{ keV}$  in excitation energy and low statistics, definite conclusions could not be drawn [11]. Two higher-lying  $5/2^-$  and  $7/2^-$  states in  $^{57}$ Cu are expected to dominate the  $^{56}$ Ni $(p,\gamma)^{57}$ Cu reaction rate for burning temperatures T > 1 GK (see, e.g., ref. [12]) but only limits were set for the experimental  $C^2S$  values in <sup>57</sup>Ni [9]. Calculations predict the combined resonant capture reaction rate on the four lowestlying excited states in <sup>57</sup>Cu is expected to dominate (by 3 orders

<sup>\*</sup>Corresponding author

Email address: daid.kahl@ed.ac.uk (D. Kahl)

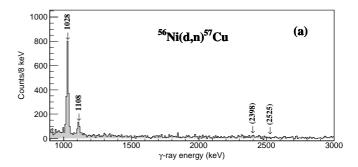
<sup>&</sup>lt;sup>1</sup>Present Address: Department of Physics and Applied Physics, University of Massachusetts Lowell, Lowell, MA 01854, USA.

of magnitude) over the direct-capture contribution in explosive astrophysical burning conditions [12, 7].

Here, we present a first study of the  $^{56}$ Ni $(d,n)^{57}$ Cu proton transfer reaction aimed at the first direct experimental determinations of the proton single-particle strengths of the key lowlying excited states in <sup>57</sup>Cu by angle-integrated cross-section measurements. The method exploits the high resolution and efficiency of the GRETINA (Gamma-Ray Energy Tracking Inbeam Nuclear Array) device [13] and an intense <sup>56</sup>Ni radioactive beam produced in flight by the National Superconducting Cyclotron Laboratory (NSCL). This new approach has been shown to work successfully in determining spectroscopic factors, including key astrophysical resonances [14, 15], and is described for the present application in detail below. In addition, we have performed a measurement of the  ${}^{56}$ Ni(d,p) ${}^{57}$ Ni transfer reaction to study analog states in the mirror nucleus <sup>57</sup>Ni, and explore evidence for isospin symmetry breaking effects. Furthermore, the  ${}^{56}\mathrm{Ni}(d,p)$  data were also used to measure for the first time the single-particle strength of a high-lying excited state in <sup>57</sup>Ni whose analog likely determines the explosive astrophysical burning rate above  $T \sim 1$  GK in the  $^{56}$ Ni $(p,\gamma)^{57}$ Cu reaction.

The  ${}^{56}\mathrm{Ni}(d,n){}^{57}\mathrm{Cu}$  and  ${}^{56}\mathrm{Ni}(d,p){}^{57}\mathrm{Ni}$  reaction studies were performed in inverse kinematics. A 33.6 MeV/u <sup>56</sup>Ni<sup>28+</sup> beam was produced by in-flight fragmentation of a 28-pnA 160-MeV/u primary beam of <sup>58</sup>Ni<sup>27+</sup> ions which impinged upon a 1316mg/cm<sup>2</sup> thick <sup>9</sup>Be production target. The A1900 fragment separator [16] selected the ions of interest based on their magnetic rigidity and used a 150-mg/cm<sup>2</sup> thick Al achromatic wedge to provide isotopic separation at its focal plane. The resulting <sup>56</sup>Ni<sup>28+</sup> beam had a purity of 47% (contaminated mainly by <sup>55</sup>Co with traces of <sup>52</sup>Mn and <sup>51</sup>Cr ions) and an average intensity of  $3 \times 10^5$  <sup>56</sup>Ni particles per second. The <sup>56</sup>Ni beam impinged on a 10.7(8)-mg/cm<sup>2</sup> thick deuterated polyethylene target, (CD<sub>2</sub>)<sub>n</sub>, which was surrounded by the GRETINA detectors [13] positioned in two rings at laboratory angles of 58° and 90° with respect to the beam direction. Beam-like residues were collected and analyzed with the S800 spectrograph [17] positioned at 0° scattering angle. The analysis line to the S800 was operated in achromatic mode to obtain a total acceptance of nearly 100% for <sup>57</sup>Cu<sup>29+</sup> and 50(10)% for <sup>57</sup>Ni<sup>28+</sup> run settings (the lower value for <sup>57</sup>Ni reflects the need to block out scattered <sup>56</sup>Ni<sup>28+</sup> ions from part of the focal plane). Using the S800, we measured the intensity of <sup>56</sup>Ni<sup>28+,27+,26+</sup> species after the CD<sub>2</sub> target relative to the number of incident <sup>56</sup>Ni<sup>28+</sup> beam ions, where we observed that 80% of the incident ions emerged in the fully-stripped charge state. Given the similar properties of energy, mass, and nuclear charge of the <sup>56</sup>Ni beam and heavy residues <sup>57</sup>Cu and <sup>57</sup>Ni, we estimated an 80(5)% and 40(11)% collection and detection efficiency for <sup>57</sup>Cu<sup>29+</sup> and <sup>57</sup>Ni<sup>28+</sup> ions, respectively. To account for reactions on carbon producing the residues of interest, measurements were also performed for approximately half the duration of the CD<sub>2</sub> runs with an 8.8(15) $mg/cm^2$  thick  $(CH_2)_n$  target.

The data acquisition system was triggered either by a residue- $\gamma$  coincidence or downscaled (by a factor of 5) residue singles events. The GRETINA absolute singles efficiency was cali-



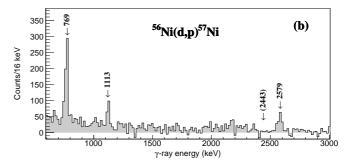


Figure 1: Doppler-reconstructed  $\gamma$ -ray spectra gated in coincidence with (a)  $^{57}$ Cu and (b)  $^{57}$ Ni recoils ( $v/c \approx 0.25$ ). The spectra were produced using the CD<sub>2</sub> data minus the (scaled) CH<sub>2</sub> data. The location of known states are indicated.

brated with <sup>56</sup>Co and <sup>152</sup>Eu sources as described in ref. [18]. An efficiency of 5.5% for  $E_{\gamma} = 1332 \text{ keV}$  was achieved for the nine-module setup employed here. The in-beam GRETINA efficiency was boosted by a factor 1.06(5) compared to a stationary source. Doppler-adjusted  $\gamma$ -ray energy spectra gated on <sup>57</sup>Cu and <sup>57</sup>Ni ions are shown in Figs. 1a) and b), respectively. Events induced by reactions on carbon atoms have already been subtracted, following the procedure in refs. [14, 15]. In the <sup>57</sup>Cu spectrum, two strong peaks are observed at energies of 1028(1) and 1109(2) keV, which are assigned to the  $\gamma$  decays to the ground state of the first and second excited states at 1028(4) and 1106(4) keV observed by Zhou et al. in a study of the  ${}^{1}\text{H}({}^{58}\text{Ni}, {}^{57}\text{Cu})2n$  reaction [10]. There is no evidence for the  $\gamma$  decay at 2398(10) keV reported in the same study, or for previously unobserved  $\gamma$  decays from the excited state at 2525(17) keV [19, 20]. In Fig. 1b, three peaks are observed at energies of 768(1), 1122(5), and 2579(4) keV. The first two are assigned to the known decays of the  $5/2^-$  and  $1/2^-$  levels at 769 and 1113 keV in <sup>57</sup>Ni [8, 9], respectively. The third peak is assigned to the known decay of the 7/2 state at 2578 keV [8]. Angle-integrated cross sections for the four lowest excited states in  $^{57}$ Cu and  $^{57}$ Ni are shown in Table 1 assuming 100%  $\gamma$ branches to the ground states (consistent with nuclear compilation data for  $^{57}\mathrm{Ni}$  [8]), and insignificant  $\gamma\text{-decay}$  feeding from higher-lying excited states (there are no other  $\gamma$ -ray lines observed). The overall errors for the cross sections in Table 1 were obtained from a combination of statistical uncertainties for individual transitions, and an uncertainty of 20% (28%) for <sup>57</sup>Cu (<sup>57</sup>Ni) estimated by combining contributions to the uncertainty

Table 1: Angle-integrated experimental  $(\sigma_{\text{exp}})$  and theoretical  $(\sigma_{\text{th}})$  reaction cross sections and derived spectroscopic factors  $(C^2S_{(d,n)}, C^2S_{(d,p)})$ . Comparisons are made with shell-model (SM) calculations.

<sup>56</sup>Ni(*d*, *n*)<sup>57</sup>Cu

| (-, -, -)                   |           |        |                         |                              |                      |                      |  |  |  |
|-----------------------------|-----------|--------|-------------------------|------------------------------|----------------------|----------------------|--|--|--|
| $E_{\rm ex}$                | $J^{\pi}$ | $\ell$ | $\sigma_{\rm exp}$ (mb) | $\sigma_{\rm th}~({\rm mb})$ | $C^2S_{(d,n)}$       | $C^2S_{\rm SM}$      |  |  |  |
| 1.028                       | 5/2-      | 3      | 2.00(40)                | 2.62                         | 0.76(28)             | 0.75                 |  |  |  |
| 1.109                       | $1/2^{-}$ | 1      | 0.28(6)                 | 0.45                         | 0.62(22)             | 0.71                 |  |  |  |
| 2.398                       | 5/2-      | 3      | < 0.2                   | 2.61                         | $< 8 \times 10^{-2}$ | $1.8 \times 10^{-3}$ |  |  |  |
| 2.525                       | 7/2-      | 3      | < 0.2                   | 14.5                         | _                    | $3.9 \times 10^{-2}$ |  |  |  |
| $^{56}$ Ni $(d, p)^{57}$ Ni |           |        |                         |                              |                      |                      |  |  |  |
| $E_{\mathrm{ex}}$           | $J^{\pi}$ | $\ell$ | $\sigma_{\rm exp}$ (mb) | $\sigma_{\rm th}~({\rm mb})$ | $C^2S_{(d,p)}$       | $C^2S_{\rm SM}$      |  |  |  |
| 0.768                       | 5/2-      | 3      | 2.10(60)                | 2.77                         | 0.77(31)             | 0.74                 |  |  |  |
| 1.122                       | $1/2^{-}$ | 1      | 0.50(15)                | 0.68                         | 0.73(31)             | 0.69                 |  |  |  |

from target thicknesses, Doppler-corrected  $\gamma$ -ray detection efficiency, residual charge-state distributions, and the momentum acceptance, in quadrature.

2.61

14.9

< 0.1 $8(3) \times 10^{-2}$ 

2.443

2.579

5/2

 $7/2^{-}$ 

3

< 0.4

1.24(36)

 $3 \times 10^{-4}$ 

 $4.1\times10^{-2}$ 

The theoretical angle-integrated single-particle ( $C^2S = 1$ ) cross sections for the  $^{56}$ Ni $(d,n)^{57}$ Cu and  $^{56}$ Ni $(d,p)^{57}$ Cu reactions shown in Table 1 were calculated using the finite-range adiabatic approximation [21], which incorporates deuteron breakup. A laboratory beam energy of 32 MeV/u was used corresponding to the approximate center-of-target energy. Nucleon-target interactions used the CH89 [22] optical potential and the nucleonnucleon interaction from ref. [23]. The  $n(p) + {}^{56}\text{Ni}$  final states were described by a real Woods-Saxon potential with central and spin-orbit terms. The radius and diffuseness of these potentials were set to 1.23 fm and 0.67 fm, respectively. The spin-orbit term was given the standard depth of  $V_{so} = 6$  MeV. For the (d,p) calculations, the central potential depth was adjusted to reproduce the final bound-state binding energies. For the (d,n) calculations, the final states are resonances. Here, we applied a bound-state approximation in which we adjusted the depth of the central potential to produce a final state bound by just E = 0.001 MeV, as was done in [14]. For low-lying resonances, this approximation introduces less than 1% error, but for the two higher-lying resonances, this approximation can introduce an error of ~ 6%. Repeating the calculation with the Becchetti-Greenlees potential [24] changed the total cross section by about 15%, dominating the error introduced by the bound-state approximation. Based on this and other studies [25], we estimate an error of up to 30% in the total cross section calculations. The effective adiabatic potentials for (d,p)and (d,n) were computed with TwoFNR [26] and the transfer calculations were performed with the reaction code, FRESCO [27]. Shell-model wavefunctions for <sup>56,57</sup>Ni and <sup>57</sup>Cu were obtained in the full pf model space with the GPFX1A Hamiltonian [28] for the isospin-conserving strong interaction plus the Coulomb and charge-dependent Hamiltonians from ref. [29]. The spectroscopic factors (shown in Table 1) were derived from the overlap of these wavefunctions.

Experimental spectroscopic factors for the two lowest-lying excited states in  $^{57}$ Cu are reported here for the first time. The values agree very well with shell-model calculations and are consistent with strong single particle states. A level hierarchy with the  $5/2^-$  level below the  $1/2^-$  is confirmed by the relative

Table 2: Resonance parameters used in the  $^{56}$ Ni $(p, \gamma)^{57}$ Cu reaction rate calcu-

| lation. See the text for details. |                   |           |                       |                        |                       |  |  |  |
|-----------------------------------|-------------------|-----------|-----------------------|------------------------|-----------------------|--|--|--|
| $E_{\rm ex}~({\rm keV})$          | $E_{\rm r}$ (keV) | $J^{\pi}$ | $\Gamma_p$ (eV)       | $\Gamma_{\gamma}$ (eV) | ωγ (eV)               |  |  |  |
| 1028(1)                           | 338               | 5/2-      | $5.7 \times 10^{-12}$ | $1.9 \times 10^{-4}$   | $1.7 \times 10^{-11}$ |  |  |  |
| 1108(2)                           | 418               | $1/2^{-}$ | $1.9 \times 10^{-7}$  | $8.6 \times 10^{-3}$   | $1.9 \times 10^{-7}$  |  |  |  |
| 2398(10)                          | 1708              | 5/2-      | $5.5 \times 10^{-3}$  | $9.0 \times 10^{-3}$   | $1.0 \times 10^{-2}$  |  |  |  |
| 2525(17)                          | 1835              | $7/2^{-}$ | $5.3 \times 10^{-1}$  | $6.8 \times 10^{-3}$   | $2.7 \times 10^{-2}$  |  |  |  |

difference in cross sections for these states, which are consistent with our reaction theory calculations. Previously this hierarchy had been assumed largely on the basis of mirror energy level shift arguments [10, 12]. This relative difference in cross section is also reflected for the analog states in <sup>57</sup>Ni. The spectroscopic factors for these states in <sup>57</sup>Ni are found to be very similar to the analog states in <sup>57</sup>Cu, and show no evidence of significant isospin symmetry breaking. The <sup>57</sup>Ni C<sup>2</sup>S values are lower, and more precise, than those first reported by Rehm et al. [9], but agree well within errors. A clear difference between the spectra in Fig. 1 is the strong presence of the decay of the 7/2<sup>-</sup> state in <sup>57</sup>Ni which is not present for <sup>57</sup>Cu. From this we can infer that proton decay represents the dominant branch of the  $7/2^-$  state in  $^{57}$ Cu (we therefore do not present a  $C^2S$ value for this state in <sup>57</sup>Cu in Table 1). The  $C^2S(\ell = 3)$  value for the 7/2<sup>-</sup> state in <sup>57</sup>Ni represents a first measurement (rather than an upper limit) and is an interesting test of the shell-model calculations. It is found to be much weaker in single particle strength than the lower-lying states and is broadly consistent with the shell-model prediction. The shell-model calculations suggest the neighboring  $5/2^-$  state has a smaller single-particle strength consistent with its non-observation here in both the  $^{57}$ Ni and  $^{57}$ Cu data. Interestingly, the  $\gamma$  decay of this state was clearly observed in the <sup>1</sup>H(<sup>58</sup>Ni, <sup>57</sup>Cu)2n reaction [10], which suggests the  $\gamma$  branch for this state in <sup>57</sup>Cu is at least comparable to the proton branch, otherwise it would not have been seen in that study.

Table 2 shows resonance parameters for the four lowestlying excited states in  $^{57}$ Cu used to calculate the  $^{56}$ Ni $(p,\gamma)^{57}$ Cu astrophysical reaction rate. Shell-model calculations of the  $\gamma$ decay widths used the M1 and E2 effective operators from ref. [30]. The uncertainty in the  $\gamma$ -decay widths is about a factor of two [30]. Proton-decay widths were calculated from  $\Gamma = C^2S$ .  $P \cdot 2W$ , where P are the penetration factors obtained from the Coulomb wavefunction, and W is the Wigner single-particle width. The  $\ell$ -dependent radius for the evaluation of P was chosen to reproduce the single-particle width obtained for proton scattering from a Woods-Saxon potential. The Woods-Saxon parameters were consistent with the geometry used in the cross section calculations and were chosen to reproduce the proton separation energy of <sup>56</sup>Ni to <sup>55</sup>Co and the rms charge radius of <sup>58</sup>Ni. The potential depth for the scattered proton was adjusted to give a resonance Q-value of 1 MeV. The uncertainty in these calculations of the single-particle proton-decay widths is  $\sim 20\%$ . A proton separation energy of 690.3(4) keV [31] was used for <sup>57</sup>Cu to calculate the resonance energies, which incorporate the new more precise excitation energy values reported here for the two lowest-lying excited states. The proton widths

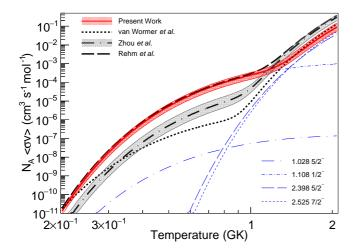


Figure 2:  $^{56}$ Ni $(p,\gamma)$  astrophysical reaction rate and uncertainty bounds calculated using the resonance parameters listed in Table 2 (shown in orange). The total rates from refs. [7, 10, 9] are shown for comparison; additionally, as the uncertainty bounds were presented in ref. [10], these are also depicted. See text for details

for these states were calculated for the first time using the experimentally constrained  $C^2S$  values obtained for  $^{57}Cu$  in the present work. For the  $7/2^-$  state we derive the proton width value using the  $C^2S(\ell=3)$  value reported here for the first time for the analog state in <sup>57</sup>Ni. For the proton width of the 2398keV  $5/2^-$  level, we take the  $C^2S$  value from the shell-model calculation which is compatible with the experimental observational limit in the present <sup>57</sup>Ni data (see Table 1).

The present  $^{56}$ Ni $(p,\gamma)^{57}$ Cu reaction rate and uncertainty bounds **Acknowledgments** incorporating our new experimental results and shell-model calculations is shown in Fig. 2. Our rate for T < 1 GK is dominated by the  $\ell = 1$  capture resonance at 417.7(1.8) keV for which we derive a resonance strength,  $\omega \gamma = 1.9(8) \times 10^{-7}$  eV. For the region with T > 1 GK, both the  $\ell = 3$  captures on the higher-lying  $5/2^-$  and  $7/2^-$  states are found to contribute to, and collectively dominate, the reaction rate. The  $5/2^-$  state is the only lower-lying resonance for which we have only an experimental upper limit on the spectroscopic factor. If this value is significantly lower than the shell-model calculation this would reduce its strength/significance relative to the  $7/2^-$  state. A much higher value for  $C^2S$ , and therefore the proton partial width, is deemed unlikely as  $\gamma$  decay has been observed from this 5/2<sup>-</sup> state in <sup>57</sup>Cu [10]. Figure 2 also shows some previous reaction rate calculations for comparison [7, 10, 9]. At lower temperatures, the van Wormer theoretical calculation is orders of magnitude lower and reflects the then unknown resonance energies in <sup>57</sup>Cu. The later rate of Zhou et al. used known experimental energies but the proton and  $\gamma$  widths were entirely estimated from theory; the large reaction rate difference, particularly for T < 1 GK, is caused by the relatively low proton partial width derived for the  $1/2^-$  resonance in that estimate [10]. The rate of Rehm et al. [9] incorporates the results for the spectroscopic factors for the two lowest-lying excited states in <sup>57</sup>Ni. This central rate agrees well at low temperatures, as the same proton width and resonance strength values are obtained

for the 1/2 state. One should note that the spectroscopic factor used for the calculation in ref. [9] was based on the analog state in  $^{57}$ Ni, and had a higher  $C^2S$  value (and uncertainty) than that measured directly in the present study on <sup>57</sup>Cu. For the two higher-lying resonance contributions refs. [9] and [10] adopted the same partial width values so their total rates for T > 1 GK are nearly the same. Our result is significantly lower in this region, reflecting the lower partial widths obtained (particularly for the  $5/2^-$  level) in the present shell-model calculations.

In summary, we report angle-integrated cross-section measurements for the  $^{56}$ Ni(d,n)<sup>57</sup>Cu and  $^{56}$ Ni(d,p)<sup>57</sup>Ni transfer reactions. Comparisons with reaction theory calculations allow definitive assignments of the first two excited states in <sup>57</sup>Cu to their analogs in the mirror partner, <sup>57</sup>Ni. First measurements of the spectroscopic factors for these two states in <sup>57</sup>Cu show they have a strong single-particle character with values agreeing well with the new shell-model calculations obtained using a full pfmodel space with the GPFX1A interaction plus Coulomb and charge-dependent Hamiltonians. From a comparison with their analog states in <sup>57</sup>Ni we find no evidence for significant isospin symmetry breaking effects. The spectroscopic factor of a highlying 7/2 state is determined for the first time in <sup>57</sup>Ni and is found to have a much weaker single particle character in reasonable agreement with the new shell-model calculations. We use these new results to re-evaluate and significantly constrain the  $^{56}$ Ni $(p,\gamma)^{57}$ Cu astrophysical reaction rate required for modeling of explosive burning in x-ray bursts where the astrophysical rp-process is thought to occur.

This work was supported by the U.S. National Science Foundation (NSF) under Cooperative Agreement No. PHY-1102511 (NSCL) and No. PHY-1430152 (JINA-CEE). GRETINA was funded by the DOE, Office of Science. Operation of the array at NSCL was supported by the DOE under Grants No. de-sc0014537 (NSCL) and No. DE-AC02-05CH11231 (LBNL). BAB kindly acknowledges funding from an NSF Grant No. PHY-1811855. The Edinburgh group is appreciative of funding from the UK STFC under Grant No. ST/L005824/1.

## References

- [1] C. B. Hinke, M. Böhmer, P. Boutachkov, T. Faestermann, H. Geissel, J. Gerl, R. Gernhäuser, M. Górska, A. Gottardo, H. Grawe, J. L. Grębosz, R. Krücken, N. Kurz, Z. Liu, L. Maier, F. Nowacki, S. Pietri, Z. Podolyák, K. Sieja, K. Steiger, K. Straub, H. Weick, H.-J. Wollersheim, P. J. Woods, N. Al-Dahan, N. Alkhomashi, A. Ataç, A. Blazhev, N. F. Braun, I. T. Čeliković, T. Davinson, I. Dillmann, C. Domingo-Pardo, P. C. Doornenbal, G. de France, G. F. Farrelly, F. Farinon, N. Goel, T. C. Habermann, R. Hoischen, R. Janik, M. Karny, A. Kaşkaş, I. M. Kojouharov, T. Kröll, Y. Litvinov, S. Myalski, F. Nebel, S. Nishimura, C. Nociforo, J. Nyberg, A. R. Parikh, A. Procházka, P. H. Regan, C. Rigollet, H. Schaffner, C. Scheidenberger, S. Schwertel, P.-A. Söderström, S. J. Steer, A. Stolz, and P. Strmeň, Nature 486, 341 (2012).
- [2] K. Auranen, D. Seweryniak, M. Albers, A. D. Ayangeakaa, S. Bottoni, M. P. Carpenter, C. J. Chiara, P. Copp, H. M. David, D. T. Doherty, J. Harker, C. R. Hoffman, R. V. F. Janssens, T. L. Khoo, S. A. Kuvin, T. Lauritsen, G. Lotay, A. M. Rogers, J. Sethi, C. Scholey, R. Talwar, W. B. Walters, P. J. Woods, and S. Zhu, Phys. Rev. Lett. 121, 182501 (2018).

- [3] T. Otsuka, M. Honma, and T. Mizusaki, Phys. Rev. Lett. 81, 1588 (1998).
- [4] K. L. Yurkewicz, D. Bazin, B. A. Brown, C. M. Campbell, J. A. Church, D. C. Dinca, A. Gade, T. Glasmacher, M. Honma, T. Mizusaki, W. F. Mueller, H. Olliver, T. Otsuka, L. A. Riley, and J. R. Terry, Phys. Rev. C 70, 054319 (2004).
- [5] T. E. Cocolios, A. N. Andreyev, B. Bastin, N. Bree, J. Büscher, J. Elseviers, J. Gentens, M. Huyse, Y. Kudryavtsev, D. Pauwels, T. Sonoda, P. van den Bergh, and P. van Duppen, Phys. Rev. Lett. 103, 102501 (2009).
- [6] R. K. Wallace and S. E. Woosley, Astrophys. J. Supp. 45, 389 (1981).
- [7] L. van Wormer, J. Görres, C. Iliadis, M. Wiescher, and F.-K. Thielemann, Astrophys. J. 432, 326 (1994).
- [8] M. R. Bhat, Nucl. Data Sheets 85, 415 (1998).
- [9] K. E. Rehm, F. Borasi, C. L. Jiang, D. Ackermann, I. Ahmad, B. A. Brown, F. Brumwell, C. N. Davids, P. Decrock, S. M. Fischer, J. Görres, J. Greene, G. Hackmann, B. Harss, D. Henderson, W. Henning, R. V. Janssens, G. McMichael, V. Nanal, D. Nisius, J. Nolen, R. C. Pardo, M. Paul, P. Reiter, J. P. Schiffer, D. Seweryniak, R. E. Segel, M. Wiescher, and A. H. Wuosmaa, Phys. Rev. Lett. 80, 676 (1998).
- [10] X. G. Zhou, H. Dejbakhsh, C. A. Gagliardi, J. Jiang, L. Trache, and R. E. Tribble, Phys. Rev. C 53, 982 (1996).
- [11] C. L. Jiang, K. E. Rehm, D. Ackermann, I. Ahmad, J. P. Greene, B. Harss, D. Henderson, W. F. Henning, R. V. F. Janssens, J. Nolen, R. C. Pardo, P. Reiter, J. P. Schiffer, D. Seweryniak, A. Sonzogni, J. Uusitalo, I. Wiedenhöver, A. H. Wuosmaa, F. Brumwell, G. McMichael, M. Paul, and R. E. Segel, Phys. Rev. C 80, 044613 (2009).
- [12] O. Forstner, H. Herndl, H. Oberhummer, H. Schatz, and B. A. Brown, Phys. Rev. C 64, 045801 (2001).
- [13] S. Paschalis, I. Y. Lee, A. O. Macchiavelli, C. M. Campbell, M. Cromaz, S. Gros, J. Pavan, J. Qian, R. M. Clark, H. L. Crawford, D. Doering, P. Fallon, C. Lionberger, T. Loew, M. Petri, T. Stezelberger, S. Zimmermann, D. C. Radford, K. Lagergren, D. Weisshaar, R. Winkler, T. Glasmacher, J. T. Anderson, and C. W. Beausang, Nucl. Instrum. Methods Phys. Res. A 709, 44 (2013).
- [14] A. Kankainen, P. J. Woods, F. Nunes, C. Langer, H. Schatz, V. Bader, T. Baugher, D. Bazin, B. A. Brown, J. Browne, D. T. Doherty, A. Estrade, A. Gade, A. Kontos, G. Lotay, Z. Meisel, F. Montes, S. Noji, G. Perdikakis, J. Pereira, F. Recchia, T. Redpath, R. Stroberg, M. Scott, D. Seweryniak, J. Stevens, D. Weisshaar, K. Wimmer, and R. Zegers, Eur. Phys. J. A 52, 6 (2016).
- [15] A. Kankainen, P. J. Woods, H. Schatz, T. Poxon-Pearson, D. T. Doherty, V. Bader, T. Baugher, D. Bazin, B. A. Brown, J. Browne, A. Estrade, A. Gade, J. José, A. Kontos, C. Langer, G. Lotay, Z. Meisel, F. Montes, S. Noji, F. Nunes, G. Perdikakis, J. Pereira, F. Recchia, T. Redpath, R. Stroberg, M. Scott, D. Seweryniak, J. Stevens, D. Weisshaar, K. Wimmer, and R. Zegers, Phys. Lett. B 769, 549 (2017).
- [16] D. J. Morrissey, B. M. Sherrill, M. Steiner, A. Stolz, and I. Wiedenhoever, Nucl. Instrum. Methods Phys. Res. B 204, 90 (2003).
- [17] D. Bazin, J. A. Caggiano, B. M. Sherrill, J. Yurkon, and A. Zeller, Nucl. Instrum. Methods Phys. Res. B 204, 629 (2003).
- [18] D. Weisshaar, D. Bazin, P. C. Bender, C. M. Campbell, F. Recchia, V. Bader, T. Baugher, J. Belarge, M. P. Carpenter, H. L. Crawford, M. Cromaz, B. Elman, P. Fallon, A. Forney, A. Gade, J. Harker, N. Kobayashi, C. Langer, T. Lauritsen, I. Y. Lee, A. Lemasson, B. Longfellow, E. Lunderberg, A. O. Macchiavelli, K. Miki, S. Momiyama, S. Noji, D. C. Radford, M. Scott, J. Sethi, S. R. Stroberg, C. Sullivan, R. Titus, A. Wiens, S. Williams, K. Wimmer, and S. Zhu, Nucl. Instrum. Methods Phys. Res. A 847, 187 (2017).
- [19] E. Stiliaris, H. G. Bohlen, X. S. Chen, B. Gebauer, A. Miczaika, W. von Oertzen, W. Weller, and T. Wilpert, Z. Phys. A 326, 139 (1987).
- [20] A. Jokinen, A. Nieminen, J. Äystö, R. Borcea, E. Caurier, P. Dendooven, M. Gierlik, M. Górska, H. Grawe, M. Hellström, M. Karny, Z. Janas, R. Kirchner, M. La Commara, G. Martinez-Pinedo, P. Mayet, H. Penttilä, A. Plochocki, M. Rejmund, E. Roeckl, M. Sawicka, C. Schlegel, K. Schmidt, and R. Schwengner, Eur. Phys. J. Direct 4, 1 (2002).
- [21] R. C. Johnson and P. C. Tandy, Nucl. Phys. A 235, 56 (1974).
- [22] R. L. Varner, W. J. Thompson, T. L. McAbee, E. J. Ludwig, and T. B. Clegg, Phys. Rep. 201, 57 (1991).
- [23] R. V. Reid, Jr., Ann. Phys. **50**, 411 (1968).
- [24] F. D. Becchetti and G. W. Greenlees, Physical Review 182, 1190 (1969).
- [25] F. M. Nunes, A. Deltuva, and J. Hong, Phys. Rev. C 83, 034610 (2011).

- [26] M. Tostevin, M. Igarashi, and N. Kishida, "University of Surrey modified version of the code TWOFNR," Private Communication.
- [27] I. J. Thompson, Comput. Phys. Rep. 7, 167 (1988).
- [28] M. Honma, T. Otsuka, B. A. Brown, and T. Mizusaki, Eur. Phys. J. A Supp. 25, 499 (2005).
- [29] W. E. Ormand and B. A. Brown, Nucl. Phys. A 491, 1 (1989).
- [30] M. Honma, T. Otsuka, B. A. Brown, and T. Mizusaki, Phys. Rev. C 69, 034335 (2004).
- [31] M. Wang, G. Audi, F. G. Kondev, W. J. Huang, S. Naimi, and X. Xu, Chin. Phys. C 41, 030003 (2017).