University of Vermont ScholarWorks @ UVM

Larner College of Medicine Faculty Publications

Larner College of Medicine

2019

Automated Identification of Unhealthy Drinking Using Routinely Collected Data: A Machine Learning Approach

Levi N. Bonnell University of Vermont, lbonnell@uvm.edu

Benjamin Littenberg University of Vermont, Benjamin.Littenberg@uvm.edu

Safwan R. Wshah University of Vermont, Safwan.Wshah@uvm.edu

Gail L. Rose University of Vermont, Gail.Rose@uvm.edu

Follow this and additional works at: https://scholarworks.uvm.edu/comfac Part of the <u>Epidemiology Commons</u>, <u>Health Services Research Commons</u>, and the <u>Substance</u> <u>Abuse and Addiction Commons</u>

Recommended Citation

Bonnell, Levi N.; Littenberg, Benjamin; Wshah, Safwan R.; and Rose, Gail L., "Automated Identification of Unhealthy Drinking Using Routinely Collected Data: A Machine Learning Approach" (2019). *Larner College of Medicine Faculty Publications*. 9. https://scholarworks.uvm.edu/comfac/9

This Poster is brought to you for free and open access by the Larner College of Medicine at ScholarWorks @ UVM. It has been accepted for inclusion in Larner College of Medicine Faculty Publications by an authorized administrator of ScholarWorks @ UVM. For more information, please contact donna.omalley@uvm.edu.



Automated Identification of Unhealthy Drinking Using Routinely Collected Data: A Machine Learning Approach

INTRODUCTION

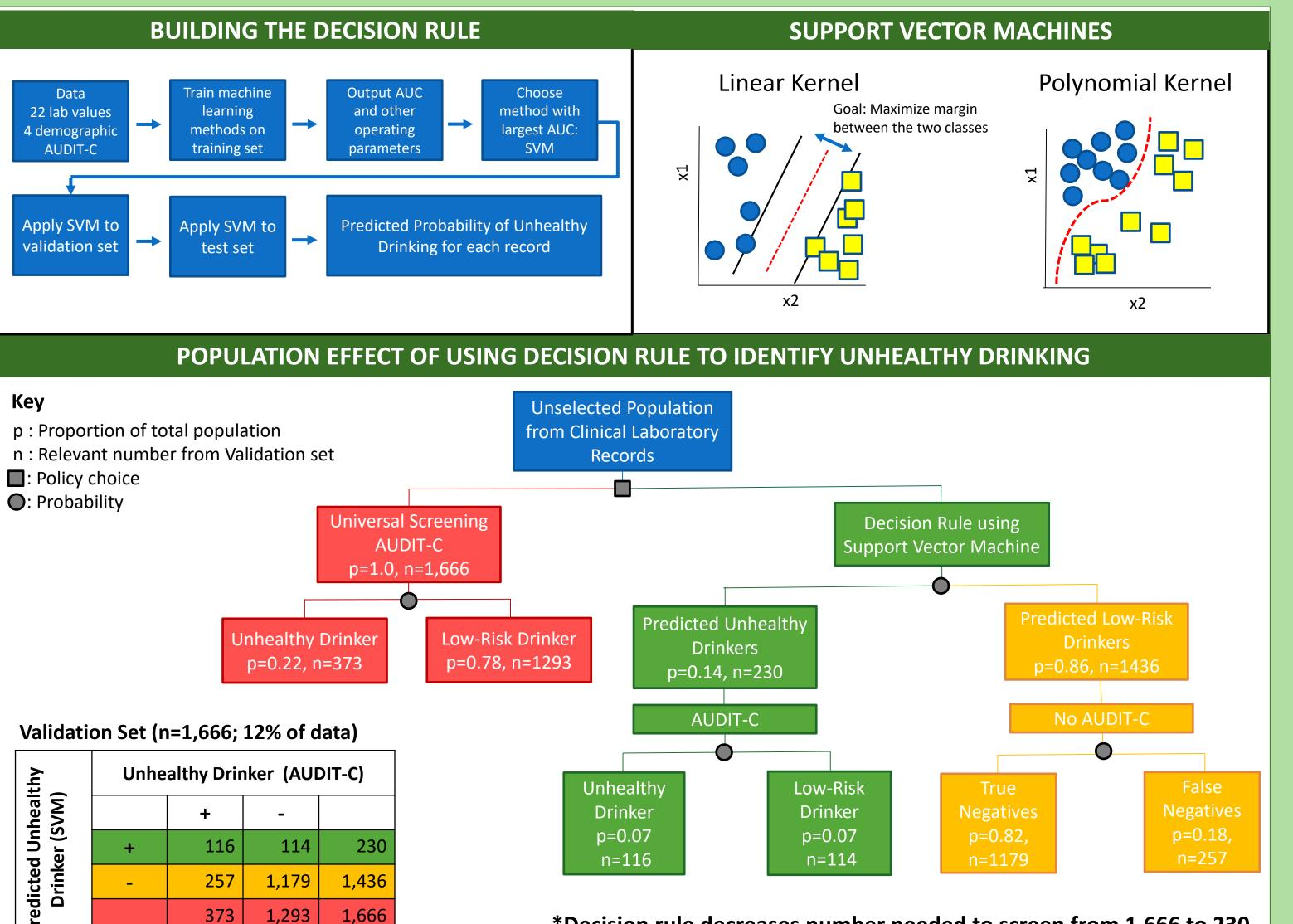
- Unhealthy drinking is highly prevalent and can lead to serious health and social consequences.
- Identifying unhealthy drinkers can be time-consuming for primary care providers.
- Unhealthy drinking is under-identified and under-treated.
- An automated tool for identification would allow attention to be focused on patients most likely to need care and therefore increase efficiency and effectiveness.

STUDY OBJECTIVE

To build a clinical prediction tool for unhealthy drinking based solely on routinely collected demographic and laboratory data.

METHODS

- Demographic and laboratory data on 13,833 adults seen at the University of Vermont Medical Center, 2011-2017.
- Predictors
 - Demographic information
 - Smoking status, gender, age, race/ethnicity
 - 22 Lab values from routine clinical chemistry and hemograms.
- Reference test
 - Unhealthy drinking measured by AUDIT-C
- Definitions
 - > 3 drinks per day or > 7 drinks per week for women
 - > 4 drinks per day or > 14 drinks per week for men
- 22 lab values, 4 demographic variables.
- Training set (68%), validation set (12%), test set (20%).
- Logistic regression, support vector machines (SVM), knearest neighbor, and random forests were used to build clinical prediction models.
- Model with largest area under the curve (AUC) was selected.
- Support vector machine with polynomials of degree 3 produced the largest AUC.
- An operating point with greater specificity was prioritized.



Unhealth	ny
p=0.22	, r

thy	Unhealthy Drinker (AUI		
heal (VM)		+	-
Predicted Unhealthy Drinker (SVM)	+	116	114
	-	257	1,179
		373	1,293

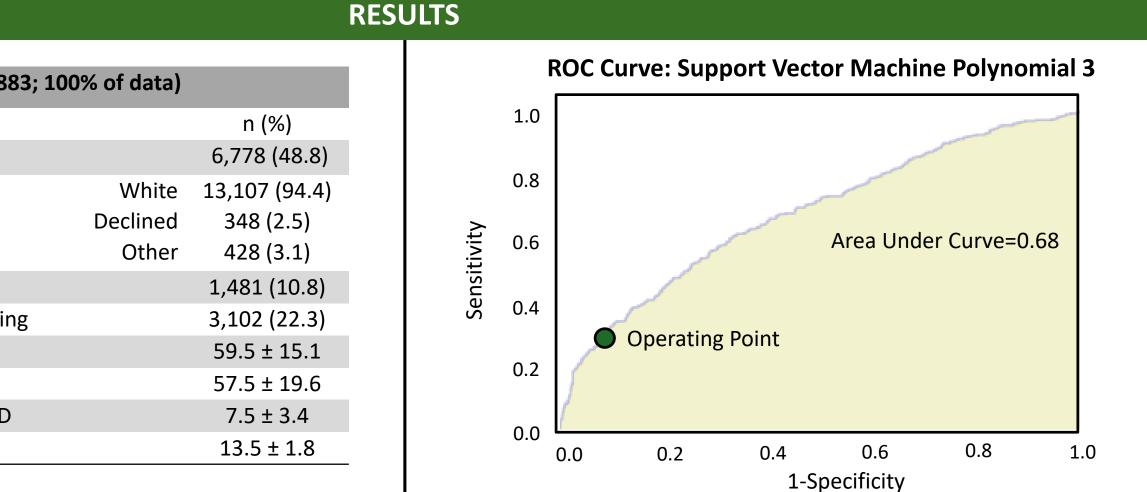
Cohort Characteristics (n=13,883; 100% of data)


Sex (female) Race/Ethnicity

Smoking Status (yes) Prevalence of Unhealthy Drinking *Mean Age ± SD *Mean HDL Cholesterol ± SD *Mean White Blood Count ± SD *Mean Hemoglobin ± SD *Influential predictors

Levi N. Bonnell MPH, Benjamin Littenberg MD, Safwan R. Wshah PhD, Gail L. Rose PhD, University of Vermont

*Decision rule decreases number needed to screen from 1,666 to 230





RESULTS

- We chose an optimum operating point that produces:
 - sensitivity 31.1%
 - specificity 91.2%
 - positive predictive value 50.4%
 - negative predictive value 82.1%
 - Change in prevalence of unhealthy drinking from 22% to 50%
 - Reduced the target population by 86%
- The most influential predictors were age, HDL cholesterol, white blood count, and hemoglobin.

DISCUSSION

- A clinical prediction model using machine learning methods can improve case identification.
- These results have the potential to shift the case identification paradigm from passive/universal screening to a data-driven approach.

CONCLUSION

The virtue of the clinical prediction rule is not that it is perfectly accurate but that it is fast, inexpensive, unobtrusive, and identifies subjects with a higher prevalence of unhealthy drinking than the normal population.

LIMITATIONS

- Primary care providers were not practicing universal screening.
 - Prevalence of unhealthy drinking 60% among those with AUDIT-C
- Sample may not be generalizable
- Sensitivity and specificity of AUDIT-C

ACKNOWLEDGEMENTS & CONTACT

Thanks to the many patients whose data we used and to the NIH for funding. SRRT 1R41AA025297-01A1

Gail Rose, PhD <gail.rose@uvmhealth.org> Levi Bonnell, MPH <levi.bonnell@med.uvm.edu> Given S-459 University of Vermont

89 Beaumont Ave, Burlington, VT, 05404

