### Kennesaw State University DigitalCommons@Kennesaw State University

#### **Faculty Publications**

9-2003

# The Galactic Center Nonthermal Filaments: Recent Observations and Theory

Ted La Rosa *Kennesaw State University,* tlarosa1@kennesaw.edu

Michael E. Nord University of New Mexico - Main Campus

T. Joseph W. Lazio Naval Research Laboratory

Steven N. Shore Indiana University - South Bend

Namir E. Kassim Naval Research Laboratory

Follow this and additional works at: http://digitalcommons.kennesaw.edu/facpubs Part of the <u>Stars, Interstellar Medium and the Galaxy Commons</u>

#### **Recommended** Citation

Larosa TN, Nord ME, Lazio TJW, Shore SN, Kassim NE, 2003. The galactic center nonthermal filaments: Recent observations and theory. Astronomische Nachrichten Supplement 324:181-7.

This Article is brought to you for free and open access by DigitalCommons@Kennesaw State University. It has been accepted for inclusion in Faculty Publications by an authorized administrator of DigitalCommons@Kennesaw State University. For more information, please contact digitalcommons@kennesaw.edu.

## NEW NONTHERMAL FILAMENTS AT THE GALACTIC CENTER: ARE THEY TRACING A GLOBALLY ORDERED MAGNETIC FIELD?

T. N. LAROSA

Department of Biological & Physical Sciences, Kennesaw State University, 1000 Chastain Rd., Kennesaw, GA 30144

MICHAEL E. NORD

Department of Physics and Astronomy, University of New Mexico, Albuquerque & Remote Sensing Division, Naval Research Laboratory, Washington DC 20375-5351

T. JOSEPH W. LAZIO & NAMIR E. KASSIM

Remote Sensing Division, Naval Research Laboratory, Washington DC 20375-5351

Draft version February 2, 2008

#### ABSTRACT

New high-resolution, wide-field 90 cm VLA<sup>1</sup> observations of the Galactic Center region by Nord et al. have revealed twenty nonthermal filament (NTF) candidates. We report 6 cm polarization observations of six of these. All of the candidates have the expected NTF morphology, and two show extended polarization confirming their identification as NTFs. One of the new NTFs appears to be part of a system of NTFs located in the Sgr B region, 64 pc in projection north of Sgr A. These filaments cross the Galactic plane with an orientation similar to the filaments in the Galactic Center Radio Arc. They extend the scale over which the NTF phenomena is known to occur to almost 300 pc along the Galactic plane. Another NTF was found in the Galactic plane south of the Sgr C filament but with an orientation of 45° to the Galactic plane. This is only the second of 12 confirmed NTFs that is not oriented perpendicular to the Galactic plane. An additional candidate in the Sgr C region was resolved into multiple filamentary structures. Polarization was detected only at the brightness peak of one of the filaments. Several of these filaments run parallel to the Galactic plane and can be considered additional evidence for non-poloidal magnetic fields at the GC. Together the 90 and 6 cm observations indicate that the Galactic center magnetic field may be more complex than a simple globally ordered dipole field.

Subject headings: ISM:Galactic Center — radio continuum

#### 1. INTRODUCTION

Understanding the origin, evolution, topology and strength of the Galactic center (GC) magnetic field(s) is a necessary prerequisite for constructing a coherent picture of activity at the GC. The discovery of the Galactic Center Radio Arc (GCRA) (Yusef-Zadeh et al. 1984) demonstrated that magnetic structures with ordering on the scale of  $\sim 40$  pc exists in the GC. The GCRA may also be part of an even a larger scale structure known as the Omega lobe (Sofue 1985; Sofue & Handa 1984), which is a loop-like structure extending several hundred parsecs from the GCRA and may connect with the Sgr C filament at its other Ejection or expansion of magnetic fields footpoint. from an accretion disk (Heyvaerts, Norman, & Pudritz 1998; Uchida et al. 1985) or a shocked Galactic wind (Bland-Hawthorn & Cohen 2003; Chevalier 1992) are possibilities for the origin of these structures. In addition, the discovery of isolated nonthermal filaments throughout the inner few hundred parsecs (e.g.,

Electronic address: Joseph.Lazio@nrl.navy.mil

LaRosa et al. 2000; Morris 1994; Yusef-Zadeh & Bally 1989) with orientations largely perpendicular to the Galactic plane have been interpreted as evidence for a space-filling poloidal field in the ionized medium (Morris 1998; Morris & Serabyn 1996). A pervasive poloidal field could result from the inflow of a primordial halo field toward the high concentration of mass in the GC (Chandran 2001; Chandran, Cowley, & Morris 2000; Sofue & Fujimoto 1987) or from a nuclear star burst as stellar winds and supernovae inject stellar fields into the surrounding medium (Widrow 2002). Black hole accretion disks can also generate magnetic fields (e.g., Chakrabarti et al. 1994) that subsequently spread throughout the galaxy (Daly & Loeb 1990; Kronberg 2002; Widrow 2002, and references therein). Thus, both ejection of dynamo generated fields and inflow and concentration of primordial fields could be acting independently to create the observed structures. Although these theoretical ideas are viable and reasonable they have not been developed with sufficient rigor and detail to establish any definitive conclusions on the nature of magnetism at the GC.

Observationally the nonthermal filaments (NTFs) are unique to the GC and are defined and identified by (1) Extreme length to width ratios (tens of parsecs long and only a few tenths of a parsec wide); (2) Nonthermal spectral indices; and (3) High intrinsic polarization

 $Electronic \ address: \ ted@avatar.kennesaw.edu$ 

 $Electronic \ address: \ Michael. Nord@nrl.navy.mil$ 

Electronic address: Namir.Kassim@nrl.navy.mil

<sup>&</sup>lt;sup>1</sup>The National Radio Astronomy Observatory (NRAO) is a facility of the National Science Foundation operated under a cooperative agreement by Associated Universities, Inc.

(for recent reviews see Bicknell & Li 2001: LaRosa et al. 2003).Faraday rotation measurements indicate that the NTF magnetic fields are aligned longitudinally (e.g., Lang et al. 1999; Tsuboi et al. 1986; Yusef-Zadeh et al. 1997). Of the nine previously identified isolated NTFsthe most recent NTF discovery is described by Reich (2003)—eight of them, along with the bundled NTFs in the GCRA, are within  $20^{\circ}$  to the perpendicular to the Galactic plane. From the distribution and lengths of NTFs, it has been suggested that the magnetic field in the ionized medium is dominated by a poloidal field that extends many tens of parsecs from the Galactic plane (e.g., Morris 1998; Morris & Serabyn 1996). [The lone NTF parallel to the plane, assuming a GC distance of 8 Kpc (Reid 1993), is located southwest about 75 pc in projection from the Galactic plane and the farthest from Sgr A, approximately 225 pc in projection. It therefore could be in a region where the field lines are merging with the toroidal field in the disk (Lang et al. 1999).]

Several estimates for the strength of NTF magnetic fields can be made. Estimates based on radio continuum measurements and assuming equipartition field strengths are of the order of a few tenths of a milliGauss for several filaments (the Northern Thread, Lang et al. 1999; the Sgr C filament, LaRosa et al. 2000; the Snake filament, Gray et al. 1995). The absence of any bending or distortion of the NTFs against the strong ram pressure of the GC molecular clouds indicates a field strength of about 1 mG (Yusef-Zadeh & Morris 1987a,b; see Chandran 2001 for further discussion of this point). Such a field strength is considerably stronger than the general interstellar magnetic field, which is typically no more than a few tens of microGauss (e.g., Crutcher 1999). The implied internal magnetic pressures of the NTFs are so large that unless they are confined by a comparable pressure, their lateral dimensions would expand well beyond the observed few tenths of a parsec on timescales short compared to their synchrotron lifetime. Confinement is not an issue if there is a  $\sim 1 \text{ mG}$  field filling the entire region. In that case the NTFs are those flux tubes that happen to be illuminated with high energy electrons that are energized by some local interaction. The energy density of such a space-filling field is quite high, of the order of  $4 \times 10^{-8}$  ergs cm<sup>-3</sup> and the total magnetic energy is  $\sim 6 \times 10^{54} (R/75)^2 (L/300)$  ergs, where R and L are the radius and length (in pc) of the cylindrical region over which the NTF phenomenon is found.

However, alternatives to the pervasive field interpretation are also viable (e.g., Yusef-Zadeh 2003; Shore & LaRosa (1999)). In the cometary model of Shore & LaRosa (1999), the NTFs are magnetized wakes generated by the interaction of molecular clouds with a GC wind. Considerable evidence for a Galactic wind is derived from X-ray observations of hot expanding gas (Koyama et al. 1996). The existence of a GC wind and related outflows is discussed in the context of recent high resolution infrared observations by Bland-Hawthorn & Cohen (2003). In the cometary model the wind is assumed to advect a weak  $\sim 10 \ \mu G$ magnetic field that is amplified by a factor of roughly 100 as the field is stretched by the flow and wraps around the obstacle, a molecular cloud, forming an elongated magnetotail (for simulations, see Dahlburg et al. 2002; Gregori et al. 2000)). In this scenario the total required

magnetic energy is reduced by several orders of magnitude and presumably NTFs with every orientation could be observed since they are viewed in projection.

The above discussion indicates that additional observations are required to to establish a consensus interpretation of the NTF phenomenon and it's relationship to galactic center magnetism. This paper reports new total and polarized intensity observations of a number of NTF candidates that challenge the interpretation of a spacefilling globally ordered poloidal field. In §2 we describe the observations and analysis and in §3 we discuss the implications of our observations.

#### 2. Observations and results

Recently improved wide-field, high sensitivity, high resolution, VLA imaging of the GC at 90 cm (Nord et al. 2003a,b) has revealed twenty new NTF candidates, identified solely on the basis of their morphology. Figure 1 shows the inner  $0.8^{\circ} \times 1.0^{\circ}$  of the full 90 cm image produced by Nord et al. (2003b). It was constructed from a combination of VLA A- and B-configuration observations, with a resulting resolution of  $12'' \times 7''$ . Although it is not sensitive to large-scale, low surface brightness features, this image shows all previously known NTFs except for NTF 359.44+0.39 which was significantly resolved. The NTFs appear because their angular extent in one dimension is comparable to or smaller than the beam.

The previously known NTFs are mainly perpendicular to the Galactic plane. However, the orientations of the candidate NTFs are more diverse, with several nearly parallel to the plane. The candidates are also considerably shorter, with many less than 10 pc in length. The surface brightnesses of the candidates (15– 20 mJy beam<sup>-1</sup>) are roughly a factor of 4 or so less than the more prominent NTFs (Nord et al. 2003a,b). In retrospect a number of these candidates have been detected at higher frequencies. The candidate NTFs in the Sgr A region can be seen on the high resolution 20 cm image of Lang et al. (1999), who referred to shorter filamentary structures as "streaks." In addition several candidates near Sgr C were detected by Liszt & Spiker (1995) at 18 cm.

Although the morphologies of these NTF candidates are suggestive, spectra could not be constructed for all of them nor had any polarization observations been conducted. In order to confirm their status as NTFs, we conducted VLA observations of six (6) of these sources at 6 cm in 2002 October. The observations were conducted with the VLA in the CnB configuration, providing a resolution of  $4'' \times 3''$  (significantly higher than at 90 cm). Full polarization information was recorded.

The visibility data were calibrated and imaged using standard techniques within AIPS. Both total intensity (Stokes I) and linearly polarized intensity (Stokes Q and U) images were formed. The Galactic nonthermal background along the plane remains significant even at 6 cm and, despite integration times of several hours per source, it was not possible to achieve signal-to-noise ratios exceeding 5 in the total intensity images. The low signal-to-noise ratio also compromised our ability to detect polarization. In some cases, we were able to detect the total intensity emission from a source but no polarized emission. For the total linear polarized intensity  $(L \equiv \sqrt{Q^2 + U^2})$ , a Rice-Nakagami distribution is obtained, and the upper limits we quote are relative to the rms noise level in the Q and U images,  $\sigma_{Q,U}$ . Nonetheless, these various limitations did not preclude our identifying a number of these candidates as NTFs.

We concentrated on several candidates in the Sgr B and Sgr C regions, which we describe individually.

NTF 359.32–0.16 Figure 2 shows a portion of the 90 cm image in the region of Sgr C. NTF 359.32 - 0.16 is located due south of the Sgr C H II region. This source is also detected at 18 cm (Liszt & Spiker 1995), as Figure 3 shows. The surface brightness at 18 cm is not uniform. The peak brightness ( $\approx 7 \text{ mJy beam}^{-1}$ ) occurs at the southern terminus where the source is clearly wider, and the brightness decreases uniformly to 1 mJy  $beam^{-1}$  at the northern end. Intensity profiles perpendicular to the source's major axis show a clear double peak at the south end, suggesting there may be two filaments in this system. The length of this source, assuming a Galactic center distance of 8 Kpc is  $\sim$  8 pc. The 90 cm resolution is a factor of 3 poorer and does not show any structural details.

Figure 4 shows the 6 cm polarized image of NTF 359.32–0.16. Figure 5 shows the polarized intensity in grey scale overlain with contours of total intensity. The polarization is patchy, similar to what is observed for other NTFs. The peak fractional polarization is 65% and the average fractional polarization is  $\sim 50\%$ . This is consistent with the polarizations seen in other NTFs. The polarized image has a significantly better signal-to-noise ratio than the total intensity image, which is limited by the strong background emission from the Galactic plane. The object is also 8 pc long at 6 cm and  $\leq 0.5$  pc wide. Given the similar beam sizes at 6 and 18 cm, we convolved the 6 cm image to the resolution of the 18 cm image and formed a series of intensity profiles at constant declination. These profiles were used to determine the peak brightness as a function of length along the structure and estimate the spectral index. The different spatial frequency (u-v) coverage in the 6 and 18 cm observations complicate the determination of an absolute spectral index. However, this analysis should reveal relative changes of spectral index with position. As Figure 6 illustrates, to within the uncertainties, the spectral index is constant,  $\alpha_{6/18} \sim -1$  (S  $\propto \nu^{\alpha}$ ), along the length of the filament. This constancy with position is consistent with other well-studied NTFs (Lang et al. 1999; LaRosa et al. 2000). Spectral curvature appears to be another characteristic of the NTF phenomenon. Typical 20/90 cm and 6/20 cm spectral indices are between -0.4 and -0.6 but above 5 GHz the spectrum turns over Lang et al. (1999). Using the same method as described above we estimated the 18/90 cm spectral index near the location of the peak flux. We find  $\alpha_{18/90} \sim -0.1$ . Thus our 6/18 cm index is steeper than typical but our 18/90 cm index is flatter. As we mentioned determining an absolute spectral index is problematic but we can confidently conclude that this source is nonthermal. Based on morphology, percentage polarization, and the nonthermal spectral index we classify this source as an NTF.

- NTF 359.43+0.13 This candidate lies northwest of the Sgr C filament. At 90 cm it has a distinctive Xshape. Figure 7 shows that at 6 cm the X is resolved into a very bright, slightly elongated source; two, or perhaps three, longer filaments with significant curvature running roughly parallel to the Galactic plane; and another filament perpendicular to these. Polarization of  $\sim 10\%$  was detected near the location of the peak brightness. The signal-tonoise ratio along the filamentary structures is only 2–3. Unfortunately, at this low signal-to-noise ratio, we would not have detected polarized emission, even if these filaments were NTFs with high polarizations. Thus we can not state categorically that these sources are NTFs. However given their morphology it would be difficult to build a case for an alternative classification.
- NTF 359.40–0.07 This source is the brightest NTF candidate at 90 cm and lies 5 pc south in projection from the Sgr C filament. It was also detected at 18 cm (Liszt & Spiker 1995). We detect NTF 359.40-0.07 in total intensity at 6 cm. but we do not detect what appears to be a faint extension of this source in the 90 cm image (NTF 359.40-0.03). Using the 90 cm image to delineate the approximate extent of the source, we find the total linear polarization intensity distribution within this region to be noise-like with no linear polarized emission above  $4.5\sigma_{Q,U}$ , where  $\sigma_{Q,U} = 20 \ \mu \text{Jy beam}^{-1}$ . The lack of polarized emission (if the source is in fact polarized!) may be a consequence of the strong background emission. To obtain a rough estimate of the spectral index we convolved the 6 cm map to 18 cm map and made a few cross-cuts near the location of the peak emission. We find that the 6/18 cm spectral index is  $\alpha_{6/18} \sim -0.1$ . Employing a similar procedure for the 18 and 90 cm maps we estimate that the 18/90 cm spectral index is  $\sim 0.1$ . There is considerable error in convolving the higher resolution maps to a larger beam in a confused region such as this and we hestitate to draw any firm conclusions from these results. Further observations will be required to classify this source.
- NTF 0.37-0.07, NTF 0.39+0.05, and NTF 0.39-0.12 These three linear features are in the Sgr B region. Figure 8 shows the region at 90 cm (Nord et al. 2003a,b), Figure 9 shows the region at 6 cm total intensity, and Figure 10 shows 6 cm total and linear polarized intensity overlayed. Due to the low signal-to-noise ratio only NTF 0.39-0.12, was detected in polarization. The peak fractional polarization is 45% while the average fractional polarization is ~35%. It appears that NTF 0.39-0.12 and NTF 0.39+0.05 could be part of the same filament. Their clear linear morphology and similar orientation to the filaments in the GCRA strongly suggests they are NTFs.

They are located about 64 pc in projection from Sgr A and are the first filaments found north of the GCRA. Although they are parallel to the GCRA filaments, they are located farther south of the Galactic plane. Thus, these objects extend the length scale (and therefore volume) over which the NTF phenomenon is know to occur to almost 300 pc along the Galactic plane. If the NTFs are a consequence of a global magnetic field, the field must be organized on at least this size scale.

#### 3. DISCUSSION & CONCLUSIONS

The 6 cm observations show that all the observed NTF candidates are filamentary in nature, with a several of them showing polarization. Although only 3 of the 6 candidates exhibited the expected polarization, the low signal-to-noise would have precluded detecting polarized emission from the remainder, even if they were polarized at the level typical of NTFs. Generalizing these results, we conclude that many of the 90 cm NTF candidates probably are true NTFs. Consequently there may be a large population of shorter, low surface brightness NTFs.

Are these shorter, low surface brightness NTFs the same class of phenomenon as the longer, brighter NTFs that are already known? Nord et al. (2003a) shows that the typical surface brightness of the new filaments is approximately 20 mJy  $beam^{-1}$  at 90 cm; the surface brightness of the previously known filaments is 80 mJy beam<sup>-1</sup>. The flux density  $S_{\nu}$  as a function of frequency  $\nu$  from a synchrotron source of volume V is  $S_{\nu} \propto N_0 V B^{-\alpha+1} \nu^{\alpha}$  where  $N_0$  is a number density of synchrotron-emitting electrons and B is the magnetic field within the volume. The widths of the new filaments are comparable to those of the previously known, prominent NTFs, of order a few tenths of a parsec. Assuming that these are approximately cylindrical objects, then the volume element per unit length is the same for both the previously known and newly identified filaments. For a spectral index  $\alpha \approx -1$ , the luminosity of a synchrotron source scales with magnetic field as  $B^2$ . Therefore, in order to reproduce the observed range in surface brightnesses requires that the product  $N_0 B^2$  vary by only a factor of 4. Either a factor of 4 variation in the synchrotronemitting electron number density or a factor of 2 in the magnetic field strength is sufficient. Of course, if both  $N_0$ and B vary, even smaller variations in each are required in order to obtain the required variation in  $N_0B^2$ . We conclude that the same physical process could be responsible for the entire population with small local variations in magnetic field strength and/or energetic particle density accounting for any differences.

A larger number of NTFs offers additional insights into the structure of any large-scale magnetic field. NTF 359.32-0.16 is oriented at an angle of  $45^{\circ}$  to the Galactic plane and is only the second NTF that is not oriented more-or-less perpendicularly with respect to the Galactic plane. It is also the considerably closer to Sgr A (87 pc in projection) than the other parallel NTF, NTF 358.85+0.47 (the Pelican). There is considerable evidence that the magnetic field in the neutral medium along the Galactic plane in the Sgr A and Sgr B regions is parallel to the plane (e.g., Novak et al. 2003)<sup>1</sup> suggesting that there is a large-scale toroidal field in the neutral medium. Given its  $45^{\circ}$  orientation, it seems unlikely that this NTF is related to a toroidal field. Furthermore SCUBA images (Peirce-Price et al. 2000) of the Galactic center indicate that the thermal emission from the Sgr C environment is much less than in the Sgr A or Sgr B regions. Thus, the region near Sgr C, including NTF 359.32–0.16 may not be dominated by the neutral medium.

Figure 11 is schematic of the GC region based on the wide-field image of Nord et al (2003a,b). The confirmed NTFs (including those from this work) are shown in the heavy dark lines while the NTF candidates are denoted by the thin lines. Confirmation of additional candidates would definitively rule out a global dipole field model. However, the present data is already difficult to reconcile with global ordering. Figure 10 shows that there are several cases where two NTFs, which are close together in projection, have very different orientations. In order to preserve  $\nabla \cdot B = 0$  in a region of space, distinct field lines must be more or less parallel on scales smaller than any gradient scale. The northern end of NTF 359.32-0.16 is 15 pc in projection from the Sgr C filament and has an orientation  $\sim 45^{\circ}$  to it. The Sgr C filament is about 30 pc long and, although it has a nonuniform brightness, it exhibits a constant spectral index with length, suggesting that it is tracing a uniform magnetic field. For a dipole magnetic field  $B/\nabla B = r/3$ , where r is the radial distance from the dipole. For a dipolar field centered on Sgr A at the location of NTF 359.32-0.16 (87 pc in projection) the gradient scale length is almost 30 pc, consistent with the Sgr C NTF. However, if NTF 359.32-0.16 is at the same distance with a  $45^{\circ}$  difference in orientation, it could not be tracing the same global, divergence-free field. Another example is the northern thread NTF 0.08+0.15and the NTF candidate G359.90+0.19. These two are separated by only about 5 pc in projection and both are about 30 pc in projection from Sgr A, yet their orientations differ by  $25^{\circ}$ .

These differences in orientation cannot be explained as due to differences in their relative distances. While little is known about their relative separations, as noted earlier the NTF phenomenon occurs over a linear distance of roughly 300 pc along the Galactic plane  $(-1^{\circ} \leq \ell \leq 0^{\circ}.4)$ . It is reasonable to assume that the NTFs are also distributed over a comparable distance along the line of sight. If this is the case, large apparent changes in orientation could be obtained in a dipolar field by filaments well above the Galactic plane and located at different distances along the line of sight (e.g., the northern thread NTF 0.08+0.15 and the NTF candidate G359.90+0.19). Even so, if the GC magnetic field is poloidal and dominated by a dipolar component, all filaments crossing the Galactic plane should be nearly perpendicular to the Galactic plane, regardless of their distance along the line of sight. The different orientations of the Sgr C filament and NTF 359.32–0.16 demonstrate that the GC

submillimeter and far infrared observations of the neutral medium. The polarized infrared emission from dust grains embedded within the molecular clouds along the Galactic plane suggest that the magnetic field is parallel to Galactic plane and therefore toroidal (Novak et al. 2003). Estimates for the strength of this field also indicate a few mG (Chuss et al. 2003).

<sup>&</sup>lt;sup>1</sup> Additional results on the GC magnetic field are derived from

magnetic field cannot be dominated by a largely dipolar, poloidal component.

The new 90 cm survey coupled with the 6 cm observations described here indicate that the population of galactic center NTFs is significantly larger than previously thought. These new NTFs can not be interpreted as components of a globally ordered poloidal magnetic field and suggest a more complicated field structure. Further, high sensitivity observations, especially with new instrumentation such as the expanded VLA and LOFAR (see Kassim et al 2003; White, Kassim & Erickson 2003)

- Bicknell, G. & Li, J. 2001, PASA, 18, 431
- Bland-Hawthorn, J. & Cohen, M. 2003, ApJ, 582, 246
- Chakrabarti, S. K., Rosner, R., & Vainshtein, S. I. 1994, Nature, 368.434
- Chandran, B. D. G. 2001, ApJ, 562, 737
- Chandran, B. D. G., Cowley, S. C., & Morris, M. 2000, ApJ, 528, 723
- Chevalier, R. A. 1992, ApJ, 397, 39
- Chuss, D. T., Davidson, J. A., Dotson, J. L., Dowell, C. D., Hildebrand, R. H., Novak, G., & Vaillancourt, J. E. 2003, ApJ, 599, 1116
- Crutcher, R. M. 1999, ApJ, 520, 706
- Dahlburg, R. B., Einaudi, G., LaRosa, T. N., & Shore, S. N., 2002, ApJ, 568, 220
- Daly, R. A. & Loeb, A. 1990, ApJ, 364, 451
- Gregori, G., Miniati, M., Ryu, D., & Jones, T. W. 2000, ApJ, 543, 775
- Gray, A. D., Nicholls, J., Ekers, R.D. & Cram, L. E., 1995, ApJ, 448, 164
- Heyvaerts, J., Norman, C., & Pudritz, R. E. 1998, ApJ, 330, 718
- Kassim, N. E., Lazio, T. J. W., Nord, M., Hyman, S. D., Brogan, C. L., LaRosa, T. N. & Duric, N., Astron. Nachr. in press 2004
- Koyama, K., Maeda, Y., Sonobe, T. Takeshima, T. Tanaka, Y., & Yamauchi, S. 1996, PASJ, 48, 249
- Kronberg, P. P. 2002, Phys. Today, 55, 12, 40
- Lang, C. C., Morris, M., & Echevarria, L. 1999, ApJ, 526, 727
- Lang, C. C., Anantharamaiah, K. R., Kassim, N. E., Lazio, T. J. W., & Goss, W. M. 1999, ApJ, 521, L41
- LaRosa, T. N., Nord, M. E., Lazio, T. J. W., S. N. Shore & Kassim, N. E. 2004, Astron. Nachr., 324, in press LaRosa, T. N., Kassim, N. E., Lazio, T. J. W., & Hyman, S. D.
- 2000, AJ, 119, 207
- Liszt, H. S. & Spiker, R. 1995, ApJS, 98, 259
- Morris, M. 1998, in The Central Regions of the Galaxy and Galaxies, ed. Y. Sofue (Dordrecht:Kluwer) p. 331
- Morris, M. 1996, in IAU Symposium 169, Unsolved Problems of the Milky Way, eds. L. Blitz & P. Teuben (Dordrecht: Kluwer) p. 247

will be required to discover and characterize the entire population of Galactic center NTFs.

We thank Harvey Liszt for sharing his 18 cm Sgr C data and Steve Shore for many stimulating discussions concerning galactic center physics. We also thank the referee M. Sakano for a thoughtful reading of the manuscript which significantly improved the paper. Basic research in radio astronomy at the NRL is supported by the Office of Naval Research.

#### REFERENCES

- Morris, M. 1994, in The Nuclei of Normal Galaxies, eds. R. Genzel & D. Harris (Dordrecht: Kluwer) p. 185
- Morris, M. & Serabyn, E. 1996, ARA&A, 34, 645
- Nord, M. E., Brogan, C. L., Hyman, S. D., Lazio, T. J. W., Kassim, N. E., LaRosa, T. N., Anantharamaiah, K., & Duric, N. 2004, Astron. Nachr., 324, in press
- Nord, M. E., Lazio, T. J. W., Kassim, N. E., Hyman, S. D., LaRosa, T. N., & Duric, N. 2004, AJ, in preparation
- Novak, G., Chuss, D. T., Renbarger, T., Griffin, G. S., Newcomb, M. G., Peterson, J. B., Loewenstein, R. F., Pernic, D., & Dotson, J. L., 2003, ApJ, 583, L83
- Pierce-Price, D., et al, 2000, ApJ, 545, L121
- Reich, W. 2003, A&A, 401, 1023
- Reid, M.J. 1993, ARA&A, 31, 345
- Serabyn, E. & Morris, M. 1994, ApJ, 424, L91
- Shore, S. N. & LaRosa, T. N. 1999, ApJ, 521, 587
- Sofue, Y. 1985, PASJ, 37, 697
- Sofue, Y. & Handa, T., 1984, Nature, 310, 568
- Sofue, Y. & Fujimoto, M., 1987, Publ. Astron. Soc. Japan, 39, 843 Tsuboi, M., Inoue, M., Handa, T., Tabara, H., Kato, T., Sofue, Y.,
- & Kaifu, N. 1986, AJ, 92, 818 Uchida, Y., Sofue, Y. & Shibata, K. 1985, Nature, 317, 699
- White, S., Kassim, N. E. & Erickson, W. C. 2003, SPIE, 4853, 111
- Widrow, L. M. 2002, Rev. Mod. Phys., 74, 775
- Yusef-Zadeh, F. 2003, ApJ, 598, 325
- Yusef-Zadeh, F., Morris, M., & Chance, D. 1984, Nature, 310, 55 Yusef-Zadeh, F. & Balley J. 1989, in IAU Symposium 136, The
- Center of the Galaxy, ed. M. Morris, (Dordrecht: Kluwer) p. 243 Yusef-Zadeh, F. & Morris, M. 1987a, ApJ, 322, 721
- Yusef-Zadeh, F. & Morris, M. 1987b, AJ, 94, 1128
- Yusef-Zadeh, F., Wardle, M., & Parastaran, P. 1997, ApJ, 475, L119




FIG. 1.— The inner  $0.8^{\circ} \times 1.0^{\circ}$  of the Galactic center region at 90 cm (Nord et al. 2003a,b). The resolution is  $7'' \times 12''$ . This image was generated using a non–linear transfer function to simultaneously show the detail in the Sgr A region and the fainter NTFs

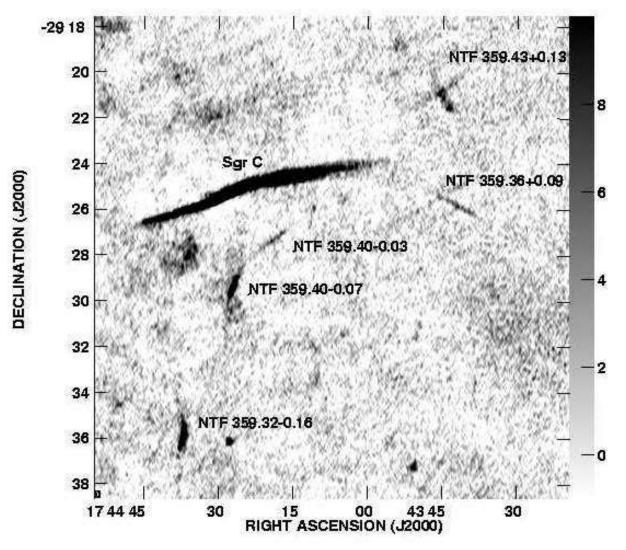


FIG. 2.— The Sgr C region at 90 cm. Candidate NTFs are labeled with Galactic coordinates. The grey scale is linear between -1 and 10 mJy beam<sup>-1</sup>.

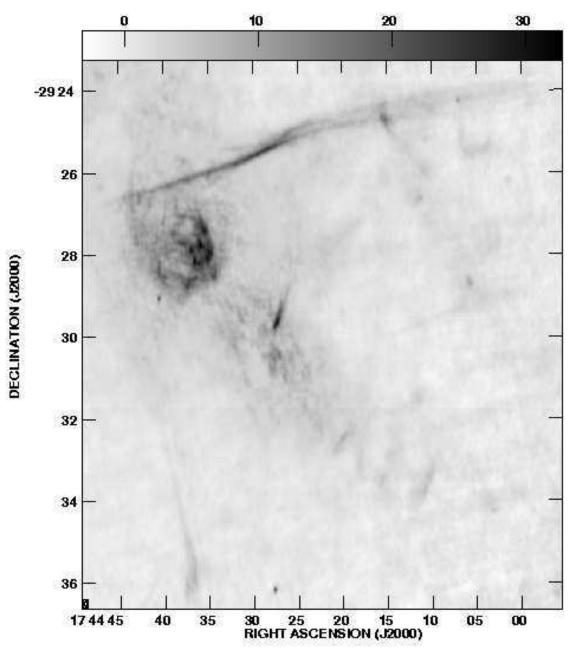


FIG. 3.— The Sgr C region at 18 cm from Liszt & Spiker (1995) showing G359.32–0.16 directly south of the H II region at 17 44 37 and -29 36. The resolution is  $7.5'' \times 4''$ .

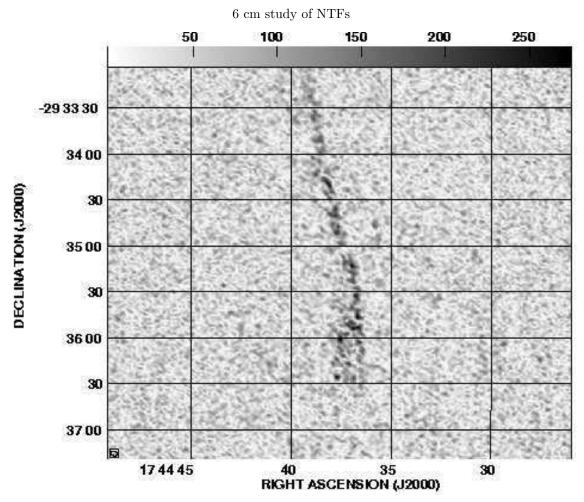


FIG. 4.— The polarized intensity image of NTF 359.32–0.16 at 6 cm. The resolution is  $3.75'' \times 3''$ , and the rms noise level is  $25 \ \mu$ Jy beam<sup>-1</sup>. The gray scale is linear between 0 and 274  $\mu$ Jy beam<sup>-1</sup>.

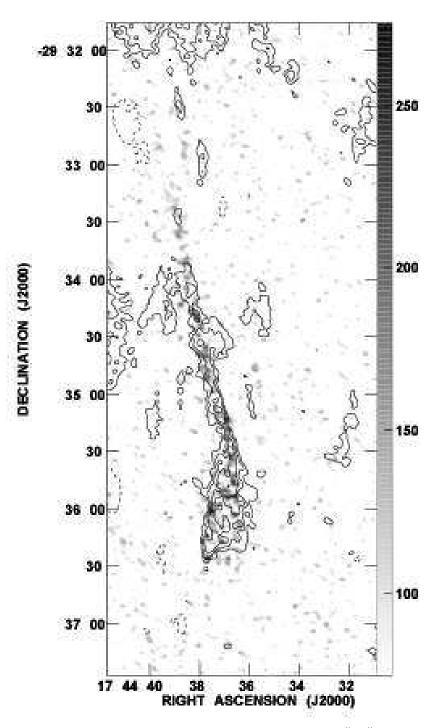


FIG. 5.— Total and polarized intensity images of NTF 359.32–0.16 at 6 cm. The beam is  $3.75'' \times 3''$ . The contours show the total intensity and are 0.2 mJy beam<sup>-1</sup> × -2, 1.25, 2, 3, 5, 7.07, and 10, with the rms noise level in the total intensity image being 0.2 mJy beam<sup>-1</sup>. The gray scale shows the polarized intensity and is linear between 75 and 275  $\mu$ Jy beam<sup>-1</sup>.

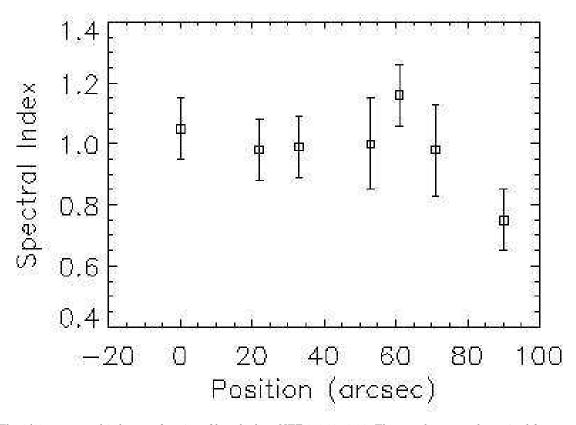


FIG. 6.— The 6/18 cm spectral index as a function of length along NTF 359.32–0.16. The error bars were determined from uncertainties in the baselines of the individual cross-cuts. The 0 position is located at 17 44 37.5, -29 36 01. The last position is located at 17 44 37.5, -29 34 31.




FIG. 7.— The total intensity image of NTF 359.43+0.13 at 6 cm. The resolution is  $3.9'' \times 2.8''$ , and the rms noise level is 66  $\mu$ Jy beam<sup>-1</sup>. The gray scale is linear between -228 and 600  $\mu$ Jy beam<sup>-1</sup>.




FIG. 8.— The Sgr B region at 90 cm. Candidate NTFs are labeled with Galactic coordinates. The grey scale is linear between -1 and 10 mJy beam<sup>-1</sup>.

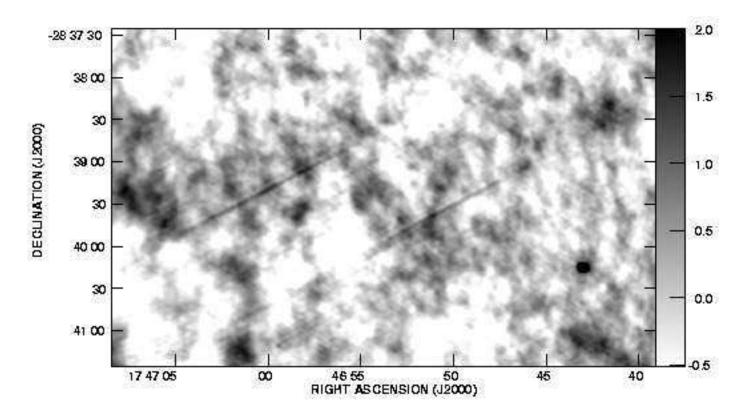


FIG. 9.— The newly discovered filaments in the Sgr B region at 6 cm. The straight filamentary nature of NTF 0.37–0.07 and NTF 0.39–0.12 is in this total intensity image. As shown in the next figure NTF 0.39–0.12 is highly polarized. NTF 0.39+0.05 is too faint to be seen at this wavelength. The gray scale is linear between -0.5 and 2 mJy beam<sup>-1</sup>. The beam is  $3.6'' \times 2.9''$ , and the rms noise level is 0.64 mJy beam<sup>-1</sup>.

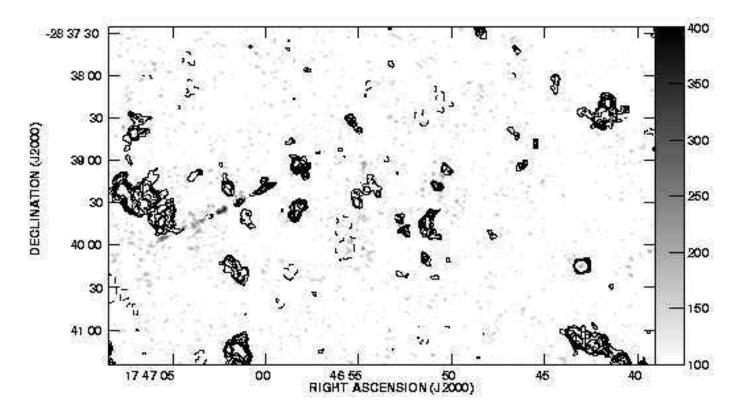


FIG. 10.— The total and linearly polarized intensity of NTF 0.39–0.12. The contours show the total intensity, and are 0.64 mJy beam<sup>-1</sup> × -2, 1.5, 1.75, 2, 2.25, and 2.5. The gray scale shows the linearly polarized intensity and is linear between 0.1 and 0.4 mJy beam<sup>-1</sup>.

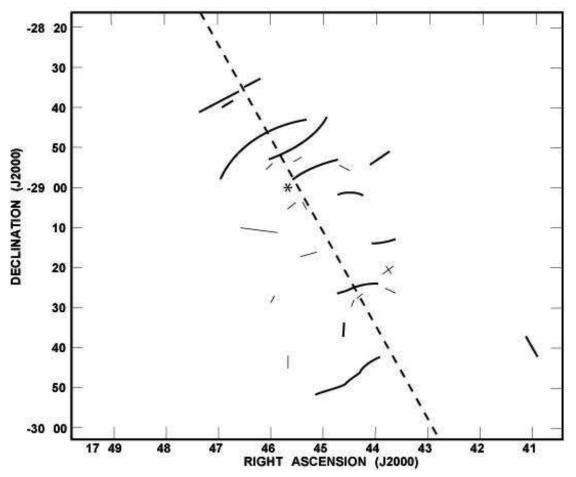


FIG. 11.— Schematic of the GC region based on the 90 cm wide-field image. Confirmed NTFs are shown in heavy dark lines. NTF candidates are shown in thin lines. The Galactic plane is the dashed line and Sgr  $A^*$  is marked with an asterisk.