

# Sacred Heart University DigitalCommons@SHU

Social Work Faculty Publications

Social Work Department

7-2016

# Involvement in Extracurricular Activities: Identifying Differences in Perceptions of School Climate

Andrew Martinez Sacred Heart University, martineza5@sacredheart.edu

Crystal Coker DePaul University

Susan D. McMahon

Jonathan Cohen *Columbia University* 

Amrit Thapa

Follow this and additional works at: http://digitalcommons.sacredheart.edu/socwk\_fac Part of the <u>Child Psychology Commons</u>, <u>School Psychology Commons</u>, <u>Social Psychology</u> <u>Commons</u>, and the <u>Social Work Commons</u>

#### **Recommended** Citation

Martinez, A., Coker, C., McMahon, S.D., Cohen, J., Thapa, A. (2016). Involvement in extracurricular activities: identifying differences in perceptions of school climate. *The Educational and Developmental Psychologist*, 33(1), 70-84. doi:10.1017/edp.2016.7

This Peer-Reviewed Article is brought to you for free and open access by the Social Work Department at DigitalCommons@SHU. It has been accepted for inclusion in Social Work Faculty Publications by an authorized administrator of DigitalCommons@SHU. For more information, please contact ferribyp@sacredheart.edu, lysobeyb@sacredheart.edu.

See discussions, stats, and author profiles for this publication at: https://www.researchgate.net/publication/304370509

# Involvement in Extracurricular Activities: Identifying Differences in Perceptions of School Climate

#### Article · June 2016

DOI: 10.1017/edp.2016.7

CITATIONS 3	5	READS	
5 autho	<b>rs</b> , including:		
0	Andrew Martinez Center for Court Innovation 12 PUBLICATIONS 75 CITATIONS SEE PROFILE		Crystal Coker Jack Kent Cooke Foundation 7 PUBLICATIONS 66 CITATIONS SEE PROFILE
	Susan D. Mcmahon DePaul University 62 PUBLICATIONS 2,304 CITATIONS SEE PROFILE		Jonathan Cohen Columbia University 52 PUBLICATIONS 1,228 CITATIONS SEE PROFILE

#### Some of the authors of this publication are also working on these related projects:



All content following this page was uploaded by Andrew Martinez on 12 October 2017.

# Involvement in Extracurricular Activities: Identifying Differences in Perceptions of School Climate

Andrew Martinez,<sup>1</sup> Crystal Coker,<sup>2</sup> Susan D. McMahon,<sup>2</sup> Jonathan Cohen<sup>3</sup> and Amrit Thapa<sup>3</sup> <sup>1</sup>Sacred Heart University, USA <sup>2</sup>DePaul University, USA <sup>3</sup>National School Climate Center, USA

Many youth participate in extracurricular activities, and research has linked activity participation with school engagement and academic success. Socialecological theory suggests that the social contexts of different types of extracurricular activities may differentially affect student outcomes. Yet, there is scant research examining the relation between various extracurricular activities and student outcomes. The current study seeks to address this gap by exploring how participation in three activities (sports, clubs, and arts), and combinations of these activities are associated with perceptions of school climate, using multilevel modelling. Participants included 15,004 high school students from 28 schools across 11 states in the United States. Findings suggest that students involved in extracurricular activities have more favourable perceptions of socialemotional security, adult support, student support, and school connectedness. However, these perceptions vary by activity type and combination, and do not appear to have a stacked effect in which involvement in more activities yields more favourable outcomes. We conclude that extracurricular activity participation may serve as a mechanism to promote a positive school climate. Implications for research and practice are discussed.

**Keywords:** School Belonging, School Climate, Extracurricular Support, school psychology

School climate, defined as the quality and character of school life (Cohen, McCabe, Michelli, & Pinkeral, 2009), has gained significant attention as a way to promote safer and more supportive schools. School climate is based on patterns of student, parent, and school personnel experiences and reflects norms, goals, values, interpersonal relationships, teaching and learning practices, and organisational structures (Thapa, Cohen, Guffey, & Higgins-D'Alessandro, 2013). While different models of school climate have been proposed, common dimensions include safety, relational (e.g., adult and student support), and environmental components (e.g., school connectedness; Thapa et al., 2013).

Received 1 April 2016; Accepted 12 May 2016

Address for correspondence: Andrew Martinez, Sacred Heart University, Department of Social Work, Academic Building HC219, College of Arts and Sciences, Fairfield, CT 06825 USA. Email: AndrewMartinez78@gmail.com.

Positive school climate is associated with a range of outcomes, including motivation to learn (Eccles, Barber, Stone, & Hunt, 2003), decreased absenteeism (e.g., Gottfredson & Gottfredson, 1989), lower levels of aggression and violence (Gregory et al., 2010), and lower suspension rates (Lee, Cornell, Gregory, & Fan, 2011). In light of these outcomes, school climate reform has been identified as an important strategy for bully and dropout prevention in the United States (Centers for Disease Control and Prevention, 2009; Thapa et al., 2013).

Research has linked school climate with individual, classroom, and school-level factors (Koth, Bradshaw, & Leaf, 2008; National School Climate Council, 2015). For example, factors such as race, gender, teacher-student ratio, and school size have been linked to school climate. A focus on these different levels of the school environment and different settings within the school has helped to advance our understanding of school climate. Taking into account the various activities that students are involved in through their schools may yield additional nuance to our understanding of school climate.

#### **Extracurricular Activities**

School-based extracurricular activities provide additional experiences and have received increased attention as a way of supporting positive youth development (Ramey & Rose-Krasnor, 2012). Extracurricular activity participation has also been identified as a strategy to promote school connectedness (Centers for Disease Control and Prevention, 2009), a construct that overlaps with school climate and school belonging (Anderman, 2011). Yet, scant research has examined how different types of extracurricular activities are associated with distinct dimensions of school climate.

According to the United States National Center for Education Statistics (2012), sports are the most common type of extracurricular activity, with 44% of high school seniors reporting participation in some type of sport. In addition, 21% of students participate in music activities (band, orchestra or choir), as well as clubs, such as academic (21%), hobby (12%; e.g., photography, chess), and vocational clubs (16%; e.g., DECA, Future Farmers of America, Skills USA). Overall, extracurricular activities are associated with a range of positive outcomes, such as higher grades and test scores, decreased school dropout, and greater educational attainment (Farb & Matjasko, 2012). Other studies have noted that the positive relationship between participation in extracurricular activities and academic outcomes may not apply across all activities (Farb & Matjasko, 2012). For example, Fredricks and Eccles (2008) found that participation in school clubs was related to higher grades; whereas, sports participation was related to less valuing of the school. Lleras (2008) found that participation in academic and sports activities was associated with higher educational attainment and job earnings, while fine arts participation was associated with lower job earnings. Fredricks and Eccles (2008) suggest that these differences are a function of the unique ecological contexts consisting of distinct characteristics and relationships with peers and adults. For example, student athletes are more likely to have a higher social status (Barber, Eccles, & Stone, 2001) and associate with peers who drink alcohol (Eccles & Barber, 1999). Sports have also been associated with opportunities to develop initiative, while school clubs have been associated with experiences related to identity formation and prosocial norms (Hansen, Larson, & Dworkin, 2003; Larson, Hansen, & Moneta, 2006). Thus, extracurricular activities afford students with different developmental opportunities, and research that examines extracurricular participation in relation to dimensions of school climate is needed.

#### Measurement of Extracurricular Activity Involvement

Early research focusing on extracurricular activities suggested that participation in more activities is associated with more favorable outcomes; however, questions were raised about the importance of the number of activities versus the combination of activities (Feldman & Matjasko, 2005). Participation in qualitatively different activities may increase exposure to different opportunities (Feldman & Matjasko, 2005), increasing the positive effects and compensating for negative associations of individual activities and developmental outcomes. Examining participation in extracurricular activities grouped together may mask the true relationship between specific extracurricular activities and specific student outcomes.

Research focusing on breadth of participation has grown in recent years and has supported the notion that more activities, up to a point, across different activity domains is better (Bohnert, Fredricks, & Randall, 2010; Farb & Matjasko, 2012). However, these studies do not yield information about student participation in different combinations of activities, such as participation in sports and clubs, as compared to participate in different extracurricular activities throughout the school year, and these activities are often integral to the school community, different extracurricular activities may be associated with distinct outcomes.

#### School Climate and Extracurricular Activities

Thapa and colleagues (2013) highlight four main dimensions of school climate: safety, relational, teaching and learning, and environmental. A review of the research on extracurricular activities suggests that various activities may support positive school climates. However, some extracurricular activities may support specific dimensions of school climate more so than others. Below, we focus specifically on the safety, interpersonal relations, and school environment dimensions of school climate.

*Safety*. Safety refers to social, emotional, and physical feelings of security within the school setting. Safe schools are characterised by low rates of verbal abuse, teasing, social exclusion, and physical violence (Cohen et al., 2009). Threats to safety can lead students to skip school (Centers for Disease Control and Prevention, 2009), which can undermine students' ability to learn. While scant research has examined the relation between extracurricular activities and perceptions of safety, Fleming and colleagues (2008) found that participation in extracurricular activities was related to less school misbehaviour and delinquency. Moreover, Peguero (2008) found that students who participated in classroom-related extracurricular activities (band, student government, yearbook, newspaper) were more likely to be bullied, as compared to student athletes. Thus, participation in certain types of activities may contribute to different treatment from peers, affecting their experiences and perceptions of school safety.

*Interpersonal relations.* The relational component of school climate involves interactions between people and how connected individuals feel (Thapa et al., 2013). Support from teachers and peers is associated with higher self-esteem and grades, as well as psychological wellbeing (Jia et al., 2009). Extracurricular activities can contribute to positive student outcomes by allowing students to develop relationships with like-minded peers and supportive adults (Mahoney, Larson, Eccles, & Lord, 2005). However, scant research has examined the ways in which specific types of extracurricular activities may contribute to these interpersonal dimensions of school climate, such as supportive or collaborative relationships with peers and adults.

School environment. The environmental dimension of school climate includes feeling cared for and as though one is part of the school community (McNeely, Nonnemaker, & Blum, 2002). School connectedness and school belonging have been used interchangeably within the research literature (Allen & Bowles, 2012; Guo, Choe, & D'Alessandro, 2011; Libbey, 2004). However, we use the term school connectedness in this study. Research on school connectedness has found that schools with higher rates of participation in extracurricular activities report higher levels of school connectedness (Blum, McNeely, & Rinehart, 2002). Using cluster analysis, Linver et al. (2009) examined five activity clusters — sports only, sports and other activities, little or no involvement, primarily school-based, and primarily faith-based activities. This study found that students who participated in the sports-only cluster reported higher levels of connectedness, but the study did not differentiate between specific types of school activities such as clubs or arts-based activities. Sports activities have been most extensively studied in the extracurricular literature, possibly because it is the most popular activity among high school (Grades 9-12) students in the United States (National Center for Educational Statistics, 2012). However, given that students participate in other activities, such as clubs and arts, research is needed that examines how participation in multiple activities relates to student perceptions of school connectedness and belonging.

#### Current Study

The purpose of the current study was to examine the relationship between participation in three types of extracurricular activities (sports, clubs, and arts) and multiple dimensions of school climate (i.e., safety [social-emotional security], interpersonal relationships [adult support, student support], and school environment [school connectedness]) while controlling for student and school-level characteristics. We tested main effects in order to understand how each extracurricular activity is associated with perceptions of school climate. We also tested interaction effects in order to examine how different combinations of extracurricular activities are associated with school climate.

# Method

#### Participants

Participants consisted of 15,004 grade 9–12 students from 28 high schools across 11 states in the United States. The majority were 9th-grade students (27%) followed by 10th- (25.6%), 11th-(25.1%) and 12th-grade (22.3%) students. A slightly higher percentage of participants were female (51.5%). Regarding race/ethnicity, the majority of students self-identified as White (68.6%), followed by African American (10.3%),

Latino (8.4%), multiracial (6.1%), Asian (4.7%), and American Indian/Alaska Native (1.5%). Most students participated in sports (54.1%), followed by clubs (37%) and arts (22.6%). Approximately one fourth of the students in this sample were not involved in an extracurricular activity. The majority of schools were public (96.3%) and suburban (67.9%), followed by urban (25%) and rural (7.1%) settings. The average percentage of students across schools displaying financial need was 36.2% (data available for 24 schools).

### Measures

*Independent variables.* We examined students who participated in sports, clubs, and art-related extracurricular activities. Each of these categorical variables consisted of binary measurement (1 = participated in the extracurricular activity; 0 = did not participate in the extracurricular activity). Students who did not participate in the extracurricular activity served as the reference group. Students who participated in arts consisted of students who reported involvement in music and performing arts (e.g., drama, acting).

*Control variables.* We controlled for three individual-level variables: gender (females as reference group), race/ethnicity (non-White as reference group), and grade-level (9th grade as reference group). We also included an aggregated school-level variable to account for extracurricular involvement at the respective schools, given school variation in extracurricular offerings and involvement. This variable is a percentage, which was computed by dividing the total number of students who reported involvement in at least one extracurricular activity by the total number of students sampled from that school.

*Outcome variables.* The four outcome variables in this study were drawn from the Comprehensive School Climate Inventory (CSCI-V3.0). The CSCI evaluates student, parent, and school staff perceptions of school climate, and in this study we focused on student perceptions. Additionally, we focused on three of the four major CSCI domains of safety, interpersonal relationships, and institutional environment. Items on the CSCI are assessed using a 5-point Likert scale (1 = strongly disagree, 5 = strongly agree), with higher scores reflecting more favourable perceptions of school climate. The CSCI has good construct validity and internal consistency (Clifford, Menon, Gangi, Condon, & Hornung, 2012; Guo et al., 2011).

*Safety: Social-emotional security.* Social-emotional security refers to the extent to which students feel safe from verbal abuse, teasing, and exclusion within the school. This subscale consists of six items and is one of the three subscales within the safety domain of the CSCI. A sample item is 'Adults in the school stop students if they see them insulting, teasing, and making fun of others'. This scale demonstrated good internal consistency ( $\alpha = .85$ ).

*Interpersonal relationships: Adult social support.* Adult social support is defined as the pattern of supportive and caring adult relationships for students, including high expectations for students' success, willingness to listen to students and to get to know them as individuals, and personal concern for students' problems. This

subscale consists of eight items and is one of the three subscales within the interpersonal relationships domain of the CSCI. A sample item is 'Adults who work in my school treat students with respect'. This scale demonstrated good internal consistency ( $\alpha = .86$ ).

Interpersonal relationships: Student social support. Student social support refers to the pattern of supportive peer relationships for students, including friendships for socialising, problems, academic help, and for new students. This subscale consists of five items and is one of the three subscales within the interpersonal relationships domain of the CSCI. A sample item is 'Students have friends at school they can trust and talk to if they have problems'. This scale demonstrated acceptable internal consistency ( $\alpha = .73$ ).

*Institutional environment: School connectedness.* School connectedness refers to positive identification with the school, and norms for broad participation in school life for students, staff, and families. This subscale consists of eight items and is one of the two subscales within the environment domain of the CSCI. A sample item is 'I feel like I belong at my school'. This scale demonstrated good internal consistency ( $\alpha = .82$ ).

#### Analysis

Due to the nested structure of these data, we used multilevel regression modelling to test our hypotheses, through four simultaneous models in which social-emotional security, adult social support, student social support, and school connectedness served as the outcome variables. The level 1 (student-level) predictor variables included gender (female vs. male); race/ethnicity (White vs. non-White); grade; and participation in sports, clubs, and arts. One school-level predictor variable, school-level extracurricular involvement, was included. Regarding extracurricular activities, the main effects compared students who participated in the activity (e.g., sports) versus students who did not participate in the activity, while accounting for participation in other extracurricular activities (arts and clubs). These main effects answer questions such as 'Do students participating in sports report higher levels of school connectedness, as compared to students not participating in sports, while taking into account participation in arts and clubs?'

Students can participate in multiple extracurricular activities (sports and arts), and therefore we incorporated interaction effects between the different types of extracurricular activities (sports  $\times$  arts; sports  $\times$  clubs; arts  $\times$  clubs; sports  $\times$  arts  $\times$  clubs) to test how involvement in combinations of activities are associated with dimensions of school climate. Due to the multiple interaction effects, we set the critical value to .001. These interaction effects were all level-1 variables.

#### Results

Due to the focus of this study, in this section we report main effects and interactions related to extracurricular involvement. Results for all other independent variables are listed in Table 1.

#### TABLE 1

Main Effects and Interactions

	Social-emotional security		Adult social support		Student support		Connectedness	
	В	SE	В	SE	В	SE	В	SE
Intercept	3.19*	.18	3.73*	.15	3.67*	.13	3.50*	.15
Gender								
Male	.05*	.01	002	.01	02	.01	.01	.01
Race/ethnicity								
White	03	.01	.08*	.01	.08*	.01	.07*	.01
Grade								
10	12*	.02	07*	.01	05*	.01	10*	.01
11	09*	.02	09*	.01	04	.01	15*	.01
12	04	.02	07*	.01	02	.01	12*	.01
Extracurricular activities								
Sports	.10*	.02	.08*	.01	.14*	.01	.21*	.01
Clubs	.04	.02	.19*	.02	.12*	.02	.23*	.02
Arts	.04	.03	.07	.02	.09*	.02	.13*	.02
Sports*Arts	06	.04	06	.03	04	.03	12*	.03
Arts*Clubs	11	.04	09	.02	03	.04	13*	.04
Sports*Clubs	03	.03	09*	.02	02	.02	10*	.02
Sports*Arts* Clubs	.04	.06	02	.05	09	.05	.04	.05
School-level extracurricular participation	004	.003	003	.002	002	.002	003	.002

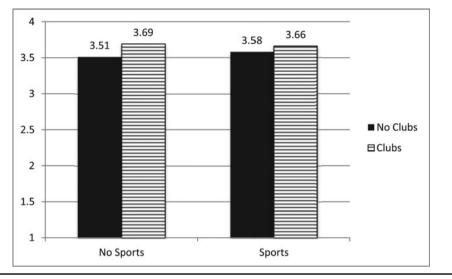
#### Safety: Social-Emotional Security

The results revealed significant main effects for gender, grade, and participation in sports (see Table 1). Students who participated in sports (M = 2.92) reported more social-emotional security than students who did not participate in sports (M = 2.83).

#### Interpersonal Relationships

Adult social support. Results revealed significant main effects for race/ethnicity, grade, participation in sports, and participation in clubs (see Table 1). Students who participated in sports (M = 3.61) reported higher levels of adult social support than students who did not participate in sports (M = 3.57). Further, students who participated in clubs (M = 3.67) reported higher levels of school adult social support than students who did not participate in clubs (M = 3.57). The results also revealed an interaction effect between sports participation and participation in clubs (see Figure 1). While participation in clubs (M = 3.69) was associated with higher levels of adult support in comparison to students who were not involved in sports or clubs (M = 3.51); when students participated in sports, clubs (M = 3.66) no longer contributed to more adult support.

*Student social support*. Results revealed significant main effects for race/ethnicity and participation in sports, clubs, and arts (see Table 1). Students who participated in



#### FIGURE 1

Adult support: Interaction of sports and clubs.

sports (M = 3.72) clubs, (M = 3.73) and arts (M = 3.73) reported more student social support than their counterparts who were not involved in these activities (no sports, M = 3.59; no clubs, M = 3.64, no arts, M = 3.62).

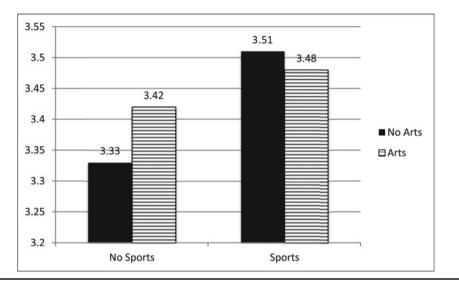
#### Institutional Environment: School Connectedness

Results revealed significant main effects for race/ethnicity, grade, sports, clubs, and arts (see Table 1). Students who participated in sports (M = 3.50), clubs (M = 3.52), and arts (M = 3.45) reported higher levels of school connectedness than their counterparts (no sports, M = 3.35; no clubs, M = 3.38; no arts, M = 3.43).

Results also revealed three interaction effects. A sports × arts interaction revealed that participation in arts was associated with higher levels of school connectedness (M = 3.42) in comparison to students who were not involved in arts or sports (3.33) (see Figure 2). However, when students participated in sports, arts (M = 3.48) no longer contributed to more school connectedness. The sports × clubs interaction revealed that participation in sports (M = 3.46) was associated with higher levels of school connectedness in comparison to students who were not involved in sports or clubs (M = 3.28); however, among students participating in clubs, sports (M = 3.57) no longer contributed to more connectedness (see Figure 3). Finally, the clubs × arts interaction revealed that participation in arts (M = 3.43) was associated with higher levels of school connectedness in comparison to students who were not involved in arts or clubs (M = 3.36) (see Figure 4). However, when students participated in clubs, arts (M = 3.49) no longer contributed to more school connectedness who were not involved in arts or clubs (M = 3.36) (see Figure 4). However, when students participated in clubs, arts (M = 3.49) no longer contributed to more school connectedness.

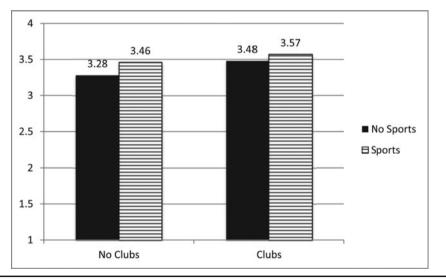
#### Discussion

This study examined how involvement in different types of extracurricular activities (sports, clubs, arts) is associated with students' perceptions of school climate, namely



#### FIGURE 2

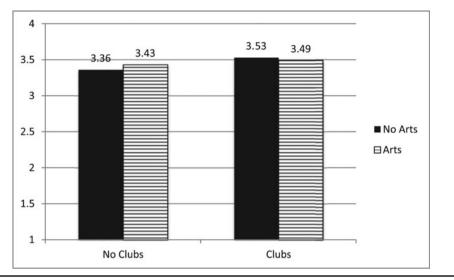
School connectedness: Interaction of sports and arts.



#### FIGURE 3

School connectedness: Interaction of sports and clubs.

social-emotional security, student support, adult support, and school connectedness. This investigation extends this body of research by linking extracurricular involvement to school climate, a construct that has not been fully explored within this body of work. Whereas previous studies have focused on specific activities and/or breadth of extracurricular participation, this study highlights how different extracurricular activities interact and are associated with different dimensions of school climate.



#### FIGURE 4

School connectedness: Interaction of clubs and arts.

#### Social-Emotional Security

We found that involvement in sports was the only activity associated with socialemotional security. Athletic participation is often associated with higher social status in the school context (Shakib, Veliz, Dunbar, & Sabo, 2011). Given their higher social status, athletes may feel more socially and emotionally safe because they are less likely to be teased, ridiculed, or excluded relative to students who participate in other activities. Indeed, participation in sports has been associated with less social isolation (Barber et al., 2001) and less bullying victimisation (Peguero, 2008). In contrast, participation in arts has been linked to decreased popularity and bullying victimisation (O'Neill, 2005). Thus, sports offer a unique opportunity by allowing students to be socialised into a more popular peer group where students are safe from teasing and social exclusion. Nevertheless, these findings also suggest that students who participate in arts and clubs feel similar levels of social-emotional safety as students who are not involved in extracurricular activities. The connection between extracurricular involvement and perceptions of school safety warrants further investigation.

#### Adult Support

Being connected to a caring adult is commonly cited as promoting positive development (Mahoney et al., 2005). Sports and club participation were linked to higher levels of adult social support. However, the interaction effects reveal a more complex picture. Participation in clubs contributes to more meaningful adult support among students who do not participate in sports. One explanation is that forging meaningful student-adult relations necessitates more time than is typically possible for students who are sports involved, given the time commitment (e.g., sport practices and competitions). Thus, any involvement in clubs, in addition to sports, may be limited to minimal involvement or certain off-season times of the school year, resulting in fewer and potentially sporadic interactions with adults.

#### Student Support

We found main effects for involvement in sports, arts, and clubs. A key feature of extracurricular activities is the opportunity to build supportive relationships with peers that are characterised by warmth, closeness, caring, and respect (Mahoney, Eccles, & Larson, 2004). Extracurricular activities link students to other school peers, and the more time students spend in an activity, the more likely they are to develop connections and draw friends from the activity (Eccles et al., 2003). From a practical standpoint, the higher level of student support among students who participate in sports, arts, and clubs is encouraging and suggests that participation in general, regardless of activity type, can foster positive student relations. However, it is noteworthy that these three activities are linked to positive peer relations, but as previously discussed, only sports was associated with social-emotional security. Thus, more positive student relations as a sport student supports are positive students to feel socially and emotionally safe.

#### School Connectedness

Our findings indicate that participation in extracurricular activities may be particularly important for fostering school connectedness. Participation in the three respective extracurricular activities was associated with higher levels of school connectedness. These findings are in line with research showing that participation in extracurricular activities is associated with greater school attachment (McNeely et al., 2002). However, unique combinations of extracurricular involvement seem to qualify these effects.

We found that participating in sports and clubs, separately and combined, was associated with higher levels of school connectedness than not participating in these activities; however, participating in sports did not yield greater feelings of school connectedness among students participating in clubs. Thus, there does not appear to be a 'stacked effect' in which participation in combinations of activities precipitates higher levels of school connectedness. According to the Centers for Disease Control and Prevention (2009), students who report having friends from several peer groups also report feeling more connected to school, and our findings do not appear to align with this notion. In addition, school clubs tend to consist of larger student groups, and the academic orientation of many clubs often connects students with the academic mission of schools (Feldman & Matjasko, 2005). As a result, participating in sports, in addition to clubs, may not bring forth a substantially meaningful added value in relation to school connectedness.

Finally, while students who participated in arts activities reported higher levels of school connectedness than students who did not, arts participation appeared to undermine the positive effects of being involved in sports. The decreased popularity and increased bullying associated with participation in art activities may partly explain these negative effects (O'Neill, 2005). For example, in a qualitative study of sports and arts participation, Patrick and colleagues (1999) found that participation in sports and arts provided students with opportunities to develop friendships. However, only students who participated in arts activities reported negative reactions from their peers, such as being labelled as 'strange' or teased. Thus, although arts activities allow students to build relationships with like-minded peers, negative reactions may undermine students' connectedness with the larger school context. These findings

further underscore how unique combinations of these extracurricular activities qualify these effects, and how participation in more activities does not necessarily lead to higher levels of school connectedness or belonging.

#### Implications for Research and Practice

Researchers have posited that greater breadth of participation is associated with more positive developmental outcomes. This study suggests that the effects of participation in multiple extracurricular activities depend on the types of activity combinations and that the most notable gains exist when students participate in an extracurricular activity as compared to no participation. Further, some activities are more likely to align with and reinforce the values of the school community than others. Thus, theory should not only consider the characteristics of activities that shape development, but also how activities fit into the overall school milieu. Characteristics of the school, such as a mission or school culture that values sports or arts or academic rigor, may shape the significance and quality of these extracurricular experiences. Future work should also examine specific characteristics of these extracurricular activities, such as quality, whether they are mandatory or optional, and time of operation (i.e., during the school day or during out-of-school-time hours).

Longitudinal studies are needed that examine how changes in participation are associated with changes in perceptions of school climate. Further, in light of the association between school climate and student outcomes, research can examine the extent to which school climate has a mediating or moderating affect in promoting academic success. Extracurricular activities may promote positive academic outcomes by fostering positive school climates, or through the development of neurophysiological pathways, as has been found with music participation (Kraus et al., 2014). Rigorous methodological techniques are needed that can isolate these different associations and pathways contributing to academic success.

This study has implications for educational, developmental, and community psychologists working with schools, as well as other researchers and practitioners seeking to foster positive school climates. Participation in extracurricular activities may be one way to promote a positive school climate, and schools should consider practices that promote student involvement in at least one activity. Moreover, infusing practices within extracurricular activities that emphasise individual strengths and talents, teamwork, and skill development could further enhance the quality of these settings, interpersonal relations, and school belonging (Siperstein, Glick, & Parker, 2009). Extra-curricular activities may also serve as vehicles to infuse social-emotional related interventions. A burgeoning body of implementation science research has given attention to the conditions that allow for successful implementation of school-based interventions, and some extracurricular activities may be poised as viable contexts (Forman, Olin, Hoagwood, Crowe, & Saka, 2009).

#### Strengths and Limitations

This study possesses several limitations. Foremost, as this study was cross-sectional, directionality cannot be determined, and fluctuations in involvement across time are not accounted for. Second, the schools were not randomly selected. Third, it is likely that students self-select into extracurricular activities, and there may be a variety of personal characteristics that lead students to join specific types of activities. These

characteristics may also contribute to perceptions of school climate. We did control for ethnicity and gender, which are related to self-selection.

Despite these limitations, this study possesses several strengths. First, this study is strengthened by the large sample size of students across multiple schools. Second, this study examines individual activities as well as combinations of activities. Third, the use of multilevel modelling adds to the rigor of our analyses, taking into account individual and school-level effects. Last, this study examines extracurricular activities in relation to multiple dimensions of school climate. Given the importance of school involvement and school climate, future research should continue to explore how extracurricular activities relate to school climate and how this relationship changes over time.

# Conclusion

A recent commentary by the National School Climate Center (2015) in the United States indicates that efforts to improve school climate, including interpersonal relations and school belonging, should include three components. These include systemically engaging all members of the school community, focusing on instruction that promotes prosocial development (e.g., collaboration, co-leadership), and meaningful relationships. Extracurricular activities serve as vehicles that can engage a broad cross-section of school community members (e.g., teachers, coaches, parents), incorporate prosocial instruction, and enhance relationships among students and across stakeholders at different social-ecological levels. Ultimately, extracurricular activities can ignite students' inclination to become involved in school life and promote school belonging.

# Acknowledgments

None.

# **Financial Support**

This research received no specific grant from any funding agency, commercial, or not-for-profit sectors.

# **Conflicts of Interest**

None.

# **Ethical Standards**

The authors assert that all procedures contributing to this work comply with the ethical standards of the relevant national and institutional guides on the care and use of laboratory animals.

# References

Allen, K.A., & Bowles, T. (2012). Belonging as a guiding principle in the education of adolescents. Australian Journal of Educational & Developmental Psychology, 12, 108–119.

Anderman, L. (2011). School belonging. Retrieved from http://www.education.com/reference/article/ school-belonging/

- Barber, B.L., Eccles, J.S., & Stone, M.R. (2001). Whatever happened to the jock, the brain, and the princess? Young adult pathways linked to adolescent activity involvement and social identity. *Journal* of Adolescent Research, 16, 429–455. doi:10.1177/0743558401165002
- Bohnert, A., Fredricks, J., & Randall, E. (2010). Capturing unique dimensions of youth organized activity involvement theoretical and methodological considerations. *Review of Educational Research*, 80, 576– 610. doi: 10.3102/0034654310364533
- Blum, R.W., McNeely, C.A., & Rinehart, P.M. (2002). *Improving the odds: The untapped power of schools to improve the health of teens*. Minneapolis: Center for Adolescent Health and Development, University of Minnesota.
- Centers for Disease Control and Prevention. (2009). *School connectedness: Strategies for increasing protective factors among youth*. Atlanta, GA: U.S. Department of Health and Human Resources.
- Clifford, M., Menon, R., Gangi, T., & Condon, C., & Hornung, K. (2012). Measuring school climate for gauging principal performance: A review of the validity and reliability of publicly accessible measures. Washington, DC: American Institute of Research.
- Cohen, J., McCabe, E.M., Michelli, N.M., & Pickeral, T. (2009). School climate: Research, policy, teacher education and practice. *Teachers College Record*, 111, 180–213. Retrieved from http://www.tcrecord.org/Content.asp?ContentId=15220)
- Eccles, J.S., & Barber, B.L. (1999). Student council, volunteering, basketball, or marching band what kind of extracurricular involvement matters? *Journal of Adolescent Research*, 14, 10–43.
- Eccles, J.S., Barber, B.L., Stone, M., & Hunt, J. (2003). Extracurricular activities and adolescent development. *Journal of Social Issues*, 59, 865–889. doi:10.1046/j.0022-4537.2003.00095.x
- Farb, A.F., & Matjasko, J.L. (2012). Recent advances in research on school-based extracurricular activities and adolescent development. *Developmental Review*, 32, 1–48. doi:10.1016/j.dr.2011.10.001
- Feldman, A.F., & Matjasko, J.L. (2005). The role of school-based extracurricular activities in adolescent development: A comprehensive review and future directions. *Review of Educational Research*, 75, 159–210. doi:10.3102/00346543075002159
- Fleming, C.B., Catalano, R.F., Mazza, J.J., Brown, E.C., Haggerty, K.P., & Harachi, T.W. (2008). Afterschool activities, misbehavior in school, and delinquency from the end of elementary school through the beginning of high school: A test of social development model hypotheses. *The Journal of Early Adolescence*, 28, 277–303. http://doi.org/10.1177/0272431607313589
- Forman, S.G., Olin, S.S., Hoagwood, K.E., Crowe, M., & Saka, N. (2009). Evidence-based interventions in schools: Developers' views of implementation barriers and facilitators. *School Mental Health*, 1, 26–36. doi:10.1007/s12310-008-9002-5
- Fredricks, J.A., & Eccles, J.S. (2008). Participation in extracurricular activities in the middle school years: Are there developmental benefits for African American and European American youth? *Journal of Youth and Adolescence*, 37, 1029–1043. doi:10.1007/s10964-008-9309-4
- Gottfredson, G.D., & Gottfredson, D.C. (1989). School climate, academic performance, attendance, and *dropout (Report No. 43)*. Baltimore, MD: Johns Hopkins University, Center for Research on Elementary and Middle Schools.
- Gregory, A., Cornell, D., Fan, X., Sheras, P., Shih, T.-H., & Huang, F. (2010). Authoritative school discipline: High school practices associated with lower bullying and victimization. *Journal of Educational Psychology*, *102*, 483–496. http://doi.org/10.1037/a0018562
- Guo, P., Choe, J., & Higgins-D'Alessandro, A. (2011). Report of construct validity and internal consistency findings for the comprehensive school climate inventory. Retrieved from http://www.schoolclimate.org/climate/documents/Fordham\_Univ\_CSCI\_development\_review\_ 2011.pdf
- Hansen, D.M., Larson, R.W., & Dworkin, J.B. (2003). What adolescents learn in organized youth activities: A survey of self-reported developmental experiences. *Journal of Research on Adolescence*, 13, 25–55. doi:10.1111/1532-7795.1301006
- Jia, Y., Way, N., Ling, G., Yoshikawa, H., Chen, X., Hughes, D., & Lu, Z. (2009). The influence of student perceptions of school climate on socio-emotional and academic adjustment: A comparison of Chinese and American adolescents. *Child Development*, 80, 1514–1530. doi:10.1111/j.1467-8624.2009.01348.x

- Koth, C.W., Bradshaw, C.P., & Leaf, P.J. (2008). A multilevel study of predictors of student perceptions of school climate: The effect of classroom-level factors. *Journal of Educational Psychology*, 100, 96–104. doi:10.1037/0022-0663.100.1.96
- Kraus, N., Slater, J., Thompson, E.C., Hornickel, J., Strait, D.L., Nicol, T., & White-Schwoch, T. (2014). Music enrichment programs improve the neural encoding of speech in at-risk children. *The Journal of Neuroscience*, 34, 11913–11918. doi:10.1523/JNEUROSCI.1881-14.2014
- Larson, R.W., Hansen, D.M., & Moneta, G. (2006). Differing profiles of developmental experiences across types of organized youth activities. *Developmental Psychology*, 42, 849–863. doi:10.1037/0012-1649.42.5.849
- Lee, T., Cornell, D., Gregory, A., & Fan, X. (2011). High suspension schools and dropout rates for black and white students. *Education and Treatment of Children*, *34*, 167–192. doi:10.1353/etc.2011.0014
- Libbey, H.P. (2004). Measuring student relationships to school: Attachment, bonding, connectedness, and engagement. *Journal of School Health*, *74*, 275–283.
- Linver, M.R., Roth, J.L., & Brooks-Gunn, J. (2009). Patterns of adolescents' participation in organized activities: Are sports best when combined with other activities? *Developmental Psychology*, 45, 354–367. doi:10.1037/a0014133
- Lleras, C. (2008). Do skills and behaviors in high school matter? The contribution of noncognitive factors in explaining differences in educational attainment and earnings. *Social Science Research*, *37*, 888–902. doi:10.1016/j.ssresearch.2008.03.004
- Mahoney, J.L., Eccles, J.S., & Larson, R.W. (2004). Processes of adjustment in organized out-of-school activities: Opportunities and risks. *New Directions for Youth Development*, *101*, 115–144.
- Mahoney, J.L., Larson, R.W., Eccles, J.S., & Lord, H. (2005). Organized activities as developmental contexts for children and adolescents. In J.L. Mahoney, R.W. Larson, & J.S. Eccles (Eds.), *Organized activities as contexts of development: Extracurricular activities, after-school and community programs* (pp. 3–22). Mahwah, NJ: Erlbaum.
- McNeely, C.A., Nonnemaker, J.M., & Blum, R.W. (2002). Promoting school connectedness: Evidence from the national longitudinal study of adolescent health. *Journal of School Health*, 72, 138–146.
- National Center for Education Statistics. (2012). Table 185. Percentage of high school seniors who participate in various school-sponsored extracurricular activities, by selected student characteristics: 1992 and 2004. Retrieved April 13, 2014, from http://nces.ed.gov/programs/digest/d12/tables/dt12\_185.asp
- National School Climate Council. (2015). School climate and prosocial educational improvement: Essential goals and processes that support student success for all. Retrieved from https://www.schoolclimate.org/climate/documents/Essential\_dimensions\_Prosocial\_SC\_Improvement\_P\_3-2015.pdf
- O'Neill, S.A. (2005). Organized activities as developmental contexts for children and adolescents. In J.L. Mahoney, R.W. Larson, & J.S. Eccles (Eds.), *Organized activities as contexts of development: Extracurricular activities, after-school and community programs* (pp. 3–22). Mahwah, NJ: Erlbaum.
- Patrick, H., Ryan, A.M., Alfeld-Liro, C., Fredricks, J.A., Hruda, L.Z., & Eccles, J.S. (1999). Adolescents' commitment to developing talent: The role of peers in continuing motivation for sports and the arts. *Journal of Youth and Adolescence*, 28, 741–763. doi:10.1023/A:1021643718575
- Peguero, A.A. (2008). Bullying victimization and extracurricular activity. *Journal of School Violence*, 7, 71–85. doi:10.1080/15388220801955570
- Ramey, H.L., & Rose-Krasnor, L. (2012). Contexts of structured youth activities and positive youth development. *Child Development Perspectives*, 6, 85–91. doi:10.1111/j.1750-8606.2011.00219.x
- Shakib, S., Veliz, P., Dunbar, M.D., & Sabo, D. (2011). Athletics as a source for social status among youth: Examining variation by gender, race/ethnicity, and socioeconomic status. *Sociology of Sport Journal*, 28, 303–328.
- Siperstein, G.N., Glick, G.C., & Parker, R.C. (2009). Social inclusion of children with intellectual disabilities in a recreational setting. *Intellectual and Developmental Disabilities*, 47, 97–107. doi:10.1352/1934-9556-47.2.97
- Thapa, A., Cohen, J., Guffey, S., & Higgins-D'Alessandro, A. (2013). A review of school climate research. *Review of Educational Research*, *83*, 357–385. doi:10.3102/0034654313483907