

University of Southern Maine USM Digital Commons

Access / Insurance

Maine Rural Health Research Center (MRHRC)

4-24-2019

## Preventive Health Service Use among Rural Women

Erika C. Ziller PhD University of Southern Maine, Muskie School of Public Service, Maine Rural Health Research Center

Jennifer D. Lenardson MHS University of Southern Maine, Maine Rural Health Research Center

Nathan Paluso MPH University of Southern Maine, Muskie School, Maine Rural Health Research Center

Jaclyn Janis BSN, RN University of Southern Maine, Muskie School of Public Service, Maine Rural Health Research Center

Follow this and additional works at: https://digitalcommons.usm.maine.edu/insurance

Part of the Community Health and Preventive Medicine Commons, Health Policy Commons, Health Services Research Commons, Public Policy Commons, and the Women's Health Commons

#### **Recommended Citation**

Ziller E, Lenardson J, Paluso N, Janis J. Preventive Health Service Use among Rural Women. Portland, ME: University of Southern Maine, Muskie School of Public Service, Maine Rural Health Research Center; April, 2019. PB-73.

This Policy Brief is brought to you for free and open access by the Maine Rural Health Research Center (MRHRC) at USM Digital Commons. It has been accepted for inclusion in Access / Insurance by an authorized administrator of USM Digital Commons. For more information, please contact jessica.c.hovey@maine.edu.

PB-73 April 2019



## Preventive Health Service Use among Rural Women

Erika Ziller, PhD, Jennifer Lenardson, MHS, Nathan Paluso, MPH, Jaclyn Janis, BSN, RN

#### BACKGROUND

Preventive health services are defined as immunizations and screenings for disease that are known to reduce an individual's risk of illness, disability, and death and contribute to national health goals.<sup>1</sup> Preventive health services are an important component in the continuum of care for individuals across all ages. In both the public and private sector, the U.S. has invested substantially in preventive health over the last decade. The federal government has numerous action plans, programs, initiatives, and agencies related to preventive health as well as task forces that draw from national experts to develop evidence-based recommendations on clinical preventive health services. Private foundations and research institutions also contribute prevention priorities and objectives, activities, and recommendations regarding preventive health. Healthy People 2020 calls for increasing and monitoring access to clinical preventive services over the next decade.<sup>2</sup>

Receipt of evidence-based preventive screenings and services can be cost-effective<sup>3-5</sup> and may result in net savings,<sup>6,7</sup> while investment in public health can decrease community-level mortality.<sup>8</sup> Though receipt of adult immunizations and screenings increased between 1987 through 2013,<sup>9</sup> use rates for recommended clinical preventive services remain low overall.<sup>6</sup> Estimates suggest that an increase in the use of daily aspirin, smoking cessation, screening for colorectal and breast cancer, screening for chlamydial infection, and influenza immunization could save more than 100,000 lives annually.<sup>10</sup> Additionally, prevention has the immeasurable impact of avoiding illness, benefitting households and communities, and boosting workplace productivity.<sup>11</sup>

Though dated, analyses from 2002-2008 and 2010 suggest that rural women receive screenings for breast and cervical cancer at lower rates than their urban counterparts.<sup>12,13</sup> In a five state study (Connecticut, Massachusetts, Rhode Island, West Virginia, and Wyoming), rural women were less likely to have had human papillomavirus (HPV) vaccinations,<sup>14</sup> while another study found rural adolescent girls were less likely to receive HPV vaccinations compared to urban adolescent girls.<sup>15</sup>

Rural women may derive benefits from health promotion activities given their health status and risk factors. Compared to urban, rural women are more likely to report fair or poor health status<sup>16</sup> and risk factors that are amenable to public health interventions,

#### **Key Findings**

Despite poorer health status and health behaviors that place them at risk for chronic illness, rural women are less likely to receive preventive health services than urban women.

Rural women report lower use of mammogram or HPV vaccine, even after controlling for rural-urban differences in factors associated with use such as educational attainment, income, and insurance status.

Factors specific to rural communities may influence rural women's use of preventive services, such as provider practice patterns and supply, rural culture, and patient knowledge and perceived value of preventive care.

For more information about this study, contact Erika Ziller at erika.ziller@maine.edu



This study was supported by the Health Resources and Services Administration (HRSA) of the U.S. Department of Health and Human Services (HHS) under grant number CA#U1CRH03716, Rural Health Research Center Cooperative Agreement to the Maine Rural Health Research Center. This study was 100 percent funded from governmental sources. This information or content and conclusions are those of the authors and should not be construed as the official position or policy of, nor should any endorsement be inferred by HRSA, HHS or the U.S. Government.

such as cigarette smoking,<sup>16,17</sup> inadequate or no physical activity,<sup>18</sup> and obesity.<sup>18,19</sup> Elevated smoking and obesity rates in rural populations have been attributed in part to poorer access to preventive medical care and evidence-based prevention programs in rural areas.<sup>20</sup> Research suggests that rural women have higher cervical cancer incidence and mortality rates than urban women, and this could be related to more limited access to preventive services.<sup>21</sup>

Socioeconomic factors may impact access to preventive services for rural residents. Previous studies have found that lack of insurance is significantly associated with decreased use of preventive services,<sup>12,22-24</sup> and rural women have historically been more likely to be uninsured than their urban peers.<sup>25</sup> Given that rural women have also been more likely than urban women to experience problems paying medical bills and to delay or forgo needed care because of cost,<sup>16</sup> out-of-pocket spending may limit their use of preventive services, and high uninsured rates may exacerbate this problem. Cost is a barrier to receipt of vaccinations<sup>26</sup> and mammograms,<sup>27</sup> while having private health insurance promoted receipt of breast cancer screening among rural women.<sup>28</sup> However, among the total U.S. population, eliminating costsharing has resulted in only select improvements in receipt of recommended preventive services.<sup>29,30</sup>

While multiple studies suggest that rural women may use preventive services at lower rates than urban women, this research has limitations. For example, some previous research examining rural women's use of preventive health services is dated, while other studies examined narrow populations (e.g., women with disabilities,<sup>12</sup> specific ages<sup>26</sup> or states<sup>27</sup> or did not include an urban comparison<sup>28</sup>). Additionally, it appears that sociodemographic factors could influence rural women's access to preventive services. This study provides a more current examination of national data to understand whether preventive health services differences among rural and urban women can be explained by health status and sociodemographic characteristics.

#### **METHODS**

This study aims to understand the preventive health service use of rural women over age 18 by addressing the following research questions:

• How do rural and urban women vary on receipt of preventive health services?

• What health status and sociodemographic factors are associated with receipt of preventive health services? Do these factors explain any observed differences between rural and urban women?

Data. This study used the National Health Interview Survey (NHIS), a nationally representative survey conducted by the National Center for Health Statistics (NCHS). The NHIS is designed to monitor the health of the U.S. population on a broad range of topics including health status, access barriers, health related behaviors, risk factors, and demographic and socioeconomic information.<sup>31</sup> The study population includes community-dwelling U.S. women for the years 2014 to 2016. For each year of the survey, about 19,000 women participated in the Sample Adult portion of the NHIS. Using three years of data provided a pooled sample of approximately 57,000 respondents. Because the NHIS does not contain a rural-urban indicator, we followed the process of the NCHS Research Data Center to link the Rural-Urban Continuum Codes (RUCC) to these data.<sup>32</sup>

*Variables.* The dependent variables in our analyses were preventive health services used by women, including receipt of cholesterol check, fasting blood sugar test, mammogram, and pap smear in the past year, and ever having received at least one dose of the HPV vaccine. Our primary independent variable was rural or urban residence based on county level designation of metropolitan statistical area (MSA) or non-MSA. Covariates in our multivariable analysis included factors previously associated with preventive service use, including age, race/ethnicity, marital status, educational attainment, reported health status, income as a percent of the federal poverty level (FPL), and health insurance source.

*Analysis.* We used bivariate and multivariable techniques to compare receipt of preventive health services among rural and urban women. At the bivariate level, we compared rural and urban women in 2014-2016 by sociodemographic characteristics and receipt of preventive health services. We used multivariable logistic regression models to estimate the odds of receiving a mammogram in the past year and the odds of ever receiving an HPV vaccine. We selected these measures for further analysis because they were less likely to be affected by differences between the recommended periodicity of the service and the single-year look back period available in the NHIS (see Table 1). Results are presented as odds ratios with 95 percent confidence intervals. We weighted our analyses to adjust for the sampling design of the NHIS. All statistical tests were completed in SUDAAN version 11 (Research Triangle Institute,

Maine Rural Health Research Center • April 2019

Research Triangle Park, NC) to adjust for clustering and to yield valid standard errors for weighted data. All reported differences are statistically significant at the p<.05 level.

To the extent possible with the NHIS data, we limited analysis for each preventive health service type to fit national standards and age range recommendations. We restricted preventive health services to specific categories of women as shown in Table 1.

### FINDINGS

Rural-urban differences in receipt of preventive *health services.* Across the services examined, rural women were less likely to receive a variety of preventive health than urban women. In the past year, rural women were less likely than urban women to have had their cholesterol checked, to have received a fasting blood sugar test, to have received a mammogram or pap smear, and to have ever received an HPV shot (Figure 1). About twothirds of all women received a cholesterol check from a health professional in the past year, but rural women were slightly but significantly less likely than urban women to have received a cholesterol check (67.8 percent vs. 71.7 percent). Among women between ages 21 and 65, slightly less than half (48.1) percent) of rural women received a pap smear in the past year compared to 55.6 percent of urban women. Rural women in both age categories (40-49 and 50-74) were less likely to receive a mammogram in the past year than urban women, however, there was a larger difference between older rural and urban women than younger women. Less than one-third of all women ages 18-34 had ever been vaccinated against HPV and only 27 percent of rural women had received this vaccine compared to 33 percent of urban women.

Health status and sociodemographic characteristics of women aged 18 and older in rural and urban *areas.* Compared to urban women, a greater proportion of rural women experienced fair or poor health status overall and other markers that put them at greater risk for chronic illness (Figure 2). Rural women were more likely than urban women to report that they were current cigarette smokers, that their overall health status was fair or poor, or that they were obese. As shown in Figure 2, 21.4 percent of rural women were current smokers compared to 12.8 percent of urban women. Over two-fifths (41.4 percent) of rural women reported a body mass index indicative of obesity compared to nearly one-third (32.1 percent) of urban women. Additionally, rural women were more likely to be unemployed, have income near or below the federal poverty level, and have public insurance

Table 1: National Standards for Preventive Screening by S	Service
---	---------

Preventive Service	Standard for Preventive Screen	Analytic Response
Mammogram	The U.S. Preventive Services Task Force (USPSTF) has recommendations for separate age groups; (a) women ages 40-49 choose whether to begin biennial mammography screenings; (b) women ages 50-74 are rec- ommended to have biennial mammography screenings. <sup>33</sup>	We examined the receipt of mammograms in the past year for women ages 40-49 and 50-74 sepa- rately, but we were unable to determine whether women ages 40-49 had a mammogram every other year.
Pap Smear	The USPSTF recommends women ages 21-65 have a cervical cancer screening every three years. <sup>33</sup>	We were able to examine whether women ages of 21-65 had received a cervical cancer screen- ing once in the past 12 months only, rather than whether women had received the screening within a three year interval.
HPV Vaccine	The HPV vaccine Gardasil was first approved by the FDA in 2006 and is recommended for females ages 9-26. <sup>34</sup>	Since our data includes individuals ages 18 and older, and the data (2014-16) came eight years after the vaccine was approved, we restricted our analyses to women ages 18-34.
Fasting Blood Sugar Test	The USPSTF recommends that individu- als ages 40-70 who are overweight or obese receive this screen for diabetes. <sup>33</sup>	We restricted our analysis to women ages 40-70 who have a body mass index (BMI) of 25 or over indicating overweight or a BMI of 30 or over indi- cating obesity.

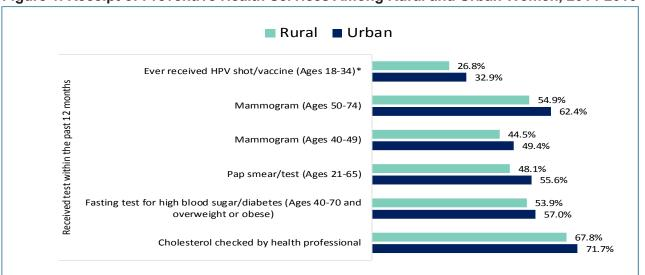
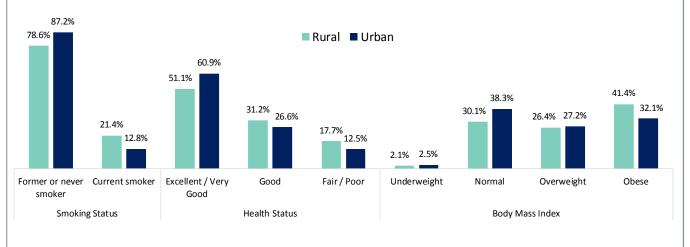


Figure 1. Receipt of Preventive Health Services Among Rural and Urban Women, 2014-2016

Data: National Health Interview Survey, 2014-16. Residence differences significant at p<.001





Data: National Health Interview Survey, 2014-16. Residence differences significant at p<.001

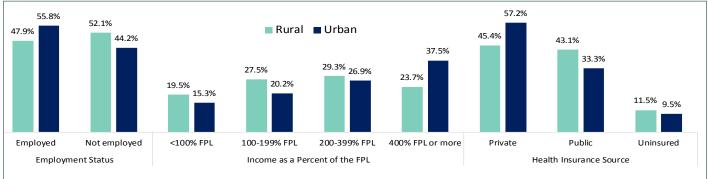
or be uninsured. For example, 43.1 percent of rural women had public sources of health insurance such as Medicaid compared to 33.3 percent of urban women (Figure 3).

*Factors associated with receipt of mammograms and HPV vaccines.* We used logistic regression to compare the odds of receiving a mammogram in the past year and the odds of ever receiving at least one dose of the HPV vaccine for rural versus urban women. When we controlled for age, race/ ethnicity, marital status, educational attainment, income, and health insurance status, rural women had significantly reduced odds of receiving a mammogram compared to urban women (Table 2). The odds of mammogram receipt in the past year were 11 percent lower for rural women ages 40-74 than urban (OR: 0.89; CI: 0.81, 0.98). Age 50 and over

and non-white race were associated with greater likelihood of receiving a mammogram in the past year, while being unmarried, having less than a college degree, low to moderate income, and being uninsured was associated with lower likelihood of receiving a mammogram.

Controlling for sociodemographic characteristics, the odds of ever receiving an HPV vaccine were 22 percent lower for rural women ages 18-34 than their urban peers (OR: 0.78; CI: 0.65, 0.93). Women between the ages of 18 and 25 and those who were unmarried had higher odds of ever having received the HPV vaccine, while being non-White, having less than a college degree, low to moderate income, and being uninsured were significantly associated with reduced odds of ever having received the HPV vaccine.





Data: National Health Interview Survey, 2014-16. Residence differences significant at p<.001

# Table 2. Logistic Regression Predicting Preventive Health Service Receipt for Rural and UrbanU.S. Women

Control Variables	Mammogram Received by Women Ages 40-74 in the Past Year O.R. (95% C.I)	HPV Vaccine Ever Received by Women Ages 18- 34 O.R. (95% CI)
Residence		
Urban	1.00	1.00
Rural	$0.89^{a}(0.81, 0.98)$	0.78 <sup>b</sup> (0.65, 0.93)
Age		
18-25		3.02° (2.63, 3.46)
26-34		1.00
40-49	1.00	
50-64	1.55° (1.42, 1.69)	
65-74	1.95° (1.72, 2.21)	
Race / Ethnicity		
White, not Hispanic	1.00	1.00
Black, not Hispanic	1.58° (1.42, 1.76)	$0.82^{a} (0.68, 0.97)$
Hispanic	1.29° (1.14, 1.46)	$0.76^{b}(0.64, 0.90)$
Other	0.99 (0.86, 1.15)	$0.59^{\circ}(0.48, 0.73)$
Marital Status		
Married	1.00	1.00
Unmarried	$0.88^{\circ}(0.82, 0.95)$	1.71 <sup>b</sup> (1.49, 1.95)
Education		
Less than high school	$0.79^{\circ}$ (0.69, 0.90)	$0.47^{\circ}(0.36, 0.60)$
High school or some college	0.77° (0.71, 0.83)	$0.69^{\circ}(0.60, 0.79)$
College degree or higher	1.00	1.00
Income		
<100% FPL	$0.56^{\circ}(0.49, 0.64)$	0.87 (0.71, 1.06)
100-199% FPL	0.58° (0.51, 0.64)	0.72° (0.60, 0.87)
200-399% FPL	0.73° (0.66, 0.80)	0.79 <sup>b</sup> (0.68, 0.93)
400% FPL or more	1.00	1.00
Source of Health Insurance		
Private	1.00	1.00
Public	0.93 (0.83, 1.04)	0.88 (0.74, 1.04)
Uninsured	0.31° (0.27, 0.36)	$0.49^{\circ}(0.40, 0.60)$

Data: National Health Interview Survey, 2014-16. Residence differences significant at p<.05<sup>a</sup>; p<.01<sup>b</sup>; p<.001<sup>c</sup>. Statistics are weighted to population level using weights provided with the NHIS.

*Limitations.* The NHIS is a cross-sectional survey, which does not allow us to draw conclusions about the timing of events or causal relationships in the data and only reflects circumstances during the time period examined. In addition, preventive health services are self-reported in the NHIS and may be subject to recall error by the respondent. However, there is no reason to suspect that systematic differences exist in recall between rural and urban respondents. The NHIS questions respondents whether they received several preventive health services within the past 12 months, rather than within the USPSTF recommended time frame. As a result, our findings may suggest lower adherence to USPSTF recommendations if the respondent did not receive the preventive health service in the past 12 months, but is still up-to-date based on the national standards. Finally, the NHIS only includes an indicator of ever receiving an HPV vaccine and does not provide information on number of doses, so we are unable to determine if women received the full two or three dose regimen recommended by age for highest efficacy.34

#### DISCUSSION

Despite intensive efforts in recent years to expand preventive service use, our bivariate findings show that rural women continue to lag behind urban women on receipt of an array of nationally recommended and other preventive services. This is of particular concern given that our findings suggest that rural women are more likely to have risk factors for ill-health (e.g., smoking and obesity) and, as shown by prior research, are at higher risk for cancer, heart disease, and other chronic illnesses compared with urban women.<sup>16-19</sup> Thus, lower receipt of preventive care services among rural women may represent a missed opportunity to prevent and/or identify and manage chronic illness at an earlier stage, and to reduce rural-urban disparities in women's morbidity and mortality.

Some differences in service use may be explained by rural-urban differences in demographic and economic characteristics such as race/ethnicity, marital status, education, poverty, and insurance coverage. However, our multivariable findings reveal that rural women remained at reduced odds of receiving a mammogram or HPV vaccine despite controlling for these characteristics. Other factors specific to rural communities may influence rural women's use of these particular preventive services. Provider supply may impact access and use of preventive services in rural areas, since rural areas are more likely to have health professional shortages than urban areas, limiting provider and service options for rural residents.<sup>35,36</sup> These provider shortages can lead to lengthy travel distances to access preventive services, which has been identified as a barrier to mammography for rural Missouri women,<sup>37</sup> to adherence to preventive guidelines for rural primary care patients in Missouri,<sup>38</sup> and to colorectal and mammography screening among American Indian and Alaska Native seniors.<sup>39</sup>

Culture in different rural areas may also limit rural women's access to preventive services. While not examined in this study, leaders of social networks in Appalachian Kentucky and Ohio described barriers to colorectal cancer screening as negative perception of the procedure and a lack of familiarity or access to the medical system generally.<sup>40</sup> Rural Wyoming women identified fear of a cancer diagnosis as a barrier to mammography screening.<sup>41</sup> Lastly, knowledge, understanding, or value of preventive services may drive rural women's use of preventive services. Past research has found that rural women have limited knowledge of HPV and future cancer risks stemming from the virus,<sup>42</sup> the need for colorectal cancer screening,<sup>40</sup> and the connection between preventive dental care and reduced pain and disease in the future.<sup>43</sup> In general, rural residence has been associated with lower perceived need for services even after controlling for measures known to be associated with evaluated need.<sup>44</sup> Other factors in rural areas may affect access to care including provider and community bias,<sup>45</sup> previous experiences with providers,<sup>46,47</sup> social norms and awareness,<sup>46,48</sup> and intimate partner relationships.47,49

To improve rural women's use of preventive health services, it is important to understand the reasons for their lower participation compared with urban women. For some services, it appears that socioeconomic factors such as education, income, or health insurance coverage may explain ruralurban differences, suggesting that reducing these access barriers may improve rural women's rates of service use. However, our study found that rural-urban differences persist for mammogram and HPV vaccine despite controlling for these factors. Further research is needed to understand what other factors may explain these differences in use of preventive health services and how to effectively provide outreach and education to rural women that will increase their use of mammograms and HPV immunizations. In addition, policies and programs designed to improve access to women's cancer screening and HPV participation, such as the National Breast and Cervical Cancer

Early Detection Program (NBCCEDP),<sup>50</sup> should target and assess rural women's participation. Recognizing this, the U.S. Department of Health and Human Services recently included a focus on rural providers in its four strategies for improving HPV vaccination coverage rates.<sup>51</sup> Some states have also explicitly targeted rural areas in their continued implementation of the NBCCEDP.<sup>52,53</sup> Further monitoring of these efforts and sharing of promising practices may help reduce rural-urban disparities in cervical cancer screening and receipt of HPV vaccinations.

#### REFERENCES

- 1. Office of Disease Prevention and Health Promotion. *Clinical Preventive Services*. 2019; <u>https://www.healthypeople.gov/2020/leading-health-indicators/2020-lhi-topics/Clinical-Preventive-Services</u>. Accessed April 16, 2019.
- 2. O'Leary ST, Barnard J, Lockhart S, et al. Urban and Rural Differences in Parental Attitudes About Influenza Vaccination and Vaccine Delivery Models. *J Rural Health*. Fall 2015;31(4):421-430.
- 3. Pignone M, Saha S, Hoerger T, Mandelblatt J. Cost-Effectiveness Analyses of Colorectal Cancer Screening: A Systematic Review for the U.S. Preventive Services Task Force. *Ann Intern Med.* Jul 16 2002;137(2):96-104.
- 4. Solberg LI, Maciosek MV, Edwards NM, Khanchandani HS, Goodman MJ. Repeated Tobacco-Use Screening and Intervention in Clinical Practice: Health Impact and Cost Effectiveness. *Am J Prev Med*. Jul 2006;31(1):62-71.
- 5. Moran AE, Odden MC, Thanataveerat A, et al. Cost-Effectiveness of Hypertension Therapy According to 2014 Guidelines. *N Engl J Med.* 2015;372(5):447-455.
- Maciosek MV, Edwards NM, Coffield AB, et al. Priorities among Effective Clinical Preventive Services: Methods. Am *J Prev Med.* Jul 2006;31(1):90-96.
- 7. Maciosek MV, Coffield AB, Flottemesch TJ, Edwards NM, Solberg LI. Greater Use of Preventive Services in U.S. Health Care Could Save Lives at Little or No Cost. *Health Aff* (*Millwood*).2010;29(9):1656-1660.
- 8. Mays GP, Smith SA. Evidence Links Increases in Public Health Spending to Declines in Preventable Deaths. *Health Aff (Millwood)*.2011;30(8):1585-1593.
- 9. National Center for Health Statistics. *Health, United States,* 2015: *With Special Feature on Racial and Ethnic Health Disparities.* Hyattsville, MD: National Center for Health Statistics;2016.
- 10. Partnership for Prevention. *Preventive Care: A National Profile on Use, Disparities, and Health Benefits.* Washington, DC: National Commission on Prevention Priorities;2007.
- 11. Woolf SH. A Closer Look at the Economic Argument for Disease Prevention. *JAMA*. Feb 4 2009;301(5):536-538.
- Horner-Johnson W, Dobbertin K, Iezzoni LI. Disparities in Receipt of Breast and Cervical Cancer Screening for Rural Women Age 18 to 64 with Disabilities. *Womens Health Issues*. 2015;25(3):246-253.
- 13. Miller JW, King JB, Joseph DA, Richardson LC. *Breast Cancer Screening among Adult Women* — *Behavioral Risk Factor Surveillance System, United States, 2010.* Atlanta, GA: Centers for Disease Control and Prevention;2012.

- Du P, Camacho F, McCall-Hosenfeld J, Lengerich E, Meyers CM, Christensen ND. Human Papillomavirus Vaccination among Adults and Children in 5 Us States. J Public Health Manag Pract. 2015;21(6):573-583.
- Walker TY, Elam-Evans LD, Singleton JA, et al. National, Regional, State, and Selected Local Area Vaccination Coverage among Adolescents Aged 13-17 Years - United States, 2016. MMWR Morb Mortal Wkly Rep. August 2017;66(33):874-882.
- National Center for Health Statistics. *Health, United States,* 2012: With Special Feature on Emergency Care. Hyattsville, MD: NCHS;2013.
- Talbot JA, Szlocek D, Ziller EC. *Implications of Rural Residence and Single Mother Status for Maternal Smoking Behaviors*. Portland, ME: University of Southern Maine, Muskie School of Public Service, Maine Rural Health Research Center;2015. PB-59.
- Matthews KA, Croft JB, Liu Y, et al. Health-Related Behaviors by Urban-Rural County Classification - United States, 2013. Morb Mortal Wkly Rep Surveill Summ. 2017;66(5):1-8.
- 19. Befort CA, Nazir N, Perri MG. Prevalence of Obesity among Adults from Rural and Urban Areas of the United States: Findings from Nhanes (2005-2008). *J Rural Health*. 2012;28:392-397.
- 20. Eberhardt M, Ingram D, Makuc D, et al. *Health, United States, 2001: Urban and Rural Chartbook.* Hyattsville, MD: National Center for Health Statistics.2001.
- 21. Singh G. Rural-Urban Trends and Patterns in Cervical Cancer Mortality, Incidence, Stage, and Survival in the United States, 1950-2008. *J Community Health*. 2012;37(1):217-223.
- 22. Barry J. The Relationship between the Supply of Primary Care Physicians and Measures of Breast Health Service Use. *J Womens Health*. 2017;26(5):511-519.
- Pazol K, Robbins CL, Black LI, et al. Receipt of Selected Preventive Health Services for Women and Men of Reproductive Age -- United States, 2011-2013. Morbidity and Mortality Weekly Review. Surveillance Summaries. 2017;66(20):1-31.
- 24. Sawyer AN, Kwitowski MA, Benotsch EG. Are You Covered? Associations between Patient Protection and Affordable Care Act Knowledge and Preventive Reproductive Service Use. *Am J Health Promot*. 2018;32(4):906-915.
- 25. U.S. Department of Health and Human Services, Health Resources and Services Administration, Maternal and Child Health Bureau. *Women's Health USA 2012: Rural and Urban Women*. Rockville, MD: U.S. Department of Health and Human Services;2013.
- 26. Monnat SM, Rhubart DC, Wallington SF. Differences in Human Papillomavirus Vaccination among Adolescent Girls in Metropolitan Versus Non-Metropolitan Areas: Considering the Moderating Roles of Maternal Socioeconomic Status and Health Care Access. *Maternal and Child Health Journal*. Feb 2016;20(2):315-325.
- 27. Wagner M, Anderson KH, Broxton L. Assessment of Barriers to Screening Mammograms for Rural, Poor, Uninsured Women and a Community Plan of Action. J Community Health Nurs. 2016;33(1):42-53.
- Peppercorn J, Houck K, Beri N, et al. Breast Cancer Screening Utilization and Understanding of Current Guidelines among Rural U.S. Women with Private Insurance. *Breast Cancer Res Treat*. Oct 2015;153(3):659-667.

- 29. Hong YR, Jo A, Mainous AG, 3rd. Up-to-Date on Preventive Care Services under Affordable Care Act: A Trend Analysis from Meps 2007-2014. *Med Care*. Aug 2017;55(8):771-780.
- Han X, Robin Yabroff K, Guy Jr GP, Zheng Z, Jemal A. Has Recommended Preventive Service Use Increased after Elimination of Cost-Sharing as Part of the Affordable Care Act in the United States? *Preventive Medicine*. 2015;78:85-91.
- 31. Botman SL, Moore TF, Moriarity CL, Parsons VL. Design and Estimation for the National Health Interview Survey, 1995-2004. *Vital and Health Statistics*. 2000;2(130).
- United States Department of Agriculture. Economic Research Service. Rural-Urban Continuum Codes Documentation. 2017; <u>https://www.ers.usda.gov/data-products/rural-urban-continuum-codes/documentation/</u>. Accessed October 24, 2017.
- U.S. Preventive Services Task Force. USPSTF A and B Recommendations by Date. 2018; <u>https://www. uspreventiveservicestaskforce.org/Page/Name/uspstf-aand-b-recommendations-by-date/</u>. Accessed May 24, 2018.
- Meites E, Kempe A, Markowitz LE. Use of a 2-Dose Schedule for Human Papillomavirus Vaccination -Updated Recommendations of the Advisory Committee on Immunization Practices. *MMWR Morb Mortal Wkly Rep.* 2016;65(49):1405-1408.
- 35. U.S. Department of Health and Human Services. Designated Health Professional Shortage Areas Statistics: Fourth Quarter of Fiscal Year 2017 Designated HPSA Quarterly Summary. Washington, DC: US DHHS, Health Resources and Services Administration, Bureau of Health Workforce; October 2017.
- Adams SA, Choi SK, Khang L, et al. Decreased Cancer Mortality-to-Incidence Ratios with Increased Accessibility of Federally Qualified Health Centers. *J Community Health*. Aug 2015;40(4):633-641.
- 37. Williams F, Jeanetta S, O'Brien DJ, Fresen JL. Rural-Urban Difference in Female Breast Cancer Diagnosis in Missouri. *Rural Remote Health*. Jul-Sep 2015;15(3):3063.
- Khoong EC, Gibbert WS, Garbutt JM, Sumner W, Brownson RC. Rural, Suburban, and Urban Differences in Factors That Impact Physician Adherence to Clinical Preventive Service Guidelines. J Rural Health. Winter 2014;30(1):7-16.
- 39. Towne SD, Jr., Smith ML, Ory MG. Geographic Variations in Access and Utilization of Cancer Screening Services: Examining Disparities among American Indian and Alaska Native Elders. *Int J Health Geogr.* Jun 9 2014;13:18.
- Schoenberg NE, Eddens K, Jonas A, et al. Colorectal Cancer Prevention: Perspectives of Key Players from Social Networks in a Low-Income Rural Us Region. *Int J Qual Stud Health Well-being*. 2016;11:30396.
- Purtzer MA, Overstreet L. Transformative Learning Theory: Facilitating Mammography Screening in Rural Women. Oncol Nurs Forum. Mar 01 2014;41(2):176-184.
- Mohammed KA, Subramaniam DS, Geneus CJ, et al. Rural-Urban Differences in Human Papillomavirus Knowledge and Awareness among Us Adults. *Prev Med.* 2018;109:39-43.
- Dodd VJ, Logan H, Brown CD, Calderon A, Catalanotto F. Perceptions of Oral Health, Preventive Care, and Care-Seeking Behaviors among Rural Adolescents. J Sch Health. 2014;84(12):802-809.

- Mayer ML, Slifkin RT, Skinner AC. The Effects of Rural Residence and Other Social Vulnerabilities on Subjective Measures of Unmet Need. *Med Care Res Rev.* Oct 2005;62(5):617-628.
- Zukoski AP, Thorburn S. Experiences of Stigma and Discrimination among Adults Living with HIV in a Low HIV-Prevalence Context: A Qualitative Analysis. *AIDS Patient Care STDS*. 2009;23(4):267-276.
- Ndikum-Moffor FM, Braiuca S, Daley CM, Gajewski BJ, Engelman KK. Assessment of Mammography Experiences and Satisfaction among American Indian/Alaska Native Women. Womens Health Issues. Nov-Dec 2013;23(6):e395-402.
- 47. Schoenberg NE, Kruger TM, Bardach S, Howell BM. Appalachian Women's Perspectives on Breast and Cervical Cancer Screening. *Rural Remote Health*. 2013;13(3):2452.
- Snell-Rood C, Hauenstein E, Leukefeld C, Feltner F, Marcum A, Schoenberg N. Mental Health Treatment Seeking Patterns and Preferences of Appalachian Women with Depression. *Am J Orthopsychiatry*. 2017;87(3):233-241.
- Dudgeon A, Evanson TA. Intimate Partner Violence in Rural U.S. Areas: What Every Nurse Should Know. Am J Nurs. May 2014;114(5):26-35; quiz 36, 48.
- 50. Centers for Disease Control and Prevention. *National Breast and Cervical Cancer Early Detection Program: About the Program.* 2019; https://www.cdc.gov/cancer/nbccedp/about. htm. Accessed March 25, 2019.
- U.S. Department of Health and Human Services. Strengthening the Effectiveness of National, State, and Local Efforts to Improve HPV Vaccination Coverage in the United States: Recommendations of the National Vaccine Advisory Committee. Washington, D.C.: National Vaccine Advisory Committee;2018.
- Miller JW, Hanson V, Johnson GD, Royalty JE, Richardson LC. From Cancer Screening to Treatment: Service Delivery and Referral in the National Breast and Cervical Cancer Early Detection Program. *Cancer*. 2014;120 Suppl 16(0 16):2549-2556.
- Inrig SJ, Higashi RT, Tiro JA, Argenbright KE, Lee SJC. Assessing Local Capacity to Expand Rural Breast Cancer Screening and Patient Navigation: An Iterative Mixed-Method Tool. *Eval Program Plann*. 2017;61:113-124.