

Missouri University of Science and Technology Scholars' Mine

Physics Faculty Research & Creative Works

Physics

01 Aug 2017

# (e,2e) Ionization Studies of N<sub>2</sub> at Low to Intermediate Energies from a Coplanar Geometry to the Perpendicular Plane

Ahmad Sakaamini

Matthew Harvey

Sadek Amami

Andrew James Murray

et. al. For a complete list of authors, see https://scholarsmine.mst.edu/phys\_facwork/1736

Follow this and additional works at: https://scholarsmine.mst.edu/phys\_facwork

Part of the Physics Commons

### **Recommended Citation**

A. Sakaamini et al., "(e,2e) Ionization Studies of N<sub>2</sub> at Low to Intermediate Energies from a Coplanar Geometry to the Perpendicular Plane," *Journal of Physics: Conference Series*, vol. 875, no. 7, Institute of Physics - IOP Publishing, Aug 2017.

The definitive version is available at https://doi.org/10.1088/1742-6596/875/7/062006



This work is licensed under a Creative Commons Attribution 3.0 License.


This Article - Conference proceedings is brought to you for free and open access by Scholars' Mine. It has been accepted for inclusion in Physics Faculty Research & Creative Works by an authorized administrator of Scholars' Mine. This work is protected by U. S. Copyright Law. Unauthorized use including reproduction for redistribution requires the permission of the copyright holder. For more information, please contact scholarsmine@mst.edu.

### PAPER • OPEN ACCESS

## (e,2e) Ionization Studies of $\rm N_2$ at Low to Intermediate Energies from a Coplanar Geometry to the Perpendicular Plane

To cite this article: Ahmad Sakaamini et al 2017 J. Phys.: Conf. Ser. 875 062006

View the article online for updates and enhancements.



### IOP ebooks<sup>™</sup>

Bringing you innovative digital publishing with leading voices to create your essential collection of books in STEM research.

Start exploring the collection - download the first chapter of every title for free.

### (e,2e) Ionization Studies of N<sub>2</sub> at Low to Intermediate Energies from a Coplanar Geometry to the Perpendicular Plane.

### Ahmad Sakaamini\*, Matthew Harvey\*, Sadek Amami<sup>†</sup>, Andrew James Murray\*<sup>1</sup>, Don Madison<sup>†</sup> and Chuangang Ning<sup>£</sup>

Photon Science Institute, School of Physics & Astronomy, University of Manchester, Manchester M13 9PL, UK. Department of Physics, Missouri Science & Technology, Missouri, Rolla, MO 65409, USA. <sup>f</sup> Dept. of Physics, State key lab of low dimensional quantum physics, Tsinghua University, Beijing 100084, China.

Synopsis. The progress of experimental and theoretical measurements for (e,2e) ionization cross sections from Nitrogen molecules is presented. Results are given for energies from  $\sim 10 \text{ eV}$  above the ionization potential (IP) through to ~100 eV above the IP for the  $3\sigma_g$ ,  $1\pi_u$  and  $2\sigma_g$  states.

Ionization triple differential cross sections (TDCS) have been determined experimentally and theoretically for neutral N2 over a range of geometries and energies, from a coplanar geometry through to the perpendicular plane. Data were obtained at incident electron energies from  $\sim 10 \text{ eV}$  to  $\sim 100 \text{ eV}$  above the ionization potential (IP) of the  $3\sigma_{g},\ 1\pi_{u}$  and  $2\sigma_{g}$  states, using equal and non-equal outgoing electron energies, and using symmetric and asymmetric geometries. Data were taken with the incident electron beam in the scattering plane ( $\psi = 0^\circ$ ), as well as at angles  $\psi = 45^{\circ}$  and  $\psi = 90^{\circ}$  (see figure 1).

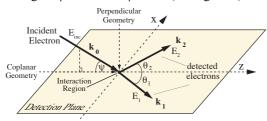


Figure 1. The (e,2e) geometry for these experiments. The incident electron can move from a coplanar geometry ( $\psi = 0^{\circ}$ ) to the perpendicular plane ( $\psi = 90^{\circ}$ ) while the analyzers rotate in the detection plane.

The measured differential cross sections at a given energy were inter-normalized to each other by linking the data through a set angle. Binding energy spectra were obtained at each energy, so relative cross sections could be obtained for the different ion states. An example of binding energy spectra is shown in figure 2 at three different incident electron angles, for outgoing electrons having 4.6 eV energy.

The experimental data are compared to new calculations using various distorted wave methods, and differences between theory and experiment are discussed. New results for non-equal angles in a coplanar geometry are also presented, where one of the analyzers is fixed in position ( $\theta_1$  = constant) while the second ( $\theta_2$ ) sweeps around the detection plane. Results from these studies are linked to the symmetric results through their common angle when  $(\theta_1 = \theta_2)$ , so that all data are then normalized to each other at a given energy.

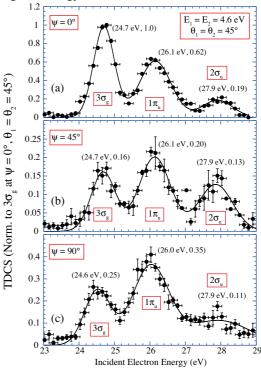


Figure 2. Binding energy spectra for outgoing electrons with 4.6 eV energy in a symmetric geometry, for the electron gun at different angles [1].

The progress of these combined experimental and theoretical studies will be presented.

#### References

[1] A Sakaamini et al. 2016 J Phys B 49 195202

<sup>1</sup>E-mail: Andrew.Murray@manchester.ac.uk

