

Georgia Southern University Digital Commons@Georgia Southern

Armstrong Athletics Awards & Honors

Armstrong Athletics

2002

2001-2002 AASU Athletics Year in Review

Armstrong State University

Follow this and additional works at: https://digitalcommons.georgiasouthern.edu/armstrong-athletics-awards

Recommended Citation

Armstrong State University, "2001-2002 AASU Athletics Year in Review" (2002). *Armstrong Athletics Awards & Honors.* 3. https://digitalcommons.georgiasouthern.edu/armstrong-athletics-awards/3

This article is brought to you for free and open access by the Armstrong Athletics at Digital Commons@Georgia Southern. It has been accepted for inclusion in Armstrong Athletics Awards & Honors by an authorized administrator of Digital Commons@Georgia Southern. For more information, please contact digitalcommons@georgiasouthern.edu.



Armstrong Atlantic State University 2001–2002 Athletics Year In Review

Pirates Finish 2nd In NCAA In Women's Tennis Eight AASU Athletes Earn All-America Honors Volleyball, Softball, Golf and Men's & Women's Tennis Advance To NCAA Championships Sells, Golopencza Earn PBC Player of the Year Honors

Volleyball

Final PBC Standings

| <u>SCHOOL</u> | PBC | <u>ALL</u> |
|-----------------|-------------|------------|
| North Florida | 14-0 | 26-8 |
| AASU | <i>11-3</i> | 29-10 |
| USC Spartanburg | 11-3 | 25-8 |
| USC Aiken | 7-7 | 19-12 |
| UNC Pembroke | 6-8 | 19-15 |
| Lander | 4-10 | 15-21 |
| Francis Marion | 3-11 | 8-23 |
| Augusta State | 0-14 | 2-33 |

NCAA II South Regional

No. 4 AASU def. No. 5 USCS, 3-0 (30-28, 33-31, 30-27) No. 1 Tampa def. AASU, 3-0 (30-10, 30-25, 30-23) The Armstrong Atlantic State volleyball squad made its second trip to the NCAA Championships in as many seasons, advancing to the semifinals of the 2001 South Regional in Tampa, Fla., defeating USC Spartanburg in the first round but falling to the host Tampa Spartans.

Building on the momentum generated by the 2000 season, the Pirates continue to make history under head coach Alan Segal. AASU duplicated its 2000 record in 2001, going 29-10. AASU finished the regular season tied for second in the PBC, but advanced to the PBC Tournament championship match for the third straight season.

Several AASU players made their mark on the Pirate record books in 2001. Junior setter Erin Melius became the Pirates' all-time assist leader, notching her 2,583rd career assist in the first weekend of action. Melius has 3,874 assists in three seasons with the Pirates. Junior outside hitter Sarah Haynes recorded her 1,000th career kill in the NCAA South Regional against USC Spartanburg and ranks second all-time in AASU history with 1,015 kills. Haynes will enter her senior season needing just 72 kills to become AASU's all-time kill leader. Junior Sofie Hakansson set single-season records in 2001 in digs (428) and service aces (84).

Melius, Haynes and Hakansson all earned All-PBC and AVCA All-South Region honors in 2001, while junior Shelley Weekes was named to the Verizon Academic All-District III team. The Pirates return all 11 players from last season's squad for 2002.

AASU PBC All-Conference Honors

Sarah Haynes Erin Melius Sofie Hakansson

All-PBC Tournament Honors

Sofie Hakansson Erin Melius

PBC Player of the Week

Sofie Hakansson (Oct. 16, 2000)

AVCA South Region Honors

Sarah Haynes Erin Melius Sofie Hakansson

Verizon Academic All-District III Volleyball

Shelley Weekes (Second Team)

Daktronics All-South Region Honors

Sarah Havnes (Second Team)

Other Tournament Honors

AASU/Chatham Orthopaedics All-Tournament

Sarah Haynes


Sofie Hakansson

Texas Woman's Labor Day Classic All-Tournament

Erin Melius

Catawba adidas Invitational All-Tournament

Sarah Haynes (MVP)



Individual Leaders

Hitting Percentage Sofie Hakansson, .294 (6th PBC) Sarah Haynes, .279 (9th PBC)

Kills per game

Sofie Hakansson, 3.17 (7th PBC) Sarah Haynes, 3.10 (9th PBC)

Service Aces per game Sofie Hakansson, 0.64 (4th PBC, 26th NCAA DII))

Blocks per game Sarah Haynes, 1.02 (4th PBC)

Assists per game Erin Melius, 11.27 (3rd PBC)

<u>Digs per game</u> Sofie Hakansson, 3.27 (4th PBC)

Team Statistics

Hitting Percentage .228 (3rd PBC)

Kills per game 14.73 (3rd PBC)

Service Aces per game 2.72 (1st PBC, 22nd NCAA DII)

Blocks per game 2.31 (3rd PBC)

Assists per game 13.20 (3rd PBC)

Digs per game 16.98 (2nd PBC)



Junior Sarah Haynes elevates for a kill during the 2001 PBC Tournament. Haynes is one of only two AASU players to reach the 1,000 kill plateau.

Men's Basketball

Final PBC Standings NORTH DIVISION

| School | PBC | <u>All</u> |
|-----------------|------------|------------|
| Augusta State | 14-15 | 22-8 |
| UNC Pembroke | 8-11 | 12-15 |
| USC Spartanburg | 8-11 | 11-16 |
| USC Aiken | 7-12 | 12-16 |
| Lander | 6-13 | 11-17 |
| Francis Marion | 2-17 | 4-23 |

SOUTH DIVISION

| <u>500111 DI VISI</u> | <u>U11</u> | |
|-----------------------|-------------|------------|
| School | PBC | <u>All</u> |
| Clayton State | 15-4 | 19-9 |
| Columbus State | 13-6 | 19-9 |
| Kennesaw State | 13-6 | 20-10 |
| GC&SU | 10-9 | 15-12 |
| North Florida | 10-9 | 13-14 |
| <i>AASU</i> | <i>8-11</i> | 13-15 |
| | | |

The AASU men's basketball team finished the 2001-2002 season with a 13-15 overall record under interim head coach John Marhefka, advancing to the PBC Tournament Quarterfinals.

Having to replace four seniors, including two-time All-America Robert Campbell, proved to be a tough task as no AASU player averaged more than 10 points a game during the year, but six different players averaged eight points a game, led by senior forward Willard Winn's 9.6 points and senior guards Mick Jordan and **Donta Humphries**, who each averaged 9.4 points.

Jordan capped his four-year Pirate career by becoming AASU's all-time threepoint leader, canning a three against UNF on February 6 to break the record and ending his career with 183 three-pointers.

Among the season's highlights included a last-second three-point shot by junior Brian Hobbs that gave the Pirates a 79-76 win over rival Columbus State on January 12, and Lamarr Chears' layup in the final minute gave AASU a 53-51 win over cross-town rival Savannah State.

The Pirates will go into 2002-2003 with a new head coach in Jeff Burkhamer. Burkhamer was hired on June 10, six days after John Marhefka departed to take the head men's basketball coaching position at Slippery Rock.

Scoring



Burkhamer Named AASU Head Coach

SAVANNAH, Ga. (June 10) – Jeff Burkhamer, former associate head coach at Marshall University, has accepted the head men's basketball coaching position at Armstrong Atlantic State University, announced today by AASU Athletic Director Dr. Eddie Aenchbacher.

Burkhamer, 40, becomes the ninth head coach of AASU men's basketball since the school moved to four-year status in 1966-67 and follows the departure of John Marhefka, who left the Pirates to take the head coaching position at Slippery Rock.



A native of Williamstown, West Virginia, Burkhamer had been at Marshall University for four seasons under head coach Greg White, first as an assistant coach and then, in 2001-2002, as associate head coach. While at Marshall, Burkhamer helped the Thundering Herd to a 70-44 record in four seasons in Mid-American Conference play.



Prior to joining Marshall, Burkhamer served as the head coach at Santa Fe Community College in Gainesville, Fla., leading the Saints to two Mid-Florida Conference titles. He earned National Junior College Coach of the Year honors by College Sport Magazine in 1995-96 as the Saints set a school record with a 28 wins and also won 21 straight games to begin the season, finishing the year with a 28-4 record. In four seasons, the Saints went 97-31 under coach Burkhamer.

"We are very fortunate to find a new head coach with such a successful background in Jeff Burkhamer to join us at Armstrong Atlantic State University," Dr. Aenchbacher said. "His record speaks for itself at all levels of basketball - college and professional - and we're extremely excited to be able to harness his talents to lead the Pirates in 2002-2003."

Ashley Dearing Cup Winner Mick Jordan (Also 2000-2001 winner)

Individual Leaders

Willard Winn, 9.6 (30th PBC) Rebounding Bart Westgeest, 6.1 rpg (t11th PBC) Willard Winn, 6.0 (t13th PBC) Field Goal Percentage Lamarr Chears, .533 (5th PBC) Bart Westgeest, .522 (6th PBC) Willard Winn, .480 (13th PBC) Assists Donta Humphries, 4.11 apg (t5th PBC) Steals Donta Humphries, 2.11 spg (t3rd PBC) Mick Jordan, 1.46 spg (t14th PBC) 3-Point FG Percentage Mick Jordan, .404 (7th PBC) 3-Point FG Made Per Game Mick Jordan, 1.96 (11th PBC) **Blocked Shots** Willard Winn, 2.07 bpg (2nd PBC, T24th NCAA) Assist/Turnover Ratio Donta Humphries, 1.34 (10th PBC) Robert Campbell, 1.20

(14th PBC)

Team Statistics

Scoring Offense 67.6 ppg (9th PBC) Scoring Defense 67.2 ppg (2nd PBC) Scoring Margin +0.4 (7th PBC) Field Goal % .440 (6th PBC) Free Throw % .700 (7th PBC) FG % Defense .424 (4th PBC) 3-Point FG % .352 (4th PBC) 3-Point FG % Defense .341 (5th PBC) Rebounding Offense 34.4 rpg (8th PBC) Rebounding Margin -1.9 (9th PBC) **Blocked Shots** 3.50 bpg (7th PBC) Assists 12.93 apg (10th PBC) <u>Steals</u> 8.18 spg (5th PBC) Turnover Margin +1.04 (5th PBC) Assist/Turnover Ratio 0.82 (9th PBC) 3-Point FG Made

5.00 (12th PBC)

2001-2002 AASU Athletics Year In Review Women's Basketball

Final PBC Standings

| MOKITI DI VISIO | <u> </u> | |
|-----------------|------------|------------|
| School | PBC | <u>All</u> |
| USC Aiken | 16-3 | 22-6 |
| Francis Marion | 12-7 | 16-11 |
| UNC Pembroke | 12-7 | 18-9 |
| Augusta State | 5-14 | 10-16 |
| USC Spartanburg | 4-15 | 6-21 |
| Lander | 1-18 | 2-25 |

SOUTH DIVISION

| School | PBC | <u>All</u> |
|----------------|-------------|------------|
| Kennesaw State | 13-6 | 17-10 |
| North Florida | 13-6 | 20-9 |
| Columbus State | 12-7 | 21-11 |
| GC&SU | 11-8 | 19-12 |
| Clayton C&SU | 8-11 | 13-15 |
| AASU | <i>7-12</i> | 11-18 |

The Armstrong Atlantic State women's basketball squad endured its third straight season below .500 in 2001-2002, but ended the season on a historic run at the Peach Belt Conference Tournament, becoming the first No. 6 seed to win two games in the league's postseason tournament and advance to the PBC Tournament semifinals.

AASU entered the tournament as the No. 6 seed from the South Division, but knocked off the No. 2 seed from the North Division, UNC Pembroke, 82-73 and then beat the top-seeded team from the South, Kennesaw State, for the second time in a week, 62-57, to earn a berth in the semifinals.

The Lady Pirates played hard, but lost to the eventual PBC Tournament champion GC&SU Lady Bobcats, 72-64.

Junior Zandrique Cason averaged a double-double (15.4 ppg, 10.6 rpg) for the second consecutive season - only the second player in AASU history to accomplish the feat - and led the PBC in rebounding for the second straight year as well. Cason earned All-PBC and All-PBC Tournament honors, becoming the first AASU women's basketball player to earn back-to-back All-PBC honors since Yolanda Oliver in 1992-93 and 1993-94.

Senior Lexie Martin capped a great four-year career for the Lady Pirates in 2001-2002, scoring her 1,000th point at Kennesaw State on Feb. 2 and finished her playing days at AASU as the Lady Pirates' all-time free throw shooter and fourth all-time leading scorer with 1,119 points. Martin was also the AASU President's Cup award winner in 2001-2002, given to the top male and female student-athlete at Armstrong Atlantic State.

PBC All-Conference Honors

Zandrique Cason (Second Team)

PBC All-Tournament Honors

Zandrique Cason

PBC Player of the Week

Zandrique Cason (Jan. 14, 2002)

Tournament Honors

AASU/Chatham Orthopaedics All-Tournament Shanetra Hodge

2002 AASU President's Cup Winner

Lexie Martin



zanarique Cason (left) has scored 881 points and grabbed 577 rebounds in her two seasons at AASU and has led the Peach Belt Conference in rebounding each of her two years.



Individual Leaders

Scoring
Zandrique Cason, 15.4
(7th PBC)
Rebounding
Zandrique Cason, 10.6
(1st PBC, 21st NCAA)
Shaletra Hodge, 5.7 (18th PBC)
Assists
Marloes Renskers, 3.38
(13th PBC)

Free Throw Percentage
Lexie Martin, .767 (7th PBC)
Steals

Lexie Martin, 2.19 (8th PBC) 3-Point FG Percentage Lexie Martin, .308 (13th PBC) Kristin Brewer, .307 (14th PBC)

Blocked Shots
Zandrique Cason, 1.07

(8th PBC)

Rachel Baker, 1.04 (10th PBC) Assist/TO Ratio

Marloes Renskers, 1.13 (13th PBC)

Offensive Rebounds

Zandrique Cason, 3.34 (7th PBC)

Lori Green, 2.54 (12th PBC) Defensive Rebounds


Zandrique Cason, 7.28 (1st PBC)

Shaletra Hodge (left) and her twin sister Shanetra Hodge combined to average 16.1 points and 9.8 rebounds per game in 2001-2002, their first season as Lady Pirates. The Hodges are the first pair of twin sisters to play women's basketball at AASU.

Team Statistics

Scoring Offense 61.9 ppg (11th PBC) Scoring Defense 64.7 ppg (5th PBC) Scoring Margin -2.8 (10th PBC) Field Goal % .400 (9th PBC) Free Throw % .634 (11th PBC) FG % Defense .380 (4th PBC) 3-Point FG % .288 (10th PBC) 3-Point FG % Defense .311 (7th PBC) Rebounding Offense 41.4 rpg (4th PBC) Rebounding Defense 37.0 rpg (5th PBC) Rebounding Margin +4.4 (4th PBC, 46th NCAA) **Blocked Shots** 3.07 bpg (6th PBC) Assists 12.79 apg (12th PBC) <u>Steals</u> 8.90 spg (11th PBC) Turnover Margin -4.17 (12th PBC) Assist/TO Ratio 0.58 (11th PBC) Offensive Rebounds 14.14 (8th PBC) Defensive Rebounds 27.28 (3rd PBC) 3-Point FG Made

4.14 (8th PBC)



Baseball

Final PBC Standinas

| School | PBC | <u>All</u> |
|-----------------|------------|--------------|
| Kennesaw State | 25-5 | 46-13 |
| North Florida | 23-7 | 40-16 |
| Columbus State | 21-9 | 48-15 |
| GC&SU | 20-10 | 36-18 |
| USC Aiken | 16-14 | 37-19 |
| Augusta State | 13-16 | 30-24 |
| Francis Marion | 13-17 | 26-27 |
| <i>AASU</i> | 11-18 | <i>34-21</i> |
| UNC Pembroke | 9-21 | 25-29-1 |
| Lander | 7-22 | 19-29 |
| USC Spartanburg | 5-24 | 21-34 |

AASU PBC All-Conference

David Harriman (Catcher) Kirk Nordness (Outfield) Mike Roga (Pitcher)

PBC Player of the Week

Stacy Bennett (Feb. 18, 2002) David Harriman (March 5, 2002)

PBC Pitcher of the Week

Brian Allen (Feb. 18, 2002) Mike Roga (March 11, 2002)

ABCA South Atlantic All-Region

David Harriman (First Team - Catcher) Kirk Nordness (First Team - Outfield) Mike Roga (First Team - Pitcher)

ABCA DII All-America

David Harriman (First Team - Catcher)

Verizon Academic All-District III

David Harriman (First Team - Catcher) Matt Easterwood (First Team - DH)

Akadema Small College All-America

David Harriman (First Team - Catcher)

2002 AASU President's Cup Winner

Matt Easterwood

SLAM! Canadian Player of the Week

David Harriman (February 8, 2002) Mike Roga (March 11, 2002)

Louisville Slugger National POTW

Mike Roga (March 11, 2002)

2002 AASU Draftees/FA Signees

Mike Roga (Round 12 - Toronto Blue Jays) Kirk Nordness (Round 12 - Oakland A's) David Harriman (Round 17 - Oakland A's) Brian Allen (Free Agent - Tampa Devil Rays)

The Pirate baseball squad climbed as high as No. 3 in the nation in 2002 before finishing with a 34-21 record, the 23rd consecutive winning season for head coach Joe Roberts and the AASU baseball squad.


The hot start by the Pirates included taking two of three games from Division I competition at the 2002 Memorial Health Diamond Classic. AASU defeated the University of Connecticut, 9-8, in 10 innings on a solo home run by senior catcher David Harriman. The Pirates then knocked off their in-state rivals, the University of Georgia, 7-6 in 11 innings in front of the largest crowd (3,115) to ever witness a baseball game featuring an NCAA Division II squad.

Harriman put together a spectacular season for the Pirates in 2002, earning first-team ABCA DII All-America and second-team

Verizon Academic All-America honors. Harriman compiled a 41-game hitting streak to begin the season, the longest singleseason hitting streak in NCAA DII history.

Junior righthander Mike Roga put together a fine season as well, highlighted by a 1-0 no-hitter of Northwest Missouri State on March 5 that earned the ace Louisville Slugger National and SLAM! Sports Canadian Player of the Week honors.

Senior Kirk Nordness earned All-Conference and All-Region honors as well and finished his career with a .373 average, the fifth-best career average in AASU history.







3,115 people attended the final game of the 2002 Memorial Health Diamond Classic between AASU and Georgia, the largest crowd ever to see a DII team play.

Senior Kirk Nordness (left) holds the fifthhighest career batting average in AASU history (.374).

Team Statistical Rankings

Batting Average .339 (1st PBC, 17th NCAA) Slugging Percentage .493 (3rd PBC, 41st NCAA) On-Base Percentage .409 (4th PBC) **ERA**

3.75 (4th PBC, 20th NCAA) Zach Shelnutt, 6 (t3rd PBC, t33rd Fielding .958 (4th PBC, 28th NCAA)

Scoring

7.4 runs/gm (4th PBC, 39th NCAA) Home Runs

52, 0.93 hr/gm (5th PBC, 43rd NCAA) Stolen Bases

56-81, 1.00 sb/gm (9th PBC) **Doubles**

106, 1.89 dbl/gm (8th PBC)

Individual Statistical Leaders

Batting Average David Harriman, .412 (3rd PBC, 61st NCAA) Kirk Nordness, .374 (t8th PBC) Slugging Percentage David Harriman, .671 (5th PBC) Kirk Nordness, .626 (9th PBC) On Base Percentage David Harriman, .455 (t5th PBC) Kirk Nordness, .450 (7th PBC) <u>Hits</u> David Harriman, 94 (t1st PBC) Runs Batted In

David Harriman, 69 (t3rd PBC, 22nd NCAA)

Triples Chris Boaen, 6 (t1st PBC, 32nd NCAA) Home Runs David Harriman, 14 (t5th PBC) Kirk Nordness, 12 (t8th PBC) Total Bases David Harriman, 153 (4th PBC) Kirk Nordness, 129 (10th PBC) Toughest To Strike Out David Harriman, 15.2 (t34th NCAA) Wins Mike Roga, 10 (t4th PBC, t22nd NCAA)

Jason Olson, 3 (t8th PBC) **ERA** Mike Roga, 3.00 (7th PBC, 63rd NCAA) Brian Állen, 3.35 (10th PBC) Opponent's BA Mike Roga, .234 (5th PBC) **Strikeouts** Mike Roga, 109 (3rd PBC) Brian Allen, 97 (5th PBC, 20th NCAA K/9 ip 10.5)

NCAA)

Softball

Final PBC Standinas

| | | _ |
|-----------------|------------|--------------|
| SCHOOL | PBC | <u>ALL</u> |
| North Florida | 17-1 | 38-11 |
| AASU | 15-2 | 40- 7 |
| Kennesaw State | 12-5 | 49-12 |
| USC Spartanburg | 11-5 | 35-10 |
| GC&SU | 13-6 | 33-19 |
| Augusta State | 8-12 | 35-18 |
| Columbus State | 8-12 | 26-18 |
| Francis Marion | 7-12 | 35-20 |
| USC Aiken | 6-14 | 25-26 |
| Lander | 5-15 | 31-31 |
| UNC Pembroke | 1-19 | 11-35-1 |

NCAA II South Atlantic Regional

AASU 2, Lenoir-Rhyne 1 (8 innings) Kennesaw State 4, AASU 3 (8 innings) North Florida 4, AASU 3

AASU PBC All-Conference Honors

Annie Sells (Player of the Year) Stacey Richardson

Stacy Oliver

PBC Player of the Week

Stacey Richardson (March 19, 2002)

PBC Pitcher of the Week

Annie Sells (March 5, March 11, March 19, April 15, 2002)

All-PBC Tournament Team

Annie Sells Stacev Richardson Diana Corwin

NFCA DII All-American

Annie Sells (Second Team) Stacey Richardson (Second Team)

NFCA DII Player of the Week

Annie Sells (March 27& April 17, 2002)

NFCA All-South Atlantic Region

Annie Sells (First Team) Stacey Richardson (First Team) Stacy Oliver (First Team)

Verizon Academic All-District III

Breon Michel (Second Team)

Final NFCA Division II Rank

No 16

Other Tournament Honors

FMU Invitational Annie Sells (MVP)

Strikeouts:

Starts: 106

Annie Sells' PBC Records

Complete Games: 95

| | COMPLETE CHILIES. |
|-----------------------|----------------------|
| Game: 16, three times | <u>Wins</u> : 86 |
| Season: 267, 2002 | Innings Pitched: 694 |
| Career Total: 875 | Walks Allowed: 249 |
| Career/7 inn.: 8.83 | Shutouts: 47 |
| Other Career Records | Wild Pitches: 76 |
| Appearances: 113 | No-Hitters: 13 |

The 2002 AASU softball squad compiled a 40-7 record and returned to the NCAA Championships for the second time in the program's brief five-year history, advancing to the 2002 South Atlantic Regional semifinals.

Led by two-time NFCA Division II All-America pitcher Annie Sells and NFCA DII All-America left fielder Stacey Richardson, the Pirates began the year 17-1 and ascended to No. 2 in the nation. AASU finished second in the Peach Belt Conference and was runner-up in the 2002 Peach Belt Conference Tournament, winning two games on the final day to reach the championship game.

Sells put together a fantastic season to close out her stellar four-year career at AASU. Twice she earned NFCA Division II Player of the Week honors in 2002 and was named the PBC Player

of the Year for the second time in her career. The Chattanooga, Tenn., native finished her career holding 12 PBC pitching records and ranks all-time in NCAA DII history in home runs, strikeouts per seven innings, shutouts and wins.

Richardson led a trio of transfers from the University of Georgia who infused instant offense into the Pirate attack. The sophomore set school records in home runs (16) - leading the nation - and RBI (56) in 2002 and, along with shortstop Lindsay Phillips and All-PBC Tournament catcher Diana Corwin, helped the Pirates finish the year ranked No. 16 in the nation.

Individual Statistical Leaders

Batting Average

Annie Sells, .418 (3rd PBC, 45th NCAA) Stacev Richardson, .394 (6th PBC)

Slugging Percentage

Stacey Richardson, .864 (2nd PBC, 5th NCAA)

Annie Sells, .788 (3rd PBC, 11th NCAA)

On-Base Percentage

Stacey Richardson, .460 (t6th PBC)

Doubles

Annie Sells, 0.32/gm (5th PBC, 30th NCAA) Wins

Home Runs

Stacey Richardson, 0.34/gm (1st PBC, 1st

NCAA) Annie Sells, 0.28/gm (2nd PBC, 5th NCAA)

Runs Batted In

Stacey Richardson, 1.19/gm (2nd PBC, 9th NCAA) Annie Sells, 0.98/gm

(5th PBC, 30th NCAA)

Team Statistical Rankings

Batting Average .306 (4th PBC)

Slugging Percentage

.472 (1st PBC, 9th NCAA)

ERA

0.92 (2nd PBC, 6th NCAA)

<u>Fielding</u>

.972 (t1st PBC, 6th NCAA)

Scoring

5.56 runs/gm (2nd PBC, 11th NCAA)

Home Runs

43, 0.91 hr/gm (1st PBC, 2nd NCAA)

Stolen Bases


41-51, 0.87 sb/gm (5th PBC)

Doubles

65, 1.38 dbl/gm (7th PBC)

Winning Percentage

40-7, .851 (1st NCAA)



Annie Sells, 0.72 (2nd PBC, 7th NCAA) Delaney Warrian, 0.88 (5th PBC) Katy Perkins, 1.43 (9th PBC)

Opponent's Batting Average

Annie Sells, .139 (2nd PBC) Delaney Warrian, .171 (3rd PBC)

Katy Perkins, .213 (10th PBC)

Strikeouts

Annie Sells, 267, 10.2 k/7 inn (1st PBC, 2nd NCAA)

Annie Sells, 22 (2nd PBC, t23rd NCAA)

Annie Sells, 3 (t2nd PBC, t9th NCAA)



Men's Tennis

Final PBC Standings

| SCHOOL | PBC | <u>ALL</u> |
|-----------------|------------|------------|
| North Florida | 7-0 | 22-7 |
| Lander | 6-0 | 18-4 |
| Francis Marion | 6-2 | 17-8 |
| AASU | <i>4-3</i> | 13-12 |
| USC Spartanburg | 4-3 | 13-7 |
| GC&SU | 2-5 | 8-12 |
| Columbus State | 2-6 | 5-12 |
| Augusta State | 1-7 | 11-12 |
| USC Aiken | 1-7 | 8-10 |

NCAA II Mid-Atlantic Regional

No. 2 AASU def. No. 3 Anderson, 5-2 No. 1 Lander def. AASU 5-1

The AASU men's tennis team finished just one game over .500 at 13-12, but won several huge matches late in the season to keep alive their streak of consecutive NCAA Championships appearance, earning their eighth straight berth into the postseason.

The Pirates entered the Peach Belt Conference championships needing two wins to qualify for postseason and knocked off No. 18-ranked USC Spartanburg, 5-1, and No. 12-ranked Francis Marion, 5-4, to finish third at the conference touranment and earn a berth in the Mid-Atlantic regional. There, AASU knocked off No. 15-ranked Anderson College, 5-1, but lost to Lander, 5-1.

A duo of freshmen standouts helped the Pirates in their late-season charge to the postseason. Dale White and Achim Roth teamed up to go 13-6 at No. 1 doubles for AASU in the spring and earned ITA All-America honors, AASU's first All-America doubles team since Stefan Wirtz and Christian Witt in 1999. White also excelled at No. 2 singles for the Pirates, compiling a 24-12 record and earning ITA South Region Rookie of the Year and PBC Freshman of the Year honors.

Roger Thiele completed his second season at AASU by earning a No. 21 ranking in singles and the team finished the year ranked No. 11 in the final Omni Hotels/ITA Division II national rankings.

PBC Freshman of the Year

Dale White

ITA All-America Honors

Achim Roth (Doubles) Dale White (Doubles)

ITA South Region Rookie of the Year

Dale White

ITA Individual National Rankings

Roger Thiele (No. 21 Singles)

Dale White (No. 42 Singles, No. 10 Doubles)

Achim Roth (No. 10 Doubles)

ITA Individual Regional Rankings

Roger Thiele (No. 5 Singles)

Dale White (No. 7 Singles, No. 2 Doubles)

Achim Roth (No. 2 Doubles)

Final Omni Hotels/ITA DII National Rank

No. 11

Singles

Totals





Individual Statistics

| | 0 | | | | | | | | | | |
|---|-------------------------------------------------------------------------------------------------------------------------------|-------------------------|--------------------|-------------------|-----------------------------------|-------------------------------------|----------------------------------|----------------------------------------------------------|------------|-------|---------|
| I | Player | #1 | #2 | #3 | #4 | #5 | #6 | Dual | PBC | Fall | Overall |
| I | Roger Thiele | 9-10 | 0-2 | | | | | 9-12 | 4-3 | 5-5 | 14-17 |
| I | Dale White | 1-1 | 13-6 | 2-1 | 1-0 | | | 17-8 | 6-1 | 7-4 | 24-12 |
| I | Achim Roth | | 2-2 | 13-6 | | | | 15-8 | 5-2 | 4-5 | 19-13 |
| I | Caue Figueiredo | | | 0-1 | 12-8 | 2-0 | | 14-9 | 5-2 | 4-6 | 18-15 |
| I | Michael Jezt | | | | 1-2 | 10-9 | | 11-11 | 5-2 | 4-4 | 15-15 |
| I | Peter Morsley | | | | | 1-0 | 2-17 | 3-17 | 1-6 | 3-7 | 6-24 |
| I | John Stone | | | | | | 2-2 | 2-2 | | 3-6 | 5-8 |
| I | Totals | 10-11 | 15-10 | 15-8 | 14-10 | 13-9 | 4-19 | 71-67 | 26-16 | 30-37 | 101-104 |
| ı | Doubles | | | | | | | | | | |
| ı | TO I | | 110 | | | | | _ | | | |
| I | Player | #1 | #2 | #3 | Dual | PBC | Fall | Record | d | | |
| ı | Player Thiele/White | #1 2-4 | #2 | #3 | Dual 2-4 | PBC 1-3 | Fall 2-3 | Record 4-7 | d | | |
| I | | | | - | | _ | | | d | | |
| | Thiele/White | 2-4 | | | 2-4 | 1-3 | 2-3 | 4-7 | d | | |
| I | Thiele/White Roth/White | 2-4 13-6 | | | 2-4 13-6 | 1-3 2-1 | 2-3 | 4-7 13-6 | d | | |
| | Thiele/White Roth/White Morsley/Roth | 2-4 13-6 | 2-4 | | 2-4 13-6 2-4 | 1-3 2-1 2-2 | 2-3 | 4-7 13-6 2-4 | d . | | |
| | Thiele/White Roth/White Morsley/Roth Morsley/Thiele | 2-4 13-6 | 2-4 5-13 | | 2-4 13-6 2-4 5-13 | 1-3 2-1 2-2 1-2 | 2-3 | 4-7 13-6 2-4 5-13 | d | | |
| | Thiele/White Roth/White Morsley/Roth Morsley/Thiele Stone/Thiele | 2-4 13-6 | 2-4 5-13 1-0 | | 2-4 13-6 2-4 5-13 1-0 | 1-3 2-1 2-2 1-2 | 2-3 | 4-7 13-6 2-4 5-13 1-0 | d | | |
| | Thiele/White Roth/White Morsley/Roth Morsley/Thiele Stone/Thiele Figueredo/Jezt | 2-4 13-6 | 2-4 5-13 1-0 | 13-12 | 2-4 13-6 2-4 5-13 1-0 | 1-3 2-1 2-2 1-2 3-4 | 2-3 1-2 | 4-7 13-6 2-4 5-13 1-0 14-14 | d | | |
| | Thiele/White Roth/White Morsley/Roth Morsley/Thiele Stone/Thiele Figueredo/Jezt Morsley/Stone | 2-4 13-6 | 2-4 5-13 1-0 | 13-12 | 2-4 13-6 2-4 5-13 1-0 | 1-3 2-1 2-2 1-2 3-4 | 2-3 1-2 3-5 | 4-7 13-6 2-4 5-13 1-0 14-14 3-5 | d | | |
| | Thiele/White Roth/White Morsley/Roth Morsley/Thiele Stone/Thiele Figueredo/Jezt Morsley/Stone Jezt/White | 2-4 13-6 | 2-4 5-13 1-0 | 13-12 | 2-4 13-6 2-4 5-13 1-0 | 1-3 2-1 2-2 1-2 3-4 | 2-3 1-2 3-5 2-1 | 4-7 13-6 2-4 5-13 1-0 14-14 3-5 2-1 | d | | |

15-10 8-17 13-12 36-39 9-12 11-14 47-53

Women's Tennis

Final PBC Standings

| SCHOOL | PBC | <u>ALL</u> |
|-----------------|-------------|-------------|
| AASU | <i>10-0</i> | <i>26-4</i> |
| Clayton State | 9-1 | 16-8 |
| North Florida | 8-2 | 16-12 |
| GC&SU | 6-3 | 13-10 |
| Kennesaw State | 6-4 | 8-8 |
| Columbus State | 5-5 | 13-9 |
| USC Spartanburg | 4-5 | 12-8 |
| UNC Pembroke | 2-8 | 14-11 |
| USC Aiken | 2-8 | 11-11 |
| Francis Marion | 2-8 | 8-15 |
| Augusta State | 0-10 | 5-16 |

NCAA II Mid-Atlantic Regional

No. 1 AASU def. No. 4 Fayetteville St. 9-0 AASU def. No. 3 Columbus State 5-0

NCAA II National Championships

No. 2 AASU def. Northeastern State 5-0 AASU def. Ouachita Baptist 5-1 AASU def. No. 3 Barry 5-1 No. 1 BYU Hawaii def. AASU 5-1 The AASU women's tennis team returned to the NCAA Division II National Championship match for the first time in three years, finishing the year ranked No. 2 in the country. The Lady Pirates have been in NCAA's National Championship match six of the last eight years.

Led by sophomore **Zsofi Golopencza**, the nation's topranked singles and doubles player, the Pirates opened the season with 10 straight wins and ascended to the No. 1 ranking in the nation on March 18. AASU dropped just one match to DII competition during the regular season and captured their ninth Peach Belt Conference championship, rolling through the PBC Tournament without dropping a point.

Golopencza followed up her outstanding freshman season with an even better one in 2002, going undefeated against DII competition in singles and earning PBC Player fo the Year, ITA All-America honors and capturing the Rolex Division II Singles championship.

Senior Michaela Kratochvilova finished her AASU career by earning ITA All-America honors in singles and doubles for

the third consecutive season. Freshman Annamaria Forgacs followed in Golopencza's footsteps, earning PBC Freshman of the Year, Region Rookie of the Year and All-America honors in her first season at AASU.



AASU PBC All-Conference Honors

Zsofi Golopencza (Singles & Doubles, Player of the Year)

Michaela Kratochvilova (Singles & Doubles) Annamaria Forgacs (Singles & Doubles,

Freshman of the Year) Laura Peaty (Doubles)

Simon Earnshaw (Coach of the Year)

PBC Player of the Week

Michaela Kratochvilova (February 19, 2002) Zsofi Golopencza (March 6, April 2 & April 16, 2002)

Final Omni Hotels ITA/DII National Rank

Zsofi Golopencza (No. 1 Singles, No. 1 Doubles) Michaela Kratochvilova (No. 16 Singles, No. 1 Doubles) Annamaria Forgacs (No. 11 Singles, No. 18 Doubles) Laura Peaty (No. 18 Doubles)

Final Omni Hotels ITA/DII Regional Rank

Zsofi Golopencza (No. 1 Singles, No. 1 Doubles) Michaela Kratochvilova (No. 6 Singles, No. 1 Doubles) Annamaria Forgacs (No. 4 Singles, No. 5 Doubles) Laura Peaty (No. 5 Doubles)

29-1 22-8

ITA/NCAA Division II All-America Honors

Zsofi Golopencza (Singles & Doubles) Michaela Kratochvilova (Singles & Doubles) Annamaria Forgacs (Singles)

Final Omni Hotels/ITA DII Team National Rank

No. 2

PBC Tournament MVP

Zsofi Golopencza

Final Omni Hotels/ITA DII

Team National Rank

No. 2

ITA Mid-Atlantic Region

Coach of the Year

Simon Earnshaw

ITA Mid-Atlantic Region Rookie of the Year

Annamaria Forgacs

ITA/Arthur Ashe Leadership Award Mid-Atlantic Region

Michaela Kratochvilova

Rolex DII Singles Champion

Zsofi Golopencza

Honda DII Athlete of the Year Finalist

Totals

Zsofi Golopencza

Tennis Week/ITA All-Star

Team

Zsofi Golopencza

| Individual Statistics | | | | | | | | | | |
|--------------------------|------|------|------|-----------|------|------|--------|------------|-------|---------|
| Singles | | | | | | | | | | |
| Player | #1 | #2 | #3 | #4 | #5 | #6 | Dual | PBC | Fall | Overall |
| Zsofi Golopencza | 24-1 | | | | | | 24-1 | 10-0 | 18-3 | 42-4 |
| Michaela Kratochvilova | 1-0 | 7-2 | 11-0 | | | | 19-2 | 8-1 | 9-5 | 28-7 |
| Annamaria Forgacs | | 13-1 | 10-2 | | | | 23-3 | 10-0 | 11-7 | 34-10 |
| Laura Puch | | | | 10-0 | 9-5 | | 19-5 | 10-0 | 7-5 | 26-10 |
| Laura Peaty | | | 1-0 | 9-6 | 1-0 | 2-0 | 13-6 | 6-0 | | 13-6 |
| Alejandra Aguilar | | | | | 4-0 | 11-0 | 15-0 | 9-0 | 9-3 | 24-3 |
| Gemma Vaughan | | | | 1-1 | 4-0 | 5-2 | 10-3 | 2-1 | | 10-3 |
| Totals | 25-1 | 20-3 | 22-2 | 20-7 | 18-5 | 18-2 | 123-20 | 58-2 | 54-23 | 177-43 |
| Doubles | | | | | | | | | | |
| Player | #1 | #2 | #3 | Dual | PBC | Fall | Record | ı | | |
| Golopencza/Kratochvilova | 28-1 | | | 28-1 | 9-0 | 11-2 | 39-3 | | | |
| Forgacs/Peaty | 1-0 | 20-7 | | 21-7 | 10-0 | 3-0 | 24-7 | | | |
| Aguilar/Puch | | 2-0 | 22-5 | 24-5 | 9-1 | 3-0 | 27-5 | | | |
| Forgacs/Vaughan | | 0-1 | 1-0 | 1-1 | | | 1-1 | | | |
| Golopencza/Vaughan | | | 1-0 | 1-0 | 1-0 | | 1-0 | | | |
| Peaty/Puch | | | 1-0 | 1-0 | | | 1-0 | | | |
| Forgacs/Puch | | | | | | 1-1 | 1-1 | | | |
| Forgacs/Golopencza | | | | | | 2-1 | 2-1 | | | |
| Forgacs/Aguilar | | | | | | 3-1 | 3-1 | | | |
| m (1 | 20.1 | 22.0 | ~ | | 20.1 | 22.5 | 00.40 | | | |

25-5 76-14 29-1 23-5 99-19

Golf

PBC Championship

| SCHOOL | SCORE |
|----------------|--------------|
| USC Aiken | 600 (+24) |
| AASU | 607 (+31) |
| Kennesaw State | 607 (+31) |
| GC&SU | 611 (+35) |
| Francis Marion | 617 (+41) |
| Columbus State | 635 (+59) |
| Clayton State | 637 (+61) |
| UNC Pembroke | 658 (+82) |

NCAA II Southeast Regional SCHOOL **SCORE** USC Aiken 835 (-29) 844 (-20) Kennesaw State Francis Marion 847 (-17) **AASU** 859 (-5) GC&SU 869 (+5) Carson-Newman 870 (+6) Columbus State 879 (+15) Catawba 882 (+18)

AASU All-PBC Tournament

David Roger

NCAA DII Southeast Region Medalist

Nick Cowper (-12, 204)

Team Title

Flagler College Invitational, Nov. 18-19

Travis Kelly (1 - AASU Invitational)

Top 20 Finishes

Jonathan Cox (2 - Flagler & AASU Inv.)
David Roger (1 - PBC Championships)
Nick Cowper (3 - Johnny Palmer,
AASU Inv. & NCAA DII Regional)
Lee Clarke (2 - Johnny Palmer & AASU)
Clay Best (3 - Presbyterian Inv., Flagler
Inv. & AASU Inv.)
Thomas Whittaker (4 - Presbyterian Inv.,
Flagler Inv., AASU Inv. & PBC)
Achley Level (6 - Palling Int. Elegaler

Ashley Loyd (6 - Rollins Int., Flagler, GC&SU Bobcat, Amoco Oil, PBC & NCAA DII Regional)



The Armstrong Atlantic State men's golf team enjoyed a successful second season in 2001-2002, since returning to varsity play, including earning the school's first NCAA DII Championships berth and sending an individual, freshman Nick Cowper, to the NCAA DII National Championships.

Head coach Michael Butler's squad opened the fall season with several strong showings, including capturing the first tournament title - the Flagler College Invitational in November. In the spring, the Pirates continued to improve and peaked at the end, tying for second in the Peach Belt Conference Championships and finishing fourth at the NCAA DII Southeast Regional.

Again, the Pirates had a golfer at the top of the standings at the conference championship as David Roger finished in a three-way tie for the title, but lost medalist honors in a playoff.

The top individual performance for the Pirates would come two weeks later, however, at the North Shore Country Club in Sneads Ferry, N.C. Freshman Nick Cowper opened regional play by firing a course record 63, nine-under-par, and would lead wire-to-wire and capture the NCAA Southeast Region title with a 12-under-par 204 score, two strokes ahead of USC Aiken's Lee Harper. The title insured Cowper an individual berth in the NCAA DII Championships, becoming only the second AASU golfer to qualify individually for the national championships - Tom Carlyle turned the trick in 1975. Cowper endured an up-and-down four rounds at Howey-in-the-Hills, just outside of Orlando, carding a 72-83-72-81=310 score (+26) and tying for 52nd individually.

Another freshman, Ashley Loyd, put together a solid debut campaign for the Pirates, leading the team in stroke average (75.19) as the Pirates were honored by Golfstat as having the top freshman class in NCAA Division II. The team also finished the season ranked No. 11 by the Golf Coaches' Association of America's Top 25 coaches' poll.



Individual Statistics

| Golfer | Rounds | Strokes | Stk. Avg. | Best Finish |
|------------------|--------|---------|-----------|--------------------------------------|
| Ashley Loyd | 21 | 1579 | 75.19 | T9th Flagler College Invitational |
| Thomas Whittaker | 14 | 1056 | 75.43 | 2nd Flagler College Invitational |
| David Roger | 12 | 909 | 75.75 | T2nd PBC Championships |
| Nick Cowper | 23 | 1745 | 75.87 | 1st NCAA DII Southeast Regional |
| Clay Best | 18 | 1367 | 75.94 | T7th Flagler College Invitational |
| Jonathan Cox | 25 | 1927 | 77.08 | 4th Flagler College Invitational |
| Lee Clarke | 14 | 1083 | 77.36 | 11th Rollins College Intercollegiate |
| Travis Kelly | 7 | 545 | 77.86 | T15th AASU/Southbridge Invitational |
| TEAM | 25 | 7512 | 300.48 | 1st Flagler College Invitational |

Team Results

| Sept. 17-18 | Johnny Palmer/Old North State | T7th of 20 Teams | 293-307=600 (+24) |
|-------------|---------------------------------|------------------|-----------------------|
| Oct. 8-9 | Presbyterian Intercollegiate | 7th of 16 Teams | 298-324=622 (+46) |
| Nov. 5-6 | Rollins College Intercollegiate | 6th of 17 Teams | 301-294-297=892 (+28) |
| Nov. 18-19 | Flagler College Invitational | 1st of 11 Teams | 307-302=609 (+33) |
| Feb. 25-26 | AASU/Southbridge Invitational | 4th of 6 Teams | 303-314=617 (+41) |
| March 2-3 | Wolverine Invitational | Rained Out | |
| March 25-26 | GC&SU Bobcat Invitational | 10th of 15 Teams | 304-299-309=912 (+48) |
| April 1-2 | Amoco Ultimate-Young Oil Int. | 7th of 17 Teams | 299-304-292=895 (+31) |
| April 8-9 | Southeastern Collegiate | 7th of 18 Teams | 307-302-290=899 (+35) |
| April 22-23 | Peach Belt Conference Champ. | T2nd of 8 Teams | 298-309=607 (+31) |
| Mav 6-8 | NCAA DII Southeast Regional | 4th of 8 Teams | 281-293-285=859 (-5) |

2001-2002 AASU Athletics Year In Review **Academics**

PBC Presidential Honor Roll Honorees

Baseball Stacy Bennett Adam Brandenburg Mick Jordan Ryan Chromek Pat Daly Chris Dentler Matt Easterwood David Harriman Matt Lee Damon Moore Andrew Moss Mike Roga Zach Shelnutt Nick Wells

Basketball Ian Jone Luke McGee Bart Westgeest Zandrique Cason Melissa Germany Shaletra Hodge Shanetra Hodge Lexie Martin

Golf Ashley Loyd

Softball Jocelyn Lavender Breon Michel Sara Noe Stacy Oliver Lindsay Phillips Stacey Richardson Annie Sells

Delaney Warrian

Volleyball Sarah Haynes Ashley Lavender Erin Melius Alexia Piche-Hatch Shannon Tracey Shelley Weekes

Tennis Achim Roth John Stone Roger Thiele Dale White Alejandra Aguilar Annamaria Forgacs Zsofi Golopencza Michaela Kratochvilova



AASU student-athletes continued to excel in the classroom in the 2000-2001 academic year. 48% of all AASU student-athletes carried GPAs of 3.0 or better and the overall GPA of AASU student-athletes, as a group, was 2.84. 45 AASU student-athletes earned PBC Presidential Honor Roll honors and four student-athletes were named Verizon Academic All-District - volleyball player Shelley Weekes, baseball players David Harriman and Matt Easterwood and softball player Breon Michel. Harriman, became just the second AASU student-athlete to earn Academic All-America honors, being named to the second

Easterwood and women's basketball standout Lexie Martin were the 2002 President's Cup winners, given by the Savannah Exchange Club to the top male and female student-athlete of the year.

Commissioner's Cup

AASU finished fourth in the 2002 Peach Belt Conference Commissioner's Cup standings, which is the conference's all-sports trophy. AASU received 52.5 points out of a possible 82, for a .640 percentage, ranking behind only North Florida, Kennesaw State and Clayton State. AASU was boosted in the standings by the women's tennis team's ninth Peach Belt Conference title an outright second-place finish by the Pirate softball squad and second-place ties by the men's golf and volleyball teams.

| 2001 – 2002 Commissioner's Cup Final Standings | | | | | | | | | | | | | | | |
|------------------------------------------------|-----------------|------------|------------|-----------------|-------------------------------------------|-------------|--------------|------------|------------|------------|-----------|------------|-----------|--------------|----------------|
| Calcal | MXC | WXC | MSO (7) | WSO | $\frac{\mathbf{V}\mathbf{B}}{\mathbf{O}}$ | <u>MBB</u> | <u>WBB</u> | <u>BB</u> | <u>SB</u> | MT | <u>WT</u> | <u>GF</u> | Maximum | | D. C. |
| School UNF | (9) 8 | (11) 11 | (7) 4.5 | <u>(7)</u> 6 | (8) 8 | (12) 8.5 | (12) 10.5 | (11) 10 | (11) 11 | (9) 8.5 | (11) 9 | <u>(8)</u> | Possible* | Earned 95 | Rating .879 |
| KSU | 9 | 9 | | | | 9.5 | 10.5 | 11 | 9 | | 7 | 6.5 | 85 | 71.5 | .841 |
| CC&SU | 5 | 10 | 7 | 4 | | 12 | 5 | | | | 10 | 2 | 77 | 55 | .714 |
| AASU | | | | | 6.5 | 5 | 4 | 4 | 10 | 5.5 | 11 | 6.5 | 82 | 52.5 | .640 |
| CSU | 6 | 8 | | | | 9.5 | 8 | 9 | 5.5 | 3 | 6 | 3 | 94 | 58 | .617 |
| GC&SU | 3 | 6 | | | | 8.5 | 6 | 8 | 7 | 4 | 8 | 5 | 94 | 55.5 | .590 |
| USCS | 7 | 7 | 2.5 | 7 | 6.5 | 5 | 2 | 1 | 8 | 5.5 | 5 | | 108 | 56.5 | .523 |
| USCA | | 3 | 4.5 | 1.5 | 5 | 3 | 12 | 7 | 3 | 1.5 | 3 | 8 | 107 | 51.5 | .481 |
| FMU | 2 | 1 | 1 | 5 | 2 | 1 | 8 | 5.5 | 4 | 7 | 3 | 4 | 116 | 43.5 | .375 |
| Lander | | 5 | 6 | 3 | 3 | 2 | 1 | 2 | 2 | 8.5 | | | 88 | 32.5 | .369 |
| UNCP | 4 | 4 | 2.5 | 1.5 | 4 | 5 | 8 | 3 | 1 | | 3 | 1 | 107 | 37 | .346 |
| ASU | 1 | 2 | | | 1 | 11 | 3 | 5.5 | 5.5 | 1.5 | 1 | | 94 | 31.5 | .335 |

^{*}Numbers in parentheses indicate maximum number of points that can be awarded for each sport. Ratings are determined by taking the maximum number of points available to each school, depending on how many sports each has, and dividing by the number of points won, based on conference finish through the regular season.