#### College of Saint Benedict and Saint John's University

### DigitalCommons@CSB/SJU

Celebrating Scholarship & Creativity Day

**Experiential Learning & Community** Engagement

4-24-2014

### Sink or ecological trap for tree swallows in Central Minnesota?

James T. Pathoulas College of Saint Benedict/Saint John's University

Nicole E. Noyes College of Saint Benedict/Saint John's University

Follow this and additional works at: https://digitalcommons.csbsju.edu/elce\_cscday



Part of the Biology Commons, and the Population Biology Commons

#### **Recommended Citation**

Pathoulas, James T. and Noyes, Nicole E., "Sink or ecological trap for tree swallows in Central Minnesota?" (2014). Celebrating Scholarship & Creativity Day. 21.

https://digitalcommons.csbsju.edu/elce\_cscday/21

This Poster is brought to you for free and open access by DigitalCommons@CSB/SJU. It has been accepted for inclusion in Celebrating Scholarship & Creativity Day by an authorized administrator of DigitalCommons@CSB/SJU. For more information, please contact digitalcommons@csbsju.edu.



# Predicting Desirable Nesting Factors in Tachycineta bicolor

Nicole E. Noyes, James T. Pathoulas, Rui Xi, C. Jansky The College of Saint Benedict - Saint John's University



# Introduction

When shopping for a home, humans evaluate certain criteria before buying—neighborhood, size, etc. Animals do the same. When offered two locations, either a high-quality or lowquality habitat, the healthiest individuals typically occupy highquality locations.<sup>1</sup> Remaining low-quality habitat, or "sink", is left for the least fit. An exception to this theme occurs when fit individuals show preference for low-quality habitat, in which case, the highly desired lowquality habitat functions as an ecological trap. 2, 3

# Study Area

Tree Swallow (*Tachycineta bicolor*) populations nesting in Saint John's Abbey Arboretum (SJ) and Wildwood County Park (WW) were selected. Both sites are found transition zone between two biomes, best characterized as a mixture of wetlands, prairie, and woodlands. Nest boxes and their occupants were monitored seasonally for three years.

# Methods

Nest box and habitat edge characteristics were examined to define location differences (Fig. 1). Maternal health and vocal aggression were used to evaluate relative fitness of the two populations. Data were analyzed using Binomial Logistic Regression.

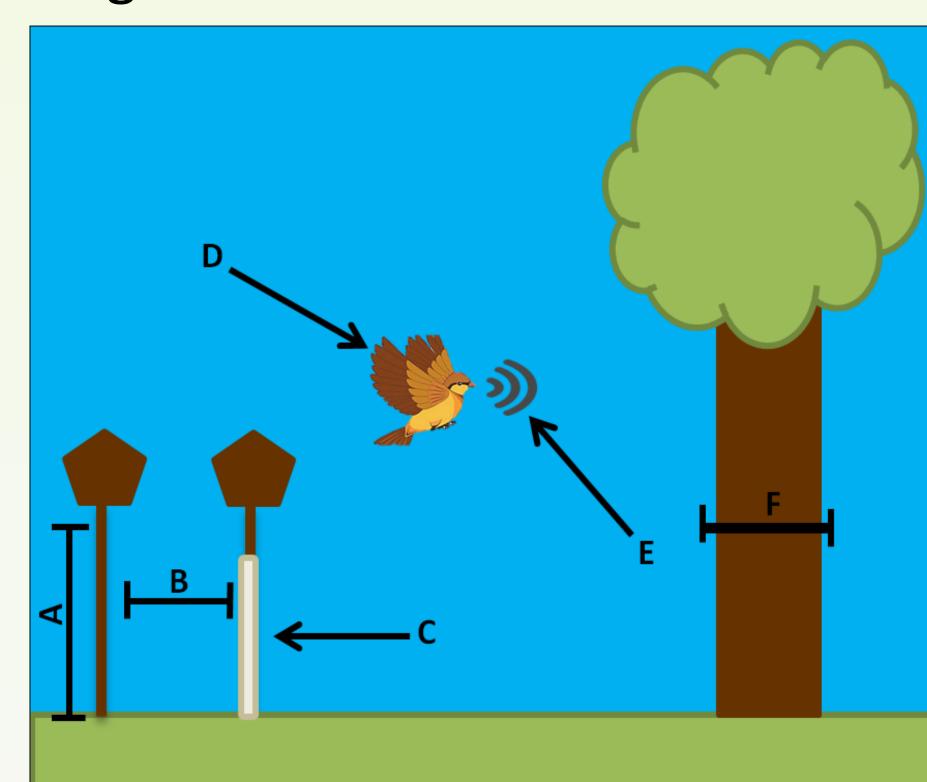


Figure 1. Location Characteristics. (A) height from ground. (B) distance to nearest box. (C) predator guard presence. (D) maternal health.\* (E) vocal aggression.\*\* (F) diameter at breast height of largest woody stem in random habitat edge sample.

### Results

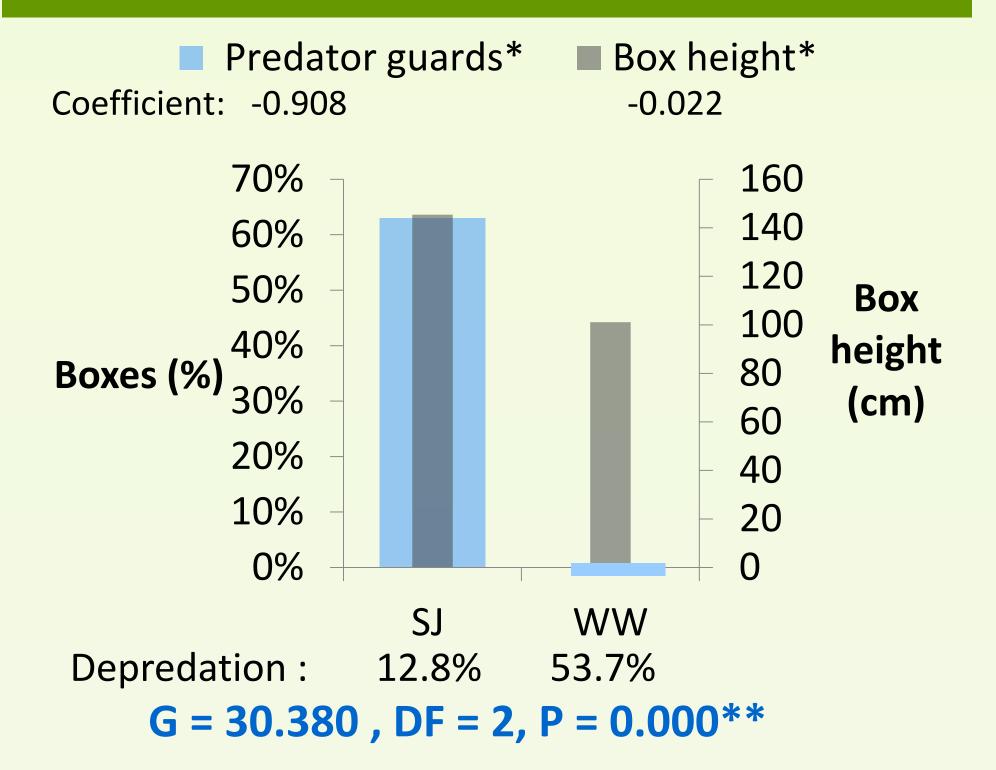


Figure 2. Significant predictors of depredation .

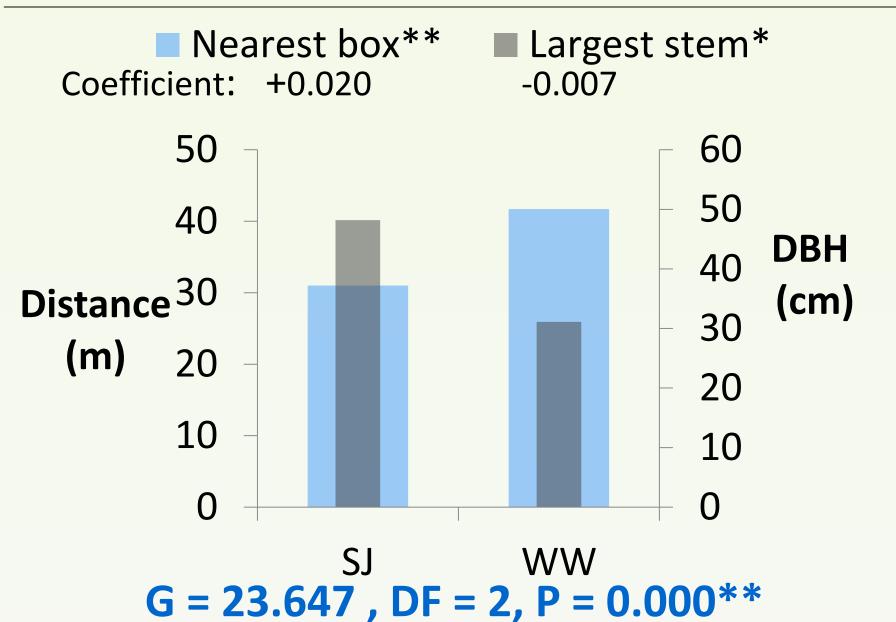


Figure 3. Significant predictors of *T.bicolor* occupancy.

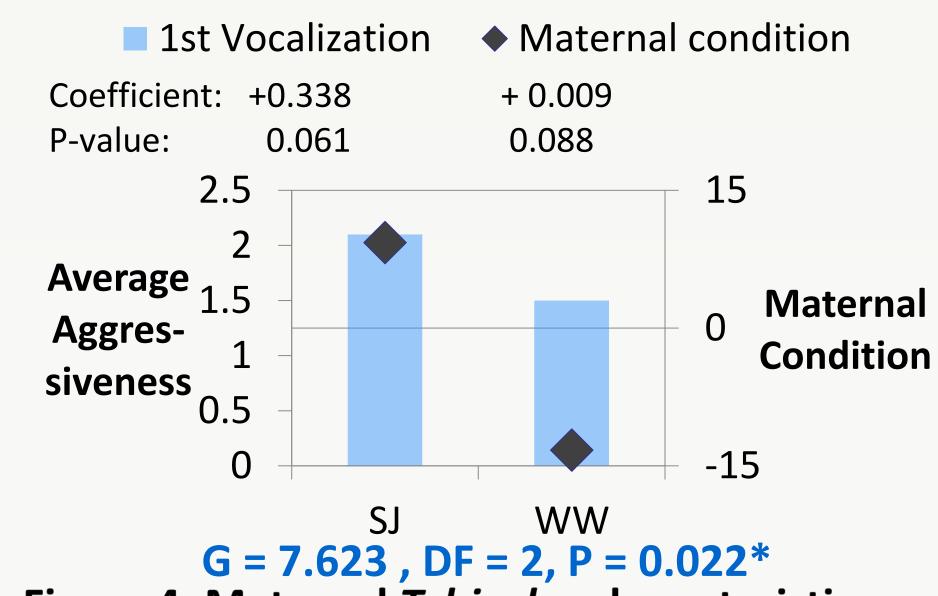


Figure 4. Maternal *T. bicolor* characteristics.

### Conclusion

- Nest boxes lacking predator guards and those close to the ground were likely to be depredated.
- Tree Swallows favored nesting sites where nest boxes are spread apart and have younger woods.
- Maternal health and temperament had an effect on nesting site selection. A larger sample size is needed or an unidentified variable might be missing.

# Acknowledgements

Dr. David H. Robinson (SCSU)

Stephanie Noyes (CSB-SJU)

Saint John's Abbey Arboretum

# References

- 1. Donovon, T. M., & Thompson, F. R. (2001, June). Modeling The Ecological Trap Hypothesis: A Habitat and Demographic Analysis for Migrant Songbirds. Ecological Applications, 11(3), 871-882.
- 2. Patten, M. A., & Kelly, J. F. (2010). S Habitat Selection and the Perceptual Trap. Ecological Applications, 20 (8), 2148-2156.
- 3. Flaspohler, D. J., Temple, S. A., & Rosenfield, R. N. (2001). Species-Specific Edge Effects On Nest Success and Breeding Bird Density In A Forested Landscape. Ecological Applications, 11(1), 32-46.

<sup>\*</sup>Maternal condition index determined: (interaction term of mass regressed on condition residuals (x) feather. mite s) Healthier birds have higher indices

\*\*Averaged aggressiveness of 1st vocal. Most aggressive vocalization (tick call) was ranked highest.

<sup>\*</sup>Significance at  $\propto = 0.05$ 

<sup>\*\*</sup>Significance at ∝= 0.01