Adv. Hort. Sci., 2018 32(3): 379-387

DOI: 10.13128/ahs-23129



Yield, quality and antioxidants of peeled tomato as affected by genotype and industrial processing in Southern Italy

F. De Sio ¹, M. Rapacciuolo ¹, A. De Giorgi ¹, A. Trifirò ¹, B. Giuliano ², L. Vitobello 1, A. Cuciniello 3, G. Caruso 3(*)

- Stazione Sperimentale per l'Industria delle Conserve Alimentari (SSICA), Via Faustino Tanara, 31, 43100 Parma, Italy.
- ² Associazione Nazionale Industriali delle Conserve Alimentari Vegetali (ANICAV), Viale della Costituzione Isola F/3, 80143 Napoli, Italy.
- ³ Dipartimento di Agraria, Università di Napoli Federico II, Via Università, 100, 80055 Portici (NA), Italy.

Key words: long-type fruit hybrids, lycopene, polyphenols, pre-processing and post-processing production, sensorial features, Solanum lycoper-

sicum L.

Abstract: Research was carried out on processing tomato in San Severo (Tavoliere delle Puglie, Foggia, Italy) in order to compare four long-type fruit hybrids oriented to peeled produce (Abbundo, Umex, Superpeel, Taylor), using a randomized complete block design with three replicates. The hybrid Superpeel reached the highest marketable yield due to the highest fruit number and mean weight; along the peeling chain, Umex and Taylor showed the highest processing efficiency. Titratable acidity and sodium were highest in Taylor fruits, whereas the highest fiber content was detected in Abbundo fruits. Compared to pre-processing fruits, peeled tomatoes showed increased values of total and soluble solids as well as reducing sugars, but decreased sugar ratio and colour. The highest concentrations of antioxidants in processed fruits were recorded in Umex for lycopene and in Superpeel for β-carotene. Compared to pre-processing fruits, in peeled tomatoes lycopene and β-carotene concentrations remained stable and polyphenols increased referring to fresh weight. The

hybrids examined did not show univocal trends in terms of sensorial features.

OPEN ACCESS

(*) Corresponding author: gcaruso@unina.it

Citation:

DE SIO F., RAPACCIUOLO M., DE GIORGI A., TRIFIRÒ A., GIULIANO B., VITOBELLO L., CUCI-NIELLO A., CARUSO G., 2018 - Yield quality and antioxidants of peeled tomato as affected by genotype and industrial processing in Southern Italy. - Adv. Hort. Sci., 32(3): 379-387

Copyright:

© 2018 De Sio F., Rapacciulo M., De Giorgi A., Trifirò A., Giuliano B., Vitobello L., Cuciniello A., Caruso G. A. This is an open access, peer reviewed article published by Firenze University Press (http://www.fupress.net/index.php/ahs/) and distributed under the terms of the Creative Commons Attribution License, which permits unrestricted use, distribution, and reproduction in any medium, provided the original author and source are credited.

Data Availability Statement:

All relevant data are within the paper and its Supporting Information files.

Competing Interests:

The authors declare no competing interests.

Received for publication 13 April 2018 Accepted for publication 7 September 2018

1. Introduction

Tomato is the most cultivated vegetable species worldwide with 5,023,810 ha (FAO, 2014); Italy is a major European producer of processing tomato with a surface area as much as 79,761 ha devoted to this crop (ISTAT, 2017 - dati.istat.it), of which 32% are located in Emilia-Romagna and 25% in Apulia. The Italian industry of tomato and its derivatives (peeled, diced and sauce) attained an export gross marketable yield as much as about 1.5 billion of euros in 2017 (ISTAT, 2017). These products are traditionally addressed to United Kingdom, USA, France, Australia, Japan, Germany, Belgium, but also to growing demanding markets, i.e. eastern Europe, South America (Brazil and Argentina), South Africa, South Corea, United Arab Emirates.

The interest of processing factories in southern Italy to valorize peeled-oriented tomato type matches the seed company goal to provide farmers with hybrids showing high yield, improved taste and flavour features, and better industrial requirements compared to the current genotypes. With these prospects, the new hybrids are evaluated with regard to the main traits, such as: plant architecture and parasite resistance; morphology, number, weight, ripeness uniformity, technological and quality performances of fruits.

In order to carry out tomato genotype selection, some authors suggested to perform a comprehensive evaluation using synthetic agronomic and quality indexes (Carli et al., 2011), upon assessing an appreciable number of related variables such as dry matter, soluble solids, sugars, acidity and antioxidants. Notably, high dry matter and soluble solids are desirable characteristics for the canned tomatoes industry since they improve the quality of the processed product (De Pascale et al., 2001). Indeed, soluble solid content and titratable acidity are the main components responsible for tomato flavor (Kader, 1986; Flores et al., 2008) and they are most likely to match the consumer perception of the internal quality (Baldwin et al., 1998; Arazuri et al., 2007). In this respect, the balanced ratio between sugars and organic acids is important to sweetness, sourness and overall flavor intensity in tomatoes (De Bruyn et al., 1971; Stevens et al., 1977). In fact, high acids and low sugars will produce a tart tomato while high sugars and low acids will result in a tasteless tomato (Kader, 1986).

Due to their antioxidant attributes in addition to sensorial appealing (Raiola *et al.*, 2016), tomatobased products are associated with a low risk of both cancer and incidence of coronary heart disease (Pernice *et al.*, 2010; Ilahy *et al.*, 2011).

The present research was carried out since new hybrids for peeled tomato with improved features are needed for the cultivation in Southern Italy and, in this respect, they were compared with a widespread cultivar in southern Italy, in terms of yield, technological, quality and sensorial characteristics.

2. Materials and Methods

Field conditions

Research was carried out on processing tomato at De Maio farm, located in San Severo (Tavoliere delle Puglie, Foggia, southern Italy) in 2017 on silty-sandy soil.

The experimental protocol was based on the comparison between 4 long-type hybrids oriented to peeled produce: Abbundo (HM Clause Italia SpA., Italy); Umex (Syngenta Italia SpA., Italy); Superpeel (United Genetics Italia SpA., Italy); Taylor (Nunhems Italy Srl, Italy) as a control. A randomized complete block design was used for the treatment distribution in the field, with three replicates, and the elementary plot had a 67 m² surface area.

The transplant was performed on 28 April, arranging a double-row layout, with 35 cm between the plants spacing along the rows, 40 cm between the two rows in each couple and 150 cm between the outer rows of two adjacent couples, thus achieving a density of 3 plants per m².

The ordinary farming technique related to processing tomato in Tavoliere delle Puglie was followed and harvests were practiced between 3 and 7 August.

Yield, quality and technological determinations

When the 90% fruits were ripe, the following agronomic determinations were made in each plot: weight of marketable fruits (red + colour turning point) and waste berries (green + rotten); mean fruit weight on a random 100 fruit sample; middle length and width on a random 20 fruit sample; percentage of fruit coverage exerted by plant canopy, referred to the ranges of 0-25%, 25-50%, 50-75%, 75-100%.

Quality analyses of pre-processing fruits sampled in each field plot, as well as technological and quality determinations of processed fruit samples of each hybrid were performed at the laboratories of Stazione Sperimentale per l'Industria delle Conserve Alimentari in Angri (Salerno).

As for technological determinations, the processing yield was assessed, representing the ratio between the canned tomato fruit amount, after selection and technological process, and the marketable yield obtained in the field. The fruit processing was performed using the pilot plant available at SSICA. In this respect, tomato peeled production was carried out on a semi-industrial scale, with juice addition, packaged in painted tinplates of 1 kg; notably, the juice obtained by the same cultivar was added

after partial concentration at 7.5°Brix. In order to assess the processing yield, weights were recorded at each different step, the product to be peeled underwent selections and weighing of each fruit fraction such as yellow and necrotized, rotten, broken, undersized; moreover, skins were weighed after peeling. As concerns the product submitted to the juice chain, yellow, necrotized and rotten fruits, as well as skins and refining seeds were weighed. Next, the drained fruit percentage was assessed, calculated as a mean of five cans; all the determinations were performed in triplicate and averaged.

The fruit quality features assessed on both fresh and peeled fruits, referred to fresh weight, were: total solids (TS), soluble solids (SS), reducing sugars (glucose and fructose) and sucrose, colour (a/b ratio), antioxidants (lycopene, b-carotene, total polyphenols). In addition, the components included in the current European nutritional label, according to EU Regulation 1169/2011, were determined: proteins, titratable acidity, lipids, fatty acids, fiber, salt and sodium. The analytical procedures were performed according to Caruso et al. (2012) for total and soluble solids, sugars, proteins, fiber, ash and sodium; MiPAF (1973) for titratable acidity and fats; Golubkina et al. (2015) for fatty acids; Conti et al. (2015) for colour; De Sio et al. (2001) for carotenoids; Golubkina et al. (2017) for polyphenols. Briefly, total solids were assessed in oven at 70°C under vacuum until steady weight, whereas soluble solids by means of a digital refractometer. Sugars were determined by HPLC, using the 600E Waters chromatographic system and a column Sugar-pak Waters at 85°C, EDTA-Ca in water solution as eluent (50 mg L-1). Proteins were assessed with the Kjeldahl method, by a Foss Tecator digestor with a Kjeltec 2300 distiller. Fibre was determined after the samples were weighed, dried (105°C), gelatinized in the presence of heat-resistant α-amylase and enzymatically digested by proteases and amydoglucosydase, to remove proteins and starch, whereas soluble fibre was precipitated by ethanol; the residue was filtered, washed with ethanol and acetone, dried, weighed and split into two fractions to determine proteins and ash, and fibre content as the difference to the residue weight. Sodium was assessed by atomic adsorption spectrophotometry, after sulpho-nitric mineralization, with a model 1100 Perkin-Elmer spectrophotometer. Fatty acids were detected by gas chromatography via appropriate methyl ethers chromatography on capillary glass column, using an Agilent 6890 Gas Cromatograph, equipped with a flame ionization

detector; the peaks of fatty acids methyl ethers were identified by comparison to the retention times of reference standards. Colour was assessed by a Hunter Associate Laboratories D25-A model colourmeter, using a suitable measurement cell with the standard BCR n. 1266 reference whose values are L= 25.7, a= 23.7, b= 14.8; chromatic parameter values are expressed in the Hunter scale as a/b. Carotenoids were assessed through HPLC, using a Waters Alliance chromatograph equipped with photodiode array detector mod. 996, performing the determinations at 450 nm on a reversed phase column YMC-Pack C30 (250 x 4.6 mm i.d.) filled with 5 μm average particle size. Polyphenols were determined in water extract through a spectrophotometer (Unico 2804 UV, USA); the concentration was calculated according to the absorbance at 730 nm, using 0.02% gallic acid as an external standard.

Sensorial determinations

Sensorial or organoleptic determinations were performed on processed tomato samples of each hybrid, which were coded and anonymously analyzed by a panel test team composed of ten specialists in tomato derivatives and five fellows at the first panel experience. Each expert evaluated the samples under neutral light (4000 K) and his opinion was reported in a form including 11 sensorial variables. Among the latter, five were considered of primary importance and the remaining as their detailing. With regard to primary variables, the score ranged from zero (extremely unpleasant) to ten (extremely pleasant) and, in particular: colour score zero was matched to brick red and ten to bright red; firmness score zero was associated to chewiness resistance absence and ten to extremely tough product. As for secondary variables, the form delivered to the panel test team was elaborated in order to minimize the fluctuations caused by the first-experience fellows. Moreover, the following perceptions and the related scores in brackets were taking into account: absence (2), mild presence (4), medium presence (6), strong presence (8); the scores were used to calculate the average value per each sample.

Statistical processing

The data relevant to agronomic, technological, quality and sensorial determinations were statistically processed by analysis of variance, with the ensuing Duncan's multiple range test for mean separation at 0.05 probability level. The percentage values were subjected to angular transformation before processing.

3. Results and Discussion

The hybrids did not significantly differ in terms of crop duration, presumably due to the high temperatures and lack of rainfall during the crop cycles (Fig. 1), which led to fruit ripeness and harvest anticipation. From yield and biometrical data reported in Table 1, it arises that hybrid Superpeel attained the highest marketable yield (175.2 t·ha-¹), as much as 95.2% of the total yield, due to the very low waste production. The productive result derived from the combination of the fruit number per plant (90.7) and mean weight (77.4 g), with the berries showing higher values of diameter and length compared to Abbundo and Umex respectively, and higher thickness than Abbundo and Taylor.

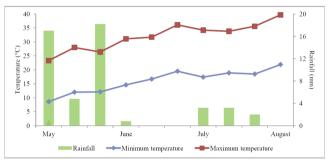


Fig. 1 - Ten-day means of temperatures and rainfall in San Severo (Foggia, Italy) in 2017.

The hybrids Abbundo and Umex gave 32% lower marketable yield than Superpeel due to lower values of the fruit number, size and weight as well as a higher waste production.

The hybrid Taylor ranked in the middle between the highest yielding Superpeel and the least productive Abbundo and Umex. Indeed, it provided with a 19.6% lower yield than Superpeel but 15.4% higher production than the other two genotypes; this result was the consequence of the lowest fruit number (71) per plant but the highest berry dimensions and mean weight (79.3 g) as well as also the lowest fraction of waste produce.

No statistically significant differences were recorded between the hybrids in terms of fruit covering by vegetation, which exceeded 75%.

Consistently with our findings, in previous investigation (Portugal *et al.*, 2015) hybrid productive performances ranged between 110 and 160 t·ha⁻¹, whereas in other research (Caruso *et al.*, 2016; Peixoto *et al.*, 2017) tomato genotypes showed a wide range of yields under the 70 t·ha⁻¹ threshold.

With regard to processing efficiency (Table 2), Umex showed the highest value (87.0%) though not statistically different from the control. Similarly, along the peeling chain Umex and Taylor showed the best performances (81.5% as an average), whereas

Table 1 - Yield and biometrical parameters of long-type processing tomato hybrids

	Tota	l fruits	Marketable fruits					Waste			
Hybrid	Weight (t·ha ⁻¹)	Number per plant	Weight (t·ha ⁻¹)	Weight (%/total)	Number per plant	Mean weight (g)	Diameter (cm)	Length (cm)	Length/ width	Flesh thickness (mm)	fruits weight (%/total)
Abbundo	128.7 c	93.0 b	119.3 c	92.7	82.7 b	57.8 b	4.1 c	7.8 ab	1.89	7.0 b	7.3 a
Umex	126.0 c	91.0 b	118.9 c	94.3	78.5 b	60.4 b	4.3 bc	7.7 b	1.79	7.5 ab	5.7 b
Superpeel	184.1 a	97.7 a	175.2 a	95.2	90.7 a	77.4 a	4.6 ab	8.1 ab	1.76	7.8 a	4.8 c
Control	146.8 b	79.0 c	140.8 b	95.9	71.0 c	79.3 a	4.7 a	8.4 a	1.77	7.0 b	4.1 d
				NS					NS		

Ns= not significant; within each column, the values followed by different letters are statistically different according to Duncan's multiple range test at P≤0.05.

Table 2 - Processing yield of four hybrids for peeled tomato

	Processing yield (%)			Waste fruits along peeled chain (%)					Waste fruits along juice chain (%)		
Hybrid	Total	Peeled	Juice	Yellow and necrotized	Rotten	Broken	Undersize	Skins	Yellow and necrotized	Rotten	Skins and seeds
Abbundo	81.5 b	72.4 b	90.1	13.3 a	0.6 a	6.3 a	1.3	6.3 c	5.0 a	3.0 b	2.0 c
Umex	87.0 a	82.0 a	92.2	4.0 d	0.0 b	5.8 b	0.8	7.4 b	2.8 c	2.2 c	2.9 a
Superpeel	82.7 ab	75.1 b	90.5	9.3 b	0.7 a	6.1 ab	0.6	8.2 a	4.3 b	2.9 b	2.3 b
Control	86.3 ab	80.9 a	91.8	7.9 c	0.2 b	3.8 c	0.7	6.5 c	2.9 c	3.4 a	1.9 c
			NS				NS				

NS= not significant; within each column, the values followed by different letters are statistically different according to Duncan's multiple range test at P≤0.05.

no significant differences arose as concerns the juice yield (91.2% as an average).

In terms of waste along the peeling chain, Abbundo attained the highest occurrence of yellow and necrotized fruits, Umex the lowest and Taylor the lowest broken berry percentage. The undersized and rotten fruits were very few and Superpeel had the highest skin fraction.

As for waste along the juice chain, Abbundo showed the highest percentage of yellow and necrotized fruits, which was 79% higher than the lowest one corresponding to Umex; the latter hybrid also had the lowest value of rotten berries and the highest of skin and seeds.

The results relevant to the quality indicators of processed tomato (Tables 3 and 4) show that significant effects of the hybrid were recorded on the following parameters: titratable acidity and sodium attained the highest value in Taylor fruits (0.37% and 7.4 mg·100 g⁻¹ respectively) and lowest in Abbundo; the fiber content recorded in Abbundo fruits was 17% higher than Taylor one; ash and salt concentrations showed the highest levels in Umex (0.54% and 20.4 mg·100 g⁻¹ respectively) though the latter variable was not significantly different from Taylor.

No statistically significant differences were recorded between the hybrids referring to: total solids (7% on average), soluble solids (6.1%), reducing sugars (3.8%), sugars ratio (54.3%), proteins (1.6%), lipids (0.3 %), energetic value (24.5 kcal·100 g⁻¹ or 104,5 kJ·100 g⁻¹), colour (1.82), glucose (1.5%), fructose (1.6%), sucrose (0.04%), fat acids expressed as saturated (0.07%), monounsaturated (0.06%) and polyunsaturated (0.14%).

Compared to pre-processing fruits, peeled tomatoes showed increased values of total and soluble solids as well as reducing sugars, but decreased levels of sugar ratio and colour; moreover, pH of fresh fruits was not significantly affected by the hybrid, ranging between 4.4 to 4.5. In previous research (Raiola *et al.*, 2018) the comparison between the values recorded before and after processing was genotype-dependent, except for titratable acidity and sugar ratio which always decreased and increased respectively, upon processing.

High total solids content in fruits is an industrial target, as it reduces the processing costs; this parameter in tomato varies around the 5-6% average and it is affected by some factors such as cultivar, soil type and climate conditions during the growing and

Table 3 - Quality features (referred to fresh weight) of peeled tomato fruits obtained from four hybrids

Hybrid	Total solids (g·100 g ⁻¹)	Soluble solids (°Brix)	Reducing sugars (g·100 g ⁻¹)	Titratable acidity (g anhydrous citric acid 100 g ⁻¹)	Sugar ratio (%)	Proteins (g·100 g ⁻¹)	Fats (g·100 g ⁻¹)	Fiber (g·100 g ⁻¹)	Energetic value (Kcal·100 g ⁻¹)	Colour (a/b)
Abbundo	7.0	6.1	4.0	0.27 c	56.7	1.56	0.27	1.32 a	24	1.82
Umex	7.0	6.1	3.8	0.29 c	53.5	1.52	0.31	1.23 b	25	1.81
Superpeel	7.0	6.1	3.7	0.33 b	53.5	1.59	0.26	1.19 bc	24	1.80
Control	7.1	6.2	3.8	0.37 a	53.6	1.64	0.32	1.13 c	25	1.85
	NS	NS	NS		NS	NS	NS		NS	NS
Average	7.0	6.1	3.8		54.3					1.82
Peeled/Fresh (%)	+ 24.7	+ 21.8	+ 18.2		- 5.2					- 30.6

NS= not significant; within each column, the values followed by different letters are statistically different according to Duncan's multiple range test at $P \le 0.05$.

Table 4 - Sugars, fatty acids and mineral components (refereed to fresh weight) in peeled tomato fruits produced by four hybrids

Hybrid	Sugars (g·100 g ⁻¹)				Fatty acids (g·100	Ash	Sodium	Salt	
,	glucose	fructose	sucrose	saturated monounsaturated polyunsaturated		polyunsaturated	$(g\cdot 100 g^{-1}) (g\cdot 100 g^{-1}) (g\cdot 100 g^{-1})$		
Abbundo	1.48	1.57	0.04	0.06	0.06	0.13	0.47 c	5.6 c	10.3 b
Umex	1.54	1.58	0.04	0.07	0.07	0.15	0.54 a	6.4 b	20.4 a
Superpeel	1.46	1.58	0.04	0.06	0.05	0.13	0.51 ab	5.9 c	9.8 b
Control	1.49	1.60	0.04	0.08	0.07	0.15	0.50 bc	7.4 a	19.5 a
	NS	NS	NS	NS	NS	NS			

NS= not significant; within each column, the values followed by different letters are statistically different according to Duncan's multiple range test at P≤0.05.

harvesting season (Siddiqui *et al.*, 2015). Other authors (Majkowska-Godomska *et al.*, 2008) recorded a total solids content of tomato fruits ranging from 3.83 to 7.00%.

Campos et al. (2006) and Kader et al. (1987) reported that values of soluble solids below 4.5% are considered low for industrial tomatoes; in this respect, Turhan and Seniz (2009) found this quality indicator ranging between 5.0 to 5.5 % in processing tomato fruits and in other studies (Cramer et al., 2001; De Pascale et al., 2001) soluble solids values of tomato fruits ranged from 4 to 6%.

Sugar content is positively and highly correlated with total soluble solids in tomato fruit and, notably, fructose has a large impact on the sweetness perception (Tieman *et al.*, 2012). In our research the sum of glucose and fructose accounted for the 80% of the total sugars, whereas it attained about 65% in previous investigations (Stevens *et al.*, 1977; Jones and Scott, 1984; Malundo *et al.*, 1995). Other authors found the total sugar content of ripe tomato ranging from 1.7 to 4.7% (Petro-Turza, 1987; Turhan and Seniz, 2009) or from 0.54 to 3.44% (Melkamu *et al.*, 2008) of fresh weight.

In previous research, titratable acidity (TA) in tomato fruits ranged from 0.22 to 0.40% (Turhan and Seniz, 2009) or even from 0.25 to 0.70 (George et al., 2004). According to Beckles (2012), values of total soluble solids and titratable acidity as much as 5.0 and 0.4% respectively are considered desirable to produce a good-tasting tomato. Titratable acidity is mainly affected by citric and malic acids which reportedly attain about 15% of the dry content in ripe fresh tomatoes (Petro-Turza, 1987). Kamis et al. (2004) states that taste and flavour of tomato fruits are positively correlated to sugars and organic acids content. Moreover, in addition to flavour the organic acids influence pH, the latter being an important fac-

tor in canned tomato products to control the growth of thermophilic microorganisms (Yousef and Juvik, 2001). The influence of pH on the thermal conditions applied along the tomato processing chain is mainly associated to producing safe products and, in this respect, values below 4.5 prevent microorganism proliferation in the final product (Campos *et al.*, 2006; Garcia and Barrett, 2006). Notably, some authors did not detect varietal dependent pH differences in tomato berries (Kerkhofs *et al.*, 2005), whereas in other research pH showed differences among cultivars (Benal *et al.*, 2005; Frusciante *et al.*, 2007) even in the wide range of 3.78 to 5.25 (Turhan and Seniz, 2009).

Mineral element concentration in tomato fruits may reach 8% of dry matter and influences tomato fruit taste through the effect on pH and titratable acidity (Siddiqui *et al.*, 2015).

With regard to antioxidants (Table 5), lycopene attained a 16% higher concentration in Umex compared to Abbundo; Superpeel showed a 43% higher β -carotene content than Abbundo; polyphenols concentration was the lowest in the control fruits, but did not significantly differs between the three hybrids examined.

Compared to fresh fruits, in peeled tomatoes lycopene and β -carotene concentrations remained stable and polyphenols increased referring to fresh weight, whereas in relation to total solids lycopene had a 19.1% decrease whereas polyphenols just a slight reduction (5.2%).

In previous research (Binoy et al., 2004) significant differences were found in lycopene and phenolic contents between the different genotypes, with lycopene showing 1 to 4 fold and 1 to 2 fold variation on fresh and dry weight basis respectively. Moreover, unlike our findings where lycopene remained stable and polyphenols increased upon industrial processing

Table 5 - Antioxidants concentration in peeled tomato fruits obtained from four hybrids

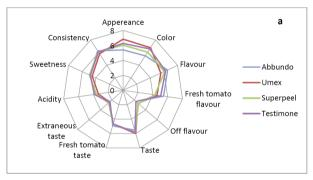
	Ly	copene		Total polyphenols			
Hybrid	mg∙kg ⁻¹	mg∙100 g ⁻¹ TS	β-carotene mg·kg ⁻¹	mg eq. gallic acid 100 g ⁻¹	mg eq gallic acid g ⁻¹ total solids		
Abbundo	127.0 c	181.9 c	2.1 c	36.7 a	5.3 a		
Umex	146.6 a	208.3 a	2.3 bc	36.0 a	5.1 a		
Superpeel	136.2 b	195.3 b	3.0 a	35.7 a	5.1 a		
Control	131.0 bc	184.7 bc	2.4 b	31.7 b	4.5 b		
Average	135.2	192.6	2.5	35.0	5.0		
Peeled/fresh (%)	0.9	-19.1	- 1.0	17.6	-5.2		

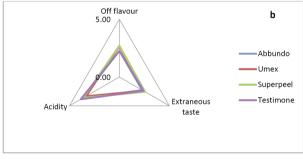
Within each column, the values followed by different letters are statistically different according to Duncan's multiple range test at $P \le 0.05$.

and referred to fresh weight, Dewanto *et al.* (2002) reported the increase of lycopene concentration with no changes in polyphenols content in processed tomato fruits compared to raw berries. However, in other research (Pavlović *et al.*, 2017) the antioxidants content in tomato fruits decreased upon processing thermal treatment, though the significance and amplitude of the differences are genotype dependent, and it is also affected by temperature settings (Jabbari *et al.*, 2018).

The scores resulted from the panel test performed by an expert team in tomato organoleptic evaluation and their subsequent statistical processing allowed to obtain the sensorial profiles which convey the immediate and clear quantitative and descriptive perception of the analyzed products.

The graphic representation of QDA (Quantitative Descriptive Analysis) obtained by processing the evaluation forms filled in by the experts is shown in fig-





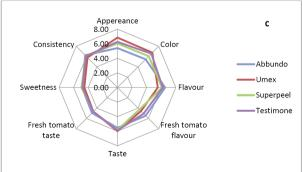


Fig. 2 - Organoleptic evaluations of peeled tomato fruits: comparison of the sensorial profiles of the four hybrids (a), sensorial profiles of the undesired features, named negative (b); sensorial profiles of the desired features, named positive (c).

ure 2 a. Taking into account the high number of data and in order to make it easier to interpret the profiles, the sensorial variable data considered negative for the relevant hybrids were extrapolated. In particular, the data related to strange taste and flavour and to acidity were clustered (Fig. 2 b): the profiles and the statistical processing performed show that there are no significant differences between the hybrids. The sensorial profiles of the positive variables are shown in Figure 2 c. Moreover, from data statistical processing reported in Table 6, it can be observed that the peeled product obtained from the hybrids Abbundo and Umex is statistically different in terms of colour, aspect and flavor; in addition, Abbundo is statistically different from Taylor for the colour and from Superpeel for the sensation of fresh flavor.

Table 6 - Organoleptic features of peeled tomato fruits produced by four hybrids: analysis of variance and F significance

Variable	Cul	tivar	Δ	σ
Aspect	Abbundo	Umex	-1.43	0.007
Colour	Abbundo	Umex	-1.30	0.013
Colour	Abbundo	Control	-1.10	0.035
Flavour	Abbundo	Umex	1.00	0.050
Flavour as fresh	Abbundo	Superpeel	1.20	0.023

 Δ = differences between the means; σ = F significance.

4. Conclusions

From research carried out on the comparison between long-type hybrids oriented to peeled produce in Tavoliere delle Puglie (Foggia, southern Italy), Superpeel showed the best yield performances (175.2 t·ha-¹) with about 21% higher production than the average value attained by Abbundo, Umex and Taylor, as a consequence of the combined effects of fruit number and mean weight. However, the highest processing efficiency was recorded for the hybrid Umex and Taylor, whereas no hybrid displayed an overall superiority in terms of quality features and sensorial profile.

Acknowledgements

The authors wish to thank: the seed companies H.M. Clause Italia, Syngenta Italia SpA and United Genetics Italia for the financial contribution intended for carrying out the research; the plant nursery "Aniello Cerrato" in Sarno (Salerno) for producing the

seedlings used in this experimental trial; the director of Consorzio per la Bonifica della Capitanata (Foggia), dr. Luigi Nardella, for providing with the meteorological data related to the research area.

References

- ARAZURI S., JAREN C., ARANA J.I., PEREZ DE CIRIZA J.J., 2007 Influence of mechanical harvest on the physical properties of processing tomato. J. Food Eng., 80: 90-198
- BALDWIN E.A., SCOTT J.W., EINSTEIN M.A., MALUNDO T.M.M., CARR B.T., SHEWFELT R.L., TANDON K.S., 1998 Relationship between sensory and instrumental analysis for tomato flavor. J. Am. Soc. For. Hortic. Sci., 123: 906-915.
- BECKLES D.M., 2012 Factors affecting the postharvest soluble solids and sugar content of tomato (Solanum lycopersicum *L.*) fruit. - Postharvest Biol. Technol., 63(1): 129-140.
- BENAL B.P., MADALAGERI M.B., ROKHADE A.K., 2005 Physico-chemical qualities of fruits of commercial tomato hybrids and varieties in Ghataprabha Left Bank Command (GLBC) area for processing into puree. J. Food Sci. Technol., 42: 8-11.
- BINOY G., CHARANJIT K., KHURDIYAA S., KAPOORB C., 2004 Antioxidants in tomato (Lycopersium esculentum) as a function of genotype. Food Chem., 84, 45-51.
- CAMPOS C.A.B., FERNANDES P.D., GHEYI H.R., BLANCO F.F., GONCALVES C.B., CAMPOS S.A.F., 2006 Yield and fruit quality of industrial tomato under saline irrigation. Sci. Agric., 2: 63-69.
- CARLI P., CARUSO G., FOGLIANO V., CARPUTO D., FRUS-CIANTE L., ERCOLANO M.R., 2011 - Development of a methodology to forecast the nutritional value of new tomato hybrids. - Euphytica, 180: 291-300.
- CARUSO G., GOMEZ L.D., FERRIELLO F., ANDOLFI A., BOR-GONUOVO C., EVIDENTE A., SIMISTER R., McQUEEN-MASON S.J., CARPUTO D., FRUSCIANTE L., ERCOLANO M. R., 2016 Exploring tomato Solanum pennellii introgression lines for residual biomass and enzymatic digestibility traits. BMC Genet., 17(56): 1-13.
- CARUSO G., VILLARI G., BORRELLI C., RUSSO G., 2012 Effects of crop method and harvest seasons on yield and quality of green asparagus under tunnel in southern Italy. - Adv. Hort. Sci., 26(2): 51-58.
- CONTI S., VILLARI G., AMICO E., CARUSO G., 2015 Effects of production system and transplanting time on yield, quality and antioxidant content of organic winter squash (Cucurbita moschata Duch.). Sci. Hortic., 183: 136-143.
- CRAMER M.D., OBERHOLZER J.A., COMBRINK N.J.J., 2001 The effect of supplementation of root zone dissolved

- inorganic carbon on fruit yield and quality of tomatoes (cv Daniela) grown with salinity. Sci. Hortic., 89: 269-289.
- DE BRUYN J., GARRETSEN F., KOOISTRA E., 1971 Variation in taste and chemical composition of the tomato. Euphytica, 20: 214-227.
- DE PASCALE S., MAGGIO A., FOGLIANO V., AMBROSINO P., RITIENI A., 2001 *Irrigation with saline water improves carotenoids content and antioxidant activity of tomato.* J. Hortic. Sci. Biotechnol., 76: 447-453.
- DE SIO F., SERVILLO L., LOIUDICE R., LARATTA B., CASTAN-DO D., 2001 - A chromatographic procedure for the determination of carotenoids and chlorophylls in vegetable products. - Acta Aliment., 30(4): 395.
- DEWANTO V., WU X., ADOM K.K., LIU R.H., 2002 Thermal processing enhances the nutritional values of tomatoes by increasing total antioxidant activity. J. Agric. Food Chem., 50(10): 3010-3014.
- FAO, 2014 FAOSTAT. Food and agricolture data. http://www.fao.org/faostat.
- FLORES K., SANCHEZ M.T., MARIN D.P., GUERRERO J.E., VARDIO A.G., 2008 Feasibility in NIRS instruments for predicting internal quality in intact tomato. J. Food Eng., 91:311-318.
- FRUSCIANTE L., CARLI P., ERCOLANO M.R., PERNICE R., DI MATTEO A., FOGLIANO V., PELLEGRINI N., 2007 *Antioxidant nutritional quality of tomato.* Mol. Nutr. Food Res., 51: 609-617.
- GARCIA E., BARRETT D.M., 2006 Evaluation of processing tomatoes from two consecutive growing seasons: Quality attributes peel ability and yield. J. Food Process. Preserv., 30: 20-36.
- GEORGE B., KAUR C., KHURDIYAA D.S., KAPOOR, H.C., 2004 Antioxidants in tomato (Lycopersium esculentum) as a function of genotype. Food Chem., 84(1): 45-51.
- GOLUBKINA N.A., KOSHELEVA O.V., KRIVENKOV L.V., DOBRUTSKAYA H.G., NADEZHKIN S., CARUSO G., 2017 Intersexual differences in plant growth, yield, mineral composition and antioxidants of spinach (Spinacia oleracea L.) as affected by selenium form. Sci. Hort., 225: 350-358.
- GOLUBKINA N.A., NADEZHKIN S.M., AGAFONOV A.F., KOSHELEVA O.V., MOLCHANOVA A.V., RUSSO G., CUCINIELLO A., CARUSO G., 2015 Seed oil content, fatty acids composition and antioxidant properties as affected by genotype in Allium cepa L. and perennial onion species. Adv. Hort. Sci., 29(4): 199-206.
- ILAHY R., HDIDER C., LENUCCI M.S., TLILI I., DALESSANDRO G., 2011 Phytochemical composition and antioxidant activity of high-lycopene tomato (Solanum lycopersicum *L.) cultivars grown in Southern Italy.* Sci. Hort., 127(3): 255-261.
- JABBARI S.-S., JAFARI S.M., DEHNAD D., SHAHIDI S.-A., 2018 Changes in lycopene content and quality of tomato juice during thermal processing by a nanofluid heating medium. J. Food Eng., 230: 1-7.

- JONES R.A., SCOTT S.J., 1984 Genetic potential to improve tomato flavor in commercial F1 hybrids. J. Am. Soc. Hortic. Sci., 109: 318-321.
- KADER A.A., 1986 Effect of post harvest handling procedures on tomato quality. Acta Horticulturae, 190: 209-221.
- KADER A.A., MORRIS L.L., STEVENS M.A., ALBRIGHT-HOLTON M., 1987 Composition and flavor quality of fresh market tomatoes as influenced by some post harvest handling. J. Am. Soc. Hortic. Sci., 103: 6-11.
- KAMIS A.B., MODU A.S., BOBBOI, MWAJIM B., 2004 Effect of ripening on the proximate and some biochemical composition of a local tomato cultivar grown at Lake Alau Region of Borno State. - J. Appl. Sci., 4(3): 424-426.
- KERKHOFS N.S., LISTER C.E., SAVAGE G.P., 2005 Change in colour and antioxidant content of tomato cultivars following forced-air drying. Plant Foods Hum. Nutr., 60: 117-121.
- MAJKOWSKA-GODOMSKA J., FRANCKE A., WIERZBICKA B., 2008 Effect of soil substrate on the chemical composition of fruit of some tomato cultivars grown in a unheated plastic tunnel. J. Elementol., 13(2): 261-268.
- MALUNDO T.M.M., SHEWFELT R.L., SCOTT J.W., 1995 Flavor quality of fresh market tomato (Lycopersicon esculentum Mill.) as affected by sugar and acid levels. Post harvest Biol. Technol., 6: 103-110.
- MELKAMU M., SEYOUM T., WOLDETSADIK K., 2008 Effects of pre-and post harvest treatments on changes in sugar content of tomato. - Afr. J. Biotechnol., 7(8): 1139-1144.
- MiPAF, 1973 Official analysis methods for vegetable preserves. - Italian Ministry of Agriculture and Forestry.
- PAVLOVIĆ R., MLADENOVIĆ J., PAVLOVIĆ N., ZDRAVKOVIĆ M., JOŠIĆ D., ZDRAVKOVIĆ J., 2017 Antioxidant nutritional quality and the effect of thermal treatments on selected processing tomato lines. Acta Sci. Pol. Hortorum Cultus, 16(3): 119-128.
- PEIXOTO J.V.M., DE NETO C.M.S., CAMPOS L.F.C., DE DOURADO S.W., NOGUEIRA A.P.O., DOS NASCIMENTO A.R., 2017 Industrial tomato lines: morphological properties and productivity. Genet. Mol. Res., 16(2): 1-15.
- PERNICE R., PARISI M., GIORDANO I., PENTANGELO A.,

- GRAZIANI G., GALLO M., FOGLIANO V., 2010 Antioxidants profile of small tomato fruits: Effect of irrigation and industrial process. Sci. Hort., 126(2): 156-163
- PETRO-TURZA M., 1987 Flavor of tomato and tomato products. Food Rev. Int., 2(3): 309-351.
- PORTUGAL J., REGO F.C., MOREIRA I., VIDAL R.A., 2015 Quality of processing tomato fruits in competition with Solanum americanum. - Planta Daninha, 33(4): 689-697.
- RAIOLA A., DEL GIUDICE R., MONTI D.M., TENORE G.C., BARONE A., RIGANO M.M., 2016 Bioactive compound content and cytotoxic effect on human cancer cells of fresh and processed yellow tomatoes. Molecules, 21(1): 33.
- RAIOLA A., PIZZOLONGO F., MANZO N., MONTEFUSCO I., SPIGNO P., ROMANO R., BARONE A., 2018 A comparative study of the physico-chemical properties affecting the organoleptic quality of fresh and thermally treated yellow tomato ecotype fruit. Int. J. Food Sci. Technol., 53: 1219-1226.
- SIDDIQUI M.W., AYALA-ZAVALA J. F., DHUA R.S., 2015 Genotypic variation in tomatoes affecting processing and antioxidant attributes. - Critical Reviews in Food Science and Nutrition, 55(13): 1819-1835.
- STEVENS M.A., KADER A.A., ALBRIGHT-HOLTON M., ALGAZI M., 1977 Genotypic variation for flavor and composition in fresh tomatoes. J. Am. Soc. Hortic. Sci., 102: 880-689.
- TIEMAN D., BLISS P., McINTYRE L.M., BLANDON-UBEDA A., BIES D., ODABASI A.Z., RODRÍGUEZ G.R., VAN DER KNAAP E., TAYLOR M.G., GOULET C., MAGEROY M.H., SNYDER D.J., COLQUHOUN T., MOSKOWITZ H., CLARK G.D., SIMS C., BARTOSHUK L., KLEE H.J., 2012 The chemical interactions underlying tomato flavor preferences. Current Biology., 22: 1035-1039.
- TURHAN A., ŞENIZ V., 2009 Estimation of certain chemical constituents of fruits of selected tomato genotypes grown in Turkey. Afr. J. Agric. Res., 4(10): 1086-1092.
- YOUSEF G.G., JUVIK J.A., 2001 Evaluation of breeding utility of a chromosomal segment from Lycopersicon chmielewskii that enhances cultivated tomato soluble solids. Theor. Appl. Genet., 103(6-7): 1022-1027.