Impact of exhaust gas fuel reforming and exhaust gas recirculation on particulate matter morphology in Gasoline Direct Injection Engine

Bogarra, M, Herreros, JM, Tsolakis, A, York, APE, Millington, PJ & Martos, FJ

Author post-print (accepted) deposited by Coventry University's Repository

Original citation & hyperlink:

Bogarra, M, Herreros, JM, Tsolakis, A, York, APE, Millington, PJ & Martos, FJ 2016, 'Impact of exhaust gas fuel reforming and exhaust gas recirculation on particulate matter morphology in Gasoline Direct Injection Engine' Journal of Aerosol Science, vol 103, pp. 1-14. DOI: 10.1016/j.jaerosci.2016.10.001 https://dx.doi.org/10.1016/j.jaerosci.2016.10.001

DOI 10.1016/j.jaerosci.2016.10.001

ISSN 0021-8502

Publisher: Elsevier

NOTICE: this is the author's version of a work that was accepted for publication in Journal of Aerosol Science. Changes resulting from the publishing process, such as peer review, editing, corrections, structural formatting, and other quality control mechanisms may not be reflected in this document. Changes may have been made to this work since it was submitted for publication. A definitive version was subsequently published in Journal of Aerosol Science, [103 (2016)] DOI: 10.1016/j.jaerosci.2016.10.001

© 2016, Elsevier. Licensed under the Creative Commons Attribution-NonCommercial-NoDerivatives 4.0 International http://creativecommons.org/licenses/by-nc-nd/4.0/

Copyright © and Moral Rights are retained by the author(s) and/ or other copyright owners. A copy can be downloaded for personal non-commercial research or study, without prior permission or charge. This item cannot be reproduced or quoted extensively from without first obtaining permission in writing from the copyright holder(s). The content must not be changed in any way or sold commercially in any format or medium without the formal permission of the copyright holders.

This document is the author's post-print version, incorporating any revisions agreed during the peer-review process. Some differences between the published version and this version may remain and you are advised to consult the published version if you wish to cite from it.

Impact of reforming and exhaust gas recirculation on Particulate Matter morphology emitted by Gasoline Direct Injection Engines

M. Bogarra^a, J.M. Herreros^a, A. Tsolakis^a*, A.P.E. York^b, P.J. Millington^b and F.J. Martos^c

^aSchool of Mechanical Engineering, University of Birmingham, Edgbaston, B15 2TT, UK

^bJohnson Matthey Technology Centre, Blount's Court, Sonning Common, Reading, RG4 9NH, UK

^cDepartment of Mechanical, Thermal and Fluids Engineering, University of Málaga, 29071, Málaga, Spain

Abstract

Modern Gasoline Direct Injection (GDI) engines offer increased power output, improved fuel economy and reduced CO₂ emissions. However, the increased particulate matter (PM) emission level still remains a challenging task. Understanding PM features such as morphological and microstructural parameters through transmission electron microscopy can provide information about their formation, filtration and soot oxidation processes in the gasoline particulate filters and their impact on human health. This research article characterises PM emitted from a 2L 4-cylinder GDI engine at two injection timings: i) ECU settings which produces PM which high volatile content and ii) advanced injection timing to increase soot formation rate. Primary particle size distributions formed by volatile nature PM, present a higher standard deviation than for the sooty PM, while the former ones presented higher fractal dimension. In addition, five different methods of estimating PM fractal dimension reported in the GDI literature have also been compared and it was concluded that the arising trends were in agreement. The effect of high percentages of exhaust gas recirculation (EGR) and reformate gas combustion on PM characteristics have been analysed. EGR does not have a significant effect in PM morphology. On the other hand, reformate combustion reduces the size of the primary particle and the agglomerates as well as increasing the fractal dimension.

Keywords: Particulate matter, fuel reforming, soot morphology, Gasoline Direct Injection, Transmission Electron Microscope

1. Introduction

The introduction and development of the modern Gasoline Direct Injection (GDI) engines in recent years offer several advantages, such as improved efficiency, reduced fuel consumption and CO₂ emissions, compared with previous gasoline technologies. On the other hand, injecting the fuel directly into the combustion chamber leads to high probability of creating

fuel-rich regions due to wall/piston wetting that are known to be the origin of particulate matter (PM) formation. GDI engines are reported to increase significantly PM emissions compared to their Port Fuel Injection counterparts (Zhang et al., 2012) and to diesel equipped with Diesel Particulate Filters (DPFs) (Khalek, 2015). Transmission electron microscope (TEM) has been largely used for PM characterisation, including size, shape and microstructure will provide an understanding of their potential impact to human health and environment (Barone et al., 2012; Broday et al., 2011; Farron, 2011; Gaddam et al., 2013; Karjalainen et al., 2014; La Rocca et al., 2015; Uy et al., 2014).

For diesel engines, the importance of morphological parameters as well as the link of PM with human health has been broadly investigated. For instance, the porosity and permeability are related to the diameter and the number of primary particles. The fractal dimension is directly linked with the volume arrangement of the agglomerates (Park et al., 2004) and it has been reported that the higher fractal dimension increases the effective density of PM (Broday et al., 2011). In order to accomplish the Euro6c, Gasoline Particulate Filter (GPF) systems might be required and similarly to Diesel Particulate Filters for the optimisation of filter regeneration events, soot morphology must be accurately characterised (M. Lapuerta, Oliva, F., and Martínez-Martínez, S., 2010; Vander Wal et al., 2007). Also, the residence time of PM in the atmosphere and the rate of deposition on human body depends on soot morphology, in particular size and specific surface area (Giechaskiel et al., 2009; J. Löndahl, 2009), which are related with the dose and the inflammatory response of PM exposition, as it has already been seen in diesel engines(Giechaskiel et al., 2009). Fiorito et al. observed higher cytotoxicity and oxidative potential in particles emitted under low emission conditions (i.e. Euro IV) compared to older diesel vehicles. Special attention must be paid then for the upcoming legislations. (S. Fiorito, 2011). This new knowledge will allow targeting engine conditions with lower PM emissions or with PM characteristics more favourable for filter regeneration and therefore, the design of more efficient aftertreatment systems.

There are limited studies reporting a complete PM morphological analysis (i.e. primary particle diameter, fractal dimension) for GDI engines. So far in the literature, the studies available are limited to the influence of engine speed, load and air-fuel ratio and on the influence of ethanol in particles' morphology. However, the effect of exhaust gas recirculation (EGR) or hydrogen combustion has not been reported conversely to diesel engines (Al-Qurashi et al., 2008; Magín Lapuerta et al., 2007). The following paragraphs review the morphology studies in GDI engines.

<u>PM nature:</u> Barone et al. (Barone et al., 2012) studied PM characteristics for a fuel blend composed of 20% ethanol and 80% commercial gasoline in a 4-cylinder 2L direct injection spark ignition. Particles were directly collected from the engine exhaust and the agglomerates were analysed using TEM. They reported the presence of the different types of PM agglomerates (i) fractal-like particles (similar to diesel agglomerates), (ii) hydrocarbon (HC) droplets and (iii) small agglomerates composed of very small primary particles (d_{p0} =6 nm). Particles of different nature were also reported by Karjalainen et al. (Karjalainen et al., 2014). The study was carried out using a 2011 GDI engines powered with commercial gasoline (ethanol quantity below 10%) during the New European Driving Cycle (NEDC). Nearly spherical particles with diameters spanning from 10nm to 200nm as well as diesel-like agglomerates were reported. The analysis of composition of fractal-like particles showed the presence of metals, which originated in the engine oil. The HC droplets were mainly composed of elemental carbon, although some traces of the oil metals were also present. Small spherical soot particles were also found similarly to Barone et al. (Barone et al., 2012).

Diameter of primary particles: conversely to diesel engines, researchers have reported different ranges for primary particle diameter (d_{p0}) . For instance, Uy et al. (Uy et al., 2014) stated an average primary particle diameter of 23nm, while La Rocca et al. (La Rocca et al., 2015) reported an average value of 36 nm. In addition La Rocca et al. observed more spherical shape primary particles from the GDI combustion compared to diesel. Both Barone et al. (Barone et al., 2012) and Gaddam et al. (Gaddam et al., 2013) reported a wide range of primary particle diameters spanning from 7 to 65 nm. A similar range (from 5 - 60 nm) is reported in (Miyashita, 2015) under advanced and retarded injection timings. In Lee et al. (Lee, 2013), the same range and the presence of small spherules with an ethanol-gasoline blend (E20) were noted at different equivalence ratios and fuel injection timings. It was concluded that PM emitted from GDI engines has a higher number of small primary particles compared to the ones emitted from diesel combustion. Those small particles have an amorphous nanostructure, suggesting that they are nascent particles which have not gone under a further graphitization process (Lee, 2013). On the other hand, Uy et al., 2014) reports the existence of an even narrower range of primary particles with a minimum size of 8.3 nm, maximum size of 43.3 and 7.5 nm standard deviation. As the range of primary particles sizes in GDI engines is wider than in diesel, an analysis of primary particle distribution instead of just the mean diameter is needed.

Fractal dimension: most of the studies to date confirm that PM chain-like agglomerates are present under GDI combustion, similarly to diesel agglomerates. Wang-Hansen (Wang-Hansen et al., 2013) found aciniform-shape particles in scanning electron microscope micrographs. The fractal dimension can be used as a tool to reduce health impact derived from PM inhalation (Broday et al., 2011) and to guide the design of novel aftertratment systems for PM control. It quantifies the shape of fractal geometries (self-similarity) which means that the objects will be the same after scale transformation (Schaefer, 1988). PM aggregates are considered as fractal-like structures (Maricq, 2007), thus fractal dimension (D_f) is commonly used to describe the shape of the particles and their reactivity and aerodynamical behaviour (Wentzel et al., 2003). Ranges of parameters and methods have been used to quantify the shape of chain-like PM agglomerates. Similarly to diesel PM agglomerates, D_f has mostly been used to quantify the PM shape from GDI engines. Seong et al. (Seong, 2013) used a logarithmic method to calculate the PM fractal dimension and they obtained values between 1.74 (190 CAD bTDC injection timing) and 1.8 (330 CAD bTDC injection timing) which lies between the D_f from light- and heavy-duty diesel engines (Seong, 2013). La Rocca et al. (La Rocca et al., 2015) obtained an average value of 1.44 which is below the reported average D_f . Gaddam et al. (Gaddam et al., 2013) used the iterative method described in Lapuerta et al. (M. Lapuerta et al., 2006) and they reported that the fractal dimension was in the range of 1.69 and 2.39 depending on the engine operating condition. The root form factor (RFF) has been used in (Gaddam et al., 2013) to quantify the shape of the agglomerates. This parameter is calculated as the ratio between area and perimeter, thus, it can be comparable to the fractal dimension meaning. RFF values between 0.29 and 0.33 were obtained.

Engine operating condition effect in morphological parameters: The influence of the engine operating conditions on PM primary particle size has also been discussed in the literature. Lee et al. (Lee, 2013) studied the effects of fuel injection timing and equivalence ratio on average primary particle diameter, but they found no significant differences and confirmed the existence of primary particles with a broad range of diameters. In a different study by the same authors (Seong, 2013), the effect of injection timing and engine load on PM morphology was investigated. As the fuel injection timing was advanced, d_{p0} and the radius of gyration (R_g) increased gradually from 20 to 29 nm and 66 to 90 nm respectively. d_{p0} changed linearly with the engine load, but this trend was also dependant on the engine speed. The most influential parameter that affects the fractal dimension was found to be the local

fuel/air ratio and was ranging from D_f of 2.38 for rich condition, 2.20 for the late end of injection and 2.06 for high load condition (Gaddam et al., 2013). This trend is in agreement with the larger amount of nuclei produced due to these rich-fuel regions and therefore, more agglomeration chances. On the other hand, for lean combustion D_f was 1.86 and for stoichiometric combustion the lowest value of 1.69 was obtained.

Hydrogen combustion in gasoline can be a possible way to reduce PM (Bogarra, 2016; Daniel Fennell et al., 2014) by slowing down the rate of soot production and enhance soot oxidation due to the formation of OH radicals as previously reported (D. Fennell, Herreros, J., Tsolakis, A., and Xu, H., 2013; Stone, 2010). Moreover, its physicochemical properties, such as higher flame velocity and less quenching gap can improve engine thermal efficiency (Akif Ceviz et al., 2012; Verhelst et al., 2009). A feasible method is the catalytic production of hydrogen via on-board exhaust gas reforming. This technique, known as reformated exhaust gas recirculation (REGR), recovers waste heat from the exhaust to heat up a catalyst that utilizing water and CO₂ from the exhaust promote chemical reactions whose products are mainly hydrogen and CO. For this investigation, an on-board prototype of fuel reforming provided by Johnson Matthey and consisting of five metallic plates coated with Pt – Rh has been used. The benefits of REGR in GDI engines in terms of fuel economy, engine stability, higher dilution rates achieved and PM have been previously analysed in (Bogarra, 2016; Daniel Fennell et al., 2014; D. Fennell et al., 2015; D. Fennell, Herreros, J., Tsolakis, A., and Xu, H., 2013) A different approach to produce on-board reformate is dedicated EGR, developed by the Southwest Research Institute (Alger, 2009). In this case, a cylinder is only used for EGR production. Introducing the EGR directly to the intake manifold faces the control and tolerance challenges associated to EGR. In order to promote H2 and CO production, a partial oxidation catalyst is included in the loop (Alger, 2009). Dedicated EGR has been reported to increase engine efficiency at least 10% (Chadwell et al., 2014) and to reduce NOx emissions between 40%-80% (Henry et al., 2016). However, no clear trend with PM emissions has been found and the effect of dedicated EGR is dependent on the engine condition (Henry et al., 2016). Besides, the effect of hydrogen or reformate and even EGR on PM morphology emitted by GDI engine has not been well documented yet.

In this investigation a comprehensive morphological analysis of PM emissions emitted by a Euro 5 4-cylinder GDI engine was carried out. The influence of EGR and REGR on the primary particle diameter, number of particles per agglomerate and radius of gyration were studied at two different fuel injection timings, one that produced PM with high volatile

organic content and one that promoted soot formation. Furthermore, the fractal dimension is assessed with different methods typically used in the literature.

2. Experimental setup and methodology

2.1.Experimental setup

The engine used for this study is a 2 L, 4-cylinder, side-mounted injector, air-guided GDI. A steady-state condition corresponding to a medium-load point of the NEDC was selected: 2100±2 rpm and 4.7±0.3 bar indicated mean effective pressure. The details of the engine specification can be found in Table 1. Standard EN228 gasoline with 5% (v/v) ethanol content provided by Shell has been used for this research. Fuel properties are presented in Table 2.

Table 1. Engine specifications.

Compression Ratio	10:1		
Bore x Stroke	87.5 x 83.1 mm		
Turbocharger	Borg Warner K03		
Rated Power	149 kW At 6000 rpm		
Rated Torque	300 Nm At 1750-4500 rpm		
Engine Management	Bosch Me17		

Table 2. Gasoline properties.

Analysis (Test method)		Unit	Result	
Density at 15°C (DIN EN ISO 12185)		kg/m ³	743.9	
	IBP	°C	34.6	
Distillation (DIN	20% v/v	°C	55.8	
EN ISO 3405)	50% v/v	°C	94.0	
	FBP	°C	186.3	
С		m/m %	84.16	
Н	m/m %	13.48		
0	m/m %	2.36		
Paraffins	% vol	43.9		
Olefins	% vol	11.7		
Naphthenes	% vol	7.8		
Aromatics	% vol	26.9		
Oxygenates	% vol	7.7		
Sulfur		ppm	6	
Lower Heating V 51603-1)	alue (DIN	MJ/kg	42.22	
MON (DIN EN ISO	85.3	85.3		
RON (DIN EN ISO :	96.5	96.5		
,				

For the PM morphology analysis 3.05 mm TAAB Formvar coated copper grids were loaded directly in the engine exhaust pipe before the three way catalytic converter. A JEOL 1200EX TEM LaB6 80 keV operating voltage and capable of loading two grids was selected for this

purpose. It has been stated in (Lee, 2013; Uy et al., 2014) that the energy of the electron beam could alter the morphology and evaporate part of the HCs adsorbed on the particles. To avoid these effects, especially at 303 CAD bTDC where the HC concentration is high, a microscope with lower operating voltage was employed.

2.2. *Test procedure and methodology*

2.2.1. Engine conditions

Morphological analysis of GDI particles emitted at high rates of EGR and REGR compared to noEGR condition has been carried out. In order to study the change in morphology for different types of PM two injection timings producing i) small soot nuclei and volatile organic compounds (303 CAD bTDC, ECU settings) and ii) highly sooty particles (335 CAD bTDC, advanced injection setting) have been analysed. In a previous work (Bogarra, 2016), it was reported that advanced injection settings produced ten times higher PM concentration. Further analysis of the nature of both injection timings using TGA showed a 98% of soot under early injection timing (Bogarra, 2016).

The maximum percentage of EGR tolerated by the engine, which maintained the coefficient of variation (COV) below 5%, was used for the analysis: 19% and 24% for 303 CAD bTDC and 335 CAD bTDC, respectively. In order to compare the REGR with EGR, the same dilution rates were utilised. The maximum position of the in-cylinder pressure was maintained in a ±3 CAD narrow window for EGR and REGR according to the baseline maximum peak position. These combustion settings are summarized in Table 3 where the percentage of EGR/REGR, spark timing per condition and the maximum peak pressure position compared to the baseline are reported. 200 cycles were considered for obtaining these values.

Table 3. Engine settings for noEGR, EGR and REGR at both injection timings: 303 and 335 CAD bTDC.

Injection timing	Dilution	Spark timing (CAD bTDC)	COV of IMEP (%)	IMEP	Position Pmax (CAD)
303 CAD bTDC	noEGR	+ 24 (ECU)	2.03	4.7	16
	EGR (19%)	+ 32.25 (+ 8.25*)	4.35	4.71	16
	REGR (19%)	+ 27.75 (+ 3.75*)	3.33	4.62	16
335 CAD bTDC	noEGR	+ 24 (ECU)	1.2	4.71	12
	EGR (24%)	+ 41.25 (+ 17.25*)	5.22	4.69	12
	REGR (24%)	+ 23.25 (- 0.75*)	2.97	4.63	12

Prior to the test, the engine was warmed up, and the measurements started when 95±0.5 °C coolant and 101±2 °C oil temperatures were achieved. The charge air temperature was maintained at 40±2 °C during the whole experiment. Fuel injection pressure and fuel injection rail temperature were maintained constant at 60±2 bar and 75.5±0.5 °C, respectively for both injection timings.

2.2.2. PM morphological analysis

The accurate estimation of the <u>diameter of the primary particle</u> is crucial as the rest of the morphological parameters are derived from it. The common method to obtain d_{p0} is by manual measurements on account of the difficulties in identifying the primary particles boundaries in the agglomerates. In (Kondo, 2013), it is claimed that both the operator and the position of the agglomerate in the TEM grid are influential in the precision of the diameter dimension. Therefore, the size of the sample must be large enough to assure its normality. With this aim, at least 180 primary particles per condition were considered, distributed in 15 different agglomerates randomly located in the TEM grid. (Gaddam et al., 2013) discusses whether d_{p0} can be fitted to a log-normal distribution. One-sample non-parametric Kolmogorov Smirnov test in IBM statistical package for social sciences (SPSS) software was performed to check the log-normality. Furthermore, to numerically evaluate the statistical differences between the conditions (i.e. noEGR vs. EGR, noEGR vs. REGR and EGR vs REGR), a T-test has been executed.

The number of primary particles refers to the number of single spherules-like that can be found in a selected aggregate. It can be calculated as in Equation [1].

$$n = \left(\frac{A}{A_p}\right)^{\alpha} \tag{1}$$

Where:

n is the number of primary particles.

A is the projected area from the micrograph.

 A_p is the area of the primary particle considered as a circle $A_p = \frac{\pi}{4} d_{p_0}^2$

 α is the exponential factor for particle overlap. Its value has been assumed to be 1.09 (Lee, 2013; Zhu, 2005).

The Radius of gyration can be estimated as (Filippov et al., 2000; Kondo, 2013; M. Lapuerta et al., 2006).

$$R_g = \sqrt{\frac{1}{m} \sum r_i^2}$$
 [2]

Where:

m is the number of pixels per aggregate.

 r_i is the distance between each pixel and the centroid of soot aggregate (nm).

 D_f has been widely estimated from TEM micrographs however, particle overlapping and the cluster anisotropy (Van Gulijk et al., 2004; Wentzel et al., 2003) can result in misleading values. In order to obtain the D_f , several methods and equations have been proposed in the literature. The most widely method is calculating the gradient of Equation 3, known as fractal-equation (Wozniak et al., 2012) or power law relationship (M. Lapuerta et al., 2006; Lottin et al., 2013). However, it has to be considered that this equation is only valid for agglomerates with self-similarities and therefore, the properties of the agglomerate are not scale variant, (Theiler, 1990; Wozniak et al., 2012).

$$\ln(n) = \ln(k_f) + D_f \ln\left(\frac{R_g}{d_{p_0}}\right)$$
 [3]

Where k_f is the pre-factor or structural coefficient (Wozniak et al., 2012).

In this work, five different methods to quantify the shape of the agglomerates have been compared: i) a widely used logarithm method from (Zhu, 2005), ii) logarithm method using the square root of the product LW (length and width of the rectangle containing the minimum area) defined in (Wozniak et al., 2012), iii) counting box method (CBM) described in (Lottin et al., 2013; Wozniak et al., 2012), iv) iterative method described in Lapuerta et al. (M. Lapuerta et al., 2006), and v) root form factor (Gaddam et al., 2013). The first four methods calculate the fractal dimension, while the last method is a non-dimensional parameter based on the ratio area-perimeter, being comparable to fractal dimension, Equation 4.

$$RFF = \sqrt{\frac{4\Pi A_p}{Perimeter^2}}$$
 [4]

Prior to the morphological analysis, the TEM images were pre-treated using commercial software. This pre-treatment consists of background removal and contrast increase to facilitate the primary particle recognition. Furthermore, an in-house MATLAB code has been developed for calculating morphological parameters including diameter of primary particle, number of primary particles per agglomerate, radius of gyration as well as fractal dimension and RFF. Similar codes have been generated extensively in the soot characterization literature (F.A. Ruiz, 2015; Kondo, 2013; Zhu, 2005).

3. RESULTS AND DISCUSSION

3.1. Particulate matter patterns

The TEM micrographs of the particles collected from the GDI engine exhaust at the manufacturer ECU fuel injection timing settings (303 CAD bTDC) are shown in Figure 1. Four different kinds of particles were identified: a) a nearly-spherical HCs droplets, b) large agglomerates composed of small primary particles c) diesel-like particles with the presence of HCs on them and d) 'dry' diesel-like particles. The presence of the different types of particles is in agreement with the work presented in (Barone et al., 2012; Karjalainen et al., 2014) during steady-state engine operation and vehicle under NEDC, respectively. Also, the presence of small spherical particles of around 6 nm is found according to the work described in (Barone et al., 2012; Gaddam et al., 2013; Seong, 2013).




Figure 1. TEM micrographs of PM for 303 CAD bTDC: a) Near-spherical droplets b) Large agglomerates c) wet diesel like-particle and d) diesel-like particles

In the engine condition with advanced injection timing (335 CAD bTDC), the collected particles were classified as 'dry' diesel-like particles (Figure 2). This is due to increased likelihood of wall and piston wetting creating a high amount of locally fuel rich regions.




Figure 2. TEM micrographs for advanced injection timing settings.

3.2. Morphology parameter analysis of agglomerates

3.2.1. Primary particle diameter analysis

The log-normality of the measured d_{p0} was statistically analysed using IBM SPSS statistics (Table 4). The majority of the studied conditions presented a log normal distribution with significance higher than 0.05. However, the primary particles measured for EGR and REGR at 303 CAD bTDC were not normally distributed (i.e. significance level <0.05) and cannot be considered for analysis. It is thought that this is a result of the 'multi-modal' nature primary particle size distribution rather than a typical 'uni-modal' distribution from diesel (Wentzel et al., 2003) and some GDI combustion regimes (Gaddam et al., 2013; La Rocca et al., 2015). Therefore, the primary particle size distributions and morphological parameter results for EGR and REGR for 303 CAD bTDC are not shown as they cannot be fitted to a log-normal distribution. In Figure 3, a micrograph per condition has been given as an example. It can be observed how the nature of the particles changes from soot to HCs when the injection is retarded and EGR or REGR were used.

Table 4. Statistical normality tests.

	Null Hypothesis	Test	Significance	Decision
1	The distribution of log(335baseline) is normal with mean 3.289 and standard deviation 0.23	One-sample kolmogorov-smirnov test	.1311	Retain the null hypothesis
2	The distribution of log(303baseline) is normal with mean 3.386 and standard deviation 0.23	One-sample kolmogorov-smirnov test	0.200^{1}	Retain the null hypothesis
3	The distribution of log(335EGR) is normal with mean 3.147 and standard deviation 0.26	One-sample kolmogorov-smirnov test	0.200^{1}	Retain the null hypothesis
4	The distribution of log(335REGR) is normal with mean 3.24 and standard deviation 0.31	One-sample kolmogorov-smirnov test	0.097^{1}	Retain the null hypothesis

¹ Lilliefors Corrected


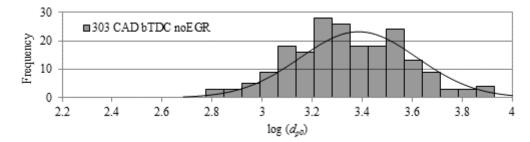


Figure 3. Example of micrographs for the different condition studied: 303 CAD bTDC a) noEGR b) EGR c) REGR, 335 CAD bTDC d) noEGR e) EGR and f) REGR.

Figure 4 shows the primary PSD for noEGR at the two injection timings. The engine operation with 303 CAD bTDC injection timing presented a wider size distribution of PM emissions (i.e. higher variability in the primary particle size). The different types (Figure 1) seen from this injection timing can be the reason for this wider distribution. The lower time available for air-fuel mixing can lead to the presence of these unburnt small particles and reduce the time for PM graphitization and structure reorganization, as suggested in (Lee, 2013), resulting in the formation of less compact primary particle and therefore presenting larger diameters. On the other hand, the 335 CAD bTDC fuel injection timing decreased the primary particle diameter and led to narrower distribution.



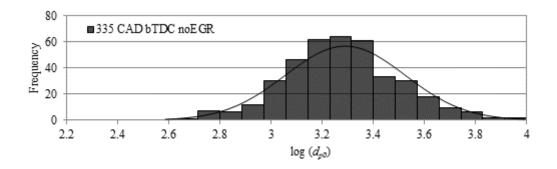


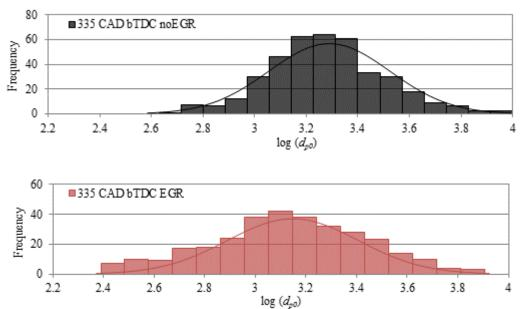
Figure 4. Primary particle size distributions for the baseline at both fuel injection timings: 303 and 335 CAD bTDC.

In Figure 5, the influence of EGR and REGR at 335 CAD bTDC is analysed. It can be observed, that EGR tends to shift the particle distribution to smaller sizes. The reduction in diameter observed under EGR conditions is also in agreements with the results reported in (Hedge et al., 2011). The authors attributed this behaviour to the EGR capability of inhibiting PM nucleation. Although post-flame temperature is decreased with EGR operation and therefore, agglomeration could be increased, it seems that nucleation inhibition overcomes reduced post-flame temperature effects (Hedge et al., 2011).

EGR operation can lead to significant improvements in fuel economy and indicated efficiency (Daniel Fennell et al., 2014; Francqueville et al., 2014; Hedge et al., 2011). For REGR, this effect is even more pronounced (Daniel Fennell et al., 2014). The reduced quantity of liquid fuel in the combustion chamber and the reduction of the in-cylinder temperature as a result of the EGR addition with respect to the baseline operation (Daniel Fennell et al., 2014) could lead to lower rates of primary particle formation and growth, being responsible for the smaller sizes of primary particles. The engine operation with REGR slightly increases the diameter of the primary particle with respect to EGR despite the further reduction in quantity of the liquid fuel and the presence of hydrogen (Bogarra, 2016) in the combustion process that would have been expected to reduce the primary particle growth. Therefore, it is thought that the dominant effect responsible for the increase in the primary particle size with REGR with respect to EGR combustion is the hydrogen presence which could raise the local in-cylinder temperature increasing the rate of particle formation and counteracting the rest of the effects (i.e. chemical, thermal or dilution effects).

To the best knowledge of the authors, the effect of EGR has not been deeply investigated for GDI engines. However, for diesel, several authors have analysed its influence. In (Magín Lapuerta et al., 2007) no significant changes in d_{p0} were observed. The authors attributed this

trend to a trade-off between the temperature levels and the lower oxygen concentration. Al-Quarashi et al.(Al-Qurashi et al., 2008) reported a strong difference in soot microstructure between EGR conditions and baseline. Soot produced under EGR showed higher reactivity and a different combustion pattern presenting a slow external burning a rapid internal burning not seen for the baseline engine condition. It is reported that EGR is linked with the removal of oxygen from the active sites and thus, the higher reactivity. From the microstructure point of view, EGR increases the interlayer spacing increasing the likelihood of oxygen attack due to the less ordered structure. The disorder in the microstructure is also attributed to a combination of thermal, chemical and dilution effects. Al-Qurashi et al. successfully separated the independent effects of CO₂ in EGR using a co-flow laminar flame burner fuelled with ethylene. The thermal effect was found to have the largest impact on soot reactivity. The higher heat capacity of CO₂ reduces the flame temperature. Furthermore, EGR modifies the graphite layer disposition favouring the oxygen attack and therefore, the increased presence of active sites (Al-Qurashi et al., 2011). However, the authors did not find any impact of the O/C ratio on soot reactivity (Al-Qurashi et al., 2011). Although, the results obtained for diesel engines can be extrapolated and adapted for gasoline engines, the different mechanisms involved in EGR for both engines must be considered. While in diesel engines, EGR displaces part of the intake air, in gasoline, the air/fuel ratio is constant and therefore the mass of EGR is "added" to the mixture reducing pumping losses, heat losses and the degree of dissociation in the burned gases (Abd-Alla, 2002), also influencing PM levels. However, in order to clarify the governing EGR mechanisms such as lower fuel presence in the combustion chamber, chemical, dilution or thermal effects, further analysis is needed.



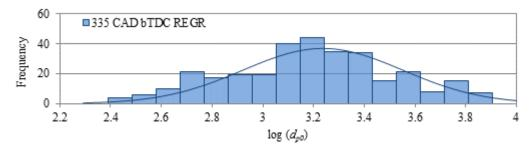


Figure 5. Primary particle size distribution for 335 CAD bTDC at noEGR, EGR and REGR.

The average diameter and standard deviation obtained from the primary PSD is represented in Figure 6. The 303 CAD bTDC fuel injection timing emits greater primary particles than the 335 CAD bTDC fuel injection timing as previously stated (Figure 4). Regarding the effect of EGR and REGR, the average diameters obtained were 27 nm, 23 nm and 25 nm at 335 CAD bTDC for noEGR, EGR and REGR, respectively. In in Figure 6, it can be seen that the standard deviation calculated from the primary particle sizes distribution overlaps. Therefore, to examine the significance of the EGR and REGR on the d_{p0} , an independent sample T-test analysis has been performed. The significant level (p<0.05) indicated that the diameters are statistically different and therefore, particles emitted at noEGR are larger than those emitted under EGR and REGR operation.

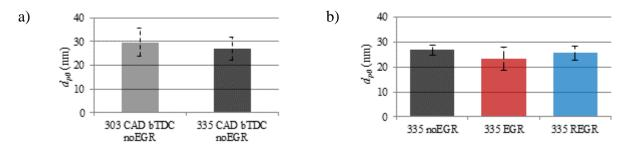


Figure 6. Average primary particle diameter: a) noEGR comparison at both injection timings (303 and 335 CAD bTDC) and b) noEGR, EGR and REGR at 335 CAD bTDC.

3.2.2. Number of primary particles and radius of gyration

To quantitatively understand the differences in PM morphology caused by the fuel injection timing, the number of primary particles n and the radius of gyration R_g are presented in Figure 7 for noEGR condition and in Figure 8 for EGR and REGR. At 303 CAD bTDC injection timing fewer number of agglomerates were found and this is in accordance with the previously published scanning mobility particle sizer results (Bogarra, 2016). However, the presence of type b particles (Figure 1) increases the number of primary particles per agglomerate. Also, the variability (larger confidence intervals) at 303 CAD bTDC is higher than for 335 CAD bTDC.

The reason for these differences in morphology can be found in the different particle formation characteristics at different injection timings. In order to understand the mechanism governing PM formation and oxidation as well as the final exhaust-out emissions in GDI, optical techniques (Sementa et al., 2012; Stojkovic et al., 2005) and computational fluid dynamics (Bonatesta et al., 2014; Jiao et al., 2015; Köpple et al., 2015) have been used. It is agreed in the literature that the sources of PM are i) the presence of rich pockets during the combustion even in homogeneous mixtures ii) wall fuel-film formation due to fuel impingement and thus, pool fire and iii) carbonization of non-combusted fuel droplets (Bonatesta et al., 2014; Drake, 2003; Köpple et al., 2015; Song et al., 2015). The presence of pool fires is unavoidable in wall-guided GDI engines (Song et al., 2015) and for gasoline engines the lack of oxygen can limit the oxidation of PM (Winklhofer et al., 2011). Furthermore, pool fires diffusive combustion begins late when the temperatures inside the chamber are low for soot oxidation (Stojkovic et al., 2005).

A similar advanced injection timing to the one used in this study (335 CAD bTDC) was analysed using CFD in (Bonatesta et al., 2014). It was shown that early injection increases the concentration fuel in the piston crown and cylinder liner leading to pool fires at the end of the combustion. In (Storch et al., 2015) was found that in conditions which did not lead to wallwetting, rich fuel vapour clouds are the source of PM. Also, in (Song et al., 2015) was reported that even at homogenous conditions there were still rich regions in the intake area. Similar conclusions have been obtained in (Sementa et al., 2012) and (Jiao et al., 2015) for similar injection timings than the ones used in this work. (Sementa et al., 2012) measured the FSN in a wide injection timing window, observing high FSN at advanced injection (>320 CAD bTDC) and reducing quickly after 305 CAD bTDC. (Velji, 2010) found that for homogeneous mode, soot is formed in pool fires, however, in stratified operation, it can also be originated in the free combustion chamber volume due to the presence of rich pockets. In (Jiao et al., 2015) the fuel film mass and soot emissions are predicted using a multidimensional KIVA35V Release 2 code for CFD modelling. Heavy wetting of the piston head and the liner was reported at advanced injection timings as well as cylinder head wetting not observed for retarded conditions. In these regions, the temperature remained low hindering the oxidation of PM with OH radicals. Wall films remained on the combustion chamber late during the expansion stroke opposite to the findings in (Stevens, 2001) where no pool fires were reported for intake-strokes injection. However, different engine designs or injectors can lead to misleading comparisons (Drake, 2003). Also in (Drake, 2003) was discussed the link between fuel film thickness and smoke emissions. The authors claimed that small amount of wall film does not produce smoke as the fuel is evaporated before the pool fire formation or the soot, if formed, is oxidised. However, whether wall film is the main source of soot, 10-20% of the mass film will contribute to smoke emissions. In for stratified operation wetting of the spark plug is thought to be a considerable contributor to soot emissions (Hemdal et al., 2011). This soot remained during the last stage of the combustion when no OH radicals were available for oxidation. Recently, Hageman et al. (Hageman et al., 2015) investigated the most favourable conditions for soot formation in GDI engines. The authors found a background level of PM independently of the fuel used or the equivalence ratio, as a result of the lubricating oil and the engine wear. The equivalence ratio threshold was found to lie between 1.3-1.4 and the temperature between 1400K-1700K. At early combustion stage, the temperature is higher than 2200K avoiding the formation of soot precursors. However, when the burned gases reach the piston or cylinder surfaces, the conditions are favourable for soot formation. The equivalence ratio distributions presented in (Song et al., 2015) showed the presence of rich in fuel areas towards the piston crown and cylinder liner.

According to the presented literature, at 335 CAD bTDC, a fuel film is formed in the piston crown, engine liner and even intake/exhaust valves due to the proximity of the piston to the TDC. The vaporization of the light components of the gasoline will leave the heavy fractions of the gasoline more prone to precursor formation (Drake, 2003; Jiao et al., 2015; Stevens, 2001) explaining the high concentration of soot at this injection timing (10 times higher)(Bogarra, 2016). At this injection timing, a large number of agglomerates is formed but with lower number of primary particles. On the other hand, at 303 CAD bTDC, although wall-wetting can still be produced, the mass of the fuel films will be lower. Therefore, the agglomeration will be produced in small volumes of fuel rich regions increasing the likelihood for agglomeration. The increased number of primary particles with higher diameters led to greater radius of gyration, however, the T-test results show that the difference in radius of gyration is not statistically significant. Thus, the calculation of D_f is needed to fully explain the trend.

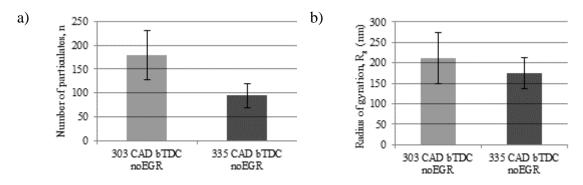


Figure 7. Morphological parameters for the baselines: a) Number of particles per agglomerate and b) Radius of gyration (nm).

The effect of EGR and REGR on particle number was not found to be statistically significant, Figure 8. The confidence interval between the three conditions overlaps. Thus, the agglomerates are composed by a similar number of primary particles. However, the differences in primary particle size from baseline, EGR and REGR are reflected in the radius of gyration (Figure 8b). The noEGR condition presented the largest R_g while EGR and REGR showed similar values of R_g . These results are in agreement with the agglomerate mobility diameter findings reported elsewhere (Bogarra, 2016) meaning that EGR as well as REGR reduced PM formation and primary particle growth, but the agglomerates produced are similar in the number of primary particle.

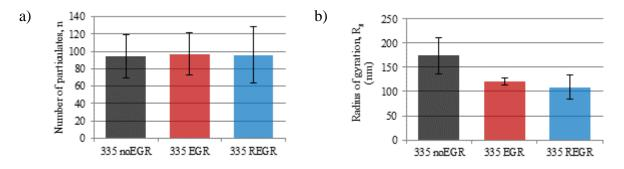


Figure 8. Morphological parameters: a) Number of particles per agglomerate and b) Radius of gyration (nm).

3.2.3. Fractal dimension

The five different methods that are commonly used in the literature for the calculation of D_f are compared in this section and the results are presented in Figure 9. Even for diesel PM, there are not many papers that compared the values of D_f obtained from the different methods (Bushell, 2002). Calculating the fractal dimension with a logarithm method using the radius of gyration tends to underestimate its value, while using LW is being more accurate and sensitive to changes of engine operating condition. These methods provide an average value of D_f . per condition studied (noEGR, EGR and REGR) and therefore, a large number of

micrographs have to be analysed in order to obtain accurate results. The rest of the three methods investigated here, provide a morphological value per agglomerate. The CBM showed little variation between samples while the iterative method and the RFF were the most susceptible to changes as it can be seen with the broader confidence level intervals.

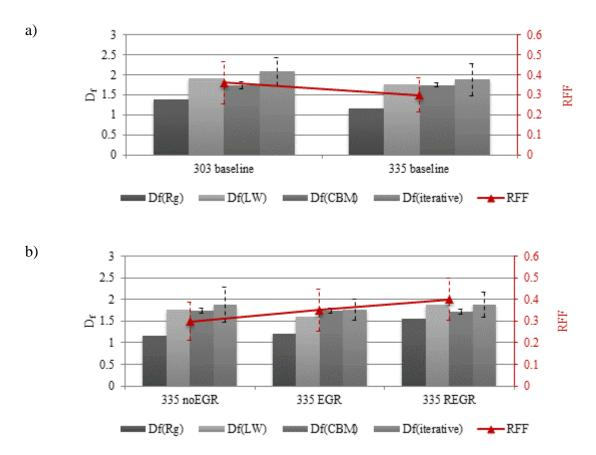


Figure 9. Fractal dimension calculated using different methods: a) Baseline comparison and b) 335 CAD bTDC injection timing noEGR, EGR and REGR

With noEGR at 303 CAD bTDC fuel injection timing there are more compact agglomerates (i.e. higher D_f) than in the case of 335 CAD bTDC fuel injection timing, for all the methods compared in this investigation Figure 9a. The higher degree of compactness of the agglomerates emitted by 303 CAD bTDC explains the non-statistical differences in the R_g between the two injection timings, despite the larger number and size of primary particles which form the agglomerates. Therefore, it can be concluded that the particles emitted at 303 CAD bTDC are composed of larger and higher number of primary particles than at 335 CAD bTDC, while those agglomerates are more compact.

The effect of EGR on the PM shape with respect to noEGR, Figure 9b, was within the confidence level intervals and no significant according to the T-test for the majority of the methods considered in this work. On the other hand, for all the methods except for the CBM,

REGR tended to emit more compact/spherical particles (higher D_f and RFF) compared to the noEGR condition. Therefore REGR conditions emit agglomerates composed of a similar number of primary particles as the baseline condition, but the smaller primary particle size and more spherical shape resulted in smaller agglomerate average size. This higher fractal dimension increases the effective density and therefore the surface reactive area in contact with the lung fluid (Broday et al., 2011).

4. Conclusions

An analysis of PM morphology emitted by GDI engines has been carried out. Morphology parameters have been calculated for PM with different nature under noEGR, EGR and REGR conditions and statistical analyses have been performed to assure the significance of the results. Furthermore, different methodologies to calculate fractal dimension have been compared.

The outcomes show that at 303 CAD bTDC a variety of particle types are formed and higher variability in the results are obtained in contrast to 335 CAD, which produces particles similar to diesel ones. Additionally, the primary particle diameter and fractal dimension at 303 CAD bTDC are larger. Thus, under realistic GDI engine operation conditions, PM emitted has different characteristics than diesel, meaning that GPF design may differ from DPFs on account of the impact of morphological parameters in porosity and permeability. On the other hand, EGR reduced the average primary particle diameter and the radius of gyration maintaining the number of primary particles per agglomerate constant. The effect of REGR was similar, although the diameter was found to lie between noEGR and EGR conditions. Fractal dimension was not modified importantly under EGR conditions. In the case of EGR, depending on the method, different trends can be obtained and the difference was not found statistically significant. However, REGR increased the fractal dimension value when compared to no EGR conditions. Although at REGR fewer particles are produced, the smaller diameter and larger fractal dimension can reduce the filtration efficiency and increase the hazardous impact for human health. Therefore, the aftertreatment systems will need to be improved.

These findings can aid in the optimization of engine parameters which can modify the morphology parameters for the effective design of aftertreatment systems, reducing the number and the aggressiveness of the regeneration processes and decreasing the deposition rate in human body. In order to completely understand the soot interactions in the

aftertreatment devices and their impact in human health, the soot reactivity must be analysed. Thus, further research of the microstructure, intimately linked with the soot oxidation process together with the already presented morphology studied is needed.

ACKNOWLEDGMENTS

The authors would like to thank EPSRC and Johnson Matthey for funding the project and providing a scholarship to Maria Bogarra. Innovate UK (Technology Strategy Board) is acknowledged for supporting this work with the project "CO₂ Reduction through Emissions Optimisation" (CREO: ref. 400176/149) in collaboration with Ford Motor Company, Jaguar Land Rover and Cambustion. The Advantage West Midlands and the European Regional Development Fund as part of the Science City Research Alliance Energy Efficiency Project are also acknowledged for supporting the research work. Mrs Theresa Morris is also thanked for her kind support in obtaining the TEM micrographs.

DEFINITIONS, ACRONYMS, ABBREVIATIONS

A Projected area.

 A_p Primary particle area

α Exponential Factor

bTDC Before Top Dead Centre

CAD Crank Angle Degree

CBM Counting Box Method

 D_f Fractal Dimension

DPF Diesel Particulate Filter

 d_{p0} Primary particle diameter ECU Electronic Computer Unit EGR Exhaust Gas Recirculation

GDI Gasoline Direct Injection Engine

GPF Gasoline Particulate Filter

HCs Hydrocarbons

TEM Transmission Electron Microscope k_f Pre-factor or structural coefficient

L Length of the rectangle containing the minimum area of particle

m number of pixels per aggregateNEDC New European Driving Cycle

n Number of primary particles

PM Particulate Matter

PSD Particle Size Distribution

 R_g Radius of gyration

 r_i distance between each pixel and the centroid of soot aggregate

REGR Reformated Exhaust Gas Recirculation

RFF Root Form Factor

SPSS Statistical Package for Social Sciences

W Width of the rectangle containing the minimum area of particle

REFERENCES

Abd-Alla, G. H. (2002). Using exhaust gas recirculation in internal combustion

- engines: a review. *Energy Conversion and Management, 43*, 1027-1042. doi: 10.1016/S0196-8904(01)00091-7
- Akif Ceviz, M., Sen, A. K., Küleri, A. K., & Volkan Öner, İ. (2012). Engine performance, exhaust emissions, and cyclic variations in a lean-burn SI engine fueled by gasoline–hydrogen blends. *Applied Thermal Engineering*, *36*, 314-324. doi: 10.1016/j.applthermaleng.2011.10.039
- Al-Qurashi, K., & Boehman, A. L. (2008). Impact of exhaust gas recirculation (EGR) on the oxidative reactivity of diesel engine soot. *Combustion and Flame*, 155(4), 675-695. doi: 10.1016/j.combustflame.2008.06.002
- Al-Qurashi, K., Lueking, A. D., & Boehman, A. L. (2011). The deconvolution of the thermal, dilution, and chemical effects of exhaust gas recirculation (EGR) on the reactivity of engine and flame soot. *Combustion and Flame*, *158*(9), 1696-1704. doi: 10.1016/j.combustflame.2011.02.006
- Alger, T. a. M., B. (2009). Dedicated EGR: A New Concept in High Efficiency Engines. SAE Int. J. Engines, 2009-01-0694, 2(1).
- Barone, T. L., Storey, J. M. E., Youngquist, A. D., & Szybist, J. P. (2012). An analysis of direct-injection spark-ignition (DISI) soot morphology. *Atmospheric Environment*, 49, 268-274. doi: 10.1016/j.atmosenv.2011.11.047
- Bogarra, M., Herreros, J.M., Tsolakis, A., York, A., and Millington, P. (2016). Characterization of particulate matter sampling system and emissions from a gasoline direct injection (GDI) engine with fuel reforming. . SAE Int. J. Engines, 9(1). doi: 10.4271/2015-01-2019
- Bonatesta, F., La Rocca, S., Hopkins, E., & Bell, D. (2014). Application of Computational Fluid Dynamics to Explore the Sources of Soot Formation in a Gasoline Direct Injection Engine. *1*. doi: 10.4271/2014-01-2569
- Broday, D. M., & Rosenzweig, R. (2011). Deposition of fractal-like soot aggregates in the human respiratory tract. *Journal of Aerosol Science*, 42(6), 372-386. doi: 10.1016/j.jaerosci.2011.03.001

- Bushell, G. C., Yan, Y.D., Woodfields, D., Raper, J. and Amal, R. (2002). On techniques for the measurement of the mass fractal dimension of aggregates. *Advances in Colloid and Interface Science*, 95(1), 1-50. doi: 10.1016/S0001-8686(00)00078-6
- Chadwell, C., Alger, T., Zuehl, J., & Gukelberger, R. (2014). A Demonstration of Dedicated EGR on a 2.0 L GDI Engine. *SAE International Journal of Engines*, 7(1), 434-447. doi: 10.4271/2014-01-1190
- Drake, M., Fansler, T., Solomon, A., and Szekely, G., . (2003). Piston Fuel Films as a Source of Smoke and Hydrocarbon Emissions from a Wall-Controlled Spark-Ignited Direct-Injection Engine,. *SAE Technical Paper 2003-01-0547*. doi: 10.4271/2003-01-0547
- F.A. Ruiz, A. F. L. a. J. R. A. (2015). Morphological characteristics and fractal analysis of diesel particulate matter from TEM images produced by dual-fuel n-butanol injection. *Proceedings of the ASME 2015 International Mechanical Engineering Congress and Exposition*
- Farron, C., Matthias, N., Foster, D., Andrie, M., Krieger, R., Najt, P. et al. (2011). Particulate Characteristics for Varying Engine Operation in a Gasoline Spark Ignited, Direct Injection Engine. *SAE Technical Paper*, 2011-01-1220. doi: 10.4271/2011-01-1220.
- Fennell, D., Herreros, J., & Tsolakis, A. (2014). Improving gasoline direct injection (GDI) engine efficiency and emissions with hydrogen from exhaust gas fuel reforming. *International Journal of Hydrogen Energy*, 39(10), 5153-5162. doi: 10.1016/j.ijhydene.2014.01.065
- Fennell, D., Herreros, J., Tsolakis, A., Cockle, K., Pignon, J., & Millington, P. (2015). Thermochemical recovery technology for improved modern engine fuel economy part 1: analysis of a prototype exhaust gas fuel reformer. *RSC Adv.*, 5(44), 35252-35261. doi: 10.1039/c5ra03111g
- Fennell, D., Herreros, J., Tsolakis, A., and Xu, H. (2013). GDI Engine Performance and Emissions with Reformed Exhaust Gas Recirculation (REGR). *SAE Technical Paper*, 2013-01-0537. doi: 10.4271/2013-01-0537.
- Filippov, A. V., Zurita, M., & Rosner, D. E. (2000). Fractal-like Aggregates: Relation between Morphology and Physical Properties. *J Colloid Interface Sci*, 229(1), 261-273. doi: 10.1006/jcis.2000.7027
- Francqueville, L., & Michel, J.-B. (2014). On the Effects of EGR on Spark-Ignited Gasoline Combustion at High Load. *SAE International Journal of Engines*, 7(4), 1808-1823. doi: 10.4271/2014-01-2628
- Gaddam, C. K., & Vander Wal, R. L. (2013). Physical and chemical characterization of SIDI engine particulates. *Combustion and Flame*, *160*(11), 2517-2528. doi: 10.1016/j.combustflame.2013.05.025
- Giechaskiel, B., Alföldy, B., & Drossinos, Y. (2009). A metric for health effects studies of diesel exhaust particles. *Journal of Aerosol Science*, 40(8), 639-651. doi: 10.1016/j.jaerosci.2009.04.008
- Hageman, M. D., Sakai, S. S., & Rothamer, D. A. (2015). Determination of soot onset and background particulate levels in a spark-ignition engine. *Proceedings of the Combustion Institute*, 35(3), 2949-2956. doi: 10.1016/j.proci.2014.06.105

- Hedge, M., Weber, P., Gingrich, J., Alger, T., & Khalek, I. A. (2011). Effect of EGR on Particle Emissions from a GDI Engine. SAE Int. J. Engines, 4(1), 650-666. doi: 10.4271/2011-01-0636
- Hemdal, S., Andersson, M., Dahlander, P., Ochoterena, R., & Denbratt, I. (2011). In-cylinder soot imaging and emissions of stratified combustion in a spark-ignited spray-guided direct-injection gasoline engine. *International Journal of Engine Research*, 12(6), 549-563. doi: 10.1177/1468087411418167
- Henry, C., Kroll, S., Premnath, V., Smith, I., Morgan, P., & Khalek, I. (2016). Detailed Characterization of Criteria Pollutant Emissions from D-EGR®Light Duty Vehicle. *1*. doi: 10.4271/2016-01-1006
- J. Löndahl, A. M., E. Swietlicki, E.V. Bräuner, M. Ketzel, J. Pagels and S. Loft. (2009). Experimentally Determined Human Respiratory Tract Deposition of Airborne Particles at a Busy Street. *Environ. Sci. Technol.*, 43(13), 4659–4664. doi: 10.1021/es803029b
- Jiao, Q., & Reitz, R. D. (2015). The Effect of Operating Parameters on Soot Emissions in GDI Engines. SAE International Journal of Engines, 2015-01-1071. doi: 10.4271/2015-01-1071
- Karjalainen, P., Pirjola, L., Heikkilä, J., Lähde, T., Tzamkiozis, T., Ntziachristos, L., . . . Rönkkö, T. (2014). Exhaust particles of modern gasoline vehicles: A laboratory and an on-road study. *Atmospheric Environment*, 97, 262-270. doi: 10.1016/j.atmosenv.2014.08.025
- Khalek, H. B. a. I. (2015). Solid Particle Emissions from Vehicle Exhaust during Engine Start-Up. *SAE Int. J. Engines*, 8(4), 1492-1502. doi: 10.4271/2015-01-1077
- Kondo, K., Aizawa, T., Kook, S., and Pickett, L. (2013). Uncertainty in Sampling and TEM Analysis of Soot Particles in Diesel Spray Flame. *SAE Technical Paper*, 2013-01-0908. doi: 10.4271/2013-01-090
- Köpple, F., Jochmann, P., Hettinger, A., Kufferath, A., & Bargende, M. (2015). A Novel CFD Approach for an Improved Prediction of Particulate Emissions in GDI Engines by Considering the Spray-Cooling on the Piston. *1*. doi: 10.4271/2015-01-0385
- La Rocca, A., Bonatesta, F., Fay, M. W., & Campanella, F. (2015). Characterisation of soot in oil from a gasoline direct injection engine using Transmission Electron Microscopy. *Tribology International*, 86, 77-84. doi: 10.1016/j.triboint.2015.01.025
- Lapuerta, M., Ballesteros, R., & Martos, F. J. (2006). A method to determine the fractal dimension of diesel soot agglomerates. *J Colloid Interface Sci*, 303(1), 149-158. doi: 10.1016/j.jcis.2006.07.066
- Lapuerta, M., Martos, F. J., & Herreros, J. M. (2007). Effect of engine operating conditions on the size of primary particles composing diesel soot agglomerates. *Journal of Aerosol Science*, 38(4), 455-466. doi: 10.1016/j.jaerosci.2007.02.001
- Lapuerta, M., Oliva, F., and Martínez-Martínez, S. (2010). Modeling of the Soot Accumulation in DPF Under Typical Vehicle Operating Conditions *SAE Int. J. Fuels Lubr.*, 3(2), 532-542. doi: 10.4271/2010-01-2097
- Lee, K., Seong, H., Sakai, S., Hageman, M., and D. Rothamer (2013). Detailed Morphological Properties of Nanoparticles from Gasoline Direct Injection Engine Combustion of Ethanol Blends. *SAE Technical Paper*, 2013-24-0185. doi: 10.4271/2013-24-0185.

- Lottin, D., Ferry, D., Gay, J. M., Delhaye, D., & Ouf, F. X. (2013). On methods determining the fractal dimension of combustion aerosols and particleclusters. *Journal of Aerosol Science*, *58*, 41-49. doi: 10.1016/j.jaerosci.2012.12.009
- Maricq, M. M. (2007). Coagulation dynamics of fractal-like soot aggregates. *Journal of Aerosol Science*, 38(2), 141-156. doi: 10.1016/j.jaerosci.2006.11.004
- Miyashita, K., Fukuda, Y., Shiozaki, Y., Kondo, K. et al., . (2015). TEM Analysis of Soot Particles Sampled from Gasoline Direction Injection Engine Exhaust at Different Fuel Injection Timings. *SAE Technical Paper 2015-01-1872*. doi: 10.4271/2015-01-1872.
- Park, K., Kittelson, D. B., & McMurry, P. H. (2004). Structural Properties of Diesel Exhaust Particles Measured by Transmission Electron Microscopy (TEM): Relationships to Particle Mass and Mobility. Aerosol Science and Technology, 38(9), 881-889. doi: 10.1080/027868290505189
- S. Fiorito, A. M., G. Cardinali, E. Rosato, F. Salsano, D.S., Su, A. Serafino and M. Picardo. (2011). Effects of carbonaceous nanoparticles from low-emission and older diesel engines on human skin cells. *Carbon*, 49(15), 5038-5048. doi: 10.1016/j.carbon.2011.07.022
- Schaefer, D. W. (1988). Fractal Models and the Structure of Materials. *MRS Bulletin*, 13, pp 22-27. doi: doi:10.1557/S088376940006632X
- Sementa, P., Maria Vaglieco, B., & Catapano, F. (2012). Thermodynamic and optical characterizations of a high performance GDI engine operating in homogeneous and stratified charge mixture conditions fueled with gasoline and bio-ethanol. *Fuel*, *96*, 204-219. doi: 10.1016/j.fuel.2011.12.068
- Seong, H., Lee, K., and Choi, S.,. (2013). Effects of Engine Operating Parameters on Morphology of Particulates from a Gasoline Direct Injection (GDI) Engine. *SAE Technical Paper*, 2013-01-2574. doi: 10.4271/2013-01-2574.
- Song, J., Kim, T., Jang, J., & Park, S. (2015). Effects of the injection strategy on the mixture formation and combustion characteristics in a DISI (direct injection spark ignition) optical engine. *Energy*, *93*, 1758-1768. doi: 10.1016/j.energy.2015.10.058
- Stevens, E. a. S., R.,. (2001). Piston Wetting in an Optical DISI Engine: Fuel Films, Pool Fires, and Soot Generation,. *SAE Technical Paper 2001-01-1203*. doi: 10.4271/2001-01-1203
- Stojkovic, B. D., Fansler, T. D., Drake, M. C., & Sick, V. (2005). High-speed imaging of OH* and soot temperature and concentration in a stratified-charge direct-injection gasoline engine. *Proceedings of the Combustion Institute*, 30(2), 2657-2665. doi: 10.1016/j.proci.2004.08.021
- Stone, R., Zhao, H., and Zhou, L. (2010). Analysis of Combustion and Particulate Emissions when Hydrogen is Aspirated into a Gasoline Direct Injection Engine. *SAE Technical Paper*, 2010-01-0580. doi: 10.4271/2010-01-0580
- Storch, M., Hinrichsen, F., Wensing, M., Will, S., & Zigan, L. (2015). The effect of ethanol blending on mixture formation, combustion and soot emission studied in an optical DISI engine. *Applied Energy*, *156*, 783-792. doi: 10.1016/j.apenergy.2015.06.030
- Theiler, J. (1990). Estimating Fractal Dimension. *Journal of the Optical Society of America A*, 7(6), 1055-1073. doi: 10.1364/JOSAA.7.001055
- Uy, D., Ford, M. A., Jayne, D. T., O'Neill, A. E., Haack, L. P., Hangas, J., . . . Gangopadhyay, A. K. (2014). Characterization of gasoline soot and comparison to diesel soot: Morphology,

- chemistry, and wear. *Tribology International*, 80, 198-209. doi: 10.1016/j.triboint.2014.06.009
- Van Gulijk, C., Marijnissen, J. C. M., Makkee, M., Moulijn, J. A., & Schmidt-Ott, A. (2004). Measuring diesel soot with a scanning mobility particle sizer and an electrical low-pressure impactor: performance assessment with a model for fractal-like agglomerates. *Journal of Aerosol Science*, 35(5), 633-655. doi: 10.1016/j.jaerosci.2003.11.004
- Vander Wal, R. L., Yezerets, A., Currier, N. W., Kim, D. H., & Wang, C. M. (2007). HRTEM Study of diesel soot collected from diesel particulate filters. *Carbon*, 45(1), 70-77. doi: 10.1016/j.carbon.2006.08.005
- Velji, A., Yeom, K., Wagner, U., Spicher, U. et al. (2010). Investigations of the Formation and Oxidation of Soot Inside a Direct Injection Spark Ignition Engine Using Advanced Laser-Techniques. *SAE Technical Paper*, 2010-01-0352. doi: 10.4271/2010-01-0352
- Verhelst, S., & Wallner, T. (2009). Hydrogen-fueled internal combustion engines. *Progress in Energy and Combustion Science*, 35(6), 490-527. doi: 10.1016/j.pecs.2009.08.001
- Wang-Hansen, C., Ericsson, P., Lundberg, B., Skoglundh, M., Carlsson, P.-A., & Andersson, B. (2013). Characterization of Particulate Matter from Direct Injected Gasoline Engines. *Topics in Catalysis*, *56*(1-8), 446-451. doi: 10.1007/s11244-013-9994-4
- Wentzel, M., Gorzawski, H., Naumann, K. H., Saathoff, H., & Weinbruch, S. (2003). Transmission electron microscopical and aerosol dynamical characterization of soot aerosols. *Journal of Aerosol Science*, 34(10), 1347-1370. doi: 10.1016/s0021-8502(03)00360-4
- Winklhofer, E., Neubauer, M., Hirsch, A., & Philipp, H. (2011). Cylinder- and Cycle Resolved Particle Formation Evaluation to Support GDI Engine Development for Euro 6 Targets. *1*. doi: 10.4271/2011-24-0206
- Wozniak, M., Onofri, F. R. A., Barbosa, S., Yon, J., & Mroczka, J. (2012). Comparison of methods to derive morphological parameters of multi-fractal samples of particle aggregates from TEM images. *Journal of Aerosol Science*, 47, 12-26. doi: 10.1016/j.jaerosci.2011.12.008
- Zhang, S., & McMahon, W. (2012). Particulate Emissions for LEV II Light-Duty Gasoline Direct Injection Vehicles. *SAE International Journal of Fuels and Lubricants*, 5(2), 637-646. doi: 10.4271/2012-01-0442
- Zhu, J., Lee, KO., Yozgatligil, A., and Choi, M.Y. (2005). Effects of engine operating conditions on morphology, microstructure, and fractal geometry of light-duty diesel engine particulates. *Proceedings of the Combustion Institute*, 30(2), 2781-2789. doi: 10.1016/j.proci.2004.08.232