



Automatika

Journal for Control, Measurement, Electronics, Computing and Communications

ISSN: 0005-1144 (Print) 1848-3380 (Online) Journal homepage: https://www.tandfonline.com/loi/taut20

Dynamic system with no equilibrium and its chaos anti-synchronization

Victor Kamdoum Tamba, Viet-Thanh Pham, Duy Vo Hoang, Sajad Jafari, Fawaz E. Alsaadi & Fuad E. Alsaadi

To cite this article: Victor Kamdoum Tamba, Viet-Thanh Pham, Duy Vo Hoang, Sajad Jafari, Fawaz E. Alsaadi & Fuad E. Alsaadi (2018) Dynamic system with no equilibrium and its chaos anti-synchronization, Automatika, 59:1, 35-42, DOI: <u>10.1080/00051144.2018.1491934</u>

To link to this article: <u>https://doi.org/10.1080/00051144.2018.1491934</u>

© 2018 The Author(s). Published by Informa UK Limited, trading as Taylor & Francis Group.



Published online: 09 Jul 2018.

							_
ک	Submity	/our	article	to	this	journal	\square

Article views: 300



View related articles 🗹

👂 View Crossmark data 🗹

REGULAR PAPER

Dynamic system with no equilibrium and its chaos anti-synchronization

Victor Kamdoum Tamba^a, Viet-Thanh Pham^b, Duy Vo Hoang^b, Sajad Jafari [©]^c, Fawaz E. Alsaadi [©]^d and Fuad E. Alsaadi^e

^aDepartment of Telecommunication and Network Engineering, IUT-Fotso Victor of Bandjoun, University of Dschang, Bandjoun, Cameroon; ^bModeling Evolutionary Algorithms Simulation and Artificial Intelligence, Faculty of Electrical & Electronics Engineering, Ton Duc Thang University, Ho Chi Minh City, Vietnam; ^cDepartment of Biomedical Engineering, Amirkabir University of Technology, Tehran, Iran; ^dDepartment of Information Technology, Faculty of Computing and IT, King Abdulaziz University, Jeddah, Saudi Arabia; ^eDepartment of Electrical and Computer Engineering, Faculty of Engineering, King Abdulaziz University, Jeddah, Saudi Arabia

ABSTRACT

Recently, systems with chaos and the absence of equilibria have received a great deal of attention. In our work, a simple five-term system and its anti-synchronization are presented. It is special that the system has a hyperbolic sine nonlinearity and no equilibrium. Such a system generates chaotic behaviours, which are verified by phase portraits, positive Lyapunov exponent as well as an electronic circuit. Moreover, the system displays multistable characteristic when changing its initial conditions. By constructing an adaptive control, chaos anti-synchronization of the system with no equilibrium is obtained and illustrated via a numerical example.

ARTICLE HISTORY

OPEN ACCESS Check for updates

Received 8 February 2018 Accepted 12 June 2018

Taylor & Francis

KEYWORDS

Chaos; hyperbolic sine; equilibrium; multistability; control; anti-synchronization

1. Introduction

The discovery of Lorenz has promoted the investigation of various chaotic systems [1–6]. Numerous studies have attempted to explain chaos synchronization [7–10]. Different schemes have been developed for synchronization of chaos, for example adaptive synchronization scheme [11], active control scheme [12], backstepping control [13], hybrid function synchronization [14], etc. Moreover, applications of chaotic systems have been reported in robust watermarking algorithm [15], cryptography [16–18], S-Box generation [19–21], steganography [22], or modulation scheme for cognitive radio [23].

Numerous chaotic systems with different terms were studied. Butterfly attractor was observed in a 10-term system by Pehlivan et al. [24]. Bao et al. found chaos in a nine-term system with four line equilibria [25]. By using three quadratic nonlinearities, Vaidyanathan constructed an eight-term polynomial chaotic system [26]. A seven-term chaotic system with a single cubic nonlinearity was reported in [27]. A Lorenz system family with six terms was presented by Pehlivan and Uyaroglu [28]. However, there were few chaotic systems with five terms [29,30]. Five-term systems are attractive because of their algebraic simplicity. Especially, a fiveterm system is one of simple continuous systems which generate chaos [31]. Thus, the purpose of this work is to study a five-term system with hyperbolic sine nonlinearity and its chaos anti-synchronization. Moreover, such a five-term system is a system without equilibrium [32-36].

2. The system with five terms and its chaos

A five-term system is studied in this work. The simple system with five-term is described by

$$\begin{aligned} \dot{x} &= y, \\ \dot{y} &= -a \sinh(x) - yz, \\ \dot{z} &= v^2 - b. \end{aligned} \tag{1}$$

in which *a* and *b* are positive parameters (a, b > 0). Specially, there is a hyperbolic sine term in system (1). We set the right-hand side of system (1) to find its equilibrium points:

$$y = 0, \tag{2}$$

$$-a\sinh(x) - yz = 0,$$
 (3)

$$v^2 - b = 0. (4)$$

By comparing Equations (2) and (4), we confirm that system (1) is a non-equilibrium one due to b > 0.

When a = 1 and b = 2, system (1) displays chaotic behaviour for initial conditions (x(0), y(0), z(0)) =(0, 0.1, 0) as shown in Figure 1. Chaos in system (1) is also verified by the positive Lyapunov exponent L₁ = 0.0977. It is noting that few chaotic systems without equilibrium have been found [32–36].

Multistability leads to complex behaviours in a dynamical system [37–39]. Multistability features have been investigated in numerous systems recently [40–43]. Interestingly, we have found that system without equilibrium (1) displays various behaviours when

CONTACT Viet-Thanh Pham phamvietthanh@tdt.edu.vn Department Modeling Evolutionary Algorithms Simulation and Artificial Intelligence, Faculty of Electrical & Electronics Engineering, Ton Duc Thang University, Ho Chi Minh City, Vietnam

© 2018 The Author(s). Published by Informa UK Limited, trading as Taylor & Francis Group.

This is an Open Access article distributed under the terms of the Creative Commons Attribution License (http://creativecommons.org/licenses/by/4.0/), which permits unrestricted use, distribution, and reproduction in any medium, provided the original work is properly cited.

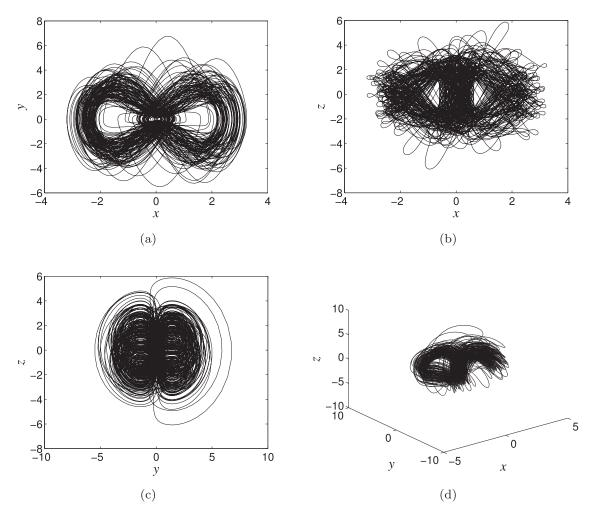


Figure 1. Chaotic behaviour in (a) x - y plane, (b) x - z plane, (c) y - z plane, and (d) x - y - z space. The set of parameters is a = 1, b = 2 while initial conditions are (x(0), y(0), z(0)) = (0, 0.1, 0).

changing the initial conditions. Figure 2 illustrates the multistability property of the five-term system. In addition, the bifurcation diagram versus initial conditions is reported in Figure 3. We set x(0) = 0 and z(0) = 0 while y(0) is changed from 0.5 to 3.5.

3. Electronic circuit of the five-term system

The dynamics of the simple five-term no-equilibrium system has been investigated in the preceding section by using numerical methods. It is revealed that system (1) exhibits complex dynamical behaviours including chaos and multistability. In this section, we design and implement an electronic circuit in PSpice capable to mimic the dynamics of system (1) in order to validate the numerical results carried out previously. The schematic diagram of the proposed electronic circuit for system (1) is depicted in Figure 4.

The circuit comprises seven resistors, three capacitors, two analogue multipliers chips (AD633JN), a pair of semiconductor diodes (1N4148) and a quadruple operational amplifier (TL084CN). The analogue multipliers and pair of semiconductor diodes connected in anti-parallel are used to implement respectively, the quadratic nonlinearity and the hyperbolic sine term. The current–voltage characteristic (I-V) of the pair of semiconductor diodes (D1 and D2) is defined by the following Shockley diode equation [44]:

$$I_d = I_{D_1} - I_{D_2} = 2I_s \sinh(V_d / \eta V_T), \qquad (5)$$

where I_s is the saturation current of the junction, η is an ideality factor (1 < η < 2) and V_T is a thermal voltage. By applying Kirchhoff's laws into the circuit of Figure 4, we obtain its mathematical model given by the following set of three coupled first-order differential equations:

$$\frac{dV_x}{dt} = \frac{V_y}{RC},$$

$$\frac{dV_y}{dt} = -\frac{2I_s \sinh(V_x / \eta V_T)}{C} - \frac{V_y V_z}{10R_1 C},$$

$$\frac{dV_z}{dt} = \frac{V_y^2}{10R_2 C} - \frac{V_{DC}}{R_3 C},$$
(6)

where V_x , V_y and V_z are the output voltages of the operational amplifiers OP_1, OP_2 and OP_3, respectively. System (6) is equivalent to system (1) with the following settings of variables and parameters: $x = V_x/\eta V_T$,

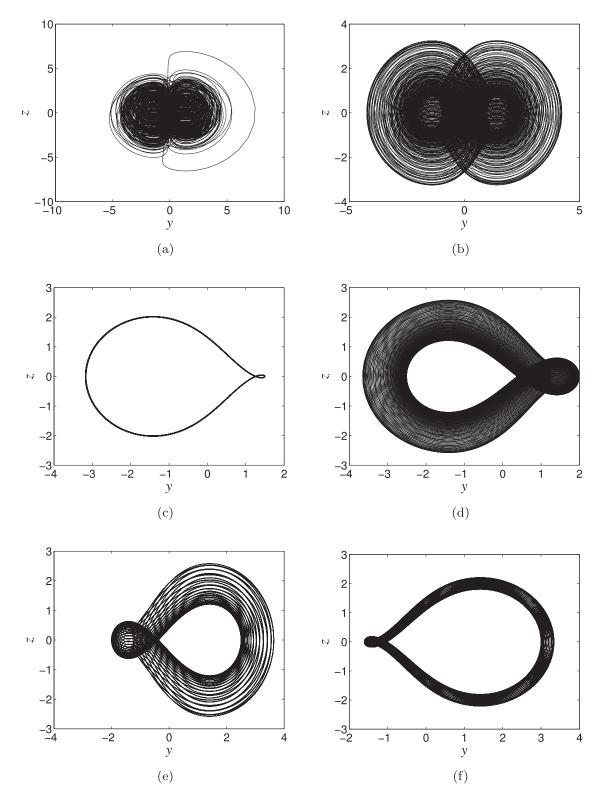


Figure 2. Various behaviours of the five-term system in y - z plane when keeping a = 1, and b = 2. We have observed the five-term system for different initial conditions: (a) (x(0), y(0), z(0)) = (0, 0.5, 0), (b) (x(0), y(0), z(0)) = (0, 1, 0), (c) (x(0), y(0), z(0)) = (0, 1.5, 0), (d) (x(0), y(0), z(0)) = (0, 2, 0), (e) (x(0), y(0), z(0)) = (0, 2.5, 0), and (f) (x(0), y(0), z(0)) = (0, 3, 0).

 $y = V_y/\eta V_T$, $z = V_z/\eta V_T$, $t = \tau RC$, $a = 2RI_s/\eta V_T$ and $b = R/R_3$. For a = 1 and b = 2, the circuit components have the following values: $V_{DC} = 1$ V, C =10 nF, R = 10 k Ω , $R_1 = R_2 = 1$ k Ω , $R_3 = 5$ k Ω , $I_s =$ 2.682 nA, $V_T = 26$ mV and $\eta = 1.9$. The power supply is ± 15 V. The PSpice chaotic phase portraits of the circuit in (V_x, V_y) , $((V_x, V_z)$ and (V_y, V_z) planes are shown in Figure 5.

One can see from Figure 5 that the PSpice results agree with those obtained numerically. These results

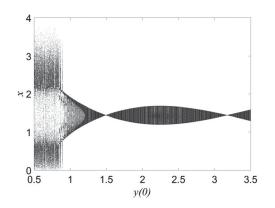


Figure 3. The bifurcation diagram versus initial conditions. We set x(0) = 0 and z(0) = 0 while y(0) is changed from 0.5 to 3.5.

confirm that the proposed electronic circuit is capable to mimic the dynamical behaviours of system (1).

4. Anti-synchronization of the five-term system

Investigation of chaos synchronization is vital in the theoretical issues and engineering applications [45–48]. Authors proposed numerous kinds of synchronization

such as complete synchronization, phase synchronization, anti-phase synchronization, lag synchronization, anticipating synchronization, projective synchronization and anti-synchronization [49-56]. It is noted that anti-synchronization is an attractive scheme, where two dynamical systems are synchronized in amplitude, but with opposite sign [57-59]. Anti-synchronization was applied in different areas, for example temporal pattern recognition [60], memristive neural network [61], multi-degree-of-freedom dynamical system [62], security communication [63] and coupled systems [64,65]. Motivated by the fact that chaos anti-synchronization phenomena are of fundamental importance in the study of dynamical systems, in this section, the antisynchronization of two non-equilibrium systems (master and slave ones) is reported. The master system with five terms is described by

$$\dot{x}_1 = y_1,$$

 $\dot{y}_1 = -a \sinh(x_1) - y_1 z_1,$ (7)
 $\dot{z}_1 = y_1^2 - b.$

In system (7), *a* and *b* are unknown parameters. By using the adaptive control $\mathbf{u} = [u_x, u_y, u_z]^T$, the slave

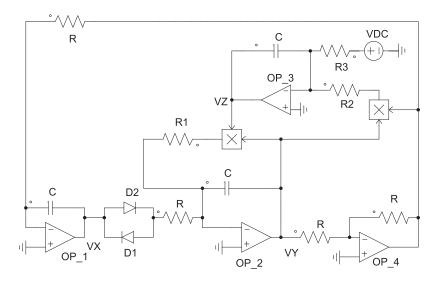


Figure 4. Electronic circuit diagram of the chaotic five-term system (1).

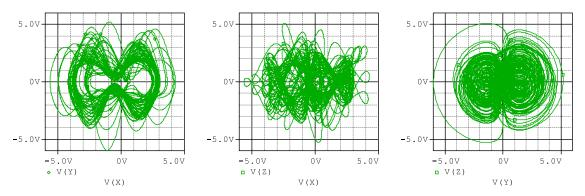


Figure 5. Phase portraits of chaotic attractors in different planes: (V_x, V_y) , (V_x, V_z) and (V_y, V_z) using the designed circuit. The values of electronic components are those setting in the text.

system with five terms is

$$\dot{x}_2 = y_2 + u_x,$$

$$\dot{y}_2 = -a\sinh(x_2) - y_2z_2 + u_y,$$

$$\dot{z}_2 = y_2^2 - b + u_z.$$
(8)

We calculate the state errors of system (7) and system (8):

$$e_x = x_2 + x_1,$$

 $e_y = y_2 + y_1,$ (9)
 $e_z = z_2 + z_1.$

It is noted that \hat{a} and \hat{b} are the estimations of the unknown parameters (*a*, *b*), thus we define the parameter estimation error:

$$e_a = a - a,$$

$$e_b = b - \hat{b}.$$
(10)

For getting the anti-synchronization ($x_2 = -x_1$, $y_2 = -y_1$, $z_2 = -z_1$), we introduce the following adaptive control:

$$u_x = -e_y - k_x e_x,$$

$$u_y = \hat{a} (\sinh (x_1) + \sinh (x_2)) + y_1 z_1 + y_2 z_2 - k_y e_y,$$

$$u_z = -y_1^2 - y_2^2 + 2\hat{b} - k_z e_z,$$

(11)

with positive gain constants ($k_x > 0$, $k_y > 0$, $k_z > 0$). Moreover, we construct the parameter update law:

$$\dot{\hat{a}} = -e_y \left(\sinh\left(x_1\right) + \sinh\left(x_2\right)\right),$$

$$\dot{\hat{b}} = -2e_z.$$
 (12)

We can confirm the anti-synchronization when applying adaptive control law (11) and parameter update law (12) as follows.

The selected Lyapunov function is

$$V(e_x, e_y, e_z, e_a, e_b) = \frac{1}{2} \left(e_x^2 + e_y^2 + e_z^2 + e_a^2 + e_b^2 \right).$$
(13)

Thus, the differentiation of (13) is

$$\dot{V} = e_x \dot{e}_x + e_y \dot{e}_y + e_z \dot{e}_z + e_a \dot{e}_a + e_b \dot{e}_b.$$
 (14)

From (9), we get

$$\dot{e}_x = -k_x e_x,$$

$$\dot{e}_y = -e_a \left(\sinh \left(x_1\right) + \sinh \left(x_2\right)\right) - k_y e_y, \quad (15)$$

$$\dot{e}_z = -2e_b - k_z e_z.$$

A simple calculation of (10) gives

$$\dot{e}_a = -\dot{\hat{a}},$$

$$\dot{e}_b = -\dot{\hat{b}}.$$
(16)

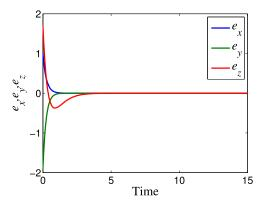


Figure 6. Time history of anti-synchronization errors between master five-term system (7) and slave five-term system (8).

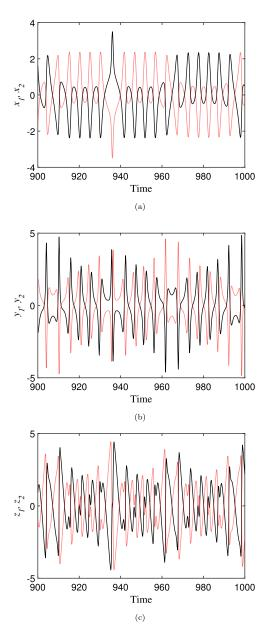


Figure 7. The time series of state variables of the master system (black solid curves) and the slave system (red dotted curves): (a) $x_1(t)$ and $x_2(t)$, (b) $y_1(t)$ and $y_2(t)$, (c) $z_1(t)$ and $z_2(t)$ (colour online).

By combining (15), (16) and (14), it is simple to calculate the differentiation of the Lyapunov function:

$$\dot{V} = -k_x e_x^2 - k_y e_y^2 - k_z e_z^2.$$
(17)

As a result, the anti-synchronization is obtained due to $e_x \rightarrow 0$, $e_y \rightarrow 0$, and $e_z \rightarrow 0$ exponentially as $t \rightarrow \infty$ [66].

For the numerical example, we fixed the parameter values

$$a = 1, \quad b = 2.$$
 (18)

We assume that the initial states of master system (7), slave system (8) and the parameter estimate are given by

$$x_1(0) = 0, \quad y_1(0) = 0.1, \quad z_1(0) = 0,$$
 (19)

$$x_2(0) = 1, \quad y_2(0) = -2, \quad z_2(0) = 1.7,$$
 (20)

$$\hat{a}(0) = 1.5, \quad \hat{b}(0) = 1.5.$$
 (21)

For selected gain constants $k_x = 4$, $k_y = 4$, and $k_z = 4$, the time-history of the anti-synchronization errors e_x , e_y , e_z is reported in Figure 6. In addition, the time series of state variables of the master and slave systems are displayed in Figure 7. We observe the time evolution in opposition of states variables of the master and slave systems which is the signature of anti-synchronization process.

5. Conclusions

This work has introduced an attractive chaotic system with five-terms, which include a hyperbolic sine term. The simple system has no equilibrium and displays different behaviours depending on initial conditions. Chaotic behaviour of the system is validated by a circuit, in which the hyperbolic sine term was realized with two diodes. Anti-synchronization of the system has been obtained by designing an adaptive control and illustrated by a numerical example. In our future works, applications of such a system with five terms will be investigated.

Acknowledgements

The authors thank the Editor and the Reviewers for their valuable comments. The authors acknowledge Dr. Sifeu Takougang Kingni, Department of Mechanical and Electrical Engineering, Institute of Mines and Petroleum Industries, University of Maroua, for suggesting many helpful references.

Disclosure statement

No potential conflict of interest was reported by the authors.

ORCID

Sajad Jafari D http://orcid.org/0000-0002-6845-7539 Fawaz E. Alsaadi D http://orcid.org/0000-0003-0041-3158

References

- Lorenz EN. Deterministic nonperiodic flow. J Atmos Sci. 1963;20:130–141.
- [2] Rössler OE. An equation for continuous chaos. Phys Lett A. 1976;57:397–398.
- [3] Sprott JC. Elegant chaos algebraically simple chaotic flows. Singapore: World Scientific; 2010.
- [4] Ma J, Chen Z, Wang Z, et al. A four-wing hyperchaotic attractor generated from a 4-D memristive system with a line equilibrium. Nonlinear Dyn. 2015;81: 1275–1288.
- [5] Zhou L, Wang C, Zhou L. Generating hyperchaotic multi-wing attractor in a 4D memristive circuit. Nonlinear Dyn. 2016;85:2653–2663.
- [6] Li C, Sprott JC. Variable-boostable chaotic flows. Optik. 2016;127:10389–10398.
- [7] Pecora LM, Carroll TL. Synchronization in chaotic systems. Phys Rev Lett. 1990;64:821–824.
- [8] Boccaletti S, Kurths J, Osipov G, et al. The synchronization of chaotic systems. Phys Rep. 2002;366:1–101.
- [9] Martinez-Guerra R, Corona-Fortunio DMG, Mata-Machuca JL. Synchronization of chaotic Liouvillian systems: an application to Chua's oscillator. Appl Math Comput. 2013;219:10934–10944.
- [10] Pai MC. Global synchronization of uncertain chaotic systems via discrete-time sliding mode control. Appl Math Comput. 2014;227:663–671.
- [11] Song X, Song S, Li B. Adaptive synchronization of two time-delayed fractional-order chaotic systems with different structure and different order. Optik. 2016;127:11860–11870.
- [12] Cicek S, Ferikoglu A, Pehlivan I. A new 3D chaotic system: dynamical analysis, electronic circuit design, active control synchronization and chaotic masking communication application. Optik. 2016;127:4024– 4030.
- [13] Vaidyanathan S, Rasappan S. Global chaos synchronization of n-scroll Chua circuit and Lur'e system using backstepping control design with recursive feedback. Arabian J Sci Eng. 2014;39:3351–3364.
- [14] Sun J, Guo J, Yang C, et al. Adaptive generalized hybrid function projective disclocated synchronization of new four-dimensional uncertain chaotic systems. Appl Math Comput. 2015;252:304–314.
- [15] Dawei Z, Guanrong C, Wenbo L. A chaos-based robust wavelet-domain watermarking algorithm. Chaos Solitons Fractals. 2004;22:47–54.
- [16] Baptista MS. Cryptography with chaos. Phys Lett A. 1998;240:50–54.
- [17] Alvarez G, Li S. Some basic cryptographic requirements for chaos-based cryptosystems. Int J Bifur Chaos. 2006;16:2129–2151.
- [18] Liu Q, Li P, Zhang M, et al. A novel image encryption algorithm based on chaos maps with Marlov properties. Commun Nonlinear Sci Numer Simul. 2015;20:506–515.
- [19] Ozkaynak F, Yavuz S. Designing chaotic S-boxes based on time-delay chaotic system. Nonlinear Dyn. 2013;74:551–557.
- [20] Cavusoglu U, Kacar S, Pehlivan I, et al. Secure image encryption algorithm design using a novel chaos based S-Box. Chaos Solitons Fractals. 2017;95:92–101.
- [21] Cavusoglu U, Zengin A, Pehlivan I, et al. A novel approach for strong S-Box generation algorithm design based on chaotic scaled Zhongtang system. Nonlinear Dyn. 2017;87:1081–1094.

- [22] Ghebleh M, Kanso A. A robust chaotic algorithm for digital image steganography. Commun Nonlinear Sci Numer Simul. 2014;19:1898–1907.
- [23] Quyen NX. On the study of a quadrature DCSK modulation scheme for cognitive radio. Int J Bifur Chaos. 2017;27:1750135.
- [24] Pehlivan I, Moroz IM, Vaidyanathan S. Analysis, synchronization and circuit design of a novel butterfly attractor. Math Comput Modelling. 2014;333: 5077–5096.
- [25] Bao H, Wang N, Bao B, et al. Initial conditiondependent dynamics and transient period in memristorbased hypogenetic jerk system with four line equilibria. Commun Nonlinear Sci Numer Simul. 2018;57: 264–275.
- [26] Vaidyanathan S. Analysis and adaptive synchronization of eight-term 3-D polynomial chaotic systems with three quadratic nonlinearities. Eur Phys J Spec Top. 2014;223:1519–1529.
- [27] Sundarapandian V, Pehlivan I. Analysis, control, synchronization, and circuit design of a novel chaotic system. Math Comput Modelling. 2012;55:1904– 1915.
- [28] Pehlivan I, Uyaroglu Y. A new chaotic attractor from general Lorenz system family and its electronic experimental implementation. Turkish J Electr Eng Comput Sci. 2010;18:171–184.
- [29] Munmuangsaen B, Srisuchinwong B. A new fiveterm simple chaotic attractor. Phys Lett A. 2009;373: 4038–4043.
- [30] Chang PH, Kim D. Introduction and synchronization of a five-term chaotic system with an absolute-value term. Nonlinear Dyn. 2013;73:311–323.
- [31] Fu Z, Heidel J. Non-chaotic behavior in threedimensional quadratic systems. Nonlinearity. 1997;10: 1289–1303.
- [32] Wei Z. Dynamical behaviors of a chaotic system with no equilibria. Phys Lett A. 2011;376:102–108.
- [33] Wang Z, Cang S, Ochala E, et al. A hyperchaotic system without equilibrium. Nonlinear Dyn. 2012;69:531–537.
- [34] Jafari S, Sprott JC, Golpayegani SMRH. Elementary quadratic chaotic flows with no equilibria. Phys Lett A. 2013;377:699–702.
- [35] Pham VT, Rahma F, Frasca M, et al. Dynamics and synchronization of a novel hyperchaotic system without equilibrium. Int J Bifur Chaos. 2014;24:1450087.
- [36] Wei Z, Wang R, Liu A. A new finding of the existence of hidden hyperchaotic attractor with no equilibria. Math Comput Simul. 2014;100:13–23.
- [37] Sharma PR, Shrimali MD, Prasad A, et al. Control of multistability in hidden attractors. Eur Phys J Spec Top. 2015;224:1485–1491.
- [38] Bao B, Jiang T, Xu Q, et al. Coexisting infinitely many attractors in active band-pass filter-based memristive circuit. Nonlinear Dyn. 2016;86:1711–1723.
- [39] Zhusubaliyev ZT, Mosekilde E. Multistability and hidden attractors in a multilevel DC/DC converter. Math Comput Simul. 2015;109:32–45.
- [40] Bao BC, Xu Q, Bao H, et al. Extreme multistability in a memristive circuit. Electron Lett. 2016;52:1008–1010.
- [41] Zhusubaliyev ZT, Mosekilde E, Churilov AN, et al. Multistability and hidden attractors in an impulsive Goodwin oscillator with time delay. Eur Phys J Spec Top. 2015;224:1519–1539.
- [42] Chen M, Xu Q, Lin Y, et al. Multistability induced by two symmetric stable node-foci in modified canonical Chua's circuit. Nonlinear Dyn. 2017;87:789–802.

- [43] Bao BC, Bao H, Wang N, et al. Hidden extreme multistability in memristive hyperchaotic system. Chaos Solitons Fractals. 2017;94:102–111.
- [44] Hanias MP, Giannaris G, Spyridakis A, et al. Time series analysis in chaotic diode resonator circuit. Chaos Solitons Fractals. 2006;27:569–573.
- [45] Fortuna L, Frasca M. Experimental synchronization of single-transistor-based chaotic circuits. Chaos. 2007;17: 043118-1–043118-5.
- [46] Volos CK, Kyprianidis IM, Stouboulos IN. Image encryption process based on chaotic synchronization phenomena. Signal Process. 2013;93:1328– 1340.
- [47] Abdullah A. Synchronization and secure communication of uncertain chaotic systems based on full-order and reduced-order output-affine observers. Appl Math Comput. 2013;219:10000–10011.
- [48] Azarang A, Kamaei S, Miri M, et al. A new fractionalorder chaotic system and its synchronization via Lyapunov and improved Laplacian-based method. Optik. 2016;127:11717–11731.
- [49] Ma J, Li F, Huang L, et al. Complete synchronization, phase synchronization and parameters estimation in a realistic chaotic system. Commun Nonlinear Sci Numer Simul. 2011;16:3770–3785.
- [50] Leonov GA. Phase synchronization: theory and applications. Autom Remote Control. 2006;67:1573– 1609.
- [51] Jiang H, Liu Y, Zhang L, et al. Anti-phase synchronization and symmetry-breaking bifurcation of impulsively coupled oscillators. Commun Nonlinear Sci Numer Simul. 2016;39:199–208.
- [52] Srinivasan K, Chandrasekar VK, Pradeep RG, et al. Different types of synchronization in coupled network based chaotic circuits. Commun Nonlinear Sci Numer Simul. 2016;39:156–168.
- [53] Shahverdiev EM, Sivaprakasam S, Shore KA. Lag synchronization in time-delayed systems. Phys Lett A. 2002;292:320–324.
- [54] Sivaprakasam S, Shahverdiev EM, Spencer PS, et al. Experimental demonstration of anticipating synchronization in chaotic semiconductor lasers with optical feedback. Phys Rev Lett. 2001;87:154101.
- [55] Liu ST, Zhang FF. Complex function projective synchronization of complex chaotic system and its applications in secure communication. Nonlinear Dyn. 2014;76:1087–1097.
- [56] Kim CM, Rim S, Kye WH, et al. Anti-synchronization of chaotic oscillators. Phys Lett A. 2003;320:39–46.
- [57] El-Dessoky MM. Synchronization and anti-synchronization of a hyperchaotic Chen system. Chaos Solitons Fractals. 2009;39:1790–1797.
- [58] Chen Y, Li M, Cheng Z. Global anti-synchronization of master-slave chaotic modified Chua's circuits coupled by linear feedback control. Math Comput Model. 2010;52:567–573.
- [59] Rehan M. Synchronization and anti-synchronization of chaotic oscillators under input saturation. Appl Math Model. 2013;37:6829–6837.
- [60] Feo OD. Tuning chaos synchronization and antisynchronization for applications in temporal pattern recognition. Int J Bifur Chaos. 2005;15:3905–3921.
- [61] Wu A, Zeng Z. Anti-synchronization control of a class of memristive recurrent neural networks. Commun Nonlinear Sci Numer Simul. 2013;18:373–385.
- [62] Qin W, Jiao X, Sun T. Synchronization and antisynchronization of chaos for a multi-degree-of-freedom

dynamical system by control of velocity. J Vib Control. 2014;20:146–152.

- [63] Wang W, Wang J. Synchronization and anti-synchronization of chaotic systems based on linear separation and applications in security communication. Mod Phys Lett B. 2007;21:1545–1553.
- [64] Chen X, Wang C, Qiu J. Synchronization and antisynchronization of *n* different coupled chaotic systems

with ring connection. Int J Mod Phys C. 2014;25: 1440011.

- [65] Jiang C, Liu S. Synchronization and antisynchronization of N-coupled complex permanent magnet synchronous motor systems with ring connection. Complexity. 2017;25:6743184.
- [66] Khalil HK. Nonlinear systems. 3rd ed. Upper Saddle River (NJ): Prentice Hall; 2002.