Towards a finite-time singularity of the Navier-Stokes equations. Part 1. Derivation and analysis of dynamical system

By H. K. Moffatt¹ and Yoshifumi Kimura²

 Department of Applied Mathematics and Theoretical Physics, Wilberforce Road, Cambridge CB3 0WA, UK
 Graduate School of Mathematics, Nagoya University, Furo-cho, Chikusa-ku, Nagoya 464-8602 Japan

(Received 9 April 2018)

The evolution towards a finite-time singularity of the Navier-Stokes equations for flow of an incompressible fluid of kinematic viscosity ν is studied, starting from a finite-energy configuration of two vortex rings of circulation $\pm \Gamma$ and radius R, symmetrically placed on two planes at angles $\pm \alpha$ to a plane of symmetry x=0. The minimum separation of the vortices 2s and the scale of the core cross-section δ are supposed to satisfy the initial inequalities $\delta \ll s \ll R$, and the vortex Reynolds number $R_{\Gamma} = \Gamma/\nu$ is supposed very large. It is argued that in the subsequent evolution, the behaviour near the points of closest approach of the vortices (the 'tipping points') is determined solely by the curvature $\kappa(\tau)$ at the tipping points and by $s(\tau)$ and $\delta(\tau)$, where $\tau = (\Gamma/R^2)t$ is a dimensionless time variable. The Biot-Savart law is used to obtain analytical expressions for the rate-of-change of these three variables, and a nonlinear dynamical system relating them is thereby obtained. The solution shows a finite-time singularity, but the Biot-Savart law breaks down just before this singularity is realised, when κs and δ/s become of order unity. The dynamical system admits 'partial Leray scaling' of just s and κ , and ultimately full Leray scaling of s, κ and δ , conditions for which are obtained. The tipping point trajectories are determined; these meet at the singularity point at a finite angle.

An alternative model is briefly considered, in which the initial vortices are ovoidal in shape, approximately hyperbolic near the tipping points, for which there is no restriction on the initial value of the parameter κ ; however it is still the circles of curvature at the tipping points that determine the local evolution, so the same dynamical system is obtained, with breakdown again of the Biot-Savart approach just before the incipient singularity is realised.

The Euler flow situation ($\nu = 0$) is considered, and it is conjectured on the basis of the above dynamical system that a finite-time singularity can indeed occur in this case.

1. Introduction

In this paper, we address the Clay Mathematics Prize question articulated by Fefferman (2006), one variation of which may be paraphrased as follows: given at some initial instant a smooth velocity field $\mathbf{u}_0(\mathbf{x})$ of finite kinetic energy in an incompressible fluid filling all space, can a singularity of the field appear within a finite time under evolution governed by the Navier-Stokes equations? We shall show by explicit example that, with high probability, a point singularity for the Euler equations can indeed appear within a finite time; and we shall show explicitly how, at the last moment, vortex reconnection precludes the formation of a Navier-Stokes singularity.

The singularity question was originally posed by Leray (1934), and has since then provoked intense investigation, both theoretical and numerical, but no definitive answer has hitherto emerged.

The complex situation with regard to the Navier-Stokes equations has been reviewed by Doering (2009) and in the recent book, both entertaining and instructive, of Lemarié-Rieusset (2016). Much parallel work has been devoted to the Euler equations for ideal flow of an incompressible fluid of zero viscosity; but even here the 'regularity' question remains open. It is widely believed that, even if the Euler equations can admit the appearance of a finite-time singularity, the diffusive effect of viscosity, no matter how weak, must always smooth out an incipient singularity before it forms. We shall show that the nonlinear process leading to a singularity can be stronger than the viscous smoothing effect throughout nearly all of the evolution that we consider, until the very last moment at which viscous reconnection of vortex lines must be taken into account.

The theorem of Beale *et al.* (1984) states in effect that if a finite-time singularity occurs at time $t = t_c$, then the vorticity $\omega = \nabla \times \mathbf{u}$ must be unbounded as $t \uparrow t_c$; more precisely, that

$$\int_0^{t_c} \sup |\omega(\mathbf{x}, t)|_{\mathbf{x} \in \mathbb{R}^3} = \infty.$$
 (1.1)

This theorem, proved in the Euler context, but equally applicable (as the authors state) to the Navier-Stokes equations, encourages us to specify the initial conditions in terms of the vorticity field and to focus on the development of this vorticity field $\omega(\mathbf{x}, t)$ for t > 0.

Many similar and tighter results, have since been obtained by powerful methods of functional analysis. For example, Seregin & Šverák (2002) have proved that if a finite-time singularity of the Navier-Stokes equations occurs at time $t = t_c$, then the pressure field $p(\mathbf{x}, t)$ is unbounded below, a result that makes good physical sense, given that the pressure is minimal in the core of a stretched vortex, and if $|\omega(\mathbf{x}, t)| \to \infty$ at some point in the core due to extreme stretching, then p may be expected to tend to $-\infty$ at the same point. Escauriaza *et al.* (2003) have similarly proved that the L_3 -norm of \mathbf{u} must blow up as $t \uparrow t_c$:

$$\lim \sup_{t \uparrow t_c} \int_{\mathbb{R}^3} |\mathbf{u}(\mathbf{x}, t)|^3 \, dV = \infty. \tag{1.2}$$

Caffarelli *et al.* (1982) had earlier proved that, if a singularity occurs, then the space-time Hausdorff dimension of the singularity cannot be greater than 1/2, implying in effect that it can be at most a point singularity. For this reason, if a singularity is to form, then the length-scale of the vorticity field must collapse to zero from all directions towards the point in question. This is difficult to reconcile with the fact that the rate-of-strain tensor which is responsible for vorticity intensification must always, in an incompressible fluid, have at least one positive eigenvalue suggesting *increase* rather than decrease of scale in the direction of the corresponding eigenvector. This might lead one to believe that a point singularity cannot form; but we shall show that this belief is misplaced, at least for the Euler equations, although for rather subtle reasons.

A clue is provided by the theorem of Constantin *et al.* (1996), who proved, again in the context of the Euler equations, that any singularity must involve a singularity of the direction as well as the magnitude of the vorticity, so that the direction of the vorticity vector is indeterminate at the singularity. This suggests that one should look to the interaction of non-parallel vortex tubes in seeking a route to a possible singularity – rather like looking for the proverbial needle in a haystack!

Such a search was initiated by the numerical investigations of Schwarz (1985) and Siggia (1985) on the behaviour of interacting vortex filaments in Euler flow, an approach that has particular relevance for the evolution and reconnection of quantised vortices in superfluid ⁴He (see for example Bewley *et al.* 2008, who observed the motion of particles trapped on the quantised vortices). Siggia & Pumir (1985) set out a procedure for computing the Biot-Savart evolution of a vortex filament, taking into account the decrease of the cross-section of the filament associated with vortex stretching; they provided evidence that the cross-sectional area may decrease to zero in a finite time, or at least for so long as the filament remains genuinely 'tube-like' without strong

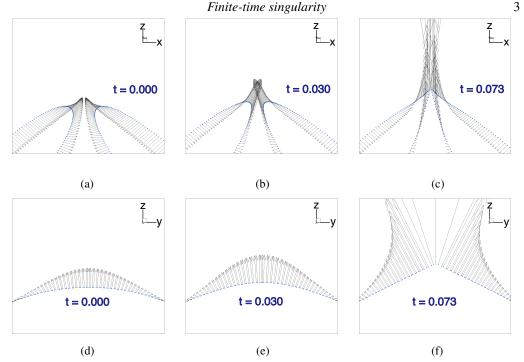


FIGURE 1. Biot-Savart approach to a singularity (using 'cut-off' regularisation) starting with two circular vortices (as in figure 4), radius R and circulations $\pm \Gamma$, symmetrically placed on planes inclined at angles $\pm \pi/4$ to the vertical, with initial separation parameter s(0) = 0.03 (as defined in §3); time is non-dimensionalised relative to R^2/Γ ; the arrows represent the velocity distribution on the vortices; (a) t = 0: the initial state showing only the portion of the circles near the points of closest approach; (b) t = 0.03: the tip separation has decreased and the local velocity has increased; (c) t = 0.073: very near to the singularity time, when the vortices approach 'collision' at the origin; (d-f) xz-projections of the same evolution, showing the increase of curvature at the tip, and approach to locally hyperbolic form. A movie showing this process may be found in the supplementary material.

deformation in the plane of cross-section. Similarly, Pumir & Siggia (1987) showed that a vortex filament can pair with itself with length-scale decreasing like $(t_c - t)^{1/2}$ and velocity increasing like $(t_c - t)^{-1/2}$ ('Leray scaling' that implies singularity at time $t = t_c$), and concluded that a finite-time Navier-Stokes singularity "cannot be easily dismissed". In the present paper we adopt an approach similar to that of these pioneering papers.

The work of Pumir & Siggia led to the important paper of de Waele & Aarts (1994) on the evolution of two vortex filaments treated as line-singularities, in a variety of initial configurations. These authors again focussed on Euler flow, using a regularised form of the Biot-Savart law to determine the velocity field induced by the vortex filaments; they found that a 'pyramid' or 'tent-like' structure tended to emerge in every case. We have shown in the same way (Kimura & Moffatt 2018a,b) how a singularity may be approached by counter-rotating vortices centred on the two branches of a 'tilted hyperbola'. A similar Biot-Savart computation for two initially circular vortices on planes inclined at angles $\pm \pi/4$ shows the approach to a singularity displayed in figure 1(a–c); the xz-projections (figure 1(d–f)) show a strong increase of curvature at the tip and approach to a locally hyperbolic form. Discretisation of the vortices and the 'cut-off' regularisation adopted clearly limits the validity of this type of computation as the singularity is approached. The challenge that we now confront is to analyse the details of this phenomenon under Navier-Stokes evolution, taking account of the finite vortex-core structure and the associated effects of viscous diffusion.

There have been many direct numerical simulations (DNS) of the processes of vortex interaction and reconnection in viscous fluids, some showing trends towards a singularity (e.g. Kerr & Hussain 1989; Kerr 2005b), and some showing near approach but ultimate evasion of a singularity (e.g. Deng et al. 2005; Hou & Li 2006, 2008) — we might describe this as the adventus interruptus of singularity formation! But whatever the outcome of such investigations, it must be admitted that, even if a genuine singularity does exist for suitable initial conditions, any brute-force computational approach must fail in the final stage of approach to it, simply because the length-scale of the phenomenon must always decrease to less than the computational resolution available. The best that can be hoped is detection of self-similarity during the initial stages of the collapse process, which could be then coupled with analysis incorporating appropriate scaling assumptions in the manner well described by Eggers & Fontelos (2015). This desirable outcome has not yet been achieved, the indications being rather that there are significant departures from self-similarity as a putative singularity is approached (Kerr 2005a; Bustamante & Kerr 2008).

The computational difficulties are evident in the recent work of Hormoz & Brenner (2012) and Brenner *et al.* (2016), who find that the Biot-Savart description of approaching vortices has a tendency to break down some time before a singularity is reached because of the flattening of the vortex cross-sections that is observed to occur. They propose a model in which counter-rotating vortex pairs are flattened to sheets that become unstable through some kind of Kelvin-Helmholtz or roll-up mechanism, forming a new sequence of vortex pairs on a smaller scale on which the whole process can then iterate. DNS has already achieved evidence of the earliest stages of such an iterative process (McKeown *et al.* 2018).

We contend however that the vortex core flattening encountered by Kerr (2005a), Brenner et al. (2016) and others does not in fact occur under Navier-Stokes evolution if the separation of the vortices is small compared with their radius of curvature at closest approach and if the vortex Reynolds number $R_{\Gamma} = \Gamma/\nu$ is large enough; this assertion is based on the asymptotic analysis of Moffatt et al. (1994), by which it was proved that a vortex subjected to non-axisymmetric strain is not disrupted but retains its compact cross-sectional structure when $R_{\Gamma} \gg 1$ (for details, see §2.3 below). We shall find that the above dual requirement requires an exceptionally large R_{Γ} , far beyond current DNS possibilities.

On the experimental side, the pioneering work of Kleckner & Irvine (2013) on the visualisation of knotted and linked vortices and the reconnection processes that they undergo has had an electrifying effect on research in this area, although, as in computational approaches, the vortex Reynolds number (of order $10^4 - 10^5$ in these experiments) is limited for reasons of practicality. In recent work, Scheeler *et al.* (2017) have shown experimentally that the helicity of a vortex tube, consisting of the sum of its twist and writhe ingredients, is conserved to good approximation on time-scales $O(R^2/\Gamma)$, where *R* is the *mean* radius of curvature of the vortex, but that on longer time-scales, the twist of vortex lines within the core decays to zero, while the writhe helicity remains approximately constant. We shall provide an explanation of this observation, which has obvious relevance for vortex interactions, in §2.2 below.

As regards the remaining structure of the paper, and the conclusions that may be drawn from the detailed analysis, we refer the reader immediately to the concluding §15.

2. Some relevant background

2.1. Vortex subjected to time-dependent strain

We first recall the simple idealised problem (Moffatt 2000) of a Burgers-type vortex

$$\omega = (0, 0, \omega(r, t)) \tag{2.1}$$

in cylindrical polar coordinates (r, θ, z) , subjected to an axisymmetric but time-dependent strain field

$$\mathbf{U} = \left(-\frac{1}{2}\lambda(t)\,r, 0, \lambda(t)\,z\right),\tag{2.2}$$

with $\lambda(t) > 0$ for $t \ge 0$, to ensure positive vortex stretching. The vorticity equation in this situation is linear

$$\frac{\partial \omega}{\partial t} = \frac{\lambda(t)}{2r} \frac{\partial}{\partial r} (r^2 \omega) + \frac{\nu}{r} \frac{\partial}{\partial r} \left(r \frac{\partial \omega}{\partial r} \right), \tag{2.3}$$

and with the initial condition

$$\omega(r, 0) = \omega_0 \exp\left(-r^2/\delta_0^2\right),\tag{2.4}$$

a similarity solution of the form

$$\omega(r, t) = \frac{\Gamma(\mu - 1)}{4\pi\nu(t_c - t)} \exp\left(\frac{-(\mu - 1)r^2}{4\nu(t_c - t)}\right)$$
(2.5)

exists provided

$$\lambda(t) = \frac{\mu}{t_c - t}, \quad 0 < t < t_c,$$
 (2.6)

where μ is a constant satisfying

$$\mu = 1 + \lambda_s t_c, \quad \lambda_s = 4\nu/\delta_0^2. \tag{2.7}$$

Here, λ_s is the strain rate that would be required to maintain a steady Burgers vortex against viscous erosion. Provided $\lambda(0) (= \mu/t_c) > \lambda_s$, the solution (2.5) blows up at the finite time $t = t_c = (\lambda(0) - \lambda_s)^{-1}$, because the effect of the increasing strain-rate dominates over viscous diffusion for all $t \in (0, t_c)$.

For this very special exact solution of the Navier-Stokes equation, the cross-sectional scale of the vortex is $\delta(t) = [4\nu(t_c - t)/(\mu - 1)]^{1/2}$ scaling like $(t_c - t)^{1/2}$, and the vorticity $\omega \sim \delta^{-2}$ scales like $(t_c - t)^{-1}$. This particular scaling, first identified by Leray (1934), is appropriately described as 'Leray scaling'.

If the straining flow U is induced by other vortices, then we can imagine a situation in which these other vortices approach the strained vortex in such a way that λ increases without limit within a finite time. The problem is first to define an appropriate vortex configuration such that the length-scale of the interaction region of the vortices decreases in all directions towards a point singularity, despite the conflicting tendency associated with the direction of positive strain. We shall show how this difficulty is overcome in the model developed in the following sections.

We shall need a slight generalisation of the result (2.5) – (2.7) above. For general $\lambda(t) > 0$, guided by (2.5), we may look for a similarity solution of (2.16) of the form

$$\omega(r, t) = \frac{1}{4\pi\delta^2(t)} \exp\left(-\eta^2\right) \quad \text{where } \eta = \frac{r}{2\delta(t)}. \tag{2.8}$$

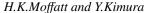
Substituting in (2.16), we find that this equation is satisfied provided

$$\frac{d}{dt}\delta^2 = \nu - \lambda(t)\,\delta^2\,. \tag{2.9}$$

If $\lambda(t) = \mu/(t_c - t)$ where $\mu > 0$, then, with $\tau = t/t_c$, the solution of this equation satisfying the initial condition $\delta(0) = \delta_0$ is

$$\frac{\delta^{2}(\tau)}{v t_{c}} = \frac{1 - \tau}{\mu - 1} + \left(\frac{\delta_{0}^{2}}{v t_{c}} - \frac{1}{\mu - 1}\right) (1 - \tau)^{\mu}, \quad \text{if} \quad \mu \neq 1,$$
 (2.10)

$$\frac{\delta^2(\tau)}{v t_c} = \frac{\delta_0^2}{v t_c} (1 - \tau) - (1 - \tau) \log(1 - \tau), \quad \text{if } \mu = 1.$$
 (2.11)



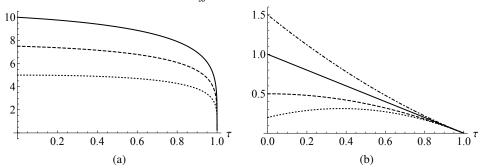


FIGURE 2. The solution $\delta^2/\nu t_c$ of (2.10) as a function of $\tau = t/t_c$: (a) $\mu = 0.2$; $\delta_0^2/\nu t_c = 5$ (dotted), 7.5 (dashed) and 10 (solid); (b) $\mu = 2$; $\delta_0^2/\nu t_c = 0.2$ (dotted), 0.5 (dashed), and 1.5 (dash-dotted); the case of Leray scaling, $\delta_0^2/\nu t_c = 1$ is shown by the straight solid line.

The solution (2.10) has a different character according as $\mu < \text{or} > 1$. If $0 < \mu < 1$, then the second term proportional to $(1 - \tau)^{\mu}$ dominates as $\tau \to 1$, and the solution has infinite negative gradient in this limit. If $\mu > 1$, then the first term, proportional to $1 - \tau$, dominates in the limit, and the solution has limiting gradient $-(\mu - 1)^{-1}$ for any value of δ_0^2/vt_c . If $\mu > 1$ and $\delta_0^2/vt_c = 1/(\mu - 1)$, then we have the special solution considered above with the Leray scaling

$$\delta^2(\tau) = \delta_0^2(1 - \tau). \tag{2.12}$$

The situation is illustrated in Figure 2. In (a), $\mu < 1$, and the solution 'plunges to zero' at $\tau = 1$ with gradient $-\infty$; (the limiting solution (2.11) also has this property). In (b), $\mu > 1$, and the solution 'glides to zero' with finite gradient $-(\mu - 1)^{-1}$ at $\tau = 1$; here, the solution with the Leray scaling (2.12) is the straight line (solid). In all cases, the solution exhibits a finite-time singularity ($\delta = 0$, so $\omega = \infty$) at $\tau = 1$.

2.2. Preferential decay of twist

Suppose we add a velocity (0, 0, w(r, 0)) parallel to the vorticity (2.4) in the initial condition for the stretched Burgers vortex, and with the same Gaussian structure

$$w(r,0) = w_0 \exp\left(-r^2/\delta_0^2\right).$$
 (2.13)

The associated flux in the z-direction is

$$Q_0 = \int_0^\infty w(r,0) \, 2\pi \, r \, dr = \pi \, w_0 \, \delta_0^2 \,. \tag{2.14}$$

The vortex lines are now helical within the vortex, and the 'twist helicity' per unit axial length is

$$\mathcal{H}_0 = \int_0^\infty w(r,0) \,\omega(r,0) \, 2\pi r dr = \frac{\Gamma Q_0}{2\pi \delta_0^2}.$$
 (2.15)

Under the time-dependent straining (2.6), and with no additional applied pressure gradient, the *z*-component of the Navier-Stokes equation takes the form

$$\frac{\partial w}{\partial t} + 2\lambda(t)w = \frac{\lambda(t)}{2r}\frac{\partial}{\partial r}(r^2w) + \frac{v}{r}\frac{\partial}{\partial r}\left(r\frac{\partial w}{\partial r}\right). \tag{2.16}$$

From this, with $\lambda(t) = \mu/(t_c - t)$, it is evident that $(t_c - t)^{2\mu}w(r, t)$ satisfies the same equation as $\omega(r, t)$, so that the solution for w(r, t) analogous to (2.5) is

$$w(r,t) = \frac{Q(t)(\mu - 1)}{4\pi\nu(t_c - t)} \exp\left(\frac{-(\mu - 1)r^2}{4\nu(t_c - t)}\right),$$
(2.17)

where

$$Q(t) = (t_c - t)^{2\mu} Q_0. (2.18)$$

Thus w(r,t) and the associated flux Q(t) decay to zero as $t \to t_c$, while becoming ever more concentrated towards the axis r = 0. The helicity per unit axial length $\mathcal{H}(t) = \Gamma Q(t)/2\pi\delta^2(t)$ decays similarly:

$$\mathcal{H}(t) = \frac{\Gamma Q_0 \lambda_s t_c}{4\nu} (t_c - t)^{1 + 2\lambda_s t_c}. \tag{2.19}$$

In general, the helicity of a vortex that is deformed out of a plane through interaction with other vortices is given by

$$\mathcal{H} = \Gamma^2(Wr + Tw),\tag{2.20}$$

where Wr is the 'writhe' of the vortex axis, and Tw is the twist, which consists in part of the total torsion \mathcal{T} of the axis, and in part of the internal twist of vortex lines within the core (Moffatt & Ricca 1992). \mathcal{H} is a pseudo-scalar invariant of the Euler equations representing the net linkage of vortex lines of the flow (Moffatt 1969), but it is not an invariant of the Navier-Stokes equations. Viscosity can dissipate the internal core contribution to twist helicity by the above mechanism, while torsion and writhe remain relatively unaffected. The preferential decay of twist helicity observed by Scheeler $et\ al.\ (2017)$ may be at least in part attributable to this mechanism.

We note that the same effect does not occur for a Lamb vortex, i.e. a line vortex decaying in a viscous fluid with no imposed strain. When an axial flux Q is included, both Γ and Q are conserved, while the radial length scale increases as \sqrt{vt} . The kinetic energy per unit axial length for such a vortex diverges logarithmically as $r \to \infty$. However enstrophy $\Omega(t)$ and helicity $\mathcal{H}(t)$ per unit length are finite and decay like t^{-1} :

$$\Omega(t) \sim \Gamma^2 / 8\nu t$$
, $\mathcal{H}(t) \sim \Gamma Q / 8\nu t$, as $t \to \infty$. (2.21)

2.3. Vortex subjected to non-axisymmetric strain

We shall be concerned with straining of vortex tubes of Gaussian vorticity profile, as considered above, at high but finite Reynolds number $R_{\Gamma} = \Gamma/\nu$, under locally non-axisymmetric irrotational strain

$$\mathbf{U} = (\lambda_1 x, \lambda_2 y, \lambda_3 z), \tag{2.22}$$

where $\lambda_1 < \lambda_2 < \lambda_3$. The incompressibility condition implies that $\lambda_1 + \lambda_2 + \lambda_3 = 0$, so that $\lambda_1 < 0$ and $\lambda_3 > 0$. We suppose now that the vortex tube is aligned with the y-axis, i.e. $\omega = (0, \omega(x, z), 0)$, and that $\lambda_2 > 0$ so that the tube is subject to positive stretching.

The strain rates in the plane transverse to the vortex axis are $\lambda_1 < 0$ and $\lambda_3 > 0$, so that there is a tendency to flatten the cross-section to oval shape, as found by Brenner *et al.* (2016). However, as recognised by Lin & Corcos (1984) and Neu (1984) for the particular case of plane strain, and as analysed more generally by Moffatt *et al.* (1994), the cross-section of the vortex remains circular at leading order when $R_{\Gamma} \gg 1$, essentially because the spin is then so rapid that the vortex cross-section experiences just the average strain rate $\frac{1}{2}(\lambda_1 + \lambda_3) = -\frac{1}{2}\lambda_2 < 0$, thus maintaining its compact structure as for a Burgers vortex subjected to axisymmetric strain. The stretched vortex can therefore survive for a long time even when $\lambda_3 > \lambda_2 > 0$, provided R_{Γ} is large enough. The asymptotic analysis was found to require that \dagger

$$\epsilon_1 \equiv c \epsilon \ll 1$$
, where $\epsilon = \nu/\Gamma = 1/R_\Gamma$ and $c = 1 + 2\lambda_3/\lambda_2$. (2.23)

Figure 3 shows isovorticity contours $\omega(x, z) = \text{const.}$ in the vortex core for three values of ϵ_1 , showing how the flattening effect decreases as $\epsilon_1 \to 0$.

† In Moffatt *et al.* (1994), the vortex was in the z-direction, and subject to a uniform strain $(\alpha x, \beta y, \gamma z)$; the correspondence with our present notation is therefore $(\alpha, \beta, \gamma) \rightarrow (\lambda_1, \lambda_3, \lambda_2)$

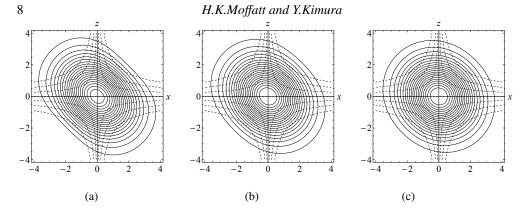


FIGURE 3. Isovorticity contours in the core of a vortex subjected to the non-axisymmetric irrotational strain field (2.22); ϵ_1 defined by (2.23): (a) $\epsilon_1 = 0.008$; (b) 0.005; (c) 0.0025: the flattening decreases as $\epsilon_1 \to 0$. The streamlines of the strain field in the plane y = const. are shown by the dashed curves, for the choice $\{\lambda_1 : \lambda_2 : \lambda_3\} = \{-3 : 1 : 2\}$. [After Moffatt *et al.* 1994.]

At the leading order $O(\epsilon_1^0)$, it was found that the axial component of vorticity in the vortex core has just the usual Gaussian profile of the traditional Burgers vortex,

$$\omega(r) = \frac{\lambda_2 \Gamma}{4\pi \nu} \exp\left[-\frac{\lambda_2 r^2}{4\nu}\right],\tag{2.24}$$

where λ_2 (>0) is the axial strain rate, and $r = (x^2 + z^2)^{1/2}$ is the radial coordinate in the plane of cross-section of the vortex. This result, obtained through the need to satisfy a solvability condition at $O(\epsilon_1)$, was found to be independent of the value of c, and is still valid, with one qualification, when the rate-of-strain tensor has two positive eigenvalues (c > 1); this qualification (as discussed in §5 of Moffatt *et al.* 1994) is that the solution fails at a large distance $r = O(\epsilon_1^{-1/2}\delta)$ from the vortex axis, where however the vorticity is already transcendentally small, of order $\exp(-1/\epsilon_1)$. In this 'remote' region, since $\lambda_3 > 0$, vorticity is stripped away in the z-direction, but the resulting decrease of circulation Γ of the vortex is extremely slow.

A similar analysis applies when the axial strain rate λ_2 is time-dependent in the manner considered in §2.1 above, as proved in §3 of Moffatt (2000) again by an asymptotic treatment in the limit $\Gamma/\nu \to \infty$.

3. Initial condition for two interacting vortices

3.1. Initial configuration

Consider now the configuration sketched in figure 4. Suppose that at time t = 0, with $\Gamma > 0$, two vortex tubes \mathcal{V}_1 and \mathcal{V}_2 of small but finite Gaussian core cross-sections and of circulations $\Gamma_1 = -\Gamma$ and $\Gamma_2 = +\Gamma$ are centred on circles C_1 and C_2 of radius R (curvature $\kappa_0 \equiv R^{-1}$), and that they are imbedded in an incompressible fluid of kinematic viscosity ν and located on inclined surfaces $x = \pm z \tan \alpha$. With this notation, we distinguish between a vortex tube (or briefly, a vortex) \mathcal{V} and the curve C on which its axis is located. We suppose that the fluid is of infinite extent in all directions and that the Reynolds number $R_{\Gamma} = \Gamma/\nu \equiv \epsilon^{-1}$ is large but finite:

$$1 \ll R_{\Gamma} < \infty$$
, or equivalently $0 < \epsilon \ll 1$. (3.1)

We can be more specific later (see §?? and figure ??) about just how large R_{Γ} must be if a singularity or near singularity is to form. We note that a similar starting point was adopted by Boué *et al.* (2013), but with hyperbolic, rather than circular, vortices. The circular configuration

as considered here was studied by DNS at R_{Γ} = 577 by Kida *et al.* (1991) who focussed on the detailed character of the reconnection process.

Let $\mathbf{e}_1 = (-\sin\alpha, 0, -\cos\alpha)$ and $\mathbf{e}_2 = (\sin\alpha, 0, -\cos\alpha)$ be unit vectors down the lines of steepest slope on the two planes from the origin O(0, 0, 0). We suppose that the centres of the circles C_1 and C_2 are at $(R+d)\,\mathbf{e}_1$ and $(R+d)\,\mathbf{e}_2$, and we shall require that $d \ll R$, so that the interaction between the vortices is mainly localised in an O(d) neighbourhood of the origin. We suppose further that each vortex has Gaussian core cross-section $(\sim \exp[-r^2/4\delta^2])$ of radial scale $\delta > 0$, and we require that $\delta \ll d$, so that, at least initially, the effect of each vortex on the other can be represented in terms of the Biot-Savart law. The circulations $\pm\Gamma$ are oriented so that the vortices tend to propagate towards the plane of symmetry and so towards each other. The initial velocity field corresponding to the assumed vorticity distribution is clearly a smooth C^∞ function of position \mathbf{x} .

In summary, we assume

$$0 < \delta \ll d \ll R. \tag{3.2}$$

Note that, near their points of nearest approach $(\pm d \sin \alpha, 0, -d \cos \alpha)$, the vortices are approximately anti-parallel; their minimum separation is 2s, where

$$s = d\sin\alpha. \tag{3.3}$$

We shall in places use the notation $\xi \equiv s/R = \kappa_0 s$.

3.2. Induced velocity field

The vortices induce a velocity field $\mathbf{u}(\mathbf{x}, t)$ that is finite and everywhere analytic, at least for small times (Foias & Temam 1989; for a recent survey of formal mathematical approaches to the Navier-Stokes equations, see Foias *et al.* 2017). The evolution of $\mathbf{u}(\mathbf{x}, t)$ for t > 0 is governed by the Navier-Stokes equation

$$\frac{\partial \mathbf{u}}{\partial t} + \mathbf{u} \cdot \nabla \mathbf{u} = -\frac{1}{\rho_0} \nabla p + \nu \nabla^2 \mathbf{u}, \quad \nabla \cdot \mathbf{u} = 0,$$
(3.4)

where $p(\mathbf{x}, t)$ is the pressure field, and ρ_0 is the density, assumed uniform. There are obvious mirror symmetries in the planes x = 0 and y = 0; writing $\mathbf{u} = (u_x, u_y, u_z)$, these are

$$u_x(-x, y, z) = -u_x(x, y, z), \ u_y(-x, y, z) = u_y(x, y, z), \ u_z(-x, y, z) = u_z(x, y, z),$$
 (3.5)

and

$$u_x(x, -y, z) = u_x(x, y, z), \ u_y(x, -y, z) = -u_y(x, y, z), \ u_z(x, -y, z) = u_z(x, y, z).$$
 (3.6)

Ignoring any symmetry-breaking instability to which the vortices may be subject, these symmetries persist for all t > 0 for so long as $\mathbf{u}(\mathbf{x}, t)$ remains analytic.

The momentum associated with each vortex is of order $\rho_0 \pi R^2 \Gamma$ in the direction normal to its plane towards the *z*-axis. The total momentum of the two-vortex system is therefore

$$\mathbf{P} \sim (0, 0, -2\pi \rho_0 \Gamma R^2 \sin \alpha), \tag{3.7}$$

and this is constant for t > 0. The main contribution to this downwards momentum comes from the parts of the vortices at a distance much greater than d from the z-axis. The angular momentum is zero by symmetry, and so is the helicity as there is no linkage of vortex lines.

The initial kinetic energy of the system is

$$K_0 = \frac{1}{2} \int \rho_0 \, \mathbf{u}(\mathbf{x}, 0)^2 \, dV \sim \frac{1}{2} \rho_0 \, \Gamma^2 \, R \log(R/\delta) < \infty \,. \tag{3.8}$$

Energy is dissipated by viscosity, so that dK(t)/dt < 0 for all t > 0.

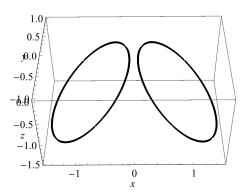


FIGURE 4. Two circular vortices of equal radii R and circulations $\mp\Gamma$ are located on inclined planes $x = \pm z \tan \alpha$; the centres are at $(\mp (R+d) \sin \alpha, 0, -(R+d) \cos \alpha)$ and the 'tipping points', i.e. the points of nearest approach, are at $(\mp d \sin \alpha, 0, -d \cos \alpha)$; the separation of the tipping points is 2s where $s = d \sin \alpha$; the vortices have equal core cross-sections of scale δ , and it is supposed that $\delta \ll s \ll R$; the configuration is symmetric about the planes s = 0 and s = 0, and, neglecting any possible instabilities, these symmetries persist for s = 0 under Navier-Stokes evolution; the circulations are such that the vortices propagate towards each other, while being distorted upwards near the tipping points.

3.3. Self-induced velocity of V_1

The self-induced velocity \mathbf{v}_1 of the vortex \mathcal{V}_1 (with circulation $-\Gamma$ and curvature $\kappa_0 \equiv R^{-1}$) is

$$\mathbf{v}_1 = (-\kappa_0 \,\Gamma/4\pi) \left[\log(1/\kappa_0 \,\delta) + \beta \right] \,\mathbf{b} \tag{3.9}$$

where **b** is the unit binormal vector, and, for a Gaussian core, $\beta = \log 4 - 0.558 = 0.828$ (Saffman 1970, Sullivan *et al.* 2008†. [We shall also need the value $\beta = \log 4 - 0.250 = 1.136$ for a uniform vorticity core.] The additional induced velocity $\mathbf{v_2}$ due to C_2 in the 'tip region' of C_1 where $|\mathbf{x}| = O(s)$ is of order Γ/s . We seek first to find the velocity field $\mathbf{v_2}$ in the immediate neighbourhood of \mathcal{V}_1 in order to determine how this vortex moves and how its core is deformed. Of course the effect is mutual, and both vortices must deform in symmetric manner.

Although we consider here only the initial configuration, we shall see that the analysis remains relevant as the vortices are progressively deformed for t > 0, because the interaction is predominantly local, involving only the instantaneous curvature $\kappa(t)$ at the points of nearest approach, T_1 and T_2 , and the separation 2s(t) of these points, where $s(t) = d(t) \sin \alpha(t)$; the analysis will remain valid for so long as

$$\delta(t) \ll s(t) \ll 1/\kappa(t). \tag{3.10}$$

We describe T_1 and T_2 as the 'tipping points', because they obviously play a crucial role in the approach to a singularity.

The parametric equations of the circles C_1 and C_2 at time t = 0 are

$$\mathbf{x}_1(\theta_1) = \left[-(R + R\cos\theta_1 + d)\sin\alpha, -R\sin\theta_1, -(R + R\cos\theta_1 + d)\cos\alpha \right], \tag{3.11}$$

$$\mathbf{x}_2(\theta_2) = \left[+ (R + R\cos\theta_2 + d)\sin\alpha, -R\sin\theta_2, -(R + R\cos\theta_2 + d)\cos\alpha \right],\tag{3.12}$$

where the parameters θ_1 and θ_2 run from $-\pi$ to π . The tipping points T_1 and T_2 at time t=0 are then at $\theta_1=\pi$ and $\theta_2=\pi$, i.e. at

$$(\mp d \sin \alpha, 0, -d \cos \alpha) = (\tilde{x}, 0, \tilde{z}), \text{ say, on } C_1, C_2 \text{ respectively.}$$
 (3.13)

† Sullivan *et al.* (2008) (p.324) quote Saffman's result (with $\sqrt{vt} = \delta$ in our notation) in the form $V = (\Gamma/4\pi R) \left[\log \left(8R/\sqrt{4vt} \right) - 0.558 \right] \mathbf{b}$,

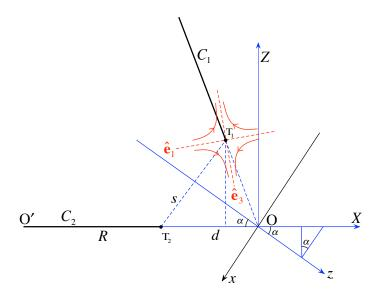


FIGURE 5. Sketch of projection on the $\{x,z\}$ -plane (not to scale). The frame of reference OXZ is obtained from Oxz by anti-clockwise rotation through an angle $\pi/2 + \alpha$; O' is the displaced origin. The projections of C_1 and C_2 are shown in black; T_1 and T_2 are the tipping points, with separation 2s. The rate-of-strain field at T_1 is as indicated; $\hat{\mathbf{e}}_1$ and $\hat{\mathbf{e}}_3$ are the eigenvectors corresponding to eigenvalues $\lambda_1 < 0$ and $\lambda_3 > 0$; the strain field tends to orient the xz-plane projection of the neighbourhood of the tip of C_1 towards the direction of $\hat{\mathbf{e}}_3$. Similar distortion occurs symmetrically at T_2 .

We shall use the tilde $\tilde{}$ in this way to denote variables that are evaluated at the tipping points.

4. Analysis of the Biot-Savart integral

The analysis that follows is valid for arbitrary d > 0; it is not restricted to small d, although we shall later find good reasons for limiting attention to this situation. It is convenient to adopt a frame of reference O'XYZ rotated anti-clockwise through $\pi/2 + \alpha$ from Oxyz and with displaced origin O' so that O is at X = R + d, Y = 0, Z = 0 (see figure 5); thus

$$X(x, z) = R + d - x \sin \alpha + z \cos \alpha, \quad Y = y, \quad Z(x, z) = -x \cos \alpha - z \sin \alpha.$$
 (4.1)

In the frame O'XYZ, the vortex V_2 lies in the plane Z = 0 and has parametric representation

$$\mathbf{X}_2 = (R\cos\theta, R\sin\theta, 0), \quad (-\pi < \theta \le \pi), \tag{4.2}$$

and the tipping point T_1 of C_1 is at

$$\mathbf{X} = \tilde{\mathbf{X}} = (R + 2s\sin\alpha, 0, 2s\cos\alpha). \tag{4.3}$$

We aim first to determine the induced velocity and rate-of-strain tensor at this point.

The velocity field induced by \mathcal{V}_2 at any point $\mathbf{X} = (X, Y, Z)$ satisfying $|\mathbf{X} - \mathbf{X}_2| \gg \delta$ is given by the Biot-Savart integral

$$\mathbf{v}_2(\mathbf{X}) = \frac{\Gamma}{4\pi} \oint_{C_2} \frac{d\mathbf{X}_2 \wedge (\mathbf{X} - \mathbf{X}_2)}{|\mathbf{X} - \mathbf{X}_2|^3},$$
(4.4)

where, from (4.2),

$$d\mathbf{X}_2 = (-R\sin\theta, R\cos\theta, 0)d\theta \quad \text{and} \quad \mathbf{X} - \mathbf{X}_2 = (X - R\cos\theta, Y - R\sin\theta, Z). \tag{4.5}$$

Hence

$$d\mathbf{X}_2 \wedge (\mathbf{X} - \mathbf{X}_2) = (Z\cos\theta, \ Z\sin\theta, \ R - X\cos\theta - Y\sin\theta)Rd\theta, \tag{4.6}$$

and

$$|\mathbf{X} - \mathbf{X}_2|^2 = (R\cos\theta - X)^2 + (R\sin\theta - Y)^2 + Z^2 = (R^2 + r^2)[1 - m\cos(\theta - \gamma)], \tag{4.7}$$

where

$$r^2 = X^2 + Y^2 + Z^2$$
, $m = \frac{2R(X^2 + Y^2)^{1/2}}{R^2 + r^2}$, $\tan \gamma = Y/X$. (4.8)

Note that 0 < m < 1 for points $\mathbf{X} \notin C_2$.

With $\phi = \theta - \gamma$, the Biot-Savart integral (4.4) can be reduced to the form

$$\mathbf{v}_{2}(\mathbf{X}) = \frac{\Gamma R}{2\pi (R^{2} + r^{2})^{3/2}} \left[I_{1}(m) Z \cos \gamma, I_{1}(m) Z \sin \gamma, R I_{0}(m) - I_{1}(m) (X \cos \gamma + Y \sin \gamma) \right], (4.9)$$

where

$$I_0(m) = \int_0^{\pi} \frac{\mathrm{d}\phi}{(1 - m\cos\phi)^{3/2}}, \quad I_1(m) = \int_0^{\pi} \frac{\cos\phi\,\mathrm{d}\phi}{(1 - m\cos\phi)^{3/2}}.$$
 (4.10)

These integrals may be expressed in terms of complete elliptic integrals K(k), E(k) of the first and second kinds, defined in the notation of Abramowitz & Stegun (1964) by

$$K(k) = \int_0^{\pi/2} (1 - k \sin^2 \psi)^{-1/2} \, d\psi, \quad E(k) = \int_0^{\pi/2} (1 - k \sin^2 \psi)^{1/2} \, d\psi. \tag{4.11}$$

The results are

$$I_0(m) = \frac{-2E(k)}{(m-1)(1+m)^{1/2}}, \quad I_1(m) = \frac{-2[E(k) + (m-1)K(k)]}{m(m-1)(1+m)^{1/2}}, \quad \text{where } k = \frac{2m}{m+1}. \quad (4.12)$$

The induced velocity field (4.9) is thus expressible in terms of known functions; and it may be verified that this field does indeed satisfy $\nabla \cdot \mathbf{v}_2 = 0$, $\nabla \wedge \mathbf{v}_2 = 0$, identities that must therefore be satisfied at each order under expansion in the neighbourhood of any point.

Exact expressions for the components (v_{2x}, v_{2y}, v_{2z}) , as determined by (4.8) - (4.12), can now be found by converting back to the frame of reference Oxyz through the transformation

$$v_{2x}(x, y, z) = -v_{2X}(X(x, z), y, Z(x, z)) \sin \alpha - v_{2Z}(X(x, z), y, Z(x, z)) \cos \alpha,$$

$$v_{2y}(x, y, z) = v_{2Y}(X(x, z), y, Z(x, z)),$$

$$v_{2z}(x, y, z) = +v_{2X}(X(x, z), y, Z(x, z)) \cos \alpha - v_{2Z}(X(x, z), y, Z(x, z)) \sin \alpha.$$
(4.13)

Based on this exact solution, we can first determine the velocity $v_z(0,0,z)$ on the z-axis induced by both \mathcal{V}_1 and \mathcal{V}_2 ; by symmetry this is simply $2v_{2z}(0,0,z)$. This is shown in figure 6 for three values of the separation parameter $\xi = \kappa_0 s = 0.2$, 0.1 and 0.05. [In the figures, we use dimensionless variables based on length-scale κ_0^{-1} and velocity-scale $\kappa_0\Gamma$.] As the separation of the tipping points T_1 and T_2 decreases, it is evident that the upward velocity becomes more sharply peaked, its maximum moving towards z = 0 and increasing without limit; actually $v_z(0,0,0) \sim \kappa_0 \Gamma/\pi \xi$ as $\xi \to 0$.

4.2. *Induced velocity at the tipping point of* C_1

Similarly, we may now obtain exact expressions for the components of v_2 at the tipping point T_1 of C_1 , with coordinates

$$\tilde{\mathbf{X}} = (R(1 + 2\xi \sin \alpha), 0, R\xi \cos \alpha). \tag{4.14}$$

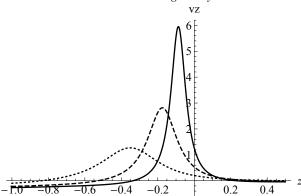


FIGURE 6. Curves of $v_z(0, 0, z)$ for $\xi (= \kappa_0 s) = 0.2$ (dotted), 0.1 (dashed), and 0.05 (solid); dimensionless variables are used here and in other figures, based on length scale $R = \kappa_0^{-1}$ and velocity scale $\kappa_0 \Gamma$; the value $\alpha = \pi/4$ is adopted throughout.

Here, $\tilde{v}_{2y} = 0$ by symmetry, and after some simplification we find

$$\tilde{v}_{2x}(\xi,\alpha) \equiv v_{2x}(\tilde{\mathbf{x}}) = -\frac{\kappa_0 \Gamma}{4\pi} \frac{\cos \alpha [K(k) - E(k)]}{(1 + 2\xi \sin \alpha)(1 + \xi^2 + 2\xi \sin \alpha)^{1/2}},$$
(4.15)

and

$$\tilde{v}_{2z}(\xi,\alpha) \equiv v_{2z}(\tilde{\mathbf{x}}) = \frac{\kappa_0 \Gamma}{4\pi} \frac{E(k) (1 + 2\xi^2 + 3\xi \sin \alpha) - \xi K(k) (2\xi + \sin \alpha)}{\xi (1 + 2\xi \sin \alpha) (1 + \xi^2 + 2\xi \sin \alpha)^{1/2}},$$
(4.16)

where

$$k = \frac{1 + 2\xi \sin \alpha}{1 + \xi^2 + 2\xi \sin \alpha} \,. \tag{4.17}$$

The asymptotic behaviour of these functions is, as $\xi \to 0$,

$$\frac{\tilde{v}_{2x}(\xi,\alpha)}{\kappa_0 \Gamma} \sim -\frac{\cos \alpha}{4\pi} \left[\left(\log \frac{4}{\xi} - 1 \right) - \frac{\xi}{4\pi} \left(3 \log \frac{4}{\xi} - 4 \right) \sin \alpha \right], \quad \frac{\tilde{v}_{2z}(\xi,\alpha)}{\kappa_0 \Gamma} \sim \frac{1}{4\pi} \left[\frac{1}{\xi} - \left(\log \frac{4}{\xi} \right) \sin \alpha \right], \quad (4.18)$$

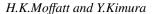
and, as $\xi \to \infty$,

$$\frac{\tilde{v}_{2x}(\xi,\alpha)}{\kappa_0 \Gamma} \sim -\frac{\cos \alpha}{16 \,\xi^3} \,, \quad \frac{\tilde{v}_{2z}(\xi,\alpha)}{\kappa_0 \Gamma} \sim \frac{\sin \alpha}{32 \,\xi^3} \,. \tag{4.19}$$

In (4.18), we see the characteristic logarithmic singularity in \tilde{v}_{2x} , and the stronger ξ^{-1} singularity in \tilde{v}_{2z} ; while in (4.19), we see the ξ^{-3} behaviour in both components, characteristic of dipole behaviour at large ξ . [The far-field velocity induced by *both* vortices has quadrupole behaviour $O(r^{-4})$ as $r \to \infty$.] We note immediately that, since $\tilde{v}_{2z} > |\tilde{v}_{2x}|$ for small ξ and $\tilde{v}_{2z} < |\tilde{v}_{2x}|$ for large ξ , there must be a crossover point at some intermediate value of ξ . Figure 7 shows that this crossover in fact occurs at $\xi \approx 1.357$, where $\tilde{v}_{2z} = |\tilde{v}_{2x}| \approx 0.00594$.

Figure 8 shows \tilde{v}_{2x} and \tilde{v}_{2z} at T_1 as given by (4.15) and (4.16) (note the different vertical scales in (a) and (b)), which make evident the logarithmic singularity in \tilde{v}_{2x} and the much stronger ξ^{-1} singularity in \tilde{v}_{2z} as $\xi \to 0$. Figure 9 shows \tilde{v}_{2x} at T_1 (solid) as a function of ξ for $0 < \xi < 1$ and $\alpha = \pi/4$, together with the two-term asymptotic result (4.18) (dashed); this coincides well with the exact solution for $\xi \lesssim 0.7$. The first term of the asymptotic result (4.18) (dash-dotted) is reasonably accurate only for $\xi \lesssim 0.005$. The dotted vertical line indicates the upper boundary of the region of interest.

Turning now to the component \tilde{v}_{2z} , the situation is very different. Figure 10(a) shows a log-log plot (for $0 < \xi < 1$) of the exact analytic solution for \tilde{v}_{2z} at T_1 , which confirms the ξ^{-1} scaling of



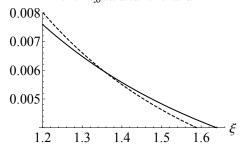


Figure 7. Curves of $|\tilde{v}_{2x}(\xi,\alpha)|$ (solid) and $\tilde{v}_{2z}(\xi,\alpha)$ (dashed) $(\alpha=\pi/4)$ showing the crossover at $\xi\approx 1.357$.

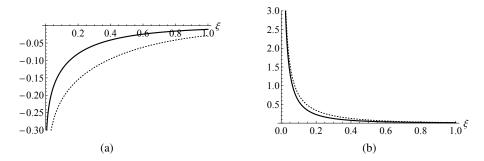


FIGURE 8. Velocity components at T_1 ; (a) \tilde{v}_{2x} and (b) \tilde{v}_{2z} , given by (4.15) and (4.16), for $\alpha = \pi/4$ (solid) and $\alpha = 0$ (dotted); curves for other values of α fit continuously between these bounds; \tilde{v}_{2x} shows the logarithmic singularity and \tilde{v}_{2z} the ξ^{-1} singularity as $\xi \to 0$, as indicated by (4.18).

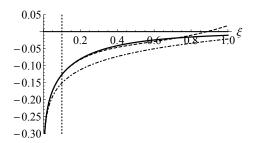


FIGURE 9. The induced component \bar{v}_{2x} at the tipping point T_1 (solid) as a function of ξ (for $\alpha = \pi/4$); the two-term asymptotic result (4.18) is shown by the dashed curve which almost coincides with the exact solution for $\xi \lesssim 0.7$; the dash-dotted curve shows just the first-term of (4.18); the 'small- ξ ' range of interest lies to the left of the dotted line at $\xi = 0.1$.

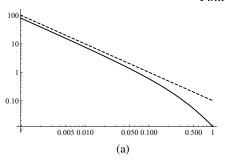
the asymptotic result (4.18). Figure 10(b) shows a plot of \tilde{v}_{2z} over the range $0 < \xi \le 1$ (solid); the two-term asymptotic result (4.18) is superposed (dashed), showing remarkably good agreement over this whole range. Again, the dotted vertical line indicates the upper boundary of the region of interest.

4.3. Inclusion of \mathbf{v}_1

As previously noted, the total initial velocity \mathbf{v} on C_1 is the sum of the induced ingredient \mathbf{v}_2 as determined above and the self-induced velocity \mathbf{v}_1 given by (3.9), i.e.

$$\mathbf{v} = \mathbf{v}_1 + \mathbf{v}_2 \quad \text{with } \mathbf{v}_1 = (\kappa_0 \,\Gamma/4\pi) \left[\log \left(1/\kappa_0 \delta \right) + \beta \right] \left(\cos \alpha, \, 0, \, -\sin \alpha \right). \tag{4.20}$$

For the onset of 'close interaction', two conditions must be satisfied. First, since $\tilde{v}_{2x} < 0$, the self-induced component \tilde{v}_{1x} , which is positive on C_1 , must exceed $|\tilde{v}_{2x}|$, so that the tips are definitely



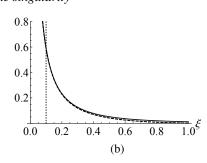
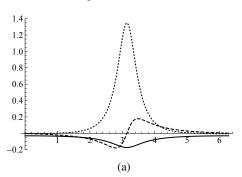


FIGURE 10. (a) Log-log plot of the induced component \tilde{v}_{2z} at the tipping point T_1 as a function of ξ ($\alpha = \pi/4$, $0 < \xi < 0.6$); the slope of the dashed line is -1; (b) \tilde{v}_{2z} for the interval $0 < \xi < 0.12$ (black) with the asymptotic curve of (4.18) superposed (dashed); again the 'small- ξ ' range of interest lies to the left of the dotted line at $\xi = 0.1$.



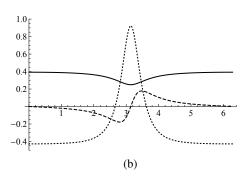


Figure 11. (a) Components of \mathbf{v}_2 as functions of the parameter θ_1 on C_1 : $\tilde{v}_{2x}(\theta_1)$ (solid), $\tilde{v}_{2y}(\theta_1)$ (dashed), $\tilde{v}_{2z}(\theta_1)$ (dotted); (b) the same, for components of $\mathbf{v} = \mathbf{v}_1 + \mathbf{v}_2$. ($\alpha = \pi/4, \xi = 0.05$); note how v_z is positive only in a small neighbourhood of the tip T_1 at $\theta_1 = \pi$.

moving towards the plane of symmetry. Since in any case we require that $\delta_0 \ll s_0$ in order to justify use of the Biot-Savart law, this condition is automatically satisfied.

Second, although $\tilde{v}_{1z} < 0$ on C_1 , this should not exceed \tilde{v}_{2z} in magnitude, because we want the tips to move upwards, i.e. we must also satisfy

$$\tilde{v}_z = \tilde{v}_{1z} + \tilde{v}_{2z} = \frac{\kappa_0 \Gamma}{4\pi} \left[\frac{1}{\kappa_0 s} - \left[\log \left(4/\kappa_0^2 s \delta \right) + \beta \right] \sin \alpha \right] > 0. \tag{4.21}$$

Again using (3.9) together with (4.18), this requires that

$$\kappa_0 s \sin \alpha < \left[\log \left(4/\kappa_0^2 s \delta \right) + \beta \right]^{-1},$$
(4.22)

i.e. the tips must be close enough to ensure this upward movement. For two approaching vortices, the condition (4.22) in effect defines the onset of the close interaction process.

5. Early deformation of C_1

The components of the initial induced velocity $\mathbf{v}_2(\mathbf{x}_1) = (v_{2x}(\theta_1), v_{2y}(\theta_1), v_{2z}(\theta_1))$ on C_1 are found by taking $\mathbf{x} = \mathbf{x}_1(\theta_1)$ in (4.13); these components are shown in figure 11(a), and the components of $\mathbf{v}(\mathbf{x}_1) = (v_x(\theta_1), v_y(\theta_1), v_z(\theta_1))$ including the self-induced ingredients in figure 11(b). Here, by way of illustration, we have chosen parameter values

$$\kappa_0 s_0 = 0.05, \quad \kappa_0 \delta_0 = \kappa_0 s_0 / 20 = 0.0025, \quad \alpha = \pi / 4,$$
(5.1)

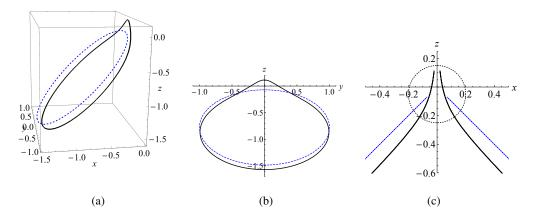


FIGURE 12. (a) Early deformation of C_1 at t = 0.2 (solid), based on the small-time approximation (5.2); the initial form at t = 0 is shown dotted. (b) Projection on yz-plane, showing increase of curvature at the tip; the initial projection on this plane is an ellipse. (c) Projection of both C_1 and C_2 on xz-plane, near the the region of strong interaction within the dotted circle of radius ~ 0.2 . ($\kappa_0 s_0 = 0.05$, $\kappa_0 \delta_0 = 0.0025$, $\alpha = \pi/4$).

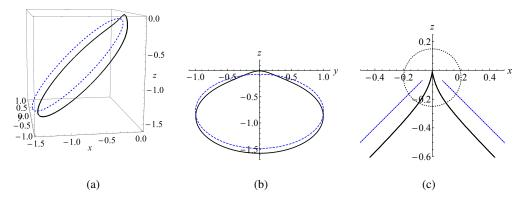


FIGURE 13. Same as figure 12, still with $\kappa_0 s_0 = 0.05$, but now with $\kappa_0 \delta_0 = 3.303 \times 10^{-6}$; t = 0 (dotted), and t = 0.115 (solid) when, according to the linear approximation (5.2), C_1 and C_2 'collide' at O; in this special case, the tips move on the diagonal lines $x = \pm z$.

for which v_x and v_z are both positive at the tip $\theta_1 = \pi$, as required. Note also that the gradient $dv_y(\theta_1)/d\theta_1$ is positive at $\theta_1 = \pi$, so the vortex is being stretched at the tip. The resulting early displacement of the vortex, based on the linearised small-t approximation

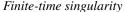
$$\mathbf{x}_1(\theta_1, t) \approx \mathbf{x}_1(\theta_1, 0) + t \mathbf{v}(\mathbf{x}_1(\theta_1, 0)),$$
 (5.2)

is shown in figure 12.

Figure 13, by contrast, shows the same early deformation, with $\kappa_0 s_0 = 0.05$, $\kappa_0 \delta_0 = 3.303 \times 10^{-6}$. For this much smaller value of δ_0 , the motion of the tip is directly towards the origin O; this is most evident in figure 13(c). The solid curves are for t = 0.115, when the vortices collide at the origin (0, 0, 0); this is however pushing the linear approximation (5.2) too far, as it is accurate only for much smaller t.

5.1. The counter-intuitive increase of curvature at the tip

It is evident from these figures that the stretching in the y-direction is coupled with an *increase* of curvature at the tip. This is counter-intuitive because one might expect the stretching to *decrease* rather than increase the curvature. It is perhaps helpful to consider an analogous situation as



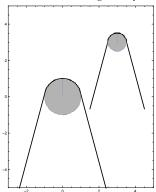


FIGURE 14. Thought experiment in which an elastic cord looped under tension round a horizontal rod is stretched by upward movement of the rod: if the cross-section of the rod is caused by some mechanism to decrease continuously, then the radius of curvature of the cord at the tip decreases despite the positive axial strain in its neighbourhood.

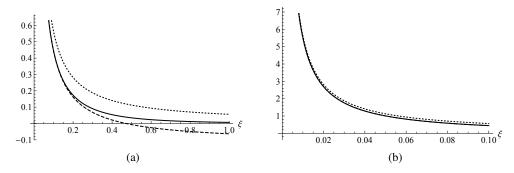


FIGURE 15. Rate of stretching $\lambda_2(\xi)/\Gamma\kappa_0^2$ at the tipping point T_1 (solid); two-term small- ξ asymptotic (dashed); one-term asymptotic (dotted); (a) in the range $0 < \xi < 1$ (b) the same, for the range $0 < \xi < 0.1$; in this range, the exact solution and the two-term small- ξ asymptotic are indistinguishable.

illustrated in figure 14: imagine an elastic cord looped round a horizontal rod of circular cross-section, secured under tension at some lower level, and stretched by upward movement of the rod; imagine further that the radius of cross-section of the rod is caused to decrease continuously by some mechanism (it could, for example, be a rapidly melting rod of ice). Then the stretch of the cord increases at the tip, but its curvature also increases, remaining as it does under increasing tension in close contact with the rod. We shall find in §5.4 that this simple analogy does represent quite well the nature of the vortex stretching process at the tipping points.

5.2. Rate of stretching at the tipping point

The rate of stretching of C_1 at the tipping point $T_1(-s, 0, -s \cot \alpha)$ is $\lambda_2 \equiv \partial v_y/\partial y$, and this may be evaluated from the exact solution. The result, when simplified, is

$$\lambda_2 = \frac{\Gamma \kappa_0^2 \left[(1 + 2\xi^2 + 2\xi \sin \alpha) E(k) - 2\xi^2 K(k) \right] \cos \alpha}{\xi (1 + 2\xi \sin \alpha)^2 \sqrt{1 + \xi^2 + 2\xi \sin \alpha}},$$
(5.3)

with k still given by (4.17). For small ξ , this function has the asymptotic behaviour

$$\lambda_2 \sim \frac{\Gamma \kappa_0^2 \cos \alpha}{16\pi} \left[\frac{4}{\xi} - 12 \sin \alpha + \xi \left\{ 6 \log \left(\frac{\xi}{4} \right) + 5(4 - 3 \cos 2\alpha) \right\} + \mathcal{O}\left(\xi^2\right) \right]. \tag{5.4}$$

Figure 15(a) shows $\lambda_2(\xi)/\Gamma\kappa_0^2$ as given by (5.3) for $0 < \xi < 1$, together with the small- ξ two-term asymptotic result (5.4). Figure 15(b) shows the same for $0 < \xi < 0.1$; over this range, the exact result and the two-term asymptotic result are virtually indistinguishable; the one-term asymptotic result $\lambda_2/\Gamma\kappa_0^2 \sim \cos\alpha/4\pi\xi$ is shown dotted. It is perhaps significant that the ξ -dependence of λ_2 is so similar to that of v_{2z} , as shown in figure 8(b); it is as if the relatively rapid upward movement of T_1 is the direct cause of a corresponding stretching of the vortex.

5.3. Rate of strain in the xz-plane

Here, we return to the frame of reference O'XYZ. We are concerned with the rate of strain that acts upon the vortex \mathcal{V}_1 at its tipping point T_1 ; the self-induced velocity of \mathcal{V}_1 makes no contribution to this, so we need only calculate the rate-of-strain tensor $e_{ij}(\mathbf{X})$ at T_1 induced by \mathcal{V}_2 . This may be found explicitly from the exact solution, and evaluated at T_1 (see 4.14). At this point, $e_{ij}(\tilde{\mathbf{X}})$ takes the form

$$e_{ij}\left(\tilde{\mathbf{X}}\right) = \begin{pmatrix} e_{XX} & 0 & e_{XZ} \\ 0 & \lambda_2 & 0 \\ e_{ZX} & 0 & e_{ZZ} \end{pmatrix},$$

where λ_2 is as already determined by (5.4), and

$$e_{XX} = \frac{\partial v_{2X}}{\partial X}, \quad e_{ZZ} = \frac{\partial v_{2Z}}{\partial Z}, \quad e_{XZ} = e_{ZX} = \frac{1}{2} \left(\frac{\partial v_{2X}}{\partial Z} + \frac{\partial v_{2Z}}{\partial X} \right),$$
 (5.5)

evaluated at $\tilde{\mathbf{X}}$.

We shall need only the small- ξ asymptotic expressions for the components e_{XX} , e_{ZZ} and e_{XZ} , to the same order of approximation as for λ_2 in (5.4). After some simplification, these asymptotic results are

$$\frac{e_{XX}}{\Gamma\kappa_0^2} = -\frac{\cos\alpha\sin\alpha}{4\pi\xi^2} - \frac{\cos\alpha\cos2\alpha}{8\pi\xi} + \frac{(6+3\cos2\alpha)\cos\alpha\sin\alpha}{16\pi} + O(\xi),$$

$$\frac{e_{ZZ}}{\Gamma\kappa_0^2} = +\frac{\cos\alpha\sin\alpha}{4\pi\xi^2} + \frac{\cos\alpha(\cos2\alpha-2)}{8\pi\xi} + \frac{(15\sin\alpha-3\sin3\alpha)\cos\alpha}{32\pi} + O(\xi),$$

$$\frac{e_{XZ}}{\Gamma\kappa_0^2} = -\frac{\cos2\alpha}{8\pi\xi^2} + \frac{\sin3\alpha-\sin\alpha}{16\pi\xi} + \frac{12\log(\xi/4)+19+3\cos4\alpha}{64\pi} + O(\xi),$$
(5.6)

Thus, retaining only terms up to $O(\xi^{-1})$, and still in the frame OXYZ, we have

$$\frac{e_{ij}(\mathbf{X})}{\Gamma\kappa_0^2} = \frac{1}{8\pi\xi^2} \begin{pmatrix} -\cos\alpha\left(2\sin\alpha + \xi\cos2\alpha\right) & 0 & -\cos2\alpha + \frac{1}{2}\xi(\sin3\alpha - \sin\alpha) \\ 0 & 2\xi\cos\alpha & 0 \\ -\cos2\alpha + \frac{1}{2}\xi(\sin3\alpha - \sin\alpha) & 0 & \cos\alpha\left(2\sin\alpha + \xi(\cos2\alpha - 2)\right) \end{pmatrix}, \quad (5.7)$$

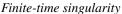
and we note that this satisfies $e_{ii} = 0$, as required by incompressibility – a useful check on the analysis.

The eigenvalues of the tensor e_{ij} (which are of course frame-independent) can now be calculated; correct to order ξ^{-1} (for $\xi \ll 1$), they are

$$\frac{\lambda_1}{\Gamma\kappa_0^2} = \frac{-1}{8\pi\xi^2} + \frac{\sin\alpha - \cos\alpha}{8\pi\xi}, \quad \frac{\lambda_2}{\Gamma\kappa_0^2} = \frac{\cos\alpha}{4\pi\xi}, \quad \frac{\lambda_3}{\Gamma\kappa_0^2} = \frac{1}{8\pi\xi^2} - \frac{\sin\alpha + \cos\alpha}{8\pi\xi}, \quad (5.8)$$

and note again that $\lambda_1 + \lambda_2 + \lambda_3 = 0$. The corresponding normalised eigenvectors \mathbf{e}_1 , \mathbf{e}_2 and \mathbf{e}_3 have components in O'XYZ

$$\mathbf{e}_1 = \frac{(1+\sin 2\alpha, 0, \cos 2\alpha)}{2^{1/2}(1+\sin 2\alpha)^{1/2}}, \quad \mathbf{e}_2 = (0, 1, 0), \quad \mathbf{e}_3 = \frac{(-1+\sin 2\alpha, 0, \cos 2\alpha)}{2^{1/2}(1+\sin 2\alpha)^{1/2}}, \tag{5.9}$$



19

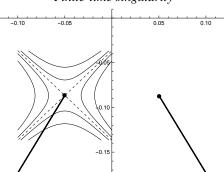


FIGURE 16. Sketch of projection in the xz-plane, showing the local strain field induced by C_2 near the tipping point of C_1 . The stretching eigenvalue $\lambda_3 > 0$ (corresponding to the eigenvector $(1,0,1)/\sqrt{2}$) is slightly less than $|\lambda_1|$, where $\lambda_1 < 0$ is the contracting eigenvalue, the difference being compensated by the stretching of the vortex along its axial (y-)direction.

or in the Oxyz frame

$$\mathbf{e}_1 = 2^{-1/2}(-1, 0, 1), \quad \mathbf{e}_2 = (0, 1, 0), \quad \mathbf{e}_3 = 2^{-1/2}(1, 0, 1).$$
 (5.10)

Thus, whatever the value of α , the direction of positive stretching in the xz-plane ($\lambda_3 > 0$) is parallel to the diagonal x = z, and the contracting direction ($\lambda_1 < 0$) is parallel to the diagonal x = -z.

Relative to the tipping point $\tilde{\mathbf{x}} = (\tilde{x}, 0, \tilde{z})$, the induced flow near it is

$$\mathbf{v}_{2} \sim \left[-\frac{1}{2}\lambda_{2}(x - \tilde{x}) - (\lambda_{3} + \frac{1}{2}\lambda_{1})(z - \tilde{z}), \ \lambda_{2}y, \ (\lambda_{3} + \frac{1}{2}\lambda_{1})(x - \tilde{x}) - \frac{1}{2}\lambda_{2}(z - \tilde{z}) \right] + O(|\mathbf{x} - \tilde{\mathbf{x}}|^{2}), \ (5.11)$$

and under this irrotational uniform strain, points initially on the diagonal $x - \tilde{x} = z - \tilde{z}$ remain on it for all t > 0. The situation is as sketched in figure 16, or equivalently by the (near) hyperbolic curves of figure 5. Clearly there is a persistent tendency for the flow (5.11) to move α to the asymptotic orientation $\pi/4$, on a time-scale $t_o = \lambda_3^{-1} \sim 8\pi s^2/\Gamma$. The flow then serves to maintain α at the value $\pi/4$. [This effect does not show up in figures 12 and 13, which take no account of the strain field near the tip of C_1 ; it would show up if the expansion (5.2) were continued to $O(t^2)$, because this would involve the term $\mathbf{v} \cdot \nabla \mathbf{v}$ in the Navier-Stokes equation, bringing the local uniform strain flow into play.] We shall retain α explicitly in the formulæ that follow, but adopt the value $\alpha = \pi/4$ in the figures and numerical calculations.

It is interesting to note here that when $R_{\Gamma} \gg 1$ the leading-order deformation of each isovorticity contour is to an ellipse whose principal axes are rotated through an angle $\pi/4$ relative to the principal axes of strain in the plane of cross-section, this rotation being in the same sense as the velocity within the vortex (an effect first noted by Robinson & Saffman 1984). This means that in the situation under consideration here, the isovorticity contours near the tipping points may be expected to deform to ellipses with major axes parallel to the z-axis. This effect has been observed in the recent DNS investigation of Brenner *et al.* (2016), albeit in the context of the Euler equations. For the Navier-Stokes equations, the effect is prominent at modest values of $R_{\Gamma} \sim 10^2$, but disappears as $R_{\Gamma} \to \infty$, as shown in figure 3.

Using (5.4) and (5.8), the ratios $\lambda_2/|\lambda_1|$ and λ_2/λ_3 are given, correct to order ξ^2 or $(d/R)^2$, by

$$\frac{\lambda_2}{|\lambda_1|} \sim 2\xi \cos \alpha [1 - \xi(2\sin \alpha + \cos \alpha)] = \frac{d\sin 2\alpha}{R} \left[1 - \frac{d\sin \alpha(2\sin \alpha + \cos \alpha)}{R} \right], \tag{5.12}$$

$$\frac{\lambda_2}{\lambda_3} \sim 2\xi \cos \alpha [1 - \xi(2\sin \alpha - \cos \alpha)] = \frac{d\sin 2\alpha}{R} \left[1 - \frac{d\sin \alpha (2\sin \alpha - \cos \alpha)}{R} \right]. \tag{5.13}$$

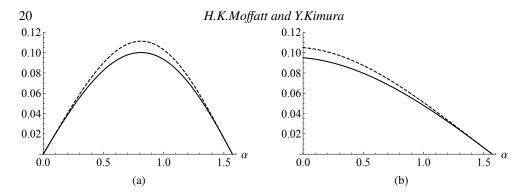


Figure 17. Dependence of $\lambda_2/|\lambda_1|$ (solid) and λ_2/λ_3 (dashed) on the angle α ($0 < \alpha < \pi/2$); (a) with d held constant at 0.1; (b) with ξ held constant at 0.05.

These ratios, equal at leading order, depend on α as shown in figure 17(a) (with d held constant as α varies), and in figure 17(b) (with $\xi = d \sin \alpha / R$ held constant). As indicated above, the positive eigenvalue λ_3 tends to deform the vortex core to elliptical form; the crucial question now is whether the core can nevertheless remain compact by the mechanism described in §2.3 if the Reynolds number R_{Γ} is sufficiently large.

Note that, from (5.8), with $\alpha = \pi/4$,

$$\lambda_3/\lambda_2 \sim (1/\sqrt{2})\xi^{-1}, \quad (\xi \ll 1).$$
 (5.14)

5.4. Rate of increase of tip curvature

We have already noted the initial increase of the tip curvature evident in figure 12(b); we now seek to determine its rate of increase. If the point $\mathbf{x}_0(\theta_1)$ on C_1 at time t = 0 moves to $\mathbf{x} = \mathbf{x}(\theta_1, t)$ at time t, then the curvature at T_1 is given by

$$\kappa(t) = \frac{|\mathbf{x}'(\theta_1, t) \times \mathbf{x}''(\theta_1, t)|}{|\mathbf{x}'(\theta_1, t)|^3} = \frac{\left[(\mathbf{x}'(\theta_1, t) \times \mathbf{x}''(\theta_1, t)) \cdot (\mathbf{x}'(\theta_1, t) \times \mathbf{x}''(\theta_1, t))^{\frac{1}{2}}}{\left[\mathbf{x}'(\theta_1, t) \cdot \mathbf{x}'(\theta_1, t) \right]^{\frac{3}{2}}},$$
(5.15)

where the dash denotes partial differentiation with respect to θ_1 . Substituting (5.2), and expanding in powers of t, we obtain

$$\kappa(t) = \left[\kappa_0 + t \left(\frac{(\mathbf{x}'_0 \times \mathbf{x}''_0) \cdot (\mathbf{v}'_0 \times \mathbf{x}''_0 + \mathbf{x}'_0 \times \mathbf{v}''_0)}{|\mathbf{x}'_0 \times \mathbf{x}''_0|^2 |\mathbf{x}'_0|^3} - \frac{3(\mathbf{x}'_0 \cdot \mathbf{v}'_0)|\mathbf{x}'_0 \times \mathbf{x}''_0|}{|\mathbf{x}'_0|^5} \right) \right] + \mathcal{O}(t^2), \quad (5.16)$$

from which it follows that

$$\frac{d\kappa}{dt}\Big|_{0} = \frac{(\mathbf{x}'_{0} \times \mathbf{x}''_{0}) \cdot (\mathbf{v}'_{0} \times \mathbf{x}''_{0} + \mathbf{x}'_{0} \times \mathbf{v}''_{0})}{|\mathbf{x}'_{0} \times \mathbf{x}''_{0}|^{2}|\mathbf{x}'_{0}|^{3}} - \frac{3(\mathbf{x}'_{0} \cdot \mathbf{v}'_{0})|\mathbf{x}'_{0} \times \mathbf{x}''_{0}|}{|\mathbf{x}'_{0}|^{5}}.$$
(5.17)

In this expression, \mathbf{x}'_0 and \mathbf{x}''_0 are evaluated at T_1 at t = 0, and are therefore simply

$$\mathbf{x}_0' = R(0, 1, 0), \quad \mathbf{x}_0'' = -R(\sin \alpha, 0, \cos \alpha),$$
 (5.18)

and, by virtue of the symmetry about $\theta_1 = \pi$, as evident in figure 11,

$$\mathbf{v}_0 = (v_{2x}, 0, v_{2z}), \quad \mathbf{v}'_0 = (0, v'_{2y}, 0), \quad \mathbf{v}''_0 = (v''_{2x}, 0, v''_{2z}). \tag{5.19}$$

Substituting in (5.17) with $\kappa_0 = R^{-1}$, we obtain

$$\frac{d\kappa}{dt}\Big|_{0} = -\kappa_{0}^{2} \left(v_{2x}^{"} \sin \alpha + 2v_{2y}^{'} + v_{2z}^{"} \cos \alpha \right). \tag{5.20}$$

With the notation $\mathbf{v_2} = (v_{2x}(\theta_1, s, \alpha), v_{2y}(\theta_1, s, \alpha), v_{2z}(\theta_1, s, \alpha))$ on C_1 , and noting that $\partial v_{2y}/\partial \theta_1 = \partial v_{2y}/\partial \theta_1$

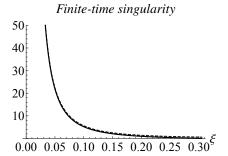


FIGURE 18. Variation of $d\kappa/dt$ as given by (5.20) in the range $0.02 \lesssim \xi \lesssim 0.3$; the black curve includes all three terms, while the dashed curve includes only the dominant $O(\xi^{-2})$ term of (5.22); the curves are virtually indistinguishable for $\xi \lesssim 0.1$.

 $\kappa_0^{-1} \partial v_{2y}/\partial y$ at T_1 , we already have (from (4.18) and (5.4)) the asymptotic results at the tipping point $\theta_1 = \pi$, as $\xi \to 0$

$$v_{2x}(\pi,\xi,\alpha) \sim -\frac{\Gamma\kappa_0}{4\pi} \left(\log \frac{4}{\xi} - 1 \right) \cos \alpha , \quad v_{2z}(\pi,\xi,\alpha) \sim \frac{\Gamma\kappa_0}{4\pi\xi} , \quad v'_{2y}(\pi,\xi,\alpha) \sim \frac{\Gamma\kappa_0}{4\pi\xi} \cos \alpha . \quad (5.21)$$

It remains to evaluate $v_{2x}^{"}$ and $v_{2z}^{"}$ to the same order. The result, after hefty analysis, is

$$v_{2x}^{\prime\prime} \sim \frac{\Gamma \kappa_0 \cos \alpha}{8\pi \xi} + O(1), \quad v_{2z}^{\prime\prime} \sim -\frac{\Gamma \kappa_0 \sin \alpha}{4\pi \xi^2} + \frac{\Gamma \kappa_0 (1 - 3\cos 2\alpha)}{8\pi \xi} + O(1).$$
 (5.22)

As expected, $v_{2x}^{"} > 0$ and $v_{2z}^{"} < 0$, as already evident in the plots of figure 11.

Returning now to (5.20), it is evident that the term $-2v'_{2y}$ tends to decrease κ as intuition might suggest; less obviously, the term $-v''_{2x} \sin \alpha$ also tends to decrease κ . However the term $-v''_{2z} \cos \alpha$ is positive and an order of magnitude larger than the other two terms of (5.20) at small ξ , and this dominant contribution provides the increase of curvature evident in figure 12, in conformity with the interpretation suggested by figure 14.

Figure 18 shows $d\kappa/dt|_{t=0}$ as given by (5.20); the solid curve includes the contributions from all three terms, while the dashed curve includes only the dominant $O(\xi^{-2})$ contribution; the two curves are virtually indistinguishable for $\xi \lesssim 0.1$ indicating that the terms $-v_{2x}'' \sin \alpha$ and $-2v_{2y}'$ really do make negligible contributions in this range to the rate-of-change of curvature. We conclude then that

$$\frac{\mathrm{d}\kappa}{\mathrm{d}t}\Big|_{0} \sim -\kappa_{0}^{2} v_{2z}^{\prime\prime} \cos \alpha \sim \frac{\Gamma \kappa_{0}^{3} \sin \alpha \cos \alpha}{4\pi \, \xi^{2}} \,, \tag{5.23}$$

to good approximation in the range $\xi \leq 0.1$.

6. Rescaling for times t > 0

So far, we have considered only the situation at time t = 0; this however has revealed the fact that, when $\xi = \kappa_0 s \leq 0.1$, the velocity field and initial deformation in the neighbourhood of the tipping points are determined solely by s, α and the curvature κ_0 of C_1 at T_1 (and C_2 at T_2). We have also found good reason to focus on the situation when $\alpha = \pi/4$. For times t > 0, the curves C_1 and C_2 are of course no longer circular, but we may reasonably assume that the behaviour in the crucial neighbourhood of the tipping points will continue to be controlled by the current values of s(t), $\alpha(t)$ and curvature $\kappa(t)$; this behaviour is then just as if C_1 and C_2 were replaced by the circles of curvature at T_1 and T_2 respectively. This 'circle-of-curvature assumption', which we now adopt, is the key assumption of the present analysis,

Let us first summarise the main results obtained so far. From (4.20) and (4.18), the velocity

components at the tip T_1 at time t = 0 are given at leading order by

$$\tilde{v}_x = \tilde{v}_{1x} + \tilde{v}_{2x} \sim \frac{\kappa_0 \Gamma}{4\pi} \left[\log \left(\frac{1}{\kappa_0 \delta} \right) + \beta - \left(\log \frac{4}{\xi} - 1 \right) \right] \cos \alpha = \frac{\kappa_0 \Gamma}{4\pi} \left[\log \left(\frac{s}{\delta} \right) + \beta_1 \right] \cos \alpha , \quad (6.1)$$

and

$$\tilde{v}_z = \tilde{v}_{1z} + \tilde{v}_{2z} \sim \frac{\kappa_0 \Gamma}{4\pi} \left[\frac{1}{\kappa_0 s} - \left\{ \log \left(\frac{4}{\kappa_0^2 s \delta} \right) + \beta \right\} \sin \alpha \right], \tag{6.2}$$

where $\beta_1 = \beta - \log 4 + 1$; for a Gaussian core, $\beta = 0.828$ and so $\beta_1 = 0.442$, and for a uniform vorticity core, $\beta = 1.136$, $\beta_1 = 0.750$. The coordinates \tilde{x} , \tilde{z} of T_1 then change initially according to the equations

$$\frac{\mathrm{d}\tilde{x}}{\mathrm{d}t}\Big|_{0} = -\frac{\mathrm{d}s}{\mathrm{d}t}\Big|_{0} = \tilde{v}_{x}, \quad \frac{\mathrm{d}\tilde{z}}{\mathrm{d}t}\Big|_{0} = \tilde{v}_{z}. \tag{6.3}$$

We have also obtained asymptotic results for the initial rate of stretching $\lambda (\equiv \lambda_2)$ and rate of increase of curvature $d\kappa/dt$ at T_1 :

$$\lambda \sim \frac{\Gamma \kappa_0^2 \cos \alpha}{4\pi \xi}, \quad \frac{d\kappa}{dt} \sim \frac{\Gamma \kappa_0^3 \sin \alpha \cos \alpha}{4\pi \xi^2}, \quad \text{at } t = 0.$$
 (6.4)

while the x and z components of the locally uniform straining flow (5.11) maintain the orientation angle at $\alpha = \pi/4$.

For t > 0, under the above circle-of-curvature assumption, these results continue to hold with $s_0 = s(0)$ and κ_0 simply replaced by s(t) and $\kappa(t)$, for so long as $\xi(t) \equiv \kappa(t)s(t) \ll 1$; in effect, it is now the circles of curvature $C_1(t)$ at T_1 and $C_2(t)$ at T_2 , each of radius $\kappa(t)^{-1}$, that fulfil the role of the initial circles C_1 and C_2 of radius $\kappa(0)^{-1}$. From (6.1) and (6.4), we then have at leading order

$$\frac{\mathrm{d}s}{\mathrm{d}t} = -\frac{\kappa\Gamma}{4\pi} \left[\log\left(\frac{s}{\delta}\right) + \beta_1 \right] \cos\alpha \,, \quad \frac{\mathrm{d}\kappa}{\mathrm{d}t} = \frac{\Gamma\kappa\sin\alpha\cos\alpha}{4\pi s^2} \,, \tag{6.5}$$

and

$$\lambda(t) = \Gamma \kappa \cos \alpha / 4\pi s \,, \tag{6.6}$$

these equations now holding for all $t \ge 0$, at least for so long as the condition $\xi(t) \ll 1$ is satisfied. From (6.2), we also have

$$\frac{\mathrm{d}z}{\mathrm{d}t} = \frac{\Gamma}{4\pi} \left[\frac{1}{s} - \kappa \left\{ \log \left(\frac{4}{\kappa^2 s \delta} \right) + \beta \right\} \sin \alpha \right]. \tag{6.7}$$

We must also consider the important question as to how the vortex core in the neighourhood of T_1 responds to the rate of stretching $\lambda(t)$ to which it is subjected. Here, the model described in §2.1 is relevant, because, under the condition $s(t)\kappa(t) \ll 1$, the vortex \mathcal{V}_1 can be considered to be nearly rectilinear, even although it is the non-zero curvature of its twin vortex \mathcal{V}_2 that gives $\lambda(t) \neq 0$. Of course, we have here the additional complication that the strain tensor is non-axisymmetric, tending to distort the vortex core from circular form, but, as discussed in §2.3, this effect is nullified at sufficiently large R_{Γ} . With $\lambda(t)$ now given by (6.6), eqn. (2.9) gives

$$\frac{\mathrm{d}\,\delta^2}{\mathrm{d}t} = \nu - \frac{\Gamma\kappa\cos\alpha}{4\pi s}\,\delta^2,\tag{6.8}$$

Together with (6.5), we have thus arrived at a third-order dynamical system describing the possible collapse to a singularity. If we non-dimensionalise with respect to length-scale $R = \kappa_0^{-1}$ and with dimensionless time $\tau = \Gamma \kappa_0^2 t$, this system is

$$\frac{\mathrm{d}s}{\mathrm{d}\tau} = -\frac{\kappa\cos\alpha}{4\pi} \left[\log\left(\frac{s}{\delta}\right) + \beta_1 \right], \quad \frac{\mathrm{d}\kappa}{\mathrm{d}\tau} = \frac{\kappa\cos\alpha\sin\alpha}{4\pi s^2}, \quad \frac{\mathrm{d}\delta^2}{\mathrm{d}\tau} = \epsilon - \frac{\kappa\cos\alpha}{4\pi s}\delta^2, \quad (6.9)$$

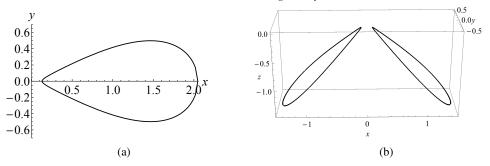


Figure 19. (a) Ovoid (7.1) with m = 0.5, d = 0.0707, and $m\kappa = 25$; (b) corresponding curves C_1' and C_2' on planes inclined at angles $\pm \pi/4$.

where $\epsilon = \nu/\Gamma = R_{\Gamma}^{-1}$. This 'tip dynamical system' controls the evolution of the tip variables $s(\tau)$, $\kappa(\tau)$ and $\delta(\tau)$. Equation (6.7) in dimensionless form

$$\frac{\mathrm{d}z}{\mathrm{d}\tau} = \frac{1}{4\pi} \left[\frac{1}{s} - \kappa \left\{ \log \left(\frac{4}{\kappa^2 s \delta} \right) + \beta \right\} \sin \alpha \right], \tag{6.10}$$

is decoupled from the system (6.9), and may be treated separately.

7. An alternative initial vorticity field

We note here that the assumed initial configuration of two circular vortices is not the only possibility. We have investigated also the situation when the initial state consists of two 'ovoidal' vortices, as shown in figure 19. The ovoid in figure 19(a) is described by the equation

$$y^{2} = m^{2}(x - d)^{2} \left[1 - m^{2}(x - d)^{2} \right] - (m\kappa)^{-2}, \quad m\kappa > 2,$$
 (7.1)

which intersects the x-axis at points

$$x = x_{1,2} = d + m^{-1} \sqrt{\frac{1}{2} \left(1 \mp \sqrt{1 - 4(m\kappa)^{-2}} \right)}.$$
 (7.2)

Figure 19(b) shows two such ovoids symmetrically placed on planes inclined at angles $\alpha = \pm \pi/4$. Near the tipping points, these ovoids are locally hyperbolic (as investigated by Kimura & Moffatt 2018b). The advantage here is that the initial separation 2s(0) and the initial tip curvature $\kappa(0)$ (non-dimensionalised by the maximum span of the ovoid in the y-direction) may be independently prescribed, i.e. $\kappa(0)$ is not restricted to be unity.

However it is still only the circle of curvature at either tipping point that is relevant when $s(0) \ll 1$; so the equations (6.9) and (6.10) are still applicable, but now with this greater freedom in the initial conditions.

8. Scaling properties of the tip dynamical system

The logarithmic term in (6.9),

$$\Lambda = \log(s/\delta) + \beta_1, \tag{8.1}$$

varies quite slowly, and some useful information can be gained by regarding it as at least approximately constant and equal to its initial value, i.e. $\Lambda \approx \Lambda_0 = \log{(s_0/\delta_0)} + \beta_1$. If then, anticipating a singularity at some time $\tau = \tau_c$, we further suppose that $s \sim (\tau_c - \tau)^p$ and $\kappa \sim (\tau_c - \tau)^q$, then the first two equations of (6.9) require that p - 1 = q and q - 1 = q - 2p, so that p = 1/2, q = -1/2. Thus we have

$$s^{2}(\tau) = s_{0}^{2}(1 - \tau/\tau_{c})$$
 and $\kappa^{-2}(\tau) = \kappa_{0}^{-2}(1 - \tau/\tau_{c})$, (8.2)

and we recognise that, at least as far as the variables $s(\tau)$ and $\kappa(\tau)$ are concerned, this is none other than Leray scaling with $ds^2/d\tau = -s_0^2/\tau_c$ and $d\kappa^{-2}/d\tau = -\kappa_0^{-2}/\tau_c$. We shall describe this as 'partial Leray scaling', because the cross-sectional scale $\delta(\tau)$ does not conform to this scaling (see below).

We shall for the moment adopt the initial condition $\kappa(0) \equiv \kappa_0 = 1$. We may then immediately estimate the singularity time τ_c from the fact that, from the second equation of (6.9), still assuming $\Lambda = \text{const.}$,

$$\tau_c \approx \frac{2\pi s_0^2}{\sin \alpha \cos \alpha} \,. \tag{8.3}$$

Substituting (8.2) in the first of (6.9), we find that this partial Leray scaling is achieved only if the initial conditions are such that

$$s_0 = \frac{\sin \alpha}{\Lambda} = \frac{\sin \alpha}{\log (s_0/\delta_0) + \beta_1}.$$
 (8.4)

This determines the required value of δ_0 to achieve this scaling:

$$\frac{\delta_0}{s_0} = \exp\left[\beta_1 - \frac{\sin\alpha}{s_0}\right]. \tag{8.5}$$

With $\alpha = \pi/4$ and $s_0 \ll 1$, this is an exceedingly small number. For example, if $s_0 = 0.01$, then $\delta_0/s_0 \approx 3.03879 \times 10^{-31}$; if $s_0 = 0.1$ (about the largest value for which the use of 'low-s asymptotics' is still just acceptable), it takes the more modest value $\delta_0/s_0 \approx 1.32139 \times 10^{-3}$.

Turning to the third equation of (6.9), this now takes the form

$$\frac{\mathrm{d}\,\delta^2}{\mathrm{d}\tau} = \epsilon - \frac{\mu}{\tau_c - \tau}\,\delta^2\,,\tag{8.6}$$

where, with $\kappa_0 = 1$,

$$\mu = \frac{\tau_c}{s_0} \frac{\cos \alpha}{4\pi} = \frac{s_0}{2\sin \alpha} \,. \tag{8.7}$$

This is precisely as in §2.1, where we found a significant change of behaviour when μ increases through the critical value $\mu=1$; there, Leray scaling for δ was possible only for $\mu>1$ and for a particular choice of δ_0^2 . But here, with $\alpha=\pi/4$ and $s_0\ll 1$, we are definitely in the range $\mu<1$, so Leray scaling for δ is not possible, and indeed the indications are that δ^2 must plunge towards zero as $\tau\to\tau_c$ like $(1-\tau/\tau_c)^\mu$ (cf. (2.10)). When $\alpha=\pi/4$, $\mu\approx0.7071s_0$, and this plunge is sharp and sudden.

We have yet to determine an appropriate value of ϵ . If we adopt the reasonable condition that $d \delta^2/d\tau$ be negative at $\tau = 0$, this requires that

$$\epsilon < \epsilon_c = \frac{\cos \alpha}{4\pi} \left(\frac{\delta_0}{s_0}\right)^2 s_0 \,, \tag{8.8}$$

again an exceedingly small number. With $\alpha = \pi/4$ and $s_0 = 0.01$ as above, $\epsilon_c = 5.196 \times 10^{-65}$, the corresponding Reynolds number being $R_{\Gamma} \approx 2 \times 10^{64}$. [This may seem unduly large, but it is of course small compared with the value $R_{\Gamma} = \infty$ adopted in investigations that focus exclusively on Euler evolution!]

9. Numerical treatment of the tip dynamical system

First, we verify numerically the correctness of the partial Leray scaling found in §8. Figure 20(a) shows the function $s^2(\tau)$ found from numerical solution of (6.9); here, we have chosen

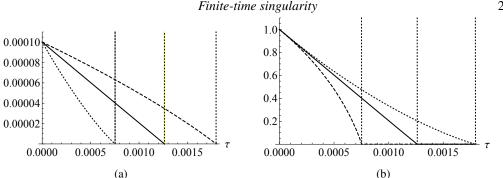


FIGURE 20. (a) Curves of $s^2(\tau)$ for three initial values of δ_0 , with $s_0 = 0.01$ and $\epsilon \ll \epsilon_c$ in each case: $\delta_0 = \delta_{0c} = 3.03879 \times 10^{-33}$ (solid), $10^{13}\delta_{0c}$ (dotted), and $10^{-33}\delta_{0c}$ (dashed); (b) corresponding curves of $\epsilon^{-2}(\tau)$.

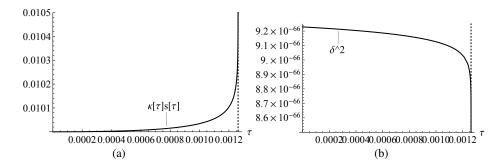


FIGURE 21. With $s_0 = 0.01$ as in figure 20, this figure shows (a) the product $\kappa(\tau)s(\tau)$ which would be constant under exact Leray scaling; the increase near $\tau = \tau_c$ is due to the weak variation of the logarithmic factor Λ ; it was not possible, within the computational resolution available, to determine the extent of this increase; (b) the decrease of $\delta^2(\tau)$, showing the beginning of the plunge towards zero; here only an 8% reduction is visible; again, within the computational limits, it was not possible to determine the true limiting behaviour.

 $s_0 = 0.01$ so that the asymptotic results for $s_0 \ll 1$ are reliable, and in each case, we have chosen $\epsilon \ll \epsilon_c$, where ϵ_c is given by (8.8). Actually, provided this condition is satisfied, the results are very insensitive to variation of ϵ down to the limit $\epsilon = 0$. The black curve corresponds to the critical theoretical value $\delta_0 = \delta_{0c} = 3.03879 \times 10^{-31} s_0$ for Leray scaling, and it is indeed a straight line. It intersects the axis s = 0 at $\tau = \tau_c = 0.00126257$, which may be compared with the theoretical value $\tau_c = 4\pi s_0^2 = 0.00125664$; the small difference is due to the weak variation of the parameter Λ . The dashed and dotted curves correspond to very different values of δ_0 far removed from δ_{0c} : $\delta_0 = 10^{13} \delta_{0c}$ and $10^{-33} \delta_{0c}$ respectively. Here, the curvature, convex and concave respectively, indicates departure from partial Leray scaling. Figure 20(b) shows corresponding curves for $\kappa^{-2}(\tau)$, again a straight line for $\delta_0 = \delta_{0c}$. Here, the departure from partial Leray scaling in the dashed and dotted curves appears more marked.

Even for $\delta_0 = \delta_{0c}$, the partial Leray scaling is not perfect, as can be seen from the curve of $\kappa(\tau)s(\tau)$ shown in figure 21(a); this should be constant on the basis of exact Leray scaling, but it shows a significant increase near $\tau = \tau_c$; this is associated with the fact that Λ is not exactly constant — the logarithm varies significantly with the dramatic increase of s/δ as $\tau \to \tau_c$. This increase occurs when δ plunges towards zero; the beginning of this plunge is shown in figure 21(b) which shows an $\sim 8\%$ decrease in δ^2 ; it is difficult to visualise more than this, because, when $s_0 = 0.01$, the plunge is so steep that it cannot be resolved numerically. For this reason it is necessary to examine more closely the behaviour of solutions of the system (6.9) as $\tau \to \tau_c$, as done in the following section.

10. Asymptotics as $\tau \to \tau_c$

In the limiting situation $\tau_c - \tau \ll \tau_c$, we may assume that the term ϵ in the third equation of the system (6.9) is negligible compared with the term $\kappa \delta^2 \cos \alpha/4\pi s$, which is after all responsible for the plunge towards zero. The system then takes the asymptotic form

$$\frac{\mathrm{d}s}{\mathrm{d}\hat{\tau}} = -\kappa \Lambda_1, \quad \frac{\mathrm{d}\kappa}{\mathrm{d}\hat{\tau}} = \frac{\kappa \sin \alpha}{s^2}, \quad \frac{\mathrm{d}\delta^2}{\mathrm{d}\hat{\tau}} = -\frac{\kappa}{s}\delta^2, \tag{10.1}$$

where $\hat{\tau} = \tau \cos \alpha / 4\pi$ and Λ_1 is the value of Λ during this limit period. Remarkably, this system admits the similarity solution

$$s \sim s_1 (1 - \hat{\tau}/\hat{\tau}_c)^{1/2}, \quad \kappa \sim \kappa_1 (1 - \hat{\tau}/\hat{\tau}_c)^{-1/2}, \quad \delta \sim \delta_1 (1 - \hat{\tau}/\hat{\tau}_c)^{1/2},$$
 (10.2)

with $\Lambda_1 = \log[s_1/\delta_1] + \beta_1$. In fact, the three equations of (6.9) then give respectively

$$\frac{s_1}{2\hat{\tau}_c} = \kappa_1 \Lambda_1, \quad \frac{1}{2\hat{\tau}_c} = \frac{\sin \alpha}{s_1^2}, \quad -\frac{\delta_1^2}{\hat{\tau}_c} = -\frac{\kappa_1 \delta_1^2}{s_1},$$
 (10.3)

from which we deduce

$$\hat{\tau}_c = \frac{s_1}{\kappa_1} = \frac{s_1^2}{2\sin\alpha},\tag{10.4}$$

and so, with $\alpha = \pi/4$,

$$s_1 \kappa_1 = 2 \sin \alpha = \sqrt{2}. \tag{10.5}$$

It follows also that

$$\Lambda_1 \equiv \log \left[\frac{s_1}{\delta_1} \right] + \beta_1 = \frac{\sin \alpha}{\kappa_1 s_1} = \frac{1}{2}, \quad \text{so} \quad \delta_1 / s_1 = e^{-[0.5 - \beta_1]} = 0.943367.$$
(10.6)

This is therefore the limiting value of $\delta(\tau)/s(\tau)$ at $\tau = \tau_c$ irrespective of the initial conditions at $\tau = 0$.

It is apparent therefore that there are two stages in the collapse process: first a stage during which $\kappa(\tau)$ and $s(\tau)$ are given by (8.2), and

$$\delta^2(\tau) \approx \delta^2(0)(1 - \tau/\tau_c)^{\mu}, \quad \text{with} \quad \mu = s_0/2\sin\alpha. \tag{10.7}$$

This stage ends when $\delta^2 \sim s^2 \approx s_0^2 (1 - \tau/\tau_c)$. Using (8.3), this gives

$$\tau_c - \tau \sim \frac{2\pi s_0^2}{\sin \alpha \cos \alpha} \exp\left[\frac{2}{1-\mu} \left(\beta_1 - \frac{\sin \alpha}{s_0}\right)\right] = \tau_1, \text{ say.}$$
 (10.8)

At this 'changeover' stage, exact Leray scaling as described by (10.2) becomes established and persists until the singularity time $\tau = \tau_c$. With $s_0 = 0.01$, (10.8) gives $\tau_1 = 2.49300 \times 10^{-61} \tau_c$; it is easy to see why computation fails to resolve this changeover.

11. Tipping point trajectories

When s and κ are given by the partial-Leray-scaling results (8.2) and (8.5), the motion of the tipping points (\tilde{x}, \tilde{z}) are determined from (8.2) and (6.10) by \dagger

$$\frac{\mathrm{d}\tilde{x}}{\mathrm{d}\tau} = \pm \frac{s_0}{2\tau_c} \left(1 - \frac{\tau}{\tau_c} \right)^{-1/2}, \quad \frac{\mathrm{d}\tilde{z}}{\mathrm{d}\tau} = \frac{1}{4\pi} \left[\frac{1}{s} - \kappa \left\{ \log \left(\frac{4}{\kappa^2 s \delta} \right) + \beta \right\} \sin \alpha \right]. \tag{11.1}$$

† This speed variation is such as to conveniently overcome Zeno's paradox "There is no motion, because that which is moved must arrive at the middle before it arrives at the end, and so *ad infinitum*." (Aristotle *Physics* 239b 11-13)



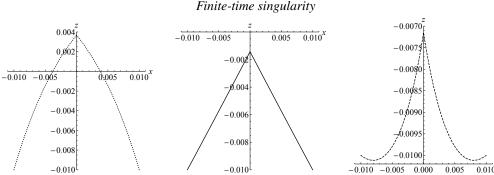


FIGURE 22. Tipping point trajectories: in each case $\alpha = \pi/4$, $s_0 = 0.01$, $\epsilon \ll \epsilon_c$, and the trajectories start from $(\mp 0.01, -0, 01)$; (a) $\delta_0 = 3.03879 \times 10^{-20}$; (b) the critical case of Leray scaling $\delta_0 = 3.03879 \times 10^{-33}$ when the trajectories are almost straight lines, with gradients $\sim \pm 0.85$; (c) $\delta_0 = 3.03879 \times 10^{-66}$; this is so small that the condition (4.22) is not satisfied, and the tipping points initially move downwards; from (6.10), there is a turning point in this case (where $dz/d\tau = 0$) at $\tau/\tau_c \approx 0.31$.

(b)

Hence, with $\alpha = \pi/4$,

$$\frac{\mathrm{d}\tilde{z}}{\mathrm{d}\tilde{x}} = \pm \frac{\tau_c}{2\pi s_0^2} \left(1 - \Lambda_2 \,\kappa_0 s_0 \,\sin\alpha \right) = \pm \left(2 - \sqrt{2} \,\kappa_0 s_0 \,\Lambda_2 \right),\tag{11.2}$$

where, after simplification using (8.5),

$$\Lambda_2 = \log[4/\kappa^2 s \, \delta] + \beta = \sin \alpha / s_0 - 2 \log \kappa_0 s_0 + 4 \log 2 - 1. \tag{11.3}$$

Hence the tipping points which start from $(\mp s_0, s_0)$ move on the straight lines

$$\tilde{z} + s_0 = \pm (2 - \sqrt{2} \kappa_0 s_0 \Lambda_2) (\tilde{x} \pm s_0),$$
 (11.4)

which intersect at time $\tau = \tau_c$ at the 'singularity point'

$$(\tilde{x}_s, \tilde{z}_s) = (0, -s_0 + s_0 (2 - \sqrt{2} \kappa_0 s_0 \Lambda_2)).$$
 (11.5)

For s=0.01, this evaluates to $\tilde{z}_s=-0.0015532$, and the straight-line trajectories meet at an angle of 131.85°. (Note that this angle of intersection is not $\pi/2$, and there is no contradiction here because the tipping point trajectories are quite distinct from the projection at any time $\tau \leq \tau_c$ of C_1 and C_2 on the plane y=0; this is related to the distinction between Lagrangian and Eulerian descriptions.)

When the initial conditions are not compatible with partial Leray scaling, the trajectories can be determined by solving (6.9) together with (6.10), and constructing parametric plots of $(\pm \tilde{x}(\tau), \tilde{z}(\tau))$. The results corresponding to the three cases of figure 20 are shown in figure 22. As expected from the above argument, the trajectories for case (b) of partial Leray scaling $(\delta_0 = 3.03879 \times 10^{-33} = \delta_{0c})$ are indeed straight lines. For case (a) $(\delta_0 = 10^{13}\delta_{0c})$, the curves are significantly curved, but still meet the axis at a finite angle. For case (c) $(\delta_0 = 10^{-33}\delta_{0c})$, they are even more curved, and they initially slope downwards because the condition (4.22) is not satisfied; however there is a turning point when $dz/d\tau = 0$ (here at $\tau/\tau_c \approx 0.31$, and they then move upwards, meeting the z-axis at a smaller nonzero angle when $\tau = \tau_c$.

12. Evolution towards a singularity

With the choice s(0) = 0.05, (10.8) gives the more reasonable value $\tau_1 = 3.31652 \times 10^{-12}$; as pointed out earlier, this is within the range where it is still reasonable to use the results of the low-s asymptotics leading to the system (6.9). With this choice, the behaviour at the changeover

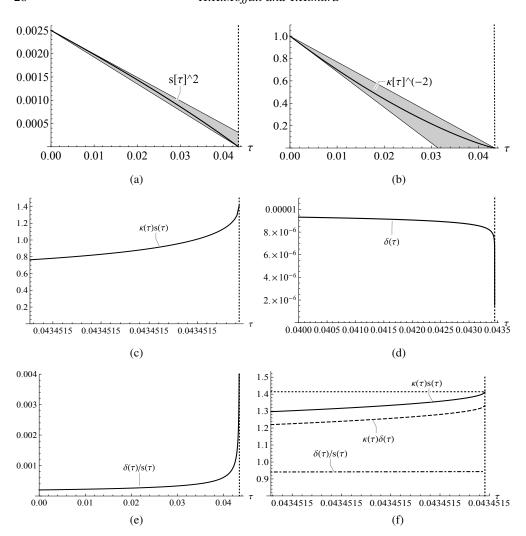


Figure 23. Numerical solution of the system (6.9) for the vortex separation parameter $s(\tau)$, core size $\delta(\tau)$, and curvature $\kappa(\tau)$ for $0 < \tau < \tau_c \approx 0.0434515450$ (marked in all panels by the vertical dotted line); s(0) = 0.05, $\delta(0) = 10^{-5}$, $\kappa(0) = 1$, $\epsilon = 10^{-20}$; (a) $s(\tau)^2$ (solid curve) decreases to zero, with small negative curvature; (b) $\kappa(\tau)^{-2}$ decreases to zero, with significant positive curvature; (c) $\kappa(\tau)s(\tau) \equiv \xi(\tau)$ increases near $\tau = \tau_c$ but is actually bounded (see panel (f)); (d) $\delta(\tau)$ initially decreases slowly but plunges towards zero for $\tau \gtrsim 0.04$; (e) $\delta(\tau)/s(\tau)$ increases rapidly near $\tau = \tau_c$, but remains bounded; (f) evolution of $\kappa(\tau)s(\tau)$ (solid), $\kappa(\tau)\delta(\tau)$ (dashed) and $\delta(\tau)/s(\tau)$ (dash-dotted) in the interval $(1-10^{-11})\tau_c < \tau < \tau_c$ extremely close to τ_c ; the level $\sqrt{2}$ is indicated by the horizontal dotted line. The limiting values are $\kappa(\tau_c)s(\tau_c) = 1.414213$, $\kappa(\tau_c)\delta(\tau_c) = 1.334122$, $\delta(\tau_c)/s(\tau_c) = 0.943367$.

time and as $\tau \to \tau_c$ can be resolved numerically. Figure 23 shows results of numerical integration of the system (6.9) when s(0) = 0.05. We also take $\delta(0) = 10^{-5}$, deliberately much greater than the value $\sim 5.6 \times 10^{-8}$ for which partial Leray scaling would apply.

The first panel (a) shows a decrease to zero of $s(\tau)^2$, almost linear with concave curvature as for the dashed curve in figure (20)(a); this falls to zero at $\tau = \tau_c \approx 0.043\,451\,545$, the singularity time marked by the vertical dotted line (the line that cannot be crossed). It lies entirely in the shaded area between two straight lines, the upper one being tangent to the curve at $\tau = 0$. Panel

(b) shows $\kappa(\tau)^{-2}$, which similarly decreases to zero, the departure from linear behaviour being much more marked.

Panel (c) shows the product $\kappa(\tau)s(\tau)$, which increases slowly over much of the range but rapidly near $\tau = \tau_c$. Panel (d) shows $\delta(\tau)$, which decreases slowly over much of the range, but plunges towards zero for $\tau \gtrsim 0.0433$. Panel (e) shows $\delta(\tau)/s(\tau)$ which increases very slowly over much of the range, but rapidly for $\tau \gtrsim 0.04$. Panel (f) shows $\kappa(\tau)s(\tau)$, $\kappa(\tau)\delta(\tau)$ and $\delta(\tau)/s(\tau)$ in an extremely small left-neighbourhood $(1-10^{-11})\tau_c < \tau \le \tau_c$ of τ_c , where each of these quantities reaches a limiting value (1.414213, 1.334122 and 0.943367 respectively) in almost perfect agreement with the values obtained from the local Leray similarity solution obtained above in §10.

Note that, since $\xi(\tau) \equiv \kappa(\tau)s(\tau)$ increases with increasing τ , the ratio λ_3/λ_2 as given by (5.14) decreases, so the condition (2.23), $\epsilon_1 \equiv c\epsilon \ll 1$, is satisfied for all τ if satisfied at $\tau = 0$.

13. The singularity question

Although it is clear from the foregoing analysis that we have a Biot-Savart singularity, this cannot be claimed as a Navier-Stokes singularity, because the apparent limiting value of the ratio $\delta(\tau_c)/s(\tau_c)\approx 0.943\,367$, although less than unity, is inconveniently large for validity of the Biot-Savart description. The ratio δ/s increases inexorably from its initial low level (0.0002 in figure 23(e)), and the Biot-Savart description is reasonable only for so long as $\delta/s\lesssim 0.1$, say. For the initial conditions $s(0)=0.05, \delta(0)=10^{-5}, \kappa(0)=1$, as in figure 23, the value $\delta/s=0.1$ is attained at $\tau=\tau_{0.1}\approx .999\,999\tau_c$ (actually $\delta(\tau_{0.1})/s(\tau_{0.1})\approx 0.099$), and presumably some detectable reconnection of the vortices begins soon after this stage is reached, as anticipated in the 'tent model' of Kimura & Moffatt (2018b). At this stage, some of the circulation $\pm\Gamma$ in the vortices is stripped away in reconnected vorticity flux; it will then be necessary to consider in detail the nature of the reconnection process.

14. An Euler singularity

Before considering this final viscous stage of evolution, it may be useful first to consider the Euler-evolution situation for which we simply set $\nu=0$ (equivalently $\epsilon=0$). Here, we may for definiteness suppose that the vorticity ω is uniform over the cross-section of the vortex, so that $\pi \delta^2 \omega = \Gamma = \text{const.}$ For this vorticity distribution, the parameters β and β_1 take the modified values

$$\beta = 1.136, \quad \beta_1 = 0.750.$$
 (14.1)

The asymptotic analysis of §10 still applies, but now

$$\delta_1/s_1 = e^{-[0.5 - \beta_1]} \approx 1.28403.$$
 (14.2)

Computation confirms this asymptotic value (figure 24) with reasonable accuracy; in fact, the computed limiting values are $\kappa(\tau_c)s(\tau_c) = 1.40608$, $\kappa(\tau_c)\delta(\tau_c) = 1.80543$, $\delta(\tau_c)s(\tau_c) = 1.28401$.

The strain field at the tipping point T_1 is still given by (5.7), with eigenvalues (5.8). This strain field initially distorts the vortex core at T_1 to elliptic form, with major axis in the z-direction. As the two vortices approach, they do not remain elliptic, because the strain field in the neighbourhood of each vortex is no longer uniform. The analogous two-dimensional steady problem was solved by Pierrehumbert (1980) (with a small correction by Saffman & Tanveer 1982), who showed how the shape changes as the parameter δ/s increases. The limiting value for steady flow is $\delta/s = 2.16$, corresponding to the situation when the vortices are in contact on the plane x = 0. Our critical value $\delta(\tau_c)/s(\tau_c) \sim 1.28$ gives a vortex pair whose boundaries are close to that corresponding to the value $\delta/s = 1.22$ shown in figure 25; this is one of the values for which

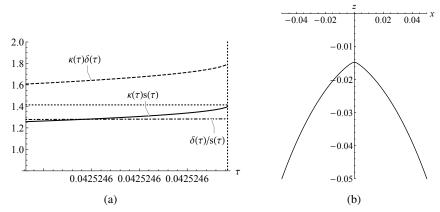


Figure 24. Euler evolution: (a) asymptotic behaviour of $\kappa(\tau)s(\tau)$, $\kappa(\tau)\delta(\tau)$ and $\delta(\tau)/s(\tau)$ as $\tau \to \tau_c \approx 0.042\,524\,599\,087$, for $(1-10^{-11})\tau_c < \tau < \tau_c$, computed from (6.9) with $\beta = 1.136$, $\beta_1 = 0.750$, and with initial conditions s(0) = 0.05, $\delta(0) = 10^{-5}$, $\kappa(0) = 1$, and with $\alpha = \pi/4$ and $\epsilon = 0$; the abscissa is not resolved; (b) corresponding trajectories of the tipping points.

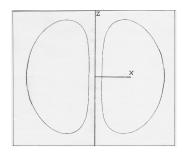


Figure 25. Vortex pair at parameter value $\delta/s = 1.22$; δ is defined so that the enclosed area is $\pi\delta^2$, and 2s is the distance between the two centres of vorticity. [Adapted from Pierrehumbert 1980.]

the shape was computed by Pierrehumbert (1980); for our problem, this value is attained when $\tau \approx (1-1.5\times 10^{-10})\,\tau_c$. Our vortices are of course curved out of the plane y=0; but we conjecture that they will evolve until $\delta/s\approx 1.28$ and will then continue to shrink at this fixed ratio to a singularity at the finite time $\tau=\tau_c$. This is on the reasonable assumption that the equations (6.9) do continue to hold during this final stage, reasonable because the essential mechanisms of reduction of $s(\tau)$, increase of $\kappa(\tau)$ and decrease of $\delta(\tau)$, all associated with the curvature of the vortex pair in the y-direction, continue to operate; of course it is the volume form of the Biot-Savart law (rather than its line-integral form) that should be used in order to confirm this. Nevertheless, our claim is that this establishes a clear route to a possible finite-time Euler singularity.

We note that Habibah *et al.* (2018) have recently developed an asymptotic theory for vortex-pair propagation in powers of the parameter $\hat{\epsilon} = \delta/s$, and have shown that the speed of propagation of the pair is given by the beautifully simple formula $U = \Gamma/4\pi s + \hat{\epsilon}^2 Q_2/2s^3$, where Q_2 is the strength of the quadrupole at $O(\hat{\epsilon}^2)$ associated with the elliptical deformation of each vortex; in other words, the speed is slightly increased as a result of this deformation. They show streamlines and vorticity contours for $\hat{\epsilon} = 0.3$, which, even for this relatively low value, exhibit a slight flattening of each vortex on the side near to the central plane.

15. Discussion and conclusions

The analysis of this paper has built on two key ideas developed in §2: first, that a Burgers-type stretched vortex can exhibit a finite-time singularity despite the smoothing action of viscosity if the imposed rate of stretching is proportional to $(t_c - t)^{-1}$, where t_c is an artificially imposed singularity time; and second, that the Gaussian core of such a vortex can resist deformation and remain compact provided the vortex Reynolds number $R_{\Gamma} = \Gamma/\nu$ is large enough.

On this basis, we have analysed the evolution of two initially circular vortices of radius R propagating towards each other on planes tilted at angles $\pm \alpha$ to the symmetry plane x = 0, at $R_{\Gamma} \equiv \epsilon^{-1} \gg 1$. We assumed that $0 < \delta \ll s \ll R \equiv \kappa_0^{-1}$, where 2s is the separation of the 'tipping points' of the vortices and δ the initial scale of the Gaussian vortex cores; under these circumstances, we obtained an exact expression for the velocity field induced by either vortex, and found its asymptotic behaviour (for small $\xi \equiv \kappa_0 s$) near the tipping points. We then argued that, for t > 0, the local evolution is governed by the separation $s(\tau)$, tip curvature $\kappa(\tau)$ and core radius $\delta(\tau)$ as these develop in dimensionless time $\tau = (\Gamma/R^2)t$, and we showed that the angle α tends to $\pi/4$ under the action of the induced strain field near each tipping point. In this way, we derived the dynamical system (6.9). The solution showed an approach to a Biot-Savart singularity at a finite time τ_c as shown in figure 23, with approximate 'partial Leray scaling' of the variables $s(\tau)$ and $\kappa(\tau)$, but with a breakdown of the assumptions $\delta \ll s \ll \kappa^{-1}$ in the very final stage of evolution. Conditions for partial Leray scaling were determined, and it was shown that similar scaling for $\delta(\tau)$ is not possible for so long as $\kappa(\tau)s(\tau) \ll 1$. However, exact full Leray scaling is achieved in the asymptotic limit $\tau \to \tau_c$, as described in §10. The trajectories of the tipping points were determined in §11; they meet at a finite angle at the point of singularity.

In §14, we considered the Euler flow situation ($\epsilon = 0$), drawing on results of Pierrehumbert (1980) concerning vortex-pair evolution. Although the vorticity is now spread uniformly over a finite vortex core, we argue that the dynamical system (6.9) remains valid (possibly with change of numerical coefficients) with 2s now interpreted as the distance between the two centres of vorticity, and $\pi\delta^2$ as the area of each 'vortex patch'. The same mechanisms that decrease s and s and increase s (due to the curvature of the vortices in the s-direction) are still present, and this justifies our conjecture that this system will indeed collapse to an Euler singularity.

A number of points in the analysis deserve particular attention, and point the way to possible future investigations:

- (i) Our key assumption has been that progress towards a singularity is controlled by the three variables $s(\tau)$, $\kappa(\tau)$ and $\delta(\tau)$. This 'circle-of-curvature assumption' is supported by the fact that the resulting dynamical system (6.9) yields scaling for $s(\tau)$ close to the Leray scaling $(t_c t)^{1/2}$ that has been found in a number of previous Biot-Savart computations. We describe this as 'partial Leray scaling' because it does not apply to $\delta(\tau)$. For particular tuning of the initial value $\delta(0)$ of δ , we have found that this partial Leray scaling is exact.
- (ii) Nevertheless, the question arises as to whether torsion of the vortex tubes (due to distortion out of planes parallel to $x = \pm z$) may also have an influence on the evolution near the tipping points. For our configuration, this torsion is antisymmetric in the variable y (and zero at the tipping points), so is unlikely to affect this evolution. Torsion is coupled with internal twist of the vortex tubes, and, as described in §2.2, is attenuated by the stretching of the tubes. We believe that this torsion is the source of Kelvin waves that propagate away from the reconnection region, as observed in some Biot-Savart computations; the symmetries (3.5) and (3.6) that we have imposed do not however permit the Kelvin-wave instability. A stability analysis of the flow in the tipping-point region would perhaps be amenable to numerical treatment.
- (iii) We have argued that there is always a tendency to restore the angle α to the value $\pi/4$, due to the rate-of strain at the tipping point. This is hard to reconcile with Biot-Savart computations like that shown in figure 1, and the initial deformation shown in figure 12, which show a tendency

for α to decrease from $\pi/4$. The footnote on p. 19 provides a partial explanation for this apparent disagreement. It could be that the equilibrium angle is achieved as a compromise between the rapid extension in the z-direction and the very local restoring rate-of-strain field. A smaller value of α could easily be assumed in the analysis, without changing the qualitative nature of the results; further analysis could shed light on this.

- (iv) We have argued that core flattening is very limited if the Reynolds number is very high much higher than has been achieved in direct numerical simulations. Core flattening may however become more marked when δ/s increases to order unity, irrespective of Reynolds number; use of the volume form of the Biot-Savart law (rather than the line-integral form) might shed light on this also. We may note that core-flattening cannot occur for quantised vortices in liquid helium; moreover, in this context δ is constant, and s must decrease until $s \sim \delta$, when quantum reconnection occurs, as described by Bewley *et al.* (2008).
- (v) As δ/s increases to O(1), the parameter $\xi \equiv \kappa s$ does so also, as evident in figure 23(c) and (f), and §10. The small- ξ asymptotic expressions that we have used to obtain equations (6.9) must therefore fail, and should be replaced by the exact expressions for velocity, rate of stretching, and rate of increase of curvature in terms of elliptic integrals, as obtained in §§4 and 5 (e.g. (4.15) for v_{2x}). This makes the system (6.9) much more complicated, but is unlikely to change the qualitative character of the solutions. Again this deserves further investigation.
- (vi) As we have pointed out, and as recognised in previous investigations, the Biot-Savart approach breaks down as and when the parameter δ/s increases to order unity. At this stage, the two vortices begin to overlap, and the onset of reconnection is inevitable. The incident flux of vorticity Γ then splits into surviving flux $\Gamma_s(\tau) \equiv \gamma(\tau)/\Gamma$ and reconnected flux $\Gamma_r(\tau)$. In principle it is still possible that a Navier-Stokes singularity could occur if $\omega_m(\tau) \equiv \gamma(\tau)/\delta(\tau)^2$ were to increase without limit as $\tau \uparrow \tau_c$. This reconnection process is the subject of a follow-up paper in preparation.

Since the configuration that we have studied is generally agreed to be the most favourable for the development of a Navier-Stokes singularity, it seems well worth pursuing the implications of the simplified dynamical-system approach that we have developed in this paper. Through this, we have succeeded in explaining how the Biot-Savart evolution can be governed by partial Leray scaling if the initial conditions are well tuned, and we have provided strong evidence that an Euler finite-time singularity can occur with the geometry considered. This must remain conjectural at present; it will require further investigation that will again need to use the volume-integral form of the Biot-Savart law rather than its line-integral limit.

YK acknowledges support from JSPS KAKENHI Grant Numbers JP18H04443, JP24247014, JP16H01175. We acknowledge use of *Mathematica* for the algebraic manipulations and plotting routines used throughout this paper. We are grateful to three referees, whose helpful comments have led to significant improvements in the presentation.

REFERENCES

ABRAMOWITZ, M. & STEGUN, I. A., ed. 1964 Handbook of Mathematical Functions. Dover, New York.

Beale, J. T., Kato, T. & Majda, A. 1984 Remarks on the breakdown of smooth solutions for the 3D Euler equations. *Commun. Math. Phys.* **94**, 61, https://doi.org/10.1007/BF01212349.

Bewley, G. P., Paoletti, M. S., Sreenivasan, K. R. & Lathrop, D. P. 2008 Characterization of reconnecting vortices in superfluid helium. *Proc. Nat. Acad. Sci.* 105, 13707–13710.

Boué, L., Khomenko, D., L'vov, V. S. & Procaccia, I. 2013 Analytic solution of the approach of quantum vortices towards reconnection. *Phys Rev Lett* 111, 145302.

Brenner, M. P., Hormoz, S. & Pumir, A. 2016 Potential singularity mechanism for the Euler equations. *Phys. Rev. Fluids* 1, 084503.

- Bustamante, M. D. & Kerr, R. M. 2008 3D Euler about a 2D symmetry plane. *Physica D* **237** (14), 1912 1920
- CAFFARELLI, L., KOHN, R. & NIRENBERG, L. 1982 Partial regularity of suitable weak solutions of the Navier-Stokes equations. Commun. Pure Appl. Math. 35, 771–831.
- Constantin, P., Fefferman, C. & Majda, A. J. 1996 Geometric constraints on potentially singular solutions for the 3-D Euler equations. *Comm. Partial Diff. Eqns.* 21 (3-4).
- Deng, J., Hou, T. Y. & Yu, Xinwei 2005 Geometric properties and nonblowup of 3D incompressible Euler flow. *Comm. Partial Diff. Eqns.* **30** (1-2), 225–243.
- Doering, C. R. 2009 The 3D Navier-Stokes problem. Annu. Rev. Fluid Mech. 41, 109-128.
- Eggers, J. & Fontelos, M. A. 2015 Singularities: Formation, Structure, and Propagation. Cambridge University Press.
- ESCAURIAZA, L, SEREGIN, G A & ŠVERÁK, V. 2003 $L_{3,\infty}$ -solutions of the Navier-Stokes equations and backward uniqueness. *Russian Math. Surveys* **58**, 211–261.
- FEFFERMAN, C. L. 2006 The Millennium Prize Problems, pp. 57-70. American Mathematical Society.
- Foias, C., Hoang, L. & Saut, J.-C. 2017 Navier and Stokes meet Poincaré and Dulac. https://arXiv:1711.07184v1.
- Foias, C. & Temam, R. 1989 Gevrey class regularity for the solutions of the Navier-Stokes equations. *J. Functional Analysis* 87 (2), 359 369.
- Навіван, U., Nakagawa, H. & Fukumoto, Y. 2018 Finite-thickness effect on speed of a counter-rotating vortex pair at high Reynolds numbers. *Fluid Dyn. Res.* **50**, 031401.
- HORMOZ, S. & BRENNER, M. P. 2012 Absence of singular stretching of interacting vortex filaments. J. Fluid Mech. 707, 191–204.
- Hou, T. & Li, R. 2006 Dynamic depletion of vortex stretching and non-blowup of the 3-D incompressible Euler equations. *J Nonlinear Sci.* **16**, 639–664, dOI: 10.1007/s00332-006-0800-3.
- Hou, T. Y. & Li, R. 2008 Blowup or no blowup? The interplay between theory and numerics. *Physica D: Nonlinear Phenomena* **237** (14), 1937–1944, Euler Equations: 250 Years On.
- Kerr, R. M. 2005a Velocity and scaling of collapsing Euler vortices. *Phys. Fluids* 17, 075103, https://doi.org/10.1063/1.1905183.
- Kerr, R. M. 2005b Vortex collapse and turbulence. Fluid Dyn. Res. 36 (4), 249 260.
- KERR, R. M. & Hussain, F. 1989 Simulation of vortex reconnection. Physica D 37 (1), 474-484.
- Kida, S., Takaoka, M. & Hussain, F. 1991 Collision of two vortex rings. J. Fluid Mech. 230, 583-646.
- Kimura, Y. & Moffatt, H. K. 2018a Scaling properties towards vortex reconnection under the Biot-Savart law. Fluid Dyn. Res. 50, 011409.
- Kimura, Y. & Moffatt, H. K. 2018b A tent model of vortex reconnection under Biot-Savart evolution. *J. Fluid Mech.* **834**, R1, doi=10.1017/jfm.2017.769.
- Kleckner, D. & Irvine, W.T.M. 2013 Creation and dynamics of knotted vortices. *Nat Phys* **9** (4), 253–258. Lemarié-Rieusset, P. G. 2016 *The Navier-Stokes problem in the XXIst century*.. CRC Press, Taylor and Francis Group, Chapman & Hall.
- Leray, J. 1934 Sur un liquide visqueux emplissant l'espace. Acta Mathematica 63, 193-248.
- Lin, S. J. & Corcos, G. M. 1984 The mixing layer: deterministic models of a turbulent flow. Part 3. The effect of plane strain on the dynamics of streamwise vortices. *J. Fluid Mech.* **141**, 139–178.
- McKeown, R., Ostilla-Monico, R., Pumir, A., Brenner, M.P. & Rubinstein, S.M. 2018 A cascade leading to the emergence of small structures in vortex ring collisions. arXiv:1802.09973v2 [physics.flu-dyn].
- MOFFATT, H. K. 1969 The degree of knottedness of tangled vortex lines, J. Fluid Mech. 35, 117-129.
- MOFFATT, H. K. 2000 The interaction of skewed vortex pairs: a model for blow-up of the Navier-Stokes equations. *J. Fluid Mech.* **409**, 51–68.
- Moffatt, H. K., Kida, S. & Ohkitani, K. 1994 Stretched vortices the sinews of turbulence; large-Reynolds-number asymptotics. *J. Fluid Mech.* **259**, 241–264.
- MOFFATT, H. K. & RICCA, R. L. 1992 Helicity and the Călugăreanu invariant. *Proc. Roy. Soc. A* **439**, 411–429. NEU, J. 1984 The dynamics of stretched vortices. *J. Fluid Mech.* **143**, 253–276.
- PIERREHUMBERT, R. T. 1980 A family of steady, translating vortex pairs with distributed vorticity. *J. Fluid Mech.* **99**, 129144.
- Pumir, A. & Siggia, E. D. 1987 Vortex dynamics and the existence of solutions to the Navier-Stokes equations. *Phys. Fluids* **30**, 1606–1626.
- ROBINSON, A. C. & SAFFMAN, P. G. 1984 Stability and structure of stretched vortices. *Stud. Appl. Math.* **70** (2), 163–181.

- SAFFMAN, P. G. 1970 The velocity of viscous vortex rings. Stud. Appl. Maths. 49, 371–380.
- SAFFMAN, P. G. & TANVEER, S. 1982 The touching pair of equal and opposite uniform vortices. *Phys. Fluids* **25**, 1929–1930.
- Scheeler, M. W., van Rees, W. M., Kedia, H., Kleckner, D. & Irvine, W. T. M. 2017 Complete measurement of helicity and its dynamics in vortex tubes. *Science* **357**, 487–491.
- Schwarz, K. W. 1985 Three-dimensional vortex dynamics in superfluid He4: Line-line and line-boundary interactions. *Phys. Rev. B* **31** (9), 5782–.
- Seregin, G. & Šverák, V. 2002 Navier-Stokes equations with lower bounds on the pressure. *Arch. Rat. Mech. Anal.* **163**, 65–86.
- Siggia, E. D. 1985 Collapse and amplification of a vortex filament. *Phys. Fluids* **28**, 794, https://doi.org/10.1063/1.865047.
- Siggia, E. D. & Pumir, A. 1985 Incipient singularities in the Navier-Stokes equations. *Phys. Rev. Lett.* 55, 1749–1752.
- Sullivan, I. S., Niemela, J. J., Hershberger, R. E., Bolster, D. & Donnelly, R. J. 2008 Dynamics of thin vortex rings. *J. Fluid Mech.* **609**, 319–347.
- DE WAELE, A. T. A. M. & AARTS, R. G. K. M. 1994 Route to vortex reconnection. *Phys. Rev. Lett.* **72** (4), 482–485.