

Response of Lentil to Zinc Fertilization at Two Sites in Saskatchewan

S. Anderson, J. Schoenau, M. Maqsood, and A. Vandenberg



# Zinc

- Essential trace element • Vital for enzyme function
  - Growth and development
- Human zinc deficiencies affect over 30% of the world population



Fig 1. Effect of foliar applied zinc on growth of barley plants in Central Anatolia (Cakmak, 2009)

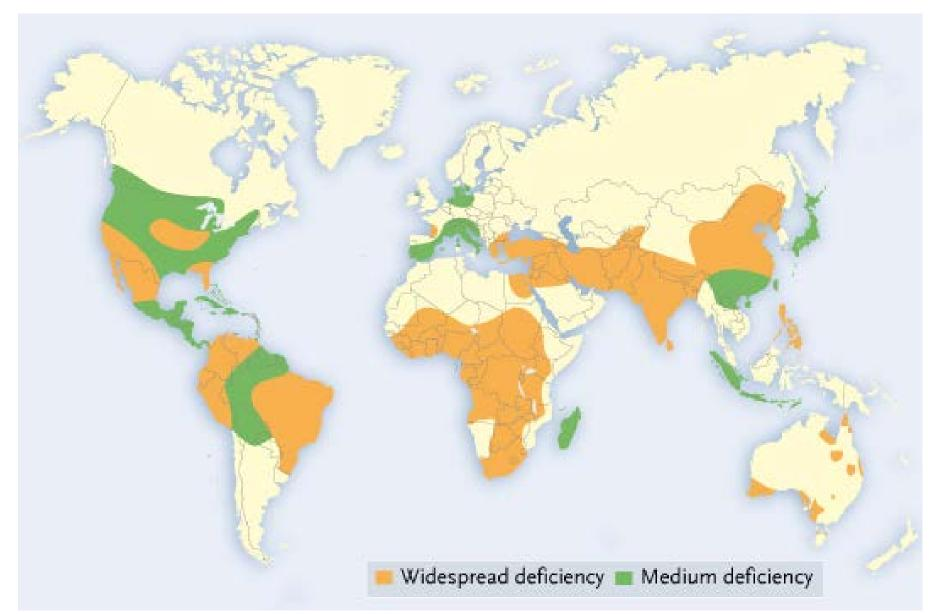


Fig 2. Regions of crop zinc deficiency as reported in international literature (Alloway, 2008)

# Lentil

- Canada is world leader in lentil exports
- Economically important crop for Saskatchewan
- Increasing global lentil consumption
- Inherently low source of bioavailable Zn



#### **Research Objectives**

- Investigate lentil cultivar response to zinc fertilization, particularly in terms of an increase in yield and grain zinc concentration
- Determine what zinc fertilization rates, lentil genotypes, soil characteristics, and forms of zinc will result in the greatest response





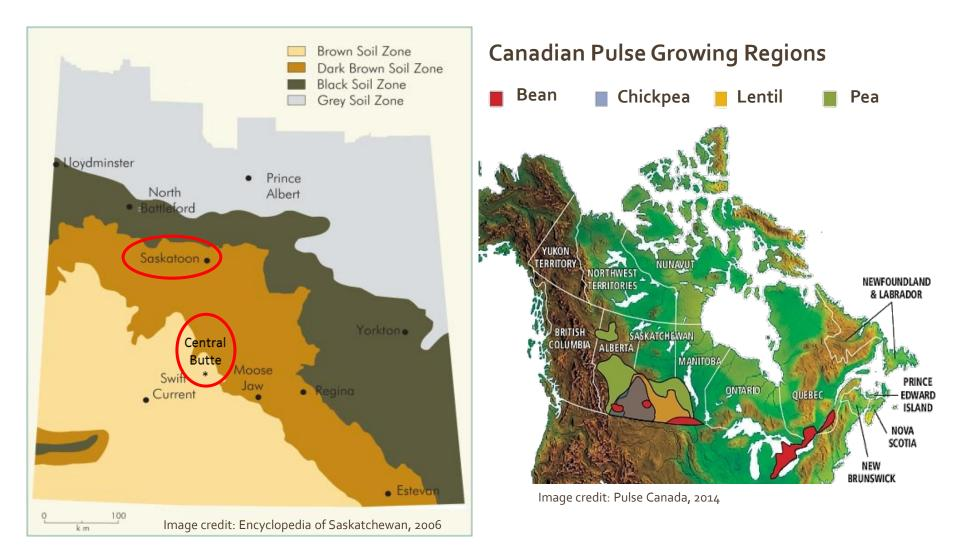




**Effects of** soil applied zinc sulphate on lentil yield and grain zinc content under field conditions



# **Field Site Selection**

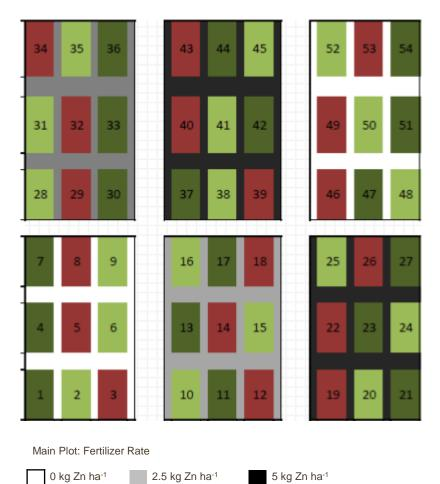


## **Soil Characteristics**

 Table 1. Summary of baseline soil properties from Central Butte and Saskatoon field site locations (May, 2013).

	Soil Property									
Depth	рН	EC	OC	Ν	Р	K	S	Zn		
(cm)	pri	(dSm <sup>-1</sup> )	(%)	(kg ha⁻¹)						
				Centra	I Butte					
			<b></b>	•••••••						
0-15	8.0	0.23	1.4	8.4	17.7	535.0	14.8	0.93		
15-30	8.1	0.26	-	8.5	-	-	16.9	0.54		
30-60	-	-	-	10.4	-	-	645.1	-		
Saskatoon										
o ( <del>-</del>					<b></b>					
0-15	7.1	0.26	2.6	11.0	38.4	504.2	13.1	3.7		
15-30	7.2	0.13	-	10.0	-	-	9.7	2.2		
30-60	-	-	-	17.9	-	-	29.8	-		

# **Experimental Set-Up**





Sub-Plot: Lentil Cultivar

CDC Maxim



CDC Impower

10 March 11, 2014

## Results- Yield

	Yield <sup>†</sup>	Zn Rate				P values			
Site	(kg ha <sup>-1</sup> )				SEM‡	Rate	Cultivar	R*C	
		0	2.5 5 (R)	(R)	(C)	Interaction			
Central Butte	Grain	2919a	2880a	2917a	359	0.994	0.554	0.925	
	Straw	2597a	2502a	2508a	194	0.929	0.198	0.588	

Table 2. Effect of three rates of ZnSO<sub>4</sub> on grain and straw yield (kg ha<sup>-1</sup>) of three lentil cultivars

<sup>†</sup> Means with the same letter in the same row are not significantly different (P>0.05) as determined by multi-treatment comparisons using the Tukey-Kramer method. <sup>‡</sup> SEM= standard error of mean

**Effects of** zinc fertilizer amendments on yield and grain zinc content under controlled conditions



## Soil Preparation and Planting



- Base Macronutrient Application
- Control Treatment
- Soil Zinc Treatments
  ZnSO4
  - 9% Zn chelated with EDTA
- Foliar Zinc Treatments
  - 9% Zn chelated with EDTA
  - 7% Zn Lignosulphonate

# **Foliar Fertilization**



- 8<sup>th</sup>-9<sup>th</sup> node stage - 6 sprays= 1 ml pot<sup>-1</sup>= 500 L ha<sup>-1</sup>





Results- Yield

■ CDC Maxim ■ CDC Invincible ■ CDC Impower

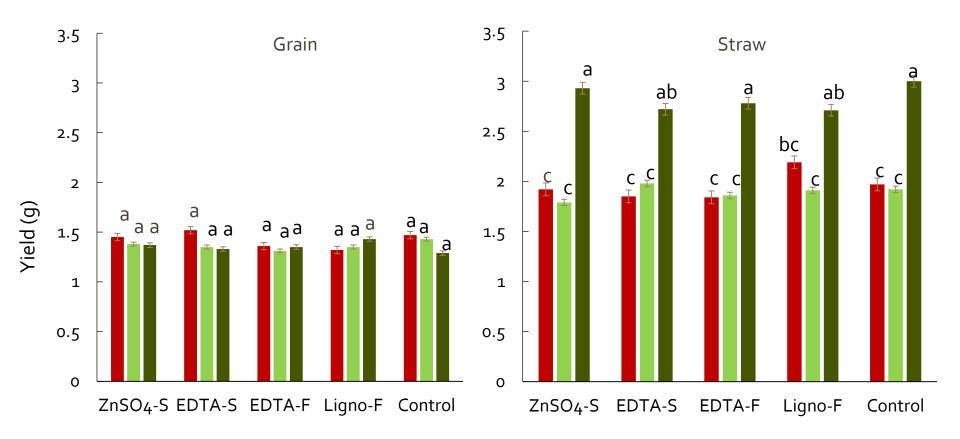


Fig.4. Yield (g) of grain (left) and straw (right) of three lentil cultivars grown in a pot study under controlled conditions. For a given plant component (grain or straw), variety, and form, means with the same letters are not significantly different (P>0.05) as determined by multi-treatment comparisons using Tukey-Kramer method.

#### Results- Zinc Concentration

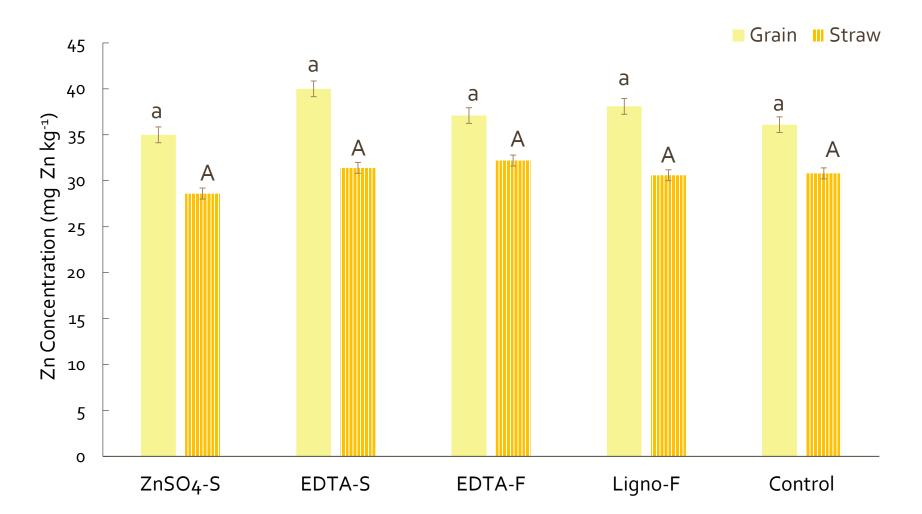


Fig.5. Zinc concentration (mg Zn kg<sup>-1</sup>) of grain (solid bars) and straw (striped bars) of five fertilizer treatments. For a given plant component (grain or straw), means with the same letters are not significantly different (Tukey-Kramer, P>0.05)

#### Results- Zinc Removal

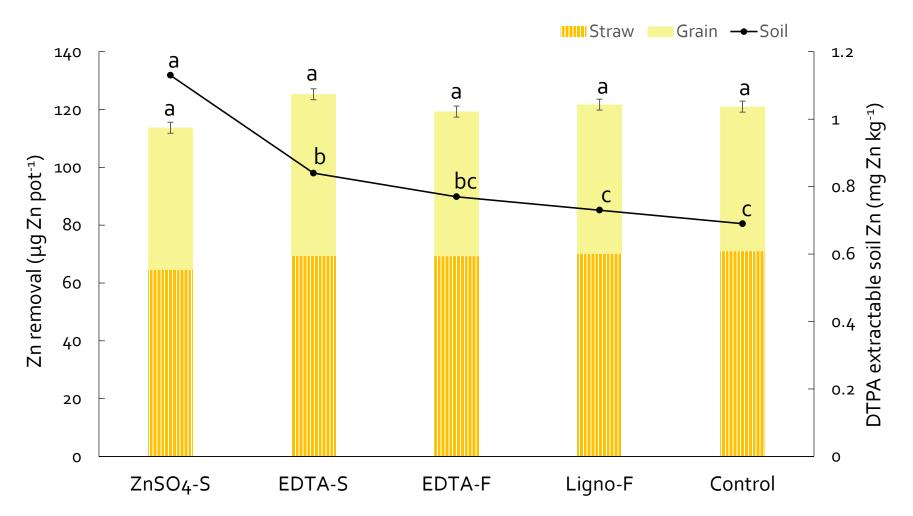


Fig.6. Comparison of Zn fertilizer treatment effects on residual DTPA extractable soil Zn (mg Zn kg<sup>-1</sup>) against total Zn removal (g Zn pot<sup>-1</sup>) partitioned into uptake by grain (solid bars) and uptake by straw (striped bars). For a given measurement, means with the same letter are not significantly different (P>0.05). Error bars are standard error of the mean.

#### Results- Zinc Removal

Table 2. Zn removal (µg Zn pot<sup>-1</sup>) in three different lentil cultivars grown under controlled conditions and amended with five different Zn fertilizer treatments.

	Zn Removal (μg Zn pot <sup>-1</sup> ) <sup>†</sup>						
Cultivar -	Straw	Grain	Total				
CDC Maxim	58.7b	54.2a	112.9b				
CDC Imvincible	58.1b	50.1a	108.2b				
CDC Impower	89.9a	49.6a	139.4a				
SEM <sup>‡</sup>	2.92	3.00	4.54				
P-value	<.0001	0.494	<.0001				

<sup>†</sup> Means with the same letter in the same column are not significantly different (P>0.05) as determined by multi-treatment comparisons using the Tukey-Kramer method.

<sup>‡</sup>SEM= standard error of mean

#### Conclusions

- Soil applied ZnSO<sub>4</sub> did not improve yield or grain zinc content
- Yield differences between cultivars, but not in response to zinc
- No significant differences between soil and foliar forms of zinc
- Total zinc removal does not differ significantly between zinc forms
  - Under controlled conditions, CDC Impower removes more zinc than CDC Maxim and CDC Imvincible
- Residual soil extractable zinc is significantly greater when ZnSO4 is applied compared to other forms

# Acknowledgments

- Dr. Jeff Schoenau
- Drs. Bert Vandenberg, Fran Walley, and Derek Peak
- Lab 5C21
- Dr. Muhammad Maqsood
- Pulse Field Lab crew

• Joe Tindall



• Agriculture Development Fund



Saskatchewan Ministry of Agriculture

• Don Jacques Memorial Fellowship





# Questions?

