

Omni-Akuatika, 15 (1): 39-46, 2019 ISSN: 1858-3873 print / 2476-9347 online

Research Article

journal homepage: http://ojs.omniakuatika.net



Age, Growth and Mortality of the Common Carp (Cyprinus carpio) Population in Merdja Sidi Abed Dam, Algeria.

Lotfi Bensahla Talet* and Ahmed Bensahla Talet

University of Oran1-Ahmed BENBELLA, Faculty of Natural Sciences and Life. Department of Biology, Laboratory of Aquaculture and Bioremediation (AQUABIOR). 31000 Oran-Algeria

*Corresponding Author: btlotfi1977@gmail.com (Tel:+213 559 266 088)

Received 9 July 2018; Accepted 19 April 2019; Available online 31 May 2019

ABSTRACT

We tried to estimate age, growth parameters, condition factor, length-weight relationship and mortality rates (Z, M, and F) of the common carp in Merdja Sidi Abed dam. Cyprinus carpio specimens were captured by long line between April and June 2013 in Merdjea Sidi abed. 220 individuals were collected and weights ranged between 265.5 and 620.3 g while the total length ranged between 26.3 and 35.6 cm. Length-converted catch curve was used to estimate total annual instantaneous mortality rates (Z), natural mortality was calculated using Pauly formula $[In(M) = -0.0152 - 0.279 In(L_{\infty}) + 0.6543$ ln(K) + 0.463 ln(T)]. Recruitment patterns were determined from the routine implemented in FISAT II. For all individuals (n = 220) of the common carp, the relationship between total length and body weight was: W = 0.0384 L^{2.70} ($r^2 = 0.906$) for females and W = 0.0467 L^{2.653} ($r^2 = 0.976$) for males a minor allometry was found for this species, mean condition factor K was estimated at 1.41. The maximum value of recruitment was recorded in March-April period with 19.56 and 15.20% respectively. The Battacharya method was used to estimate age of individuals that was comprised between 1 and years 3. The equation of Von Bertalanffy growth was: $L = 36.75 \left[1 - e^{-0.46 \left(t + 0.33\right)}\right]$ for all the population. Total mortality (Z), natural mortality (M) and fishing mortality (F) were as follows: $Z = \frac{1}{2} \left(\frac{1}{2} \right) \left(\frac{1}{2} \right)$ 1.08, M = 0.82, F = 0.26 yr¹ while exploitation ratio (E) was evaluated at 0.24 indicating an under exploitation of this local resource.

Keywords: Common carp, Cyprinus carpio, Sidi Abed dam, age, growth, fisheries.

1. Introduction

The common carp (Cyprinus carpio L. 1758) belongs to a family Cyprinidae of order Cypriniformes is a freshwater species inhabiting warm, deep, slow-flowing and still waters such as lowland rivers and large, well vegetated lakes (Kottelat and Freyhof 2007). Hardy and tolerant of a wide variety of conditions but generally favor large water bodies with slow flowing or standing water and soft bottom sediments. Thrive in large turbid rivers (Scott and Crossman 1998). Most active at dusk and dawn. Both adults and juveniles feed on a variety of benthic organisms and plant material. Common carps (Cyprinus carpio) are frequently cultured and are of great commercial value as a food fish both over their native and introduced range (Aguirre and Poss, 2000).

It is known to be a non-native fresh water species in Algeria, it's first introduction dates from 1860 (Dieuzeide and Roland, 1951). It has been chosen as an ideal candidate for repopulating Algerian wetlands given its easy adaptation to a large variety of aquatic environments (dams, lakes, reservoirs).

Scarce data exist on the common carp from the south side of the mediterranean basin and especially from Algeria except works of Hadilaoui et al., 2016 on Tunisian carp, Tandjir and Diebar 2008 focusing on general traits of carpiculture in Algeria, Kara 2012 focusing on fresh water fish biodiversity and Mimeche et al., 2015 describing the growth of this species for Eastern Algeria, the aim of our study is to give primary results on age, growth and exploitation of this cyprinid in order to adopt the appropriate management for it's conservation.

2. Material and Methods

Common carp *Cyprinus carpio* (Linnaeus 1758) specimens were captured by long line between April and June 2013 in Merdja Sidi abed dam (figure 1) in Wilaya (district) of Ghelizane (36°00'12"N, 1°00'37"E). Total length (*L*) was measured with an ichthyometer to the

nearest 0.1 cm and total weight (*W*) weighed with 1 g precision digital scale. Length-weight relationship was calculated as follows:

$W=aL^b$ (Ricker, 1973).

where "W" is the body weight (g) and "L" is the total body length (cm), "b" is the regression coefficient and "a" is the regression constant. A Student's t-test (Zar, 1999) was used to test the difference of the parameter "b" from the theoretical value of 3.

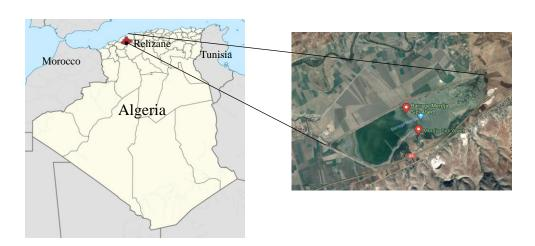


Figure 1. Study area (googlemap 2018, modified).

Fulton's condition factor calculated as follows:

$C=(W*100)/L^3$ (Fulton, 1904).

where "W" is the body weight (g) and "L" is the total body length (cm).

The Von Bertalanffy growth function was used to describe the growth of this Cyprinidae. The Battacharya method was employed to determine age of individuals. Bhattacharya's method, distinguishing parameters with normal distribution from a combined distribution pattern (Sparre and Venema 1992) was used for splitting composite distributions for fish length distributions into separate normal distributions, applicable to cohorts. Length-

converted catch curve was used to estimate total annual instantaneous mortality rates (Z), natural mortality was calculated using Pauly formula [$ln(M) = -0.0152 - 0.279 \ ln(L_{\odot}) + 0.6543 \ ln(K) + 0.463 \ ln(T)$] K: growth coefficient; T: annual mean water temperature (°C); Recruitment patterns were determined from the routine implemented in FISAT II; and fishing mortality deducted from the Equation:

F=Z-M. (Pauly, 1984).

3. Results

The length frequency distribution of 220 fish is shown in Table 1. The total length of individuals ranged from 17 to 47.8 cm, while the weight ranged from 72 to 1275.2 g.

Table 1. Maximum and minimum values of the total length and total weight for males, females and undetermined of *C. carpio* off Merdja Sidi Abed, Algeria.

	Total ler	ngth (cm)	Total weight (g)				
	Minimum	Maximum	Minimum	Maximum			
Males	17	46.2	72	1180			
Females	18.2	47.8	89.9	1275.2			
undetermined	13.8	40.9	41	170.9			

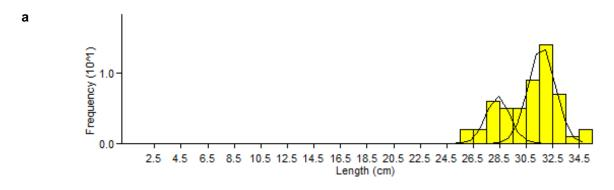
The length–weight relationships (Table 2) were calculated as $W=0.0252L^{2.8014}$ ($r^2=0.9928$) for females, $W=0.0178L^{2.9015}$ ($r^2=0.9905$) for males and $W=0.0197L^{2.8704}$ ($r^2=0.9936$) for all specimens showing negative allometric growth. The parameter "b" of length–weight relationships was significantly different from 3

 $(t=3.58>t_{0.05,220}=1.65)$ while condition factor was calculated as 1.62 for males and as 1.76 for females.

Bhattacharya's analysis of length frequencies (Figure 2) of *Cyprinus carpio* specimens allowed us to distinguish 2 cohorts for the both sexes summarized in (Table 3.)

Table 2. Parameters of the length–weight relationship for males, females and all *C. carpio* off merdja Sidi Abed and isometry tested by Student t-test* $(t > t_{0.05}, n > 200 = 1.96)$.

	а	b	s.d (b)	n	r ²	t-test
Males	0.0178	2.90	0.023	74	0.99	4.69*
Females	0.0252	2.80	0.023	98	0.99	8.58*
All fish	0.0198	2.87	0.025	220	0.99	3.58*






Figure 2. Total length-frequency distribution for *C. carpio* caught in Merdjet sidi abed dam: **a**) males, **b**) females separated into two length groups (cohorts) by Bhattacharya's method.

Table 3. Length-age key for the common carp, of *C. carpio* caught in Merdja sidi Abed dam calculated by Bhattacharya's method.

Age group	Males	Females	
1	28.6±0.88 cm	28.83±2.21 cm	
2	31.66±1.02 cm	31.30±1.93 cm	

Table 4. Parameters of the von Bertalanffy growth equation for males, females and all *C. carpio* off merdjet Sidi Abed.

	n	L∞ (mm)	k (year ⁻¹)	t ₀ (year)	Z	М	F	Ε
Males	74	36.75	0.35	-0.44	0.85	0.67	0.18	0.21
Females	98	36.75	0.46	-0.33	0.89	0.81	0.08	0.09
All fish	220	36.75	0.46	-0.33	1.08	0.82	0.26	0.24

Von Bertalanffy's growth curve parameters for males, females and all fish were calculated and are shown in Table 4. Total mortality rate (Z) for all samples was 1.08 year 1 . The annual mean water temperature at the study locality was 17°C. Thus, natural mortality rate (M) was estimated as $0.82~year^{-1}$. Fishing mortality rate (F) was found to be $0.26~year^{-1}$. The exploitation rate (E) was calculated as $0.24~year^{-1}$.

4. Discussion

The exponent b of the length-weight relationships in each sex (b = 2.9 for females, b = 2.8 for males) showed that weight increased with length in negative allometry which agrees with the majority of works done on this cyprinid and b factor variated between 2.66 and 2.93 (table 4) while positive allometry was found for this species in Almus Dam Lake (Karataş $et\ al.$, 2007) and Hatay province (Özcan, 2008).

In fact, as fish grows, changes in weight are relatively greater than changes in length. The b values in fish differ according to species, sex, age, seasons and feeding (Ricker 1975; Bagenal and Tesch, 1978). In addition, changes in fish shape, physiological conditions, different amounts of food available, life span or growth increments can all affect the b growth exponent (Frost 1945; Treer et al., 1998, 1999; Koç et al., 2007). Changes in fish shape, physiological hydrological changes. environmental conditions, different food availability during life span, growth increment can all affect growth exponent b (Sinovčić, 2000).

The Bhattacharya's method determined only two cohorts while in other studies age varied between 5 and 14 determined from scale or otoliths readings. this analysis method needs a sufficient number of individuals in every age group. however, only 220 individuals were available for our study and age should be determined by otolithometry or scalimetry.

 L_{∞} and K values in relevant literature are shown in table 5. In our estimations, the asymptotic length of C. carpio was $L_{\infty}=36.75$ and K value was 0.46 for all individuals, indicating a relatively fast growing speed in Merdjet Sidi Abed as found in some studies in India in Thirumoorthy Reservoir (K=0.958, Palaniswamy $et\ al.$, 2011) and Iran in Mangla reservoir (K=0.6, Mirza $et\ al.$, 2012) which is not the case for other studies where K factor was comprised between 0.0754 and $0.28\ year^{-1}$.Our findings in CF are lower than those estimated in the literature (Table 3).

In Merdjet sidi abed *C. carpio* grows relatively fast during the first years of life with a *K* constant higher than other regions (Table 5) as noticed by Palaniswamy *et al.*, 2011 in India while in other studies this parameter reflects a slow growth of the species.

The length-converted catch curve gave a rate of total mortality (Z=1.08) which is in accordance to results shown in table 5, natural mortality (M) was evaluated at 0.82 with Pauly empiric formula with a mean annual habitat of 17°C which is similar to works done on the same species (Mirza et al., 2012) in Pakistan and greater than other studies.

Table 4. Length - weight relationships for *C. carpio* in several studies, based on $W=aL^b$ (weight in g, length in cm)

		M	130	0.00004	2.84	-	0.97	Fatemi et al., 2009
Iran		F	198	0.00004	2.82		0.98	1 dtollil 6t dl., 2005
	Caspian sea	С	2090	0.03140	2.84	0.017	0.93	Moradinasab et al.,2012
		F	151	0.00700	3.21	-	-	Moradinasab et al.,2012
		С	604	0.02500	2.90	-	0.92	Sedaghat et al., 2013
	Gölhisar Lake	F	350	0.02580	2.86	-	-	Alp and Balik. 2000
	Goillisal Lake	М	324	0.02430	2.88	-	-	Alp and Bank. 2000
-	Karamik Lake	С	108	0.02450	2.92	0.031	0.99	Balik et al., 2006
-		С	288	0.02830	2.87	-	0.96	
	Liman Lake	М	121	0.02890	2.86	-	-	Demirkalp 2007a
		F	141	0.02820	2.87	-	-	
Turkey	Çernek Lake	С	364	0.05470	2.66	-	0.95	Demirkalp 2007b
-	Almus Dam Lake	С	308	0.00490	3.31	-	0.94	Karataş et al., 2007
-	Hatay province	С	95	0.02100	3.11	0.176	0.98	Özcan 2008
-	Lake İşıklı	С	158	0.03500	2.84	-	-	Yağcı et al., 2008
-	Damsa Dam Lake	С	160	0.02190	2.90	0.900	0.96	Mert and Bulut. 2014
-	Mogan Lake	М	180	0.00004	2.87	-	0.94	Saylar and Benzer.
		F	168	0.000080	2.70	-	0.94	2014
South	Lake Gariep	С	566	0.000053	2.829	-	0.97	Winker <i>et al.</i> , 2011
Africa	5							
Romania	Brăila Island	С		0.027100		-	0.97	Gheorghe et al., 2011
Tunisia	Sidi Saâd dam	С		0.08600	2.93	-	0.97	Hajlaoui <i>et al.,</i> 2016
- Algeria	Ain zada reservoir	С	114	0.09100	2.43	0.050	0.95	Mimeche et al., 2013
	K'sob reservoir	С	150	0.04400		0.060		Mimeche et al., 2015
		С	220	0.01970	2.87	0.026	0.99	
	Merdja Sidi Abed	M	74	0.01780	2.90	0.023	0.99	Present study
		F	98	0.02520	2.80	0.023	0.99	

A low fishing mortality (*F*) factor was found *F*=0.26 as mentioned by other authors (Table 5) (Balik *et al.*, 2006, Karataş *et al.*, 2007; Winker *et al.*, 2011; Mirza *et al.*, 2012; Tesfaye and Wolff. 2015) may be due to the absence of commercial fishing in Merdjet sidi abed.

A suggested by Gulland (1971) the exploitation ratio quite equal to 0.50 reflect an equilibrated situation of the exploited stock which is the case of Almus Dam Lake *C. carpio*

population (Karataş et al., 2007). In other studies, this ratio exceeded 0.5 reflecing signs of over exloitation (Alp and Balik. 2000; Balik et al., 2006; Palaniswamy et al., 2011; Njiru et al., 2008; Fatemi et al., 2009) while our findings (*E*=0.24) are similar to those done in Lake Gariep (Winker et al., 2011), Koka Lake (Tesfaye and Wolff. 2015), Mangla reservoir (Mirza et al., 2012) exhibiting an under exploitation of the resource probably due the presence one fishing gear (long lines).

Table 5. Parameters of the von Bertalanffy growth equation, Total (*Z*), natural (*M*) and fishing (*F*) mortality rate and the exploitation ratio (*E*) for males, females and all *C. carpio* in several studies

Locality		n	L∞	K	t_{O}	Age	k	Z		М	F	Ε	Author	
	Golhisar Lake	693	72.76	0.1723	-0.44	6	1.84	1.3	6 0	.35	1.01	0.74	Alp and Balik. 2000	
	Karamık Lake	108	130	0.0754	-0.24	10	2.02	0.40	0 0	.16	0.24	0.6	Balik et al., 2006	
	Almus Dam Lake	308	46.39	0.153	-1.92	7	1.33	0.6	4 0	.32	0.32	0.5	Karataş et al., 2007	
Turkey	Lake Işikli	152	108.4	0.101	-0.22	14	1.92	-		-	-	-	Yağcı <i>et al.,</i> 2008	
	Damsa Dam Lake	160	88.45	0.168	0.583	8	1.58	-		-	-	-	Mert and Bulut. 2014	
	Magan Laka	180	49.06	0.25	-1.44	6	1.99	-		-	-	-	Saylar and Benzer. 2014	
	Mogan Lake F	168	49.60	0.24	-1.74	6	1.99	-		-	-	-		
South Africa	Lake Gariep	566	62. 58	0.16	0. 39	7	-	0.82	2 (0.6	0.12	0.14	Winker et al., 2011	
India	Thirumoorthy Reservoir	1370	58.6	0.958	-0.95	12	-	2.12	2 0	.70	1.41	0.66	Palaniswamy et al., 2011	
Kenya	Naivasha lake	-	60.8	0.14		-	-				081	0.65	Njiru <i>et al.,</i> 2008	
Ethiopia	Koka Lake	6139	74.1	0.28	-0.46	-	-	0.83	3 0	.55	0.28	0.33	Tesfaye and Wolff. 2015	
Iran	S.Caspian Sea	328	72.0	0.18		10	-	0.7	1 0	.29	0.42	0.59	Fatemi et al., 2009	
Croatia	Vransko Lake	70	8197	0.122	- 0.81	11	1.62	-		-	-	-	Treer et al., 2003	
Dell'ere		1018												
Pakistan	Mangla reservoir	2	80.33	0.60	-0.39	-	-	1.22	2 0	.89	0.33	0.27	Mirza et al., 2012	
Romania	Brăila Island	367	84.7	0.161	-0.81	-	-	-		-	-	-	Gheorghe et al., 2011	
New Zealand	Whangamarino	F00	C7.F	0.04	0.45	40							Tampara at al. 2000	
	River	566	67.5	0.21	0.15	12	-	-			-	-	Tempero et al., 2006	
Almaria	Merdjet Sidi Abed	222	20.75	0.40	0.00		1 1	4.04	0 0	00	0.00	0.04	Drop and attacks	
Algeria	Dam	220	36.75	0.46	-0.33	2	1.4	1.0	8 0.82		∪.∠6	0.24	Present study	

In Merdjet sidi abed *C. carpio* population seems to be under exploited and the actual fishing effort estimated should be increased in response to a growing ichthyophagous population. Also, other appropriate fishing techniques or gears should be employed to capture this *Cyprinidae* without endangering the actual population or harm this stable ecosystem.

Acknowledgment

The Authors want to thank Marine Biology Laboratory team and especially Master students Mr. Bouguenous A and Mr. Sidenas N for their help collecting specimens of *C.carpio*.

References

- Aguirre, W., Poss, S.G. 2000. Cyprinus carpio Non-Indigenous Linnaeus. 1758. Gulf Species in the of Mexico Ecosystem Gulf States Marine (GSMFC). Fisheries Commission Accessed October 20, 2016 in http: //www.dpi.nsw.gov.au/fisheries/pestsdiseases/freshwater-pests/species/carp /general-information.
- Alp, A., Balik, S. 2000. Growth conditions and stock analysis of the carp (*Cyprinus carpio*, Linnaeus 1758) population in Gölhisar Lake. *Turk J Zool*, 24(3), 291-304.
- Bagenal, T.B., Tesch, F.W. 1978. Age and Growth. In: Methods for Assessement of Fish production in Freshwater. (Ed. T.B. Bagenal) 3rd ed. IBP Handbook, Blackwell, oxford, pp. 93-130.
- Balik, İ., Çubuk, H., Özkök, R., Uysal, R. 2006. Some characteristics and size of carp (*Cyprinus carpio* L., 1758) population in the Lake Karamık (Afyonkarahisar/Turkey). *Turk J Fish Aquat Sc*, 6: 117-122 (2006)
- Demirkalp, F.Y. 2007a. Growth characteristics of carp (*Cyprinus carpio* L., 1758) in Liman Lake (Samsun, Turkey). *Hacettepe J Biol Chem*, 35(1), 1-8.
- Demirkalp, F.Y. 2007b. Some of the growth characteristics of Carp (*Cyprinus carpio* L., 1758) in Çernek Lake (Samsun, Fulton, T.W. 1904. The rate of growth of fishes. Twenty-second Annual Report, Part III. Fisheries Board of Scotland, Edinburgh, pp. 141–241.
- Gheorghe, D.C, Răzlog, G.P., Cristea, V., Enache, I. 2011. The growth characteristics of common carp (*Cyprinus carpio*) in the northern part of

- the Small Island of Brăila Natural Park. *AACL Bioflux*, 4(2), 154-158.
- Hajlaoui, W., Mili, S., Troudi, D., Missaoui, H. 2016. étude de la biologie de reproduction chez la carpe commune *Cyprinus carpio* communis pêchée dans la retenue du barrage de sidi saad (centre de la tunisie). *Bull Soc zool Fr*, 141(1), 25-39.
- Kara, H.M. 2012. Freshwater fish diversity in Algeria with emphasis on alien species. *Eur J Wildl Res* (2012) 58:243–253. https://doi.org/10.1007/s10344-011-0570-6
- Karataş, M, Çiçek, E, Başusta, A., Başusta, N. 2007.Age, Growth and Mortality of Common Carp (*Cyprinus carpio*, Linneaus,1758) Population in Almus Dam Lake (Tokat- Turkey). *J App Biol Sci.* 1(3): 81-85, 2007
- Koç, H.T, Erdoğan, Z, Tinkci, M., Treer, T. 2007. Age, growth and reproductive characteristics of chub, *Leuciscus cephalus* (L., 1758) in the Ikizcetepeler dam lake (Balikesir), Turkey. *J App Ichthyol*, 23(1), 19-24. https://doi.org/10.1111/j.1439-0426.2006.00787.x
- Kottelat, M., Freyhof, J. 2007. Handbook of European freshwater fishes. Publications Kottelat, Cornol and Freyhof, Berlin. 646 pp. İn [http://www.fishbase.se/summary/Cyprin us-carpio.html].
- Mert, R., Bulut, S. 2014. Some biological properties of carp (*Cyprinus carpio* L., 1758) introduced into Damsa Dam Lake, Cappadocia Region, Turkey. *Pak J Zool*, 46(2), 337-346.
- Mimeche, F., Biche, M., Ruiz-Navarro, A., Oliva-Paterna, F.J. 2013. The population structure, age and growth of *Luciobarbus callensis* (Cyprinidae) in a man-made lake in the Maghreb (NE Algeria). *Limnetica*, 32(2), 391-404.
- Mimeche, F., Belhamra, M., Mimeche, H. 2015. growth parameters of *Cyprinus carpio* linnaeus, 1758 (Cyprinidae) in the k'sob reservoir in m'sila (Algeria). Courrier du Savoir. N°19, Mars 2015, pp.59-64.
- Mirza, Z.S, Nadeem, M.S, Beg, M.A., Qayyum, M. 2012. population status and biological characteristics of common carp, *Cyprinus carpio*, in mangla reservoir (Pakistan). *JAPS*, *J Ani Plant Sci*, 22(4), 933-938.
- Moradinasab, G.H., Raeisi, H, Paighambari S.Y., Ghorbani, R., Bibak, Z. 2012.

- Length-weight relationships, relative condition factor and relative weight of three fish species from beach seine fishing grounds in Iranian coastal waters of Caspian Sea. *Scientific Research and Essays.* Vol. 7(18), 1809-1812. https://doi.org/10.5897/SRE12.255
- Njiru, M., Ojuok, J.E., Ngugi, C., Morara, G., Mugo, J. 2008. Does seasonal closure have effect on fishery?: the case of common carp, *Cyprinus carpio* L in Lake Naivasha, Kenya. In *Proceedings of Taal 2007: The 12th World Lake Conference* (Vol. 137, p. 140).
- Özcan, G. 2008. Length-weight relationships for seven freshwater fishes caught in Kemer reservoir, Turkey. *J App Ichthyol*, 24(3), 337-338. https://doi.org/10.3153/jfscom.2008005
- Palaniswamy, R., Manoharan, S., Geethalakshmi, V. 2011. Assessment of population parameters of Indian major carps and common carp in a culture based reservoir. *Indian J Fish*, 58(2): 41-44, 2011
- Ricker, W.E. 1973. Linear regressions in fishery research. *J Fish Res Board Can*. 30: 409–434.
- Ricker, W.E. 1975. Computation and interpretation of biological statistics of fish populations. *Bull Fish Res Bd Can*, 191,1-382.
- Saylar, Ö., Benzer, S. 2014. Age and growth characteristics of carp (*Cyprinus carpio* L., 1758) in Mogan Lake, Ankara, Turkey. *Pak J Zool*, 46(5), 1447-1453.
- Scott, W., Crossman, E.J. 1998. Freshwater fishes of Canada. Oakville (Ontario, Canada): Galt House Publications. xx+966 p [in http://www.fishbase.se/summary/Cyprin us-carpio.html].
- Sedaghat, S., Hoseini S.A, Larijani, M., Shamekhi Ranjbar, K. 2013. Age and Growth of Common Carp (*Cyprinus carpio*, Linnaeus, 1758) in Southern Caspian Sea, Iran. *World J Fish Mar Sci* 5(1): 71-73, 2013.https://doi.org/10.5829/idosi.wjfms. 2013.05.01.64124
- Sinovčić, G. 2000. Anchovy, *Engraulis* encrasicolus (Linnaeus, 1758) biology, population dynamics and fisheries case study. *Acta Adriat*, 1(41), 3-53.
- Sparre, P., Venema, S. 1992. Introduction to tropical fish stock assessment. Part 1 Manual. FAO Fish Tech Pap. 306/1 Rev. 1. FAO Rome.

- Tandjir, L., Djebar, A.B. 2008. Carpiculture au barrage guenitra (Skikda, Algerie). *Sci Tech C* N°29 juin (2009), pp.30-34.
- Tempero, G.W., Ling N., Hicks, B.J., Osborne, M.W. 2006. Age composition, growth, and reproduction of koi carp (*Cyprinus carpio*) in the lower Waikato region, New Zealand. *New Zeal J Mar Fresh*, 40(4), 571-583.
- Tesfaye, G., Wolff, M. 2015. Stock assessment of fishery target species in Lake Koka, Ethiopia. *Rev biol trop*, 63(3), 755-770.
- Treer, T., Habeković, D., Safner, R., Aničić, I., Kolak, A. 1998. growth of pike (*Ego lucius* L.) in croatian reservoir kruscica. *Ribarstvo*, 56(3), 85-90.
- Treer, T., Habeković, D., Safner, R., Kolak, A., Aničić, I. 1999. Length-mass relationship in chub (*Leuciscus cephalus*) from five Croatian rivers. *Agr Cons Sci*, 64(2), 137-142.
- Treer, T., Varga B., Safner., R., Aničić, I., Piria, M., Odak, T. 2003. Growth of the common carp (*Cyprinus carpio*) introduced into the Mediterranean Vransko Lake. *J App Ich*, 19(6), 383-386. https://doi.org/10.1111/j.1439-0426.2003.00475.x
- Winker, H. 2011. Life history and population dynamics of invasive common carp, *Cyprinus carpio*, within a large turbid African impoundment. *Mar Fresh Res*, 2011, 62, 1270–1280
- Yağcı, M.A., Alp, A., Yeğen, V., Uysal, R., Yağcı, A., Ceylan, M. 2008. Işıklı Gölü'ndeki (Çivril-Denizli) sazan populasyonu (*Cyprinus carpio* L., 1758)'nun büyüme özellikleri. *Ege Üniversitesi Su Ürünleri Dergisi/Ege Univ J Fish Aquat Sci*, 25, 337-341.
- Zar, J.H. 1999.Biostatistical Analysis, 4th ed. Prentice-Hall, New Jerzey. Turkey. *Hacettepe J Biol Chem*, 35, 57-65.
- Dieuzeide, R., Rolland, J. 1951. Le laboratoire d'hydrobiologie et de pisciculture d'eau douce du Mazafran. *Bull Stat Aquic Pêche Castiglione* 3:190–207.
- Fatemi, S.M., Kaymaram, F., Jamili, S, Taghavi Motlagh, S.A., Ghasemi, S. 2009. Estimation of growth parameters and mortality rate of common carp (*Cyprinus carpio*), Linnaeus 1758) population in the southern Caspian Sea. *Iran J Fish Sci.* 8(2) 127-140
- Frost, W.E. 1945. The age and growth of eels (*Anguilla anguilla*) from the Windermere catchment area. *J Ani Ecol*, 106-124.