# University of New Mexico UNM Digital Repository

New Mexico Gross Receipts Tax Monthly Reports

New Mexico Gross Receipts Tax Reports

10-9-1998

# Analysis of gross receipts tax by standard industrial classification: Monthly Summary -- Business activity reported in September, 1998

Taxation and Revenue Department, State of New Mexico

Follow this and additional works at: https://digitalrepository.unm.edu/nm\_grt\_m

# **Recommended** Citation

Taxation and Revenue Department, State of New Mexico. "Analysis of gross receipts tax by standard industrial classification: Monthly Summary -- Business activity reported in September, 1998." (1998). https://digitalrepository.unm.edu/nm\_grt\_m/79

This Report is brought to you for free and open access by the New Mexico Gross Receipts Tax Reports at UNM Digital Repository. It has been accepted for inclusion in New Mexico Gross Receipts Tax Monthly Reports by an authorized administrator of UNM Digital Repository. For more information, please contact disc@unm.edu.

REPORT NO. 080

### TAXATION AND REVENUE DEPARTMENT STATE OF NEW MEXICO COMBINED REVENUE SYSTEM ANALYSIS OF GROSS RECEIPTS TAX BY STANDARD INDUSTRIAL CLASSIFICATION

\* MONTHLY \*

\* EDITED \*

# BUSINESS ACTIVITY REPORTED IN SEPTEMBER, 1998

LOCAT	ION : 02-000 BERNALILLO COUNTY				
SIC CODE		NO. TAX RETURNS	TOTAL REPORTED GROSS RECEIPTS	TAXABLE GROSS RECEIPTS	REPORTED TAX DUE
0100 0700 AGRI	AGRICULTURAL PRODUCTION AGRICULTURAL SERVICES TOT. AGRICULTURE	11 31 42	823,414 1,403,913 2,227,328	22,915 1,143,782 1,166,698	1,277.83 66,323.25 67,601.08
1094 1310 1381 1389 MINE	URANIUM CRUDE PETROL., NATURAL GAS, NATURAL GAS LIQUIDS OIL AND GAS WELL DRILLING OIL AND GAS FIELD SERVICES, EXCEPT DRILLING TOT. MINING	5	186,652 250,837	150, 151 194,000	8,167.91 10,716.63
1500 1610 1620 1700 CONS	GENERAL BUILDING CONTRACTORS HIGHWAY CONTRACTORS NON-BUILDING HEAVY CONTRACTORS, EXCEPT HIGHWAY SPECIAL TRADE CONTRACTORS TOT. CONTRACT CONSTRUCTION	883 13 19 1,108 2,023	90,709,417 5,060,009 1,488,624 57,852,704 155,110,754	68,543,971 3,237,716 1,324,200 22,828,659 95,934,545	3,945,818.19 186,099.09 76,048.89 1,320,465.34 5,528,431.51
2000 2010 2300 2400 2700 2800 3900 3400 3500 3600 3670 3600 3670 3800 3800	FOOD AND KINDRED PRODUCTS, EXCEPT MEAT PRODUCTS MEAT PACKING AND OTHER MEAT PRODUCTS APPAREL AND TEXTILE MILL PRODUCTS LUMBER, WOOD AND PAPER PRODUCTS PRINTING AND PUBLISHING CHEMICALS AND ALLIED PRODUCTS PETROLEUM REFINING AND RELATED INDUSTRIES STONE, CLAY, GLASS, AND CONCRETE PRODUCTS PRIMARY METAL INDUST., FABRICATED METAL PRODUCTS MACHINERY, EXCEPT ELECTRICAL ELECTRICAL MACHINERY, EQUIPMENT AND SUPPLIES ELECTRONIC COMPONENTS AND ACCESSORIES TRANSPORTATION EQUIPMENT PROF., SCIENTIF., OPTIC., OTHER PRECIS. INSTRUMTS. MISCELLANEOUS MANUFACTURING	14 54 98 4 21 55 12 22 15 10 16 474	7,732,396 1,947,287 7,653,751 16,766,824 1,530,479 10,811,684 5,206,362 3,416,925 7,502,790 2,852,287 678,909 29,101,700 60,043,929 155,639,404	975,945 175,253 417,616 12,194,630 1,524,698 2,020,108 967,940 365,507 6,726,385 1,240,393 294,735 439,435 5,077,569	10, 186, 58
MFG- 4100 4200 4500 4600 4810 4830 4900 4920 TCU-	TOT. MANUFACTURING LOCAL AND HIGHWAY PASSENGER TRANSPORTATION MOTOR FREIGHT TRANS., WAREHOUSING, TRANS. SERVICES AIR TRANSPORTATION PIPELINE TRANSPORTATION TELEPHONE AND TELEGRAPH COMMUNICATIONS RADIO AND TELEVISION BROADCASTING ELECTRIC WATER AND SANITARY SERVICE UTILITIES GAS UTILITIES TOT. TRANSPORTATION, COMMUNICATIONS AND UTILITIES	811 29 74 139 30 21 42 350	21,801,594 6,285,915 48,241,618 5,801,245 93,182,447		
5010	MOTOR VEHICLES AND AUTOMOTIVE EQUIPMENT	55	9,452,340	1,783,055	103, 192.38

\* MONTHLY \* \* EDITED \*

### BUSINESS ACTIVITY REPORTED IN SEPTEMBER, 1998

LOCATION : 02-000 BERNALILLO COUNTY

SIC		NO. TAX	TOTAL REPORTED	TAXABLE	REPORTED
CODE		RETURNS	GROSS RECEIPTS	GROSS RECEIPTS	TAX DUE
5020	DRUGS, CHEMICALS AND ALLIED PRODUCTS	25	1,891,285	682,467	39,635.30
5040	GROCERIES AND RELATED PRODUCTS	61	00 405 450	0 700 000	157,662.87
			32,435,459	2,720,220	
5060	ELECTRICAL GOODS AND HOUSEHOLD APPLIANCES	44	13,821,707	2,525,265	140,790.64
5070	HARDWARE, PLUMBING AND HEATING EQUIP. AND SUPPLIES	47	17,999,829	2,327,649	134,837.18
5080	MACHINERY, EQUIPMENT AND SUPPLIES	110	17,035,053	8,970,481	518,724.11
5090	MISCELLANEOUS WHOLESALERS	648	128,725,842	33,596,114	1,946,407.70
5092	PETROLEUM AND PETROLEUM PRODUCTS	18	6,414,855	1,534,113	88,437.45
WHSL	TOT. WHOLESALE TRADE	1,008	32,435,459 13,821,707 17,999,829 17,035,053 128,725,842 6,414,855 227,776,369	54,145,370	3,129,687.63
5200	BUILDING MATERIALS	42			350,207.57
5251	HARDWARE STORES	19	13,840,497 1,769,196	6,040,128 628,067	36,279.47
5252	FARM EQUIPMENT DEALERS	10	1,700,100	020,007	00,270.47
5300	GENERAL MERCHANDISE, EXCEPT DEPARTMENT STORES	96	9,745,187	7,456,429	430,821.95
			9,745,167	7,456,429	
5310	DEPARTMENT STORES	21	30,760,027	29,288,061	1,703,387.73
5400	RETAIL FOOD STORES	140	53,484,925	48,630,982	2,813,745.82
5510	MOTOR VEHICLE DEALERS	57	13,753,046	7,191,210	417,701.16
5540	GASOLINE SERVICE STATIONS	50	3,781,004	2,694,712	156,205.26
5592	MOBILE HOME DEALERS	18	30,760,027 53,484,925 13,753,046 3,781,004 5,776,674 12,929,564 16,505,077 18,893,404 39,858,254	4,685,517	272,324.42
5599	MISCELLANEOUS VEHICLE AND AUTO ACCESSORY DEALERS	116	12,929,564	9,676,375	558,133.46
5600	APPAREL AND ACCESSORY STORES	175	16,505,077	15,525,312	902,626.65
5700	FURNITURE, HOME FURNISHINGS AND APPLIANCE STORES	110	18,893,404	14, 109, 846	819 001 22
5800	EATING AND DRINKING PLACES	566	39,858,254	39,153,071 6,231,896	2,265,298.88
5813	LIQUOR DISPENSERS - BY THE DRINK	66	6,268,075	6 231 896	360,067.18
5910	DRUG AND PROPRIETARY STORES	27	15,466,806	13, 162, 186	759,713.93
5920	PACKAGE LIQUOR STORES	21	13,400,000	10, 102, 100	/30,/10:00
5990	MISCELLANEOUS RETAILERS	2.020	186,333,513	130,728,687	7,561,964,60
				336,647,870	10, 400, 005, 85
RETL	TOT. RETAIL TRADE	3,535	430,670,039	336,647,870	19,489,995.85
6000	BANKS	24	6,428,770	4,994,166	290,036.69
6100	CREDIT AGENCIES, EXCEPT BANKS AND S-AND-L ASSOC.		1,332,772	982,027 12,530 1,672,785 1,596,557	57,053.60
6120	SAVINGS AND LOAN ASSOCIATIONS	5	84,947	12,530	728.31
6200	SECUTY. AND COMDTY. BROKERS, DELRS., EXCGS., SERV.	31	1,706,069	1,672,785	97,227.77
6300	INSURANCE AGENTS, CARRIERS, BROKERS AND SERVICES	59	2,268,876	1.596.557	92.878.30
6510	REAL EST. OPER-LESR-AGT., ETC., AND TITLE ABSTRACT	372	17,914,046	10,763,260	624,927.04
6550	REAL ESTATE SUBDIVIDERS AND DEVELOPERS	32	1,748,963	1,325,074	77,021.38
6700	HOLDING AND OTHER INVESTMENT COMPANIES	37	15,062,824	2,038,166	118,611,62
FIRE	TOT. FINANCE, INSURANCE AND REAL ESTATE	583	46,547,266	23,384,566	1,358,484.71
TINE	TOT: TINANGE, INSORANGE AND REAL ESTATE	565	40,547,200	23, 384, 388	1,008,404.71
7000	HOTELS, MOTELS, TRAILER PARKS AND OTHER LODGING	137	16,166,691	15,274,427	889,489.11
7200	PERSONAL SERVICES	1,009	12,019,894	11,617,437	673,960.06
7300	MISCELLANEOUS BUSINESS SERVICES	1,683	91,036,482	56,288,720	3,253,111.78
7391	COMMERCIAL RESEARCH AND DEVELOPMENT LABORATORIES	24	95,217,375	72,222,253	3.887.908.86
7500	AUTOMOBILE RENTAL, REPAIR AND OTHER SERVICES	420	23,546,665	20,581,775	1,192,458.17
7600	MISCELLANEOUS REPAIR SERVICES	256	4,510,163	2,952,840	
1000	MIJULLANEUUJ KEFAIN JENVIULJ	200	4,010,100	2,002,040	170,700.07

\* MONTHLY \* \* EDITED \*

### BUSINESS ACTIVITY REPORTED IN SEPTEMBER, 1998

### LOCATION : 02-000 BERNALILLO COUNTY

SIC CODE		NO. TAX RETURNS	TOTAL REPORTED GROSS RECEIPTS	TAXABLE GROSS RECEIPTS	REPORTED TAX DUE
7800 7900 8010 8060 8100 8200 8600 8900 8910 SERV	MOTION PICTURE THEATERS AND PRODUCTION AMUSEMENT AND RECREATION SERVICES PHYSICIANS, DENTISTS AND OTHERS HOSPITALS AND OTHER HEALTH SERVICES LEGAL SERVICES EDUCATIONAL SERVICES NONPROFIT MEMBERSHIP ORGANIZATIONS MISCELLANEOUS SERVICES ENGINEERING AND ARCHITECTURAL SERVICES TOT. SERVICES	25 57 703 180 716 99 36 2,425 229 7,999	2,570,866 4,908,193 28,145,337 18,976,331 24,354,138 2,653,499 1,130,486 106,551,358 17,698,607 449,486,085	2,296,332 3,396,921 26,964,638 16,731,796 23,652,518 2,275,783 1,057,651 70,441,147 8,272,934 334,027,172	133,474.31 195,533.29 1,566,180.86 971,832.53 1,374,546.41 132,743.31 61,420.95 4,062,929.20 471,182.12 19,037,531.83
9200 9300 GOVT	STATE GOVT EXCLUDE EDUCATION AND INSTITUTIONS LOCAL GOVERNMENT - COUNTIES TOT. GOVERNMENT	10	17,554	15,060	843.51
9999	NONCLASSIFIABLE ESTABLISHMENTS - (SERVICES)	44	4,818,379	2,590,852	150,525.86
тот-	TOTAL FOR ALL INDUSTRIES IN THIS LOCATION	16,414	1,565,726,461	943,382,406	54,247,526.21
TEL-	INTERSTATE TELECOMMUNICATIONS	91	5,789,669	5,777,023	245,523.47

\* MONTHLY \* \* EDITED \*

## BUSINESS ACTIVITY REPORTED IN SEPTEMBER, 1998

LOCATION : 28-000 CATRON COUNTY

SIC CODE		NO. TAX RETURNS	TOTAL REPORTED GROSS RECEIPTS	TAXABLE GROSS RECEIPTS	REPORTED TAX DUE
1500 1700 CONS	GENERAL BUILDING CONTRACTORS SPECIAL TRADE CONTRACTORS TOT. CONTRACT CONSTRUCTION	9 6 15	436,633 69,100 505,733	436,633 68,500 505,133	22,377.42 3,807.55 26,184.97
3200 3600 3900 MFG-	STONE, CLAY, GLASS, AND CONCRETE PRODUCTS ELECTRICAL MACHINERY,EQUIPMENT AND SUPPLIES MISCELLANEOUS MANUFACTURING TOT. MANUFACTURING	0	719- 169,923	0 32,004	0.00
4100 4200	LOCAL AND HIGHWAY PASSENGER TRANSPORTATION MOTOR FREIGHT TRANS., WAREHOUSING, TRANS. SERVICES	-			
48 10 4830 4900 TCU-	TELEPHONE AND TELEGRAPH COMMUNICATIONS RADIO AND TELEVISION BROADCASTING ELECTRIC WATER AND SANITARY SERVICE UTILITIES TOT. TRANSPORTATION, COMMUNICATIONS AND UTILITIES	39 5 4 53	128,824 11,378 139,892 339,386	86,008 11,378 124,459 260,356	4,600.56 653.05 6,520.19 13,825.30
5070 5090 WHSL	HARDWARE, PLUMBING AND HEATING EQUIP. AND SUPPLIES MISCELLANEOUS WHOLESALERS TOT. WHOLESALE TRADE				
5251 5300 5310 5400	HARDWARE STORES GENERAL MERCHANDISE, EXCEPT DEPARTMENT STORES DEPARTMENT STORES RETAIL FOOD STORES	6	18,863	18,671	962.36
5400 5540 5599 5600 5700	GASOLINE SERVICE STATIONS MISCELLANEOUS VEHICLE AND AUTO ACCESSORY DEALERS APPAREL AND ACCESSORY STORES	7	119,285	114,000	5,842.49
5700 5800 5813	FURNITURE, HOME FURNISHINGS AND APPLIANCE STORES EATING AND DRINKING PLACES LIQUOR DISPENSERS - BY THE DRINK	7	76,812	76,812	4,045.69
5990 RETL	MISCELLANEOUS RETAILERS TOT. RETAIL TRADE	20 50	114,127 378,633	72,274 324,792	3,938.83 17,175.26
6510 6550	REAL EST. OPER-LESR-AGT., ETC., AND TITLE ABSTRACT REAL ESTATE SUBDIVIDERS AND DEVELOPERS			*	
FIRE	TOT. FINANCE, INSURANCE AND REAL ESTATE	11	153,672	66,356	3,541.76
7000 7200	HOTELS, MOTELS, TRAILER PARKS AND OTHER LODGING PERSONAL SERVICES	7	32,134	31,666	1,795.04
7300 7500 7600	MISCELLANEOUS BUSINESS SERVICES AUTOMOBILE RENTAL, REPAIR AND OTHER SERVICES MISCELLANEOUS REPAIR SERVICES	8 3 3	21,474 10,192 17,105	21,474 10,175 16,954	1,101.94 545.97 879.43

REPORT NO. 080

### TAXATION AND REVENUE DEPARTMENT STATE OF NEW MEXICO COMBINED REVENUE SYSTEM \* MONTHLY \* ANALYSIS OF GROSS RECEIPTS TAX BY STANDARD INDUSTRIAL CLASSIFICATION

\* EDITED \*

# BUSINESS ACTIVITY REPORTED IN SEPTEMBER, 1998

LOCATION : 28-000 CATRON COUNTY

SIC CODE		NO. TAX RETURNS	TOTAL REPORTED GROSS RECEIPTS	TAXABLE GROSS RECEIPTS	REPORTED TAX DUE
7900 8200 8900 SERV	AMUSEMENT AND RECREATION SERVICES EDUCATIONAL SERVICES MISCELLANEOUS SERVICES TOT. SERVICES	17 4 1	76,492 280,614	69,841 273,327	3,612.44 14,260.71
9999	NONCLASSIFIABLE ESTABLISHMENTS - (SERVICES)				
тот-	TOTAL FOR ALL INDUSTRIES IN THIS LOCATION	180	1,837,256	1,462,383	76,649.52
TEL-	INTERSTATE TELECOMMUNICATIONS	25	1,336-	944-	40.11-



# TAXATION AND REVENUE DEPARTMENT STATE OF NEW MEXICO COMBINED REVENUE SYSTEM

PAGE 6 RUN DATE: 10/09/98 RUN NUMBER: 249.00

\* EDITED \*

\* MONTHLY \* ANALYSIS OF GROSS RECEIPTS TAX BY STANDARD INDUSTRIAL CLASSIFICATION

# BUSINESS ACTIVITY REPORTED IN SEPTEMBER, 1998

DCATION : 04-000 CHAVES COUNTY

IC ODE		NO. TAX RETURNS	TOTAL REPORTED GROSS RECEIPTS	TAXABLE GROSS RECEIPTS	REPORTED TAX DUE
0100	AGRICULTURAL PRODUCTION	4	1,101,297	12,639	790.72
700	AGRICULTURAL SERVICES	12	2, 153, 235	172,100	10,796.99
GRI	TOT. AGRICULTURE	16	3,254,533	184,739	11,587.71
	TOT: AGRICOLIOKE	10	3,234,333	104,739	11,567.71
310	CRUDE PETROL., NATURAL GAS, NATURAL GAS LIQUIDS				
381	OIL AND GAS WELL DRILLING				
389	OIL AND GAS FIELD SERVICES, EXCEPT DRILLING	15	363,405	348,418	20,961.04
400	NONMETALLIC MINERALS, EXCEPT FUELS AND POTASH		-	·	
INE	TOT. MINING	20	629,191	471,212	28,760.19
			· • • · - ·	· · · · <b>,</b> _ · - · _	
500	GENERAL BUILDING CONTRACTORS	91	5,299,527	4,725,164	301,105.09
610	HIGHWAY CONTRACTORS	9	3,860,821	3,487,027	207,899.40
520	NON-BUILDING HEAVY CONTRACTORS, EXCEPT HIGHWAY	4	61,452	41,113	2,696.54
700	SPECIAL TRADE CONTRACTORS	117	2,850,946	1,865,347	117,804.93
ONS	TOT. CONTRACT CONSTRUCTION	221	12,072,746	10, 118,651	629,505.96
			2,072,770	10, 10,000	020,000.00
000	FOOD AND KINDRED PRODUCTS, EXCEPT MEAT PRODUCTS	8	395,492	38,349	2,491.86
400	LUMBER, WOOD AND PAPER PRODUCTS				
700	PRINTING AND PUBLISHING	8	378,627	283,699	18,440.46
200	STONE, CLAY, GLASS, AND CONCRETE PRODUCTS	5	321,047	67,554	4,058.08
400	PRIMARY METAL INDUST., FABRICATED METAL PRODUCTS	-		,	-
600	ELECTRICAL MACHINERY, EQUIPMENT AND SUPPLIES	5	39.337	39,085	2,540,47
700	TRANSPORTATION EQUIPMENT	3	2,573	2,573	167.23
800	PROF., SCIENTIF., OPTIC., OTHER PRECIS. INSTRUMTS.	3	2,573	2,575	167.23
900	MISCELLANEOUS MANUFACTURING	29	1,226,107	197,288	10 110 12
500 FG-	TOT. MANUFACTURING	62			12,449.43
ru-	TOT. MANUFACTURING	62	2,509,932	650,646	41,548.30
100	LOCAL AND HIGHWAY PASSENGER TRANSPORTATION				
200	MOTOR FREIGHT TRANS., WAREHOUSING, TRANS. SERVICES	26	11,679,649	86,917	4,903.53
500	AIR TRANSPORTATION				.,
810	TELEPHONE AND TELEGRAPH COMMUNICATIONS	95	1,470,503	1,378,300	88,438.00
830	RADIO AND TELEVISION BROADCASTING	8	197,065	144,224	9,256.41
900	ELECTRIC WATER AND SANITARY SERVICE UTILITIES	16	2,835,610	2,083,272	127, 194.06
920	GAS UTILITIES	36	449,949	429,768	27,454.16
CU-		187	16,844,182	4,305,589	268,730.01
00	TOT: TRANSPORTATION, COMMONICATIONS AND UTILITIES	107	10,044,102	4,305,589	268,730.01
010	MOTOR VEHICLES AND AUTOMOTIVE EQUIPMENT	4	240,438	117,464	7,555.64
020	DRUGS, CHEMICALS AND ALLIED PRODUCTS	4	236,327	159,209	10,347.01
040	GROCERIES AND RELATED PRODUCTS	12	1,069,315	234,335	15,231.81
060	ELECTRICAL GOODS AND HOUSEHOLD APPLIANCES	3	391,896	50,633	3,291.17
070	HARDWARE, PLUMBING AND HEATING EQUIP. AND SUPPLIES	ĕ	61,363-	25,449-	1,654.18-
080	MACHINERY, EQUIPMENT AND SUPPLIES	14	439,572	339,473	21,806.01
090	MISCELLANEOUS WHOLESALERS	62	6,712,687	848,766	54,957,29
092	PETROLEUM AND PETROLEUM PRODUCTS	19		220,775	
052	FLIRULEUM AND FEIRULEUM PRODUCIS	19	304,756	220,775	14,177.24

\* MONTHLY \* \* EDITED \*

### BUSINESS ACTIVITY REPORTED IN SEPTEMBER, 1998

LOCATION : 04-000 CHAVES COUNTY

SIC		NO. TAX	TOTAL REPORTED	TAXABLE	REPORTED
CODE		RETURNS		GROSS RECEIPTS	TAX DUE
WHSL	TOT. WHOLESALE TRADE	124	9,333,628	1,945,207	125,711.99
5200	BUILDING MATERIALS	3	579.104	438,623 445,838 467,308 369,264 2,245,065 4,385,327 377,519 164,479 86,305 369,207 780,196 567,570 3,075,034 213,624 1,311,579 310,425 10,070,263 25,677,626	28.510.52
5251	HARDWARE STORES	8	523.373	445.838	28,979,47
5252			723.327	467.308	30.248.71
5300	FARM EQUIPMENT DEALERS General Merchandise, except department stores	14	456,987	369,264	23,961,75
5310	DEPARTMENT STORES	8	2.335.777	2.245.065	145,935,49
5400	RETAIL FOOD STORES	21	5.550.348	4,385,327	283.877.09
5510	MOTOR VEHICLE DEALERS	9	2,213,862	377.519	24.538.71
5540	GASOLINE SERVICE STATIONS	8	436,976	164,479	10, 180, 94
5592	MOBILE HOME DEALERS	4	103, 166	86,305	5,609,81
5599	MISCELLANEOUS VEHICLE AND AUTO ACCESSORY DEALERS	9	599,366	369,207	23,998,43
5600	APPAREL AND ACCESSORY STORES	22	788,232	780, 196	50.711.93
5700	FURNITURE HOME EURNISHINGS AND APPLIANCE STORES	22	654 239	567,570	36 625 49
5800	FATING AND DRINKING PLACES	69	3 260 712	3 075 034	199 378 87
5813	LIQUOR DISPENSERS - BY THE DRINK	ĕ	213 841	213 624	13 716 75
5910	DDIIG AND DDODDIETADY STODES	6	1 480 812	1 311 579	85 252 64
5920	DACKAGE I TOURD STORES	5	320 851	310 425	19 988 01
5990	MISCELLANEOUS DETAILEDS	265	12 420 816	10 070 262	649,300,16
RETL	MISCELLANEOUS RETAILERS	205	32 661 788	25 677 626	1 660 714 77
REIL	DEPARTMENT STORES RETAIL FOOD STORES MOTOR VEHICLE DEALERS GASOLINE SERVICE STATIONS MOBILE HOME DEALERS MISCELLANEOUS VEHICLE AND AUTO ACCESSORY DEALERS APPAREL AND ACCESSORY STORES FURNITURE, HOME FURNISHINGS AND APPLIANCE STORES EATING AND DRINKING PLACES LIQUOR DISPENSERS - BY THE DRINK DRUG AND PROPRIETARY STORES PACKAGE LIQUOR STORES MISCELLANEOUS RETAILERS TOT. RETAIL TRADE	404	32,001,700	25,677,626	1,660,714.77
6000	BANKS CREDIT AGENCIES, EXCEPT BANKS AND S-AND-L ASSOC. SAVINGS AND LOAN ASSOCIATIONS SECUTY. AND COMDTY. BROKERS, DELRS., EXCGS., SERV. INSURANCE AGENTS, CARRIERS, BROKERS AND SERVICES	8	338,846	315,798	20,517.14
6100	CREDIT AGENCIES, EXCEPT BANKS AND S-AND-L ASSOC.	3	3,537	3,537	211.87
6120	SAVINGS AND LOAN ASSOCIATIONS	3	143,332	26,262	1,707.03
6200	SECUTY. AND COMDTY. BROKERS, DELRS., EXCGS., SERV.	6	87,229	87,229	5,669.55
6300	INSURANCE AGENTS, CARRIERS, BROKERS AND SERVICES	8	133, 154	121,431	7,893.01
6510	REAL EST. OPER-LESR-AGT., ETC., AND TITLE ABSTRACT	18	351,909	320,555	20,371.52
6550	REAL ESTATE SUBDIVIDERS AND DEVELOPERS	4	117,712	111,705	7,210.71
6700	HOLDING AND OTHER INVESTMENT COMPANIES	4	60.255	26.429	1.717.92
FIRE	BANKS CREDIT AGENCIES, EXCEPT BANKS AND S-AND-L ASSOC. SAVINGS AND LOAN ASSOCIATIONS SECUTY. AND COMDTY. BROKERS, DELRS., EXCGS., SERV. INSURANCE AGENTS, CARRIERS, BROKERS AND SERVICES REAL EST. OPER-LESR-AGT., ETC., AND TITLE ABSTRACT REAL ESTATE SUBDIVIDERS AND DEVELOPERS HOLDING AND OTHER INVESTMENT COMPANIES TOT. FINANCE, INSURANCE AND REAL ESTATE	54	1,235,974	1,012,946	65,298.75
7000	HOTELS, MOTELS, TRAILER PARKS AND OTHER LODGING	45	1,268,679	860,823	55,640.15
7200	PERSONAL SERVICES	66	702,630	694,776	45,147.86
7300	MISCELLANEOUS BUSINESS SERVICES	111	1,668,459	860,823 694,776 1,546,356	100,106.26
7500	AUTOMOBILE RENTAL, REPAIR AND OTHER SERVICES	57	1,177,588	1,025,835 322,988	65,677.08
7600	MISCELLANEOUS REPAIR SERVICES	32	438,410	322,988	20,568.37
7800	MOTION PICTURE THEATERS AND PRODUCTION				
7900	AMUSEMENT AND RECREATION SERVICES	11	163,357	102,702	6,674.75
8010	PHYSICIANS, DENTISTS AND OTHERS	72	2,476,652	102,702 2,365,274 1,438,159 824,165 139,283	153,708.05
8060	HOSPITALS AND OTHER HEALTH SERVICES	22	1,469,170	1,438,159	93,480.39
8100	LEGAL SERVICES	35	860,440	824,165	53,569.36
8200	EDUCATIONAL SERVICES	15	200,023	139,283	9,052.15
8600	NONPROFIT MEMBERSHIP ORGANIZATIONS				
8900	MISCELLANEOUS BUSINESS SERVICES AUTOMOBILE RENTAL, REPAIR AND OTHER SERVICES MISCELLANEOUS REPAIR SERVICES MOTION PICTURE THEATERS AND PRODUCTION AMUSEMENT AND RECREATION SERVICES PHYSICIANS, DENTISTS AND OTHERS HOSPITALS AND OTHER HEALTH SERVICES LEGAL SERVICES EDUCATIONAL SERVICES NONPROFIT MEMBERSHIP ORGANIZATIONS MISCELLANEOUS SERVICES	318	9,370,092	5,855,944	378,768.84

PAGE 8 RUN DATE: 10/09/98 RUN NUMBER: 249.00

\* MONTHLY \* \* EDITED \*

### BUSINESS ACTIVITY REPORTED IN SEPTEMBER, 1998

LOCATION : 04-000 CHAVES COUNTY

SIC CODE		NO. TAX RETURNS	TOTAL REPORTED GROSS RECEIPTS	TAXABLE GROSS RECEIPTS	REPORTED TAX DUE
8910 SERV	ENGINEERING AND ARCHITECTURAL SERVICES TOT. SERVICES	10 797	456,633 20,372,281	157,164 15,453,613	10,188.67 1,000,386.79
9999	NONCLASSIFIABLE ESTABLISHMENTS - (SERVICES)	3	106,817	85,876	5,581.96
тот-	TOTAL FOR ALL INDUSTRIES IN THIS LOCATION	1,968	99,021,071	59,906,105	3,837,826.43
TEL-	INTERSTATE TELECOMMUNICATIONS	67	455,368	457,320	19,436.14

REPORT NO. 080

### TAXATION AND REVENUE DEPARTMENT STATE OF NEW MEXICO COMBINED REVENUE SYSTEM \* MONTHLY \* ANALYSIS OF GROSS RECEIPTS TAX BY STANDARD INDUSTRIAL CLASSIFICATION

\* EDITED \*

### BUSINESS ACTIVITY REPORTED IN SEPTEMBER, 1998

LOCATION : 33-000 CIBOLA COUNTY

SIC CODE		NO. TAX RETURNS	TOTAL REPORTED GROSS RECEIPTS	TAXABLE GROSS RECEIPTS	REPORTED TAX DUE
0700 AGRI	AGRICULTURAL SERVICES TOT. AGRICULTURE				
1381 MINE	OIL AND GAS WELL DRILLING TOT. MINING				
1500	GENERAL BUILDING CONTRACTORS	35	731,839	629,102	41,562.93
1610	HIGHWAY CONTRACTORS	8	2,584,291	2,330,352	150,892.67
1620	NON-BUILDING HEAVY CONTRACTORS, EXCEPT HIGHWAY	4	7,437	5,737	358.57
1700	SPECIAL TRADE CONTRACTORS	39	381,402	113,085	7,426.58
CONS	TOT. CONTRACT CONSTRUCTION	86	3,704,969	3,078,276	200,240.75
2000	FOOD AND KINDRED PRODUCTS, EXCEPT MEAT PRODUCTS				
3200	STONE, CLAY, GLASS, AND CONCRETE PRODUCTS	4	679,765	48,379	3,275.14
3500	MACHINERY, EXCEPT ELECTRICAL				
3600	ELECTRICAL MACHINERY, EQUIPMENT AND SUPPLIES	6	2,599	2,590	172.42
3700	TRANSPORTATION EQUIPMENT				
3900	MISCELLANEOUS MANUFACTURING	14	455,581	301,406	18,976.78
MFG-	TOT. MANUFACTURING	30	1,201,951	357,643	22,783.24
4100	LOCAL AND HIGHWAY PASSENGER TRANSPORTATION				
4200	MOTOR FREIGHT TRANS., WAREHOUSING, TRANS. SERVICES	3	250,527	47,725	3,039.30
4810	TELEPHONE AND TELEGRAPH COMMUNICATIONS	63	535,710	529,409	34,926.10
4830	RADIO AND TELEVISION BROADCASTING				
4900	ELECTRIC WATER AND SANITARY SERVICE UTILITIES	8	932,744	607,354	40,005.44
4920	GAS UTILITIES	22	158,542	129,787	8,760.61
TCU-	TOT. TRANSPORTATION, COMMUNICATIONS AND UTILITIES	99	1,896,914	1,324,974	87,428.03
5020	DRUGS. CHEMICALS AND ALLIED PRODUCTS				
5040	GROCERIES AND RELATED PRODUCTS	7	32,962	8,768-	600.90-
5070	HARDWARE, PLUMBING AND HEATING EQUIP. AND SUPPLIES				
5080	MACHINERY, EQUIPMENT AND SUPPLIES	8	22,681	14,214	966.87
5090	MISCELLANEOUS WHOLESALERS	34	250,269	63,432	4,311,15
5092	PETROLEUM AND PETROLEUM PRODUCTS	8	631,180	278,109	17,986.20
WHSL	TOT. WHOLESALE TRADE	61	1,135,881	391,397	25,688.74
WIIJL	TOT. WHOLESALL TRADE	01	1,105,001	001,007	25,000.74
5200	BUILDING MATERIALS				
5251	HARDWARE STORES				
5300	GENERAL MERCHANDISE, EXCEPT DEPARTMENT STORES	29	2,040,766	1,656,936	112,797.18
5400	RETAIL FOOD STORES	14	1,534,443	1,394,818	94,412.61
5510	MOTOR VEHICLE DEALERS	6	133,757	51,004	3,474.62
5540	GASOLINE SERVICE STATIONS	7	484,051	149,035	10,152.99
5592	MOBILE HOME DEALERS				
5599	MISCELLANEOUS VEHICLE AND AUTO ACCESSORY DEALERS	4	298,969	195,589	13,324.48

\* MONTHLY \* \* EDITED \*

### BUSINESS ACTIVITY REPORTED IN SEPTEMBER, 1998

LOCATION : 33-000 CIBOLA COUNTY

SIC CODE		ND. TAX RETURNS	TOTAL REPORTED GROSS RECEIPTS	TAXABLE GROSS RECEIPTS	REPORTED TAX DUE
5600 5700 5800 5813 5910 5920	APPAREL AND ACCESSORY STORES FURNITURE, HOME FURNISHINGS AND APPLIANCE STORES EATING AND DRINKING PLACES LIQUOR DISPENSERS - BY THE DRINK DRUG AND PROPRIETARY STORES PACKAGE LIQUOR STORES	7 5 36 12	159,698 325,515 2,696,158 204,734	159,698 49,792 1,448,475 204,734	10,879.44 3,392.09 98,522.02 13,611.30
5990 RETL	MISCELLANEOUS RETAILERS TOT. RETAIL TRADE	104 230	1,247,850 9,738,336	901,606 6,638,272	60,140.42 449,766.17
6000 6100 6120	BANKS CREDIT AGENCIES, EXCEPT BANKS AND S-AND-L ASSOC. SAVINGS AND LOAN ASSOCIATIONS	5	83,056	66,365	4,516.15
6510 6700	REAL EST. OPER-LESR-AGT., ETC., AND TITLE ABSTRACT HOLDING AND OTHER INVESTMENT COMPANIES	4	47,851	47,306	3,222.74
FIRE	TOT. FINANCE, INSURANCE AND REAL ESTATE	14	164,907	135,700	9,135.14
7000	HOTELS, MOTELS, TRAILER PARKS AND OTHER LODGING	12	420,709	412,885	28,127.82
7200	PERSONAL SERVICES	26 4 1	80,778	78,489 1,439,636	5,347.10 97,822.89
7300	MISCELLANEOUS BUSINESS SERVICES	35	1,546,939 188,032	175,375	11,878.69
7500 7600	AUTOMOBILE RENTAL, REPAIR AND OTHER SERVICES MISCELLANEOUS REPAIR SERVICES	9	67,830	57,222	3,584.98
7800	MOTION PICTURE THEATERS AND PRODUCTION	5	130,407	130,407	8,758.04
7900	AMUSEMENT AND RECREATION SERVICES	6	105,738	92,685	6,131.55
8010 8060	HOSTICIANS, DENTISTS AND OTHERS HOSPITALS AND OTHER HEALTH SERVICES	12	229,034	183,995	12,499.11
8100 8600	LEGAL SERVICES NONPROFIT MEMBERSHIP ORGANIZATIONS	5	68,353	68,353	4,656.55
8900	MISCELLANEOUS SERVICES	87	402,082	343,961	22,790.01
SERV	TOT. SERVICES	242	3,290,560	3,033,667	205,047.84
9999	NONCLASSIFIABLE ESTABLISHMENTS - (SERVICES)				
тот-	TOTAL FOR ALL INDUSTRIES IN THIS LOCATION	767	21,292,749	15,115,109	1,010,661.50
TEL-	INTERSTATE TELECOMMUNICATIONS	41	120,968	120,865	5,136.74

\* EDITED \*

# BUSINESS ACTIVITY REPORTED IN SEPTEMBER, 1998

LOCATION : 09-000 COLFAX COUNTY

SIC CODE		NO. TAX RETURNS	TOTAL REPORTED GROSS RECEIPTS	TAXABLE GROSS RECEIPTS	REPORTED TAX DUE
0100	AGRICULTURAL PRODUCTION	4	68,295	68,295	3,939.27
0700	AGRICULTURAL SERVICES	3	60,545	60,545	4,076.34
0800	FORESTRY AND FISHERIES	4	11,274	6,153	355.59
AGRI		4 1 <b>1</b>		134,993	8,371.20
AGRI	TOT. AGRICULTURE		140,113	134,993	8,371.20
1381	OIL AND GAS WELL DRILLING	4	4,409	4,409	268.84
MINE	TOT. MINING	4	4,409	4,409	268.84
1500	GENERAL BUILDING CONTRACTORS	80	3,202,171	2,884,205	184,951.58
1610	HIGHWAY CONTRACTORS	7	514,505	433,468	24,832.91
1620	NON-BUILDING HEAVY CONTRACTORS, EXCEPT HIGHWAY	10	193,426	120,345	7,302.02
1700	SPECIAL TRADE CONTRACTORS	74	1,476,694	1,012,864	64,016.24
CONS	TOT. CONTRACT CONSTRUCTION	171	5,386,795	4,450,881	281,102.75
CUNS	TOT. CONTRACT CONSTRUCTION	171	5,388,795	4,450,881	201,102.75
2000	FOOD AND KINDRED PRODUCTS, EXCEPT MEAT PRODUCTS				
2010	MEAT PACKING AND OTHER MEAT PRODUCTS				
2400	LUMBER, WOOD AND PAPER PRODUCTS				
2700	PRINTING AND PUBLISHING	5	101,552	73,532	5,010.12
3200	STONE, CLAY, GLASS, AND CONCRETE PRODUCTS				
3400	PRIMARY METAL INDUST., FABRICATED METAL PRODUCTS	3	381,785	50	3.47
3600	ELECTRICAL MACHINERY, EQUIPMENT AND SUPPLIES	12	6,063	5,910	380.28
3700	TRANSPORTATION EQUIPMENT		-,	-,	
3900	MISCELLANEOUS MANUFACTURING	4	50,458	9,867	608.84
MFG-	TOT. MANUFACTURING	30	756,014	96,192	6,466.97
			,		.,
4100	LOCAL AND HIGHWAY PASSENGER TRANSPORTATION				
4200	MOTOR FREIGHT TRANS., WAREHOUSING, TRANS. SERVICES	8	258,178	44,149	2,573.57
4500	AIR TRANSPORTATION				
4810	TELEPHONE AND TELEGRAPH COMMUNICATIONS	109	418,844	412,125	26,185.45
4830	RADIO AND TELEVISION BROADCASTING	4	139,710	133,003	9,065.99
4900	ELECTRIC WATER AND SANITARY SERVICE UTILITIES	9	629,761	500,480	29,788.97
4920	GAS UTILITIES	7	391,186	185,052	11,739.68
TCU-	TOT. TRANSPORTATION, COMMUNICATIONS AND UTILITIES	142	1,942,287	1,357,956	84,553.28
					-
5010	MOTOR VEHICLES AND AUTOMOTIVE EQUIPMENT				
5020	DRUGS, CHEMICALS AND ALLIED PRODUCTS				
5040	GROCERIES AND RELATED PRODUCTS	6	17,348	0	0.00
5070	HARDWARE, PLUMBING AND HEATING EQUIP. AND SUPPLIES				
5080	MACHINERY, EQUIPMENT AND SUPPLIES	6	192	119	7.91
5090	MISCELLANEOUS WHOLESALERS	35	209,373	86,356	5,044.55
5092	PETROLEUM AND PETROLEUM PRODUCTS		,		-,
WHSL	TOT. WHOLESALE TRADE	52	774,397	199,985	12,849.38
WIJL	TOT. HIDLEGALE HADE	52	,,,,,,,,,,,,,,,,,,,,,,,,,,,,,,,,,,,,,,,	,	12,040.00
5200	BUILDING MATERIALS	8	1,806,605	779,813	49,923.98
5200	DOILDING MATENIALD	0	1,000,000	,,,,,,,,,,,,,,,,,,,,,,,,,,,,,,,,,,,,,,,	40,020.00



\_

PAGE 12 RUN DATE: 10/09/98 RUN NUMBER: 249.00

\_

\* MONTHLY \* \* EDITED \*

### BUSINESS ACTIVITY REPORTED IN SEPTEMBER, 1998

LOCATION : 09-000 COLFAX COUNTY

SIC CODE		NO. TAX RETURNS	TOTAL REPORTED GROSS RECEIPTS	TAXABLE GROSS RECEIPTS	REPORTED TAX DUE
5251 5300 5310 5400 5510	HARDWARE STORES GENERAL MERCHANDISE, EXCEPT DEPARTMENT STORES DEPARTMENT STORES RETAIL FOOD STORES MOTOR VEHICLE DEALERS	15 5 15	87,852 658,565 2,045,713	86,265 652,727 1,693,309	5,836.93 45,161.93 113,815.09
5540 5599 5600 5700 5800 5813	GASOLINE SERVICE STATIONS MISCELLANEOUS VEHICLE AND AUTO ACCESSORY DEALERS APPAREL AND ACCESSORY STORES FURNITURE, HOME FURNISHINGS AND APPLIANCE STORES EATING AND DRINKING PLACES LIQUOR DISPENSERS - BY THE DRINK	14 7 4 6 35 7	1,027,035 459,562 141,569 99,978 1,259,517 90,541	674,577 382,443 141,569 66,961 1,101,480 90,541	44,644.42 24,617.95 9,570.00 4,615.99 73,837.36 6,281.31
5910 5990 RETL	DRUG AND PROPRIETARY STORES MISCELLANEOUS RETAILERS TOT. RETAIL TRADE	3 132 254	328,952 3,093,145 11,355,204	139,671 2,717,448 8,737,877	9,196.80 160,196.07 562,340.99
6000 6100 6200 6300 6510 6550 6700	BANKS CREDIT AGENCIES, EXCEPT BANKS AND S-AND-L ASSOC. SECUTY. AND COMDTY. BROKERS, DELRS., EXCGS., SERV. INSURANCE AGENTS, CARRIERS, BROKERS AND SERVICES REAL EST. OPER-LESR-AGT., ETC., AND TITLE ABSTRACT REAL ESTATE SUBDIVIDERS AND DEVELOPERS HOLDING AND OTHER INVESTMENT COMPANIES	7 4 3 23	219,180 8,139 36,114 1,474,181	136,277 8,139 9,070 1,471,114	9,213.79 562.05 623.35 90,280.86
FIRE 7000 7200 7300 7500	TOT. FINANCE, INSURANCE AND REAL ESTATE HOTELS, MOTELS, TRAILER PARKS AND OTHER LODGING PERSONAL SERVICES MISCELLANEOUS BUSINESS SERVICES AUTOMOBILE RENTAL, REPAIR AND OTHER SERVICES	42 31 28 49 21	1,780,954 1,406,919 199,361 399,390 171,298	1,664,070 1,404,996 199,361 286,972 158,547	103,122.32 90,940.67 13,673.11 19,295.54 10,771.82
7600 7800 7900 8010 8060 8100 8200	MISCELLANEOUS REPAIR SERVICES MOTION PICTURE THEATERS AND PRODUCTION AMUSEMENT AND RECREATION SERVICES PHYSICIANS, DENTISTS AND OTHERS HOSPITALS AND OTHER HEALTH SERVICES LEGAL SERVICES EDUCATIONAL SERVICES	16 4 16 3 5	57,157 480,994 241,736 253,196 56,231	54,016 480,994 229,447 252,496 56,231	3,493.25 27,197.55 15,812.23 17,516.89 3,901.03
8600 8900 8910 SERV 9393	NONPROFIT MEMBERSHIP ORGANIZATIONS MISCELLANEOUS SERVICES ENGINEERING AND ARCHITECTURAL SERVICES TOT. SERVICES LOCAL GOVERNMENT - MUNICIPALITIES	138 12 326	653,336 86,409 4,161,355	601,969 85,422 3,965,779	37,427.89 5,248.51 254,391.29
COVT	TOT GOVERNMENT				

GOVT TOT. GOVERNMENT

9999 NONCLASSIFIABLE ESTABLISHMENTS - (SERVICES)

REPORT NO. 080

### TAXATION AND REVENUE DEPARTMENT STATE OF NEW MEXICO COMBINED REVENUE SYSTEM ANALYSIS OF GROSS RECEIPTS TAX BY STANDARD INDUSTRIAL CLASSIFICATION

\* MONTHLY \* \* EDITED \*

# BUSINESS ACTIVITY REPORTED IN SEPTEMBER, 1998

LOCATION : 09-000 COLFAX COUNTY

SIC CODE		NO. TAX RETURNS	TOTAL REPORTED GROSS RECEIPTS	TAXABLE GROSS RECEIPTS	REPORTED TAX DUE
TOT-	TOTAL FOR ALL INDUSTRIES IN THIS LOCATION	1,035	26,608,601	20,890,815	1,332,596.41
TEL-	INTERSTATE TELECOMMUNICATIONS	72	161,868	161,875	6,879.70



PAGE 14 RUN DATE: 10/09/98 RUN NUMBER: 249.00

\* MONTHLY \*

\* EDITED \*

### BUSINESS ACTIVITY REPORTED IN SEPTEMBER, 1998

LOCATION : 05-000 CURRY COUNTY

SIC CODE		NO. TAX RETURNS	TOTAL REPORTED GROSS RECEIPTS	TAXABLE GROSS RECEIPTS	REPORTED TAX DUE
0100 0700 AGRI	AGRICULTURAL PRODUCTION AGRICULTURAL SERVICES TOT. AGRICULTURE				
1400 MINE	NONMETALLIC MINERALS, EXCEPT FUELS AND POTASH TOT. MINING				
1500 1620	GENERAL BUILDING CONTRACTORS Non-Building Heavy Contractors, except Highway				
1700 CONS	SPECIAL TRADE CONTRACTORS TOT. CONTRACT CONSTRUCTION	96 180	2,164,067 7,272,285	1,250,680 5,473,909	74,300.35 327,911.80
2000 2300	FOOD AND KINDRED PRODUCTS, EXCEPT MEAT PRODUCTS APPAREL AND TEXTILE MILL PRODUCTS				
2400 2700 3200	LUMBER, WOOD AND PAPER PRODUCTS PRINTING AND PUBLISHING STONE, CLAY, GLASS, AND CONCRETE PRODUCTS	3	45,369	13,971	862.92
3400	PRIMARY METAL INDUST., FABRICATED METAL PRODUCTS	4	70 051	15 150	007 00
3500 3600 3700	MACHINERY, EXCEPT ELECTRICAL ELECTRICAL MACHINERY,EQUIPMENT AND SUPPLIES TRANSPORTATION EQUIPMENT	4 5	78,851 8,284	15,159 8,297	897.33 501.61
3900 MFG-	MISCELLANEDUS MANUFACTURING TOT. MANUFACTURING	18 39	1,961,160 2,644,808	43,264 180,006	2,620.43 11,027.38
4100	LOCAL AND HIGHWAY PASSENGER TRANSPORTATION				
4200 4500	MOTOR FREIGHT TRANS., WAREHOUSING, TRANS. SERVICES AIR TRANSPORTATION	8	186,199	19,269	1,192.26
4810	TELEPHONE AND TELEGRAPH COMMUNICATIONS	80	1,591,530	1,556,427	91,347.78
4830	RADIO AND TELEVISION BROADCASTING	6	372,561	356,467	21,718.97
4900 4920	ELECTRIC WATER AND SANITARY SERVICE UTILITIES GAS UTILITIES	13 24	3,605,039 671,620	3,007,975 633,891	176,858.27 36,471.35
4920 TCU-	TOT. TRANSPORTATION, COMMUNICATIONS AND UTILITIES	138	6,485,323	5,582,657	328,120.88
5010	MOTOR VEHICLES AND AUTOMOTIVE EQUIPMENT				
5020	DRUGS, CHEMICALS AND ALLIED PRODUCTS	4	222,862	119,810	7,406.07
5040	GROCERIES AND RELATED PRODUCTS	5	89,391	82,869	4,455.49
5060	ELECTRICAL GOODS AND HOUSEHOLD APPLIANCES		-	-	
5070	HARDWARE, PLUMBING AND HEATING EQUIP. AND SUPPLIES	7	172,890-	28,992-	1,796.05-
5080	MACHINERY, EQUIPMENT AND SUPPLIES	11	159,901	123,833	7,626.16
5090	MISCELLANEOUS WHOLESALERS	62	2,543,433	318,549	19,477.56
5092	PETROLEUM AND PETROLEUM PRODUCTS	12	544,690	535,762	33,044.26
WHSL	TOT. WHOLESALE TRADE	106	3,804,607	1,259,260	76,860.64
5200	BUILDING MATERIALS	6	1,159,370	425,307	26,315.83

\* MONTHLY \* \* EDITED \*

# BUSINESS ACTIVITY REPORTED IN SEPTEMBER, 1998

LOCATION : 05-000 CURRY COUNTY

SIC CODE		ND. TAX RETURNS	TOTAL REPORTED GROSS RECEIPTS	TAXABLE GROSS RECEIPTS	REPORTED TAX DUE
5251 5252 5300 5310 5400 5540 5592 5599 5600 5700 5800 5800 5813 5910 5920 5920 5920 5821	HARDWARE STORES FARM EQUIPMENT DEALERS GENERAL MERCHANDISE, EXCEPT DEPARTMENT STORES DEPARTMENT STORES RETAIL FOOD STORES MOTOR VEHICLE DEALERS GASOLINE SERVICE STATIONS MOBILE HOME DEALERS MISCELLANEOUS VEHICLE AND AUTO ACCESSORY DEALERS APPAREL AND ACCESSORY STORES FURNITURE, HOME FURNISHINGS AND APPLIANCE STORES EATING AND DRINKING PLACES LIQUOR DISPENSERS - BY THE DRINK DRUG AND PROPRIETARY STORES PACKAGE LIQUOR STORES MISCELLANEOUS RETAILERS TOT DETAIL TDADE	7 18 33 11 16 4 16 20 19 49 11 7 214 445	1,521,131 441,608 2,127,809 4,648,933 899,057 315,963 324,906 630,199 720,108 593,422 2,655,899 457,883 1,077,929 7,612,824 25,419,207	479,994 337,012 2,050,167 4,151,161 612,395 268,459 193,163 543,674 714,497 441,950 2,644,024 449,367 1,019,313 6,796,559 21,316,878	419,491.02
RETL 6000 6100 6120 6200 6300 6510 6550 6700 FIRE	TOT. RETAIL TRADE BANKS CREDIT AGENCIES, EXCEPT BANKS AND S-AND-L ASSOC. SAVINGS AND LOAN ASSOCIATIONS SECUTY. AND COMDTY. BROKERS, DELRS., EXCGS., SERV. INSURANCE AGENTS, CARRIERS, BROKERS AND SERVICES REAL EST. OPER-LESR-AGT., ETC., AND TITLE ABSTRACT REAL ESTATE SUBDIVIDERS AND DEVELOPERS HOLDING AND OTHER INVESTMENT COMPANIES TOT. FINANCE, INSURANCE AND REAL ESTATE	445 7 3 21 4 42	25,419,207 258,603 37,687 27,634 373,185 306,624 1,029,391	21,316,878 247,921 29,109 27,634 318,079 268,608 917,010	1,312,862.21 15,331.17 1,801.13 1,709.86 19,609.08 16,620.10 56,658.98
7000 7200 7300 7500 7600 7800 7800 8010 8060 8100 8200 8200 8600 8900	HOTELS, MOTELS, TRAILER PARKS AND OTHER LODGING PERSONAL SERVICES MISCELLANEOUS BUSINESS SERVICES AUTOMOBILE RENTAL, REPAIR AND OTHER SERVICES MISCELLANEOUS REPAIR SERVICES MOTION PICTURE THEATERS AND PRODUCTION AMUSEMENT AND RECREATION SERVICES PHYSICIANS, DENTISTS AND OTHERS HOSPITALS AND OTHER HEALTH SERVICES LEGAL SERVICES EDUCATIONAL SERVICES NONPROFIT MEMBERSHIP ORGANIZATIONS MISCELLANEOUS SERVICES	14 72 74 46 40 15 56 20 27 3 200	778,633 177,276 1,831,688 1,184,429 470,909 229,789 1,708,425 1,464,395 439,211 8,402 1,957,124	732,726 169,601 1,618,273 969,578 349,240 203,366 1,611,727 1,461,013 337,801 8,330 1,703,059	45,326.22 9,896.70 94,880.37 59,360.86 21,237.55 12,373.06 99,725.65 90,394.49
8910 SERV	ENGINEERING AND ARCHITECTURAL SERVICES TOT. SERVICES	200 6 576	98,943 10,466,021	75,862 9,357,371	4,547.48

PAGE 16 RUN DATE: 10/09/98 RUN NUMBER: 249.00

\* MONTHLY \* \* EDITED \*

# BUSINESS ACTIVITY REPORTED IN SEPTEMBER, 1998

LOCATION : 05-000 CURRY COUNTY

SIC CODE		NO. TAX RETURNS	TOTAL REPORTED GROSS RECEIPTS	TAXABLE GROSS RECEIPTS	REPORTED TAX DUE
9999	NONCLASSIFIABLE ESTABLISHMENTS - (SERVICES)				
TOT-	TOTAL FOR ALL INDUSTRIES IN THIS LOCATION	1,537	59,301,516	44,289,476	2,696,492.66
TEL-	INTERSTATE TELECOMMUNICATIONS	47	410,517	410,433	17,443.44

PAGE 17 RUN DATE: 10/09/98 RUN NUMBER: 249.00

\* MONTHLY \* \* EDITED \*

## BUSINESS ACTIVITY REPORTED IN SEPTEMBER, 1998

LOCATION		27-000	DE	BACA	COUNTY
LOCALION	•	21 000		DACA	

SIC CODE		NO. TAX RETURNS	TOTAL REPORTED GROSS RECEIPTS	TAXABLE GROSS RECEIPTS	REPORTED TAX DUE
O1OO AGRI	AGRICULTURAL PRODUCTION TOT. AGRICULTURE				
1400 MINE	NONMETALLIC MINERALS, EXCEPT FUELS AND POTASH TOT. MINING				
1500 1610 1700 CONS	GENERAL BUILDING CONTRACTORS HIGHWAY CONTRACTORS SPECIAL TRADE CONTRACTORS TOT. CONTRACT CONSTRUCTION	8 5 7 20	551,198 564,362 93,852 1,209,412	356,405 304,398 93,852 754,655	21,574.09 17,122.39 5,778.57 44,475.05
2700 3500 MFG-	PRINTING AND PUBLISHING MACHINERY, EXCEPT ELECTRICAL TOT. MANUFACTURING				
4100 4200 4810 4830	LOCAL AND HIGHWAY PASSENGER TRANSPORTATION MOTOR FREIGHT TRANS., WAREHOUSING, TRANS. SERVICES TELEPHONE AND TELEGRAPH COMMUNICATIONS RADIO AND TELEVISION BROADCASTING	28	79,297	74,441	4,433.99
4900 4920 TCU-	ELECTRIC WATER AND SANITARY SERVICE UTILITIES GAS UTILITIES TOT. TRANSPORTATION, COMMUNICATIONS AND UTILITIES	4 3 39	130,902 27,912 282,359	109,671 25,129 223,465	6,503.63 1,485.21 13,302.88
5070 5080 5090	HARDWARE, PLUMBING AND HEATING EQUIP. AND SUPPLIES MACHINERY, EQUIPMENT AND SUPPLIES MISCELLANEOUS WHOLESALERS				
5092 WHSL	PETROLEUM AND PETROLEUM PRODUCTS TOT. WHOLESALE TRADE	3 7	28,776 31,172	28,776 31,057	1,780.53 1,921.66
5200 5300 5310	BUILDING MATERIALS GENERAL MERCHANDISE, EXCEPT DEPARTMENT STORES DEPARTMENT STORES	4	4,107	4,107	252.55
5400 5540 5600	RETAIL FOOD STORES GASOLINE SERVICE STATIONS APPAREL AND ACCESSORY STORES	3	151,854	121,321	7,506.75
5700 5800 5813 5910	FURNITURE, HOME FURNISHINGS AND APPLIANCE STORES EATING AND DRINKING PLACES LIQUOR DISPENSERS - BY THE DRINK DRUG AND PROPRIETARY STORES	6 5	42,428 70,800	42,428 70,800	2,625.22 4,332.73
5990 RETL	MISCELLANEOUS RETAILERS TOT. RETAIL TRADE	11 37	180,055 697,534	* 80,691 458,460	4,899.97 28,223.67
6000	BANKS				

6510 REAL EST. OPER-LESR-AGT., ETC., AND TITLE ABSTRACT

\* MONTHLY \* \* EDITED \*

# BUSINESS ACTIVITY REPORTED IN SEPTEMBER, 1998

LOCATION : 27-000 DE BACA COUNTY

SIC CODE		NO. TAX RETURNS	TOTAL REPORTED GROSS RECEIPTS	TAXABLE GROSS RECEIPTS	REPORTED TAX DUE
FIRE	TOT. FINANCE, INSURANCE AND REAL ESTATE	з	7,529	6,931	428.87
7000 7200 7500 7500 7600 7900 8010 8060 8600 8900 8900 SERV	HOTELS, MOTELS, TRAILER PARKS AND OTHER LODGING PERSONAL SERVICES MISCELLANEOUS BUSINESS SERVICES AUTOMOBILE RENTAL, REPAIR AND OTHER SERVICES MISCELLANEOUS REPAIR SERVICES AMUSEMENT AND RECREATION SERVICES PHYSICIANS, DENTISTS AND OTHERS HOSPITALS AND OTHER HEALTH SERVICES NONPROFIT MEMBERSHIP ORGANIZATIONS MISCELLANEOUS SERVICES TOT. SERVICES	3 5 8 14 39	1,332 36,833 45,404 65,886 283,296	1,332 32,140 43,275 65,687 276,271	82.41 1,878.49 2,673.91 3,974.73 16,888.59
9100 GOVT	FEDERAL GOVERNMENT - ALL OTHER TOT. GOVERNMENT				
тот-	TOTAL FOR ALL INDUSTRIES IN THIS LOCATION	151	2,753,339	1,810,939	108,710.07
TEL-	INTERSTATE TELECOMMUNICATIONS	14	2,630	2,629	111.72

\*

### BUSINESS ACTIVITY REPORTED IN SEPTEMBER, 1998

LOCATION : 07-000 DONA ANA COUNTY

SIC CODE		NO. TAX RETURNS	TOTAL REPORTED GROSS RECEIPTS	TAXABLE GROSS RECEIPTS	REPORTED TAX DUE
0100	AGRICULTURAL PRODUCTION	10	919,096	31,210	1,951.33
0700	AGRICULTURAL SERVICES	20	539,608	287,092	18, 120.75
AGRI	TOT. AGRICULTURE	30	1,458,704	318,302	20,072.08
AGUI	TOT. AGRIODETORE	50	1,458,704	010,002	20,072.08
1381 1400	OIL AND GAS WELL DRILLING NONMETALLIC MINERALS, EXCEPT FUELS AND POTASH				
MINE	TOT. MINING	4	377,743	38,607	2,255.81
1500	GENERAL BUILDING CONTRACTORS	281	15,257,059	12,408,721	762,234,56
1610	HIGHWAY CONTRACTORS	9	1,394,632	1,182,693	71,396.53
1620	NON-BUILDING HEAVY CONTRACTORS, EXCEPT HIGHWAY	ĕ	545,638	524,879	33,309,99
1700	SPECIAL TRADE CONTRACTORS	259	6,550,541	3, 153, 131	193,238.71
CONS	TOT. CONTRACT CONSTRUCTION	555		17,269,424	
CUNS	TUT. CUNTRACT CUNSTRUCTION	555	23,747,889	17,209,424	1,060,179.79
2000 2300	FOOD AND KINDRED PRODUCTS, EXCEPT MEAT PRODUCTS APPAREL AND TEXTILE MILL PRODUCTS	12	1,549,125	363,126	23,149.26
2400	LUMBER, WOOD AND PAPER PRODUCTS	5	765,992	162,950	10,388.07
2700	PRINTING AND PUBLISHING	Ğ	252,314	105,615	6,732.99
2900	PETROLEUM REFINING AND RELATED INDUSTRIES	Ŭ	232,014	100,010	0,702.00
3200	STONE CLAY CLASS AND CONCETE DODUCTS	7	987,524	228,259	14,470,94
3400	STONE, CLAY, GLASS, AND CONCRETE PRODUCTS PRIMARY METAL INDUST., FABRICATED METAL PRODUCTS	7 7	327,936		
	PRIMART METAL INDUST., FABRICATED METAL PRODUCTS	5		70, 185	4,347.20
3500	MACHINERY, EXCEPT ELECTRICAL	5	130,055	33,113 965,555	1,980.98
3600	ELECTRICAL MACHINERY, EQUIPMENT AND SUPPLIES	7	24,037	965,555	61,542.47
3670	ELECTRONIC COMPONENTS AND ACCESSORIES				
3700	TRANSPORTATION EQUIPMENT	4	11,049	11,049	704.40
3900	MISCELLANEOUS MANUFACTURING	44	2,953,287	702,351- 1,278,390	45,011.44-
MFG-	TOT. MANUFACTURING	101	7,322,732	1,278,390	80,910.91
4100	LOCAL AND HIGHWAY PASSENGER TRANSPORTATION	3	454.185	425,447	24,983.35
4200	MOTOR FREIGHT TRANS., WAREHOUSING, TRANS. SERVICES	34	4,652,580	323,685	20,272.21
4500	AIR TRANSPORTATION	3	317,020	16 710	1,063.45
4810	TELEPHONE AND TELEGRAPH COMMUNICATIONS	126	3,899,011	3,901,777	242,365.66
4830	RADIO AND TELEVISION BROADCASTING	11	1,014,708	816,110	51,009.32
4900	ELECTRIC WATER AND SANITARY SERVICE UTILITIES	38	10,536,464	8,521,888	522,905.06
4920	GAS UTILITIES	18	426,166	400,204	24,013.00
4920 TCU-		233			
100-	TOT. TRANSPORTATION, COMMUNICATIONS AND UTILITIES	233	21,300,136	14,405,828	886,612.05
5010	MOTOR VEHICLES AND AUTOMOTIVE EQUIPMENT	6	389.737	98,133 22,294	6,183.44
5020	DRUGS, CHEMICALS AND ALLIED PRODUCTS	5	2,018,332	22,294	1,301.97
5040	GROCERIES AND RELATED PRODUCTS	19	1,235,361	348,298	21,363.00
5060	ELECTRICAL GOODS AND HOUSEHOLD APPLIANCES	7	474,076	234 000-	14,919.79-
5070	HARDWARE, PLUMBING AND HEATING EQUIP. AND SUPPLIES	9	909,918	234,000- 125,419	7,995.48
5080		23	1,217,670	500 330	7,335.46
	MACHINERY, EQUIPMENT AND SUPPLIES			520,338	32,030.56
5090	MISCELLANEOUS WHOLESALERS	117	7,534,772	634,181	39,849.92

PAGE 20 RUN DATE: 10/09/98 RUN NUMBER: 249.00

\* MONTHLY \* \* EDITED \*

# BUSINESS ACTIVITY REPORTED IN SEPTEMBER, 1998

LOCATION : 07-000 DONA ANA COUNTY

SIC CODE		NO. TAX RETURNS	TOTAL REPORTED GROSS RECEIPTS	TAXABLE GROSS RECEIPTS	REPORTED TAX DUE
5092	PETROLEUM AND PETROLEUM PRODUCTS	18	1,924,738	1,039,862	64,417.58
WHSL	TOT. WHOLESALE TRADE	204	15,704,603	2,554,524	158,222.16
5200	BUILDING MATERIALS	16	3,253,020	1,165,222	74,108.83
5251	HARDWARE STORES	13	1,217,492	961,936	61,062.59
5252	FARM EQUIPMENT DEALERS		1 0 1 0 1 0 1	4 445 005	
5300 5310	GENERAL MERCHANDISE, EXCEPT DEPARTMENT STORES	36 10	1,942,184	1,445,395	91,199.19
5400	DEPARTMENT STORES RETAIL FOOD STORES	65	6,612,808 10,630,833	6,444,896 9,122,580	410,856.39 577,817.88
5510	MOTOR VEHICLE DEALERS	15	4,778,428	1,247,060	79,253.81
5540	GASOLINE SERVICE STATIONS	22	1,985,011	654,983	41,161.44
5592	MOBILE HOME DEALERS	13	3,392,123	2,901,780	184,988,46
5599	MISCELLANEOUS VEHICLE AND AUTO ACCESSORY DEALERS	25	1 980 265	1,526,172	97,193.94
5600	APPAREL AND ACCESSORY STORES	45	1,784,748	1,744,376	111,096.86
5700	FURNITURE, HOME FURNISHINGS AND APPLIANCE STORES	33	1.310.544	1,086,488	69,209.84
5800	EATING AND DRINKING PLACES	149	5,989,289	5,876,623	373.131.82
5813	LIQUOR DISPENSERS - BY THE DRINK	27	1,980,265 1,784,748 1,310,544 5,989,289 1,705,974	1,680,919	105,008.78
5910	DRUG AND PROPRIETARY STORES		· • • • • • • • • • •	.,,	,
5920	PACKAGE LIQUOR STORES	5	294,560	292,205	18,096.47
5990	MISCELLANEOUS RETAILERS	520	294,560 25,668,978 75,617,174	20,863,195	1,323,964.20
RETL	TOT. RETAIL TRADE	1,001	75,617,174	59, 150, 930	3,753,973.23
6000	BANKS	33	1,040,462	649,119	41,168.49
6100	CREDIT AGENCIES, EXCEPT BANKS AND S-AND-L ASSOC.	7	207,204	207,204	13,209.28
6120	SAVINGS AND LOAN ASSOCIATIONS				
6200	SECUTY. AND COMDTY. BROKERS, DELRS., EXCGS., SERV.	9	195,372	195,372	12,453.82
6300	INSURANCE AGENTS, CARRIERS, BROKERS AND SERVICES	7	90,742	90,742	5,784.78
6510	REAL EST. OPER-LESR-AGT., ETC., AND TITLE ABSTRACT	64	1,564,847	1,125,835	71,193.35
6550	REAL ESTATE SUBDIVIDERS AND DEVELOPERS	9	599,661	347,553	22,095.89
6700	HOLDING AND OTHER INVESTMENT COMPANIES				
FIRE	TOT. FINANCE, INSURANCE AND REAL ESTATE	135	4,037,763	2,780,866	176,427.02
7000	HOTELS, MOTELS, TRAILER PARKS AND OTHER LODGING	52	1,798,730	1,695,714	107,611.44
7200	PERSONAL SERVICES	186	2,473,286	2,332,694	147,073.72
7300	MISCELLANEOUS BUSINESS SERVICES	251	8,181,441	6,489,428	405,550.32
7391	COMMERCIAL RESEARCH AND DEVELOPMENT LABORATORIES	10	4,023,745	3,865,041	224,668.11
7500	AUTOMOBILE RENTAL, REPAIR AND OTHER SERVICES	152	2,299,328	1,772,640	111,637.94
7600	MISCELLANEOUS REPAIR SERVICES	50	523,398	388,158	23,571.85
7800	MOTION PICTURE THEATERS AND PRODUCTION				
7900	AMUSEMENT AND RECREATION SERVICES	22	159,001	149,454	9,484.73
8010	PHYSICIANS, DENTISTS AND OTHERS	186	6,312,413	5,847,630	372,684.89
8060	HOSPITALS AND OTHER HEALTH SERVICES	47	3,930,212	3,115,348 1,142,710	196,826.46
8100	LEGAL SERVICES	55	1,150,172	1,142,710	72,847.75
8200	EDUCATIONAL SERVICES	27	1,098,397	990,312	60,644.89

\* EDITED \*

# BUSINESS ACTIVITY REPORTED IN SEPTEMBER, 1998

LOCATION : 07-000 DONA ANA COUNTY

SIC CODE		NO. TAX RETURNS	TOTAL REPORTED GROSS RECEIPTS	TAXABLE GROSS RECEIPTS	REPORTED TAX DUE
8600 8900 8910 SERV	NONPROFIT MEMBERSHIP ORGANIZATIONS MISCELLANEOUS SERVICES ENGINEERING AND ARCHITECTURAL SERVICES TOT. SERVICES	475 31 1,552	11,125,832 1,348,629 44,936,549	9,067,001 1,271,038 38,625,094	552,741.04 76,450.36 2,393,536.29
9100 9200 9393 GOVT	FEDERAL GOVERNMENT - ALL OTHER STATE GOVT EXCLUDE EDUCATION AND INSTITUTIONS LOCAL GOVERNMENT - MUNICIPALITIES TOT. GOVERNMENT	5	521,768	494,369	30,678.91
9999	NONCLASSIFIABLE ESTABLISHMENTS - (SERVICES)	8	92,999	92,446	5,802.24
тот-	TOTAL FOR ALL INDUSTRIES IN THIS LOCATION	3,828	195,118,041	137,008,780	8,568,670.49
TEL-	INTERSTATE TELECOMMUNICATIONS	83	1,058,551	1,064,538	45,242.82

\* MONTHLY \* \* EDITED \*

# BUSINESS ACTIVITY REPORTED IN SEPTEMBER, 1998

LOCATION : 03-000 EDDY COUNTY

SIC CODE		NO. TAX RETURNS	TOTAL REPORTED GROSS RECEIPTS	TAXABLE GROSS RECEIPTS	REPORTED TAX DUE
0100 0700 AGRI	AGRICULTURAL PRODUCTION AGRICULTURAL SERVICES TOT. AGRICULTURE	3 10 13	67,626 512,842 580,469	8,519 131,837 140,355	494.51 8,060.47 8,554.98
1310 1381 1389 1400 1474	CRUDE PETROL., NATURAL GAS, NATURAL GAS LIQUIDS OIL AND GAS WELL DRILLING OIL AND GAS FIELD SERVICES, EXCEPT DRILLING NONMETALLIC MINERALS, EXCEPT FUELS AND POTASH POTASH	4 19 62	524,451 4,205,073 5,906,930	515,435 4,169,714 5,798,783	31,892.52 234,588.27 329,576.95
MINE	TOT. MINING	89	12,390,162	10,484,049	596,065.02
1500 1610 1620 1700 CONS	GENERAL BUILDING CONTRACTORS HIGHWAY CONTRACTORS NON-BUILDING HEAVY CONTRACTORS, EXCEPT HIGHWAY SPECIAL TRADE CONTRACTORS TOT. CONTRACT CONSTRUCTION	113 7 8 141 269	11,913,194 1,243,133 923,500 6,227,316 20,307,143	11,347,064 1,219,529 866,850 3,905,529 17,338,972	653,842.64 68,839.79 48,760.31 232,334.06 1,003,776.80
2300 2400 2700 2800	APPAREL AND TEXTILE MILL PRODUCTS LUMBER, WOOD AND PAPER PRODUCTS PRINTING AND PUBLISHING	4	170,300	120, 190	7,436.76
2900 3200	CHEMICALS AND ALLIED PRODUCTS PETROLEUM REFINING AND RELATED INDUSTRIES STONE, CLAY, GLASS, AND CONCRETE PRODUCTS	4	3,226,493	131,574	7,856.15
3400 3500	PRIMARY METAL INDUST., FABRICATED METAL PRODUCTS MACHINERY, EXCEPT ELECTRICAL	5	413,213	389,359	24,064.53
3600 3700 3800	ELECTRICAL MACHINERY,EQUIPMENT AND SUPPLIES TRANSPORTATION EQUIPMENT PROF., SCIENTIF., OPTIC., OTHER PRECIS. INSTRUMTS.	10 4	52,583 6,571	21,259 6,571	1,313.97 406.57
3900 MFG-	MISCELLANEOUS MANUFACTURING TOT. MANUFACTURING	22 57	571,540 5,489,152	416,806 1,908,113	25,248.42 117,209.57
4100 4200 4500	LOCAL AND HIGHWAY PASSENGER TRANSPORTATION MOTOR FREIGHT TRANS., WAREHOUSING, TRANS. SERVICES AIR TRANSPORTATION	14	1,186,238	1,075,868	58,915.49
4810 4830 4900 4920	TELEPHONE AND TELEGRAPH COMMUNICATIONS RADIO AND TELEVISION BROADCASTING ELECTRIC WATER AND SANITARY SERVICE UTILITIES GAS UTILITIES	103 6 11	1,379,982 97,107 6,640,187	1,270,304 78,577 5,794,343	76,863.33 4,861.94 338,213.15
TCU-	TOT. TRANSPORTATION, COMMUNICATIONS AND UTILITIES	28 167	537,020 9,915,648	454,414 8,748,621	27,203.48 510,683.62
5010 5020 5040 5060	MOTOR VEHICLES AND AUTOMOTIVE EQUIPMENT DRUGS, CHEMICALS AND ALLIED PRODUCTS GROCERIES AND RELATED PRODUCTS ELECTRICAL GOODS AND HOUSEHOLD APPLIANCES	3 5 9 3	79,541 477,166 255,553 714,178	40,754 171,016 37,507 551,020	2,521.69 10,428.36 2,169.34 34,094.37

\* EDITED \*

# BUSINESS ACTIVITY REPORTED IN SEPTEMBER, 1998

### LOCATION : 03-000 EDDY COUNTY

SIC CODE		NO. TAX RETURNS	TOTAL REPORTED GROSS RECEIPTS	TAXABLE GROSS RECEIPTS	REPORTED TAX DUE
5070	HARDWARE, PLUMBING AND HEATING EQUIP. AND SUPPLIES	5	22.760	5,721	354.02
5080	MACHINERY, EQUIPMENT AND SUPPLIES	20	2,144,247	1,866,277	111,215.98
5090	MISCELLANEOUS WHOLESALERS	82			
			1,863,581	655,568	39,814.75
5092	PETROLEUM AND PETROLEUM PRODUCTS	24	1,748,026	1,231,245	75,327.77
WHSL	TOT. WHOLESALE TRADE	151	7,305,052	4,559,109	275,926.28
5200	BUILDING MATERIALS	8	981,485	666.037	41,211,06
5251	HARDWARE STORES	5	112,040	64,533	3,992.96
5252	FARM EQUIPMENT DEALERS	-	,	0,,000	0,002.00
5300	GENERAL MERCHANDISE, EXCEPT DEPARTMENT STORES	20	666,112	326,550	20,142.94
5310	DEPARTMENT STORES	13	2,339,452	2,261,698	139,942,40
5400	RETAIL FOOD STORES	26	5,955,442	5,410,940	334,398.52
5510	MOTOR VEHICLE DEALERS	10			
5540		9	502,106	314,105	19,361.81
	GASOLINE SERVICE STATIONS	9	210,220	85,721	5,294.17
5592	MOBILE HOME DEALERS				
5599		14	928,658	735,102	45,433.98
5600	APPAREL AND ACCESSORY STORES	18	676,924	670,663	41,497.28
5700	FURNITURE, HOME FURNISHINGS AND APPLIANCE STORES	18	723,166	694,767	42,988.73
5800	EATING AND DRINKING PLACES	82	2,679,376	2,559,903	158,180.60
5813	LIQUOR DISPENSERS - BY THE DRINK	16	355,031	355,031	21,967.52
5910	DRUG AND PROPRIETARY STORES	6	1,121,367	887,658	54,923.83
5920	PACKAGE LIQUOR STORES	5	718,435	718,435	42,435.35
5990	MISCELLANEOUS RETAILERS	273	9,208,225	7,564,461	462,086.45
RETL	TOT. RETAIL TRADE	526	27,950,643	23,729,428	1,459,462.94
6000	BANKS	10	460,430	308,098	19,063.60
6100	CREDIT AGENCIES, EXCEPT BANKS AND S-AND-L ASSOC.				
6120	SAVINGS AND LOAN ASSOCIATIONS				
6200	SECUTY. AND COMDTY. BROKERS, DELRS., EXCGS., SERV.	5	27,081	27,081	1,675.64
6300	INSURANCE AGENTS, CARRIERS, BROKERS AND SERVICES	4	15,276	13,884	859.05
6510	REAL EST. OPER-LESR-AGT., ETC., AND TITLE ABSTRACT	19	321,455	304,217	18,823.44
6700	HOLDING AND OTHER INVESTMENT COMPANIES	4	12,056	12,056	745.99
FIRE	TOT. FINANCE, INSURANCE AND REAL ESTATE	46	864,324	678,048	41,954.22
	Torr Finance, inconduce and heat condite	40	004,024	070,040	41,004.22
7000	HOTELS, MOTELS, TRAILER PARKS AND OTHER LODGING	20	940,079	933,726	57,617.39
7200	PERSONAL SERVICES	94	643,523	599,915	36,914,58
7300	MISCELLANEOUS BUSINESS SERVICES	86	1,605,512	1,415,945	87,218.74
7391	COMMERCIAL RESEARCH AND DEVELOPMENT LABORATORIES	•••	,,,,,,,,,	.,	07,210.74
7500	AUTOMOBILE RENTAL, REPAIR AND OTHER SERVICES	60	2,472,959	1,060,261	64,964.56
7600	MISCELLANEOUS REPAIR SERVICES	65	776,062	659,069	40,178.47
7800	MOTION PICTURE THEATERS AND PRODUCTION	00	770,002	003,003	40,178.47
7900	AMUSEMENT AND RECREATION SERVICES	7	37,486	27 496	0,000,00
	PHYSICIANS, DENTISTS AND OTHERS	62		37,486	2,230.86
8010			1,720,696	1,557,504	96,370.55
8060	HOSPITALS AND OTHER HEALTH SERVICES	15	4,939,183	940,919	58,219.37

PAGE 24 RUN DATE: 10/09/98 RUN NUMBER: 249.00

\* MONTHLY \* \* EDITED \*

# BUSINESS ACTIVITY REPORTED IN SEPTEMBER, 1998

LOCATION : 03-000 EDDY COUNTY

SIC CODE		NO. TAX Returns	TOTAL REPORTED GROSS RECEIPTS	TAXABLE GROSS RECEIPTS	REPORTED TAX DUE
8100 8200 8600 8900 8910 SERV	LEGAL SERVICES EDUCATIONAL SERVICES NONPROFIT MEMBERSHIP ORGANIZATIONS MISCELLANEOUS SERVICES ENGINEERING AND ARCHITECTURAL SERVICES TOT. SERVICES	16 4 386 12 837	574,959 1,549 30,562 4,452,347 344,297 19,552,845	574,959 1,549 28,211 3,874,201 341,784 13,039,158	35,575.61 95.82 1,636.13 230,629.86 20,838.01 795,208.27
9200 GOVT	STATE GOVT EXCLUDE EDUCATION AND INSTITUTIONS TOT. GOVERNMENT				
9999	NONCLASSIFIABLE ESTABLISHMENTS - (SERVICES)				
тот-	TOTAL FOR ALL INDUSTRIES IN THIS LOCATION	2,159	104,362,063	80,632,128	4,809,229.98
TEL-	INTERSTATE TELECOMMUNICATIONS	60	219,051	220,392	9,366.64

\* MONTHLY \* \* EDITED \*

# BUSINESS ACTIVITY REPORTED IN SEPTEMBER, 1998

LOCATION : 08-000 GRANT COUNTY

SIC CODE		NO. TAX RETURNS	TOTAL REPORTED GROSS RECEIPTS	TAXABLE GROSS RECEIPTS	REPORTED TAX DUE
0700 AGRI	AGRICULTURAL SERVICES TOT. AGRICULTURE				
1020 1094 1200 MINE	COPPER URANIUM COAL TOT. MINING				
1500 1610 1620	GENERAL BUILDING CONTRACTORS HIGHWAY CONTRACTORS NON-BUILDING HEAVY CONTRACTORS, EXCEPT HIGHWAY	61	3,008,058	2,642,324	161,694.63
1700 CONS	SPECIAL TRADE CONTRACTORS TOT. CONTRACT CONSTRUCTION	77 143	2,559,071 6,402,526	1,819,837 5,293,336	110,550.28 320,728.24
2000 2400 2700 2800	FOOD AND KINDRED PRODUCTS, EXCEPT MEAT PRODUCTS LUMBER, WOOD AND PAPER PRODUCTS PRINTING AND PUBLISHING CHEMICALS AND ALLIED PRODUCTS	3	76,866	68,073	4,339.63
3500 3600 3700	MACHINERY, EXCEPT ELECTRICAL ELECTRICAL MACHINERY,EQUIPMENT AND SUPPLIES TRANSPORTATION EQUIPMENT	7	209,889	191,498	12,203.93
3900 MFG-	MISCELLANEOUS MANUFACTURING TOT. MANUFACTURING	10 27	93,936 808,702	62,623 677,055	3,824.11 41,045.23
4000 4100	RAILROAD TRANSPORTATION LOCAL AND HIGHWAY PASSENGER TRANSPORTATION				
4200 4500	MOTOR FREIGHT TRANS., WAREHOUSING, TRANS. SERVICES AIR TRANSPORTATION	8	120,879	120,879	7,217.82
4810	TELEPHONE AND TELEGRAPH COMMUNICATIONS	97	713,403	664,967	40,887.64
4830 4900	RADIO AND TELEVISION BROADCASTING ELECTRIC WATER AND SANITARY SERVICE UTILITIES	4 11	205,620 7,317,375	203,812 7,080,473	12,993.03 414,653.75
4920	GAS UTILITIES	35	178,487	169,312	10,656.23
TCU-	TOT. TRANSPORTATION, COMMUNICATIONS AND UTILITIES	160	8,858,402	8,330,445	492,011.54
5010 5020 5040 5060	MOTOR VEHICLES AND AUTOMOTIVE EQUIPMENT DRUGS, CHEMICALS AND ALLIED PRODUCTS GROCERIES AND RELATED PRODUCTS ELECTRICAL GOODS AND HOUSEHOLD APPLIANCES				
5070	HARDWARE, PLUMBING AND HEATING EQUIP. AND SUPPLIES	5	160,853	92,290	5,811.34
5080	MACHINERY, EQUIPMENT AND SUPPLIES	3	349,645	348,215 240,998	22,144.63 14,221.84
5090 5092	MISCELLANEOUS WHOLESALERS PETROLEUM AND PETROLEUM PRODUCTS	48 7	433,717 312,753	151,914	9,595.01
WHSL	TOT. WHOLESALE TRADE	69	1,264,915	860,547	53,501.03

PAGE 26 RUN DATE: 10/09/98 RUN NUMBER: 249.00

\* MONTHLY \* \* EDITED \*

# BUSINESS ACTIVITY REPORTED IN SEPTEMBER, 1998

LOCATION : 08-000 GRANT COUNTY

SIC CODE		NO. TAX RETURNS	TOTAL REPORTED GROSS RECEIPTS	TAXABLE GROSS RECEIPTS	REPORTED TAX DUE
5200 5251	BUILDING MATERIALS HARDWARE STORES	4	881,824	565,576	36,024.74
5252	FARM EQUIPMENT DEALERS				
5300	GENERAL MERCHANDISE, EXCEPT DEPARTMENT STORES	23	210,544	196,051	12,284.30
5310	DEPARTMENT STORES	7	248,056	216,812	13,821.48
5400	RETAIL FOOD STORES	22	3,610,453	3,268,245	207,827.07
5510	MOTOR VEHICLE DEALERS	4	309,445	128,408	8,186.03
5540	GASOLINE SERVICE STATIONS	6	131,762	128,874	7,768.70
5599 5600	MISCELLANEOUS VEHICLE AND AUTO ACCESSORY DEALERS	10	1,263,949	1,087,215	68,840.92
5700	APPAREL AND ACCESSORY STORES	9	207,051	206,658	13,173.23
5800	FURNITURE, HOME FURNISHINGS AND APPLIANCE STORES EATING AND DRINKING PLACES	8	309,328	305,681	19,471.95
5813	LIQUOR DISPENSERS - BY THE DRINK	42 15	1,041,535	1,014,514	64,008.13
5910	DRUG AND PROPRIETARY STORES	15	191,265	188,932	11,887.68
5920	PACKAGE LIQUOR STORES	3	225,756	191,975	12,238.38
5990	MISCELLANEOUS RETAILERS	190	62,928	62,928	4,011.67
RETL	TOT. RETAIL TRADE	349	5,493,723 14,279,966	5,189,783	326,669.96
NET E	OT REFAIL (RADE	343	14,279,966	12,789,764	808,524.67
6000	BANKS	6	155,465	138,179	8,808.91
6100	CREDIT AGENCIES, EXCEPT BANKS AND S-AND-L ASSOC.	•	100,400	100,110	0,008.01
6200	SECUTY. AND COMDTY. BROKERS, DELRS., EXCGS., SERV.				
6300	INSURANCE AGENTS, CARRIERS, BROKERS AND SERVICES	5	15,413	7,971	507.41
6510	REAL EST. OPER-LESR-AGT., ETC., AND TITLE ABSTRACT	16	237,047	189,562	11,876.87
6550	REAL ESTATE SUBDIVIDERS AND DEVELOPERS			•	,
6700	HOLDING AND OTHER INVESTMENT COMPANIES	3	7,554	7,554	481.57
FIRE	TOT. FINANCE, INSURANCE AND REAL ESTATE	35	491,893	419,681	26,497.71
7000	HOTELS, MOTELS, TRAILER PARKS AND OTHER LODGING	16	057 004	000 455	
7200	PERSONAL SERVICES	48	257,934 307,961	222,157	13,804.18
7300	MISCELLANEOUS BUSINESS SERVICES	48 70	1,710,101	297,371 1,443,503	18,949.90
7500	AUTOMOBILE RENTAL, REPAIR AND OTHER SERVICES	35	315,438	281,390	85,984.16 17,619.43
7600	MISCELLANEOUS REPAIR SERVICES	22	325,134	199,599	12,316.54
7800	MOTION PICTURE THEATERS AND PRODUCTION		020,104	133,333	12,310.54
7900	AMUSEMENT AND RECREATION SERVICES	3	51,717	28,878	1,696.27
8010	PHYSICIANS, DENTISTS AND OTHERS	32	973,567	872,333	55,580.08
8060	HOSPITALS AND OTHER HEALTH SERVICES	23	615,417	596,512	37,855.50
8100	LEGAL SERVICES	11	146,768	146,768	9,340.45
8200	EDUCATIONAL SERVICES		•		.,
8900	MISCELLANEOUS SERVICES	185	1,835,935	1,556,239	94,599.50
8910	ENGINEERING AND ARCHITECTURAL SERVICES	4	113,400	104,704	6,604.17
SERV	TOT. SERVICES	452	6,689,200	5,785,270	356,633.50
9999	NONCLASSIFIABLE ESTABLISHMENTS - (SERVICES)	4	310,220	270,356	17,209.07

REPORT NO. 080

### TAXATION AND REVENUE DEPARTMENT STATE OF NEW MEXICO COMBINED REVENUE SYSTEM \* MONTHLY \* ANALYSIS OF GROSS RECEIPTS TAX BY STANDARD INDUSTRIAL CLASSIFICATION

\* EDITED \*

### BUSINESS ACTIVITY REPORTED IN SEPTEMBER, 1998

LOCATION : 08-000 GRANT COUNTY

SIC CODE		ND. TAX Returns	TOTAL REPORTED GROSS RECEIPTS	TAXABLE GROSS RECEIPTS	REPORTED TAX DUE
TOT-	TOTAL FOR ALL INDUSTRIES IN THIS LOCATION	1,244	39,251,296	34,500,106	2,120,511.29
TEL-	INTERSTATE TELECOMMUNICATIONS	68	232,744	232,747	9,891.77

PAGE 28 RUN DATE: 10/09/98 RUN NUMBER: 249.00

\_

\* MONTHLY \* \* EDITED \*

# BUSINESS ACTIVITY REPORTED IN SEPTEMBER, 1998

LOCA	TION : 24-000 GUADALUPE COUNTY				
SIC CODE		NO. TAX Returns	TOTAL REPORTED GROSS RECEIPTS	TAXABLE GROSS RECEIPTS	REPORTED TAX DUE
0100 AGR I	AGRICULTURAL PRODUCTION TOT. AGRICULTURE				
1389 MINE	OIL AND GAS FIELD SERVICES, EXCEPT DRILLING TOT. MINING				
1500 1610	GENERAL BUILDING CONTRACTORS HIGHWAY CONTRACTORS				
1700 CONS	SPECIAL TRADE CONTRACTORS TOT. CONTRACT CONSTRUCTION	24 38	1,035,906 2,750,255	170,437 1,809,471	10,395.63 109,635.29
2700 3600	PRINTING AND PUBLISHING ELECTRICAL MACHINERY,EQUIPMENT AND SUPPLIES				,
MFG- 4000	TOT. MANUFACTURING RAILROAD TRANSPORTATION	4	12,841	9,248	566.48
4100 4200 4810	LOCAL AND HIGHWAY PASSENGER TRANSPORTATION MOTOR FREIGHT TRANS., WAREHOUSING, TRANS, SERVICES				
4830	TELEPHONE AND TELEGRAPH COMMUNICATIONS RADIO AND TELEVISION BROADCASTING	43	163,759	155,440	9,213.08
4900 4920	ELECTRIC WATER AND SANITARY SERVICE UTILITIES GAS UTILITIES	5	243,777	210,054	12,369.13
TCU-	TOT. TRANSPORTATION, COMMUNICATIONS AND UTILITIES	54	492,035	411,167	24,359.18
5040 5070 5080	GROCERIES AND RELATED PRODUCTS HARDWARE, PLUMBING AND HEATING EQUIP. AND SUPPLIES				
	MACHINERY, EQUIPMENT AND SUPPLIES	4	1,752-	1,909-	446.00
5090 5092	MISCELLANEOUS WHOLESALERS PETROLEUM AND PETROLEUM PRODUCTS	9	33,643	4,495	116.96- 275.27
WHSL	TOT. WHOLESALE TRADE	18	176,032	146,583	8,978.16
5200 5300	BUILDING MATERIALS GENERAL_MERCHANDISE, EXCEPT DEPARTMENT STORES	_			
5400	RETAIL FOOD STORES	8	24,208	18, 182	1,090.87
5540	GASOLINE SERVICE STATIONS	5	228,945	221,592	13,440,60
5599	MISCELLANEOUS VEHICLE AND AUTO ADDEDDODY DEVICE	11	281,042	192,051	11,281.45
5600	MISCELLANEOUS VEHICLE AND AUTO ACCESSORY DEALERS APPAREL AND ACCESSORY STORES	3	9,237	8,448	515.93
5800	EATING AND DRINKING PLACES	3	13,761	13,691	838.59
5813	LOUDE DISCENSEDS BY THE DEVICE	15	675,447	673,833	41,258.91
5910 5920	LIQUOR DISPENSERS - BY THE DRINK DRUG AND PROPRIETARY STORES PACKAGE LIQUOR STORES	3	6,586	6,586	373.39
5990	MISCELLANEOUS RETAILERS	36	1 039 040		
RETL	TOT. RETAIL TRADE	88	1,238,818 2,504,617	614,392 1,767,697	37,614.94 107,564.99

REPORT NO. 080

### TAXATION AND REVENUE DEPARTMENT STATE OF NEW MEXICO COMBINED REVENUE SYSTEM ANALYSIS OF GROSS RECEIPTS TAX BY STANDARD INDUSTRIAL CLASSIFICATION

PAGE 29 RUN DATE: 10/09/98 RUN NUMBER: 249.00

•

\*

\* MONTHLY \*

\* EDITED \*

# BUSINESS ACTIVITY REPORTED IN SEPTEMBER, 1998

LOCATION : 24-000 GUADALUPE COUNTY

SIC CODE		ND. TAX RETURNS	TOTAL REPORTED GROSS RECEIPTS	TAXABLE GROSS RECEIPTS	REPORTED TAX DUE
6000 6300 6510 FIRE	BANKS INSURANCE AGENTS, CARRIERS, BROKERS AND SERVICES REAL EST. OPER-LESR-AGT., ETC., AND TITLE ABSTRACT TOT. FINANCE, INSURANCE AND REAL ESTATE	3 6	40,885 60,387	34,500 50,737	1,854.38 2,846.72
7000 7200 7500 7500 7600 7900 8010 8060 8900 SERV	HOTELS, MOTELS, TRAILER PARKS AND OTHER LODGING PERSONAL SERVICES MISCELLANEOUS BUSINESS SERVICES AUTOMOBILE RENTAL, REPAIR AND OTHER SERVICES MISCELLANEOUS REPAIR SERVICES AMUSEMENT AND RECREATION SERVICES PHYSICIANS, DENTISTS AND OTHERS HOSPITALS AND OTHER HEALTH SERVICES MISCELLANEOUS SERVICES TOT. SERVICES	23 5 6 10 34 83	452,479 8,698 39,935 166,457 96,919 808,424	452,479 7,546 32,300 144,847 54,523 730,335	27,674.30 461.55 1,947.85 8,869.41 3,231.91 44,529.22
9999	NONCLASSIFIABLE ESTABLISHMENTS - (SERVICES)				
тот-	TOTAL FOR ALL INDUSTRIES IN THIS LOCATION	295	6,948,275	5,068,924	306,933.63
TEL-	INTERSTATE TELECOMMUNICATIONS	22	7,488	7,451	316.66

REPORT NO. 080

### TAXATION AND REVENUE DEPARTMENT STATE OF NEW MEXICO COMBINED REVENUE SYSTEM ANALYSIS OF GROSS RECEIPTS TAX BY STANDARD INDUSTRIAL CLASSIFICATION

PAGE 30 RUN DATE: 10/09/98 RUN NUMBER: 249.00

\* MONTHLY \* \* EDITED \*

### BUSINESS ACTIVITY REPORTED IN SEPTEMBER, 1998

LOCATION : 31-000 HARDING COUNTY

SIC CODE		NO. TAX RETURNS	TOTAL REPORTED GROSS RECEIPTS	TAXABLE GROSS RECEIPTS	REPORTED TAX DUE
0700 AGRI	AGRICULTURAL SERVICES TOT. AGRICULTURE				
1500 1610 1700 CONS	GENERAL BUILDING CONTRACTORS HIGHWAY CONTRACTORS SPECIAL TRADE CONTRACTORS TOT, CONTRACT CONSTRUCTION	4 8	55,246 98,380	48,565 56,965	2,932.59 3,308.48
2900 3600 3900 MFG-	PETROLEUM REFINING AND RELATED INDUSTRIES Electrical Machinery,equipment and supplies MISCELLANEOUS MANUFACTURING TOT. MANUFACTURING				
4100 4810	LOCAL AND HIGHWAY PASSENGER TRANSPORTATION TELEPHONE AND TELEGRAPH COMMUNICATIONS	20	33,600	32,128	1,785.48
4900 TCU-	ELECTRIC WATER AND SANITARY SERVICE UTILITIES Tot. TRANSPORTATION, COMMUNICATIONS AND UTILITIES	27	126,167	120,065	6,552.25
5020 5070 5090	DRUGS, CHEMICALS AND ALLIED PRODUCTS HARDWARE, PLUMBING AND HEATING EQUIP. AND SUPPLIES MISCELLANEOUS_WHOLESALERS				
5090 5092 WHSL	PETROLEUM AND PETROLEUM PRODUCTS TOT. WHOLESALE TRADE	6	159,591	5,937	313.04
		-			
5300 5400 5540 5600 5800 5920 5990	GENERAL MERCHANDISE, EXCEPT DEPARTMENT STORES RETAIL FOOD STORES GASOLINE SERVICE STATIONS APPAREL AND ACCESSORY STORES EATING AND DRINKING PLACES PACKAGE LIQUOR STORES MISCELLANEOUS RETAILERS	4	7,545	2,464	146.46 532.37
RETL	TOT. RETAIL TRADE	14	104,557	89,387	5,413.87
6510 FIRE	REAL EST. OPER-LESR-AGT., ETC., AND TITLE ABSTRACT TOT. FINANCE, INSURANCE AND REAL ESTATE			*	
7000 7300 7600	HOTELS, MOTELS, TRAILER PARKS AND OTHER LODGING MISCELLANEOUS BUSINESS SERVICES MISCELLANEOUS REPAIR SERVICES				
8900 SERV	MISCELLANEOUS SERVICES TOT. SERVICES	8 16	34,589- 10,043-	34,589- 11,286-	1,799.95- 419.99-
SERV	IUI. JERVICED	10	10,043-	11,200-	413.99-

\* MONTHLY \* \* EDITED \*

# BUSINESS ACTIVITY REPORTED IN SEPTEMBER, 1998

LOCATION : 31-000 HARDING COUNTY

SIC CODE		NO. TAX RETURNS	TOTAL REPORTED GROSS RECEIPTS	TAXABLE GROSS RECEIPTS	REPORTED TAX DUE
TOT-	TOTAL FOR ALL INDUSTRIES IN THIS LOCATION	78	520,744	303,160	17,378.10
TEL-	INTERSTATE TELECOMMUNICATIONS	12	1,228	1,256	53.38

PAGE 32 RUN DATE: 10/09/98 RUN NUMBER: 249.00

\* MONTHLY \* \* EDITED \*

# BUSINESS ACTIVITY REPORTED IN SEPTEMBER, 1998

LOCATION : 23-000 HIDALGO COUNTY

SIC CODE		NO. TAX RETURNS	TOTAL REPORTED GROSS RECEIPTS	TAXABLE GROSS RECEIPTS	REPORTED TAX DUE
1094 MINE	URANIUM TOT. MINING				
1500 1610	GENERAL BUILDING CONTRACTORS HIGHWAY CONTRACTORS				
1620	NON-BUILDING HEAVY CONTRACTORS, EXCEPT HIGHWAY	23	673,447	471,132	24,734.46
1700 CONS	SPECIAL TRADE CONTRACTORS TOT. CONTRACT CONSTRUCTION	16	182,744	108,526	6,144.84
CUNS	TOT. CONTRACT CONSTRUCTION	53	2,516,114	2,125,012	114,424.96
2700	PRINTING AND PUBLISHING	4	17,924	16,190	1,001.78
3400 3600	PRIMARY METAL INDUST., FABRICATED METAL PRODUCTS ELECTRICAL MACHINERY.EQUIPMENT AND SUPPLIES	З	1,715-	25	
3700	TRANSPORTATION EQUIPMENT	3	1,715-	25	1.54
3900	MISCELLANEOUS MANUFACTURING				
MFG-	TOT. MANUFACTURING	12	23,001	21,900	1,355.07
4100	LOCAL AND HIGHWAY PASSENGER TRANSPORTATION				
4200	MOTOR FREIGHT TRANS., WAREHOUSING, TRANS. SERVICES				
4810	TELEPHONE AND TELEGRAPH COMMUNICATIONS	42	155,841	121,897	7,212.03
4900 4920	ELECTRIC WATER AND SANITARY SERVICE UTILITIES	5	1,234,069	1,198,665	65,523.87
TCU-	TOT. TRANSPORTATION, COMMUNICATIONS AND UTILITIES	9 59	52,922 1,451,537	52,620	2,828.35
100	TOT. TRANSFORTATION, COMMONICATIONS AND DITETTES	59	1,451,537	1,376,028	75,735.70
5080	MACHINERY, EQUIPMENT AND SUPPLIES				
5090	MISCELLANEOUS WHOLESALERS	13	1,331,662	45,789	2,520.42
5092 WHSL	PETROLEUM AND PETROLEUM PRODUCTS	10			
WHOL	TOT. WHOLESALE TRADE	18	1,819,042	197,861	11,421.10
5200	BUILDING MATERIALS	7	79,283	66,303	4,030.75
5251	HARDWARE STORES		-,		,,,,,,,,,,,,,,,,,,,,,,,,,,,,,,,,,,,,,,,
5252 5300	FARM EQUIPMENT DEALERS				
5310	GENERAL MERCHANDISE, EXCEPT DEPARTMENT STORES DEPARTMENT STORES	8	194,727	167,998	9,142.03
5400	RETAIL FOOD STORES	7	526,237	468,861	28,419.33
5510	MOTOR VEHICLE DEALERS				20,410.00
5540	GASOLINE SERVICE STATIONS				
5599 5600	MISCELLANEOUS VEHICLE AND AUTO ACCESSORY DEALERS				
5700	APPAREL AND ACCESSORY STORES FURNITURE, HOME FURNISHINGS AND APPLIANCE STORES				
5800	EATING AND DRINKING PLACES	13	1,396,420	521,790	31,107.02
5813	LIQUOR DISPENSERS - BY THE DRINK	6	42,699	42,446	2,348.50
5910	DRUG AND PROPRIETARY STORES	· ·	42,000	42,440	2,040.00
5920	PACKAGE LIQUOR STORES	3	88,650	83,610	5,157.37

\* MONTHLY \* \* EDITED \*

# BUSINESS ACTIVITY REPORTED IN SEPTEMBER, 1998

LOCATION : 23-000 HIDALGO COUNTY

SIC CODE		NO. TAX RETURNS	TOTAL REPORTED GROSS RECEIPTS	TAXABLE GROSS RECEIPTS	REPORTED TAX DUE
5990 RETL	MISCELLANEOUS RETAILERS TOT. RETAIL TRADE	50 104	1,489,434 4,051,152	1,268,619 2,824,244	68,639.06 161,501.08
6000 6100 6510 6700 FIRE	BANKS CREDIT AGENCIES, EXCEPT BANKS AND S-AND-L ASSOC. REAL EST. OPER-LESR-AGT., ETC., AND TITLE ABSTRACT HOLDING AND OTHER INVESTMENT COMPANIES TOT. FINANCE, INSURANCE AND REAL ESTATE	4	19,971 59,745	15,960 55,735	924.71 3,385.76
7000 7200 7300 7500 7600 8010 8060 8900	HOTELS, MOTELS, TRAILER PARKS AND OTHER LODGING PERSONAL SERVICES MISCELLANEOUS BUSINESS SERVICES AUTOMOBILE RENTAL, REPAIR AND OTHER SERVICES MISCELLANEOUS REPAIR SERVICES PHYSICIANS, DENTISTS AND OTHERS HOSPITALS AND OTHER HEALTH SERVICES MISCELLANEOUS SERVICES	10 13 9 11 3 26	263,540 11,479 16,511 139,772 4,018 195,902	206,788 11,479 15,501 97,817 4,018 169,673	12,691.54 677.15 954.71 6,045.84 240.75 9,279.47
SERV 9393 GOVT	TOT. SERVICES LOCAL GOVERNMENT - MUNICIPALITIES TOT. GOVERNMENT	76	917,707	791,470	47,597.71
9999	NONCLASSIFIABLE ESTABLISHMENTS - (SERVICES)				
тот-	TOTAL FOR ALL INDUSTRIES IN THIS LOCATION	332	11,023,663	7,428,394	417,521.34
TEL-	INTERSTATE TELECOMMUNICATIONS	24	5,308	5,805	246.71

\* MONTHLY \* \* EDITED \*

# BUSINESS ACTIVITY REPORTED IN SEPTEMBER, 1998

LOCATION : 06-000 LEA COUNTY

SIC CODE		ND. TAX RETURNS	TOTAL REPORTED GROSS RECEIPTS	TAXABLE GROSS RECEIPTS	REPORTED TAX DUE
0100 0700 AGRI	AGRICULTURAL PRODUCTION AGRICULTURAL SERVICES TOT. AGRICULTURE	7 5 12	19,429 74,238 93,667	7,421 74,053 81,474	389.60 4,476.54 4,866.14
1310 1381 1389 MINE	CRUDE PETROL., NATURAL GAS, NATURAL GAS LIQUIDS OIL AND GAS WELL DRILLING OIL AND GAS FIELD SERVICES, EXCEPT DRILLING TOT. MINING	5 13 146 164	23,314 2,669,873 13,995,529 16,688,716	18,376 2,516,298 12,981,007 15,515,681	992.17 136,192.70 754,324.10 891,508.97
1500 1610 1620 1700 CONS	GENERAL BUILDING CONTRACTORS HIGHWAY CONTRACTORS NON-BUILDING HEAVY CONTRACTORS, EXCEPT HIGHWAY SPECIAL TRADE CONTRACTORS TOT. CONTRACT CONSTRUCTION	65 4 152 229	3,879,619 1,327,888 1,011,255 5,449,132 11,667,894	3,781,434 923,380 683,645 3,694,239 9,082,699	221,050.90 51,450.98 36,594.59 205,417.68 514,514.15
2000 2010 2400	FOOD AND KINDRED PRODUCTS, EXCEPT MEAT PRODUCTS MEAT PACKING AND OTHER MEAT PRODUCTS LUMBER, WOOD AND PAPER PRODUCTS	5	963,008	29,719	1,811.17
2700 2800 2900	PRINTING AND PUBLISHING CHEMICALS AND ALLIED PRODUCTS DETROLEUM DEFINITION OF DEFINITION	9	396,959	272,495	16,415.31
	PETROLEUM REFINING AND RELATED INDUSTRIES	6	723,390	369,648	20,417.63
3200 3400	STONE, CLAY, GLASS, AND CONCRETE PRODUCTS	7	433,269	205,016	12,137.27
	PRIMARY METAL INDUST., FABRICATED METAL PRODUCTS	5 3 8	360,594	344,165	20,078.51
3500	MACHINERY, EXCEPT ELECTRICAL	3	250,307	223,121	12,576.82
3600	ELECTRICAL MACHINERY, EQUIPMENT AND SUPPLIES	8	2,191	4,625	278.87
3670	ELECTRONIC COMPONENTS AND ACCESSORIES				
3700	TRANSPORTATION EQUIPMENT	4	7,340	7,340	441.87
3900	MISCELLANEOUS MANUFACTURING	30	1,275,033	329,711	18,227.05
MFG-	TOT. MANUFACTURING	81	4,875,424	1,817,965	104,371.70
4400					
4100	LOCAL AND HIGHWAY PASSENGER TRANSPORTATION	4	110,065	18,784	1,127.24
4200 4500 4600	MOTOR FREIGHT TRANS., WAREHOUSING, TRANS. SERVICES AIR TRANSPORTATION PIPELINE TRANSPORTATION	14	1,168,862	1,017,994	54,191.86
4810	TELEPHONE AND TELEGRAPH COMMUNICATIONS	141	1,828,879	1,730,933	100 101 01
4830	RADIO AND TELEVISION BROADCASTING	8	502,023	480,230	102,494.21
4900	ELECTRIC WATER AND SANITARY SERVICE UTILITIES	15			28,588.57
4920	GAS UTILITIES	32	7,967,605	7,508,020	413,072.20
TCU-	TOT. TRANSPORTATION, COMMUNICATIONS AND UTILITIES	218	698,761	543,082	31,538.19
100	TOT. TRANSPORTATION, COMMONICATIONS AND UTILITIES	210	12,348,703	11,354,267	633,911.52
5020	DRUGS, CHEMICALS AND ALLIED PRODUCTS	10	678,404	569,859	32,695.12
5040	GROCERIES AND RELATED PRODUCTS	7	297,867	148,058	9,062.71
5060	ELECTRICAL GOODS AND HOUSEHOLD APPLIANCES	6	739,687	147,175	8,830.52
5070	HARDWARE, PLUMBING AND HEATING EQUIP. AND SUPPLIES	7	220,359	137,726	
	LAND LOUDING AND HEATING EQUIT, AND SUFFEILS	/	220,309	137,720	8,263.60

PAGE 34 RUN DATE: 10/09/98 RUN NUMBER: 249.00

\* MONTHLY \* \* EDITED \*

# BUSINESS ACTIVITY REPORTED IN SEPTEMBER, 1998

LOCATION : 06-000 LEA COUNTY

SIC CODE		NO. TAX RETURNS	TOTAL REPORTED GROSS RECEIPTS	TAXABLE GROSS RECEIPTS	REPORTED TAX DUE
5080	MACHINERY, EQUIPMENT AND SUPPLIES	40	2,412,244	1,986,839	112,113.41
5090	MISCELLANEOUS WHOLESALERS	120	3,586,508	1,362,755	79,738.92
5092	PETROLEUM AND PETROLEUM PRODUCTS	22	1,392,221	1,125,588	66,700.21
WHSL	TOT. WHOLESALE TRADE	212	9,327,291	5,478,000	317,404.49
5200	BUILDING MATERIALS	6	1,096,156	780,261	47,011.01
5251	HARDWARE STORES				
5300	GENERAL MERCHANDISE, EXCEPT DEPARTMENT STORES	22	476,148	404,331	24,577.50
5310	DEPARTMENT STORES	8	1,638,404	1,609,513	96,549.49
5400	RETAIL FOOD STORES	34	6,242,954 472,443 300,384	5,707,883	343,476.72
5510	MOTOR VEHICLE DEALERS	6	472,443	369, 177	22, 153, 49
5540	GASOLINE SERVICE STATIONS	17	300,384	369,177 271,226	16,434.37
5592	MOBILE HOME DEALERS			_ · · <b>,</b> -	
5599	MISCELLANEOUS VEHICLE AND AUTO ACCESSORY DEALERS	21	2,045,305	1,604,070	96,693.79
5600	APPAREL AND ACCESSORY STORES	27	1,004,194	988,727	59,482.13
5700	FURNITURE, HOME FURNISHINGS AND APPLIANCE STORES	14	381,438	341,904	20,545.92
5800	EATING AND DRINKING PLACES	78	2,524,181	2,483,227	149,632.43
		21			
5813	LIQUOR DISPENSERS - BY THE DRINK	5	406,675	396,634	23,150.33
5910	DRUG AND PROPRIETARY STORES		856,299	794,980	47,811.61
5920	PACKAGE LIQUOR STORES	9	478,601	471,295	28,311.07
5990	MISCELLANEOUS RETAILERS	334	11,807,616	9,613,386 26,335,458	571,573.01
RETL	TOT. RETAIL TRADE	608	30,323,990	26,335,458	1,574,616.29
6000	BANKS	11	341,618	249,522 10,011	15,028.07
6100	CREDIT AGENCIES, EXCEPT BANKS AND S-AND-L ASSOC.	6	22,306	10,011	602.79
6120	SAVINGS AND LOAN ASSOCIATIONS				
6200	SECUTY. AND COMDTY. BROKERS, DELRS., EXCGS., SERV.	3	16,420	16,420	989.96
6300	INSURANCE AGENTS, CARRIERS, BROKERS AND SERVICES	6	47.334	44,372	2,681.21
6510	REAL EST. OPER-LESR-AGT., ETC., AND TITLE ABSTRACT	15	239, 147	133,343	8,010.39
6550	REAL ESTATE SUBDIVIDERS AND DEVELOPERS		, · · · ·	,	
6700	HOLDING AND OTHER INVESTMENT COMPANIES				
FIRE	TOT. FINANCE, INSURANCE AND REAL ESTATE	46	737,232	513,756	30,972.99
	TOT: TINANCE, INSUMANCE AND NEAE ESTATE		101,202	010,100	001012.00
7000	HOTELS, MOTELS, TRAILER PARKS AND OTHER LODGING	25	431,498	429,435	25,780.57
7200	PERSONAL SERVICES	78	97,973-	110,903-	6,647.28-
7300	MISCELLANEOUS BUSINESS SERVICES	84	3,889,204	2,974,070	175,794.92
7500	AUTOMOBILE RENTAL, REPAIR AND OTHER SERVICES		1,598,467	1,152,956	69,078.91
7600	MISCELLANEOUS REPAIR SERVICES	61	1,386,289	995,710	58,632.77
7800	MOTION PICTURE THEATERS AND PRODUCTION				
7900	AMUSEMENT AND RECREATION SERVICES	10	104,674	101,823	6,196.87
8010	PHYSICIANS, DENTISTS AND OTHERS	53	1,569,609	1,514,894	90,342.58
8060	HOSPITALS AND OTHER HEALTH SERVICES	12	5,171,024	1,682,460	100,977.05
8100	LEGAL SERVICES	23	591,096	582,051	35,115.55
8200	EDUCATIONAL SERVICES	6	62,115	51,996	2,913.34

PAGE 36 RUN DATE: 10/09/98 RUN NUMBER: 249.00

\* MONTHLY \* \* EDITED \*

## BUSINESS ACTIVITY REPORTED IN SEPTEMBER, 1998

LOCATION : 06-000 LEA COUNTY

SIC CODE		NO. TAX RETURNS	TOTAL REPORTED GROSS RECEIPTS	TAXABLE GROSS RECEIPTS	REPORTED TAX DUE
8600 8900 8910 SERV	NONPROFIT MEMBERSHIP ORGANIZATIONS MISCELLANEOUS SERVICES ENGINEERING AND ARCHITECTURAL SERVICES TOT. SERVICES	436 10 874	7,461,202 406,426 22,663,254	6,698,162 252,353 16,413,604	389,381.68 14,576.26 967,459.10
9999	NONCLASSIFIABLE ESTABLISHMENTS - (SERVICES)	48	65,694	16,462	999.80
тот-	TOTAL FOR ALL INDUSTRIES IN THIS LOCATION	2,492	108,791,864	86,609,365	5,040,625.15
TEL-	INTERSTATE TELECOMMUNICATIONS	80	161,520	164,194	6,978.30

\* EDITED \*

## BUSINESS ACTIVITY REPORTED IN SEPTEMBER, 1998

LOCATION : 26-000 LINCOLN COUNTY

SIC CODE		NO. TAX Returns	TOTAL REPORTED GROSS RECEIPTS	TAXABLE GROSS RECEIPTS	REPORTED TAX DUE
0100 0700 AGRI	AGRICULTURAL PRODUCTION AGRICULTURAL SERVICES TOT. AGRICULTURE	7	157,254	152,187	9,541.98
1381 MINE	OIL AND GAS WELL DRILLING TOT. MINING				
1500 1610 1620	GENERAL BUILDING CONTRACTORS HIGHWAY CONTRACTORS NON-BUILDING HEAVY CONTRACTORS, EXCEPT HIGHWAY	117	2,715,192	2,064,236	118,187.69
1700 CONS	SPECIAL TRADE CONTRACTORS TOT. CONTRACT CONSTRUCTION	124 253	1,666,198 5,812,139	1,200,491 4,074,496	71,697.09 238,088.87
2400 2700 3200 3400 3600 3670	LUMBER, WOOD AND PAPER PRODUCTS PRINTING AND PUBLISHING STONE, CLAY, GLASS, AND CONCRETE PRODUCTS PRIMARY METAL INDUST., FABRICATED METAL PRODUCTS ELECTRICAL MACHINERY,EQUIPMENT AND SUPPLIES ELECTRONIC COMPONENTS AND ACCESSORIES	3 4 8 4 7	10,947 95,975 280,062 41,901 1,560	6,229 73,442 109,997 39,276 1,694	432.14 4,751.18 7,435.96 2,535.58 115.66
3700 3900 MFG-	TRANSPORTATION EQUIPMENT MISCELLANEOUS MANUFACTURING TOT. MANUFACTURING	19 48	515,433 950,443	56,594 291,797	3,490.03 19,077.22
4100 4200 4810 4830 4900 4920 TCU-	LOCAL AND HIGHWAY PASSENGER TRANSPORTATION MOTOR FREIGHT TRANS., WAREHOUSING, TRANS. SERVICES TELEPHONE AND TELEGRAPH COMMUNICATIONS RADIO AND TELEVISION BROADCASTING ELECTRIC WATER AND SANITARY SERVICE UTILITIES GAS UTILITIES TOT. TRANSPORTATION, COMMUNICATIONS AND UTILITIES	4 5 124 6 12 6 157	36,286 62,811 595,209 325,745 1,266,691 204,050 2,490,792	33,209 59,364 501,237 324,311 1,127,392 173,945 2,219,458	1,778.39 3,845.94 31,251.99 20,863.27 68,448.90 11,303.40 137,491.89
5010 5020 5040 5060 5070 5080	MOTOR VEHICLES AND AUTOMOTIVE EQUIPMENT DRUGS, CHEMICALS AND ALLIED PRODUCTS GROCERIES AND RELATED PRODUCTS ELECTRICAL GOODS AND HOUSEHOLD APPLIANCES HARDWARE, PLUMBING AND HEATING EQUIP. AND SUPPLIES MACHINERY EQUIPMENT AND SUPPLIES	11	296,319	148,160-	10,394.02-
5090 5092 WHSL	MACHINERY, EQUIPMENT AND SUPPLIES MISCELLANEOUS WHOLESALERS PETROLEUM AND PETROLEUM PRODUCTS TOT. WHOLESALE TRADE	4 28 6 55	27,296 286,667 187,786 827,310	27,296 150,756 162,406 207,182	1,891.17 8,854.63 9,824.94 11,061.29
5200 5251 5300	BUILDING MATERIALS HARDWARE STORES GENERAL MERCHANDISE, EXCEPT DEPARTMENT STORES	4 4 22	1,419,819 250,605 145,118	584,142 211,181 117,681	38,408.28 14,540.54 7,404.40

\* MONTHLY \* \* EDITED \*

## BUSINESS ACTIVITY REPORTED IN SEPTEMBER, 1998

LOCATION : 26-000 LINCOLN COUNTY

SIC CODE		NO. TAX RETURNS	TOTAL REPORTED GROSS RECEIPTS	TAXABLE GROSS RECEIPTS	REPORTED TAX DUE
5310	DEPARTMENT STORES	4	4,933	6,807	416.30
5400	RETAIL FOOD STORES	11	2,117,785	2,026,696	137,426.98
5510	MOTOR VEHICLE DEALERS	4	235,862	218,784	14,691.30
5540	GASOLINE SERVICE STATIONS	14	620,316	247,289	16,078.36
5592	MOBILE HOME DEALERS				
5599	MISCELLANEOUS VEHICLE AND AUTO ACCESSORY DEALERS				
5600	APPAREL AND ACCESSORY STORES	33	774,959	761,622	52,136.51
5700	FURNITURE, HOME FURNISHINGS AND APPLIANCE STORES	23	397,612	302,610	20,131.93
5800	EATING AND DRINKING PLACES	61	2,506,723	2,487,510	167,533.77
5813	LIQUOR DISPENSERS - BY THE DRINK	5	349,750	349,750	18,442.39
5910	DRUG AND PROPRIETARY STORES				
5920	PACKAGE LIQUOR STORES	3	871,048	845,971	58,689.26
5990	MISCELLANEOUS RETAILERS	227	7,615,207	6,658,961	409,107.74
RETL	TOT. RETAIL TRADE	419	17,794,614	15,271,002	985,674.57
		_		110 007	0.044.70
6000	BANKS	6	439,351	149,337	9,944.79
6100	CREDIT AGENCIES, EXCEPT BANKS AND S-AND-L ASSOC.				
6120	SAVINGS AND LOAN ASSOCIATIONS		40.000	40,000	0 707 70
6200	SECUTY. AND COMDTY. BROKERS, DELRS., EXCGS., SERV.	3	40,328	40,328	2,797.76
6300	INSURANCE AGENTS, CARRIERS, BROKERS AND SERVICES	8	389,822	389,822	24,551.80 39,816,74
6510	REAL EST. OPER-LESR-AGT., ETC., AND TITLE ABSTRACT	33	672,856	598,237	1,434.28
6550	REAL ESTATE SUBDIVIDERS AND DEVELOPERS	5	28,187	21,355	1,434.28
6700	HOLDING AND OTHER INVESTMENT COMPANIES	60	1,622,182	1,232,625	80,646.80
FIRE	TOT. FINANCE, INSURANCE AND REAL ESTATE	60	1,022,102	1,232,825	80,848.80
7000	HOTELS, MOTELS, TRAILER PARKS AND OTHER LODGING	71	1,150,973	1,108,694	72,460.29
7200	PERSONAL SERVICES	40	221,493	215,844	14,471.77
7300	MISCELLANEOUS BUSINESS SERVICES	59	565,242	510,688	31,576.43
7500	AUTOMOBILE RENTAL, REPAIR AND OTHER SERVICES	21	136,618	112,825	7,205.89
7600	MISCELLANEOUS REPAIR SERVICES	16	128,148	90,363	5,449.43
7900	AMUSEMENT AND RECREATION SERVICES		120,110	00,000	•••••
8010	PHYSICIANS, DENTISTS AND OTHERS	26	313,119	307,525	20,938.69
8060	HOSPITALS AND OTHER HEALTH SERVICES	16	498,865	498.764	34,011.66
8100	LEGAL SERVICES	13	150,753	150,753	10,438.94
8600	NONPROFIT MEMBERSHIP ORGANIZATIONS				
8900	MISCELLANEOUS SERVICES	197	994,064	792,247	49,658.33
8910	ENGINEERING AND ARCHITECTURAL SERVICES	5	34,493	24,613	1,604.30
SERV	TOT. SERVICES	468	4,389,353	4,007,899	260,486.12
SERV			· , ,		
9999	NONCLASSIFIABLE ESTABLISHMENTS - (SERVICES)				
тот-	TOTAL FOR ALL INDUSTRIES IN THIS LOCATION	1,471	34,106,319	27,518,877	1,745,690.90
TEL-	INTERSTATE TELECOMMUNICATIONS	67	31,677	35,870	1,524.43

\* EDITED \*

## BUSINESS ACTIVITY REPORTED IN SEPTEMBER, 1998

## LOCATION : 32-000 LOS ALAMOS COUNTY

SIC CODE		ND. TAX RETURNS	TOTAL REPORTED GROSS RECEIPTS	TAXABLE GROSS RECEIPTS	REPORTED TAX DUE
0100 0700 AGRI	AGRICULTURAL PRODUCTION AGRICULTURAL SERVICES TOT. AGRICULTURE				
1500 1610 1620	GENERAL BUILDING CONTRACTORS Highway contractors Non-Building Heavy contractors, except Highway	40	2,358,912	1,943,353	117,766.99
1700	SPECIAL TRADE CONTRACTORS	64	3,530,762	2,527,296	153,216.36
CONS	TOT. CONTRACT CONSTRUCTION	109	5,970,924	4,494,527	272,430.96
00113		100	0,070,024	4,404,027	272,400.00
2700 3200 3400	PRINTING AND PUBLISHING STONE, CLAY, GLASS, AND CONCRETE PRODUCTS PRIMARY METAL INDUST., FABRICATED METAL PRODUCTS				
3500 3600	MACHINERY, EXCEPT ELECTRICAL	5	1,093,115	124,875	7,570.90
3600	ELECTRICAL MACHINERY, EQUIPMENT AND SUPPLIES ELECTRONIC COMPONENTS AND ACCESSORIES	5	1,093,115	124,875	7,570.90
3900	MISCELLANEOUS MANUFACTURING	13	398,680	6,019	363.74
MFG-	TOT. MANUFACTURING	27	2,160,977	486,582	29,498.16
ini G	TOT: MANOTACTORING	-	2,100,077	400,002	20,400.10
4200	MOTOR FREIGHT TRANS., WAREHOUSING, TRANS. SERVICES				
4500	AIR TRANSPORTATION				
4810	TELEPHONE AND TELEGRAPH COMMUNICATIONS	40	775,083	769,965	46,677.74
4830	RADIO AND TELEVISION BROADCASTING	4	237,960	212,010	12,853.13
4900	ELECTRIC WATER AND SANITARY SERVICE UTILITIES				
4920	GAS UTILITIES	7	24,443	0	0.00
тси-	TOT. TRANSPORTATION, COMMUNICATIONS AND UTILITIES	55	1,055,802	987,209	59,848.17
5010 5020	MOTOR VEHICLES AND AUTOMOTIVE EQUIPMENT DRUGS, CHEMICALS AND ALLIED PRODUCTS				
5040	GROCERIES AND RELATED PRODUCTS	3	2,399	2,225	134.57
5060	ELECTRICAL GOODS AND HOUSEHOLD APPLIANCES	3	254,226	32,792	1,988.02
5070	HARDWARE, PLUMBING AND HEATING EQUIP. AND SUPPLIES	4	373,563	56,010	3,395.62
5080	MACHINERY, EQUIPMENT AND SUPPLIES	10	3,970	1,851	112.99
5090	MISCELLANEOUS WHOLESALERS	23	1,208,899	363,696	22,049.05
5092	PETROLEUM AND PETROLEUM PRODUCTS				
WHSL	TOT. WHOLESALE TRADE	48	1,993,436	585,210	35,478.80
FAGO					
5200 5300	BUILDING MATERIALS	7	275,767	275,441	16,698.60
5310	GENERAL MERCHANDISE, EXCEPT DEPARTMENT STORES DEPARTMENT STORES	1	2/3,/8/	270,441	10,000.00
5400	RETAIL FOOD STORES	15	3,365,385	3,299,435	199,896.66
5510	MOTOR VEHICLE DEALERS	15	0,000,000	0,200,400	100,000.00
5540	GASOLINE SERVICE STATIONS	4	185,924	92,125	5,585.10
00.0			,	,	-,

PAGE 40 RUN DATE: 10/09/98 RUN NUMBER: 249.00

\* MONTHLY \* \* EDITED \*

## BUSINESS ACTIVITY REPORTED IN SEPTEMBER, 1998

LOCATION : 32-000 LOS ALAMOS COUNTY

SIC CODE		NO. TAX RETURNS	TOTAL REPORTED GROSS RECEIPTS	TAXABLE GROSS RECEIPTS	REPORTED TAX DUE
5599 5600 5700 5800 5813 5910 5920 5990 RETL	MISCELLANEOUS VEHICLE AND AUTO ACCESSORY DEALERS APPAREL AND ACCESSORY STORES FURNITURE, HOME FURNISHINGS AND APPLIANCE STORES EATING AND DRINKING PLACES LIQUOR DISPENSERS - BY THE DRINK DRUG AND PROPRIETARY STORES PACKAGE LIQUOR STORES MISCELLANEOUS RETAILERS TOT. RETAIL TRADE	6 3 28 6 3 93 173	110,527 65,105 939,730 130,451 173,822 1,313,789 7,172,669	109,307 64,605 939,730 121,956 170,152 874,978 6,459,883	6,601.70 3,916.69 56,971.14 7,363.92 10,315.44 52,957.22 391,353.79
6000 6100 6200 6300	BANKS CREDIT AGENCIES, EXCEPT BANKS AND S-AND-L ASSOC. SECUTY. AND COMDTY. BROKERS, DELRS., EXCGS., SERV. INSURANCE AGENTS, CARRIERS, BROKERS AND SERVICES	4 3	495,824 23,529	43,535 23,529	2,639.33 1,426.46
6510	REAL EST. OPER-LESR-AGT., ETC., AND TITLE ABSTRACT	16 4	414,457 115,104	403,114 66,743	24,438.80 4,046.29
6550 FIRE	REAL ESTATE SUBDIVIDERS AND DEVELOPERS Tot. Finance, insurance and real estate	30	1,059,257	547,264	33,177.89
7000 7200 7300	HOTELS, MOTELS, TRAILER PARKS AND OTHER LODGING PERSONAL SERVICES MISCELLANEOUS BUSINESS SERVICES	10 38 65	334,946 217,255 8,898,934	334,946 217,255 6,365,960	20,296.37 13,122.99 385,872.47
7391 7500 7600 8010 8060 8100 8200 8600 8900 8910 SERV	AUTOMOBILE RENTAL, REPAIR AND DEVELOPMENT LABORATORIES AUTOMOBILE RENTAL, REPAIR AND OTHER SERVICES MISCELLANEOUS REPAIR SERVICES PHYSICIANS, DENTISTS AND OTHERS HOSPITALS AND OTHER HEALTH SERVICES LEGAL SERVICES EDUCATIONAL SERVICES NONPROFIT MEMBERSHIP ORGANIZATIONS MISCELLANEOUS SERVICES ENGINEERING AND ARCHITECTURAL SERVICES TOT. SERVICES	11 12 39 7 11 4 113 15 330	433,810 193,909 1,227,830 187,291 86,275 63,114 18,093,258 2,595,333 32,489,683	395,240 55,231 1,222,852 187,291 85,284 647 14,462,137 1,589,462 24,970,178	23,935.39 3,333.94 74,135.35 11,354.49 5,156.76 39.21 876,723.56 96,361.16 1,513,597.24
9300 GDVT	LOCAL GOVERNMENT - COUNTIES TOT. GOVERNMENT				
9999	NONCLASSIFIABLE ESTABLISHMENTS - (SERVICES)				
тот-	TOTAL FOR ALL INDUSTRIES IN THIS LOCATION	777	54,247,448	39,296,523	2,381,803.65
TEL~	INTERSTATE TELECOMMUNICATIONS	23	484,338	484,005	20,570.22

#### TAXATION AND REVENUE DEPARTMENT STATE OF NEW MEXICO COMBINED REVENUE SYSTEM \* MONTHLY \* ANALYSIS OF GROSS RECEIPTS TAX BY STANDARD INDUSTRIAL CLASSIFICATION

\* EDITED \*

## BUSINESS ACTIVITY REPORTED IN SEPTEMBER, 1998

LOCATION : 19-000 LUNA COUNTY

SIC CODE		NO. TAX RETURNS	TOTAL REPORTED GROSS RECEIPTS	TAXABLE GROSS RECEIPTS	REPORTED TAX DUE
0100	AGRICULTURAL PRODUCTION				
0700	AGRICULTURAL SERVICES				
AGRI	TOT. AGRICULTURE	6	174,935	54,744	3,309.49
1500	GENERAL BUILDING CONTRACTORS	48	903,731	828,895	51,317.58
1610	HIGHWAY CONTRACTORS				
1620	NON-BUILDING HEAVY CONTRACTORS, EXCEPT HIGHWAY		100.007	075 070	40.070.00
1700	SPECIAL TRADE CONTRACTORS	36	438,627	275,079	16,970.23
CONS	TOT. CONTRACT CONSTRUCTION	90	1,387,578	1,126,987	69,616.87
2000 2010	FOOD AND KINDRED PRODUCTS, EXCEPT MEAT PRODUCTS MEAT PACKING AND OTHER MEAT PRODUCTS	4	4,539,752	118,460	6,890.38
2400	LUMBER, WOOD AND PAPER PRODUCTS	8	70,686	37,743	2,156.84
2700	PRINTING AND PUBLISHING	•		.,	_,
3400	PRIMARY METAL INDUST., FABRICATED METAL PRODUCTS				
3500	MACHINERY, EXCEPT ELECTRICAL				
3600	ELECTRICAL MACHINERY, EQUIPMENT AND SUPPLIES	5	25,202	7,355	464.22
3700	TRANSPORTATION EQUIPMENT	3	14,397	4,032	239.33
3800	PROF., SCIENTIF., OPTIC., OTHER PRECIS. INSTRUMTS.		100.070	7 550	477.13
3900	MISCELLANEOUS MANUFACTURING	8 35	432,376	7,559 205,940	12,059.12
MFG-	TOT. MANUFACTURING	35	5,142,426	205,940	12,055.12
4100	LOCAL AND HIGHWAY PASSENGER TRANSPORTATION	3	33,578	3,344	172.71
4200	MOTOR FREIGHT TRANS., WAREHOUSING, TRANS. SERVICES	9	161,076	12,562	760.60
4810	TELEPHONE AND TELEGRAPH COMMUNICATIONS	58	663,842	662,550	39,528.00
4830	RADIO AND TELEVISION BROADCASTING	3	146,294	142,976	9,025.33
4900	ELECTRIC WATER AND SANITARY SERVICE UTILITIES	9	1,560,984	1,434,723	84,828.51
4920	GAS UTILITIES	14	53,877	53,552	3,064.00
TCU-	TOT. TRANSPORTATION, COMMUNICATIONS AND UTILITIES	96	2,619,651	2,309,706	137,379.15
5010	MOTOR VEHICLES AND AUTOMOTIVE EQUIPMENT				
5040	GROCERIES AND RELATED PRODUCTS	8	1,094,579	94,948	5,899.81
5070	HARDWARE, PLUMBING AND HEATING EQUIP. AND SUPPLIES				
5080	MACHINERY, EQUIPMENT AND SUPPLIES				
5090	MISCELLANEOUS WHOLESALERS	24	115,284	45,669	2,857.85
5092	PETROLEUM AND PETROLEUM PRODUCTS	8	425,522	191,821	11,459.66
WHSL	TOT. WHOLESALE TRADE	49	1,926,690	506,084	30,203.01
5200	BUILDING MATERIALS	3	413,073	* 236,116	14,676.22
5251	HARDWARE STORES	3	121,970	<sup>″</sup> 107,258	6,771.71
5252	FARM EQUIPMENT DEALERS				
5300	GENERAL MERCHANDISE, EXCEPT DEPARTMENT STORES	10	1,825,938	1,705,686	107,536.11
5310	DEPARTMENT STORES	3	1,393,615	1,377,984	86,985.27

PAGE 41 RUN DATE: 10/09/98 RUN NUMBER: 249.00



PAGE 42 RUN DATE: 10/09/98 RUN NUMBER: 249.00

\* MONTHLY \*

\* EDITED \*

## BUSINESS ACTIVITY REPORTED IN SEPTEMBER, 1998

LOCATION : 19-000 LUNA COUNTY

SIC		NO. TAX	TOTAL REPORTED	TAXABLE	REPORTED
CODE		RETURNS	GROSS RECEIPTS	GROSS RECEIPTS	TAX DUE
5400	RETAIL FOOD STORES	10	971,119	883,067	EE 770 04
5510	MOTOR VEHICLE DEALERS	5	72,377	62,276	55,770.34
5540	GASOLINE SERVICE STATIONS	57	191,011	190,214	3,790.41
5592	MOBILE HOME DEALERS	'	191,011	190,214	12,006.85
5599	MISCELLANEOUS VEHICLE AND AUTO ACCESSORY DEALERS	11	483,701	350,462	22,049.36
5600	APPAREL AND ACCESSORY STORES	3	118,842	118,842	7,501.93
5700	FURNITURE, HOME FURNISHINGS AND APPLIANCE STORES	7	158,975	155,011	9,787.40
5800	EATING AND DRINKING PLACES	24	1,071,731	1,071,578	67,643.34
5813	LIQUOR DISPENSERS - BY THE DRINK	9	290,467	290,467	18,307.74
5990	MISCELLANEOUS RETAILERS	113	1,207,082	953,778	57,544.60
RETL	TOT. RETAIL TRADE	211	8,390,528	7,573,364	474,815.20
			0,000,020	10101004	474,015.20
6000	BANKS				
6100	CREDIT AGENCIES, EXCEPT BANKS AND S-AND-L ASSOC.				
6200	SECUTY. AND COMDTY. BROKERS, DELRS., EXCGS., SERV.				
6300	INSURANCE AGENTS, CARRIERS, BROKERS AND SERVICES				
6510	REAL EST. OPER-LESR-AGT., ETC., AND TITLE ABSTRACT	8	82,810	79,438	5,014.53
6700	HOLDING AND OTHER INVESTMENT COMPANIES				-,
FIRE	TOT. FINANCE, INSURANCE AND REAL ESTATE	16	170,721	158,654	10,008.20
7000	HOTELS NOTELS TRATIER RAPIS AND STUER LODGENS	• •			
7000 7200	HOTELS, MOTELS, TRAILER PARKS AND OTHER LODGING	24	332,095	302,519	18,888.71
7300	PERSONAL SERVICES	30	158,374	147,972	9,320.93
7500	MISCELLANEOUS BUSINESS SERVICES	40	430,843	377,643	23,201.62
7600	AUTOMOBILE RENTAL, REPAIR AND OTHER SERVICES	35	450,291	383,769	23,550.73
7900	MISCELLANEOUS REPAIR SERVICES	11	48,192	41,993	2,520.96
8010	AMUSEMENT AND RECREATION SERVICES				
	PHYSICIANS, DENTISTS AND OTHERS	20	345,351	324,401	20,477.78
8060 8100	HOSPITALS AND OTHER HEALTH SERVICES	11	1,408,944	835,433	52,736.74
	LEGAL SERVICES	7	77,849	77,080	4,865.70
8200	EDUCATIONAL SERVICES				
8900	MISCELLANEOUS SERVICES	82	533,142	246,500	14,981.09
8910 SERV	ENGINEERING AND ARCHITECTURAL SERVICES				
SERV	TOT. SERVICES	264	3,850,443	2,802,673	174,670.32
				*	
TOT-	TOTAL FOR ALL INDUSTRIES IN THIS LOCATION	767	23,662,973	14,738,151	912,061.36
TEL-	INTERSTATE TELECOMMUNICATIONS	37	130,418	130,864	5,561.69
			,	,	0,001.00



\* MONTHLY \* \* EDITED \*

## BUSINESS ACTIVITY REPORTED IN SEPTEMBER, 1998

LOCATION : 13-000 MCKINLEY COUNTY

SIC CODE		NO. TAX RETURNS	TOTAL REPORTED GROSS RECEIPTS	TAXABLE GROSS RECEIPTS	REPORTED TAX DUE
0700 AGR I	AGRICULTURAL SERVICES Tot. Agriculture				
1094 1200 1381 1389 MINE	URANIUM COAL OIL AND GAS WELL DRILLING OIL AND GAS FIELD SERVICES, EXCEPT DRILLING TOT. MINING	5	1,693,311	22,614	1,254.30
1500 1610	GENERAL BUILDING CONTRACTORS HIGHWAY CONTRACTORS	46	2,375,659	1,530,527	90,200.27
1620 1700	NON-BUILDING HEAVY CONTRACTORS, EXCEPT HIGHWAY	91	4,269,327	3,130,557	180 008 08
CONS	SPECIAL TRADE CONTRACTORS Tot. Contract construction	145	7,126,898	4,755,570	182,908.08 278,726.47
CONS	TOT. CONTRACT CONSTRUCTION	145	7,120,030	4,755,570	278,728.47
2000 2400	FOOD AND KINDRED PRODUCTS, EXCEPT MEAT PRODUCTS LUMBER, WOOD AND PAPER PRODUCTS	3	1,606,860	44,010	2,723.12
2700	PRINTING AND PUBLISHING	3	364,760	179,893	11,130.89
2800	CHEMICALS AND ALLIED PRODUCTS	-	,		,
2900	PETROLEUM REFINING AND RELATED INDUSTRIES	4	1,790,545	1,213,027	69,712.34
3200	STONE, CLAY, GLASS, AND CONCRETE PRODUCTS	5	545,476	97,004	5,869.21
3400	PRIMARY METAL INDUST., FABRICATED METAL PRODUCTS				-
3500	MACHINERY, EXCEPT ELECTRICAL	0	1,254-	1,254-	77.56-
3600	ELECTRICAL MACHINERY, EQUIPMENT AND SUPPLIES	4	14,913	14,919	890.32
3700	TRANSPORTATION EQUIPMENT				
3800	PROF., SCIENTIF., OPTIC., OTHER PRECIS. INSTRUMTS.			· · · · · · · · · · · · · · · · · · ·	
3900	MISCELLANEOUS MANUFACTURING	29	1,385,299	212,584	12,312.91
MFG-	TOT. MANUFACTURING	54	5,911,809	1,791,514	104,424.20
4400	LOON AND HIGHWAY DASCENOED TRANSPORTATION				
4100	LOCAL AND HIGHWAY PASSENGER TRANSPORTATION	21	040 700	57,205	2 286 20
4200 4500	MOTOR FREIGHT TRANS., WAREHOUSING, TRANS. SERVICES AIR TRANSPORTATION	21	242,702	57,205	3,386.39
4600	PIPELINE TRANSPORTATION				
4810	TELEPHONE AND TELEGRAPH COMMUNICATIONS	62	1,240,721	1,161,633	69,113.80
4830	RADIO AND TELEVISION BROADCASTING	5	340,317	309,616	19,028.86
4900	ELECTRIC WATER AND SANITARY SERVICE UTILITIES	7	1,539,236	1,327,257	74,658.22
4920	GAS UTILITIES	15	256,528	212,235	13,073.69
TCU-	TOT. TRANSPORTATION, COMMUNICATIONS AND UTILITIES	115	3,674,612	3,078,378	179,807.45
5010	MOTOR VEHICLES AND AUTOMOTIVE EQUIPMENT	10	696,796	189,798	11,743.78
5040	GROCERIES AND RELATED PRODUCTS	9	1,437,099	159,328	9,855.41
5060	ELECTRICAL GOODS AND HOUSEHOLD APPLIANCES	5	228,702	145,613	9,009.78
5070	HARDWARE, PLUMBING AND HEATING EQUIP. AND SUPPLIES	4	25,951	22,369	1,379.40
5080	MACHINERY, EQUIPMENT AND SUPPLIES	8	26,266	8,101	496.83

\* MONTHLY \* \* EDITED \*

## BUSINESS ACTIVITY REPORTED IN SEPTEMBER, 1998

LOCATION : 13-000 MCKINLEY COUNTY

SIC CODE		NO. TAX RETURNS	TOTAL REPORTED GROSS RECEIPTS	TAXABLE GROSS RECEIPTS	REPORTED TAX DUE
5090	MISCELLANEOUS WHOLESALERS PETROLEUM AND PETROLEUM PRODUCTS TOT. WHOLESALE TRADE	80	6,214,451	647,616	39,787.12
5092	PETROLEUM AND PETROLEUM PRODUCTS	9	2,665,693	2,245,112	127,392.30
	TOT WHOLESALE TRADE	125	11,294,958	3,417,937	199,664.62
WHSL	TOT. WHOLESALE TRADE	125	11,294,958	3,417,337	133,004.02
5200	BUILDING MATERIALS	3	1,781,887	1,223,005	75,673.43
5251	HARDWARE STORES				
5252	FARM EQUIPMENT DEALERS				
5300	GENERAL MERCHANDISE, EXCEPT DEPARTMENT STORES	21	1,359,878	958,109	57,608.36
5310	DEPARTMENT STORES	6	2,310,571	2,288,033	141,570.35
5400	RETAIL FOOD STORES	42	6,762,309	5,762,341	352,496.58
5510	MOTOR VEHICLE DEALERS	6	1,060,651	897,698	55,545.03
		19	1,550,395	1,120,595	65,208.99
5540	GASOLINE SERVICE STATIONS	6	1,380,860	791,176	48,491.19
5592	MOBILE HOME DEALERS			1, 126, 255	69,365.36
5599	MISCELLANEOUS VEHICLE AND AUTO ACCESSORY DEALERS	23	1,325,258		
5600	APPAREL AND ACCESSORY STORES	19	1,770,900	1,566,598	96,926.45
5700	FURNITURE, HOME FURNISHINGS AND APPLIANCE STORES	14	986,439	553,425	34,243.14
5800	EATING AND DRINKING PLACES	61	3,184,345	3, 173, 161	195,438.32
5813	LIQUOR DISPENSERS - BY THE DRINK	20	1,184,182	553,425 3,173,161 1,184,012	71,130.66
5910	DRUG AND PROPRIETARY STORES				
5920	PACKAGE LIQUOR STORES	3	75,355	75,355	4,536.52
5990	MISCELLANEOUS RETAILERS	245	30,646,740	26,060,358	1,516,761.31
RETL	TOT. RETAIL TRADE	491	56,624,613	47,641,434	2,838,289.48
		_			
6000	BANKS	5	254,470	229,276	14,133.68
6100	CREDIT AGENCIES, EXCEPT BANKS AND S-AND-L ASSOC.	3	25,077	0	0.00
6120	SAVINGS AND LOAN ASSOCIATIONS				
6200	SECUTY, AND COMDTY, BROKERS, DELRS., EXCGS., SERV.				
6300	INSURANCE AGENTS, CARRIERS, BROKERS AND SERVICES	4	9,813	5,279	326.65
6510	REAL EST. OPER-LESR-AGT., ETC., AND TITLE ABSTRACT	18	584,437	458,083	28,306.30
6700	HOLDING AND OTHER INVESTMENT COMPANIES	5	68,444	19,895	1,230.97
FIRE	TOT. FINANCE, INSURANCE AND REAL ESTATE	38	987,445	743,368	45,905.55
TINE	TOT. TINANOL, INSORANCE AND REAL ESTATE	•••	,	,	
7000	HOTELS, MOTELS, TRAILER PARKS AND OTHER LODGING	25	924,996	922,898	57,104.36
7200	PERSONAL SERVICES	57	647,175	578,092	35,322.43
7300	MISCELLANEOUS BUSINESS SERVICES	52	904,701	816,393	49,859.21
		46	748,074	667,027	40,879.94
7500	AUTOMOBILE RENTAL, REPAIR AND OTHER SERVICES	16			13,645.86
7600	MISCELLANEOUS REPAIR SERVICES	16	265,004	220,539	13,645.66
7800	MOTION PICTURE THEATERS AND PRODUCTION		050 000	004 000	10 170 00
7900	AMUSEMENT AND RECREATION SERVICES	10	258,689	204,839	12,472.90
8010	PHYSICIANS, DENTISTS AND OTHERS	24	707,570	700,285	43,308.82
8060	HOSPITALS AND OTHER HEALTH SERVICES	8	1,131,084	491,929	30,438.11
8100	LEGAL SERVICES	20	265,452	253,234	15,668.83
8200	EDUCATIONAL SERVICES	5	29,354	29,321	1,762.12
8600	NONPROFIT MEMBERSHIP ORGANIZATIONS				

#### TAXATION AND REVENUE DEPARTMENT STATE OF NEW MEXICO COMBINED REVENUE SYSTEM \* MONTHLY \* ANALYSIS OF GROSS RECEIPTS TAX BY STANDARD INDUSTRIAL CLASSIFICATION

PAGE 45 RUN DATE: 10/09/98 RUN NUMBER: 249.00

\* EDITED \*

# BUSINESS ACTIVITY REPORTED IN SEPTEMBER, 1998

LOCATION : 13-000 MCKINLEY COUNTY

SIC CODE		NO. TAX RETURNS	TOTAL REPORTED GROSS RECEIPTS	TAXABLE GROSS RECEIPTS	REPORTED TAX DUE
8900 8910		159	2,089,399	678,225	41,084.05
SERV	TOT. SERVICES	427	8,161,631	5,751,457	353,220.93
9200 9393 GOVT	STATE GOVT EXCLUDE EDUCATION AND INSTITUTIONS LOCAL GOVERNMENT - MUNICIPALITIES TOT. GOVERNMENT	4	1,843,098	1,000,794	61,483.17
9999	NONCLASSIFIABLE ESTABLISHMENTS - (SERVICES)				
тот-	TOTAL FOR ALL INDUSTRIES IN THIS LOCATION	1,408	97,393,519	68,259,240	4,066,003.42
TEL-	INTERSTATE TELECOMMUNICATIONS	39	314,774	314,222	13,354.42

PAGE 46 RUN DATE: 10/09/98 RUN NUMBER: 249.00

\* MONTHLY \* \* EDITED \*

# BUSINESS ACTIVITY REPORTED IN SEPTEMBER, 1998

LOCATION : 30-000 MORA COUNTY

SIC CODE		NO. TAX RETURNS	TOTAL REPORTED GROSS RECEIPTS	TAXABLE GROSS RECEIPTS	REPORTED TAX DUE
0100 AGRI	AGRICULTURAL PRODUCTION TOT. AGRICULTURE				
1500 1610 1620	GENERAL BUILDING CONTRACTORS HIGHWAY CONTRACTORS NON-BUILDING HEAVY CONTRACTORS, EXCEPT HIGHWAY	7	221,736	221,736	12,430.39
1700 CONS	SPECIAL TRADE CONTRACTORS TDT. CONTRACT CONSTRUCTION	14 24	110,734 2,924,492	84,021 2,877,024	4,846.71 161,910.86
2300 2400 MFG-	APPAREL AND TEXTILE MILL PRODUCTS LUMBER, WOOD AND PAPER PRODUCTS TOT. MANUFACTURING				
4200 4810	MOTOR FREIGHT TRANS., WAREHOUSING, TRANS. SERVICES TELEPHONE AND TELEGRAPH COMMUNICATIONS	25	111,638	82,198	4,680.12
4900 TCU-	ELECTRIC WATER AND SANITARY SERVICE UTILITIES TOT. TRANSPORTATION, COMMUNICATIONS AND UTILITIES	32	271,431	223,729	12,697.92
5070 5090 5092	HARDWARE, PLUMBING AND HEATING EQUIP. AND SUPPLIES MISCELLANEOUS WHOLESALERS PETROLEUM AND PETROLEUM PRODUCTS				
WHSL	TOT. WHOLESALE TRADE	11	34,536	27,556	1,551.91
5300 5310	GENERAL MERCHANDISE, EXCEPT DEPARTMENT STORES DEPARTMENT STORES	4	6,471	6,471	366.76
5400 5510	RETAIL FOOD STORES MOTOR VEHICLE DEALERS	5	320,438	274,330	15,455.70
5540 5599 5600	GASOLINE SERVICE STATIONS MISCELLANEOUS VEHICLE AND AUTO ACCESSORY DEALERS APPAREL AND ACCESSORY STORES	4	33,950	31,632	1,920.50
5700 5800 5813	FURNITURE, HOME FURNISHINGS AND APPLIANCE STORES EATING AND DRINKING PLACES LIQUOR DISPENSERS - BY THE DRINK	З	27,421	27,421	1,595.66
5990 RETL	MISCELLANEOUS RETAILERS TOT. RETAIL TRADE	18 40	76,637 520,958	76,521 463,412	4,374.90 26,359.39
6300 6510 6550	INSURANCE AGENTS, CARRIERS, BROKERS AND SERVICES REAL EST. OPER-LESR-AGT., ETC., AND TITLE ABSTRACT REAL ESTATE SUBDIVIDERS AND DEVELOPERS				
FIRE	TOT. FINANCE, INSURANCE AND REAL ESTATE	8	44,720	42,470	2,388.94
7000	HOTELS, MOTELS, TRAILER PARKS AND OTHER LODGING				

7200 PERSONAL SERVICES

#### TAXATION AND REVENUE DEPARTMENT STATE OF NEW MEXICO COMBINED REVENUE SYSTEM ANALYSIS OF GROSS RECEIPTS TAX BY STANDARD INDUSTRIAL CLASSIFICATION

\* MONTHLY \*

\* EDITED \*

## BUSINESS ACTIVITY REPORTED IN SEPTEMBER, 1998

LOCATION : 30-000 MORA COUNTY

SIC CODE		NO. TAX RETURNS	TOTAL REPORTED GROSS RECEIPTS	TAXABLE GROSS RECEIPTS	REPORTED TAX DUE
7300 7500 7600 7900	MISCELLANEOUS BUSINESS SERVICES AUTOMOBILE RENTAL, REPAIR AND OTHER SERVICES MISCELLANEOUS REPAIR SERVICES AMUSEMENT AND RECREATION SERVICES	8 5	16,777 6,145	16,140 6,145	911.25 345.67
8900 SERV	MISCELLANEOUS SERVICES TOT. SERVICES	15 33	82,634 131,192	59,651 107,572	3,360.24 6,059.20
9999	NONCLASSIFIABLE ESTABLISHMENTS - (SERVICES)	3	13,336	3,015	169.57
тот-	TOTAL FOR ALL INDUSTRIES IN THIS LOCATION	154	3,955,951	3,758,926	211,933.65
TEL-	INTERSTATE TELECOMMUNICATIONS	16	3,222	3,076	130.74



## TAXATION AND REVENUE DEPARTMENT STATE OF NEW MEXICO COMBINED REVENUE SYSTEM

\* MONTHLY \*

\* EDITED \*

#### COMBINED REVENUE SYSTEM ANALYSIS OF GROSS RECEIPTS TAX BY STANDARD INDUSTRIAL CLASSIFICATION

PAGE 48 RUN DATE: 10/09/98 RUN NUMBER: 249.00

BUSINESS ACTIVITY REPORTED IN SEPTEMBER, 1998

LOCATION : 15-000 OTERO COUNTY

SIC CODE		NO. TAX Returns	TOTAL REPORTED GROSS RECEIPTS	TAXABLE GROSS RECEIPTS	REPORTED TAX DUE
0100 0700 0800 AGRI	AGRICULTURAL PRODUCTION AGRICULTURAL SERVICES FORESTRY AND FISHERIES TOT. AGRICULTURE				
1389 MINE	OIL AND GAS FIELD SERVICES, EXCEPT DRILLING TOT. MINING				
1500 1610 1620	GENERAL BUILDING CONTRACTORS HIGHWAY CONTRACTORS NON-BUILDING HEAVY CONTRACTORS, EXCEPT HIGHWAY	110	1,113,474	628,418	47,995.75
1700 CONS	SPECIAL TRADE CONTRACTORS TOT. CONTRACT CONSTRUCTION	122 239	3,558,511 5,737,836	1,345,377 2,772,383	79,921.42 176,706.35
2000 2010 2400	FOOD AND KINDRED PRODUCTS, EXCEPT MEAT PRODUCTS MEAT PACKING AND OTHER MEAT PRODUCTS				
2400	LUMBER, WOOD AND PAPER PRODUCTS PRINTING AND PUBLISHING	4	26,475 245,493	9,783	572.26
3200	STONE, CLAY, GLASS, AND CONCRETE PRODUCTS	8	389,401	153,148 70,053	9,476.03 4,302.59
3400	PRIMARY METAL INDUST., FABRICATED METAL PRODUCTS	5	4,678,551	26,328	1,520.36
3500	MACHINERY, EXCEPT ELECTRICAL			,	.,020.00
3600 3700	ELECTRICAL MACHINERY, EQUIPMENT AND SUPPLIES TRANSPORTATION EQUIPMENT	8	36,039-	16,026	988.75
3900	MISCELLANEOUS MANUFACTURING	15	109,874	26 448	0.047.00
MFG-	TOT. MANUFACTURING	50	5,707,041	36,418 371,019	2,247.62 22,774.60
		50	3,707,041	371,019	22,774.80
4100	LOCAL AND HIGHWAY PASSENGER TRANSPORTATION	3	48,803	48,803	2,931.08
4200	MOTOR FREIGHT TRANS., WAREHOUSING, TRANS. SERVICES	20	307,918	75,015	4,583.69
4500 4600	AIR TRANSPORTATION PIPELINE TRANSPORTATION				
4810	TELEPHONE AND TELEGRAPH COMMUNICATIONS	99	1,035,789	1 002 257	<u> </u>
4830	RADIO AND TELEVISION BROADCASTING	9	846,862	1,003,357 845,013	60,186.20 52,018.16
4900	ELECTRIC WATER AND SANITARY SERVICE UTILITIES	11	3,268,161	2,140,354	128,824.95
4920	GAS UTILITIES	22	343,679	308,850	18,910.58
TCU-	TOT. TRANSPORTATION, COMMUNICATIONS AND UTILITIES	167	5,916,163	4,424,952	267,673.75
5010 5020	MOTOR VEHICLES AND AUTOMOTIVE EQUIPMENT DRUGS, CHEMICALS AND ALLIED PRODUCTS				
5040	GROCERIES AND RELATED PRODUCTS	10	155,256	102,324	6,294.80
5060	ELECTRICAL GOODS AND HOUSEHOLD APPLIANCES	4	724,234	88,445	5,467.53
5070 5080	HARDWARE, PLUMBING AND HEATING EQUIP. AND SUPPLIES	3	317,963	62,768	3,882.54
5080	MACHINERY, EQUIPMENT AND SUPPLIES MISCELLANEOUS WHOLESALERS	8	78,740	48,870	3,020.94
5092	PETROLEUM AND PETROLEUM PRODUCTS	59 5	1,588,291	426,968	26,343.55
0002	THELEON AND TETROLEOM PRODUCTS	5	278,975	240,750	14,080.96

\* MONTHLY \* \* EDITED \*

# BUSINESS ACTIVITY REPORTED IN SEPTEMBER, 1998

LOCATION : 15-000 OTERO COUNTY

SIC CODE		NO. TAX RETURNS	TOTAL REPORTED GROSS RECEIPTS	TAXABLE GROSS RECEIPTS	REPORTED TAX DUE
WHSL	TOT. WHOLESALE TRADE	92	3,243,622	1,027,822	62,660.37
5200	BUILDING MATERIALS	5	1,094,131	464,280 234,627 258,262 2,185,787 5,028,169 285,968 301,406 307,886 652,320 557,421 485,103 2,308,141	28,671.32
5251	HARDWARE STORES	6	340 094	234 627	14,517.53
5300	GENERAL MERCHANDISE, EXCEPT DEPARTMENT STORES	27	275 475	258,027	15,622.51
5310		-	275,475	230,202	135,239.52
5400	DEFATIMENT STORES	25	2,215,625	2,105,707	135,239.52
		25	5,635,355	5,028,169	309,929.94
5510	DEPARTMENT STORES RETAIL FOOD STORES MOTOR VEHICLE DEALERS GASOLINE SERVICE STATIONS MOBILE HOME DEALERS MISCELLANEOUS VEHICLE AND AUTO ACCESSORY DEALERS APPAREL AND ACCESSORY STORES	8	2,309,143	285,968	17,684.17
5540	GASOLINE SERVICE STATIONS	12	728,024	301,406	18,400.15
5592	MOBILE HOME DEALERS	6	343,845	307,886	18,976.14
5599	MISCELLANEOUS VEHICLE AND AUTO ACCESSORY DEALERS	15	877,994	652,320	40,346.30
5600	APPAREL AND ACCESSORY STORES	14	559,257	557,421	34,487.36
5700	FURNITURE, HOME FURNISHINGS AND APPLIANCE STORES EATING AND DRINKING PLACES	14	515.681	485, 103	29,949.12
5800	FATING AND DRINKING PLACES	78	2 394 888	2.308.141	141,274.21
5813	LIQUOR DISPENSERS - BY THE DRINK	8	515,681 2,394,888 322,856	322 856	19,655.47
5910	DRUG AND PROPRIETARY STORES	5	527 712	484 585	29,983.71
5920		5	327,713	404,505	29,983.71
	PACKAGE LIQUOR STORES		98,300	98,300	6,015.61
5990	MISCELLANEOUS RETAILERS	258	6,299,628	485,103 2,308,141 322,856 484,585 98,300 5,693,192	350,203.02
RETL	TOT. RETAIL TRADE	495	322,856 527,713 98,300 6,299,628 24,538,211	19,668,303	1,210,956.08
6000	BANKS	9	1,311,531	259,006	15,938.80
6100	CREDIT AGENCIES, EXCEPT BANKS AND S-AND-L ASSOC.				
6120	SAVINGS AND LOAN ASSOCIATIONS	3	76,009	24,067	1,489.16
6200	SECUTY. AND COMDTY. BROKERS, DELRS., EXCGS., SERV.	4	22,565	22,565	1,396.19
6300	SAVINGS AND LOAN ASSOCIATIONS SECUTY. AND COMDTY. BROKERS, DELRS., EXCGS., SERV. INSURANCE AGENTS, CARRIERS, BROKERS AND SERVICES DEAL EST OBER-LESD-AGE ETC AND TITLE ABSTRACT	4	10,949	10,949	677.46
6510	REAL EST. OPER-LESR-AGT., ETC., AND TITLE ABSTRACT	31	501,800	24,067 22,565 10,949 465,764	28,243.83
6550	REAL ESTATE SUBDIVIDERS AND DEVELOPERS			,	
6700	HOLDING AND OTHER INVESTMENT COMPANIES	4	71,125	62,470	3,860.60
FIRE	HOLDING AND OTHER INVESTMENT COMPANIES TOT. FINANCE, INSURANCE AND REAL ESTATE	59	2,007,660	858,503	52,403.14
FIRE				-	-
7000	HOTELS, MOTELS, TRAILER PARKS AND OTHER LODGING	34	1,151,959 813.080	1,029,822 790,345	63,639.49
7200	PERSONAL SERVICES	97	813,080	790.345	48,496.65
7300	MISCELLANEOUS BUSINESS SERVICES	126	1,253,523	1,124,390	68,070.65
7391	COMMERCIAL RESEARCH AND DEVELOPMENT LABORATORIES		,,,	.,,	00,010100
7500	AUTOMOBILE RENTAL, REPAIR AND OTHER SERVICES	56	537,895	417 333	25,975.73
7600	MISCELLANEOUS REPAIR SERVICES	37	239,748	417,332 157,395	9,632.74
		37	239,740	157,395	9,632.74
7800	MOTION PICTURE THEATERS AND PRODUCTION	•			
7900	AMUSEMENT AND RECREATION SERVICES	3	21,224	21,224	1,235.55
8010	PHYSICIANS, DENTISTS AND OTHERS	54	1,392,039	1,341,739	83,013.74
8060	HOSPITALS AND OTHER HEALTH SERVICES	28	813,289 248,262 46,856 37,684 6,922,653	21,224 1,341,739 800,795 237,163 46,856 25,384	49,410.59
8100	LEGAL SERVICES	18	248,262	237,163	14,658.13
8200	EDUCATIONAL SERVICES	17	46,856	46,856	2,862.02
8600	NONPROFIT MEMBERSHIP ORGANIZATIONS	7	37,684	25,384	1,431.60
8900	MISCELLANEOUS SERVICES	253	6,922,653	6,311,801	354,976.82
			-,,	0,0.1,001	004,010102

PAGE 50 RUN DATE: 10/09/98 RUN NUMBER: 249.00

\* MONTHLY \* \* EDITED \*

## BUSINESS ACTIVITY REPORTED IN SEPTEMBER, 1998

LOCATION : 15-000 OTERO COUNTY

SIC CODE		NO. TAX RETURNS	TOTAL REPORTED GROSS RECEIPTS	TAXABLE GROSS RECEIPTS	REPORTED TAX DUE
8910 SERV	ENGINEERING AND ARCHITECTURAL SERVICES TOT. SERVICES	11 745	1,173,168 14,856,598	1,171,639 13,655,276	66,379.87 800,476.67
9393 GOVT	LOCAL GOVERNMENT - MUNICIPALITIES TOT. GOVERNMENT				
9999	NONCLASSIFIABLE ESTABLISHMENTS - (SERVICES)	4	58,199	51,704	3,199.16
тот-	TOTAL FOR ALL INDUSTRIES IN THIS LOCATION	1,858	62,793,588	43,490,988	2,637,613.79
TEL-	INTERSTATE TELECOMMUNICATIONS	69	513,872	513,755	21,834.56

#### TAXATION AND REVENUE DEPARTMENT STATE OF NEW MEXICO COMBINED REVENUE SYSTEM \* MONTHLY \* ANALYSIS OF GROSS RECEIPTS TAX BY STANDARD INDUSTRIAL CLASSIFICATION

PAGE 51 RUN DATE: 10/09/98 RUN NUMBER: 249.00

\* EDITED \*

#### BUSINESS ACTIVITY REPORTED IN SEPTEMBER, 1998

LOCATION : 10-000 QUAY COUNTY

SIC CODE		NO. TAX Returns	TOTAL REPORTED GROSS RECEIPTS	TAXABLE GROSS RECEIPTS	REPORTED TAX DUE
0700 AGRI	AGRICULTURAL SERVICES TOT. AGRICULTURE				
1500 1610	GENERAL BUILDING CONTRACTORS HIGHWAY CONTRACTORS	36	338,234	268,907	16,733.97
1620 1700 CONS	NON-BUILDING HEAVY CONTRACTORS, EXCEPT HIGHWAY SPECIAL TRADE CONTRACTORS TOT. CONTRACT CONSTRUCTION	26 66	461,886 1,248,623	415,249 1,132,660	26,260.15 68,222.44
3400 3600	PRIMARY METAL INDUST., FABRICATED METAL PRODUCTS ELECTRICAL MACHINERY,EQUIPMENT AND SUPPLIES	з	9,500	10,685	687.85
3700 3900	TRANSPORTATION EQUIPMENT MISCELLANEOUS MANUFACTURING	5	553,921	2,800	179.97
MFG-	TOT. MANUFACTURING	13	568,492	18,507	1,191.08
4100 4200 4810	LOCAL AND HIGHWAY PASSENGER TRANSPORTATION Motor freight trans., warehousing, trans. services Telephone and telegraph communications	9 82	92,265 289,197	60,110 282,318	3,425.12 17,616.20
4830 4900 4920	RADIO AND TELEVISION BROADCASTING ELECTRIC WATER AND SANITARY SERVICE UTILITIES GAS UTILITIES	9 15	588,072 69,650	501,356 64,296	31,068.38 4,124.82
TCU-	TOT. TRANSPORTATION, COMMUNICATIONS AND UTILITIES	122	1,175,398	1,001,920	62,273.81
5020 5070 5080	DRUGS, CHEMICALS AND ALLIED PRODUCTS HARDWARE, PLUMBING AND HEATING EQUIP. AND SUPPLIES MACHINERY, EQUIPMENT AND SUPPLIES	6	5,005	527-	33.90-
5090 5092	MISCELLANEOUS WHOLESALERS PETROLEUM AND PETROLEUM PRODUCTS	16 7	69,877 942,442	61,637 544,378	3,882.28 35,044.35
WHSL 5200	TOT. WHOLESALE TRADE BUILDING MATERIALS	32	1,022,221	606,293	38,939.77
5251 5252 5300	HARDWARE STORES FARM EQUIPMENT DEALERS GENERAL MERCHANDISE, EXCEPT DEPARTMENT STORES	3 11	104,092 323,238	55,749 295,382	3,588.86 18,996.46
5310 5400	DEPARTMENT STORES RETAIL FOOD STORES	4 9	404,257 1,583,030	399,903 1,312,179	25,743.53 83,839.61
5510 5540 5592	MOTOR VEHICLE DEALERS GASOLINE SERVICE STATIONS MOBILE HOME DEALERS	4 17	139,069 889,844	104,019 368,932	6,696.19 23,687.13
5599 5600	MISCELLANEOUS VEHICLE AND AUTO ACCESSORY DEALERS Apparel and accessory stores	7	206,775	123,965	7,980.21
5700 5800	FURNITURE, HOME FURNISHINGS AND APPLIANCE STORES EATING AND DRINKING PLACES	6 17	25,887 599,166	25,867 598,885	1,665.16 38,553.19

PAGE 52 RUN DATE: 10/09/98 RUN NUMBER: 249.00

\* MONTHLY \* \* EDITED \*

## BUSINESS ACTIVITY REPORTED IN SEPTEMBER, 1998

LOCATION : 10-000 QUAY COUNTY

SIC CODE		NO. TAX RETURNS	TOTAL REPORTED GROSS RECEIPTS	TAXABLE GROSS RECEIPTS	REPORTED TAX DUE
5813 5910 5920	LIQUOR DISPENSERS - BY THE DRINK DRUG AND PROPRIETARY STORES PACKAGE LIQUOR STORES	5	45,416	45,416	2,904.86
5990 RETL	MISCELLANEOUS RETAILERS TOT. RETAIL TRADE	59 151	375,126 5,018,182	173,773 3,761,887	10,824.69 241,052.62
6000 6120 6200	BANKS SAVINGS AND LOAN ASSOCIATIONS SECURY AND COMPTY PROVERS DELDS SYOOS SEDU				
6510	SECUTY. AND COMDTY. BROKERS, DELRS., EXCGS., SERV. REAL EST. OPER-LESR-AGT., ETC., AND TITLE ABSTRACT	4	16,660	16,660	4 007 77
FIRE	TOT. FINANCE, INSURANCE AND REAL ESTATE	7	55,842	53,230	1,067.77 3,421.95
		,	55,642	55,230	3,421.95
7000	HOTELS, MOTELS, TRAILER PARKS AND OTHER LODGING	26	488,905	488,455	31,444,29
7200	PERSONAL SERVICES	15	80,079	78,599	5,059.77
7300	MISCELLANEOUS BUSINESS SERVICES	28	183,151	155,888	10,007.34
7500	AUTOMOBILE RENTAL, REPAIR AND OTHER SERVICES	23	386,366	334,778	19,919.86
7600	MISCELLANEOUS REPAIR SERVICES	13	145,132	132,852	8,405.42
7800	MOTION PICTURE THEATERS AND PRODUCTION				
7900 8010	AMUSEMENT AND RECREATION SERVICES				
8060	PHYSICIANS, DENTISTS AND OTHERS HOSPITALS AND OTHER HEALTH SERVICES	22	336,498	323,137	20,801.94
8100	LEGAL SERVICES				
8600	NONPROFIT MEMBERSHIP ORGANIZATIONS	5	92,538	92,538	5,957.16
8900	MISCELLANEOUS SERVICES	79	510,999	405 000	0.4
8910	ENGINEERING AND ARCHITECTURAL SERVICES	6	31,905	485,003	31,177.10
SERV	TOT. SERVICES	223	2,617,418	31,905 2,471,431	2,030.62
_		220	2,017,418	2,471,431	157,223.84
9282	STATE GOVERNMENT - EDUCATIONAL INSTITUTIONS				
9395	LOCAL GOVERNMENT - SCHOOL DISTRICTS				
GOVT	TOT. GOVERNMENT				
9999	NONCLASSIFIABLE ESTABLISHMENTS - (SERVICES)				
тот-	TOTAL FOR ALL INDUSTRIES IN THIS LOCATION	620	11,775,089	9,088,055	575,054.29
TEL-	INTERSTATE TELECOMMUNICATIONS	47	69,055	68,981	2,931.70

#### TAXATION AND REVENUE DEPARTMENT STATE OF NEW MEXICO COMBINED REVENUE SYSTEM \* MONTHLY \* ANALYSIS OF GROSS RECEIPTS TAX BY STANDARD INDUSTRIAL CLASSIFICATION

PAGE 53 RUN DATE: 10/09/98 RUN NUMBER: 249.00

\* EDITED \*

## BUSINESS ACTIVITY REPORTED IN SEPTEMBER, 1998

LOCATION : 17-000 RIO ARRIBA COUNTY

SIC CODE		NO. TAX RETURNS	TOTAL REPORTED GROSS RECEIPTS	TAXABLE GROSS RECEIPTS	REPORTED TAX DUE
0100 0700 0800 AGRI	AGRICULTURAL PRODUCTION AGRICULTURAL SERVICES FORESTRY AND FISHERIES TOT. AGRICULTURE				
1381 1389 1400	OIL AND GAS WELL DRILLING OIL AND GAS FIELD SERVICES, EXCEPT DRILLING NONMETALLIC MINERALS, EXCEPT FUELS AND POTASH	0	22,663-	22,663-	1,274.78-
MINE	TOT. MINING	19	4,229,252	3,774,820	212,344.57
1500 1610 1620	GENERAL BUILDING CONTRACTORS HIGHWAY CONTRACTORS NON-BUILDING HEAVY CONTRACTORS, EXCEPT HIGHWAY	54 8 7	2,259,427 3,113,041 234,901	2,140,480 2,657,764 234,651	121,727.63 149,499.26 13,199.13
1700 CONS	SPECIAL TRADE CONTRACTORS TOT. CONTRACT CONSTRUCTION	95 164	1,194,783 6,802,151	792,374 5,825,270	46,439.28 330,865.30
00110					
2000 2300	FOOD AND KINDRED PRODUCTS, EXCEPT MEAT PRODUCTS APPAREL AND TEXTILE MILL PRODUCTS	4	79,371	71,146	4,003.08
2400 2700	LUMBER, WOOD AND PAPER PRODUCTS PRINTING AND PUBLISHING	6	107,831	107,108	6,554.58
3200 3400	STONE, CLAY, GLASS, AND CONCRETE PRODUCTS PRIMARY METAL INDUST., FABRICATED METAL PRODUCTS	3	25,896	5,803	326.42
3600 3700	ELECTRICAL MACHINERY, EQUIPMENT AND SUPPLIES	6	4,752	4,563	273.57
3900	MISCELLANEOUS MANUFACTURING	13	192,918	57,944	3,260.58
MFG-	TOT. MANUFACTURING	39	516,868	320,688	18,903.20
4000	RAILROAD TRANSPORTATION				
4100	LOCAL AND HIGHWAY PASSENGER TRANSPORTATION	3	27,442	27,442	1,586.38
4200 4600	MOTOR FREIGHT TRANS., WAREHOUSING, TRANS. SERVICES	17	236,292	30,473	1,743.77
4600	PIPELINE TRANSPORTATION TELEPHONE AND TELEGRAPH COMMUNICATIONS	80	917,161	804,985	47,151.55
4830	RADIO AND TELEVISION BROADCASTING				
4900	ELECTRIC WATER AND SANITARY SERVICE UTILITIES	13	1,703,084	1,349,532	77,896.02
4920	GAS UTILITIES	21	136,216	154,200	9,099.96
TCU-	TOT. TRANSPORTATION, COMMUNICATIONS AND UTILITIES	139	3,518,201	2,478,161	143,896.05
5010	MOTOR VEHICLES AND AUTOMOTIVE EQUIPMENT				
5020	DRUGS, CHEMICALS AND ALLIED PRODUCTS				
5040	GROCERIES AND RELATED PRODUCTS	3	85,814	* 40,667	2,316.95
5070	HARDWARE, PLUMBING AND HEATING EQUIP. AND SUPPLIES			-	-
5080	MACHINERY, EQUIPMENT AND SUPPLIES	6	1,432	1,300	78.29
5090	MISCELLANEOUS WHOLESALERS	36	181,613	108,971	6,542.95
5092	PETROLEUM AND PETROLEUM PRODUCTS	6	372,409	306,452	18,960.07

\* MONTHLY \* \* EDITED \*

## BUSINESS ACTIVITY REPORTED IN SEPTEMBER, 1998

LOCATION : 17-000 RIO ARRIBA COUNTY

SIC CODE		NO. TAX RETURNS	TOTAL REPORTED GROSS RECEIPTS	TAXABLE GRDSS RECEIPTS	REPORTED TAX DUE
WHSL	TOT. WHOLESALE TRADE	56	687,688	503,811	30,575.98
5200 5251 5300 5310 5400 5510 5540 5592 5599	BUILDING MATERIALS HARDWARE STORES GENERAL MERCHANDISE, EXCEPT DEPARTMENT STDRES DEPARTMENT STORES RETAIL FDOD STORES MOTOR VEHICLE OEALERS GASOLINE SERVICE STATIONS MOBILE HOME DEALERS MISCELLANEOUS VEHICLE AND AUTO ACCESSORY DEALERS	4 3 22 3 32 13 4		478,770 30,904 925,223 1,123 3,004,491 353,349 380,987	29,531.31 1,912.20 55,816.43 64.07 184,614.14 21,169.11 23,496.77
5600 5700 5800 5813 5910 5920 5990 RETL	APPAREL AND ACCESSORY STORES FURNITURE, HOME FURNISHINGS AND APPLIANCE STORES EATING AND DRINKING PLACES LIQUOR DISPENSERS - BY THE DRINK DRUG AND PROPRIETARY STORES PACKAGE LIQUOR STORES MISCELLANEOUS RETAILERS TOT. RETAIL TRADE	8 6 47 12 4 3 148 312	165,522 88,226 1,289,957 208,870 1,365,818 24,176 2,344,149 12,098,742		9,690.18 2,972.21 76,336.62 12,412.98 72,287.90 1,117.73 100,644.50 602,065.45
6000 6120 6300 6510 6550 6700 FIRE	BANKS SAVINGS AND L <del>OAN ASSOCIATIONS</del> INSURANCE AGENTS, CARRIERS, BROKERS AND SERVICES REAL EST. OPER-LESR-AGT., ETC., AND TITLE ABSTRACT REAL ESTATE SUBDIVIDERS AND DEVELOPERS HOLDING AND OTHER INVESTMENT COMPANIES TOT. FINANCE, INSURANCE AND REAL ESTATE	5 3 12 24	18,074	148,377 18,074 219,218 878,326	1,118.36
7000 7200 7500 7500 7900 8060 8100 8200 8600 8900 8900 8910 SERV	HOTELS, MOTELS, TRAILER PARKS AND OTHER LODGING PERSONAL SERVICES MISCELLANEOUS BUSINESS SERVICES AUTOMOBILE RENTAL, REPAIR AND OTHER SERVICES MISCELLANEOUS REPAIR SERVICES AMUSEMENT AND RECREATION SERVICES PHYSICIANS, DENTISTS AND OTHERS HOSPITALS AND OTHER HEALTH SERVICES LEGAL SERVICES EDUCATIONAL SERVICES NONPROFIT MEMBERSHIP ORGANIZATIONS MISCELLANEOUS SERVICES ENGINEERING AND ARCHITECTURAL SERVICES TOT. SERVICES	26 33 61 33 9 4 28 14 9 145 10 375		122,693 5,239,444	25,756.58 6,641.56 4,141.03 8,776.50 1,633.89 591.51 31,039.72 37,822.18 7,588.05 303,344.30 7,577.88 435,181.90
		0,0	0,000,000	,,,,,,,,,,	400,101.00

9393 LOCAL GOVERNMENT - MUNICIPALITIES

\* MONTHLY \* \* EDITED \*

# BUSINESS ACTIVITY REPORTED IN SEPTEMBER, 1998

LOCATION : 17-000 RIO ARRIBA COUNTY

SIC CODE		NO. TAX RETURNS	TOTAL REPORTED GROSS RECEIPTS	TAXABLE GROSS RECEIPTS	REPORTED TAX DUE
GOVT	TOT. GOVERNMENT				
9999	NONCLASSIFIABLE ESTABLISHMENTS - (SERVICES)	7	61,653	49,344	2,866.48
тот-	TOTAL FOR ALL INDUSTRIES IN THIS LOCATION	1,141	37,012,730	31,167,187	1,833,070.00
TEL-	INTERSTATE TELECOMMUNICATIONS	49	28,718	27,414	1,165.10

PAGE 56 RUN DATE: 10/09/98 RUN NUMBER: 249.00

\* MONTHLY \* \* EDITED \*

## BUSINESS ACTIVITY REPORTED IN SEPTEMBER, 1998

LOCATION : 11-000 ROOSEVELT COUNTY

SIC CODE		NO. TAX RETURNS	TOTAL REPORTED GROSS RECEIPTS	TAXABLE GROSS RECEIPTS	REPORTED TAX DUE
0100 0700	AGRICULTURAL PRODUCTION AGRICULTURAL SERVICES				
AGRI	TOT. AGRICULTURE	6	1,112,607	41,842	2,215.68
1389 MINE	OIL AND GAS FIELD SERVICES, EXCEPT DRILLING TOT. MINING	3 3	23,633 23,633	23,633 23,633	1,291.45 1,291.45
1500 1610	GENERAL BUILDING CONTRACTORS HIGHWAY CONTRACTORS				
1700	SPECIAL TRADE CONTRACTORS	50	383,328	189,467	11,060.30
CONS	TOT. CONTRACT CONSTRUCTION	99	1,850,521	929,472	55,420.54
2000	FOOD AND KINDRED PRODUCTS, EXCEPT MEAT PRODUCTS				
2400 2700	LUMBER, WOOD AND PAPER PRODUCTS	3	52,273	4,636	247.89
3200	PRINTING AND PUBLISHING STONE, CLAY, GLASS, AND CONCRETE PRODUCTS				
3500	MACHINERY, EXCEPT ELECTRICAL				
3600	ELECTRICAL MACHINERY, EQUIPMENT AND SUPPLIES				
3700	TRANSPORTATION EQUIPMENT	3	12,186	10,089	624.24
3900	MISCELLANEOUS MANUFACTURING	4	81,462	18,964	1,097.76
MFG-	TOT. MANUFACTURING	18	4,767,420	93,318	5,224.19
4100	LOCAL AND HIGHWAY PASSENGER TRANSPORTATION	11	294,036	12,667	746.79
4200	MOTOR FREIGHT TRANS., WAREHOUSING, TRANS. SERVICES	18	518,461	33,097	1,718.78
4810	TELEPHONE AND TELEGRAPH COMMUNICATIONS	64	400,356	373,602	22,043.94
4830	RADIO AND TELEVISION BROADCASTING	4	120,361	109,721	6,789.02
4900	ELECTRIC WATER AND SANITARY SERVICE UTILITIES	11	1,960,849	1,768,777	98,246.25
4920	GAS UTILITIES	17	147,309	135,021	7,950.73
TCU-	TOT. TRANSPORTATION, COMMUNICATIONS AND UTILITIES	125	3,441,371	2,432,885	137,495.51
5010	MOTOR VEHICLES AND AUTOMOTIVE EQUIPMENT				
5020	DRUGS, CHEMICALS AND ALLIED PRODUCTS	3	1,660	1,352	77.52
5040	GROCERIES AND RELATED PRODUCTS	4	30,992	614	38.00
5070	HARDWARE, PLUMBING AND HEATING EQUIP. AND SUPPLIES	•	00,002	014	38.00
5080	MACHINERY, EQUIPMENT AND SUPPLIES	8	29,536	10,548	652,65
5090	MISCELLANEOUS WHOLESALERS	16	22,659	6,949	420.62
5092	PETROLEUM AND PETROLEUM PRODUCTS	4	38,466	37,629	2,200.38
WHSL	TOT. WHOLESALE TRADE	38	135, 151	64,250	3,832.03
5200	BUILDING MATERIALS	3	150,977	69,540	4 007 05
5251	HARDWARE STORES	3	90,496	76,692	4,297.95
5252	FARM EQUIPMENT DEALERS	4	75,395	30,255	4,739.44 1,732.60
5300	GENERAL MERCHANDISE, EXCEPT DEPARTMENT STORES	16	473,655	366,903	22,665.90
5310	DEPARTMENT STORES	4	17,879	17,830	1,080.42
			,	17,000	1,000.42

. <

\* EDITED \*

## BUSINESS ACTIVITY REPORTED IN SEPTEMBER, 1998

## LOCATION : 11-000 ROOSEVELT COUNTY

SIC CODE		NO. TAX RETURNS	TOTAL REPORTED GROSS RECEIPTS	TAXABLE GROSS RECEIPTS	REPORTED TAX DUE
5400 5510 5540	RETAIL FOOD STORES MOTOR VEHICLE DEALERS GASDLINE SERVICE STATIDNS	8 3 8	1,688,303 356,086 738,882	1,506,550 152,288 308,851	93,172.63 9,422.81 19,003.02
5592 5599 5600 5700 5800 5910	MOBILE HOME DEALERS MISCELLANEOUS VEHICLE AND AUTO ACCESSORY DEALERS APPAREL AND ACCESSORY STORES FURNITURE, HOME FURNISHINGS AND APPLIANCE STORES EATING AND DRINKING PLACES DRUG AND PROPRIETARY STORES	5 9 8 19 3	275,420 137,637 141,717 701,000 241,079	246,975 137,637 131,599 621,218 172,521	15,281.57 8,516.28 8,134.55 38,434.87 10,674.76
5920 5990 RETL	PACKAGE LIQUOR STORES MISCELLANEDUS RETAILERS TOT. RETAIL TRADE	89 185	3,774,367 10,315,922	2,815,370 7,981,360	171,806.43 491,079.51
6000 6120 6200 6300 6510 6550 6700 FIRE	BANKS CREDIT AGENCIES, EXCEPT BANKS AND S-AND-L ASSOC. SAVINGS AND LOAN ASSOCIATIONS SECUTY. AND COMDTY. BROKERS, DELRS., EXCGS., SERV. INSURANCE AGENTS, CARRIERS, BROKERS AND SERVICES REAL EST. OPER-LESR-AGT., ETC., AND TITLE ABSTRACT REAL ESTATE SUBDIVIDERS AND DEVELOPERS HOLDING AND OTHER INVESTMENT COMPANIES TOT. FINANCE, INSURANCE AND REAL ESTATE	3 12	105,375 227,379	94,397 216,401	5,840.80
7000 7200 7300 7500 7600	HOTELS, MOTELS, TRAILER PARKS AND OTHER LODGING PERSONAL SERVICES MISCELLANEOUS BUSINESS SERVICES AUTOMOBILE RENTAL, REPAIR AND OTHER SERVICES MISCELLANEOUS REPAIR SERVICES	4 27 31 19 9	70,939 137,796 298,225 132,874 106,921	70,939 137,042 194,655 108,816 94,160	4,389.33 8,466.37 11,737.15 6,732.97 5,499.75
7800 7900 8010 8060 8100	MOTION PICTURE THEATERS AND PRODUCTION AMUSEMENT AND RECREATION SERVICES PHYSICIANS, DENTISTS AND OTHERS HOSPITALS AND OTHER HEALTH SERVICES LEGAL SERVICES	5 10	22,347 239,646	22,347 202,106	1,332.06 12,505.30
8600 8900 8910 SERV	NONPROFIT MEMBERSHIP ORGANIZATIONS MISCELLANEOUS SERVICES ENGINEERING AND ARCHITECTURAL SERVICES TOT. SERVICES	78 3 190	501,152 21,218 1,590,621	437,004 20,913 1,347,484	25,888.34 1,283.45 81,516.47
T <b>0</b> T-	TOTAL FOR ALL INDUSTRIES IN THIS LOCATION	676	23,464,625	13,130,644	791,465.18
TEL-	INTERSTATE TELECOMMUNICATIONS	38	99,896	99,852	4,243.68



RT NO. 080

## TAXATION AND REVENUE DEPARTMENT STATE OF NEW MEXICO COMBINED REVENUE SYSTEM COMBINED REVENUE SYSTEM \* MONTHLY \* ANALYSIS OF GROSS RECEIPTS TAX BY STANDARD INDUSTRIAL CLASSIFICATION \* EDITED \*

PAGE 58 RUN DATE: 10/09/98 RUN NUMBER: 249.00

\* EDITED \*

# BUSINESS ACTIVITY REPORTED IN SEPTEMBER, 1998

DCATION : 29-000 SANDOVAL COUNTY

IC ODE		NO. TAX RETURNS	TOTAL REPORTED GROSS RECEIPTS	TAXABLE GROSS RECEIPTS	REPORTED TAX DUE
100 700 800 GRI	AGRICULTURAL PRODUCTION AGRICULTURAL SERVICES FORESTRY AND FISHERIES TOT. AGRICULTURE				
094 381	URANIUM OIL AND GAS WELL DRILLING	4 0	19,680 294-	18,474 294-	1,087.16 16,53-
389 IINE	OIL AND GAS FIELD SERVICES, EXCEPT DRILLING Tot. Mining	4	119,170 138,556	119,170 137,350	6,703.31 7,773.94
500		146	7,979,061	6,739,998	396,818.90
610	HIGHWAY CONTRACTORS	7	886,908	711,481	42,898.75
620	NON-BUILDING HEAVY CONTRACTORS, EXCEPT HIGHWAY	10	1,452,061	1,452,061	83,136.96
700	SPECIAL TRADE CONTRACTORS	215	5,940,819	3,236,193	190,552.28
ONS	TOT. CONTRACT CONSTRUCTION	378	16,258,850	12, 139, 733	713,406.89
400	LUMBER, WOOD AND PAPER PRODUCTS	5	783,766	43,041	2,558.52
700	PRINTING AND PUBLISHING	7	212,383	43,041 121,404	7,507.41
900	PETROLEUM REFINING AND RELATED INDUSTRIES				
200	STONE, CLAY, GLASS, AND CONCRETE PRODUCTS	8		52,165	3,220.91
400	PRIMARY METAL INDUST., FABRICATED METAL PRODUCTS	7	841,018	105,562	6,491.69
500	MACHINERY, EXCEPT ELECTRICAL	4	290,862	18,845	1,123.73
600	ELECTRICAL MACHINERY, EQUIPMENT AND SUPPLIES	13	21,609	23,098	1,426.59
670	ELECTRONIC COMPONENTS AND ACCESSORIES				
800	PROF., SCIENTIF., OPTIC., OTHER PRECIS. INSTRUMTS.	4	414,425	233,140	14,388.98
900	MISCELLANEOUS MANUFACTURING	52	3,632,574	640,529	38,793.77
IFG-	TOT. MANUFACTURING	106	9,028,764	1,666,463	101,836.58
100	LOCAL AND HIGHWAY PASSENGER TRANSPORTATION	5	46,334	46,334	2,831.80
200	MOTOR FREIGHT TRANS., WAREHOUSING, TRANS. SERVICES	12	120,209	43,968	2,598.14
810	TELEPHONE AND TELEGRAPH COMMUNICATIONS	128	2,026,837	1 998 415	
900	ELECTRIC WATER AND SANITARY SERVICE UTILITIES	16	6,196,939	1,998,415 5,577,093	121,066.96 341,272.29
920	GAS UTILITIES	35			31,434.12
CU-	TOT TRANSPORTATION COMMUNICATIONS AND LITELITIES	106	594,311 8,984,630	8,178,388	
0-	TOT. TRANSPORTATION, COMMUNICATIONS AND UTILITIES	196	8,984,830	8,178,388	499,203.31
010	MOTOR VEHICLES AND AUTOMOTIVE EQUIPMENT DRUGS, CHEMICALS AND ALLIED PRODUCTS GROCEPIES AND PELATED PRODUCTS	3	167,791	98,960	6,123.18
020	DRUGS, CHEMICALS AND ALLIED PRODUCTS	3	4,217	3,019	184.76
040	GROCERIES AND RELATED PRODUCTS	8	135,259	3,018	173.21
060	ELECTRICAL GOODS AND HOUSEHOLD APPLIANCES	12	1,027,906	398,596	24,663.11
070	HARDWARE, PLUMBING AND HEATING EQUIP. AND SUPPLIES	5	360,496	60,990	3,760.71
080	GROCERIES AND RELATED PRODUCTS ELECTRICAL GOODS AND HOUSEHOLD APPLIANCES HARDWARE, PLUMBING AND HEATING EQUIP. AND SUPPLIES MACHINERY, EQUIPMENT AND SUPPLIES	21	53,597	51,552	3,188.69
090	MISCELLANEOUS WHOLESALERS	58		429.087	26,051.01
092	PETROLEUM AND PETROLEUM PRODUCTS	6	370,892	429,087 154,657	9,480.71
HSL	TOT. WHOLESALE TRADE	116		1,199,878	73,625.38
1136	TOT. HIVELSALL TRADE	110	3,413,182	1,133,070	13,025.38

\* EDITED \*

## BUSINESS ACTIVITY REPORTED IN SEPTEMBER, 1998

#### LOCATION : 29-000 SANDOVAL COUNTY

SIC CODE		NO. TAX RETURNS	TOTAL REPORTED GROSS RECEIPTS	TAXABLE GROSS RECEIPTS	REPORTED TAX DUE
5200	BUILDING MATERIALS	3	107,002	58,988	3,635.21
5251	HARDWARE STORES	5	197,917	126,780	7,775.80
5300	GENERAL MERCHANDISE, EXCEPT DEPARTMENT STORES		698,741	546,949	
5310	DEPARTMENT STORES	4	1.384.775	1,379,823	85,371.97
5400	RETAIL FOOD STORES	26	5,183,864	1,379,823 4,871,907	300, 167, 86
5540	GASOLINE SERVICE STATIONS	16	695,215	661,042	40,278.70
5592	MOBILE HOME DEALERS		·		
5599	MISCELLANEOUS VEHICLE AND AUTO ACCESSORY DEALERS	8	507,322	447,518	27,613.73
5600	APPAREL AND ACCESSORY STORES	9	61,260	58,923	3,611.39
5700	FURNITURE, HOME FURNISHINGS AND APPLIANCE STORES	10	42,749	42,433	2,634.90
5800	EATING AND DRINKING PLACES	53	2,373,363	2,361,580	145,313.10
5813	LIQUOR DISPENSERS - BY THE DRINK	18	431,924	419,846	25,812.68
5910	DRUG AND PROPRIETARY STORES	6	6,493,600	419,846 1,509,243	93,317.60
5920	PACKAGE LIQUOR STORES				
5990	MISCELLANEOUS RETAILERS	235	27,040,116	5,697,398	345,655.87
RETL	TOT. RETAIL TRADE	429	45,303,007	18,200,090	1,115,476.46
6000	BANKS	17	339,473	251,659	15,476.40
6100	CREDIT AGENCIES. EXCEPT BANKS AND S-AND-L ASSOC.	5	99,879	99,879	
6200	SECUTY. AND COMDTY. BROKERS, DELRS., EXCGS., SERV.	4	12,198	12,198	752.98
6300	INSURANCE AGENTS, CARRIERS, BROKERS AND SERVICES	-	12,100	12,100	752.00
6510	REAL EST. OPER-LESR-AGT., ETC., AND TITLE ABSTRACT	45	607,832	476,615	28,247.58
6550	REAL ESTATE SUBDIVIDERS AND DEVELOPERS	3	2,359,449	2,359,449	145,901.62
6700	HOLDING AND OTHER INVESTMENT COMPANIES	•	2,000,000	_,,	,
FIRE	TOT. FINANCE, INSURANCE AND REAL ESTATE	77	3,427,479	3,208,447	197,031.28
7000	HOTELS, MOTELS, TRAILER PARKS AND OTHER LODGING	14	241,100	240,310	14,409.40
7200	PERSONAL SERVICES	81	763,544	726,623	44,732.84
7300	MISCELLANEOUS BUSINESS SERVICES	135	3,766,656	2,736,642	165,669.17
7391	COMMERCIAL RESEARCH AND DEVELOPMENT LABORATORIES				
7500	AUTOMOBILE RENTAL, REPAIR AND OTHER SERVICES	37	562,434		
7600	MISCELLANEOUS REPAIR SERVICES	22	186,684	88,646	5,478.61
7800	MOTION PICTURE THEATERS AND PRODUCTION	_			
7900	AMUSEMENT AND RECREATION SERVICES	9	678,713	666,342	41,229.88
8010	PHYSICIANS, DENTISTS AND OTHERS	30	850,440	849,445	52,499.80
8060	HOSPITALS AND OTHER HEALTH SERVICES	14	537,178	479,619	29,622.10
8100	LEGAL SERVICES	18	181,008	173,614	10,679.46
8200	EDUCATIONAL SERVICES	3	26,637 182,568	26,637	1,642.10
8600	NONPROFIT MEMBERSHIP ORGANIZATIONS	3	182,568	2,944	181.75
8900	MISCELLANEOUS SERVICES	278	3,581,950	2,134,305	
8910	ENGINEERING AND ARCHITECTURAL SERVICES	31	2,845,102	2,819,694	159,048.98
SERV	TOT. SERVICES	679	14,592,447	11,426,552	683,397.35

9393 LOCAL GOVERNMENT - MUNICIPALITIES

PAGE 60 RUN DATE: 10/09/98 RUN NUMBER: 249.00

\* MONTHLY \* \* EDITED \*

## BUSINESS ACTIVITY REPORTED IN SEPTEMBER, 1998

LOCATION : 29-000 SANDOVAL COUNTY

SIC CODE		NO. TAX RETURNS	TOTAL REPORTED GROSS RECEIPTS	TAXABLE GROSS RECEIPTS	REPORTED TAX DUE
GOVT	TOT. GOVERNMENT				
9999	NONCLASSIFIABLE ESTABLISHMENTS - (SERVICES)	6	80,603	2,580	158.03
TOT-	TOTAL FOR ALL INDUSTRIES IN THIS LOCATION	2,002	101,376,527	56,229,859	3,396,133.91
TEL-	INTERSTATE TELECOMMUNICATIONS	84	375,750	375,248	15,948.01

\* EDITED \*

## BUSINESS ACTIVITY REPORTED IN SEPTEMBER, 1998

LOCATION : 16-000 SAN JUAN COUNTY

SIC CODE		NO. TAX RETURNS	TOTAL REPORTED GROSS RECEIPTS	TAXABLE GROSS RECEIPTS	REPORTED TAX DUE
0100	AGRICULTURAL PRODUCTION	6	241,711	67,388	3,850.42
0700	AGRICULTURAL SERVICES	10	202,531	202,531	3,850.42
AGRI				202,531	11,948.42
AGRI	TOT. AGRICULTURE	16	444,242	269,919	15,798.84
1200	COAL	3	31,742,105	31,742,105	1,785,493.40
1310	CRUDE PETROL., NATURAL GAS, NATURAL GAS LIQUIDS	6	14,374	10,292	578.93
1381	OIL AND GAS WELL DRILLING	9	466,441	454,144	
1389	OIL AND GAS FIELD SERVICES, EXCEPT DRILLING	93	14,208,383	12 706 508	730,848.29
1400	NONMETALLIC MINERALS, EXCEPT FUELS AND POTASH	3	14,148	12,706,508 2,092 44,915,140	117.65
MINE		114	14,140	2,092	
MINE	TOT. MINING	114	46,445,452	44,915,140	2,543,167.04
1500	GENERAL BUILDING CONTRACTORS	180	7,669,436	6,080,996	353,178.67
1610	HIGHWAY CONTRACTORS	6	1,652,350	973,493	56,268,19
1620	NON-BUILDING HEAVY CONTRACTORS, EXCEPT HIGHWAY	20	1,450,624 12,217,067 22,989,478	1,347,818	77,726.69
1700	SPECIAL TRADE CONTRACTORS	192	12,217,067	8 221 012	
CONS	TOT. CONTRACT CONSTRUCTION	398	22,217,007	8,221,012 16,623,319	951,772.43
CONS	TOT. CONTRACT CONSTRUCTION	338	22,383,478	10,023,313	951,772.43
2000	FOOD AND KINDRED PRODUCTS, EXCEPT MEAT PRODUCTS	8	846,533	156,786	9,161.79
2300	APPAREL AND TEXTILE MILL PRODUCTS				
2400	LUMBER, WOOD AND PAPER PRODUCTS	9	72,730	34,658	1,974.74
2700	PRINTING AND PUBLISHING	5	563,982	423,310	25,134.05
2900	PETROLEUM REFINING AND RELATED INDUSTRIES	11	2 332 083	2 097 766	122,116.85
3200	STONE CLAY GLASS AND CONCRETE PRODUCTS	4	473 824	151 765	8,936.16
3400	STONE, CLAY, GLASS, AND CONCRETE PRODUCTS PRIMARY METAL INDUST., FABRICATED METAL PRODUCTS	12	240,024	146 669	8,330.10
	PRIMART METAL INDUST., FABRICATED METAL PRODUCTS	5	240,479	140,009	8,320.85
3500	MACHINERY, EXCEPT ELECTRICAL		1,480,794	706,712	41,961.00
3600 3670	ELECTRICAL MACHINERY,EQUIPMENT AND SUPPLIES ELECTRONIC COMPONENTS AND ACCESSORIES	6	64,492	423,310 2,097,766 151,765 146,669 706,712 47,556	2,919.08
3700	TRANSPORTATION EQUIPMENT	5	44,894	8,565	516.59
3800	PROF., SCIENTIF., OPTIC., OTHER PRECIS. INSTRUMTS.	5	44,034	8,565	516.55
3900	MISCELLANEOUS MANUFACTURING	45	1,936,537	931.521	53,076.23
MFG-	TOT. MANUFACTURING	116	8,246,749	4,742,070	
			0,210,710	4,742,070	270,000.00
4100	LOCAL AND HIGHWAY PASSENGER TRANSPORTATION	7	312,072	312,072	17,697.84
4200	MOTOR FREIGHT TRANS., WAREHOUSING, TRANS. SERVICES	42	2 827 188	1,568,312	89,256,94
4500	AIR TRANSPORTATION	3	2,827,188 612,017 2,839,346 337,816 1,203,504 726,163 8,858,106	164,410	9,747,73
4810	TELEPHONE AND TELEGRAPH COMMUNICATIONS	117	2 830 346	2 806 965	
		5	2,839,340	2,806,965 196,719	164,765.74
4830	RADIO AND TELEVISION BROADCASTING		337,616	196,719	11,681.40
4900	ELECTRIC WATER AND SANITARY SERVICE UTILITIES	15	1,203,504	1,107,461	63,125.05
4920	GAS UTILITIES	29	726,163	658,913	38,635.31
TCU-	TOT. TRANSPORTATION, COMMUNICATIONS AND UTILITIES	218	8,858,106	1,107,461 658,913 6,814,852	394,910.01
5010	MOTOR VEHICLES AND AUTOMOTIVE EQUIPMENT	5	509.573	237.821	14,120.64
5020	DRUGS, CHEMICALS AND ALLIED PRODUCTS	8	475,176	237,821 348,860	20,776.96
5040	GROCERIES AND RELATED PRODUCTS	13	521,115	178,205	10,700.59
3040	GROOENIES AND RELATED PRODUCTS	13	521,115	176,200	10,700.59

PAGE 62 RUN DATE: 10/09/98 RUN NUMBER: 249.00

\* MONTHLY \* \* EDITED \*

## BUSINESS ACTIVITY REPORTED IN SEPTEMBER, 1998

LOCATION : 16-000 SAN JUAN COUNTY

SIC CODE		NO. TAX RETURNS	TOTAL REPORTED GROSS RECEIPTS	TAXABLE GROSS RECEIPTS	REPORTED TAX DUE
5060	ELECTRICAL GOODS AND HOUSEHOLD APPLIANCES	7	889,202	533,235	31,667.74
5070	HARDWARE, PLUMBING AND HEATING EQUIP. AND SUPPLIES	11	1,086,860		
5080		30		365,486	21,695.74
	MACHINERY, EQUIPMENT AND SUPPLIES		5,198,068	3,764,705	222,797.28
5090	MISCELLANEOUS WHOLESALERS	125	35,712,328	2,458,230	143,939.17
5092	PETROLEUM AND PETROLEUM PRODUCTS	16	10,612,835	1,451,713	87,554.86
WHSL	TOT. WHOLESALE TRADE	215	55,005,156	9,338,255	553,252.98
5200	BUILDING MATERIALS	21	4,181,662	2,117,471	125,940.04
5251	HARDWARE STORES	12	701,413	426,995	25,393.83
5252	FARM EQUIPMENT DEALERS				<i>i</i>
5300	GENERAL MERCHANDISE, EXCEPT DEPARTMENT STORES	43	1,610,007	1,333,547	78,202.32
5310	DEPARTMENT STORES	9	5,188,319	5,047,664	299,704.57
5400	RETAIL FOOD STORES	39	11,662,988	9,412,348	560,530.31
5510	MOTOR VEHICLE DEALERS	15	1,454,620	821,080	48,909.80
5540	GASOLINE SERVICE STATIONS	16	2,044,153	1,922,975	111,879,59
5592	MOBILE HOME DEALERS	17	4,018,392		132,768,54
5599	MISCELLANEOUS VEHICLE AND AUTO ACCESSORY DEALERS	29		2,235,469	
5600			3,309,505	2,264,374	133,401.42
	APPAREL AND ACCESSORY STORES	31	1,985,369	1,924,739	114,289.40
5700	FURNITURE, HOME FURNISHINGS AND APPLIANCE STORES	25	1,604,909	1,343,163	79,728.78
5800	EATING AND DRINKING PLACES	106	5,578,503	5,314,697	316,402.04
5813	LIQUOR DISPENSERS - BY THE DRINK	15	878,755	876,765	51,940.22
5910	DRUG AND PROPRIETARY STORES	9	1,963,624	1,713,036	102,065.04
5920	PACKAGE LIQUOR STORES				
5990	MISCELLANEOUS RETAILERS	428	25,163,736	20,847,118	1,233,658.37
RETL	TOT. RETAIL TRADE	821	71,707,821	57,802,922	3,426,253.75
6000	BANKS	12	670,676	492,816	29,217.62
6100	CREDIT AGENCIES, EXCEPT BANKS AND S-AND-L ASSOC.	8	44,798	34,743	2,060.81
6120	SAVINGS AND LOAN ASSOCIATIONS				
6200 6300	SECUTY. AND COMDTY. BROKERS, DELRS., EXCGS., SERV. INSURANCE AGENTS, CARRIERS, BROKERS AND SERVICES	8	179,129	58,640	3,481.61
6510	REAL EST. OPER-LESR-AGT., ETC., AND TITLE ABSTRACT	65	769,402	680,924	39,899.41
6550	REAL ESTATE SUBDIVIDERS AND DEVELOPERS	65	783,402	660,924	33,833.41
6700	HOLDING AND OTHER INVESTMENT COMPANIES	9	607 000	E02 0E1	
			627,233	593,251	
FIRE	TOT. FINANCE, INSURANCE AND REAL ESTATE	110	2,404,507	1,939,888	114,597.50
7000	HOTELS, MOTELS, TRAILER PARKS AND OTHER LODGING	34	1,683,961	1,665,520	99,002.52
7200	PERSONAL SERVICES	208	1,631,407	1,488,350	88,274.14
7300	MISCELLANEOUS BUSINESS SERVICES	198	8,883,780	7,646,015	444,694.02
7391	COMMERCIAL RESEARCH AND DEVELOPMENT LABORATORIES		-,,-	.,,	,
7500	AUTOMOBILE RENTAL, REPAIR AND OTHER SERVICES	110	2,123,847	1,614,636	95,738,07
7600	MISCELLANEOUS REPAIR SERVICES	86	3,236,686	1,775,875	104,559,14
7800	MOTION PICTURE THEATERS AND PRODUCTION	00	0,200,000	1,110,010	104,000.14
7900	AMUSEMENT AND RECREATION SERVICES	30	437,730	433,176	25,161.44
/300	ANOSENEINI AND REGREATION SERVICES	30	437,730	433,170	25,101.44

\* MONTHLY \* \* EDITED \*

# BUSINESS ACTIVITY REPORTED IN SEPTEMBER, 1998

LOCATION : 16-000 SAN JUAN COUNTY

SIC CODE		ND. TAX RETURNS	TOTAL REPORTED GROSS RECEIPTS	TAXABLE GROSS RECEIPTS	REPORTED TAX DUE
8010 8060 8100 8200 8600	PHYSICIANS, DENTISTS AND OTHERS HOSPITALS AND OTHER HEALTH SERVICES LEGAL SERVICES EDUCATIONAL SERVICES NONPROFIT MEMBERSHIP ORGANIZATIONS	116 27 46 6	3,710,689 2,533,197 732,957 269,756	3,611,835 2,225,461 711,477 266,634	214,328.99 132,233.52 42,218.49 15,831.40
8900 8910 SERV	MISCELLANEOUS SERVICES ENGINEERING AND ARCHITECTURAL SERVICES TOT. SERVICES	390 25 1,281	14,783,608 1,215,061 41,782,330	13,247,876 892,726 36,081,189	761,042.92 51,143.78 2,103,912.28
9393 GOVT	LOCAL GOVERNMENT - MUNICIPALITIES TOT. GOVERNMENT	4 4	4,913,245 4,913,245	4,073,038 4,073,038	236,098.47 236,098.47
9999	NONCLASSIFIABLE ESTABLISHMENTS - (SERVICES)	15	95,395	19,298	1,158.36
тот-	TOTAL FOR ALL INDUSTRIES IN THIS LOCATION	3,308	262,892,480	182,619,891	10,617,221.72
TEL-	INTERSTATE TELECOMMUNICATIONS	82	787,476	787,178	33,455.08

\* MONTHLY \* \* EDITED \*

## BUSINESS ACTIVITY REPORTED IN SEPTEMBER, 1998

LOCATION : 12-000 SAN MIGUEL COUNTY

SIC CODE		NO. TAX RETURNS	TOTAL REPORTED GROSS RECEIPTS	TAXABLE GROSS RECEIPTS	REPORTED TAX DUE
0700	AGRICULTURAL SERVICES				
0800	FORESTRY AND FISHERIES				
AGRI	TOT. AGRICULTURE	3	13,076	13,076	833.56
		Ũ	10,070	10,070	000,00
1500	GENERAL BUILDING CONTRACTORS	43	2,707,651	2,647,495	156,406,27
1610	HIGHWAY CONTRACTORS	40	2,707,031	2,047,495	150,400.27
1620	NON-BUILDING HEAVY CONTRACTORS, EXCEPT HIGHWAY				
1700	SPECIAL TRADE CONTRACTORS	66	2,143,093	1,715,459	108,360.40
CONS	TOT. CONTRACT CONSTRUCTION	118	5,078,407	4,484,038	271,937.24
				.,,	_,,,,,,,,,,,,,,,,,,,,,,,,,,,,,,,,,,,,,,
2000	FOOD AND KINDRED PRODUCTS, EXCEPT MEAT PRODUCTS				
2400	LUMBER, WOOD AND PAPER PRODUCTS	3	52,722	7,947	489.17
2700	PRINTING AND PUBLISHING				
3200	STONE, CLAY, GLASS, AND CONCRETE PRODUCTS				
3400	PRIMARY METAL INDUST., FABRICATED METAL PRODUCTS				
3600	ELECTRICAL MACHINERY, EQUIPMENT AND SUPPLIES	6	3,042	3,340	212.29
3700	TRANSPORTATION EQUIPMENT				
3900	MISCELLANEOUS MANUFACTURING	9	125,946	94,254	5,992.66
MFG-	TOT. MANUFACTURING	25	415,261	202,792	12,855.09
4100	LOCAL AND HIGHWAY PASSENGER TRANSPORTATION	3	8,844	2,897	175.49
4200	MOTOR FREIGHT TRANS., WAREHOUSING, TRANS. SERVICES	5	6,661	5,011	299.15
4810	TELEPHONE AND TELEGRAPH COMMUNICATIONS	70	641,888	628,714	38,879.26
4830	RADIO AND TELEVISION BROADCASTING	3	186,935	183,656	11,708.10
4900	ELECTRIC WATER AND SANITARY SERVICE UTILITIES	12	1,170,612	909,378	55,833.87
TCU-	TOT. TRANSPORTATION, COMMUNICATIONS AND UTILITIES	93	2,014,940	1,729,656	106,895.87
5020	DRUGS, CHEMICALS AND ALLIED PRODUCTS				
5040	GROCERIES AND RELATED PRODUCTS	8	206,105	70,705	4,113.32
5070	HARDWARE, PLUMBING AND HEATING EQUIP. AND SUPPLIES				
5080	MACHINERY, EQUIPMENT AND SUPPLIES	10	39,923	21,407	1,364.72
5090	MISCELLANEOUS WHOLESALERS	27	484,970	38,929	2,471.85
5092	PETROLEUM AND PETROLEUM PRODUCTS	3	136,141	70,141	4,471.50
WHSL	TOT. WHOLESALE TRADE	53	873,906	201,324	12,430.20
5200	BUILDING MATERIALS				
5251	HARDWARE STORES				
5300	GENERAL MERCHANDISE, EXCEPT DEPARTMENT STORES	13	193,270	158,476	9,798.34
5310	DEPARTMENT STORES	8	75,984	64,945	4,139.55
5400	RETAIL FOOD STORES	17	2,689,969	2,233,299	141,654.83
5510	MOTOR VEHICLE DEALERS				
5540	GASOLINE SERVICE STATIONS	9	440,137	274,147	17,185.27
5592	MOBILE HOME DEALERS				

## TAXATION AND REVENUE DEPARTMENT STATE OF NEW MEXICO COMBINED REVENUE SYSTEM COMBINED REVENUE SYSTEM \* MONTHLY \* ANALYSIS OF GROSS RECEIPTS TAX BY STANDARD INDUSTRIAL CLASSIFICATION \* EDITED \*

\* EDITED \*

## BUSINESS ACTIVITY REPORTED IN SEPTEMBER, 1998

LOCATION : 12-000 SAN MIGUEL COUNTY

SIC CODE		NO. TAX RETURNS	TOTAL REPORTED GROSS RECEIPTS	TAXABLE GROSS RECEIPTS	REPORTED TAX DUE
5599 5600 5700 5800 5813 5910 5920	MISCELLANEOUS VEHICLE AND AUTO ACCESSORY DEALERS APPAREL AND ACCESSORY STORES FURNITURE, HOME FURNISHINGS AND APPLIANCE STORES EATING AND DRINKING PLACES LIQUOR DISPENSERS - BY THE DRINK DRUG AND PROPRIETARY STORES PACKAGE LIQUOR STORES	5 10 8 35 16 3	215,002 203,541 267,818 1,268,370 462,069 815,650	188,190 203,541 265,418 1,156,840 455,480 564,334	11,997.11 12,975.57 16,919.34 73,730.61 28,584.59 35,976.29
5990 RETL	MISCELLANEOUS RETAILERS TOT. RETAIL TRADE	123 254	4,181,567 11,737,712	3,402,048 9,571,136	216,210.32 607,703.53
6000 6100 6200 6300	BANKS CREDIT AGENCIES, EXCEPT BANKS AND S-AND-L ASSOC. SECUTY. AND COMDTY. BROKERS, DELRS., EXCGS., SERV. INSURANCE AGENTS, CARRIERS, BROKERS AND SERVICES	4	92,068	75,728	4,827.68
6510 6700	REAL EST. OPER-LESR-AGT., ETC., AND TITLE ABSTRACT HOLDING AND OTHER INVESTMENT COMPANIES	16	177,505	169,263	10,105.22
FIRE	TOT. FINANCE, INSURANCE AND REAL ESTATE	25	693,690	610,320	38,222.66
7000 7200 7300 7500	HOTELS, MOTELS, TRAILER PARKS AND OTHER LODGING PERSONAL SERVICES MISCELLANEOUS BUSINESS SERVICES AUTOMOBILE RENTAL, REPAIR AND OTHER SERVICES	24 31 46 29	571,335 238,098 588,619 222,644	568,805 234,748 534,977 196,965	35,703.39 14,844.48 33,865.89 12,357.92
7600 7900 8010 8060	MISCELLANEOUS REPAIR SERVICES AMUSEMENT AND RECREATION SERVICES PHYSICIANS, DENTISTS AND OTHERS HOSPITALS AND OTHER HEALTH SERVICES	6 4 29 10	30,683 27,778 615,845 384,805	20,590 27,778 590,162 382,235	1,312.61 1,770.82 37,622.85 24,367.49
8100 8200 8600	LEGAL SERVICES EDUCATIONAL SERVICES NONPROFIT MEMBERSHIP ORGANIZATIONS	11	101,612	101,212	6,452.28
8900 8910 SERV	MISCELLANEOUS SERVICES ENGINEERING AND ARCHITECTURAL SERVICES TOT. SERVICES	113 4 311	1,000,671 101,830 3,946,199	817,466 35,203 3,566,489	51,232.87 2,244.19 225,366.92
9999	NONCLASSIFIABLE ESTABLISHMENTS - (SERVICES)	4	59,379	6,200	395.24
тот-	TOTAL FOR ALL INDUSTRIES IN THIS LOCATION	886	24,832,569	20,385,030	1,276,640.31
TEL-	INTERSTATE TELECOMMUNICATIONS	46	108,441	107,978	4,589.10

PAGE 66 RUN DATE: 10/09/98 RUN NUMBER: 249.00

\* MONTHLY \* \* EDITED \*

## BUSINESS ACTIVITY REPORTED IN SEPTEMBER, 1998

LOCATION : 01-000 SANTA FE COUNTY

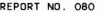
SIC		NO. TAX	TOTAL REPORTED	TAXABLE	REPORTED
CODE		RETURNS	GROSS RECEIPTS	GROSS RECEIPTS	TAX DUE
0100	AGRICULTURAL PRODUCTION	12	535,492	390,568	24,339.17
0700	AGRICULTURAL SERVICES	39	1,226,820	1,092,187	65,366.12
AGRI	TOT. AGRICULTURE	51	1,762,312	1,482,754	89,705.29
1381 1389 MINE	OIL AND GAS WELL DRILLING OIL AND GAS FIELD SERVICES, EXCEPT DRILLING TOT. MINING				
1500	GENERAL BUILDING CONTRACTORS	372	25,265,463	22,727,315	1,375,640.54
1610	HIGHWAY CONTRACTORS	12	3,869,440	3,337,409	196,830.72
1620	NON-BUILDING HEAVY CONTRACTORS, EXCEPT HIGHWAY	22	1,324,015	1,071,868	64,858.41
1700	SPECIAL TRADE CONTRACTORS	448	15,115,536	5,606,772	344,002.45
CONS	TOT. CONTRACT CONSTRUCTION	854	45,574,454	32,743,364	1,981,332.12
2000 2300 2400 2700 2900	FOOD AND KINDRED PRODUCTS, EXCEPT MEAT PRODUCTS APPAREL AND TEXTILE MILL PRODUCTS LUMBER, WOOD AND PAPER PRODUCTS PRINTING AND PUBLISHING PETROLEUM REFINING AND RELATED INDUSTRIES	8 25 27 30	2,662,637 665,450 2,830,219 1,613,117	167,586 294,943 115,500 1,294,475	10,344.86 18,226.64 7,068.80 80,681.99
3200	STONE, CLAY, GLASS, AND CONCRETE PRODUCTS	8	864,193	222,846	13,743.76
3400	PRIMARY METAL INDUST., FABRICATED METAL PRODUCTS	8	2,556,217	421,849	25,886.15
3500	MACHINERY, EXCEPT ELECTRICAL	0	560-	560-	35.01-
3600	ELECTRICAL MACHINERY,EQUIPMENT AND SUPPLIES	6	332,362	305,472	19,090.11
3700 3800 3900 MFG-	TRANSPORTATION EQUIPMENT PROF., SCIENTIF., OPTIC., OTHER PRECIS. INSTRUMTS. MISCELLANEOUS MANUFACTURING TOT. MANUFACTURING	131 249	8,378,656 20,457,857	925,826 4,280,610	56,770.05 265,069.44
4000 4100 4200 4500	RAILROAD TRANSPORTATION LOCAL AND HIGHWAY PASSENGER TRANSPORTATION MOTOR FREIGHT TRANS., WAREHOUSING, TRANS. SERVICES AIR TRANSPORTATION	8 23	33,257 330,402	25,111 226,728	1,501.85 13,419.50
48 10	TELEPHONE AND TELEGRAPH COMMUNICATIONS	109	7,541,915	7,369,156	453,018.06
4830	RADIO AND TELEVISION BROADCASTING	10	673,609	647,045	39,910.43
4900	ELECTRIC WATER AND SANITARY SERVICE UTILITIES	16	7,774,344	6,648,131	404,510.15
4920	GAS UTILITIES	22	1,080,069	965,974	59,126.70
TCU-	TOT. TRANSPORTATION, COMMUNICATIONS AND UTILITIES	193	17,612,433	16,016,243	979,655.64
5010	MOTOR VEHICLES AND AUTOMOTIVE EQUIPMENT	4	304,624	54,578	3,411.13
5020	DRUGS, CHEMICALS AND ALLIED PRODUCTS	4	4,699	3,900	236.64
5040	GROCERIES AND RELATED PRODUCTS	24	1,831,430	361,949	21,790.89
5060	ELECTRICAL GOODS AND HOUSEHOLD APPLIANCES	6	997,329	210,669	13,166.65
5070	HARDWARE, PLUMBING AND HEATING EQUIP. AND SUPPLIES	11	4,433,862	475,393	28,570.33
5080	MACHINERY, EQUIPMENT AND SUPPLIES	23	1,881,313	1,431,980	89,375.31

\* MONTHLY \* \* EDITED \*

## BUSINESS ACTIVITY REPORTED IN SEPTEMBER, 1998

#### LOCATION : 01-000 SANTA FE COUNTY

SIC CODE		NO. TAX Returns	TOTAL REPORTED GROSS RECEIPTS	TAXABLE GROSS RECEIPTS	REPORTED TAX DUE
5090	MISCELLANEOUS WHOLESALERS	169	7,795,061	1,434,174 624,902	89,218.78
5092	PETROLEUM AND PETROLEUM PRODUCTS	11	916,914	624,902	37,708.11
WHSL	TOT. WHOLESALE TRADE	252	18,165,232	4,597,546	283,477.84
5200	BUILDING MATERIALS	12	4,062,045	2,377,862	148,331.98
5251	HARDWARE STORES	9	1,093,238	613,272	38,329.47
5300	HARDWARE STORES General merchandise, except department stores	38	3,549,339	3,105,908	185,021.07
5310	DEPARTMENT STORES	12	6,235,880	6,052,265	378, 126.56
5400	RETAIL FOOD STORES	53	14,784,890	14,078,527	877,219.61
5510	MOTOR VEHICLE DEALERS	13	5,341,353	1,496,412	93,503.14
5540			161.022	150,990	9,028.50
5592		4	662,227	660,765	39,065.41
5599	GASOLINE SERVICE STATIONS MOBILE HOME DEALERS MISCELLANEOUS VEHICLE AND AUTO ACCESSORY DEALERS APPAREL AND ACCESSORY STORES FURNITURE, HOME FURNISHINGS AND APPLIANCE STORES EATING AND DRINKING PLACES	21	2 479 196	2 067 447	128,996.01
5600	ADDADEL AND ACCESSORY STORES	113	7 556 254	6 648 831	411,082.23
5700	ELENITUDE HOME ELENITCHINGS AND ADDITANCE STORES	38	2 820 424	2 809 459	175, 128, 73
	FURNITURE, HUME FURNISHINGS AND APPLIANCE STURES	183	14 269 001	12 017 771	857,812.39
5800	EATING AND DRINKING PLACES	20	4, 368, 091	13,617,771	00,012.39
5813	LIQUOR DISPENSERS - BY THE DRINK	20	1,488,637	1,487,327	92,818.24
5910	DRUG AND PROPRIETARY STORES	7	2,8/3,082	2,562,960	160,147.20
5920	PACKAGE LIQUOR STORES	8	644,124	633,957	38,649.66
5990	MISCELLANEOUS RETAILERS	988	62,323,676	37,101,471	2,307,052.18
RETL	EATING AND DRINKING PLACES LIQUOR DISPENSERS - BY THE DRINK DRUG AND PROPRIETARY STORES PACKAGE LIQUOR STORES MISCELLANEOUS RETAILERS TOT. RETAIL TRADE	1,529	131,452,479	14,078,527 1,496,412 150,990 660,765 2,067,447 6,648,831 2,809,459 13,817,771 1,487,327 2,562,960 633,957 37,101,471 95,665,224 976,290	5,940,312.38
6000	BANKS	13	1,571,786	976,290	60,382.25
6100	CREDIT AGENCIES, EXCEPT BANKS AND S-AND-L ASSOC.				
6120					
6200	SAVINGS AND LUAN ASSOCIATIONS SECUTY. AND COMDTY. BROKERS, DELRS., EXCGS., SERV. INSURANCE AGENTS, CARRIERS, BROKERS AND SERVICES	15	629,265	624.025	39,000.58
6300	INSURANCE AGENTS, CARRIERS, BROKERS AND SERVICES	11	112,943	91,171	5,586.84
6510	PEAL EST OPER-LESE-AGT ETC AND TITLE ABSTRACT	148	4 308 641	2 798 872	172,291.00
6550	REAL EST. OPER-LÉSR-AGT., ÉTC., AND TITLE ABSTRACT REAL ESTATE SUBDIVIDERS AND DEVELOPERS	11	3 473 571	2,782,074	169,553.64
6700	HOLDING AND OTHER INVESTMENT COMPANIES	15	3,473,371	596 226	37,264.78
	TOT ETNANCE INCLUDANCE AND DEAL ESTATE	11 15 221	12 500 506	9 000 742	492,456.27
FIRE			13,509,506	624,025 91,171 2,798,872 2,782,074 596,236 8,002,743	492,450.27
7000	HOTELS, MOTELS, TRAILER PARKS AND OTHER LODGING	85	13,158,283	12,879,481	798,414.69
7200	PERSONAL SERVICES	290	2,680,927	2,298,590	142,787.46
7300	MISCELLANEOUS BUSINESS SERVICES	452	12,422,970	9,857,518	613,825.75
7391	COMMERCIAL RESEARCH AND DEVELOPMENT LABORATORIES	402	12,422,070	0,001,010	010,020110
7500	AUTOMOBILE RENTAL, REPAIR AND OTHER SERVICES	91	2,443,573	2 274 774	140.952.13
7600			498,683	2,274,774 286,353	17,690.37
7800	MOTION PICTURE THEATERS AND PRODUCTION	47	430,000	200,000	17,000.37
	MUTION PICTORE THEATERS AND PRODUCTION	17	E00 E44	404 805	07 505 00
7900	AMUSEMENT AND RECREATION SERVICES	17	526,544	* 464,865	27,585.92
8010	PHYSICIANS, DENTISTS AND OTHERS	228	5,6/6,834	5,207,714	324,598.14
8060	HOSPITALS AND OTHER HEALTH SERVICES	76	4,233,651	4,037,348	251,528.26
8100	MISCELLANEOUS REPAIR SERVICES MOTION PICTURE THEATERS AND PRODUCTION AMUSEMENT AND RECREATION SERVICES PHYSICIANS, DENTISTS AND OTHERS HOSPITALS AND OTHER HEALTH SERVICES LEGAL SERVICES EDUCATIONAL SERVICES	182	5,676,834 4,233,651 6,759,706	* 464,865 5,207,714 4,037,348 6,487,638	405,333.69
8200	EDUCATIONAL SERVICES	32	541,124	503,478	31,247.92



PAGE 68 RUN DATE: 10/09/98 RUN NUMBER: 249.00

\* MONTHLY \* \* EDITED \*

## BUSINESS ACTIVITY REPORTED IN SEPTEMBER, 1998

LOCATION : 01-000 SANTA FE COUNTY

SIC CODE		ND. TAX Returns	TOTAL REPORTED GROSS RECEIPTS	TAXABLE GROSS RECEIPTS	REPORTED TAX DUE
8600 8900 8910 SERV	NONPROFIT MEMBERSHIP ORGANIZATIONS MISCELLANEOUS SERVICES ENGINEERING AND ARCHITECTURAL SERVICES TOT. SERVICES	11 806 94 2,423	628,730 20,568,214 2,280,813 72,703,924	561,770 11,020,755 1,987,387 57,923,943	35,136.95 672,880.36 122,980.34 3,588,458.47
9 100 GOVT	FEDERAL GOVERNMENT - ALL OTHER Tot. Government				
9999	NONCLASSIFIABLE ESTABLISHMENTS - (SERVICES)	24	514,851	233,474	14,110.65
тот-	TOTAL FOR ALL INDUSTRIES IN THIS LOCATION	5,800	321,920,868	221,113,721	13,644,235.71
TEL-	INTERSTATE TELECOMMUNICATIONS	55	1,560,686	1,552,520	65,982.08

## TAXATION AND REVENUE DEPARTMENT STATE OF NEW MEXICO COMBINED REVENUE SYSTEM ANALYSIS OF GROSS RECEIPTS TAX BY STANDARD INDUSTRIAL CLASSIFICATION

PAGE 69 RUN DATE: 10/09/98 RUN NUMBER: 249.00

\* MONTHLY \* \* EDITED \*

# BUSINESS ACTIVITY REPORTED IN SEPTEMBER, 1998

LOCATION	:	21-000	SIERRA	COUNTY	
----------	---	--------	--------	--------	--

SIC CODE		NO. TAX RETURNS	TOTAL REPORTED GROSS RECEIPTS	TAXABLE GROSS RECEIPTS	REPORTED TAX DUE
1381 1389 MINE	OIL AND GAS WELL DRILLING OIL AND GAS FIELD SERVICES, EXCEPT DRILLING TOT. MINING				
1500 1610 1700 CONS	GENERAL BUILDING CONTRACTORS HIGHWAY CONTRACTORS SPECIAL TRADE CONTRACTORS TOT. CONTRACT CONSTRUCTION	22 42	165,688 541,651	112,603 474,795	7,051.05 30,099.20
2700 3200 3600 3700 3900 MFG-	PRINTING AND PUBLISHING STONE, CLAY, GLASS, AND CONCRETE PRODUCTS ELECTRICAL MACHINERY,EQUIPMENT AND SUPPLIES TRANSPORTATION EQUIPMENT MISCELLANEOUS MANUFACTURING TOT. MANUFACTURING	4	1,142	1,100	68.48
4200 4500	MOTOR FREIGHT TRANS., WAREHOUSING, TRANS. SERVICES AIR TRANSPORTATION		50,203	27,318	1,787.41
4810 4830 4900 4920 TCU-	TELEPHONE AND TELEGRAPH COMMUNICATIONS RADIO AND TELEVISION BROADCASTING ELECTRIC WATER AND SANITARY SERVICE UTILITIES GAS UTILITIES TOT. TRANSPORTATION, COMMUNICATIONS AND UTILITIES	54 6 3 21 87	307,785 156,604 277,440 130,629 880,224	211,436 153,496 256,320 126,850 750,321	13,196.69 10,067.42 14,827.86 7,830.68 46,050.26
5020 5040 5060 5070 5080	DRUGS, CHEMICALS AND ALLIED PRODUCTS GROCERIES AND RELATED PRODUCTS ELECTRICAL GOODS AND HOUSEHOLD APPLIANCES HARDWARE, PLUMBING AND HEATING EQUIP. AND SUPPLIES MACHINERY, EQUIPMENT AND SUPPLIES	3	179,524	126,765-	8,318.98-
5090 5092 WHSL	MISCELLANEOUS WHOLESALERS PETROLEUM AND PETROLEUM PRODUCTS TOT. WHOLESALE TRADE	17 6 31	235,073 268,338 683,704	88,385 62,092 24,378	5,101.20 4,006.89 829.15
5200 5300 5310 5400 5510 5540	BUILDING MATERIALS GENERAL MERCHANDISE, EXCEPT DEPARTMENT STORES DEPARTMENT STORES RETAIL FOOD STORES MOTOR VEHICLE DEALERS GASOLINE SERVICE STATIONS	3 22 3 6	383,402 792,454 19,958 1,540,667	216,464 709,941 19,958 1,390,017	14,205.45 45,835.04 1,308.34 91,121.20
5592 5599 5600 5700	MOBILE HOME DEALERS MISCELLANEOUS VEHICLE AND AUTO ACCESSORY DEALERS APPAREL AND ACCESSORY STORES FURNITURE, HOME FURNISHINGS AND APPLIANCE STORES	5 5 4	190,911 19,729 22,005	117,000 19,425 21,815	7,678.13 1,152.62 1,355.32

\* MONTHLY \* \* EDITED \*

# BUSINESS ACTIVITY REPORTED IN SEPTEMBER, 1998

LOCATION : 21-000 SIERRA COUNTY

SIC CODE		ND. TAX RETURNS	TOTAL REPORTED GROSS RECEIPTS	TAXABLE GRDSS RECEIPTS	REPORTED TAX DUE
5800 5813 5910 5990 RETL	EATING AND DRINKING PLACES LIQUOR DISPENSERS - BY THE DRINK DRUG AND PROPRIETARY STORES MISCELLANEOUS RETAILERS TOT. RETAIL TRADE	15 12 3 88 170	366,743 356,259 215,452 611,125 4,602,226	366,217 350,045 137,451 578,783 4,010,636	23,858.64 21,842.14 9,020.19 36,960.52 259,807.93
6000 6100 6200	BANKS CREDIT AGENCIES, EXCEPT BANKS AND S-AND-L ASSOC. SECUTY. AND COMDTY. BROKERS, DELRS., EXCGS., SERV.	3	167,981	130,044	8,530.22
6300	INSURANCE AGENTS, CARRIERS, BROKERS AND SERVICES	3	7,531	7,531	492.97
6510	REAL EST. OPER-LESR-AGT., ETC., AND TITLE ABSTRACT	9	60,822	47,574	3,007.50
6550	REAL ESTATE SUBDIVIDERS AND DEVELOPERS	3	27,939	27,939	1,767.44
FIRE	TOT. FINANCE, INSURANCE AND REAL ESTATE	21	272,382	221,197	14,330.25
7000	HOTELS, MOTELS, TRAILER PARKS AND OTHER LODGING	24	174,871	160,749	10,441.42
7200	PERSONAL SERVICES	26	212,564	150,766	9,439.89
7300	MISCELLANEOUS BUSINESS SERVICES	36	126,345	115,577	7,400.23
7500	AUTOMOBILE RENTAL, REPAIR AND OTHER SERVICES	15	238,930	60,934	3,942.77
7600 7800	MISCELLANEOUS REPAIR SERVICES MOTION PICTURE THEATERS AND PRODUCTION	15	47,130	42,468	2,586.69
7900	AMUSEMENT AND RECREATION SERVICES				
8010	PHYSICIANS, DENTISTS AND OTHERS	8	94,987	94,987	6,233.52
8060	HOSPITALS AND OTHER HEALTH SERVICES	8	89,270	53,912	3,537.96
8100	LEGAL SERVICES				
8200	EDUCATIONAL SERVICES				
8900	MISCELLANEDUS SERVICES	79	401,361	294,802	18,372.90
8910	ENGINEERING AND ARCHITECTURAL SERVICES	0.47	1 500 000	4 4 4 9 5 9 7	
SERV	TOT. SERVICES	217	1,566,682	1,118,527	70,586.54
9200 9393 GDVT	STATE GOVT EXCLUDE EDUCATION AND INSTITUTIONS LOCAL GOVERNMENT - MUNICIPALITIES TOT. GOVERNMENT				
тот-	TOTAL FOR ALL INDUSTRIES IN THIS LOCATION	582	8,918,229	6,893,119	440,927.45
TEL-	INTERSTATE TELECOMMUNICATIONS	30	15,198	15,654	665.28

#### TAXATION AND REVENUE DEPARTMENT STATE OF NEW MEXICO COMBINED REVENUE SYSTEM ANALYSIS OF GROSS RECEIPTS TAX BY STANDARD INDUSTRIAL CLASSIFICATION

\* MONTHLY \* \* EDITED \*

#### BUSINESS ACTIVITY REPORTED IN SEPTEMBER, 1998

LOCATION : 25-000 SOCORRO COUNTY					
SIC CODE		NO. TAX RETURNS	TOTAL REPORTED GROSS RECEIPTS	TAXABLE GROSS RECEIPTS	REPORTED TAX DUE
0700 AGR I	AGRICULTURAL SERVICES Tot. Agriculture				
1094 MINE	URANIUM TOT. MINING				
1500 1620 1700 CONS	GENERAL BUILDING CONTRACTORS NON-BUILDING HEAVY CONTRACTORS, EXCEPT HIGHWAY SPECIAL TRADE CONTRACTORS TOT. CONTRACT CONSTRUCTION	44 72	864,891 2,547,368	752,679 2,392,199	44,229.38 138,093.81
2400 2700 3200 3400 3600 3700 3900 MFG-	LUMBER, WOOD AND PAPER PRODUCTS PRINTING AND PUBLISHING STONE, CLAY, GLASS, AND CONCRETE PRODUCTS PRIMARY METAL INDUST., FABRICATED METAL PRODUCTS ELECTRICAL MACHINERY,EQUIPMENT AND SUPPLIES TRANSPORTATION EQUIPMENT MISCELLANEOUS MANUFACTURING TOT. MANUFACTURING	3 5 3 7 23	22,413 5,910 2,962 542,353 679,403	502 4,157 2,962 24,950 60,726	27.90 249.44 174.11 1,415.99 3,553.99
4100 4200 4810 4900 TCU-	LOCAL AND HIGHWAY PASSENGER TRANSPORTATION MOTOR FREIGHT TRANS., WAREHOUSING, TRANS. SERVICES TELEPHONE AND TELEGRAPH COMMUNICATIONS ELECTRIC WATER AND SANITARY SERVICE UTILITIES TOT. TRANSPORTATION, COMMUNICATIONS AND UTILITIES	68 8 80	346,015 1,167,595 1,523,030	328,773 778,811 1,114,123	19,331.71 44,941.01 64,665.09
5020 5040 5080 5090 5092 WHSL	DRUGS, CHEMICALS AND ALLIED PRODUCTS GROCERIES AND RELATED PRODUCTS MACHINERY, EQUIPMENT AND SUPPLIES MISCELLANEOUS WHOLESALERS PETROLEUM AND PETROLEUM PRODUCTS TOT. WHOLESALE TRADE	30 4 26 64	249,424 9,591 309,093 585,386	216 9,544 195,899 221,917	12.98 571.86 11,750.42 13,310.73
5200 5251 5252 5300 5310 5400 5510 5540 5599	BUILDING MATERIALS HARDWARE STORES FARM EQUIPMENT DEALERS GENERAL MERCHANDISE, EXCEPT DEPARTMENT STORES DEPARTMENT STORES RETAIL FOOD STORES MOTOR VEHICLE DEALERS GASOLINE SERVICE STATIONS MISCELLANEOUS VEHICLE AND AUTO ACCESSORY DEALERS	4 3 17 4 5 12	116,744 118,694 1,096,536 34,154 1,231,896 148,254	78,968 33,841 774,264 34,154 1,096,949 116,977	4,738.11 1,882.42 46,428.70 2,048.90 65,737.94 6,986.14
5600 5700	APPAREL AND ACCESSORY STORES FURNITURE, HOME FURNISHINGS AND APPLIANCE STORES	4 3	7,107 3,284	7,107 3,284	426.15 190.25

PAGE 72 RUN DATE: 10/09/98 RUN NUMBER: 249.00

\* MONTHLY \* \* EDITED \*

#### BUSINESS ACTIVITY REPORTED IN SEPTEMBER, 1998

LOCATION : 25-000 SOCORRO COUNTY

SIC CODE		NO. TAX RETURNS	TOTAL REPORTED GROSS RECEIPTS	TAXABLE GROSS RECEIPTS	REPORTED TAX DUE
5800 5813 5910 5920	EATING AND DRINKING PLACES LIQUOR DISPENSERS - BY THE DRINK DRUG AND PROPRIETARY STORES PACKAGE LIQUOR STORES	18 9	589,422 306,393	588,487 306,384	35,281.01 18,075.50
5990 RETL	MISCELLANEOUS RETAILERS TOT. RETAIL TRADE	98 184	892,328 4,837,437	613,671 3,838,691	36,505.84 229,371.30
6000 6100 6200 6300	BANKS CREDIT AGENCIES, EXCEPT BANKS AND S-AND-L ASSOC. SECUTY. AND COMDTY. BROKERS, DELRS., EXCGS., SERV. INSURANCE AGENTS, CARRIERS, BROKERS AND SERVICES	4	57,797	51,831	3,109.84
6510	REAL EST. OPER-LESR-AGT., ETC., AND TITLE ABSTRACT	13	149,783	84,246	4,960.93
FIRE	TOT. FINANCE, INSURANCE AND REAL ESTATE	21	213,368	141,864	8,418.02
7000	HOTELS, MOTELS, TRAILER PARKS AND OTHER LODGING	10	374,744	374,744	22,484.64
7200	PERSONAL SERVICES	19	59,398	56,195	3,371.73
7300	MISCELLANEOUS BUSINESS SERVICES	24	250,769	202,096	12,055.84
7500	AUTOMOBILE RENTAL, REPAIR AND OTHER SERVICES	21	113,488	103,143	6,174.89
7600 7800	MISCELLANEOUS REPAIR SERVICES MOTION PICTURE THEATERS AND PRODUCTION	5	55,362	47,167	2,736.37
8010 8060	PHYSICIANS, DENTISTS AND OTHERS HOSPITALS AND OTHER HEALTH SERVICES	14	411,078	407,424	24,362.29
8100 8200 8600	LEGAL SERVICES EDUCATIONAL SERVICES NONPROFIT MEMBERSHIP ORGANIZATIONS	7	33,328	33,328	1,970.35
8900	MISCELLANEOUS SERVICES	83	745,099	698,820	40,298.74
8910	ENGINEERING AND ARCHITECTURAL SERVICES	6	49,668	49,668	2,964.20
SERV	TOT. SERVICES	195	2,197,107	2,069,295	122,188.91
9393 GOVT	LOCAL GOVERNMENT - MUNICIPALITIES TOT. GOVERNMENT				
9999	NONCLASSIFIABLE ESTABLISHMENTS - (SERVICES)	4	300,257	271,604	16,296.21
тот-	TOTAL FOR ALL INDUSTRIES IN THIS LOCATION	647	12,964,588	10,187,532	600,500.48
TEL-	INTERSTATE TELECOMMUNICATIONS	48	79,739	79,960	3,398.32

#### TAXATION AND REVENUE DEPARTMENT STATE OF NEW MEXICO COMBINED REVENUE SYSTEM ANALYSIS OF GROSS RECEIPTS TAX BY STANDARD INDUSTRIAL CLASSIFICATION

PAGE 73 RUN DATE: 10/09/98 RUN NUMBER: 249.00

\* MONTHLY \*

\* EDITED \*

# BUSINESS ACTIVITY REPORTED IN SEPTEMBER, 1998

LOCATION : 20-000 TAOS COUNTY

SIC CODE		NO. TAX RETURNS	TOTAL REPORTED GROSS RECEIPTS	TAXABLE GROSS RECEIPTS	REPORTED TAX DUE
0100 0700 AGR I	AGRICULTURAL PRODUCTION AGRICULTURAL SERVICES TOT. AGRICULTURE				
1000 MINE	METAL MINING, EXCEPT COPPER, URANIUM, MOLYBDENUM Tot. MINING				
1500 1610 1620 1700 CONS	GENERAL BUILDING CONTRACTORS HIGHWAY CONTRACTORS NON-BUILDING HEAVY CONTRACTORS, EXCEPT HIGHWAY SPECIAL TRADE CONTRACTORS TOT. CONTRACT CONSTRUCTION	105 6 10 103 224	3,222,807 1,203,530 1,330,101 1,459,972 7,216,410	2,726,178 1,183,063 966,735 986,190 5,862,166	176,223.42 76,604.21 65,433.86 63,170.08 381,431.57
2000 2300 2400 2700	FOOD AND KINDRED PRODUCTS, EXCEPT MEAT PRODUCTS APPAREL AND TEXTILE MILL PRODUCTS LUMBER, WOOD AND PAPER PRODUCTS PRINTING AND PUBLISHING	6 1 1	220,512 184,026	76,123 58,589	5,233.49 3,865.78
3200 3400 3600 3700	STONE, CLAY, GLASS, AND CONCRETE PRODUCTS PRIMARY METAL INDUST., FABRICATED METAL PRODUCTS ELECTRICAL MACHINERY, EQUIPMENT AND SUPPLIES TRANSPORTATION EQUIPMENT	6 3 9	65,160 43,755 12,350	21,704 31,275 12,170	1,396.68 2,149.74 835.80
3900 MFG-	MISCELLANEOUS MANUFACTURING TOT. MANUFACTURING	48 89	992,773 1,562,236	273,144 514,976	17,797.48 34,164.42
4100 4200 4500	LOCAL AND HIGHWAY PASSENGER TRANSPORTATION MOTOR FREIGHT TRANS., WAREHOUSING, TRANS. SERVICES AIR TRANSPORTATION	6 6	24,190 76,507	24,190 7,495	1,644.36 501.90
4810 4830	TELEPHONE AND TELEGRAPH COMMUNICATIONS RADIO AND TELEVISION BROADCASTING	104	984,817	963,174	63,322.97
4900 4920 TCU-	ELECTRIC WATER AND SANITARY SERVICE UTILITIES GAS UTILITIES TOT. TRANSPORTATION, COMMUNICATIONS AND UTILITIES	14 29 165	1,535,655 238,293 3,133,033	1,380,451 216,925 2,849,713	90,179.74 14,322.10 187,524.81
5010 5040 5070 5080	MOTOR VEHICLES AND AUTOMOTIVE EQUIPMENT GROCERIES AND RELATED PRODUCTS HARDWARE, PLUMBING AND HEATING EQUIP. AND SUPPLIES MACHINERY, EQUIPMENT AND SUPPLIES	7 4 4	79,534 224,355 1,860	6,371 19,423 1,860	405.21 1,228.95 127.88
5090 5092 WHSL	MISCELLANEOUS WHOLESALERS PETROLEUM AND PETROLEUM PRODUCTS TOT. WHOLESALE TRADE	40 58	435,850 816,237	227,090 300,068	15,494.08 20,372.13
5200 5251 5300	BUILDING MATERIALS HARDWARE STORES GENERAL MERCHANDISE, EXCEPT DEPARTMENT STORES	14 6 26	980,549 491,579 414,124	551,553 326,099 340,575	37,084.08 21,931.29 23,032.72



PORT NO. 080

\* MONTHLY \*

\* EDITED \*

#### TAXATION AND REVENUE DEPARTMENT STATE OF NEW MEXICO COMBINEO REVENUE SYSTEM ANALYSIS OF GROSS RECEIPTS TAX BY STANDARD INDUSTRIAL CLASSIFICATION

PAGE 74 RUN DATE: 10/09/98 RUN NUMBER: 249.00

BUSINESS ACTIVITY REPORTED IN SEPTEMBER, 1998

LOCATION : 20-000 TADS COUNTY

SIC		NO. TAX	TOTAL REPORTED	TAXABLE	REPORTED
CODE		RETURNS	GROSS RECEIPTS	GROSS RECEIPTS	TAX DUE
5040	DERARTHENT CTORES	-	004 070		
5310	DEPARTMENT STORES	7	221,378	195,977	13,473.08
5400	RETAIL FOOD STORES	29	4,596,215	4,267,789	292,594.42
5510	MOTOR VEHICLE DEALERS	3	563,619	169,706	11,667.31
5540	GASOLINE SERVICE STATIONS	18	2,399,548	650,127	42,736.98
5592	MOBILE HOME DEALERS		_,,_		42,100.00
5599	MISCELLANEOUS VEHICLE AND AUTO ACCESSORY DEALERS	5	167,214	127,100	8,642.70
5600	APPAREL AND ACCESSORY STORES	25	661,387	602,929	40,716,19
5700	FURNITURE, HOME FURNISHINGS AND APPLIANCE STORES	11	98,847	83,562	5,670.90
5800	EATING AND DRINKING PLACES	70		2 207 460	
			3,246,814	3,227,469	219,095.95
5813	LIQUOR DISPENSERS - BY THE DRINK	12	567,630	567,350	38,018.18
5910	DRUG AND PROPRIETARY STORES				
5920	PACKAGE LIQUOR STORES				
5990	MISCELLANEOUS RETAILERS	323	8,453,253	6,822,337	465,948.94
RETL	TOT. RETAIL TRADE	553	22,871,654	17,942,069	1,221,212.17
6000	BANKS	8	414,741	189,158	13,004.64
6100	CREDIT AGENCIES, EXCEPT BANKS AND S-AND-L ASSOC.	5	9,420	9,420	640.83
6200	SECUTY. AND COMDTY. BROKERS, DELRS., EXCGS., SERV.				
6300	INSURANCE AGENTS, CARRIERS, BROKERS AND SERVICES	3	119,389	39,905	2,743.44
6510	REAL EST. OPER-LESR-AGT., ETC., AND TITLE ABSTRACT	31	566,856	555,695	36,948.96
6550	REAL ESTATE SUBDIVIDERS AND DEVELOPERS	51	500,850	555,685	30,948.90
		50	1 100 611	070 440	50 500 00
FIRE	TOT. FINANCE, INSURANCE AND REAL ESTATE	52	1,192,644	876,416	58,530.86
7000	HOTELS, MOTELS, TRAILER PARKS AND OTHER LODGING	96	3,009,340	2,922,888	198,812.83
7200	PERSONAL SERVICES	87	632,030	582,863	
					38,071.28
7300	MISCELLANEOUS BUSINESS SERVICES	67	583,044	326,105	21,782.14
7500	AUTOMOBILE RENTAL, REPAIR AND OTHER SERVICES	36	462,308	382,193	25,791.55
7600	MISCELLANEOUS REPAIR SERVICES	14	124,817	81,977	5,529.09
7900	AMUSEMENT AND RECREATION SERVICES	5	77,459	68,792	4,728.60
8010	PHYSICIANS, DENTISTS AND OTHERS	28	435,525	419,792	28,614.88
8060	HOSPITALS AND OTHER HEALTH SERVICES	18	876,361	873,452	59,836.89
8100	LEGAL SERVICES	20	266,468	264,793	18,190.92
8200	EDUCATIONAL SERVICES	5	117,853	23,269	1,564.80
8600	NONPROFIT MEMBERSHIP ORGANIZATIONS	5			
			67,043	67,043	4,590.64
8900	MISCELLANEOUS SERVICES	219	2,336,556	1,841,624	124,119.76
8910	ENGINEERING AND ARCHITECTURAL SERVICES	15	183,515	167,003	11,017.24
SERV	TOT. SERVICES	615	9,172,317	8,021,794	542,650.62
9999	NONCLASSIFIABLE ESTABLISHMENTS - (SERVICES)	12	118,185	66,369	4,493.84
3333	NONOLASSIFIADLE LSTADLISHMEINIS (SERVICES)	12	110,100	00,000	4,433.84
TOT-	TOTAL FOR ALL INDUSTRIES IN THIS LOCATION	1,779	46,713,233	36,965,574	2,484,105.02
TEL-	INTERSTATE TELECOMMUNICATIONS	74	257,742	254,983	10,836.78

\* MONTHLY \* \* EDITED \*

# BUSINESS ACTIVITY REPORTED IN SEPTEMBER, 1998

SIC CODE		NO. TAX RETURNS	TOTAL REPORTED GROSS RECEIPTS	TAXABLE GROSS RECEIPTS	REPORTED TAX DUE
0100 0800 AGRI	AGRICULTURAL PRODUCTION FORESTRY AND FISHERIES TOT. AGRICULTURE				
1389 1400 MINE	OIL AND GAS FIELD SERVICES, EXCEPT DRILLING Nonmetallic minerals, except fuels and potash Tot. mining				
1500 1620 1700 CONS	GENERAL BUILDING CONTRACTORS NON-BUILDING HEAVY CONTRACTORS, EXCEPT HIGHWAY SPECIAL TRADE CONTRACTORS TOT. CONTRACT CONSTRUCTION	49 7 56 112	977,819 45,087 651,003 1,673,909	724,567 45,087 199,062 968,716	42,787.95 2,575.98 11,641.55 57,005.48
2010 2400 2700 3200	MEAT PACKING AND OTHER MEAT PRODUCTS LUMBER, WOOD AND PAPER PRODUCTS PRINTING AND PUBLISHING STONE, CLAY, GLASS, AND CONCRETE PRODUCTS	6	25,090	25,090	1,426.96
3600 3700	ELECTRICAL MACHINERY, EQUIPMENT AND SUPPLIES TRANSPORTATION EQUIPMENT	6	4,092	2,316	134.71
3900 MFG-	MISCELLANEOUS MANUFACTURING TOT. MANUFACTURING	10 28	115,276 839,557	15,224 587,683	875.85 33,462.73
4100 4200 4810 4900 TCU-	LOCAL AND HIGHWAY PASSENGER TRANSPORTATION MOTOR FREIGHT TRANS., WAREHOUSING, TRANS. SERVICES TELEPHONE AND TELEGRAPH COMMUNICATIONS ELECTRIC WATER AND SANITARY SERVICE UTILITIES TOT. TRANSPORTATION, COMMUNICATIONS AND UTILITIES	5 8 85 15 113	49,933 449,794 381,836 828,559 1,710,122	49,933 20,743 368,767 768,370 1,207,813	2,839.79 1,229.15 21,822.68 44,917.11 70,808.73
5010 5040 5060 5070 5080	MOTOR VEHICLES AND AUTOMOTIVE EQUIPMENT GROCERIES AND RELATED PRODUCTS ELECTRICAL GOODS AND HOUSEHOLD APPLIANCES HARDWARE, PLUMBING AND HEATING EQUIP. AND SUPPLIES MACHINERY, EQUIPMENT AND SUPPLIES	9	6,374	E 070	040 77
5090 5092	MISCELLANEOUS WHOLESALERS PETROLEUM AND PETROLEUM PRODUCTS	19	121,393	5,078 42,984	316.77 2,463.02
WHSL	TOT. WHOLESALE TRADE	5 37	198,461 505,049	188,919 280,650	11,763.17 17,230.30
5200 5300 5310	BUILDING MATERIALS GENERAL MERCHANDISE, EXCEPT DEPARTMENT STORES DEPARTMENT STORES	10	107,039	84,337	5,220.98
5400 5510	RETAIL FOOD STORES MOTOR VEHICLE DEALERS	7	997,847	865,344	53,931.26
5540 5592	GASOLINE SERVICE STATIONS MOBILE HOME DEALERS	6	1,031,673	953,584	57,335.16

PAGE 76 RUN DATE: 10/09/98 RUN NUMBER: 249.00

\* MONTHLY \* \* EDITED \*

#### BUSINESS ACTIVITY REPORTED IN SEPTEMBER, 1998

LOCATION : 22-000 TORRANCE COUNTY

SIC CODE		NO. TAX RETURNS	TOTAL REPORTED GROSS RECEIPTS	TAXABLE GROSS RECEIPTS	REPORTED TAX DUE
5599	MISCELLANEOUS VEHICLE AND AUTO ACCESSORY DEALERS	4	123,598	86,851	5,428.15
5600	APPAREL AND ACCESSORY STORES	4	3,988	2,209	131.20
5700	FURNITURE, HOME FURNISHINGS AND APPLIANCE STORES	3	944	944	56.06
5800	EATING AND DRINKING PLACES	21	807,544	805,977	50,106.87
5813 5910	LIQUOR DISPENSERS - BY THE DRINK DRUG AND PROPRIETARY STORES	3	197,841	194,112	11,288.19
5990	MISCELLANEOUS RETAILERS	100	1,286,789	454,883	27,771.31
RETL	TOT. RETAIL TRADE	163	4,918,594	3,637,069	223,070.81
6000	BANKS	7	51,508	43,217	2,692.23
6100	CREDIT AGENCIES, EXCEPT BANKS AND S-AND-L ASSOC.	3	15,491	15,491	898.20
6300	INSURANCE AGENTS, CARRIERS, BROKERS AND SERVICES	4	10,209	10,209	629.42
6510	REAL EST. OPER-LESR-AGT., ETC., AND TITLE ABSTRACT	12	35,019	35,019	2,150.24
FIRE	TOT. FINANCE, INSURANCE AND REAL ESTATE	26	112,227	103,937	6,370.09
7000	HOTELS, MOTELS, TRAILER PARKS AND OTHER LODGING	9	164,758	164,758	10,293.22
7200	PERSONAL SERVICES	8	49,393	49,393	3,016.74
7300	MISCELLANEOUS BUSINESS SERVICES	37	1,483,443	1,463,406	83,638.43
7500	AUTOMOBILE RENTAL, REPAIR AND OTHER SERVICES	21	108,143	99,811	6,081.66
7600	MISCELLANEOUS REPAIR SERVICES	5	24,547	17,275	1,027.04
7900	AMUSEMENT AND RECREATION SERVICES	3	36,859	36,227	2,170.42
8010 8100	PHYSICIANS, DENTISTS AND OTHERS LEGAL SERVICES	5	42,594	42,594	2,436.07
8900	MISCELLANEOUS SERVICES	89	277,895	226,512	13,454.26
8910	ENGINEERING AND ARCHITECTURAL SERVICES				
SERV	TOT. SERVICES	180	2,207,723	2,120,066	123,314.81
9999	NONCLASSIFIABLE ESTABLISHMENTS - (SERVICES)	4	126,421	121,568	7,058.11
тот-	TOTAL FOR ALL INDUSTRIES IN THIS LOCATION	669	12,198,468	9,061,519	540,270.30
TEL-	INTERSTATE TELECOMMUNICATIONS	61	60,207	60,153	2,556.49

#### TAXATION AND REVENUE DEPARTMENT STATE OF NEW MEXICO COMBINED REVENUE SYSTEM ANALYSIS OF GROSS RECEIPTS TAX BY STANDARD INDUSTRIAL CLASSIFICATION

PAGE 77 RUN DATE: 10/09/98 RUN NUMBER: 249.00

•

\* MONTHLY \*

\* EDITED \*

### BUSINESS ACTIVITY REPORTED IN SEPTEMBER, 1998

LOCATION : 18-000 UNION COUNTY

SIC CODE		NO. TAX RETURNS	TOTAL REPORTED GROSS RECEIPTS	TAXABLE GROSS RECEIPTS	REPORTED TAX DUE
0100 0700 AGRI	AGRICULTURAL PRODUCTION AGRICULTURAL SERVICES TOT. AGRICULTURE	4	111,560	111,560	6,265.71
1389 1400 MINE	OIL AND GAS FIELD SERVICES, EXCEPT DRILLING NONMETALLIC MINERALS, EXCEPT FUELS AND POTASH TOT. MINING				
1500 1610 1620	GENERAL BUILDING CONTRACTORS HIGHWAY CONTRACTORS NON-BUILDING HEAVY CONTRACTORS, EXCEPT HIGHWAY	11	361,542	339,712	20,422.57
1700	SPECIAL TRADE CONTRACTORS	10	196,657	84,888	5,178.26
CONS	TOT. CONTRACT CONSTRUCTION	26	825,603	690,524	39,588.59
2700 3200 3400 3600 3700 3900	PRINTING AND PUBLISHING STONE, CLAY, GLASS, AND CONCRETE PRODUCTS PRIMARY METAL INDUST., FABRICATED METAL PRODUCTS ELECTRICAL MACHINERY,EQUIPMENT AND SUPPLIES TRANSPORTATION EQUIPMENT MISCELLANEOUS MANUFACTURING				
MFG-	TOT. MANUFACTURING	9	110,665	45,884	2,699.88
4100 4200	LOCAL AND HIGHWAY PASSENGER TRANSPORTATION MOTOR FREIGHT TRANS., WAREHOUSING, TRANS. SERVICES	3	2,771	2,771	154.26
4810	TELEPHONE AND TELEGRAPH COMMUNICATIONS	50	177,135	155,468	9,228.15
4830	RADIO AND TELEVISION BROADCASTING				
4900	ELECTRIC WATER AND SANITARY SERVICE UTILITIES	8	1,742,541	1,704,884	90,713.73
4920	GAS UTILITIES	15	262,316	251,382	13,557.00
TCU-	TOT. TRANSPORTATION, COMMUNICATIONS AND UTILITIES	81	2,232,979	2,158,756	116,344.91
5020	DRUGS, CHEMICALS AND ALLIED PRODUCTS				
5090	MISCELLANEOUS WHOLESALERS	9	26,433	3,488	215.41
5092	PETROLEUM AND PETROLEUM PRODUCTS				
WHSL	TOT. WHOLESALE TRADE	13	53,796	26,482	1,451.68
5200	BUILDING MATERIALS				
5251	HARDWARE STORES		100 150	100 700	0 005 40
5300	GENERAL MERCHANDISE, EXCEPT DEPARTMENT STORES	14	163,452	162,796	9,825.19
5310	DEPARTMENT STORES	4	764	764	44.42
5400	RETAIL FOOD STORES	6	509,488	470,751	29,127.75
5540	GASOLINE SERVICE STATIONS	7	159,406	75,042	4,612.40
5599	MISCELLANEOUS VEHICLE AND AUTO ACCESSORY DEALERS				
5600	APPAREL AND ACCESSORY STORES	5	24,635	24,635	1,524.32
5700	FURNITURE, HOME FURNISHINGS AND APPLIANCE STORES				

\* MONTHLY \* \* EDITED \*

# BUSINESS ACTIVITY REPORTED IN SEPTEMBER, 1998

LOCATION : 18-000 UNION COUNTY

SIC CODE		ND. TAX RETURNS	TOTAL REPORTED GROSS RECEIPTS	TAXABLE GROSS RECEIPTS	REPORTED TAX DUE
5800 5910 5920	EATING AND DRINKING PLACES DRUG AND PROPRIETARY STORES PACKAGE LIQUOR STORES	6 3	104,483 89,635	104,394 74,543	6,100.35 4,612.33
5990 RETL	MISCELLANEOUS RETAILERS TOT. RETAIL TRADE	54 106	243,442 1,523,026	145,890 1,262,183	8,880.74 77,310.90
6000 6300 6510	BANKS INSURANCE AGENTS, CARRIERS, BROKERS AND SERVICES REAL EST. OPER-LESR-AGT., ETC., AND TITLE ABSTRACT				
FIRE	TOT. FINANCE, INSURANCE AND REAL ESTATE	5	72,707	56,326	3,479.91
7000 7200	HOTELS, MOTELS, TRAILER PARKS AND OTHER LODGING PERSONAL SERVICES	10	282,149	281,976	17,443.21
7300	MISCELLANEOUS BUSINESS SERVICES	21	201,825	183,978	11,358.06
7500	AUTOMOBILE RENTAL, REPAIR AND OTHER SERVICES	3	11,843	11,050	644.47
7600	MISCELLANEOUS REPAIR SERVICES	6	27,475	24,301	1,419.34
8010 8060 8100	PHYSICIANS, DENTISTS AND OTHERS HOSPITALS AND OTHER HEALTH SERVICES LEGAL SERVICES	3	37,510	35,375	2,188.82
8900 8910	MISCELLANEOUS SERVICES ENGINEERING AND ARCHITECTURAL SERVICES	33	228,471	221,905	12,079.01
SERV	TOT. SERVICES	82	1,032,392	995,905	59,816.98
9396 GOVT	LOCAL GOVERNMENT - SPECIAL DISTRICTS AND OTHER TOT. GOVERNMENT				
9999	NONCLASSIFIABLE ESTABLISHMENTS - (SERVICES)				
TOT-	TOTAL FOR ALL INDUSTRIES IN THIS LOCATION	331	6,009,861	5,376,623	308,481.22
TEL-	INTERSTATE TELECOMMUNICATIONS	32	84,309	84,292	3,582.40

\_

PAGE 79 RUN DATE: 10/09/98 RUN NUMBER: 249.00

\* MONTHLY \*

\* EDITED \*

# BUSINESS ACTIVITY REPORTED IN SEPTEMBER, 1998

LOCATION : 14-000 VALENCIA COUNTY

SIC CODE		NO. TAX Returns	TOTAL REPORTED GROSS RECEIPTS	TAXABLE GROSS RECEIPTS	REPORTED TAX DUE
0100 0700 AGRI	AGRICULTURAL PRODUCTION AGRICULTURAL SERVICES TOT. AGRICULTURE				
1400 MINE	NONMETALLIC MINERALS, EXCEPT FUELS AND POTASH TOT. MINING				
1500 1610 1620 1700 CONS	GENERAL BUILDING CONTRACTORS HIGHWAY CONTRACTORS NON-BUILDING HEAVY CONTRACTORS, EXCEPT HIGHWAY SPECIAL TRADE CONTRACTORS TOT. CONTRACT CONSTRUCTION	74 4 10 175 263	3,958,031 571,779 427,417 3,334,601 8,291,829	3,348,244 137,221 413,413 1,632,919 5,531,798	204,297.76 8,438.72 23,732.83 98,890.84 335,360.15
2010 2300 2400 2700 2900 3200 3400	MEAT PACKING AND OTHER MEAT PRODUCTS APPAREL AND TEXTILE MILL PRODUCTS LUMBER, WOOD AND PAPER PRODUCTS PRINTING AND PUBLISHING PETROLEUM REFINING AND RELATED INDUSTRIES STONE, CLAY, GLASS, AND CONCRETE PRODUCTS PRIMARY METAL INDUST., FABRICATED METAL PRODUCTS	4 3 3	6,523 30,086 756,754	1,684 13,371 640,179	102.75 835.69 38,631.89
3500 3600 3670 3700 3900 MFG-	MACHINERY, EXCEPT ELECTRICAL ELECTRICAL MACHINERY,EQUIPMENT AND SUPPLIES ELECTRONIC COMPONENTS AND ACCESSORIES TRANSPORTATION EQUIPMENT MISCELLANEOUS MANUFACTURING TOT. MANUFACTURING	9 3 38 67	8,575 144,670 1,514,634 4,774,050	6,329 41,850 150,096 927,878	395.27 2,615.60 8,975.34 55,834.57
4000 4100 4200 4810 4900 4920 TCU-	RAILROAD TRANSPORTATION LOCAL AND HIGHWAY PASSENGER TRANSPORTATION MOTOR FREIGHT TRANS., WAREHOUSING, TRANS. SERVICES TELEPHONE AND TELEGRAPH COMMUNICATIONS ELECTRIC WATER AND SANITARY SERVICE UTILITIES GAS UTILITIES TOT. TRANSPORTATION, COMMUNICATIONS AND UTILITIES	13 89 11 29 145	61,166 1,238,692 2,485,090 544,961 4,335,221	13,210 1,228,809 2,172,782 485,951 3,902,886	790.30 72,965.53 127,984.54 28,629.19 230,490.94
5020 5040 5070 5080 5090 5092 WHSL	DRUGS, CHEMICALS AND ALLIED PRODUCTS GROCERIES AND RELATED PRODUCTS HARDWARE, PLUMBING AND HEATING EQUIP. AND SUPPLIES MACHINERY, EQUIPMENT AND SUPPLIES MISCELLANEOUS WHOLESALERS PETROLEUM AND PETROLEUM PRODUCTS TOT. WHOLESALE TRADE	14 12 69 8 110	417,749 32,398 1,320,488 294,707 2,092,073	154,969 15,872 * 497,891 139,225 812,685	8,899.54 991.97 30,922.62 8,634.42 49,742.11
5200	BUILDING MATERIALS	5	754,932	422,306	26,369.64

PAGE 80 RUN DATE: 10/09/98 RUN NUMBER: 249.00

\* MONTHLY \* \* EDITED \*

# BUSINESS ACTIVITY REPORTED IN SEPTEMBER, 1998

LOCATION : 14-000 VALENCIA COUNTY

SIC CODE		NO. TAX RETURNS	TOTAL REPORTED GROSS RECEIPTS	TAXABLE GROSS RECEIPTS	REPORTED TAX DUE
5300 5310	GENERAL MERCHANDISE, EXCEPT DEPARTMENT STORES DEPARTMENT STORES	29 5	681,163 154,154	567,615	35,329.30
5400	RETAIL FOOD STORES	15	4,850,836	99,929 4,353,031	6,244.67
5510	MOTOR VEHICLE DEALERS	6	234,631	207,071	270,916.22
5540	GASOLINE SERVICE STATIONS	13	250,013	240,384	12,658.54 14,945.19
5592	MOBILE HOME DEALERS	5	836,302	794,061	49,441.94
5599	MISCELLANEOUS VEHICLE AND AUTO ACCESSORY DEALERS	9	790,957	673,529	49,441.94
5600	APPAREL AND ACCESSORY STORES	14	441,221	439,756	27,482.45
5700	FURNITURE, HOME FURNISHINGS AND APPLIANCE STORES	11	229,049	139,717	8,714.56
5800	EATING AND DRINKING PLACES	53	1,792,477	1,758,281	109,777.98
5813	LIQUOR DISPENSERS - BY THE DRINK	14	337,427	336,491	21,014.37
5910	DRUG AND PROPRIETARY STORES		,	000,401	21,014.37
5920	PACKAGE LIQUOR STORES				
5990	MISCELLANEOUS RETAILERS	260	10,616,782	7,656,072	474,203.09
RETL	TOT. RETAIL TRADE	443	23, 146, 823	18,536,226	1,151,706.66
			201110,020	10,000,220	1,151,708.00
6000	BANKS	11	277,619	191,422	11,923.23
6100	CREDIT AGENCIES, EXCEPT BANKS AND S-AND-L ASSOC.			,	.,,020.20
6120	SAVINGS AND LOAN ASSOCIATIONS				
6200	SECUTY. AND COMDTY. BROKERS, DELRS., EXCGS., SERV.				
6300	INSURANCE AGENTS, CARRIERS, BROKERS AND SERVICES	3	31,832	31.832	1,989.50
6510	REAL EST. OPER-LESR-AGT., ETC., AND TITLE ABSTRACT	45	643,764	499, 186	29,767.89
6550	REAL ESTATE SUBDIVIDERS AND DEVELOPERS			,	
6700	HOLDING AND OTHER INVESTMENT COMPANIES	6	361,306	307,114	19,160.82
FIRE	TOT. FINANCE, INSURANCE AND REAL ESTATE	72	1,678,598	1,148,502	69,661.43
					•
7000	HOTELS, MOTELS, TRAILER PARKS AND OTHER LODGING	7	237,538	219,029	13,511.51
7200	PERSONAL SERVICES	83	365,860	347,842	21,618.52
7300	MISCELLANEOUS BUSINESS SERVICES	81	792,839	733,741	45,524.03
7500	AUTOMOBILE RENTAL, REPAIR AND OTHER SERVICES	49	899,044	851,705	52,399.42
7600	MISCELLANEOUS REPAIR SERVICES	25	281,231	222,143	13,093.76
7800	MOTION PICTURE THEATERS AND PRODUCTION				
7900	AMUSEMENT AND RECREATION SERVICES				
8010	PHYSICIANS, DENTISTS AND OTHERS	36	712,715	675,349	42,109.12
8060	HOSPITALS AND OTHER HEALTH SERVICES	11	781,822	, 720,697	45,030.06
8100	LEGAL SERVICES	28	305,889	304,689	19,017.23
8200	EDUCATIONAL SERVICES	5	128,780	6,962	432.92
8600 8900	NONPROFIT MEMBERSHIP ORGANIZATIONS				
	MISCELLANEOUS SERVICES	267	2,213,111	1,565,182	94,856.77
8910 SERV	ENGINEERING AND ARCHITECTURAL SERVICES TOT. SERVICES	4	30,035	30,006	1,735.07
SERV	IUI. SERVICES	599	6,761,524	5,689,982	350,075.21

9999 NONCLASSIFIABLE ESTABLISHMENTS - (SERVICES)

\* MONTHLY \* \* EDITED \*

## BUSINESS ACTIVITY REPORTED IN SEPTEMBER, 1998

LOCATION : 14-000 VALENCIA COUNTY

SIC CODE		NO. TAX RETURNS	TOTAL REPORTED GROSS RECEIPTS	TAXABLE GROSS RECEIPTS	REPORTED TAX DUE
тот-	TOTAL FOR ALL INDUSTRIES IN THIS LOCATION	1,709	51,280,649	36,619,201	2,247,079.02
TEL-	INTERSTATE TELECOMMUNICATIONS	65	251,733	251,636	10,694.51

PAGE 82 RUN DATE: 10/09/98 RUN NUMBER: 249.00

\* MONTHLY \* \* EDITED \*

#### BUSINESS ACTIVITY REPORTED IN SEPTEMBER, 1998

#### LOCATION : 77-000 R & D SERVICES

SIC CODE		NO. TAX RETURNS	TOTAL REPORTED GROSS RECEIPTS	TAXABLE GROSS RECEIPTS	REPORTED TAX DUE
3400 3600 3670 3700 3900 MFG-	PRIMARY METAL INDUST., FABRICATED METAL PRODUCTS ELECTRICAL MACHINERY,EQUIPMENT AND SUPPLIES ELECTRONIC COMPONENTS AND ACCESSORIES TRANSPORTATION EQUIPMENT MISCELLANEOUS MANUFACTURING TOT. MANUFACTURING	7	222,517	35,117	1,755.83
5080 5090 WHSL	MACHINERY, EQUIPMENT AND SUPPLIES MISCELLANEOUS WHOLESALERS TOT. WHOLESALE TRADE				
5599 5990 RETL	MISCELLANEOUS VEHICLE AND AUTO ACCESSORY DEALERS MISCELLANEOUS RETAILERS TOT. RETAIL TRADE	3	69,333	68,034	3,401.69
6300 FIRE	INSURANCE AGENTS, CARRIERS, BROKERS AND SERVICES TOT. FINANCE, INSURANCE AND REAL ESTATE				
7300 7391	MISCELLANEOUS BUSINESS SERVICES COMMERCIAL RESEARCH AND DEVELOPMENT LABORATORIES	10	2,050,300	912,011	45,600.52
8900 8910	MISCELLANEOUS SERVICES ENGINEERING AND ARCHITECTURAL SERVICES	11	579,272	567,518	28,375.90
SERV		25	2,970,716	1,820,672	91,033.60
тот-	TOTAL FOR ALL INDUSTRIES IN THIS LOCATION	38	3,288,163	1,949,419	97,470.98

# TAXATION AND REVENUE DEPARTMENT STATE OF NEW MEXICO COMBINED REVENUE SYSTEM \* MONTHLY \* ANALYSIS OF GROSS RECEIPTS TAX BY STANDARD INDUSTRIAL CLASSIFICATION

\* EDITED \*

# BUSINESS ACTIVITY REPORTED IN SEPTEMBER, 1998

LOCATION : 88-000 OUT-OF-STATE

SIC CODE		NO. TAX RETURNS	TOTAL REPORTED GROSS RECEIPTS	TAXABLE GROSS RECEIPTS	REPORTED TAX DUE
0100 0700 AGRI	AGRICULTURAL PRODUCTION AGRICULTURAL SERVICES TOT. AGRICULTURE				
1310	CRUDE PETROL., NATURAL GAS, NATURAL GAS LIQUIDS	3	11,702,923	1,340,494	67,024.68
1381	OIL AND GAS WELL DRILLING	3	7,053	7,053	352.65
1389	OIL AND GAS FIELD SERVICES, EXCEPT DRILLING	39	4,816,599	927,909	46,395.44
MINE	TOT. MINING	45	16,526,574	2,275,455	113,772.77
1500	GENERAL BUILDING CONTRACTORS	21	1,511,201	915,684	45,784.21
1610	HIGHWAY CONTRACTORS				
1620	NON-BUILDING HEAVY CONTRACTORS, EXCEPT HIGHWAY	70	0.000.010	4 707 000	00 004 44
1700	SPECIAL TRADE CONTRACTORS	72	2,926,913	1,727,682	86,384.14
CONS	TOT. CONTRACT CONSTRUCTION	97	4,861,358	2,790,179	139,508.96
2000	FOOD AND KINDRED PRODUCTS, EXCEPT MEAT PRODUCTS	3	229,824	36,404	1,820.21
2300	APPAREL AND TEXTILE MILL PRODUCTS		,	-	,
2400	LUMBER, WOOD AND PAPER PRODUCTS				
2700	PRINTING AND PUBLISHING	18	1,933,798	628,554	31,427.73
2800	CHEMICALS AND ALLIED PRODUCTS	14	487,223	151,282	7,564.13
2900	PETROLEUM REFINING AND RELATED INDUSTRIES	5	328,800	249,647	12,482.37
3200	STONE, CLAY, GLASS, AND CONCRETE PRODUCTS	4	238,389	110,209	5,510.47
3400	PRIMARY METAL INDUST., FABRICATED METAL PRODUCTS	13	1,226,800	110,319	5,515.94
3500	MACHINERY, EXCEPT ELECTRICAL	12	232,505	44,481	2,224.05
3600	ELECTRICAL MACHINERY, EQUIPMENT AND SUPPLIES	9	4,534,795	2,777,007	138,850.33
3670	ELECTRONIC COMPONENTS AND ACCESSORIES	5	564,849	64,077	3,203.83
3700	TRANSPORTATION EQUIPMENT	5	504,045	04,077	0,200.00
3800	PROF., SCIENTIF., OPTIC., OTHER PRECIS. INSTRUMTS.	6	1,228,934	194,028	9,701,42
		122	11,579,933	3,777,519	188,875.96
3900	MISCELLANEOUS MANUFACTURING	215	23, 150, 589	8,692,152	434,607.65
MFG-	TOT. MANUFACTURING	215	23, 150, 589	0,092,152	434,607.65
4000	RAILROAD TRANSPORTATION	-	004 500	007 400	40.074.00
4100	LOCAL AND HIGHWAY PASSENGER TRANSPORTATION	6	221,599	207,426	10,371.30
4200 4500	MOTOR FREIGHT TRANS., WAREHOUSING, TRANS. SERVICES AIR TRANSPORTATION	33	13,361,249	724,334	36,216.70
4600	PIPELINE TRANSPORTATION				
4810	TELEPHONE AND TELEGRAPH COMMUNICATIONS	25	2,404,512	2,135,778	106,788.90
4830	RADIO AND TELEVISION BROADCASTING		_,, JI	_,,	,
4900	ELECTRIC WATER AND SANITARY SERVICE UTILITIES	7	4,382,024	1,262,159	63,107,94
4900	GAS UTILITIES	4	1,662,330	1, 126, 220	56.310.99
4920 TCU-	TOT. TRANSPORTATION, COMMUNICATIONS AND UTILITIES	81	23,373,284	6,716,678	335,833.95
100-	TOT. TRANSPORTATION, COMMUNICATIONS AND UTILITIES	01	20,070,204	0,710,070	303,030.33
5010	MOTOR VEHICLES AND AUTOMOTIVE EQUIPMENT	57	5,638,177	2,124,562	106,228.13
5020	DRUGS, CHEMICALS AND ALLIED PRODUCTS	49	13,666,927	621,245	31,062.25
					-

PAGE 84 RUN DATE: 10/09/98 RUN NUMBER: 249.00

\* MONTHLY \* \* EDITED \*

# BUSINESS ACTIVITY REPORTED IN SEPTEMBER, 1998

LOCATION : 88-000 OUT-OF-STATE

SIC CODE		NO. TAX RETURNS	TOTAL REPORTED GROSS RECEIPTS	TAXABLE GROSS RECEIPTS	REPORTED TAX DUE
5040	GROCERIES AND RELATED PRODUCTS	37	29,135,646	701,074	35,053.73
5060	ELECTRICAL GOODS AND HOUSEHOLD APPLIANCES	18	7,627,292	1,696,453	84,822.63
5070	HARDWARE, PLUMBING AND HEATING EQUIP. AND SUPPLIES	27	3,601,992	157,404	7,870.18
5080	MACHINERY, EQUIPMENT AND SUPPLIES	71	9,477,933	5.054.942	252,747.10
5090	MISCELLANEOUS WHOLESALERS	401	205,039,495	10.323.318	516, 165.94
5092	PETROLEUM AND PETROLEUM PRODUCTS	30	20.358.725	1.255.633	62,781.62
WHSL	TOT. WHOLESALE TRADE	690	294,546,186	10,323,318 1,255,633 21,934,630	1,096,731.58
5200	BUILDING MATERIALS	22	2,023,613	493,569	24,678.44
5251	HARDWARE STORES	6	609,412	437,599	21,879.94
5252	FARM EQUIPMENT DEALERS	9	788,424	184,971	9,248,52
5300 5310	GENERAL MERCHANDISE, EXCEPT DEPARTMENT STORES DEPARTMENT STORES	9	476,568	437,599 184,971 415,428	20,771.41
5400	RETAIL FOOD STORES	8	534,146	246,544	12,327.23
5510	MOTOR VEHICLE DEALERS	3	9,769	9,280	464.01
5540	GASOLINE SERVICE STATIONS	•	0,700	0,200	464.61
5599	MISCELLANEOUS VEHICLE AND AUTO ACCESSORY DEALERS	18	438,065	352,416	17,620.81
5600	APPAREL AND ACCESSORY STORES	9	329,274	127,354 526,664 160,470	6,367.68
5700	FURNITURE, HOME FURNISHINGS AND APPLIANCE STORES	23	1,910,113	526 664	26,333.19
5800	EATING AND DRINKING PLACES	10	160,473	526,664 160,470	8,023.48
5813	LIQUOR DISPENSERS - BY THE DRINK	12	100,473	160,470	
5910	DRUG AND PROPRIETARY STORES	9	03,992	63,992	4,199.60
5990			3,286,772	1,859,942	92,997.08
	MISCELLANEOUS RETAILERS	772	59,269,320	24,642,986	
RETL	TOT. RETAIL TRADE	915	71,887,055	160,470 83,992 1,859,942 24,642,986 30,792,639	1,539,632.07
6000 6100	BANKS CREDIT AGENCIES, EXCEPT BANKS AND S-AND-L ASSOC.	15	4,688,409	4,208,171	210,408.55
6120	SAVINGS AND LOAN ASSOCIATIONS	3	81,635	4,022	201.10
6200	SECUTY. AND COMDTY. BROKERS, DELRS., EXCGS., SERV.	_	-		
6300	INSURANCE AGENTS, CARRIERS, BROKERS AND SERVICES	9	95,843	95,843	
6510 6550	REAL EST. OPER-LESR-AGT., ETC., AND TITLE ABSTRACT REAL ESTATE SUBDIVIDERS AND DEVELOPERS	20	1,393,829	1,284,931	64,246.54
6700	HOLDING AND OTHER INVESTMENT COMPANIES	4	641,124	77,699	3,884.97
FIRE	TOT. FINANCE, INSURANCE AND REAL ESTATE	56	7,646,404	6,378,537	318,926.86
7000	HOTELS, MOTELS, TRAILER PARKS AND OTHER LODGING	8	463,526	463,526	23,176.28
7200	PERSONAL SERVICES	21	156,723	145,069	7,253.48
7300	MISCELLANEOUS BUSINESS SERVICES	192	16,506,382	9,182,492	459,124.68
7500	AUTOMOBILE RENTAL, REPAIR AND OTHER SERVICES	66	5,622,052	5,065,889	253,294.42
7600	MISCELLANEOUS REPAIR SERVICES	32	16,506,382 5,622,052 39,393,999	593,707	29,685.39
7800 7900	MOTION PICTURE THEATERS AND PRODUCTION AMUSEMENT AND RECREATION SERVICES				
8010	PHYSICIANS, DENTISTS AND OTHERS	9	178,368	160,021	8,001.06
8060	HOSPITALS AND OTHER HEALTH SERVICES	7	196,724	188,054	9,402.70
		,	100,724	100,004	0,402.70

\* MONTHLY \* \* EDITED \*

# BUSINESS ACTIVITY REPORTED IN SEPTEMBER, 1998

LOCATION : 88-000 OUT-OF-STATE

SIC CODE		NO. TAX RETURNS	TOTAL REPORTED GROSS RECEIPTS	TAXABLE GROSS RECEIPTS	REPORTED TAX DUE
8100 8200 8600 8900 8910 SERV	LEGAL SERVICES EDUCATIONAL SERVICES NONPROFIT MEMBERSHIP ORGANIZATIONS MISCELLANEOUS SERVICES ENGINEERING AND ARCHITECTURAL SERVICES TOT. SERVICES	3 4 5 531 22 903	490,956 23,562 456,990 26,162,568 1,125,535 90,873,189	480,844 20,616 291,357 19,781,099 1,047,923 37,445,099	24,042.18 1,030.81 14,567.83 989,054.98 52,396.12 1,872,255.05
9300 GOVT	LOCAL GOVERNMENT - COUNTIES TOT. GOVERNMENT				
9999	NONCLASSIFIABLE ESTABLISHMENTS - (SERVICES)	6	43,055	30,549	1,527.44
тот-	TOTAL FOR ALL INDUSTRIES IN THIS LOCATION	3,014	533,309,616	117,073,108	5,853,655.80
TEL-	INTERSTATE TELECOMMUNICATIONS	24	1,735,301	1,674,365	71,273.39

\* MONTHLY \* \* EDITED \*

# BUSINESS ACTIVITY REPORTED IN SEPTEMBER, 1998

# LOCATION : 44-000 LEASED VEHICLES

SIC CODE		NO. TAX RETURNS	TOTAL REPORTED GROSS RECEIPTS	TAXABLE GROSS RECEIPTS	REPORTED TAX DUE
4200 TCU-	MOTOR FREIGHT TRANS., WAREHOUSING, TRANS. SERVICES TOT. TRANSPORTATION, COMMUNICATIONS AND UTILITIES				
5010 5080 5090 WHSL	MOTOR VEHICLES AND AUTOMOTIVE EQUIPMENT MACHINERY, EQUIPMENT AND SUPPLIES MISCELLANEOUS WHOLESALERS TOT. WHOLESALE TRADE	3	1,658,732-	1,658,732-	<b>20 000 00</b>
5510 5990 RETL	MOTOR VEHICLE DEALERS MISCELLANEOUS RETAILERS TOT. RETAIL TRADE	8 0 8	33,061 253,489- 220,428-	33,061 253,489- 220,428-	82,936.60- 1,653.08 12,674.45- 11,021.37-
6100 6200 FIRE	CREDIT AGENCIES, EXCEPT BANKS AND S-AND-L ASSOC. SECUTY. AND COMDTY. BROKERS, DELRS., EXCGS., SERV. TOT. FINANCE, INSURANCE AND REAL ESTATE				
7500 8900 SERV	AUTOMOBILE RENTAL, REPAIR AND OTHER SERVICES MISCELLANEOUS SERVICES TOT. SERVICES	13 10 23	9,892,749 2,308,341 12,201,090	9,833,109 2,308,341 12,141,450	491,655.46 115,417.06 607,072.52
TOT-	TOTAL FOR ALL INDUSTRIES IN THIS LOCATION	37	10,330,938	10,271,298	513,564.93

PAGE 86 RUN DATE: 10/09/98 RUN NUMBER: 249.00

#### TAXATION AND REVENUE DEPARTMENT STATE OF NEW MEXICO COMBINED REVENUE SYSTEM \* MONTHLY \* ANALYSIS OF GROSS RECEIPTS TAX BY STANDARD INDUSTRIAL CLASSIFICATION

PAGE 87 RUN DATE: 10/09/98 RUN NUMBER: 249.00

\* EDITED \*

## BUSINESS ACTIVITY REPORTED IN SEPTEMBER, 1998

#### LOCATION : 55-000 GOVERNMENTAL GRS

SIC CODE		NO. TAX RETURNS	TOTAL REPORTED GROSS RECEIPTS	TAXABLE GROSS RECEIPTS	REPORTED TAX DUE
1500 1620 1700 CONS	GENERAL BUILDING CONTRACTORS NON-BUILDING HEAVY CONTRACTORS, EXCEPT HIGHWAY SPECIAL TRADE CONTRACTORS TOT. CONTRACT CONSTRUCTION	6 1 1	27,091 59,996	11,422 44,198	642.49 2,477.68
3600 MFG-	ELECTRICAL MACHINERY,EQUIPMENT AND SUPPLIES Tot. Manufacturing				
4810 4830 4900 4920 TCU-	TELEPHONE AND TELEGRAPH COMMUNICATIONS RADIO AND TELEVISION BROADCASTING ELECTRIC WATER AND SANITARY SERVICE UTILITIES GAS UTILITIES TOT. TRANSPORTATION, COMMUNICATIONS AND UTILITIES	43 16 62	2,224,715 120,220 2,367,312	2,084,048 38,180 2,144,606	104,898.59 2,147.62 108,304.95
5070 5090 WHSL	HARDWARE, PLUMBING AND HEATING EQUIP. AND SUPPLIES MISCELLANEOUS WHOLESALERS TOT. WHOLESALE TRADE				
5310 5400 5510 5540 5800 5813	DEPARTMENT STORES RETAIL FOOD STORES MOTOR VEHICLE DEALERS GASOLINE SERVICE STATIONS EATING AND DRINKING PLACES LIQUOR DISPENSERS - BY THE DRINK	11	6,684	6,684	6,683.68
5990 RETL	MISCELLANEOUS RETAILERS TOT. RETAIL TRADE	9 27	379,796 937,782	326,887 746,768	16,678.03 46,604.10
6000	BANKS			,	,
6510 6550	REAL EST. OPER-LESR-AGT., ETC., AND TITLE ABSTRACT REAL ESTATE SUBDIVIDERS AND DEVELOPERS	5	11,767	11,767	661.91
FIRE	TOT. FINANCE, INSURANCE AND REAL ESTATE	8	26,819	26,819	1,508.56
7000 7200	HOTELS, MOTELS, TRAILER PARKS AND OTHER LODGING PERSONAL SERVICES				
7300 7500	MISCELLANEOUS BUSINESS SERVICES AUTOMOBILE RENTAL, REPAIR AND OTHER SERVICES	4 17	33,656 535,181	10,036 534,281	564.52 492,522.87
7600 7900 8200	MISCELLANEOUS REPÁIR SERVICES AMUSEMENT AND RECREATION SERVICES EDUCATIONAL SERVICES	3	28,329	4,225	492,522.87 237.63
8600 8900	NONPROFIT MEMBERSHIP ORGANIZATIONS MISCELLANEOUS SERVICES	15	381.742	381,391	135,481.56
SERV	TOT. SERVICES	46	1,246,641	1,174,780	642,127.04



RT NO. 080

# TAXATION AND REVENUE DEPARTMENT STATE OF NEW MEXICO COMBINED REVENUE SYSTEM

PAGE 88 RUN DATE: 10/09/98 RUN NUMBER: 249.00

\* EDITED \*

# \* MONTHLY \* ANALYSIS OF GROSS RECEIPTS TAX BY STANDARD INDUSTRIAL CLASSIFICATION

# BUSINESS ACTIVITY REPORTED IN SEPTEMBER, 1998

OCATION : 55-000 GOVERNMENTAL GRS

IC ODE		NO. TAX RETURNS	TOTAL REPORTED GROSS RECEIPTS	TAXABLE GROSS RECEIPTS	REPORTED TAX DUE
100	FEDERAL GOVERNMENT - ALL OTHER				
200	STATE GOVT EXCLUDE EDUCATION AND INSTITUTIONS	12	1,355,563	791,598	39,579.94
282	STATE GOVERNMENT - EDUCATIONAL INSTITUTIONS	10	5,242,243	4,144,880	207,243.96
300	LOCAL GOVERNMENT - COUNTIES	14	1,925,263	1,551,200	77,559.98
393	LOCAL GOVERNMENT - MUNICIPALITIES	46	23,296,829	22,362,309	1,118,115.47
395	LOCAL GOVERNMENT - SCHOOL DISTRICTS				
OVT	TOT. GOVERNMENT	85	33,250,988	30,163,298	1,508,164.90
999	NONCLASSIFIABLE ESTABLISHMENTS - (SERVICES)	9	370,929	370,885	18,544.26
от-	TOTAL FOR ALL INDUSTRIES IN THIS LOCATION	255	38,272,360	34,682,500	2,328,346.69
EL-	INTERSTATE TELECOMMUNICATIONS	1	1,018	1,018	43.25

\* MONTHLY \* \* EDITED \*

# BUSINESS ACTIVITY REPORTED IN SEPTEMBER, 1998

#### LOCATION : 02-100 ALBUQUERQUE

SIC CODE		NO. TAX RETURNS	TOTAL REPORTED GROSS RECEIPTS	TAXABLE GROSS RECEIPTS	REPORTED TAX DUE
0100 0700 AGRI	AGRICULTURAL PRODUCTION AGRICULTURAL SERVICES TOT. AGRICULTURE	4 24 28	30,574 1,196,800 1,227,374	10,076 996,492 1,006,568	585.65 57,921.11 58,506.76
1094 1310 1381 1389	URANIUM CRUDE PETROL., NATURAL GAS, NATURAL GAS LIQUIDS OIL AND GAS WELL DRILLING OIL AND GAS FIELD SERVICES, EXCEPT DRILLING	3	25.252	00.040	1,292.81
MINE	TOT. MINING	3 7	25,353 89,538	22,242 66,091	3,841.53
1500 1610 1620 1700 CONS	GENERAL BUILDING CONTRACTORS HIGHWAY CONTRACTORS NON-BUILDING HEAVY CONTRACTORS, EXCEPT HIGHWAY SPECIAL TRADE CONTRACTORS TOT. CONTRACT CONSTRUCTION	625 9 11 900 1,545	75,256,843 4,553,256 1,163,141 53,739,682 134,712,922	54,490,022 2,759,284 998,718 20,606,398 78,854,422	
2000 2010	FOOD AND KINDRED PRODUCTS, EXCEPT MEAT PRODUCTS MEAT PACKING AND OTHER MEAT PRODUCTS	12	7,669,902	960,660	55,838.37
2300	APPAREL AND TEXTILE MILL PRODUCTS	12	1,947,287	175,253	10,186.58
2400	LUMBER, WOOD AND PAPER PRODUCTS	4 1	1,947,287 4,889,891 16,353,123	213,831	12,428.92
2700	PRINTING AND PUBLISHING	88	16,353,123	12,110,030	703,930.68
2800 2900	CHEMICALS AND ALLIED PRODUCTS PETROLEUM REFINING AND RELATED INDUSTRIES	3	27,433	19,758	1,148.44
3200	STONE, CLAY, GLASS, AND CONCRETE PRODUCTS	14 41	3,428,984	137,562	7,995.76
3400	PRIMARY METAL INDUST., FABRICATED METAL PRODUCTS	41	4,746,628	742,404	43,152.24
3500	MACHINERY, EXCEPT ELECTRICAL	11	3,416,713	365,507	21,245.10
3600	ELECTRICAL MACHINERY, EQUIPMENT AND SUPPLIES	12	7,278,309	6,528,877	379,490.97
3670	ELECTRONIC COMPONENTS AND ACCESSORIES	14	2,023,441	411,547	23,921.17
3700	TRANSPORTATION EQUIPMENT	8	669,738	411,547 294,487 437,168 4,229,062	17,117.06
3800	PROF., SCIENTIF., OPTIC., OTHER PRECIS. INSTRUMTS.	15	29,067,380	437,168	25,410.39
3900	MISCELLANEOUS MANUFACTURING	405	55,678,791	4,229,062	245,758.60
MFG-	TOT. MANUFACTURING	679	138,580,169	27,642,402	1,606,658.91
4100	LOCAL AND HIGHWAY PASSENGER TRANSPORTATION	24	2,137,942	1,759,855	102,216.60
4200	MOTOR FREIGHT TRANS., WAREHOUSING, TRANS. SERVICES	56	4,047,602	1,281,813	74,419.10
4500 4600	AIR TRANSPORTATION PIPELINE TRANSPORTATION	13	662,820	268,003	15,577.67
4810	TELEPHONE AND TELEGRAPH COMMUNICATIONS	64	18,917,768	18,456,283	1,072,693.41
4830	RADIO AND TELEVISION BROADCASTING	29	6,285,549	1,419,576	82,512.83
4900	ELECTRIC WATER AND SANITARY SERVICE UTILITIES	-	4 470 004	0 007 407	
4920 TCU-	GAS UTILITIES TOT. TRANSPORTATION, COMMUNICATIONS AND UTILITIES	7 201	4,173,364 77,579,976	3,807,107 52,372,690	221,288.08 3,043,923.32
	TOT. TRANSFORTATION, COMMUNICATIONS AND UTILITIES	201	11,518,876	52,372,690	3,043,923.32
5010	MOTOR VEHICLES AND AUTOMOTIVE EQUIPMENT	44	8,975,244	1,592,213	92,548.89

\* MONTHLY \* \* EDITED \*

#### BUSINESS ACTIVITY REPORTED IN SEPTEMBER, 1998

LOCATION : 02-100 ALBUQUERQUE

SIC CODE		NO. TAX RETURNS	TOTAL REPORTED GROSS RECEIPTS	TAXABLE GROSS RECEIPTS	REPORTED TAX DUE
5020 5040 5060 5070 5080 5090 5092 WHSL	DRUGS, CHEMICALS AND ALLIED PRODUCTS GROCERIES AND RELATED PRODUCTS ELECTRICAL GOODS AND HOUSEHOLD APPLIANCES HARDWARE, PLUMBING AND HEATING EQUIP. AND SUPPLIES MACHINERY, EQUIPMENT AND SUPPLIES MISCELLANEOUS WHOLESALERS PETROLEUM AND PETROLEUM PRODUCTS TOT. WHOLESALE TRADE	23 52 41 96 557 13 868	1,854,102 29,000,755 12,352,977 17,465,767 15,507,004 112,003,935 2,520,603 199,680,387	674,902 2,534,680 1,134,157 2,223,094 8,350,870 32,048,296 1,366,609 49,924,821	39,228.67 147,328.26 65,922.86 129,217.34 485,394.32 1,862,807.10 79,434.11 2,901.881.55
5200 5251 5252	BUILDING MATERIALS HARDWARE STORES FARM EQUIPMENT DEALERS	33 17	13,287,536	5,826,750	
5300 5310 5400 5510 5540 5592	GENERAL MERCHANDISE, EXCEPT DEPARTMENT STORES DEPARTMENT STORES RETAIL FOOD STORES MOTOR VEHICLE DEALERS GASOLINE SERVICE STATIONS MOBILE HOME DEALERS	73 16 116 50 38 17	8,706,441 30,757,618 49,803,424 13,563,854 3,303,646 5,771,817 11,431,882 16,123,385 18,513,784 36,261,576 5,620,241 14,014,085	6,775,656 29,336,688 45,446,535 7,125,924 2,564,589 4,680,660	393,858.91 1,705,995.58 2,641,579.80 414,192.04 149,066.74 272,063.39
5599 5600 5700 5800 5813	MISCELLANEOUS VEHICLE AND AUTO ACCESSORY DEALERS APPAREL AND ACCESSORY STORES FURNITURE, HOME FURNISHINGS AND APPLIANCE STORES FATING AND DRINKING PLACES	96 169 97 493	11,431,882 16,123,385 18,513,784 36,261,576 5,620,241	8,615,311 15,171,193 13,770,348 35,605,820 5,589,449 11,864,617	500,764.92 881,820.73 800,401,53
5910 5920 5990 RETL	LIQUOR DISPENSERS - BY THE DRINK DRUG AND PROPRIETARY STORES PACKAGE LIQUOR STORES MISCELLANEOUS RETAILERS TOT. RETAIL TRADE	19 1,748 3,046	172,706,755 402,639,433	120,777,475 314,748,258	7,019,848.97 18,295,155.24
6000 6100 6200 6300 6510 6550 6700 FIRE	BANKS CREDIT AGENCIES, EXCEPT BANKS AND S-AND-L ASSOC. SAVINGS AND LOAN ASSOCIATIONS SECUTY. AND COMDTY. BROKERS, DELRS., EXCGS., SERV. INSURANCE AGENTS, CARRIERS, BROKERS AND SERVICES REAL EST. OPER-LESR-AGT., ETC., AND TITLE ABSTRACT REAL ESTATE SUBDIVIDERS AND DEVELOPERS HOLDING AND OTHER INVESTMENT COMPANIES TOT. FINANCE, INSURANCE AND REAL ESTATE	17 21 57 328 29 34 520	6,217,168 1,323,117 84,947 1,705,283 2,247,948 16,809,470 1,672,272 14,758,731 44,818,936	4,787,914 972,414 12,530 1,671,999 1,575,629 10,144,791 1,307,746 1,827,007 22,300,031	589,620.71 76,012.72 106,194.80
7000 7200 7300 7391 7500 7600	HOTELS, MOTELS, TRAILER PARKS AND OTHER LODGING PERSONAL SERVICES MISCELLANEOUS BUSINESS SERVICES COMMERCIAL RESEARCH AND DEVELOPMENT LABORATORIES AUTOMOBILE RENTAL, REPAIR AND OTHER SERVICES MISCELLANEOUS REPAIR SERVICES	119 936 1,513 18 352 221	15,359,957 11,557,494 85,409,735 4,083,660 21,980,559 4,121,625	14,625,231 11,165,643 51,621,651 1,362,321 19,352,319 2,735,189	850,091.53 648,974.05 3,000,249.43 79,184.93 1,124,835.27 158,794.36

\_

# BUSINESS ACTIVITY REPORTED IN SEPTEMBER, 1998

SIC CODE		NO. TAX RETURNS	TOTAL REPORTED GROSS RECEIPTS	TAXABLE GROSS RECEIPTS	REPORTED TAX DUE
7800 7900 8010	MOTION PICTURE THEATERS AND PRODUCTION AMUSEMENT AND RECREATION SERVICES PHYSICIANS, DENTISTS AND OTHERS	24 50 678	2,553,537 4,452,045	2,296,332 2,959,724	133,474.31 172,033.93
8060 8100	HOSPITALS AND OTHER HEALTH SERVICES Legal services	170 695	27,542,540 18,756,823 24,115,706	26,390,923 16,532,684 23,568,238	1,533,736.07 960,838.60 1,369,804.94
8200 8600 8900	EDUCATIONAL SERVICES NONPROFIT MEMBERSHIP ORGANIZATIONS MISCELLANEOUS SERVICES	88 31 2,115	2,475,609 1,105,338 97,136,883	2,097,959 1,032,503 62,427,652	121,897.11 60,014.23 3,628,131.05
8910 SERV	ENGINEERING AND ARCHITECTURAL SERVICES TOT. SERVICES	208 7,218	18,627,890 339,279,402	9,278,151 247,446,519	539,292.54 14,381,352.35
9200 9300 GDVT	STATE GOVT EXCLUDE EDUCATION AND INSTITUTIONS LOCAL GOVERNMENT - COUNTIES TOT. GOVERNMENT	3	9,838	7,788	452.66
9999	NONCLASSIFIABLE ESTABLISHMENTS - (SERVICES)	39	4,640,265	2,574,685	149,653.58
TOT-	TOTAL FOR ALL INDUSTRIES IN THIS LOCATION	14,154	1,343,258,239	796,944,275	46,320,716.35
TEL-	INTERSTATE TELECOMMUNICATIONS	. 26	4,665,456	4,653,068	197,755.40

۲

\* MONTHLY \* \* EDITED \*

# BUSINESS ACTIVITY REPORTED IN SEPTEMBER, 1998

#### LOCATION : 02-200 LOS RANCHOS DE ALB

SIC CODE		NO. TAX RETURNS	TOTAL REPORTED GROSS RECEIPTS	TAXABLE GROSS RECEIPTS	REPORTED TAX DUE
1500 1700 CONS	GENERAL BUILDING CONTRACTORS SPECIAL TRADE CONTRACTORS TDT. CONTRACT CONSTRUCTION	28 14 42	507,609 316,482 824,091	338,558 180,789 519,347	19,890.30 10,621.34 30,511.64
2000 2400 2700 2900 3400 3600	FOOD AND KINDRED PRODUCTS, EXCEPT MEAT PRODUCTS LUMBER, WOOD AND PAPER PRODUCTS PRINTING AND PUBLISHING PETROLEUM REFINING AND RELATED INDUSTRIES PRIMARY METAL INDUST., FABRICATED METAL PRODUCTS ELECTRICAL MACHINERY, EQUIPMENT AND SUPPLIES				
3900	MISCELLANEOUS MANUFACTURING	9	68,560	20,508	1,204.87
MFG-	TOT. MANUFACTURING	18	325,042	184,339	10,829.94
4810 4900 4920	TELEPHONE AND TELEGRAPH COMMUNICATIONS ELECTRIC WATER AND SANITARY SERVICE UTILITIES GAS UTILITIES	9	86,655	86,655	5,090.97
TCU-	TOT. TRANSPORTATION, COMMUNICATIONS AND UTILITIES	18	243,725	241,691	14,199.34
5010 5090 WHSL	MOTOR VEHICLES AND AUTOMOTIVE EQUIPMENT MISCELLANEOUS WHOLESALERS TOT. WHOLESALE TRADE				
5251	HARDWARE STORES				
5300 5310	GENERAL MERCHANDISE, EXCEPT DEPARTMENT STORES DEPARTMENT STORES	3	107,338	51,836	3,045.37
5400	RETAIL FOOD STORES	4	175,688	174,237	10,236,42
5540	GASOLINE SERVICE STATIONS	3	29,020	28,879	1,696.61
5599	MISCELLANEOUS VEHICLE AND AUTO ACCESSORY DEALERS				·
5600	APPAREL AND ACCESSORY STORES	4	379,668	353,440	20,764.61
5700 5800	FURNITURE, HOME FURNISHINGS AND APPLIANCE STORES EATING AND DRINKING PLACES	10	COC 404	FF0 040	
5813	LIQUOR DISPENSERS - BY THE DRINK	10	606,431	559,613	32,877.26
5910	DRUG AND PROPRIETARY STORES	3	119,166	67,743	3,979.92
5990	MISCELLANEOUS RETAILERS	31	916,792	* 768,777	45,165.63
RETL	TOT. RETAIL TRADE	63	2,609,556	2,271,131	133,428.89
			_,,	_,,	,
6000	BANKS				
6100	CREDIT AGENCIES, EXCEPT BANKS AND S-AND-L ASSOC.	_			
6510 6550 6700	REAL EST. OPER-LESR-AGT., ETC., AND TITLE ABSTRACT REAL ESTATE SUBDIVIDERS AND DEVELOPERS HOLDING AND OTHER INVESTMENT COMPANIES	6	49,996	35,677	2,096.01
FIRE	TOT. FINANCE, INSURANCE AND REAL ESTATE	10	462,847	355,594	20,891.15

PAGE 92 RUN DATE: 10/09/98 RUN NUMBER: 249.00

\* MONTHLY \* \* EDITED \*

# BUSINESS ACTIVITY REPORTED IN SEPTEMBER, 1998

#### LOCATION : 02-200 LOS RANCHOS DE ALB

SIC CODE		NO. TAX RETURNS	TOTAL REPORTED GROSS RECEIPTS	TAXABLE GROSS RECEIPTS	REPORTED TAX DUE
7000 7200 7500 7500 8010 8060 8100 8200 8200 8900 SERV	HOTELS, MOTELS, TRAILER PARKS AND OTHER LODGING PERSONAL SERVICES MISCELLANEOUS BUSINESS SERVICES AUTOMOBILE RENTAL, REPAIR AND OTHER SERVICES MISCELLANEOUS REPAIR SERVICES PHYSICIANS, DENTISTS AND OTHERS HOSPITALS AND OTHER HEALTH SERVICES LEGAL SERVICES EDUCATIONAL SERVICES MISCELLANEOUS SERVICES TOT. SERVICES	4 17 9 7 7 3 5 33 88	28,345 112,472 66,190 171,351 86,135 93,133 45,603 402,641 1,064,923	17,545 110,612 25,973 164,078 34,730 93,133 20,695 252,498 778,317	1,030.78 6,498.44 1,525.94 9,639.59 2,040.38 5,471.57 1,215.82 14,834.28 45,726.15
9999 TOT-	NONCLASSIFIABLE ESTABLISHMENTS - (SERVICES) TOTAL FOR ALL INDUSTRIES IN THIS LOCATION	245	6,581,461	4,465,023	262,320.09
TEL-	INTERSTATE TELECOMMUNICATIONS	9	22,191	22,191	943.11

PAGE 94 RUN DATE: 10/09/98 RUN NUMBER: 249.00

\* MONTHLY \* \* EDITED \*

# BUSINESS ACTIVITY REPORTED IN SEPTEMBER, 1998

LOCATION : 02-318 TIJERAS

SIC CODE		ND. TAX RETURNS	TOTAL REPORTED GROSS RECEIPTS	TAXABLE GROSS RECEIPTS	REPORTED TAX DUE
1500 1620	GENERAL BUILDING CONTRACTORS NON-BUILDING HEAVY CONTRACTORS, EXCEPT HIGHWAY				
1700 CONS	SPECIAL TRADE CONTRACTORS TOT. CONTRACT CONSTRUCTION	30 60	225,293 836,665	171,844 747,542	9,881.06 42,983.69
3400 3600	PRIMARY METAL INDUST., FABRICATED METAL PRODUCTS ELECTRICAL MACHINERY,EQUIPMENT AND SUPPLIES				
3900	MISCELLANEOUS MANUFACTURING	3	13,431	13,380	769.34
MFG-	TOT. MANUFACTURING	7	220,032	194,063	11,158.63
4200	MOTOR FREIGHT TRANS., WAREHOUSING, TRANS. SERVICES				
4810 4900	TELEPHONE AND TELEGRAPH COMMUNICATIONS ELECTRIC WATER AND SANITARY SERVICE UTILITIES	22	79,157	74,243	4,268.96
4920	GAS UTILITIES	7	1,682	1,543	88.71
TCU-	TOT. TRANSPORTATION, COMMUNICATIONS AND UTILITIES	32	231,180	221,248	12,721.74
5040	GROCERIES AND RELATED PRODUCTS				
5080	MACHINERY, EQUIPMENT AND SUPPLIES	_			
5090	MISCELLANEOUS WHOLESALERS	7	54,680	1,288	74.04
WHSL	TOT. WHOLESALE TRADE	11	112,803	1,495	85.95
5200 5300	BUILDING MATERIALS		40.057	10.010	
5310	GENERAL MERCHANDISE, EXCEPT DEPARTMENT STORES DEPARTMENT STORES	3	13,257	13,242	761.41
5400	RETAIL FOOD STORES	3	49,403	33,163	1,906.87
5700 5800	FURNITURE, HOME FURNISHINGS AND APPLIANCE STORES EATING AND DRINKING PLACES				
5813	LIQUOR DISPENSERS - BY THE DRINK				
5990	MISCELLANEOUS RETAILERS	25	126,166	120,086	6,904.92
RETL	TOT. RETAIL TRADE	38	289,003	266,667	15,333.37
6000	BANKS				
6200	SECUTY. AND COMDTY. BROKERS, DELRS., EXCGS., SERV.				
6510	REAL EST. OPER-LESR-AGT., ETC., AND TITLE ABSTRACT	_			
FIRE	TOT. FINANCE, INSURANCE AND REAL ESTATE	8	96,077	82,560	4,747.24
7000 7200	HOTELS, MOTELS, TRAILER PARKS AND OTHER LODGING PERSONAL SERVICES				
7300 7391	MISCELLANEOUS BUSINESS SERVICES	21	109,012	63,822	3,669.77
7500	COMMERCIAL RESEARCH AND DEVELOPMENT LABORATORIES AUTOMOBILE RENTAL, REPAIR AND OTHER SERVICES	4	26,352	20,201	1,161.58
8010	PHYSICIANS, DENTISTS AND OTHERS				

\* MONTHLY \* \* EDITED \*

# BUSINESS ACTIVITY REPORTED IN SEPTEMBER, 1998

LOCATI	ION : 02-318 TIJERAS				
SIC CODE		NO. TAX RETURNS	TOTAL REPORTED GROSS RECEIPTS	TAXABLE GROSS RECEIPTS	REPORTED TAX DUE
8060 8100 8600	HOSPITALS AND OTHER HEALTH SERVICES LEGAL SERVICES NONPROFIT MEMBERSHIP ORGANIZATIONS	8	150,066	28,019	1,611.07
8900 8910 SERV	MISCELLANEOUS SERVICES ENGINEERING AND ARCHITECTURAL SERVICES TOT. SERVICES	35 5 81	314,718 25,070 723,627	157,073 23,477 382,758	9,031.72 1,349.91 22,008.62
тот-	TOTAL FOR ALL INDUSTRIES IN THIS LOCATION	237	2,509,387	1,896,333	109,039.24
TEL-	INTERSTATE TELECOMMUNICATIONS	18	26,624	26,366	1,120.55

\* MONTHLY \* \* EDITED \*

# BUSINESS ACTIVITY REPORTED IN SEPTEMBER, 1998

NO. TAX

RETURNS

12

TOTAL REPORTED

GROSS RECEIPTS

172,015

TAXABLE

GROSS RECEIPTS

159,689

LOCATIO	ON : 02-417 CORRALES
SIC CODE	
0100 0700 AGRI	AGRICULTURAL PRODUCTION AGRICULTURAL SERVICES TOT. AGRICULTURE
1500 1700 CONS	GENERAL BUILDING CONTRACTORS SPECIAL TRADE CONTRACTORS TOT. CONTRACT CONSTRUCTION
2400	

1700 CONS	SPECIAL TRADE CONTRACTORS TOT. CONTRACT CONSTRUCTION	16 28	156,844 328,859	57,902	3,546.52 13,327.49
2400 3400 3600	LUMBER, WODD AND PAPER PRODUCTS PRIMARY METAL INDUST., FABRICATED METAL PRODUCTS ELECTRICAL MACHINERY,EQUIPMENT AND SUPPLIES				
3900 MFG-	MISCELLANEOUS MANUFACTURING TOT. MANUFACTURING	3 7	62,576 95,533	532 33,489	32.59
			33,333	33,469	2,051.21
4810 4900 4920	TELEPHONE AND TELEGRAPH COMMUNICATIONS ELECTRIC WATER AND SANITARY SERVICE UTILITIES GAS UTILITIES	14	24,485	23,358	1,430.11
TCU-	TOT. TRANSPORTATION, COMMUNICATIONS AND UTILITIES	22	30,569	29,428	1,801.87
5040 5070 5090	GROCERIES AND RELATED PRODUCTS HARDWARE, PLUMBING AND HEATING EQUIP. AND SUPPLIES MISCELLANEOUS WHOLESALERS				
WHSL	TOT. WHOLESALE TRADE	10	17,682	14,660	897.94
5200 5300 5310 5600	BUILDING MATERIALS GENERAL MERCHANDISE, EXCEPT DEPARTMENT STORES DEPARTMENT STORES APPAREL AND ACCESSORY STORES	4	7,237	7,215	441.92
5700 5800	FURNITURE, HOME FURNISHINGS AND APPLIANCE STORES EATING AND DRINKING PLACES				
5990 RETL	MISCELLANEOUS RETAILERS TOT. RETAIL TRADE	19 29	210,979 265,299	104,644 157,363	6,409.42 9,638.45
6000 6510 6700 FIRE	BANKS REAL EST. OPER-LESR-AGT., ETC., AND TITLE ABSTRACT HOLDING AND OTHER INVESTMENT COMPANIES TOT. FINANCE, INSURANCE AND REAL ESTATE				
7200 7300 7500 7600 7800	PERSONAL SERVICES MISCELLANEOUS BUSINESS SERVICES AUTOMOBILE RENTAL, REPAIR AND OTHER SERVICES MISCELLANEOUS REPAIR SERVICES MOTION PICTURE THEATERS AND PRODUCTION	6	46,321	41,382	2,534.64

7800 MOTION PICTURE THEATERS AND PRODUCTION REPORTED

9,780.97

TAX DUE

. . . . . . . . . .

#### TAXATION AND REVENUE DEPARTMENT STATE OF NEW MEXICO COMBINED REVENUE SYSTEM ANALYSIS OF GROSS RECEIPTS TAX BY STANDARD INDUSTRIAL CLASSIFICATION

\* MONTHLY \* \* EDITED \*

BUSINESS ACTIVITY REPORTED IN SEPTEMBER, 1998

LOCA	TION : 02-417 CORRALES				
SIC CODE		NO. TAX RETURNS	TOTAL REPORTED GROSS RECEIPTS	TAXABLE GROSS RECEIPTS	REPORTED TAX DUE
8100 8200 8900 8910	DEDUCATIONAL SERVICES MISCELLANEOUS SERVICES	3 25	106,689 111,194	106,624 77,194	6,530.70 4,728.17
SERV		43	306,344	242,612	14,860.00
TOT-	TOTAL FOR ALL INDUSTRIES IN THIS LOCATION	146	926,650	577,484	35,370.31
TEL-	INTERSTATE TELECOMMUNICATIONS	5	14,414	14,414	612.58

\* MONTHLY \* \* EDITED \*

# BUSINESS ACTIVITY REPORTED IN SEPTEMBER, 1998

# LOCATION : 02-555 STATE FAIRGROUNDS

SIC		NO. TAX	TOTAL REPORTED	TAXABLE	REPORTED
CODE		RETURNS	GROSS RECEIPTS	GROSS RECEIPTS	TAX DUE
3900	MISCELLANEOUS MANUFACTURING	8	13,729	9,468	508.91
MFG-	TOT. MANUFACTURING	8	13,729	9,468	508.91
5090	MISCELLANEOUS WHOLESALERS	3	935	935	50.26
WHSL	TOT. WHOLESALE TRADE	3	935	935	50.26
5300 5400 5800 5813	GENERAL MERCHANDISE, EXCEPT DEPARTMENT STORES RETAIL FOOD STORES EATING AND DRINKING PLACES LIQUOR DISPENSERS - BY THE DRINK	6	43,079	43,079	2,315.49
5990	MISCELLANEOUS RETAILERS	27	110,008	110,008	5,912.92
RETL	TOT. RETAIL TRADE	37	180,827	180,827	9,719.47
7200 8900 8910	PERSONAL SERVICES MISCELLANEOUS SERVICES ENGINEERING AND ARCHITECTURAL SERVICES	4	3,366	3,366	180.91
SERV	TOT. SERVICES	7	397,823	397,823	21,382.98
9200	STATE GOVT EXCLUDE EDUCATION AND INSTITUTIONS	7	7,716	7,272	390.85
GOVT	TOT. GOVERNMENT	7	7,716	7,272	390.85
TOT-	TOTAL FOR ALL INDUSTRIES IN THIS LOCATION	62	601,030	596,325	32,052.47
TEL-	INTERSTATE TELECOMMUNICATIONS	1	6,369	6,369	270.69

#### TAXATION AND REVENUE DEPARTMENT STATE OF NEW MEXICO COMBINED REVENUE SYSTEM \* MONTHLY \* ANALYSIS OF GROSS RECEIPTS TAX BY STANDARD INDUSTRIAL CLASSIFICATION

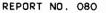
PAGE 99 RUN DATE: 10/09/98 RUN NUMBER: 249.00

\* EDITED \*

# BUSINESS ACTIVITY REPORTED IN SEPTEMBER, 1998

LOCATION : 02-647 RIO RANCHO (BERN)

SIC CODE		NO. TAX RETURNS	TOTAL REPORTED GROSS RECEIPTS	TAXABLE GROSS RECEIPTS	REPORTED TAX DUE
0700 AGR I	AGRICULTURAL SERVICES TOT. AGRICULTURE				
1500 1620 1700	GENERAL BUILDING CONTRACTORS NON-BUILDING HEAVY CONTRACTORS, EXCEPT HIGHWAY SPECIAL TRADE CONTRACTORS	28	2,517,309	2,288,170	141,580.58
CONS	TOT. CONTRACT CONSTRUCTION	57	2,850,275	2,472,382	152,978.69
3600 3700 3900	ELECTRICAL MACHINERY,EQUIPMENT AND SUPPLIES TRANSPORTATION EQUIPMENT MISCELLANEOUS MANUFACTURING				
MFG-	TOT. MANUFACTURING	4	7,484	8,919	551.87
4810 4830 4900	TELEPHONE AND TELEGRAPH COMMUNICATIONS RADIO AND TELEVISION BROADCASTING ELECTRIC WATER AND SANITARY SERVICE UTILITIES	4	1,473	1,473	91.17
4920 TCU-	GAS UTILITIES TOT. TRANSPORTATION, COMMUNICATIONS AND UTILITIES	7 14	184 13,979	149 13,373	9.23 827.47
5010 5040 5060 5070 5080 5090	MOTOR VEHICLES AND AUTOMOTIVE EQUIPMENT GROCERIES AND RELATED PRODUCTS ELECTRICAL GOODS AND HOUSEHOLD APPLIANCES HARDWARE, PLUMBING AND HEATING EQUIP. AND SUPPLIES MACHINERY, EQUIPMENT AND SUPPLIES MISCELLANEOUS WHOLESALERS	4	3,534 113,282	3,071 9,275	189.99 573.89
WHSL	TOT. WHOLESALE TRADE	22	215,174	32,771	2,027.73
5300 5400 5700 5800 5990 RETL	GENERAL MERCHANDISE, EXCEPT DEPARTMENT STORES RETAIL FOOD STORES FURNITURE, HOME FURNISHINGS AND APPLIANCE STORES EATING AND DRINKING PLACES MISCELLANEOUS RETAILERS TOT. RETAIL TRADE	8 31 42	236,390 434,560 685,825	236,390 265,779 517,045	14,626.66 16,444.69 31,991.75
6000 6300 6510	BANKS INSURANCE AGENTS, CARRIERS, BROKERS AND SERVICES REAL EST. OPER-LESR-AGT., ETC., AND TITLE ABSTRACT	8	488,168	371,892	23,010.82
6550 FIRE	REAL ESTATE SUBDIVIDERS AND DEVELOPERS TOT. FINANCE, INSURANCE AND REAL ESTATE	12	511,386	394,823	24,429.66
7000 7200 7300	HOTELS, MOTELS, TRAILER PARKS AND OTHER LODGING PERSONAL SERVICES MISCELLANEOUS BUSINESS SERVICES	3 6 32	543,457 17,518 461,223	543,457 17,096 163,420	33,626.41 1,057.81 10,111.66
/300	MIGGELLANEOUS DUSINESS SERVICES	32	401,223	103,420	10,111.00



PAGE 100 RUN DATE: 10/09/98 RUN NUMBER: 249.00

\* MONTHLY \*

\* EDITED \*

# BUSINESS ACTIVITY REPORTED IN SEPTEMBER, 1998

LOCATION : 02-647 RIO RANCHO (BERN)

SIC CODE		NO. TAX RETURNS	TOTAL REPORTED GROSS RECEIPTS	TAXABLE GROSS RECEIPTS	REPORTED TAX DUE
7500 7600 8010 8200 8600	7600 MISCELLANEOUS REPAIR SERVICES 8010 PHYSICIANS, DENTISTS AND OTHERS 8200 EDUCATIONAL SERVICES	8	93,276	76,901	4,758.26
8900	MISCELLANEOUS SERVICES	39	258,311	202,123	12,506.34
8910 SERV		96	181,556-	575,667-	35,619.39-
9999	NONCLASSIFIABLE ESTABLISHMENTS - (SERVICES)				
тот-	TOTAL FOR ALL INDUSTRIES IN THIS LOCATION	251	4,292,759	2,891,892	178,935.46
TEL-	INTERSTATE TELECOMMUNICATIONS	З	1,444	1,444	61.37

\* MONTHLY \* \* EDITED \*

# BUSINESS ACTIVITY REPORTED IN SEPTEMBER, 1998

#### LOCATION : 02-002 RMDR BERNALILLO CNTY

SIC CODE		NO. TAX RETURNS	TOTAL REPORTED GROSS RECEIPTS	TAXABLE GROSS RECEIPTS	REPORTED TAX DUE
0100 0700 AGRI	AGRICULTURAL PRODUCTION AGRICULTURAL SERVICES TOT. AGRICULTURE	6 5 11	792,565 144,735 937,300	12,565 84,937 97,502	675.34 4,565.37 5,240.71
1389 MINE	OIL AND GAS FIELD SERVICES, EXCEPT DRILLING TOT. MINING				
1500 1610 1620 1700 CONS	GENERAL BUILDING CONTRACTORS HIGHWAY CONTRACTORS NON-BUILDING HEAVY CONTRACTORS, EXCEPT HIGHWAY SPECIAL TRADE CONTRACTORS TOT. CONTRACT CONSTRUCTION	162 4 121 291	11,741,253 506,753 211,260 3,098,677 15,557,943	10,788,819 478,431 211,260 1,644,751 13,123,261	579,899.03 25,715.68 11,355.23 88,405.36 705,375.30
2000 2400 2700 2900	FOOD AND KINDRED PRODUCTS, EXCEPT MEAT PRODUCTS LUMBER, WOOD AND PAPER PRODUCTS PRINTING AND PUBLISHING PETROLEUM REFINING AND RELATED INDUSTRIES	11 8	2,669,447 400,073	150,038 70,393	8,064.55 3,783.62
3200 3400 3500 3600 3670 3700	STONE, CLAY, GLASS, AND CONCRETE PRODUCTS PRIMARY METAL INDUST., FABRICATED METAL PRODUCTS MACHINERY, EXCEPT ELECTRICAL ELECTRICAL MACHINERY,EQUIPMENT AND SUPPLIES ELECTRONIC COMPONENTS AND ACCESSORIES TRANSPORTATION EQUIPMENT	7 9	7,382,700 364,317	1,882,547 174,794	101,186.89 9,395.19
3800 3900 MFG-	PROF., SCIENTIF., OPTIC., OTHER PRECIS. INSTRUMTS. MISCELLANEOUS MANUFACTURING TOT. MANUFACTURING	45 88	4,207,992 16,397,415	804,360 4,370,245	43,234.35 234,900.69
4100 4200 4500	LOCAL AND HIGHWAY PASSENGER TRANSPORTATION MOTOR FREIGHT TRANS., WAREHOUSING, TRANS. SERVICES AIR TRANSPORTATION	17	3,408,242	898,548	46,793.76
4810 4900 4920 TCU-	TELEPHONE AND TELEGRAPH COMMUNICATIONS ELECTRIC WATER AND SANITARY SERVICE UTILITIES GAS UTILITIES TOT. TRANSPORTATION, COMMUNICATIONS AND UTILITIES	26 7 7 63	2,692,057 6,802,468 1,572,762 15,083,019	2,621,062 4,443,204 1,384,615 9,954,919	140,882.07 238,822.22 74,423.08 533,573.70
5010 5020	MOTOR VEHICLES AND AUTOMOTIVE EQUIPMENT DRUGS, CHEMICALS AND ALLIED PRODUCTS	9	383,007	116,209	6,246.23
5040 5060	GROCERIES AND RELATED PRODUCTS ELECTRICAL GOODS AND HOUSEHOLD APPLIANCES	5	3,372,399	186,735	10,037.03
5070 5080 5090	HARDWARE, PLUMBING AND HEATING EQUIP. AND SUPPLIES MACHINERY, EQUIPMENT AND SUPPLIES MISCELLANEOUS WHOLESALERS	3 7 57	532,131 1,523,885 15,576,586	104,555 616,333 1,478,516	5,619.84 33,127.89 79,470.22
5092 WHSL	PETROLEUM AND PETROLEUM PRODUCTS Tot. wholesale trade	5 89	3,894,251 26,698,769	167,504 4,056,744	9,003.34 218,050.00

\* MONTHLY \* \* EDITED \*

# BUSINESS ACTIVITY REPORTED IN SEPTEMBER, 1998

LOCATION : 02-002 RMDR BERNALILLO CNTY

SIC CODE		NO. TAX RETURNS	TOTAL REPORTED GROSS RECEIPTS	TAXABLE GROSS RECEIPTS	REPORTED TAX DUE
5200 5251 5252	BUILDING MATERIALS HARDWARE STORES FARM EQUIPMENT DEALERS	7	537,561	197,978	10,641.33
5300 5310	GENERAL MERCHANDISE, EXCEPT DEPARTMENT STORES DEPARTMENT STORES	10	902,746	600,312	32,266.78
5400	RETAIL FOOD STORES	15	3,453,780	2,974,418	159,875.00
5510	MOTOR VEHICLE DEALERS	7	189, 191	65,286	3,509.12
5540 5592	GASOLINE SERVICE STATIONS MOBILE HOME DEALERS	9	448,338	101,245	5,441.91
5599 5600	MISCELLANEOUS VEHICLE AND AUTO ACCESSORY DEALERS APPAREL AND ACCESSORY STORES	19	1,426,706	993,792	53,416.32
5700	FURNITURE, HOME FURNISHINGS AND APPLIANCE STORES	8	316,487	277,163	14,897.50
5800	EATING AND DRINKING PLACES	46	2,650,718	2,648,109	142,335.86
5813	LIQUOR DISPENSERS - BY THE DRINK	6	482,395	477,007	25,639.15
5910	DRUG AND PROPRIETARY STORES	5	1,333,555	1,229,826	66, 103, 13
5920	PACKAGE LIQUOR STORES	3	322,145	322,145	17,315.30
5990	MISCELLANEOUS RETAILERS	139	11,828,253	8,581,918	461,278.05
RETL	TOT. RETAIL TRADE	280	24,000,097	18,506,579	994,728.68
6000 6100 6200	BANKS CREDIT AGENCIES, EXCEPT BANKS AND S-AND-L ASSOC. SECUTY. AND COMDTY. BROKERS, DELRS., EXCGS., SERV.	3	66,119	64,399	3,461.42
6510 6550	REAL EST. OPER-LESR-AGT., ETC., AND TITLE ABSTRACT REAL ESTATE SUBDIVIDERS AND DEVELOPERS	22	674,285	328,948	17,680.97
6700	HOLDING AND OTHER INVESTMENT COMPANIES	0	46-	46-	2.46-
FIRE	TOT. FINANCE, INSURANCE AND REAL ESTATE	28	810,062	403,600	21,693.49
7000	HOTELS, MOTELS, TRAILER PARKS AND OTHER LODGING	9	226,689	88,193	4,740.39
7200	PERSONAL SERVICES	43	327,432	319,108	17,152.07
7300	MISCELLANEOUS BUSINESS SERVICES	102	4,944,001	4,372,471	235,020.34
7391	COMMERCIAL RESEARCH AND DEVELOPMENT LABORATORIES	5	91,133,026	70,859,243	3,808,684.31
7500	AUTOMOBILE RENTAL, REPAIR AND OTHER SERVICES	47	1,272,643	965,792	51,911.31
7600	MISCELLANEOUS REPAIR SERVICES	25	270,079	170,488	9,163.71
7900	AMUSEMENT AND RECREATION SERVICES PHYSICIANS, DENTISTS AND OTHERS HOSPITALS AND OTHER HEALTH SERVICES	7	456,148	437, 197	23,499.36
8010	PHYSICIANS, DENTISTS AND OTHERS	18	321,518	292,437	15,718.50
8060	HOSPITALS AND OTHER HEALTH SERVICES	7	161,156	140,760	7,565.86
8100	LEGAL SERVICES	6 F	37,280	35,186	1,891.22
8200 8600	EDUCATIONAL SERVICES NONPROFIT MEMBERSHIP ORGANIZATIONS	6 5 3	10,777 18,136	10,777	579.27
8900	MISCELLANEOUS SERVICES	176	8,266,865	18,136 7,263,862	974.79
8910	ENGINEERING AND ARCHITECTURAL SERVICES	13	449,773	381,161	390,432.58 20,487.41
SERV	TOT. SERVICES	466	107,895,523	85,354,810	4,587,821.12

\*

\* MONTHLY \* \* EDITED \*

#### BUSINESS ACTIVITY REPORTED IN SEPTEMBER, 1998

LOCATION : 02-002 RMDR BERNALILLO CNTY

SIC CODE		NO. TAX RETURNS	TOTAL REPORTED GROSS RECEIPTS	TAXABLE GROSS RECEIPTS	REPORTED TAX DUE
9999	NONCLASSIFIABLE ESTABLISHMENTS - (SERVICES)				
тот-	TOTAL FOR ALL INDUSTRIES IN THIS LOCATION	1,319	207,556,934	136,011,075	7,309,092.29
TEL-	INTERSTATE TELECOMMUNICATIONS	29	1,053,171	1,053,171	44,759.77

#### TAXATION AND REVENUE DEPARTMENT STATE OF NEW MEXICO COMBINED REVENUE SYSTEM ANALYSIS OF GROSS RECEIPTS TAX BY STANDARD INDUSTRIAL CLASSIFICATION

\* MONTHLY \* \* EDITED \*

### BUSINESS ACTIVITY REPORTED IN SEPTEMBER, 1998

LOCATIO	DN : 28-130 RESERVE				
SIC CODE		NO. TAX Returns	TOTAL REPORTED GROSS RECEIPTS	TAXABLE GROSS RECEIPTS	REPORTED TAX DUE
	SPECIAL TRADE CONTRACTORS TOT. CONTRACT CONSTRUCTION				
4810 4830	MOTOR FREIGHT TRANS., WAREHOUSING, TRANS. SERVICES TELEPHONE AND TELEGRAPH COMMUNICATIONS RADID AND TELEVISION BROADCASTING	15	22,866	20,546	1,245.61
	ELECTRIC WATER AND SANITARY SERVICE UTILITIES TOT. TRANSPORTATION, COMMUNICATIONS AND UTILITIES	19	53,740	51,420	3,117.34
	HARDWARE, PLUMBING AND HEATING EQUIP. AND SUPPLIES TOT. WHOLESALE TRADE				
5310 5599 5800 5990	GENERAL MERCHANDISE, EXCEPT DEPARTMENT STORES DEPARTMENT STORES MISCELLANEOUS VEHICLE AND AUTO ACCESSORY DEALERS EATING AND DRINKING PLACES MISCELLANEOUS RETAILERS TOT. RETAIL TRADE	3 9	27,656 64,252	25,044 56,499	1,518.27 3,425.27
	REAL EST. OPER-LESR-AGT., ETC., AND TITLE ABSTRACT TOT. FINANCE, INSURANCE AND REAL ESTATE				
7200 7300 7500	HOTELS, MOTELS, TRAILER PARKS AND OTHER LODGING PERSONAL SERVICES MISCELLANEOUS BUSINESS SERVICES AUTOMOBILE RENTAL, REPAIR AND OTHER SERVICES MISCELLANEOUS REPAIR SERVICES				
8900	MISCELLANEOUS SERVICES Tot. Services	5 11	3,532 27,436	3,532 26,951	214.10 1,633.92
				*	
тот-	TOTAL FOR ALL INDUSTRIES IN THIS LOCATION	45	280,666	* 181,581	11,008.35
TEL-	INTERSTATE TELECOMMUNICATIONS	9	786-	411-	17.48-

PAGE 104 RUN DATE: 10/09/98 RUN NUMBER: 249.00

#### TAXATION AND REVENUE DEPARTMENT STATE OF NEW MEXICO COMBINED REVENUE SYSTEM ANALYSIS OF GROSS RECEIPTS TAX BY STANDARD INDUSTRIAL CLASSIFICATION

PAGE 105 RUN DATE: 10/09/98 RUN NUMBER: 249.00

- \* MONTHLY \*
- \* EDITED \*

# BUSINESS ACTIVITY REPORTED IN SEPTEMBER, 1998

# LOCATION : 28-028 RMDR CATRON CNTY

SIC CODE		NO. TAX RETURNS	TOTAL REPORTED GROSS RECEIPTS	TAXABLE GROSS RECEIPTS	REPORTED TAX DUE
1500 1700 CONS	GENERAL BUILDING CONTRACTORS SPECIAL TRADE CONTRACTORS TOT. CONTRACT CONSTRUCTION	9 5 14	436,633 37,430 474,063	436,633 36,830 473,463	22,377.42 1,887.56 24,264.98
3200 3600 3900 MFG-	STONE, CLAY, GLASS, AND CONCRETE PRODUCTS ELECTRICAL MACHINERY,EQUIPMENT AND SUPPLIES MISCELLANEOUS MANUFACTURING TOT. MANUFACTURING	0 5	719- 169,923	0 32,004	0.00
4100 4200 4810 4830 4900 TCU-	LOCAL AND HIGHWAY PASSENGER TRANSPORTATION MOTOR FREIGHT TRANS., WAREHOUSING, TRANS. SERVICES TELEPHONE AND TELEGRAPH COMMUNICATIONS RADIO AND TELEVISION BROADCASTING ELECTRIC WATER AND SANITARY SERVICE UTILITIES TOT. TRANSPORTATION, COMMUNICATIONS AND UTILITIES	24 3 3 34	105,958 3,919 124,781 285,646	65,462 3,919 109,349 208,936	3,354.95 200.87 5,604.13 10,707.96
5090 WHSL	MISCELLANEOUS WHOLESALERS TOT. WHOLESALE TRADE				
5251 5300 5310 5400 5540	HARDWARE STORES GENERAL MERCHANDISE, EXCEPT DEPARTMENT STORES DEPARTMENT STORES RETAIL FOOD STORES GASOLINE SERVICE STATIONS	4	18,278	18,085	926.87 5,842.49
5600 5700 5800 5813 5990 RETL	APPAREL AND ACCESSORY STORES FURNITURE, HOME FURNISHINGS AND APPLIANCE STORES EATING AND DRINKING PLACES LIQUOR DISPENSERS - BY THE DRINK MISCELLANEOUS RETAILERS TOT. RETAIL TRADE	5 17 41	65,181 86,471 314,381	65,181 47,231 268,292	3,340.52
6510 6550 FIRE	REAL EST. OPER-LESR-AGT., ETC., AND TITLE ABSTRACT REAL ESTATE SUBDIVIDERS AND DEVELOPERS TOT. FINANCE, INSURANCE AND REAL ESTATE	7	51,316	51,316	13,749.99
7000 7300 7500 7600 7900	HOTELS, MOTELS, TRAILER PARKS AND OTHER LODGING MISCELLANEOUS BUSINESS SERVICES AUTOMOBILE RENTAL, REPAIR AND OTHER SERVICES MISCELLANEOUS REPAIR SERVICES AMUSEMENT AND RECREATION SERVICES	5 7	13,302 21,324	13,302 21,324	681.72 1,092.85
8200 8900	EDUCATIONAL SERVICES MISCELLANEOUS SERVICES	12	72,960	66,309	3,398.34

#### TAXATION AND REVENUE DEPARTMENT STATE OF NEW MEXICO COMBINED REVENUE SYSTEM ANALYSIS OF GROSS RECEIPTS TAX BY STANDARD INDUSTRIAL CLASSIFICATION

PAGE 10

RUN DATE: 10/09/98

RUN NUMBER: 249.00

\* MONTHLY \* \* EDITED \*

# BUSINESS ACTIVITY REPORTED IN SEPTEMBER, 1998

LOCAT	ION : 28-028 RMDR CATRON CNTY				
SIC CODE		NO. TAX RETURNS	TOTAL REPORTED GROSS RECEIPTS	TAXABLE GROSS RECEIPTS	REPORTED TAX DUE
SERV	TOT. SERVICES	30	253,178	246,376	12,626.79
9999	NONCLASSIFIABLE ESTABLISHMENTS - (SERVICES)				
TOT-	TOTAL FOR ALL INDUSTRIES IN THIS LOCATION	135	1,556,589	1,280,803	65,641.17
TEL-	INTERSTATE TELECOMMUNICATIONS	16	550-	533-	22.63-

\* MONTHLY \* \* EDITED \*

## BUSINESS ACTIVITY REPORTED IN SEPTEMBER, 1998

LOCATION : 04-101 ROSWELL

SIC CODE		NO. TAX RETURNS	TOTAL REPORTED GROSS RECEIPTS	TAXABLE GROSS RECEIPTS	REPORTED TAX DUE
0100 0700 AGRI	AGRICULTURAL PRODUCTION Agricultural services Tot. Agriculture	3 5 8	1,073,297 90,628 1,163,925	7,159 90,445 97,604	465.32 5,878.94 6,344.26
1381 1389 1400	OIL AND GAS WELL DRILLING OIL AND GAS FIELD SERVICES, EXCEPT DRILLING NONMETALLIC MINERALS, EXCEPT FUELS AND POTASH	5	62,965	48,662	3,163.04
MINE	TOT. MINING	8	175,330	83,189	5,407.28
1500 1610 1620	GENERAL BUILDING CONTRACTORS HIGHWAY CONTRACTORS NON-BUILDING HEAVY CONTRACTORS, EXCEPT HIGHWAY	69	3,773,154	3,373,183	219,100.15
1700 CONS	SPECIAL TRADE CONTRACTORS TOT. CONTRACT CONSTRUCTION	82 156	1,937,542 6,008,291	1,133,062 4,702,548	73,623.46 305,483.29
2000 2400	FOOD AND KINDRED PRODUCTS, EXCEPT MEAT PRODUCTS LUMBER, WOOD AND PAPER PRODUCTS	8	395,492	38,349	2,491.86
2700 P 3200 S 3400 P 3600 E 3700 T	PRINTING AND PUBLISHING STONE, CLAY, GLASS, AND CONCRETE PRODUCTS PRIMARY METAL INDUST., FABRICATED METAL PRODUCTS ELECTRICAL MACHINERY, EQUIPMENT AND SUPPLIES TRANSPORTATION EQUIPMENT PROF., SCIENTIF., OPTIC., OTHER PRECIS. INSTRUMTS.	8 4	378,627 17,355	283,699 8,362	18,440.46 543.55
		3 3	39,138 2,573	38,938 2,573	2,531.19 167.23
3900 MFG-	MISCELLANEOUS MANUFACTURING TOT. MANUFACTURING	23 52	1,122,867 2,096,477	114,431 502,126	7,438.00 32,637.57
4100 4200 4810 4830 4900	LOCAL AND HIGHWAY PASSENGER TRANSPORTATION MOTOR FREIGHT TRANS., WAREHOUSING, TRANS. SERVICES TELEPHONE AND TELEGRAPH COMMUNICATIONS RADIO AND TELEVISION BROADCASTING ELECTRIC WATER AND SANITARY SERVICE UTILITIES	14 32 7	330,573 1,210,243 176,063	73,009 1,124,638 123,222	4,053.32 73,101.43 8,009.42
4920 TCU-	GAS UTILITIES Tot. Transportation, communications and utilities	8 65	347,715 3,343,519	332,352 2,276,052	21,602.88 147,251.14
5010 5020 5040 5060 5070 5080 5090 5092	MOTOR VEHICLES AND AUTOMOTIVE EQUIPMENT DRUGS, CHEMICALS AND ALLIED PRODUCTS GROCERIES AND RELATED PRODUCTS ELECTRICAL GOODS AND HOUSEHOLD APPLIANCES HARDWARE, PLUMBING AND HEATING EQUIP. AND SUPPLIES MACHINERY, EQUIPMENT AND SUPPLIES MISCELLANEOUS WHOLESALERS PETROLEUM AND PETROLEUM PRODUCTS	3 9 3 6 12 51 14	211,655 236,098 1,068,888 391,896 61,363- 332,925 6,668,947 244,006	103,329 158,980 234,335 50,633 25,449- 232,826 805,836 163,573	6,716.41 10,333.68 15,231.81 3,291.17 1,654.18- 15,133.67 52,379.28 10,632.26
WHSL	TOT. WHOLESALE TRADE	101	9,093,052	1,724,063	112,064.10

\* MONTHLY \* \* EDITED \*

# BUSINESS ACTIVITY REPORTED IN SEPTEMBER, 1998

LOCATION : 04-101 ROSWELL

SIC CODE		NO. TAX RETURNS	TOTAL REPORTED GROSS RECEIPTS	TAXABLE GROSS RECEIPTS	REPORTED TAX DUE
5200	BUILDING MATERIALS				
5251	HARDWARE STORES	8	523,373	445,838	28,979.47
5252	FARM EQUIPMENT DEALERS		-	-	-
5300	GENERAL MERCHANDISE, EXCEPT DEPARTMENT STORES	6	443,229	355,506	23,107.91
5310	DEPARTMENT STORES	6	2,335,654	2,244,942	145,928.02
5400 5510	RETAIL FOOD STORES MOTOR VEHICLE DEALERS GASOLINE SERVICE STATIONS MOBILE HOME DEALERS MISCELLANEOUS VEHICLE AND AUTO ACCESSORY DEALERS ADRABEL AND ACCESSORY STORES	14	4,481,601	4,014,699 377,519 73,773 86,305 369,207 779,773 519,260 2,974,844	260,955.45
5540	MUTUR VEHICLE DEALERS	9 7	2,213,862	3//,519	24,538.71
5592	MOBILE HOME DEALEDS	3	346,270	/3,//3	4,795.27 5,609.81
5599	MISCELLANEOUS VEHICLE AND AUTO ACCESSORY DEALERS	9	599,366	369,303	23,998,43
5600			787,810	779,773	50,685.26
5700	FURNITURE, HOME FURNISHINGS AND APPLIANCE STORES	18	602,488	519,260	33,751.87
5800	EATING AND DRINKING PLACES	63	3,160,522	2,974,844	193,364.82
5813	LIQUOR DISPENSERS - BY THE DRINK	4	158,030	2,974,844 158,030	10,271.93
5910	DRUG AND PROPRIETARY STORES	6	1,480,812	1,311,579 276,719	85,252.64
5920	PACKAGE LIQUOR STORES	4	281,586	276,719	17,986.72
5990	MISCELLANEOUS RETAILERS	212	10,465,363	9,063,373	589,102.17
RETL	TOT. RETAIL TRADE	394	3, 160, 522 158,030 1, 480, 812 281, 586 10, 465, 363 29, 152, 147	23,934,843	589,102.17 1,555,754.40
6000	BANKS	7	332,889	310,618	20,190.15
6100	CREDIT AGENCIES, EXCEPT BANKS AND S-AND-L ASSOC.			-	-
6120	SAVINGS AND LOAN ASSOCIATIONS				
6200	SECUTY, AND COMDTY, BROKERS, DELRS., EXCGS., SERV. INSURANCE AGENTS, CARRIERS, BROKERS AND SERVICES REAL EST. OPER-LESR-AGT., ETC., AND TITLE ABSTRACT REAL ESTATE SUBDIVIDERS AND DEVELOPERS HOLDING AND OTHER INVESTMENT COMPANIES TOT. FINANCE, INSURANCE AND REAL ESTATE	5	87,036	87,036	5,657.34
6300	INSURANCE AGENTS, CARRIERS, BROKERS AND SERVICES	8	133, 154	121,431	7,893.01
6510	REAL EST. OPER-LESR-AGT., ETC., AND TITLE ABSTRACT	17	269,325	237,971	15,468.11
6550	REAL ESTATE SUBDIVIDERS AND DEVELOPERS	3	103,077	102,794	6,681.63
6700	HULDING AND UTHER INVESTMENT COMPANIES	4	60,255	121,431 237,971 102,794 26,429 913,458	1,717.92
FIRE	IUI, FINANCE, INSURANCE AND REAL ESTATE	48	1,129,984	913,458	59,374.78
7000	HOTELS, MOTELS, TRAILER PARKS AND OTHER LODGING	43	1,212,976	805,120	52,332.78
7200	PERSONAL SERVICES	61	700,915	693,074 1,463,184 847,524 247,737	45,040.64
7300	MISCELLANEOUS BUSINESS SERVICES	90	1,572,441	1,463,184	95, 102.15
7500	AUTOMOBILE RENTAL, REPAIR AND OTHER SERVICES	45	984,278	847,524	55,089.06
7600	MISCELLANEOUS REPAIR SERVICES	20	308,481	247,737	16,079.30
7800	MOTION PICTURE THEATERS AND PRODUCTION				
7900	AMUSEMENT AND RECREATION SERVICES	10	163,197	102,542	6,665.22
8010	PHYSICIANS, DENTISTS AND OTHERS	71	2,467,464	2,356,086	153,128.05
8060	HOSPITALS AND OTHER HEALTH SERVICES	22	1,469,170	1,438,159 823,925 139,283	93,480.39
8100	LEGAL SERVICES	34	860,200	823,925	53,555.11
8200	EDUCATIONAL SERVICES	15	200,023	139,283	9,052.15
8600	NONPROFIT MEMBERSHIP ORGANIZATIONS	0.00	0.014.055	E 468 800	055 400 SS
8900	MISCELLANEOUS SERVICES	232	8,814,355	5,468,820	355,438.99
8910 SERV	ENGINEERING AND ARCHITECTURAL SERVICES TOT. SERVICES	652	19,322,929	14,655,412	952,511.22
			,,	,,	

REPORTED

5,581.96

TAX DUE

TAXABLE

GROSS RECEIPTS

85,876

\* MONTHLY \* \* EDITED \*

LOCATIO	DN : 04-101	ROSWELL		
SIC CODE				
9999	NONCLASSIFIABLE	ESTABLISHMENTS	-	(

		203111233		KEI OKTED	TH SEP	TEMOER	, 1336	
4-101	ROSWELL							
				NO. RETUI			REPORTED RECEIPTS	
ASSIFIABLE	ESTABLISHMENTS -	(SERVICES	;)		3		106,817	

TOT-	TOTAL FOR ALL INDUSTRIES IN THIS LOCATION	1,487	71,592,472	48,975,172	3,182,410.00
TEL-	INTERSTATE TELECOMMUNICATIONS	19	349,378	350,350	14,889.87

### TAXATION AND REVENUE DEPARTMENT STATE OF NEW MEXICO COMBINED REVENUE SYSTEM ANALYSIS OF GROSS RECEIPTS TAX BY STANDARD INDUSTRIAL CLASSIFICATION

PAGE 110 RUN DATE: 10/09/98 RUN NUMBER: 249.00

\* MONTHLY \* \* EDITED \*

LOCAT	ION : 04-201 DEXTER				
SIC CODE		NO. TAX RETURNS	TOTAL REPORTED GROSS RECEIPTS	TAXABLE GROSS RECEIPTS	REPORTED TAX DUE
0700 AGR I	AGRICULTURAL SERVICES TOT. AGRICULTURE				
1310 MINE	CRUDE PETROL., NATURAL GAS, NATURAL GAS LIQUIDS TOT. MINING				
1500 1610	GENERAL BUILDING CONTRACTORS HIGHWAY CONTRACTORS				
1700 CONS	SPECIAL TRADE CONTRACTORS Tot. Contract construction	6 11	258,641 303,723	175,231 177,481	11,061.43 11,203.46
3600 3900	ELECTRICAL MACHINERY, EQUIPMENT AND SUPPLIES MISCELLANEOUS MANUFACTURING				
MFG-	TOT. MANUFACTURING	3	25,410	24,627	1,554.57
4100 4200 4810 4900	LOCAL AND HIGHWAY PASSENGER TRANSPORTATION MOTOR FREIGHT TRANS., WAREHOUSING, TRANS. SERVICES TELEPHONE AND TELEGRAPH COMMUNICATIONS ELECTRIC WATER AND SANITARY SERVICE UTILITIES	5 17	11,329,619 31,659	0 32,000	0.00 2,019.99
4920 TCU-	GAS UTILITIES TOT. TRANSPORTATION, COMMUNICATIONS AND UTILITIES	7 32	9,244 11,455,613	8,657 99,344	546.46 6,271.08
5040 5080	GROCERIES AND RELATED PRODUCTS MACHINERY, EQUIPMENT AND SUPPLIES				
5090 5092	MISCELLANEOUS WHOLESALERS PETROLEUM AND PETROLEUM PRODUCTS	5	881	820	51.75
WHSL	TOT. WHOLESALE TRADE	8	131,450	131,154	8,279.12
5300 5400 5592	GENERAL MERCHANDISE, EXCEPT DEPARTMENT STORES RETAIL FOOD STORES MOBILE HOME DEALERS	3	5,190	5,190	327.64
5600 5700 5800	APPAREL AND ACCESSORY STORES FURNITURE, HOME FURNISHINGS AND APPLIANCE STORES EATING AND DRINKING PLACES				
5813 5990	LIQUOR DISPENSERS - BY THE DRINK MISCELLANEOUS RETAILERS	9	743,604	67,820	4,281.17
RETL	TOT. RETAIL TRADE	19	939,337	239,084	15,092.22
6000 6100 6200	BANKS CREDIT AGENCIES, EXCEPT BANKS AND S-AND-L ASSOC. SECUTY. AND COMDTY. BROKERS, DELRS., EXCGS., SERV.				
FIRE	TOT. FINANCE, INSURANCE AND REAL ESTATE	3	6,151	5,374	339.22
7300	MISCELLANEOUS BUSINESS SERVICES	5	11,976	10,368	654.47

\* MONTHLY \* \* EDITED \*

LOCATION	:	04-201	DEXTER
----------	---	--------	--------

SIC CODE		NO. TAX RETURNS	TOTAL REPORTED GROSS RECEIPTS	TAXABLE GROSS RECEIPTS	REPORTED TAX DUE
7500 7600 8010	AUTOMOBILE RENTAL, REPAIR AND OTHER SERVICES MISCELLANEOUS REPAIR SERVICES PHYSICIANS, DENTISTS AND OTHERS				
8900	MISCELLANEOUS SERVICES ENGINEERING AND ARCHITECTURAL SERVICES	15	76,023	58,450	3,689.64
8910 SERV	TOT. SERVICES	27	109,853	86,446	5,456.91
тот-	TOTAL FOR ALL INDUSTRIES IN THIS LOCATION	107	15,065,843	865,864	54,657.65
TEL-	INTERSTATE TELECOMMUNICATIONS	13	8,281	8,908	378.62

\* MONTHLY \* \* EDITED \*

LOCATI	ION : 04-300 HAGERMAN				
SIC CODE		NO. TAX RETURNS	TOTAL REPORTED GROSS RECEIPTS	TAXABLE GROSS RECEIPTS	REPORTED TAX DUE
1500 1700 CONS	GENERAL BUILDING CONTRACTORS SPECIAL TRADE CONTRACTORS TOT. CONTRACT CONSTRUCTION	5 7 12	411,448 73,040 484,487	307,748 8,343 316,090	20,003.59 542.27 20,545.86
4100 4200 4810 4900 4920 TCU-	LOCAL AND HIGHWAY PASSENGER TRANSPORTATION MOTOR FREIGHT TRANS., WAREHOUSING, TRANS. SERVICES TELEPHONE AND TELEGRAPH COMMUNICATIONS ELECTRIC WATER AND SANITARY SERVICE UTILITIES GAS UTILITIES TOT. TRANSPORTATION, COMMUNICATIONS AND UTILITIES	15 7 27	29,082 7,096 130,701	29,413 6,821 113,255	1,911.81 443.39 7,361.60
5040 5090 WHSL	GROCERIES AND RELATED PRODUCTS MISCELLANEOUS WHOLESALERS TOT. WHOLESALE TRADE	з	4,778	4,656	302.65
5300 5310 5400 5800 5990 RETL	GENERAL MERCHANDISE, EXCEPT DEPARTMENT STORES DEPARTMENT STORES RETAIL FOOD STORES EATING AND DRINKING PLACES MISCELLANEOUS RETAILERS TOT. RETAIL TRADE	5 10	14,119 108,040	12,770 106,691	830.08 6,934.94
7200 7300 7600 8900 SERV	PERSONAL SERVICES MISCELLANEOUS BUSINESS SERVICES MISCELLANEOUS REPAIR SERVICES MISCELLANEOUS SERVICES TOT. SERVICES	4 9 18	16,362 30,457 94,978	6,169 25,182 32,444	400.95 1,636.86 2,108.86
TOT-	TOTAL FOR ALL INDUSTRIES IN THIS LOCATION	70	822,983	573,137	37,253.91
TEL-	INTERSTATE TELECOMMUNICATIONS	13	9,326	9,679	411.38

PAGE 113 RUN DATE: 10/09/98 RUN NUMBER: 249.00

\* MONTHLY \* \* EDITED \*

LOCATION	:	04-400	LAKE	ARTHUR	
----------	---	--------	------	--------	--

SIC CODE		NO. TAX RETURNS	TOTAL REPORTED GROSS RECEIPTS	TAXABLE GROSS RECEIPTS	REPORTED TAX DUE
1700 CONS	SPECIAL TRADE CONTRACTORS TOT. CONTRACT CONSTRUCTION				
4810 4900 4920	TELEPHONE AND TELEGRAPH COMMUNICATIONS ELECTRIC WATER AND SANITARY SERVICE UTILITIES GAS UTILITIES	10	10,380	8,086	470.01
TCU-	TOT. TRANSPORTATION, COMMUNICATIONS AND UTILITIES	19	34,265	27,605	1,604.55
5020 5040 5090 WHSL	DRUGS, CHEMICALS AND ALLIED PRODUCTS GROCERIES AND RELATED PRODUCTS MISCELLANEOUS WHOLESALERS TOT. WHOLESALE TRADE	3	478	409	23.79
5300 5990 RETL	GENERAL MERCHANDISE, EXCEPT DEPARTMENT STORES MISCELLANEOUS RETAILERS TOT. RETAIL TRADE	6	9,764	9,738	564.05
6100 FIRE	CREDIT AGENCIES, EXCEPT BANKS AND S-AND-L ASSOC. TOT. FINANCE, INSURANCE AND REAL ESTATE				
7300 8900 SERV	MISCELLANEOUS BUSINESS SERVICES MISCELLANEOUS SERVICES TOT. SERVICES	3 6 9	6,651 13,180 19,831	6,270 13,180 19,450	364.44 766.10 1,130.54
тот-	TOTAL FOR ALL INDUSTRIES IN THIS LOCATION	40	70,691	61,422	3,568.19
TEL-	INTERSTATE TELECOMMUNICATIONS	8	901	901	38.31

PAGE 114 RUN DATE: 10/09/98 RUN NUMBER: 249.00

\* MONTHLY \* \* EDITED \*

SIC CODE		NO. TAX RETURNS	TOTAL REPORTED GROSS RECEIPTS	TAXABLE GROSS RECEIPTS	REPORTED TAX DUE
0100 0700 AGRI	AGRICULTURAL PRODUCTION AGRICULTURAL SERVICES TOT. AGRICULTURE				
1381 1389 MINE	OIL AND GAS WELL DRILLING OIL AND GAS FIELD SERVICES, EXCEPT DRILLING TOT. MINING	11	304,969	304,285	18,066.95
1500 1610	GENERAL BUILDING CONTRACTORS HIGHWAY CONTRACTORS	14	1,109,737	1,044,233	62,001.35
1620 1700 CONS	NON-BUILDING HEAVY CONTRACTORS, EXCEPT HIGHWAY SPECIAL TRADE CONTRACTORS TOT. CONTRACT CONSTRUCTION	20 40	577,990 5,272,510	547,112 4,920,932	32,484.77 292,180.35
3200 3400 3900	STONE, CLAY, GLASS, AND CONCRETE PRODUCTS PRIMARY METAL INDUST., FABRICATED METAL PRODUCTS MISCELLANEOUS MANUFACTURING				
MFG-	TOT. MANUFACTURING	7	388,045	123,893	7,356.16
4100 4200 4500	LOCAL AND HIGHWAY PASSENGER TRANSPORTATION MOTOR FREIGHT TRANS., WAREHOUSING, TRANS. SERVICES AIR TRANSPORTATION	6	15,121	9,572	568.36
4810 4830	TELEPHONE AND TELEGRAPH COMMUNICATIONS RADIO AND TELEVISION BROADCASTING	21	189,139	184,164	10,934.76
4900 4920 TCU-	ELECTRIC WATER AND SANITARY SERVICE UTILITIES GAS UTILITIES TOT. TRANSPORTATION, COMMUNICATIONS AND UTILITIES	7 7 44	1,482,191 82,797 1,880,084	1,421,241 79,014 1,789,333	84,386.19 4,691.48 106,241.64
5010 5080 5090	MOTOR VEHICLES AND AUTOMOTIVE EQUIPMENT MACHINERY, EQUIPMENT AND SUPPLIES				
5090 5092 WHSL	MISCELLANEOUS WHOLESALERS PETROLEUM AND PETROLEUM PRODUCTS TOT. WHOLESALE TRADE	4 9	21,122 103,870	17,574 84,923	1,043.43 5,042.33
5252 5300 5310	FARM EQUIPMENT DEALERS GENERAL MERCHANDISE, EXCEPT DEPARTMENT STORES DEPARTMENT STORES				
5400 5540	RETAIL FOOD STORES GASOLINE SERVICE STATIONS	4	860,293	170,878	10,145.86
5700	FURNITURE, HOME FURNISHINGS AND APPLIANCE STORES	3	50,364	46,923	2,786.07
5800	EATING AND DRINKING PLACES	4 3	83,599	83,599	4,963.71
5813 5920	LIQUOR DISPENSERS - BY THE DRINK PACKAGE LIQUOR STORES	3	17,431	17,215	1,022.12
5990	MISCELLANEOUS RETAILERS	35	1,189,439	918,034	54,508.31

\* MONTHLY \* \* EDITED \*

### BUSINESS ACTIVITY REPORTED IN SEPTEMBER, 1998

#### LOCATION : 04-004 RMDR CHAVES CNTY

SIC CODE		ND. TAX RETURNS	TOTAL REPORTED GROSS RECEIPTS	TAXABLE GROSS RECEIPTS	REPORTED TAX DUE
RETL	TOT. RETAIL TRADE	55	2,452,500	1,387,270	82,369.16
6510 6550 FIRE	REAL EST. OPER-LESR-AGT., ETC., AND TITLE ABSTRACT REAL ESTATE SUBDIVIDERS AND DEVELOPERS TOT. FINANCE, INSURANCE AND REAL ESTATE				
7000 7200 7300 7500 7600 7900 8100 8600	HOTELS, MOTELS, TRAILER PARKS AND OTHER LODGING PERSONAL SERVICES MISCELLANEOUS BUSINESS SERVICES AUTOMOBILE RENTAL, REPAIR AND OTHER SERVICES MISCELLANEOUS REPAIR SERVICES AMUSEMENT AND RECREATION SERVICES LEGAL SERVICES NONPROFIT MEMBERSHIP ORGANIZATIONS	3 9 10 7	622 61,030 188,880 77,240	609 60,366 178,105 69,627	36.17 3,584.25 10,575.03 4,134.11
8900 8910	MISCELLANEOUS SERVICES ENGINEERING AND ARCHITECTURAL SERVICES	56	436,077	290,311	17,237.25
SERV	TOT. SERVICES	91	824,690	659,861	39,179.26
тот-	TOTAL FOR ALL INDUSTRIES IN THIS LOCATION	264	11,469,082	9,430,511	559,936.68
TEL-	INTERSTATE TELECOMMUNICATIONS	14	87,481	87,481	3,717.96

PAGE 116 RUN DATE: 10/09/98 RUN NUMBER: 249.00

\* MONTHLY \* \* EDITED \*

#### BUSINESS ACTIVITY REPORTED IN SEPTEMBER, 1998

LOCATION : 33-131 MILAN (C.)

SIC CODE		NO. TAX RETURNS	TOTAL REPORTED GROSS RECEIPTS	TAXABLE GROSS RECEIPTS	REPORTED TAX DUE
0700 AGRI	AGRICULTURAL SERVICES TOT. AGRICULTURE				
1500 1610 1700 CONS	GENERAL BUILDING CONTRACTORS HIGHWAY CONTRACTORS SPECIAL TRADE CONTRACTORS TOT. CONTRACT CONSTRUCTION	7 12	11,121 223,674	7,288 255,092	496.47 17,738.17
3600 3900 MFG-	ELECTRICAL MACHINERY,EQUIPMENT AND SUPPLIES MISCELLANEOUS MANUFACTURING TOT. MANUFACTURING	4	12,891	4,436	302.20
4810 4900 4920	TELEPHONE AND TELEGRAPH COMMUNICATIONS ELECTRIC WATER AND SANITARY SERVICE UTILITIES GAS UTILITIES	20	51,856	51,694	3,521.66
4920 TCU-	TOT. TRANSPORTATION, COMMUNICATIONS AND UTILITIES	29	181,587	162,309	11,057.33
5040 5070 5080 5090	GROCERIES AND RELATED PRODUCTS HARDWARE, PLUMBING AND HEATING EQUIP. AND SUPPLIES MACHINERY, EQUIPMENT AND SUPPLIES MISCELLANEOUS WHOLESALERS PETROLEUM AND PETROLEUM PRODUCTS	4	95,454 361,558	16,694 24,136	1,137.27 1,644.28
5092 WHSL	TOT. WHOLESALE TRADE	12	668,979	90,967	6,197.11
5300 5400 5540 5599 5600	GENERAL MERCHANDISE, EXCEPT DEPARTMENT STDRES RETAIL FOOD STORES GASOLINE SERVICE STATIONS MISCELLANEOUS VEHICLE AND AUTO ACCESSORY DEALERS APPAREL AND ACCESSORY STORES	9 3	1,038,871 197,884	877,845 180,913	59,779.62 12,324.70
5700 5800	FURNITURE, HOME FURNISHINGS AND APPLIANCE STORES EATING AND DRINKING PLACES	6	1,859,125	621,417	42,334.02
5813 5990 RETL	LIQUOR DISPENSERS - BY THE DRINK MISCELLANEOUS RETAILERS TOT. RETAIL TRADE	19 43	254,216 3,702,458	133,783 1,893,626 *	9,114.01 128,979.67
6000 6100 FIRE	BANKS CREDIT AGENCIES, EXCEPT BANKS AND S-AND-L ASSOC. TOT. FINANCE, INSURANCE AND REAL ESTATE				
7000 7300 7500 7800	HOTELS, MOTELS, TRAILER PARKS AND OTHER LODGING MISCELLANEOUS BUSINESS SERVICES AUTOMOBILE RENTAL, REPAIR AND OTHER SERVICES MOTION PICTURE THEATERS AND PRODUCTION	4 12	424,938 45,423	422,076 38,933	28,753.92 2,652.32

#### TAXATION AND REVENUE DEPARTMENT STATE OF NEW MEXICO COMBINED REVENUE SYSTEM ANALYSIS OF GROSS RECEIPTS TAX BY STANDARD INDUSTRIAL CLASSIFICATION

\* MONTHLY \* \* EDITED \*

BUSINESS ACTIVITY REPORTED IN SEPTEMBER, 1998

LOCATION : 33-131 MILAN (C.)

SIC CODE		NO. TAX RETURNS	TOTAL REPORTED GROSS RECEIPTS	TAXABLE GROSS RECEIPTS	REPORTED TAX DUE
7900 8100 8900 SERV	AMUSEMENT AND RECREATION SERVICES Legal Services Miscellaneous Services Tot. Services	12 33	70,915 605,218	51,481 576,432	3,507.14 39,269.43
TOT-	TOTAL FOR ALL INDUSTRIES IN THIS LOCATION	136	5,418,335	3,000,163	204,722.55
TEL-	INTERSTATE TELECOMMUNICATIONS	12	12,054	12,054	512.27

PAGE 118 RUN DATE: 10/09/98 RUN NUMBER: 249.00

\* MONTHLY \* \* EDITED \*

# BUSINESS ACTIVITY REPORTED IN SEPTEMBER, 1998

### LOCATION : 33-156 GRANTS GOLF COURSE

SIC	NO. TAX	TOTAL REPORTED	TAXABLE	REPORTED
CODE	RETURNS	GROSS RECEIPTS	GROSS RECEIPTS	TAX DUE

PAGE 119 RUN DATE: 10/09/98 RUN NUMBER: 249.00

\* MONTHLY \* \* EDITED \*

# BUSINESS ACTIVITY REPORTED IN SEPTEMBER, 1998

LOCATION : 33-227 GRANTS (C.)

SIC CODE		ND. TAX RETURNS	TOTAL REPORTED GROSS RECEIPTS	TAXABLE GROSS RECEIPTS	REPORTED TAX DUE
1381 MINE	OIL AND GAS WELL DRILLING TOT. MINING				
1500 1610 1620	GENERAL BUILDING CONTRACTORS HIGHWAY CONTRACTORS NON-BUILDING HEAVY CONTRACTORS, EXCEPT HIGHWAY	20	569,448	496,839	33,847.15
1700	SPECIAL TRADE CONTRACTORS	21	85,209	56,490	0.040.05
CONS	TOT. CONTRACT CONSTRUCTION	46			3,848.35
00145	IDT. CONTRACT CONSTRUCTION	40	1,339,971	1,172,193	79,855.68
2000 3200	FOOD AND KINDRED PRODUCTS, EXCEPT MEAT PRODUCTS STONE, CLAY, GLASS, AND CONCRETE PRODUCTS				
3500	MACHINERY, EXCEPT ELECTRICAL	0	122-	65-	4.45-
3600	ELECTRICAL MACHINERY, EQUIPMENT AND SUPPLIES				
3700	TRANSPORTATION EQUIPMENT				
3900	MISCELLANEOUS MANUFACTURING	7	26,428	21,362	1,452.94
MFG-	TOT. MANUFACTURING	15	762,353	72,520	4,938.07
				-,- <u>-</u> -	,
4100	LOCAL AND HIGHWAY PASSENGER TRANSPORTATION				
4200	MOTOR FREIGHT TRANS., WAREHOUSING, TRANS. SERVICES				
4810	TELEPHONE AND TELEGRAPH COMMUNICATIONS	21	279,181	275,058	18,738.31
4830	RADIO AND TELEVISION BROADCASTING		2:0,101	275,000	10,700.01
4900	ELECTRIC WATER AND SANITARY SERVICE UTILITIES				
4920	GAS UTILITIES	7	83,077	78,106	5,320.94
TCU-	TOT. TRANSPORTATION, COMMUNICATIONS AND UTILITIES	35	1,008,361	664,258	
100	TOT: TRANSFORTATION, COMMONICATIONS AND DITETTES	35	1,008,361	664,256	45,220.28
5020	DRUGS, CHEMICALS AND ALLIED PRODUCTS				
5040	GROCERIES AND RELATED PRODUCTS	5	22,001	0,400	6.46
5070		5	32,001	9,400-	640.39-
5080	HARDWARE, PLUMBING AND HEATING EQUIP. AND SUPPLIES	•			
	MACHINERY, EQUIPMENT AND SUPPLIES	3	302	48	3.27
5090	MISCELLANEOUS WHOLESALERS	21	137,560	44,935	3,061.22
5092	PETROLEUM AND PETROLEUM PRODUCTS				
WHSL	TOT. WHOLESALE TRADE	33	262,899	127,070	8,656.63
5000		,			
5200	BUILDING MATERIALS				
5251	HARDWARE STORES				
5300	GENERAL MERCHANDISE, EXCEPT DEPARTMENT STORES	14	773,159	768,778	52,373.03
5400	RETAIL FOOD STORES	6	1,225,659	1,105,577	75,317.46
5510	MOTOR VEHICLE DEALERS	6	133,757	51,004	3,474.62
5540	GASOLINE SERVICE STATIONS	5	456,137	121,685	8,289.82
5592	MOBILE HOME DEALERS				
5599	MISCELLANEOUS VEHICLE AND AUTO ACCESSORY DEALERS	3	277,799	186,212	12,685,71
5600	APPAREL AND ACCESSORY STORES	6	159,610	159,610	10,873,46
5700	FURNITURE, HOME FURNISHINGS AND APPLIANCE STORES	4	22,871	7,484	509.86
			,	.,	000.00

PAGE 120 RUN DATE: 10/09/98 RUN NUMBER: 249.00

\* MONTHLY \* \* EDITED \*

### BUSINESS ACTIVITY REPORTED IN SEPTEMBER, 1998

LOCATION : 33-227 GRANTS (C.)

SIC CODE		NO. TAX RETURNS	TOTAL REPORTED GROSS RECEIPTS	TAXABLE GROSS RECEIPTS	REPORTED TAX DUE
5800	EATING AND DRINKING PLACES	24	806,819	799,450	54,462.54
5813	LIQUOR DISPENSERS - BY THE DRINK	6	144,416	144,416	9,838.33
5910 5990	DRUG AND PROPRIETARY STORES MISCELLANEOUS RETAILERS	58	727,473	550,241	37,427.58
RETL	TOT. RETAIL TRADE	137	5,339,710	4,320,660	294,287.30
		_			
6000 6100 6120	BANKS CREDIT AGENCIES, EXCEPT BANKS AND S-AND-L ASSOC. SAVINGS AND LOAN ASSOCIATIONS	3	78,251	63,124	4,300.31
6510 6700	REAL EST. OPER-LESR-AGT., ETC., AND TITLE ABSTRACT HOLDING AND OTHER INVESTMENT COMPANIES	4	47,851	47,306	3,222.74
FIRE	TOT. FINANCE, INSURANCE AND REAL ESTATE	10	136,871	113,889	7,758.66
7000	HOTELS, MOTELS, TRAILER PARKS AND OTHER LODGING	11	415,899	408,075	27,800.10
7200	PERSONAL SERVICES	26	80,778	78,489	5,347.10
7300	MISCELLANEOUS BUSINESS SERVICES	29	1,076,973	972,701	66,265,29
7500	AUTOMOBILE RENTAL, REPAIR AND OTHER SERVICES	20	130,379	124,212	8,461.98
7600	MISCELLANEOUS REPAIR SERVICES	4	20,647	15,640	1,065.46
7800	MOTION PICTURE THEATERS AND PRODUCTION	-	20,04/	10,040	1,005.40
7900	AMUSEMENT AND RECREATION SERVICES	4	65,464	52,891	3,603.23
8010	PHYSICIANS, DENTISTS AND OTHERS	11	222,713	177,674	12,104.05
8060	HOSPITALS AND OTHER HEALTH SERVICES	3	45,771	45,771	3, 118, 17
8100	LEGAL SERVICES	3	33,401	33.401	2,275.43
8600	NONPROFIT MEMBERSHIP ORGANIZATIONS	5	33,401	33,401	2,275.43
8900	MISCELLANEOUS SERVICES	50	191,187	161,054	10,971.82
SERV	TOT. SERVICES	164	2,379,270	2,165,967	
JERV	IOT. SERVICES	164	2,373,270	2,105,907	147,556.56
9999	NONCLASSIFIABLE ESTABLISHMENTS ~ (SERVICES)				
тот-	TOTAL FOR ALL INDUSTRIES IN THIS LOCATION	443	11,369,676	8,776,797	597,827.09
TEL-	INTERSTATE TELECOMMUNICATIONS	16	65,194	65,141	2,768.52

#### TAXATION AND REVENUE DEPARTMENT STATE OF NEW MEXICO COMBINED REVENUE SYSTEM ANALYSIS OF GROSS RECEIPTS TAX BY STANDARD INDUSTRIAL CLASSIFICATION

PAGE 121 RUN DATE: 10/09/98 RUN NUMBER: 249.00

- \* MONTHLY \*
- \* EDITED \*

### BUSINESS ACTIVITY REPORTED IN SEPTEMBER, 1998

#### LOCATION : 33-033 RMDR CIBOLA CNTY

SIC CODE		NO. TAX RETURNS	TOTAL REPORTED GROSS RECEIPTS	TAXABLE GROSS RECEIPTS	REPORTED TAX DUE
1500 1610 1620 1700 CONS	GENERAL BUILDING CONTRACTORS HIGHWAY CONTRACTORS NON-BUILDING HEAVY CONTRACTORS, EXCEPT HIGHWAY SPECIAL TRADE CONTRACTORS TOT. CONTRACT CONSTRUCTION	11 3 3 11 28	263,540 1,586,975 5,737 285,072 2,141,324	198,160 1,397,785 5,737 49,308 1,650,990	11,845.02 87,361.55 358.57 3,081.76 102,646.90
3200 3500 3600 3900 MFG-	STONE, CLAY, GLASS, AND CONCRETE PRODUCTS MACHINERY, EXCEPT ELECTRICAL ELECTRICAL MACHINERY,EQUIPMENT AND SUPPLIES MISCELLANEOUS MANUFACTURING TOT. MANUFACTURING	5 11	416,945 426,708	276,290 280,688	17,268.16 17,542.97
4200 4810 4900 4920 TCU-	MOTOR FREIGHT TRANS., WAREHOUSING, TRANS. SERVICES TELEPHONE AND TELEGRAPH COMMUNICATIONS ELECTRIC WATER AND SANITARY SERVICE UTILITIES GAS UTILITIES TOT. TRANSPORTATION, COMMUNICATIONS AND UTILITIES	22 7 35	204,673 31,909 706,965	202,658 14,421 498,407	12,666.13 901.34 31,150.42
5020 5040 5080 5090	DRUGS, CHEMICALS AND ALLIED PRODUCTS GROCERIES AND RELATED PRODUCTS MACHINERY, EQUIPMENT AND SUPPLIES MISCELLANEOUS WHOLESALERS	3	1,253 17,255	260 1,803	16.25 112.66
5092 WHSL	PETROLEUM AND PETROLEUM PRODUCTS TOT. WHOLESALE TRADE	16	204,002	173,360	10,835.00
5300 5400 5800 5813	GENERAL MERCHANDISE, EXCEPT DEPARTMENT STORES RETAIL FOOD STORES EATING AND DRINKING PLACES LIQUOR DISPENSERS - BY THE DRINK	6 6 5	228,735 30,214 59,773	10,312 27,607 59,773	644.53 1,725.46 3,735.80
5920 5990 RETL	PACKAGE LIQUOR STORES MISCELLANEOUS RETAILERS TOT. RETAIL TRADE	27 50	266,161 696,168	217,581 423,987	13,598.83 26,499.20
6000 6100 FIRE	BANKS CREDIT AGENCIES, EXCEPT BANKS AND S-AND-L ASSOC. TOT. FINANCE, INSURANCE AND REAL ESTATE				
7300 7500 7600 7800 7900	MISCELLANEOUS BUSINESS SERVICES AUTOMOBILE RENTAL, REPAIR AND OTHER SERVICES MISCELLANEOUS REPAIR SERVICES MOTION PICTURE THEATERS AND PRODUCTION AMUSEMENT AND RECREATION SERVICES	8 3 5	45,028 12,230 47,182	44,859 12,230 41,582	2,803.68 764.39 2,519.52

PAGE 122 RUN DATE: 10/09/98 RUN NUMBER: 249.00

\* MONTHLY \* \* EDITED \*

### BUSINESS ACTIVITY REPORTED IN SEPTEMBER, 1998

LOCATION : 33-033 RMDR CIBOLA CNTY

SIC CODE		ND. TAX RETURNS	TOTAL REPORTED GROSS RECEIPTS	TAXABLE GROSS RECEIPTS	REPORTED TAX DUE
8010 8900 SERV	PHYSICIANS, DENTISTS AND OTHERS MISCELLANEOUS SERVICES TOT. SERVICES	25 45	139,980 306,072	131,426 291,269	8,311.05 18,221.85
9999	NONCLASSIFIABLE ESTABLISHMENTS - (SERVICES)				
тот-	TOTAL FOR ALL INDUSTRIES IN THIS LOCATION	188	4,504,739	3,338,148	208,111.86
TEL-	INTERSTATE TELECOMMUNICATIONS	13	43,720	43,669	1,855.95

#### TAXATION AND REVENUE DEPARTMENT STATE OF NEW MEXICO COMBINED REVENUE SYSTEM ANALYSIS OF GROSS RECEIPTS TAX BY STANDARD INDUSTRIAL CLASSIFICATION

PAGE 123 RUN DATE: 10/09/98 RUN NUMBER: 249.00

\* MONTHLY \*

\* EDITED \*

	LOCATION	:	09-102	RATON
--	----------	---	--------	-------

SIC CODE		NO. TAX RETURNS	TOTAL REPORTED GROSS RECEIPTS	TAXABLE GROSS RECEIPTS	REPORTED TAX DUE
0700 AGR I	AGRICULTURAL SERVICES TOT. AGRICULTURE				
1381 MINE	OIL AND GAS WELL DRILLING TOT. MINING				
1500 1610 1620	GENERAL BUILDING CONTRACTORS HIGHWAY CONTRACTORS	23	1,550,739	1,342,885	93,162.66
1700	NON-BUILDING HEAVY CONTRACTORS, EXCEPT HIGHWAY Special trade contractors	27	823,061	474,611	32,926.14
CONS	TOT. CONTRACT CONSTRUCTION	55	2,444,656	1,823,102	126,477.72
CUNS	TUT. CONTRACT CONSTRUCTION	55	2,444,000	1,823,102	120,477.72
2000 2010 2700	FOOD AND KINDRED PRODUCTS, EXCEPT MEAT PRODUCTS MEAT PACKING AND OTHER MEAT PRODUCTS PRINTING AND PUBLISHING				
3400 3600 3700	PRIMARY METAL INDUST., FABRICATED METAL PRODUCTS ELECTRICAL MACHINERY,EQUIPMENT AND SUPPLIES TRANSPORTATION EQUIPMENT	3	381,785	50	3.47
3900	MISCELLANEOUS MANUFACTURING				
MFG-	TOT. MANUFACTURING	11	466,618	73,022	5,065.94
4 100 4200	LOCAL AND HIGHWAY PASSENGER TRANSPORTATION MOTOR FREIGHT TRANS., WAREHOUSING, TRANS. SERVICES	З	190, 199	4,460	309.44
4500	AIR TRANSPORTATION		400.004	107 010	10,000,11
4810 4830 4900	TELEPHONE AND TELEGRAPH COMMUNICATIONS Radio and television broadcasting Electric water and sanitary service utilities	22	188,221	187,912	13,036.41
4920	GAS UTILITIES	5	231,447	38,614	2,678,85
TCU-	TOT. TRANSPORTATION, COMMUNICATIONS AND UTILITIES	35	784,015	368,235	25,546.33
5010	MOTOR VEHICLES AND AUTOMOTIVE EQUIPMENT			000,200	20,040100
5020 5040 5070 5080	DRUGS, CHEMICALS AND ALLIED PRODUCTS GROCERIES AND RELATED PRODUCTS HARDWARE, PLUMBING AND HEATING EQUIP. AND SUPPLIES MACHINERY, EQUIPMENT AND SUPPLIES	6	17,348	0	0.00
5080 5090 5092	MISCELLANEOUS WHOLESALERS PETROLEUM AND PETROLEUM PRODUCTS	13	60,065	3,640	252.52
WHSL	TOT. WHOLESALE TRADE	25	614,215	106,842	7,412.16
5200 5251	BUILDING MATERIALS HARDWARE STORES	3	706,323	248,238	17,221.52
5300 5310	GENERAL MERCHANDISE, EXCEPT DEPARTMENT STORES DEPARTMENT STORES	3	68,016	67,666	4,694.35
5400	RETAIL FOOD STORES	7	1,456,600	1,209,662	83,920.32

\* MONTHLY \* \* EDITED \*

### BUSINESS ACTIVITY REPORTED IN SEPTEMBER, 1998

LOCATION : 09-102 RATON

SIC CODE		NO. TAX RETURNS	TOTAL REPORTED GROSS RECEIPTS	TAXABLE GROSS RECEIPTS	REPORTED TAX DUE
5510 5540 5599 5600 5700 5800 5813 5910 5990 RETL	MOTOR VEHICLE DEALERS GASOLINE SERVICE STATIONS MISCELLANEOUS VEHICLE AND AUTO ACCESSORY DEALERS APPAREL AND ACCESSORY STORES FURNITURE, HOME FURNISHINGS AND APPLIANCE STORES EATING AND DRINKING PLACES LIQUOR DISPENSERS - BY THE DRINK DRUG AND PROPRIETARY STORES MISCELLANEOUS RETAILERS TOT. RETAIL TRADE	8 3 21 7 61 125	416,254 261,198 108,054 92,269 815,935 90,541 770,677 5,937,501	387,326 197,968 108,054 63,041 814,834 90,541 438,166 4,547,117	26,870.73 13,734.00 7,496.29 4,373.44 56,529.11 6,281.31 30,397.78 315,456.24
6000 6100 6200 6300 6510 FIRE	BANKS CREDIT AGENCIES, EXCEPT BANKS AND S-AND-L ASSOC. SECUTY. AND COMDTY. BROKERS, DELRS., EXCGS., SERV. INSURANCE AGENTS, CARRIERS, BROKERS AND SERVICES REAL EST. OPER-LESR-AGT., ETC., AND TITLE ABSTRACT TOT. FINANCE, INSURANCE AND REAL ESTATE	3 6 12	156,965 37,662 241,626	104,221 34,595 154,900	7,230.35 2,400.06 10,746.22
7000 7200 7300 7500 7600 7800	HOTELS, MOTELS, TRAILER PARKS AND OTHER LODGING PERSONAL SERVICES MISCELLANEOUS BUSINESS SERVICES AUTOMOBILE RENTAL, REPAIR AND OTHER SERVICES MISCELLANEOUS REPAIR SERVICES MOTION PICTURE THEATERS AND PRODUCTION	14 20 18 11 9	566,592 178,349 255,267 143,072 34,104	566,592 178,349 212,178 131,489 32,583	39,307.33 12,373.00 14,719.83 9,122.02 2,260.41
7900 8010 8060 8100 8200	AMUSEMENT AND RECREATION SERVICES PHYSICIANS, DENTISTS AND OTHERS HOSPITALS AND OTHER HEALTH SERVICES LEGAL SERVICES EDUCATIONAL SERVICES	13 3 5	227,423 253,196 56,231	215,362 252,496 56,231	14,940.76 17,516.89 3,901.03
8900 8910 SERV	MISCELLANEOUS SERVICES ENGINEERING AND ARCHITECTURAL SERVICES TOT. SERVICES	53 150	172,924 1,916,577	157,411 1,831,121	10,920.37 127,034.04
9393 GOVT	LOCAL GOVERNMENT - MUNICIPALITIES TOT. GOVERNMENT				
TOT-	TOTAL FOR ALL INDUSTRIES IN THIS LOCATION	417	12,739,147	9,215,737	639,341.76
TEL-	INTERSTATE TELECOMMUNICATIONS	16	76,472	76,424	3,248.03

	STA	AND REVENUE DEP TE OF NEW MEXIC NED REVENUE SYS AX BY STANDARD	O TEM	ICATION	PAGE 125 RUN DATE: 10/09/98 RUN NUMBER: 249.00
	BUSINESS ACTIVITY	Y REPORTED IN S	EPTEMBER, 1998		
LOCATI	ION : 09-202 MAXWELL				
SIC CODE		ND. TAX RETURNS	TOTAL REPORTED GROSS RECEIPTS	TAXABLE GROSS RECEIPTS	REPORTED TAX DUE
1500 CONS	GENERAL BUILDING CONTRACTORS TOT. CONTRACT CONSTRUCTION				
4810 4900 TCU-	TELEPHONE AND TELEGRAPH COMMUNICATIONS ELECTRIC WATER AND SANITARY SERVICE UTILITIES TOT. TRANSPORTATION, COMMUNICATIONS AND UTILITIES	7	23,884	15,699	824.19
5300 5400 5990 RETL	GENERAL MERCHANDISE, EXCEPT DEPARTMENT STORES RETAIL FOOD STORES MISCELLANEOUS RETAILERS TOT. RETAIL TRADE				
7300 7500 7600 8900 SERV	MISCELLANEOUS BUSINESS SERVICES AUTOMOBILE RENTAL, REPAIR AND OTHER SERVICES MISCELLANEOUS REPAIR SERVICES MISCELLANEOUS SERVICES TOT. SERVICES	3 6	4,123 5,427	4,123 5,376	216.43 282.22
тот-	TOTAL FOR ALL INDUSTRIES IN THIS LOCATION	19	75,475	36,069	1,893.63
TEL-	INTERSTATE TELECOMMUNICATIONS	2	454	454	19.28

\* MONTHLY \* \* EDITED \*

# BUSINESS ACTIVITY REPORTED IN SEPTEMBER, 1998

LOCATION : 09-301 SPRINGER

SIC CODE		NO. TAX RETURNS	TOTAL REPORTED GROSS RECEIPTS	TAXABLE GROSS RECEIPTS	REPORTED TAX DUE
1500 1700 CONS	GENERAL BUILDING CONTRACTORS SPECIAL TRADE CONTRACTORS TOT. CONTRACT CONSTRUCTION	5 9 14	150,359 145,079 295,438	138,487 117,736 256,223	8,568.86 7,284.95 15,853.81
2700 3600 MFG-	PRINTING AND PUBLISHING ELECTRICAL MACHINERY,EQUIPMENT AND SUPPLIES TOT. MANUFACTURING	5	15,024	4,313	266.86
4200 4810 4830 4900	MOTOR FREIGHT TRANS., WAREHOUSING, TRANS. SERVICES TELEPHONE AND TELEGRAPH COMMUNICATIONS RADIO AND TELEVISION BROADCASTING ELECTRIC WATER AND SANITARY SERVICE UTILITIES	3 19	5,624 34,638	5,624 34,693	348.00 2,146.61
TCU-	TOT. TRANSPORTATION, COMMUNICATIONS AND UTILITIES	25	134,602	105,763	6,544.08
5090 5092 WHSL	MISCELLANEOUS WHOLESALERS PETROLEUM AND PETROLEUM PRODUCTS TOT. WHOLESALE TRADE	6	25,121	11.604	748.00
5200	BUILDING MATERIALS	Ū	20,121	11,004	718.00
5300 5400 5540 5599 5700	GENERAL MERCHANDISE, EXCEPT DEPARTMENT STORES RETAIL FOOD STORES GASOLINE SERVICE STATIONS MISCELLANEOUS VEHICLE AND AUTO ACCESSORY DEALERS FURNITURE, HOME FURNISHINGS AND APPLIANCE STORES	3 4	9,460 72,821	8,223 71,130	508.81 4,401.17
5910 5990	DRUG AND PROPRIETARY STORES MISCELLANEOUS RETAILERS	14	36,461	00.007	
RETL	TOT. RETAIL TRADE	27	258,870	32,687 237,032	2,022.50 14,666.38
7000	HOTELS, MOTELS, TRAILER PARKS AND OTHER LODGING				
7200 7300	PERSONAL SERVICES MISCELLANEOUS BUSINESS SERVICES	3	5,321	5,321	329.22
7500 7600 8010	AUTOMOBILE RENTAL, REPAIR AND OTHER SERVICES MISCELLANEOUS REPAIR SERVICES PHYSICIANS, DENTISTS AND OTHERS	3	9,489	9,327	577.13
8900 SERV	MISCELLANEOUS SERVICES TOT. SERVICES	9 21	43,392 79,585	43,263 77,092	2,676.87 4,770.04
тот-	TOTAL FOR ALL INDUSTRIES IN THIS LOCATION	98	808,640	692,027	42,819.17
TEL-	INTERSTATE TELECOMMUNICATIONS	14	12,485	12,554	533.52

PAGE 126 RUN DATE: 10/09/98 RUN NUMBER: 249.00

#### TAXATION AND REVENUE DEPARTMENT STATE OF NEW MEXICO COMBINED REVENUE SYSTEM

\* MONTHLY \* \* EDITED \*

BUSINESS ACTIVITY REPORTED IN SEPTEMBER, 1998

ANALYSIS OF GROSS RECEIPTS TAX BY STANDARD INDUSTRIAL CLASSIFICATION

LOCAT	ION : 09-401 CIMARRON				
SIC CODE		NO. TAX RETURNS	TOTAL REPORTED GROSS RECEIPTS	TAXABLE GROSS RECEIPTS	REPORTED TAX DUE
0100 AGRI	AGRICULTURAL PRODUCTION TOT. AGRICULTURE				
1500 1620 1700	GENERAL BUILDING CONTRACTORS Non-Building Heavy contractors, except highway Special trade contractors	4	16,450	16,450	1,017.85
CONS	TOT. CONTRACT CONSTRUCTION	8	77,329	77,329	4,784.77
2400 3600 MFG-	LUMBER, WOOD AND PAPER PRODUCTS ELECTRICAL MACHINERY,EQUIPMENT AND SUPPLIES TOT. MANUFACTURING	3	209,396	73	4.53
4100 4810 4830 4900	LOCAL AND HIGHWAY PASSENGER TRANSPORTATION TELEPHONE AND TELEGRAPH COMMUNICATIONS RAOIO AND TELEVISION BROADCASTING ELECTRIC WATER AND SANITARY SERVICE UTILITIES	12	23,421	23,416	1,448.85
4920 TCU-	GAS UTILITIES TOT. TRANSPORTATION, COMMUNICATIONS AND UTILITIES	16	177,204	159,700	9,881.43
5090 WHSL	MISCELLANEOUS WHOLESALERS TOT. WHOLESALE TRADE	4 4	9,589 9,589	6,227 6,227	385.32 385.32
5300 5310 5540 5800 5990 RETL	GENERAL MERCHANDISE, EXCEPT DEPARTMENT STORES DEPARTMENT STORES GASOLINE SERVICE STATIONS EATING AND DRINKING PLACES MISCELLANEOUS RETAILERS TOT. RETAIL TRADE	6 8 19	231,300 21,905 524,319	74,688 19,963 221,496	4,621.30 1,235.24 13,705.09
6000 F I RE	BANKS TOT. FINANCE, INSURANCE AND REAL ESTATE				
7000 7200 7300 7500	HOTELS, MOTELS, TRAILER PARKS AND OTHER LODGING PERSONAL SERVICES MISCELLANEOUS BUSINESS SERVICES AUTOMOBILE RENTAL, REPAIR AND OTHER SERVICES	5	11,990	11,821	731.44
8900 SERV	MISCELLANEOUS SERVICES TOT. SERVICES	12 22	7,347 42,360	6,442 39,425	398.64 2,439.44

9999 NONCLASSIFIABLE ESTABLISHMENTS - (SERVICES)

PAGE 128 RUN DATE: 10/09/98 RUN NUMBER: 249.00

\_

\* MONTHLY \* \* EDITED \*

LOCAT	ION : 09-401 CIMARRON				
SIC CODE		NO. TAX Returns	TOTAL REPORTED GROSS RECEIPTS	TAXABLE GROSS RECEIPTS	REPORTED TAX DUE
тот-	TOTAL FOR ALL INDUSTRIES IN THIS LOCATION	76	1,087,977	536,713	33,209.11
TEL-	INTERSTATE TELECOMMUNICATIONS	8	11,977	11,969	508.67

#### TAXATION AND REVENUE DEPARTMENT STATE DF NEW MEXICO COMBINED REVENUE SYSTEM \* MONTHLY \* ANALYSIS OF GROSS RECEIPTS TAX BY STANDARD INDUSTRIAL CLASSIFICATION

PAGE 129 RUN DATE: 10/09/98 RUN NUMBER: 249.00

\* EDITED \*

#### BUSINESS ACTIVITY REPORTED IN SEPTEMBER, 1998

LOCATION : 09-509 EAGLE NEST

SIC CODE		ND. TAX RETURNS	TDTAL REPORTED GROSS RECEIPTS	TAXABLE GRDSS RECEIPTS	REPORTED TAX DUE
1500 1610 1700 CONS	GENERAL BUILDING CONTRACTORS HIGHWAY CONTRACTORS SPECIAL TRADE CONTRACTORS TOT. CONTRACT CONSTRUCTION	9 15	22,558 404,821	19,773 398,750	1,223.43 24,672.64
3600 MFG-	ELECTRICAL MACHINERY,EQUIPMENT AND SUPPLIES TOT. MANUFACTURING				
4810 4900 TCU-	TELEPHONE AND TELEGRAPH COMMUNICATIONS ELECTRIC WATER AND SANITARY SERVICE UTILITIES TOT. TRANSPORTATION, COMMUNICATIONS AND UTILITIES	12	33,671	32,945	2,038.47
5090 WHSL	MISCELLANEOUS WHOLESALERS Tot. Wholesale trade				
5200 5300 5310 5540 5540 5600 5700 5800 5990 RETL	BUILDING MATERIALS GENERAL MERCHANDISE, EXCEPT DEPARTMENT STORES DEPARTMENT STORES RETAIL FOOD STORES GASOLINE SERVICE STATIONS APPAREL AND ACCESSORY STORES FURNITURE, HOME FURNISHINGS AND APPLIANCE STORES EATING AND DRINKING PLACES MISCELLANEOUS RETAILERS TOT. RETAIL TRADE	4 15 27	43,569 155,666 593,534	43,569 153,167 411,368	2,695.83 9,477.19 25,453.38
6300 6510 FIRE	INSURANCE AGENTS, CARRIERS, BROKERS AND SERVICES REAL EST. OPER-LESR-AGT., ETC., AND TITLE ABSTRACT TOT. FINANCE, INSURANCE AND REAL ESTATE	З	51,858	51,858	3,208.72
7000 7300 8900 SERV	HOTELS, MOTELS, TRAILER PARKS AND OTHER LODGING MISCELLANEOUS BUSINESS SERVICES MISCELLANEOUS SERVICES TOT. SERVICES	4 4 6 14	48,911 25,291 41,593 115,795	48,911 25,172 41,593 115,676	3,026.37 1,557.52 2,573.56 7,157.45
тот-	TOTAL FOR ALL INDUSTRIES IN THIS LOCATION	75	1,200,356	* 1,011,274	62,572.58
TEL-	INTERSTATE TELECOMMUNICATIONS	6	1,328	1,328	56.44

\* MONTHLY \* \* EDITED \*

# BUSINESS ACTIVITY REPORTED IN SEPTEMBER, 1998

			CITEMDER, 1996		
LOCAT	ION : 09-600 ANGEL FIRE				
SIC CODE		NO. TAX RETURNS	TOTAL REPORTED GROSS RECEIPTS	TAXABLE GROSS RECEIPTS	REPORTED TAX DUE
0700 0800	AGRICULTURAL SERVICES FORESTRY AND FISHERIES				
AGRI	TOT. AGRICULTURE	3	12,774	12,084	747.70
1500 1620 1700	GENERAL BUILDING CONTRACTORS NON-BUILDING HEAVY CONTRACTORS, EXCEPT HIGHWAY SPECIAL TRADE CONTRACTORS	21	512,186	450,976	27,904.10
CONS	TOT. CONTRACT CONSTRUCTION	36	622,361	478,797	29,625.56
2700 3200 3600 3900 MFG-	PRINTING AND PUBLISHING STONE, CLAY, GLASS, AND CONCRETE PRODUCTS ELECTRICAL MACHINERY,EQUIPMENT AND SUPPLIES MISCELLANEOUS MANUFACTURING				
	TOT. MANUFACTURING	5	57,323	12,442	769.84
4810 4900 4920	TELEPHONE AND TELEGRAPH COMMUNICATIONS ELECTRIC WATER AND SANITARY SERVICE UTILITIES GAS UTILITIES				
TCU-	TOT. TRANSPORTATION, COMMUNICATIONS AND UTILITIES	21	307,376	304,976	18,870.38
5080	MACHINERY, EQUIPMENT AND SUPPLIES	3	117	43	
5090	MISCELLANEOUS WHOLESALERS	8	67,269		2.68
WHSL	TOT. WHOLESALE TRADE	11		17,182	1,063.15
5200	BUILDING MATERIALS		67,386	17,225	1,065.83
5300	GENERAL MERCHANDISE, EXCEPT DEPARTMENT STORES				
5310	DEPARTMENT STORES	4	5,849	5,849	361.92
5400	RETAIL FOOD STORES				
5599					
5700	MISCELLANEOUS VEHICLE AND AUTO ACCESSORY DEALERS FURNITURE, HOME FURNISHINGS AND APPLIANCE STORES				
5800 5910	EATING AND DRINKING PLACES				
5990	DRUG AND PROPRIETARY STORES				
RETL	MISCELLANEOUS RETAILERS	19	123,413	89,606	5,544,40
REIL	TOT. RETAIL TRADE	34	1,801,024	1,128,548	69,828.92
6000	BANKS			7	
C 1 C C					

3

10

20

343

1,206,295

1,284,467

343

1,206,295

1,263,769

21.20

74,639.51

78,195.72

6100 CREDIT AGENCIES, EXCEPT BANKS AND S-AND-L ASSOC.
6200 SECUTY. AND COMDTY. BROKERS, DELRS., EXCGS., SERV.
6300 INSURANCE AGENTS, CARRIERS, BROKERS AND SERVICES
6510 REAL EST. OPER-LESR-AGT., ETC., AND TITLE ABSTRACT
6550 REAL ESTATE SUBDIVIDERS AND DEVELOPERS
6700 HOLDING AND OTHER INVESTMENT COMPANIES
FIRE TOT. FINANCE, INSURANCE AND REAL ESTATE

\* MONTHLY \* \* EDITED \*

### BUSINESS ACTIVITY REPORTED IN SEPTEMBER, 1998

LOCATION : 09-600 ANGEL FIRE

SIC CODE		NO. TAX RETURNS	TOTAL REPORTED GROSS RECEIPTS	TAXABLE GROSS RECEIPTS	REPORTED TAX DUE
7000 7200 7300 7500 7600 7900 8010 8900 8910 SERV	HOTELS, MOTELS, TRAILER PARKS AND OTHER LODGING PERSONAL SERVICES MISCELLANEOUS BUSINESS SERVICES AUTOMOBILE RENTAL, REPAIR AND OTHER SERVICES MISCELLANEOUS REPAIR SERVICES AMUSEMENT AND RECREATION SERVICES PHYSICIANS, DENTISTS AND OTHERS MISCELLANEOUS SERVICES ENGINEERING AND ARCHITECTURAL SERVICES TOT. SERVICES	3 12 4 27 10 62	7,128 66,121 14,318 199,827 81,890 1,132,152	7,128 23,423 13,313 178,308 81,890 1,066,817	441.07 1,449.32 823.73 11,032.82 5,062.79 66,005.18
TOT-	TOTAL FOR ALL INDUSTRIES IN THIS LOCATION	192	5,284,863	4,284,659	265,109.13
TEL-	INTERSTATE TELECOMMUNICATIONS	13	19,141	19,135	813.23

\* MONTHLY \* \* EDITED \*

### BUSINESS ACTIVITY REPORTED IN SEPTEMBER, 1998

### LOCATION : 09-009 RMDR COLFAX CNTY

SIC CODE		NO. TAX RETURNS	TOTAL REPORTED GROSS RECEIPTS	TAXABLE GROSS RECEIPTS	REPORTED TAX DUE
0100 0700 0800	AGRICULTURAL PRODUCTION AGRICULTURAL SERVICES FORESTRY AND FISHERIES	З	50,933	50,933	2,865.00
AGRI	TOT. AGRICULTURE	6	63,334	58,904	3,313.37
1381 MINE	OIL AND GAS WELL DRILLING TOT. MINING				
1500	GENERAL BUILDING CONTRACTORS	20	639,063	636,488	35,802.45
1610	HIGHWAY CONTRACTORS	5	399,448	353,411	19,879.36
1620	NON-BUILDING HEAVY CONTRACTORS, EXCEPT HIGHWAY	3	67,215	33, 127	1,863.41
1700	SPECIAL TRADE CONTRACTORS	13	405,295	393,654	22, 143.03
CONS	TOT. CONTRACT CONSTRUCTION	41	1,511,021	1,416,680	79,688.25
3600	ELECTRICAL MACHINERY, EQUIPMENT AND SUPPLIES				
3900 MFG-	MISCELLANEDUS MANUFACTURING TOT. MANUFACTURING				
Mr G-	TOT. MANUFACTURING	4	7,101	5,789	325.65
4100	LOCAL AND HIGHWAY PASSENGER TRANSPORTATION				
4200	MOTOR FREIGHT TRANS., WAREHOUSING, TRANS. SERVICES				
4500	AIR TRANSPORTATION				
4810	TELEPHONE AND TELEGRAPH COMMUNICATIONS	20	115,541	115,272	6,484.07
4900	ELECTRIC WATER AND SANITARY SERVICE UTILITIES		110,041	110,272	0,484.07
TCU-	TOT. TRANSPORTATION, COMMUNICATIONS AND UTILITIES	26	481,535	370,638	20,848.40
5080	MACHINERY, EQUIPMENT AND SUPPLIES				
5090	MISCELLANEOUS WHOLESALERS				
WHSL	TOT. WHOLESALE TRADE	4	57,961	57,961	3,260.30
5000			,		0,200.00
5200	BUILDING MATERIALS				
5300 5599	GENERAL MERCHANDISE, EXCEPT DEPARTMENT STORES				
5599 5800	MISCELLANEOUS VEHICLE AND AUTO ACCESSORY DEALERS				
5990	EATING AND DRINKING PLACES	10			
RETL	MISCELLANEOUS RETAILERS	13	1,973,673	1,972,508	110,923.07
REIL	TOT. RETAIL TRADE	18	2,224,961	2,177,320	122,443.76
6510	REAL EST. OPER-LESR-AGT., ETC., AND TITLE ABSTRACT	5	178,443	178,443	10,037.40
FIRE	TOT. FINANCE, INSURANCE AND REAL ESTATE	5	178,443	178,443	10,037.40
7000	HOTELS, MOTELS, TRAILER PARKS AND OTHER LODGING	8	43,189	43,189	2,429.39
7300	MISCELLANEOUS BUSINESS SERVICES	7	34,340	8,454	475.55
7500	AUTOMOBILE RENTAL, REPAIR AND OTHER SERVICES			-	
7600 7900	MISCELLANEOUS REPAIR SERVICES	4	15,784	15,784	887.83
/900	AMUSEMENT AND RECREATION SERVICES				

\* MONTHLY \* \* EDITED \*

#### BUSINESS ACTIVITY REPORTED IN SEPTEMBER, 1998

LOCATION : 09-009 RMDR COLFAX CNTY

SIC CODE		NO. TAX RETURNS	TOTAL REPORTED GROSS RECEIPTS	TAXABLE GROSS RECEIPTS	REPORTED TAX DUE
8600 8900 8910	NONPROFIT MEMBERSHIP ORGANIZATIONS MISCELLANEOUS SERVICES ENGINEERING AND ARCHITECTURAL SERVICES	28	184,130	170,830	9,609.20
SERV	TOT. SERVICES	51	869,459	830,273	46,702.92
9393 GOVT	LOCAL GOVERNMENT - MUNICIPALITIES TOT. GOVERNMENT				
тот-	TOTAL FOR ALL INDUSTRIES IN THIS LOCATION	158	5,412,145	5,114,338	287,651.03
TEL-	INTERSTATE TELECOMMUNICATIONS	13	40,012	40,012	1,700.53

PAGE 134 RUN DATE: 10/09/98 RUN NUMBER: 249.00

\* MONTHLY \* \* EDITED \*

LOCATI	CON : 05-103 CLOVIS				
SIC CODE		NO. TAX RETURNS	TOTAL REPORTED GROSS RECEIPTS	TAXABLE GROSS RECEIPTS	REPORTED TAX DUE
0100 0700 AGRI	AGRICULTURAL PRODUCTION AGRICULTURAL SERVICES TOT. AGRICULTURE				
1400 MINE	NONMETALLIC MINERALS, EXCEPT FUELS AND POTASH TOT. MINING				
1500 1620 1700 CONS	GENERAL BUILDING CONTRACTORS NON-BUILDING HEAVY CONTRACTORS, EXCEPT HIGHWAY SPECIAL TRADE CONTRACTORS TOT. CONTRACT CONSTRUCTION	74 139	1,579,557 5,451,159	797,762 4,026,793	49,361.51 249,152.37
2000 2300 2400 2700 3200 3400	FOOD AND KINDRED PRODUCTS, EXCEPT MEAT PRODUCTS APPAREL AND TEXTILE MILL PRODUCTS LUMBER, WOOD AND PAPER PRODUCTS PRINTING AND PUBLISHING STONE, CLAY, GLASS, AND CONCRETE PRODUCTS PRIMARY METAL INDUST., FABRICATED METAL PRODUCTS				
3500 3600 3700	MACHINERY, EXCEPT ELECTRICAL ELECTRICAL MACHINERY, EQUIPMENT AND SUPPLIES TRANSPORTATION EQUIPMENT	З	54,861	10, 157	628.50
3900 MFG-	MISCELLANEOUS MANUFACTURING TOT. MANUFACTURING	12 28	1,944,854 2,601,754	36,153 165,192	2,236.97 10,221.26
4100 4200 4810 4830 4900 4920 TCU-	LOCAL AND HIGHWAY PASSENGER TRANSPORTATION MOTOR FREIGHT TRANS., WAREHOUSING, TRANS. SERVICES TELEPHONE AND TELEGRAPH COMMUNICATIONS RADIO AND TELEVISION BROADCASTING ELECTRIC WATER AND SANITARY SERVICE UTILITIES GAS UTILITIES TOT. TRANSPORTATION, COMMUNICATIONS AND UTILITIES	3 3 7	186, 199	19,269	521.79 1,192.26 56,949.94 18,873.09 111,675.18 17,764.39 206,976.65
5010 5020 5040 5060	MOTOR VEHICLES AND AUTOMOTIVE EQUIPMENT DRUGS, CHEMICALS AND ALLIED PRODUCTS GROCERIES AND RELATED PRODUCTS ELECTRICAL GOODS AND HOUSEHOLD APPLIANCES	3 3	166,607 221,978	50,973 118,926	3,153.95 7,358.53
5070 5080 5090 5092 WHSL	ELECTRICAL GOODS AND HOUSEHOLD APPLIANCES HARDWARE, PLUMBING AND HEATING EQUIP. AND SUPPLIES MACHINERY, EQUIPMENT AND SUPPLIES MISCELLANEOUS WHOLESALERS PETROLEUM AND PETROLEUM PRODUCTS TOT. WHOLESALE TRADE	6 9 44 7 76	173,178- 139,144 1,949,317 530,050 3,085,902	29,259- 119,401 270,884 522,714 1,110,224	1,810.44- 7,387.91 16,751.68 32,342.95 68,685.83
5200 5251	BUILDING MATERIALS HARDWARE STORES	6	1,159,370	425,307	26,315.83

\* MONTHLY \* \* EDITED \*

#### BUSINESS ACTIVITY REPORTED IN SEPTEMBER, 1998

LOCATION : 05-103 CLOVIS

SIC CODE		NO. TAX RETURNS	TOTAL REPORTED GROSS RECEIPTS	TAXABLE GROSS RECEIPTS	REPORTED TAX DUE
5300 5310	GENERAL MERCHANDISE, EXCEPT DEPARTMENT STORES	10 6	411,696	307,101	19,001.85
5400	RETAIL FOOD STORES	22	2,127,645 4,424,985	2,050,003 3,927,943	126,846.64
5510	MOTOR VEHICLE DEALERS	11	4,424,985	612,395	243,041.45 37,891.93
5540	GASOLINE SERVICE STATIONS		309,839	262,334	16,231.92
5592	MOBILE HOME DEALERS	4	324,906	193,163	11,951,92
5599	MISCELLANEOUS VEHICLE AND AUTO ACCESSORY DEALERS	14	577,886	491,361	30,402.99
5600	APPAREL AND ACCESSORY STORES	19	688,119	683,428	42,287.06
5700	FURNITURE, HOME FURNISHINGS AND APPLIANCE STORES	17	591,263	439,946	27,221.63
5800	EATING AND DRINKING PLACES	45	2,597,772	2,585,897	160,002.35
5813	LIQUOR DISPENSERS - BY THE DRINK	11	457,883	449,367	27,804,55
5910	DRUG AND PROPRIETARY STORES	7	1,077,929	1,019,313	63,070.01
5920	PACKAGE LIQUOR STORES				
5990	MISCELLANEOUS RETAILERS	174	7,344,155	6,642,545	411,007.12
RETL	TOT. RETAIL TRADE	363	23,224,668	20,279,936	1,254,823.38
6000	BANKS	6	250,403	240,767	14,897.44
6100	CREDIT AGENCIES, EXCEPT BANKS AND S-AND-L ASSOC.	-			
6120	SAVINGS AND LOAN ASSOCIATIONS	3	37,687	29,109	1,801.13
6200 6300	SECUTY. AND COMDTY. BROKERS, DELRS., EXCGS., SERV.	3	07 004	07.004	4 700 00
6510	INSURANCE AGENTS, CARRIERS, BROKERS AND SERVICES REAL EST. OPER-LESR-AGT., ETC., AND TITLE ABSTRACT	19	27,634	27,634	1,709.86
6550	REAL EST. OPER-LESR-AGI., ETC., AND TITLE ADSTRACT REAL ESTATE SUBDIVIDERS AND DEVELOPERS	19	362,192	309,210	19,132.40
6700	HOLDING AND OTHER INVESTMENT COMPANIES	4	306,624	268,608	16,620.10
FIRE	TOT. FINANCE, INSURANCE AND REAL ESTATE	39	1,010,198	900,987	55,748.57
7000	HOTELS, MOTELS, TRAILER PARKS AND OTHER LODGING	12	774,407	729,138	45,115.41
7200	PERSONAL SERVICES	68	105,600	99,160	6,106.28
7300	MISCELLANEOUS BUSINESS SERVICES	54	1,049,252	900,760	55,734.54
7500	AUTOMOBILE RENTAL, REPAIR AND OTHER SERVICES	39	1,103,707	890,699	55,111.99
7600	MISCELLANEOUS REPAIR SERVICES	29	365,913	273,862	16,945.20
7800	MOTION PICTURE THEATERS AND PRODUCTION				
7900	AMUSEMENT AND RECREATION SERVICES	13	203,916	177,493	10,982.39
8010	PHYSICIANS, DENTISTS AND OTHERS	56	1,708,425	1,611,727	99,725.65
8060	HOSPITALS AND OTHER HEALTH SERVICES	19	1,462,574	1,459,192	90,287.49
8100	LEGAL SERVICES	27	439,211	337,801	20,901.45
8200	EDUCATIONAL SERVICES				
8600	NONPROFIT MEMBERSHIP ORGANIZATIONS	450	4 705 050	4 505 000	
8900	MISCELLANEOUS SERVICES	158	1,765,659	1,537,632	95,315.97
8910 SERV	ENGINEERING AND ARCHITECTURAL SERVICES	3	80,176	57,666	3,568.07
SERV	TOT. SERVICES	483	9,182,719	8,198,939	507,455.09

9999 NONCLASSIFIABLE ESTABLISHMENTS - (SERVICES)



TAXATION AND REVENUE DEPARTMENT STATE OF NEW MEXICO COMBINED REVENUE SYSTEM ANALYSIS OF GROSS RECEIPTS TAX BY STANDARD INDUSTRIAL CLASSIFICATION PAGE 136 RUN DATE: 10/09/98 RUN NUMBER: 249.00

\* MONTHLY \* \* EDITED \*

LOCATION : 05-103 CLOVIS				
SIC CODE	NO. TAX Returns	TOTAL REPORTED GROSS RECEIPTS	TAXABLE GROSS RECEIPTS	REPORTED TAX DUE
TOT- TOTAL FOR ALL INDUSTRIES IN T	HIS LOCATION 1,195	48,759,457	38,210,762	2,364,424.26
TEL- INTERSTATE TELECOMMUNICATIONS	20	315,473	315,428	13,405.69

\* MONTHLY \* \* EDITED \*

#### BUSINESS ACTIVITY REPORTED IN SEPTEMBER, 1998

LOCATION : 05-154 CLOVIS AIRPORT

SIC CODE	ND. TAX RETURNS	TOTAL REPORTED GROSS RECEIPTS	TAXABLE GROSS RECEIPTS	REPORTED TAX DUE
0700 AGR 1				
1700 CONS				

4500 AIR TRANSPORTATION 4810 TELEPHONE AND TELEGRAPH COMMUNICATIONS

- TCU- TOT. TRANSPORTATION, COMMUNICATIONS AND UTILITIES
- 7600 MISCELLANEOUS REPAIR SERVICES
- 8900 MISCELLANEOUS SERVICES
- SERV TOT. SERVICES

TOT-	TOTAL FOR ALL INDUSTRIES IN THIS LOCATION	7	261,086	9,923	533.38

#### TAXATION AND REVENUE DEPARTMENT STATE OF NEW MEXICO COMBINED REVENUE SYSTEM ANALYSIS OF GROSS RECEIPTS TAX BY STANDARD INDUSTRIAL CLASSIFICATION

\* MONTHLY \* \* EDITED \*

LOCATION : 05-203 GRADY				
SIC CODE	NO. TAX RETURNS	TOTAL REPORTED GROSS RECEIPTS	TAXABLE GROSS RECEIPTS	REPORTED TAX DUE
1700 SPECIAL TRADE CONTRACTORS CONS TOT. CONTRACT CONSTRUCTION				
4810 TELEPHONE AND TELEGRAPH COMMUNICATIONS 4900 ELECTRIC WATER AND SANITARY SERVICE UTILITIES TCU- TOT. TRANSPORTATION, COMMUNICATIONS AND UTILITIES	5	10,382	7,717	438.89
5300 GENERAL MERCHANDISE, EXCEPT DEPARTMENT STORES 5310 DEPARTMENT STORES 5540 GASOLINE SERVICE STATIONS 5990 MISCELLANEOUS RETAILERS RETL TOT. RETAIL TRADE	6	5,474	5,474	311.31
7300 MISCELLANEOUS BUSINESS SERVICES 8900 MISCELLANEOUS SERVICES SERV TOT. SERVICES				
TOT- TOTAL FOR ALL INDUSTRIES IN THIS LOCATION	15	180,823	178,082	10,128.40
TEL- INTERSTATE TELECOMMUNICATIONS	2	250	250	10.61

### TAXATION AND REVENUE DEPARTMENT STATE OF NEW MEXICO COMBINED REVENUE SYSTEM ANALYSIS OF GROSS RECEIPTS TAX BY STANDARD INDUSTRIAL CLASSIFICATION

\* MONTHLY \* \* EDITED \*

#### BUSINESS ACTIVITY REPORTED IN SEPTEMBER, 1998

## LOCATION : 05-302 TEXICO

SIC CODE		NO. TAX RETURNS	TOTAL REPORTED GROSS RECEIPTS	TAXABLE GROSS RECEIPTS	REPORTED TAX DUE
1500 1700 CONS	GENERAL BUILDING CONTRACTORS SPECIAL TRADE CONTRACTORS TOT. CONTRACT CONSTRUCTION				
2400 MFG-	LUMBER, WOOD AND PAPER PRODUCTS Tot. Manufacturing				
4810 4830	TELEPHONE AND TELEGRAPH COMMUNICATIONS RADIO AND TELEVISION BROADCASTING	10	24,859	16,421	995.51
4900 4920 TCU-	ELECTRIC WATER AND SANITARY SERVICE UTILITIES GAS UTILITIES TOT. TRANSPORTATION, COMMUNICATIONS AND UTILITIES	7 21	7,937 94,350	7,548 78,387	457.59 4,752.18
5040 5090 5092	GROCERIES AND RELATED PRODUCTS MISCELLANEOUS WHOLESALERS PETROLEUM AND PETROLEUM PRODUCTS	_		0.044	000 40
WHSL	TOT. WHOLESALE TRADE	7	4,651	3,944	239.10
5300 5400 5540 5600	GENERAL MERCHANDISE, EXCEPT DEPARTMENT STORES RETAIL FOOD STORES GASOLINE SERVICE STATIONS APPAREL AND ACCESSORY STORES	3 4	16,341 120,683	16,341 119,953	990.67 7,272.15
5800 5990 RETL	EATING AND DRINKING PLACES MISCELLANEOUS RETAILERS TOT. RETAIL TRADE	5 17	29,494 246,706	23,006 238,569	1,394.74 14,463.22
6000 F I RE	BANKS Tot. FINANCE, INSURANCE AND REAL ESTATE				
7000 7300	HOTELS, MOTELS, TRAILER PARKS AND OTHER LODGING MISCELLANEOUS BUSINESS SERVICES				
7600 8900	MISCELLANEOUS REPAIR SERVICES MISCELLANEOUS SERVICES	12	13,171	10,816	655.69
8910 SERV	ENGINEERING AND ARCHITECTURAL SERVICES TOT. SERVICES	17	67,518	38,361	2,325.65
тот-	TOTAL FOR ALL INDUSTRIES IN THIS LOCATION	66	422,983	367,972	22,308.28
TEL-	INTERSTATE TELECOMMUNICATIONS	6	9,969	9,969	423.67



RT ND. 080

\* MONTHLY \*

\* EDITED \*

TAXATION AND REVENUE DEPARTMENT STATE OF NEW MEXICO COMBINED REVENUE SYSTEM ANALYSIS OF GROSS RECEIPTS TAX BY STANDARD INDUSTRIAL CLASSIFICATION PAGE 140 RUN DATE: 10/09/98 RUN NUMBER: 249.00

OCAT	IDN : 05-402 MELROSE				
IC ODE		NO. TAX RETURNS	TOTAL REPORTED GROSS RECEIPTS	TAXABLE GROSS RECEIPTS	REPORTED TAX DUE
500 700 0NS	GENERAL BUILDING CONTRACTORS SPECIAL TRADE CONTRACTORS TOT. CONTRACT CONSTRUCTION	5	99,643	99,643	5,854.02
8600	ELECTRICAL MACHINERY, EQUIPMENT AND SUPPLIES			,	-,
900 IFG-	MISCELLANEOUS MANUFACTURING TOT. MANUFACTURING	з	290	290	17.02
810 830 900	TELEPHONE AND TELEGRAPH COMMUNICATIONS RADIO AND TELEVISION BROADCASTING ELECTRIC WATER AND SANITARY SERVICE UTILITIES	9	22,919	17,425	1,023.73
1920 CU-	GAS UTILITIES TOT. TRANSPORTATION, COMMUNICATIONS AND UTILITIES	12	75,321	62,260	3,657.78
5090 5092 VHSL	MISCELLANEOUS WHOLESALERS Petroleum and petroleum products Tot. Wholesale trade	3	63,291	27,404	1,609.99
5300 5400 5540 5599 5700	GENERAL MERCHANDISE, EXCEPT DEPARTMENT STORES RETAIL FOOD STORES GASOLINE SERVICE STATIONS MISCELLANEOUS VEHICLE AND AUTO ACCESSORY DEALERS FURNITURE, HOME FURNISHINGS AND APPLIANCE STORES	4	60,760	60,760	3,569.66
5800 5990 RETL	EATING AND DRINKING PLACES MISCELLANEOUS RETAILERS TOT. RETAIL TRADE	5 15	8,392 129,191	8,392 129,191	493.03 7,589.99
7200 7300	PERSONAL SERVICES MISCELLANEOUS BUSINESS SERVICES	7	102,639	102,379	6,014.76
7500 7600	AUTOMOBILE RENTAL, REPAIR AND OTHER SERVICES MISCELLANEOUS REPAIR SERVICES	4	20,315	20,218	1,187.83
8060 8900 SERV	HOSPITALS AND OTHER HEALTH SERVICES MISCELLANEOUS SERVICES TOT. SERVICES	5 21	4,371 131,814	4,371 131,457	256.82 7,723.10
rot-	TOTAL FOR ALL INDUSTRIES IN THIS LOCATION	59	499,549	450,245	26,451.90
FEL-	INTERSTATE TELECOMMUNICATIONS	4	1,542	1,542	65.55

\* MONTHLY \* \* EDITED \*

# BUSINESS ACTIVITY REPORTED IN SEPTEMBER, 1998

LOCATION : 05-005 RMDR CURRY CNTY

SIC CODE		NO. TAX RETURNS	TOTAL REPORTED GROSS RECEIPTS	TAXABLE GROSS RECEIPTS	REPORTED TAX DUE
0700 AGRI	AGRICULTURAL SERVICES TOT. AGRICULTURE				
1500 1700 CONS	GENERAL BUILDING CONTRACTORS SPECIAL TRADE CONTRACTORS TOT. CONTRACT CONSTRUCTION	16 15 31	1,160,150 406,177 1,566,328	917,731 274,586 1,192,317	49,328.02 14,759.00 64,087.02
3500 3600 3900 MFG-	MACHINERY, EXCEPT ELECTRICAL ELECTRICAL MACHINERY,EQUIPMENT AND SUPPLIES MISCELLANEOUS MANUFACTURING TOT. MANUFACTURING	7	41,539	13,299	714.83
			-		
4810 4830 4900	TELEPHONE AND TELEGRAPH COMMUNICATIONS RADIO AND TELEVISION BROADCASTING ELECTRIC WATER AND SANITARY SERVICE UTILITIES	22	602,855	597,735	32,128.23
4920	GAS UTILITIES	9	361,142	336,218	18,071.74
TCU-	TOT. TRANSPORTATION, COMMUNICATIONS AND UTILITIES	37	2,436,594	2,088,263	112,244.11
5020 5040 5070 5080	DRUGS, CHEMICALS AND ALLIED PRODUCTS GROCERIES AND RELATED PRODUCTS HARDWARE, PLUMBING AND HEATING EQUIP. AND SUPPLIES MACHINERY, EQUIPMENT AND SUPPLIES				
5090	MISCELLANEOUS WHOLESALERS	11	526,402	16,351	878.89
5092	PETROLEUM AND PETROLEUM PRODUCTS	3	14,640	13,048	701.31
WHSL	TOT. WHOLESALE TRADE	20	650,762	117,688	6,325.72
5252 5300 5310	FARM EQUIPMENT DEALERS GENERAL MERCHANDISE, EXCEPT DEPARTMENT STORES DEPARTMENT STORES	7	1,521,131	479,994	25,799.67
5400	RETAIL FOOD STORES	3	42,506	42,506	2,284.67
5599 5700 5800	MISCELLANEOUS VEHICLE AND AUTO ACCESSORY DEALERS FURNITURE, HOME FURNISHINGS AND APPLIANCE STORES EATING AND DRINKING PLACES	-		-,	_,
5990	MISCELLANEOUS RETAILERS	28	229,021	120,854	6,495.92
RETL	TOT. RETAIL TRADE	44	1,813,167	663,708	35,674.31
6510 FIRE	REAL EST. OPER-LESR-AGT., ETC., AND TITLE ABSTRACT TOT. FINANCE, INSURANCE AND REAL ESTATE			*	
7000	HOTELS, MOTELS, TRAILER PARKS AND OTHER LODGING				
7200	PERSONAL SERVICES	3	70,834	69,600	3,740.98
7300	MISCELLANEOUS BUSINESS SERVICES	9	662,402	598,790	32,184.95
7500	AUTOMOBILE RENTAL, REPAIR AND OTHER SERVICES	4	78,897	77,053	4,141.62

\* MONTHLY \* \* EDITED \*

# BUSINESS ACTIVITY REPORTED IN SEPTEMBER, 1998

LOCATION : 05-005 RMDR CURRY CNTY

SIC CODE		NO. TAX RETURNS	TOTAL REPORTED GROSS RECEIPTS	TAXABLE GROSS RECEIPTS	REPORTED TAX DUE
7600 MISCELLANEOUS REPAIR SERVICES 7900 AMUSEMENT AND RECREATION SERVICES 8200 EDUCATIONAL SERVICES	5	30,234	29,147	1,566.64	
8900 8910	MISCELLANEOUS SERVICES ENGINEERING AND ARCHITECTURAL SERVICES	23	172,505	148,822	7,999.18
SERV		50	1,061,609	969,577	52,114.77
тот-	TOTAL FOR ALL INDUSTRIES IN THIS LOCATION	195	9,177,618	5,072,492	272,646.44
TEL-	INTERSTATE TELECOMMUNICATIONS	15	83,283	83,245	3,537.92

\*

PAGE 143 RUN DATE: 10/09/98 RUN NUMBER: 249.00

\* MONTHLY \* \* EDITED \*

LOCATION : 27-104 FORT SUMNER						
SIC CODE		ND. TAX RETURNS	TOTAL REPORTED GROSS RECEIPTS	TAXABLE GROSS RECEIPTS	REPORTED TAX DUE	
1500 1610 1700	GENERAL BUILDING CONTRACTORS HIGHWAY CONTRACTORS SPECIAL TRADE CONTRACTORS	5	466,135	271,342	16,789.30	
CONS	TOT. CONTRACT CONSTRUCTION	11	617,269	360,126	22,282.83	
2700 3500 MFG-	PRINTING AND PUBLISHING Machinery, except electrical Tot. Manufacturing					
4100 4200 4810 4830 4900 4920	LOCAL AND HIGHWAY PASSENGER TRANSPORTATION MOTOR FREIGHT TRANS., WAREHOUSING, TRANS. SERVICES TELEPHONE AND TELEGRAPH COMMUNICATIONS RADIO AND TELEVISION BROADCASTING ELECTRIC WATER AND SANITARY SERVICE UTILITIES GAS UTILITIES	17	46,714	43,853	2,713.39	
TCU-	TOT. TRANSPORTATION, COMMUNICATIONS AND UTILITIES	24	181,515	130,314	8,063.18	
5070 5080 5090 5092 WHSL	HARDWARE, PLUMBING AND HEATING EQUIP. AND SUPPLIES MACHINERY, EQUIPMENT AND SUPPLIES MISCELLANEOUS WHOLESALERS PETROLEUM AND PETROLEUM PRODUCTS TOT. WHOLESALE TRADE	3 7	28,776 31,172	28,776 31,057	1,780.53 1,921.66	
5200	BUILDING MATERIALS	,	51,172	31,037	1,321.00	
5300 5400 5540 5600	GENERAL MERCHANDISE, EXCEPT DEPARTMENT STORES RETAIL FOOD STORES GASOLINE SERVICE STATIONS APPAREL AND ACCESSORY STORES	3 3	3,825 151,854	3,825 121,321	236.64 7,506.75	
5700 5800	FURNITURE, HOME FURNISHINGS AND APPLIANCE STORES EATING AND DRINKING PLACES	6	42,428	42,428	2,625.22	
5813 5910	LIQUOR DISPENSERS - BY THE DRINK DRUG AND PROPRIETARY STORES	4	62,259	62,259	3,852.28	
5990 RETL	MISCELLANEOUS RETAILERS TOT. RETAIL TRADE	9 32	162,325 670,785	64,192 432,943	3,971.87 26,788.30	
6000 6510 FIRE	BANKS REAL EST. OPER-LESR-AGT., ETC., AND TITLE ABSTRACT TOT. FINANCE, INSURANCE AND REAL ESTATE	3	7,529	6,931	428.87	
7000 7200	HOTELS, MOTELS, TRAILER PARKS AND OTHER LODGING PERSONAL SERVICES	3	1,332	1,332	82.41	
7300	MISCELLANEOUS BUSINESS SERVICES	3	14,012	12,551	776.61	



RT NO. 080

TAXATION AND REVENUE DEPARTMENT STATE OF NEW MEXICO COMBINED REVENUE SYSTEM ANALYSIS OF GROSS RECEIPTS TAX BY STANDARD INDUSTRIAL CLASSIFICATION PAGE 144 RUN DATE: 10/09/98 RUN NUMBER: 249.00

\* MONTHLY \* \* EDITED \*

### BUSINESS ACTIVITY REPORTED IN SEPTEMBER, 1998

OCATION : 27-104 FORT SUMNER

SIC CODE		NO. TAX RETURNS	TOTAL REPORTED GROSS RECEIPTS	TAXABLE GROSS RECEIPTS	REPORTED TAX DUE
500 900 010 060 600	AUTOMOBILE RENTAL, REPAIR AND OTHER SERVICES AMUSEMENT AND RECREATION SERVICES PHYSICIANS, DENTISTS AND OTHERS HOSPITALS AND OTHER HEALTH SERVICES NONPROFIT MEMBERSHIP ORGANIZATIONS	7	44,746	42,617	2,636.90
8900	MISCELLANEOUS SERVICES	10	49,948	49.748	3,078,18
SERV	TOT. SERVICES	30	243,491	239,699	14,831.38
100 0VT	FEDERAL GOVERNMENT - ALL OTHER Tot. Government				
- TO	TOTAL FOR ALL INDUSTRIES IN THIS LOCATION	110	1,775,645	1,216,842	75,292.14
EL-	INTERSTATE TELECOMMUNICATIONS	11	2,310	2,309	98.12

\* MONTHLY \* \* EDITED \*

### BUSINESS ACTIVITY REPORTED IN SEPTEMBER, 1998

### LOCATION : 27-027 RMDR DE BACA CNTY

SIC CODE		NO. TAX RETURNS	TOTAL REPORTED GROSS RECEIPTS	TAXABLE GROSS RECEIPTS	REPORTED TAX DUE
0100 AGRI	AGRICULTURAL PRODUCTION Tot. Agriculture				
1400 MINE	NONMETALLIC MINERALS, EXCEPT FUELS AND POTASH TOT. MINING				
1500 1610 1700 CONS	GENERAL BUILDING CONTRACTORS HIGHWAY CONTRACTORS SPECIAL TRADE CONTRACTORS TOT. CONTRACT CONSTRUCTION	3 3 9	85,063 502,013 5,067 592,143	85,063 304,398 5,067 394,528	4,784.79 17,122.39 285.04 22,192.22
48 10 4900	TELEPHONE AND TELEGRAPH COMMUNICATIONS ELECTRIC WATER AND SANITARY SERVICE UTILITIES	11	32,583	30,589	1,720.60
4920 TCU-	GAS UTILITIES TOT. TRANSPORTATION, COMMUNICATIONS AND UTILITIES	15	100,845	93,150	5,239.70
5300 5310 5813	GENERAL MERCHANDISE, EXCEPT DEPARTMENT STORES DEPARTMENT STORES LIQUOR DISPENSERS - BY THE DRINK				
5990 RETL	MISCELLANEOUS RETAILERS TOT. RETAIL TRADE	5	26,748	25,518	1,435.37
7300 7500 7600	MISCELLANEOUS BUSINESS SERVICES Automobile Rental, Repair and other services Miscellaneous Repair Services				
8900 SERV	MISCELLANEOUS SERVICES TOT. SERVICES	4 9	15,939 39,805	15,939 36,573	896.55 2,057.21
TOT-	TOTAL FOR ALL INDUSTRIES IN THIS LOCATION	41	977,695	594,096	33,417.93
TEL-	INTERSTATE TELECOMMUNICATIONS	3	320	320	13.60

PAGE 146 RUN DATE: 10/09/98 RUN NUMBER: 249.00

\* MONTHLY \* \* EDITED \*

### BUSINESS ACTIVITY REPORTED IN SEPTEMBER, 1998

LOCATION : 07-105 LAS CRUCES

SIC CODE		NO. TAX RETURNS	TOTAL REPORTED GROSS RECEIPTS	TAXABLE GROSS RECEIPTS	REPORTED TAX DUE
0100 0700 AGRI	AGRICULTURAL PRODUCTION AGRICULTURAL SERVICES TOT. AGRICULTURE	5 7 12	148,540 216,926 365,466	24,401 186,618 211,018	1,555.54 11,896.87 13,452.41
1381 MINE	OIL AND GAS WELL DRILLING TOT. MINING				
1500 1610 1620	GENERAL BUILDING CONTRACTORS HIGHWAY CONTRACTORS NON-BUILDING HEAVY CONTRACTORS, EXCEPT HIGHWAY	176	9,251,473	7,077,075	451,163.50
1700	SPECIAL TRADE CONTRACTORS	168	4,002,633	1,672,474	106 600 06
					106,620.26
CONS	TOT. CONTRACT CONSTRUCTION	350	14,287,285	9,593,527	611,587.36
2000	FOOD AND KINDRED PRODUCTS, EXCEPT MEAT PRODUCTS	9	1,456,027	352.317	22,460,19
2400	LUMBER, WOOD AND PAPER PRODUCTS	5	765,992	162,950	10,388.07
2700	PRINTING AND PUBLISHING	6			
		6	252,314	105,615	6,732.99
2900	PETROLEUM REFINING AND RELATED INDUSTRIES	_			
3200	STONE, CLAY, GLASS, AND CONCRETE PRODUCTS	5	638,602	190,703	12,157.30
3400	PRIMARY METAL INDUST., FABRICATED METAL PRODUCTS				
3500	MACHINERY, EXCEPT ELECTRICAL	3	52,728	10,004	637.73
3600	ELECTRICAL MACHINERY, EQUIPMENT AND SUPPLIES	3	21,977	962,899	61,384.79
3670	ELECTRONIC COMPONENTS AND ACCESSORIES	•	21,077	562,000	01,004.75
3700	TRANSPORTATION EQUIPMENT				
3900			0 070 040	<b>7</b> • • • • • •	
	MISCELLANEOUS MANUFACTURING	32	2,379,343	744,413-	47,456.33-
MFG-	TOT. MANUFACTURING	69	5,907,448	1,110,177	70,773.80
4100	LDCAL AND HIGHWAY PASSENGER TRANSPORTATION				
			050 505		
4200	MOTOR FREIGHT TRANS., WAREHOUSING, TRANS. SERVICES	27	952,537	263,420	16,793.04
4500	AIR TRANSPORTATION				
4810	TELEPHONE AND TELEGRAPH COMMUNICATIONS	40	2,602,371	2,596,747	165,542.61
4830	RADIO AND TELEVISION BROADCASTING	7	823,770	625,825	39,896.36
4900	ELECTRIC WATER AND SANITARY SERVICE UTILITIES	6	4,555,737	3,965,386	252,793.33
4920	GAS UTILITIES		.,,	-,	,
TCU-	TOT. TRANSPORTATION, COMMUNICATIONS AND UTILITIES	85	9,403,649	7,590,693	483,895.48
5010	MOTOR VEHICLES AND AUTOMOTIVE EQUIPMENT	5	256,566	85,241	5,434.11
5020	DRUGS, CHEMICALS AND ALLIED PRODUCTS	•	200,000	00,241	0,404.11
5040	GROCERIES AND RELATED PRODUCTS	11	1 020 710	109 550	10 057 05
5040			1,039,712	198,556	12,657.95
	ELECTRICAL GOODS AND HOUSEHOLD APPLIANCES	_			
5070	HARDWARE, PLUMBING AND HEATING EQUIP. AND SUPPLIES	8	908,940	125,265	7,985.68
5080	MACHINERY, EQUIPMENT AND SUPPLIES	19	847,061	317,490	20,239.98
5090	MISCELLANEOUS WHOLESALERS	75	6,850,790	509,930	32,508.02
5092	PETROLEUM AND PETROLEUM PRODUCTS	8	1,369,442	598,118	38,130.00
WHSL	TOT. WHOLESALE TRADE	132	11,748,385	1,601,287	102,082.08
		102	11,740,000	1,001,207	102,002.00

# BUSINESS ACTIVITY REPORTED IN SEPTEMBER, 1998

#### LOCATION : 07-105 LAS CRUCES

SIC CODE		ND. TAX RETURNS	TOTAL REPORTED GROSS RECEIPTS	TAXABLE GROSS RECEIPTS	REPORTED TAX DUE
5200	BUILDING MATERIALS	14	3,130,685	1,130,299	72,056,60
5251	HARDWARE STORES	10	1,157,249	915,567	58,367.41
5252	FARM EQUIPMENT DEALERS			0101001	
5300	GENERAL MERCHANDISE, EXCEPT DEPARTMENT STORES	22	1,394,156	1,252,547	79,849.87
5310	DEPARTMENT STORES	8	6 611 744	6 443 832	410,794.28
5400	RETAIL FOOD STORES	27	8,897,956	7,927,842	505,399,95
5510	MOTOR VEHICLE DEALERS	13	4,732,211	1,200,860	76,554.79
5540	GASOLINE SERVICE STATIONS	15	1.828.782	540,964	34,486.45
5592	MOBILE HOME DEALERS	13	8,897,956 4,732,211 1,828,782 3,392,123 1,787,069 1,690,858 1,289,852 5,122,555	2,901,780	184,988.46
5599	MISCELLANEOUS VEHICLE AND AUTO ACCESSORY DEALERS		1.787.069	1,355,813	86,433.11
5600	APPAREL AND ACCESSORY STORES	38	1.690.858	1,355,813 1,650,967	105,249.13
5700	FURNITURE, HOME FURNISHINGS AND APPLIANCE STORES	30	1,289,852	1,065,851	67,948,04
5800	EATING AND DRINKING PLACES	122	5,122,555	5,016,560	
5813	LIQUOR DISPENSERS - BY THE DRINK	11	638,859	5,016,560 638,859	40,727.26
5910	DRUG AND PROPRIETARY STORES				
5920	PACKAGE LIQUOR STORES				
5990	MISCELLANEOUS RETAILERS	351	23,536,136	19,600,165	1,249,043.90
RETL	TOT. RETAIL TRADE	701	68,292,111	19,600,165 53,869,034	
			,		
6000	BANKS	13	946,025	572,536	36,499.17
6100	CREDIT AGENCIES, EXCEPT BANKS AND S-AND-L ASSOC.	7	207,204	572,536 207,204	13,209.28
6120	SAVINGS AND LOAN ASSOCIATIONS				
6200	SECUTY. AND COMDTY. BROKERS, DELRS., EXCGS., SERV.	7	195,052	195,052	12,434.59
6300	INSURANCE AGENTS, CARRIERS, BROKERS AND SERVICES	7	90,742	90,742	5,784.78
6510	REAL EST. OPER-LESR-AGT., ETC., AND TITLE ABSTRACT	51	1,444,939	1,017,939	64,859.18
6550	REAL ESTATE SUBDIVIDERS AND DEVELOPERS	6	90,742 1,444,939 422,772	90,742 1,017,939 336,782	21,469.84
6700	HOLDING AND OTHER INVESTMENT COMPANIES				
FIRE	TOT. FINANCE, INSURANCE AND REAL ESTATE	97	3,646,207	2,585,296	164,778.25
7000	HOTELS, MOTELS, TRAILER PARKS AND OTHER LODGING	46	1,767,675	1,669,756	
7200	PERSONAL SERVICES	162	2,168,128	2,027,952	129,276.77
7300	MISCELLANEOUS BUSINESS SERVICES	186	6,318,716	5,014,766	319,691.37
7391	COMMERCIAL RESEARCH AND DEVELOPMENT LABORATORIES				
7500	AUTOMDBILE RENTAL, REPAIR AND OTHER SERVICES	103	1,936,959	1,505,059 178,649	95,947.52
7600	MISCELLANEOUS REPAIR SERVICES	34	283,885	178,649	11,388.91
7800	MOTION PICTURE THEATERS AND PRODUCTION				
7900	AMUSEMENT AND RECREATION SERVICES	18	141,737	141,116	
8010	PHYSICIANS, DENTISTS AND OTHERS	181	6,150,535	5,698,976	363,309.72
8060	HOSPITALS AND OTHER HEALTH SERVICES	42	3,232,467	2,725,490	173,750.00
8100	LEGAL SERVICES	55	1,150,172	1,142,710 548,092	72,847.75
8200	EDUCATIONAL SERVICES	26	1,150,172 656,177 23,084 6,190,807 534,710	548,092	34,940.87
8600	NONPROFIT MEMBERSHIP ORGANIZATIONS	6	23,084	22,584	1,439.71
8900	MISCELLANEOUS SERVICES	329	6,190,807	4,433,873 457,118	282,682.47
8910	ENGINEERING AND ARCHITECTURAL SERVICES	28	534,710	457,118	29,141.28



REPORT NO. 080

#### TAXATION AND REVENUE DEPARTMENT STATE OF NEW MEXICO COMBINED REVENUE SYSTEM ANALYSIS OF GROSS RECEIPTS TAX BY STANDARD INDUSTRIAL CLASSIFICATION \* MONTHLY \*

PAGE 148 RUN DATE: 10/09/98 RUN NUMBER: 249.00

\* EDITED \*

### BUSINESS ACTIVITY REPORTED IN SEPTEMBER, 1998

LOCATION : 07-105 LAS CRUCES

SIC CODE		NO. TAX RETURNS	TOTAL REPORTED GROSS RECEIPTS	TAXABLE GROSS RECEIPTS	REPORTED TAX DUE
SERV	TOT. SERVICES	1,224	31,204,872	26,043,720	1,659,900.08
9100 9200 9393 GOVT	FEDERAL GOVERNMENT - ALL OTHER STATE GOVT EXCLUDE EDUCATION AND INSTITUTIONS LOCAL GOVERNMENT - MUNICIPALITIES TOT. GOVERNMENT				
9999	NONCLASSIFIABLE ESTABLISHMENTS - (SERVICES)	6	76,784	76,231	4,859.75
тот-	TOTAL FOR ALL INDUSTRIES IN THIS LOCATION	2,680	145,279,846	103,028,623	6,567,175.60
TEL-	INTERSTATE TELECOMMUNICATIONS	23	674,246	675,455	28,706.83

REPORT NO. 080

#### TAXATION AND REVENUE DEPARTMENT STATE OF NEW MEXICO COMBINED REVENUE SYSTEM ANALYSIS OF GROSS RECEIPTS TAX BY STANDARD INDUSTRIAL CLASSIFICATION

PAGE 149 RUN DATE: 10/09/98 RUN NUMBER: 249.00

\* MONTHLY \* \* EDITED \*

LOCAT	ION : 07-204 HATCH				
SIC CODE		NO. TAX RETURNS	TOTAL REPORTED GROSS RECEIPTS	TAXABLE GROSS RECEIPTS	REPORTED TAX DUE
1500 1620 1700 CONS	GENERAL BUILDING CONTRACTORS NON-BUILDING HEAVY CONTRACTORS, EXCEPT HIGHWAY SPECIAL TRADE CONTRACTORS TOT. CONTRACT CONSTRUCTION	6 9	13,938 146,424	12,260 144,746	781.55 9,227.53
2000 3700 MFG-	FOOD AND KINDRED PRODUCTS, EXCEPT MEAT PRODUCTS TRANSPORTATION EQUIPMENT TOT. MANUFACTURING	3	83,416	1,468	93.59
4810 4900	TELEPHONE AND TELEGRAPH COMMUNICATIONS ELECTRIC WATER AND SANITARY SERVICE UTILITIES	22	33,157	33,181	2,115.26
4920 TCU-	GAS UTILITIES TOT. TRANSPORTATION, COMMUNICATIONS AND UTILITIES	26	115,772	107,698	6,865.73
5040 5090 5092 WHSL	GROCERIES AND RELATED PRODUCTS MISCELLANEOUS WHOLESALERS PETROLEUM AND PETROLEUM PRODUCTS TOT. WHOLESALE TRADE	6	158,918	108,709	6,930.21
5200 5300	BUILDING MATERIALS GENERAL MERCHANDISE, EXCEPT DEPARTMENT STORES	4	7,965	7,965	507.78
5310 5400 5510	DEPARTMENT STORES RETAIL FOOD STORES MOTOR VEHICLE DEALERS	4	319,886	278,216	17,736.27
5599 5800 5813	MISCELLANEOUS VEHICLE AND AUTO ACCESSORY DEALERS EATING AND DRINKING PLACES LIQUOR DISPENSERS - BY THE DRINK	3	74,562	74,562	4,753.34
5920 5990 RETL	PACKAGE LIQUOR STORES MISCELLANEOUS RETAILERS TOT. RETAIL TRADE	19 36	190,114 854,229	134,568- 467,480	8,590.77- 29,789.80
6000 6510 FIRE	BANKS REAL EST. OPER-LESR-AGT., ETC., AND TITLE ABSTRACT TOT. FINANCE, INSURANCE AND REAL ESTATE	9	22,434	20, 194	1,287.39
7000 7200 7300 7500	HOTELS, MOTELS, TRAILER PARKS AND OTHER LODGING PERSONAL SERVICES MISCELLANEOUS BUSINESS SERVICES AUTOMOBILE RENTAL, REPAIR AND OTHER SERVICES	4 3	4,914 15,783	4,914 15,783	313.30 1,006.15
7600 8900 SERV	MISCELLANEOUS REPAIR SERVICES MISCELLANEOUS SERVICES TOT. SERVICES	12 24	10,413 48,052	10, 147 46, 209	646.85 2,945.86



\* EDITED \*

RT NO. 080

TAXATION AND REVENUE DEPARTMENT STATE OF NEW MEXICO COMBINED REVENUE SYSTEM ANALYSIS OF GROSS RECEIPTS TAX BY STANDARD INDUSTRIAL CLASSIFICATION \* MONTHLY \*

PAGE 150 RUN DATE: 10/09/98 RUN NUMBER: 249.00

## BUSINESS ACTIVITY REPORTED IN SEPTEMBER, 1998

OCAT:	ION : 07-204 HATCH				
IC ODE		NO. TAX RETURNS	TOTAL REPORTED GROSS RECEIPTS	TAXABLE GROSS RECEIPTS	REPORTED TAX DUE
'от-	TOTAL FOR ALL INDUSTRIES IN THIS LOCATION	113	1,429,246	896,505	57,140.11
EL-	INTERSTATE TELECOMMUNICATIONS	16	14,201	14,259	605.99

\* MONTHLY \* \* EDITED \*

LOCATIO	DN : 07-303 LA MESILLA				
SIC CODE		NO. TAX RETURNS	TOTAL REPORTED GROSS RECEIPTS	TAXABLE GROSS RECEIPTS	REPORTED TAX DUE
1700	GENERAL BUILDING CONTRACTORS SPECIAL TRADE CONTRACTORS TOT. CONTRACT CONSTRUCTION	6 6 12	152,683 354,919 507,602	152,683 19,607 172,290	9,733.55 1,249.96 10,983.51
3400	FOOD AND KINDRED PRODUCTS, EXCEPT MEAT PRODUCTS PRIMARY METAL INDUST., FABRICATED METAL PRODUCTS TOT. MANUFACTURING				
4810 4830 4900	MOTOR FREIGHT TRANS., WAREHOUSING, TRANS. SERVICES TELEPHONE AND TELEGRAPH COMMUNICATIONS RADIO AND TELEVISION BROADCASTING ELECTRIC WATER AND SANITARY SERVICE UTILITIES GAS UTILITIES	15	33,128	33,128	2,111.88
	TOT. TRANSPORTATION, COMMUNICATIONS AND UTILITIES	20	177,171	160,419	10,226.71
5040	DRUGS, CHEMICALS AND ALLIED PRODUCTS GROCERIES AND RELATED PRODUCTS HARDWARE, PLUMBING AND HEATING EQUIP. AND SUPPLIES				
5090	MISCELLANEOUS WHOLESALERS TOT. WHOLESALE TRADE	4 9	57,043 678,511	8,315 8,613	530.09 549.07
5400	GENERAL MERCHANDISE, EXCEPT DEPARTMENT STORES RETAIL FOOD STORES GASOLINE SERVICE STATIONS	3	1,848	1,848	117.82
5600	APPAREL AND ACCESSORY STORES	6	74,837	74,369	4,740.99
5800 5813 5990	FURNITURE, HOME FURNISHINGS AND APPLIANCE STORES EATING AND DRINKING PLACES LIQUOR DISPENSERS - BY THE DRINK MISCELLANEOUS RETAILERS TOT. RETAIL TRADE	8 3 23 46	475,320 65,316 276,306 946,430	471,354 64,490 270,878 926,479	30,048.85 4,111.23 17,268.26 59,062.82
6510	BANKS REAL EST. OPER-LESR-AGT., ETC., AND TITLE ABSTRACT TOT. FINANCE, INSURANCE AND REAL ESTATE				
7300	PERSONAL SERVICES MISCELLANEOUS BUSINESS SERVICES	7	256,141	19,408	1,237.25
8900	AUTOMOBILE RENTAL, REPAIR AND OTHER SERVICES MISCELLANEOUS SERVICES TOT. SERVICES	11 21	94,779 363,716	94,779 126,983	6,042.14 8,095.16



RT ND. 080

TAXATION AND REVENUE DEPARTMENT STATE OF NEW MEXICO COMBINED REVENUE SYSTEM \* MONTHLY \* ANALYSIS OF GROSS RECEIPTS TAX BY STANDARD INDUSTRIAL CLASSIFICATION \* EDITED \*

PAGE 152 RUN DATE: 10/09/98 RUN NUMBER: 249.00

OCATI	ION : 07-303 LA MESILLA				
IC ODE		ND. TAX RETURNS	TOTAL REPORTED GROSS RECEIPTS	TAXABLE GROSS RECEIPTS	REPORTED TAX DUE
OT -	TOTAL FOR ALL INDUSTRIES IN THIS	LOCATION 112	2,722,032	1,430,001	91,162.40
EL-	INTERSTATE TELECOMMUNICATIONS	12	11,746	11,746	499.20

\* MONTHLY \* \* EDITED \*

### BUSINESS ACTIVITY REPORTED IN SEPTEMBER, 1998

LOCATI	ION : 07-416 SUNLAND PARK				
SIC CODE		NO. TAX RETURNS	TOTAL REPORTED GROSS RECEIPTS	TAXABLE GROSS RECEIPTS	REPORTED TAX DUE
0700 AGRI	AGRICULTURAL SERVICES Tot. Agriculture				
1500 1700 CONS	GENERAL BUILDING CONTRACTORS SPECIAL TRADE CONTRACTORS TOT. CONTRACT CONSTRUCTION	12	140,573	115,131	7,339.60
2000 3200 3600 MFG-	FOOD AND KINDRED PRODUCTS, EXCEPT MEAT PRODUCTS STONE, CLAY, GLASS, AND CONCRETE PRODUCTS ELECTRICAL MACHINERY,EQUIPMENT AND SUPPLIES TOT. MANUFACTURING				
4200 4810	MOTOR FREIGHT TRANS., WAREHOUSING, TRANS. SERVICES TELEPHONE AND TELEGRAPH COMMUNICATIONS	12	105,812	105,812	6,745.49
4900 4920 TCU-	ELECTRIC WATER AND SANITARY SERVICE UTILITIES GAS UTILITIES TOT. TRANSPORTATION, COMMUNICATIONS AND UTILITIES	7 24	43,835 936,744	43,476 907,799	2,771.61 57,872.19
5040 5090 WHSL	GROCERIES AND RELATED PRODUCTS MISCELLANEOUS WHOLESALERS TOT. WHOLESALE TRADE	6	187,061	13,020	830.02
5300 5400 5540 5599	GENERAL MERCHANDISE, EXCEPT DEPARTMENT STORES RETAIL FOOD STORES GASOLINE SERVICE STATIONS MISCELLANEOUS VEHICLE AND AUTO ACCESSORY DEALERS	10	288,734	217,999	13,897.43
5800 5813	EATING AND DRINKING PLACES LIQUOR DISPENSERS - BY THE DRINK	3	467,805	461,217	29,402,60
5990	MISCELLANEOUS RETAILERS	36	135,579	135,579	8,643.21
RETL	TOT. RETAIL TRADE	54	1,096,134	970,716	61,883.15
6000 6200 6510	BANKS SECUTY. AND COMDTY. BROKERS, DELRS., EXCGS., SERV. REAL EST. OPER-LESR-AGT., ETC., AND TITLE ABSTRACT	3	24,115	23,928	1,525.39
6550 FIRE	REAL ESTATE SUBDIVIDERS AND DEVELOPERS TOT. FINANCE, INSURANCE AND REAL ESTATE	7	194,728	28,322	1,805.50
7200 7300 7500 7900 8010 8060	PERSONAL SERVICES MISCELLANEOUS BUSINESS SERVICES AUTOMOBILE RENTAL, REPAIR AND OTHER SERVICES AMUSEMENT AND RECREATION SERVICES PHYSICIANS, DENTISTS AND OTHERS HOSPITALS AND OTHER HEALTH SERVICES	5	1,323	* 1,323	84.35

8060 HOSPITALS AND OTHER HEALTH SERVICES

PAGE 154 RUN DATE: 10/09/98 RUN NUMBER: 249.00

\*

\* MONTHLY \* \* EDITED \*

### BUSINESS ACTIVITY REPORTED IN SEPTEMBER, 1998

### LOCATION : 07-416 SUNLAND PARK

SIC		ND. TAX	TOTAL REPORTED	TAXABLE	REPORTED
CODE		RETURNS	GROSS RECEIPTS	GROSS RECEIPTS	TAX DUE
8900	MISCELLANEOUS SERVICES	14	31,138	29,836	1,902.06
SERV	TOT. SERVICES	28	265,080	243,493	15,522.69
тот-	TOTAL FOR ALL INDUSTRIES IN THIS LOCATION	137	3,187,184	2,375,463	151,435.81
TEL-	INTERSTATE TELECOMMUNICATIONS	8	21,371	21,371	908.28

\* MONTHLY \* \* EDITED \*

### BUSINESS ACTIVITY REPORTED IN SEPTEMBER, 1998

### LOCATION : 07-007 RMDR DONA ANA CNTY

SIC CODE		NO. TAX RETURNS	TOTAL REPORTED GROSS RECEIPTS	TAXABLE GROSS RECEIPTS	REPORTED TAX DUE
0100	AGRICULTURAL PRODUCTION	5	770,556	6,809	395.79
0700	AGRICULTURAL SERVICES	11	254,449	32,243	1,874.11
AGRI	TOT. AGRICULTURE	16	1,025,006	39,052	2,269.90
1381	OIL AND GAS WELL DRILLING				
1400	NONMETALLIC MINERALS, EXCEPT FUELS AND POTASH				
MINE	TOT. MINING	3	375,651	36,516	2,122.48
		05	E 707 79E	E 100 70E	007 800 EQ
1500	GENERAL BUILDING CONTRACTORS	95	5,797,735	5,123,795	297,820.59 41,335.04
1610	HIGHWAY CONTRACTORS	5	754,637	711,140	
1620	NON-BUILDING HEAVY CONTRACTORS, EXCEPT HIGHWAY	3	26,851	26,851	1,560.70
1700	SPECIAL TRADE CONTRACTORS	69	2,086,762	1,381,943	80,325.46
CONS	TOT. CONTRACT CONSTRUCTION	172	8,665,985	7,243,730	421,041.79
	APPAREL AND TEXTILE MILL PRODUCTS				
2300	STONE, CLAY, GLASS, AND CONCRETE PRODUCTS				
3200		4	186,569	22,601	1,313.69
3400	PRIMARY METAL INDUST., FABRICATED METAL PRODUCTS	4	180,509	22,801	1,010.00
3500	MACHINERY, EXCEPT ELECTRICAL				
3600	ELECTRICAL MACHINERY, EQUIPMENT AND SUPPLIES				
3670	ELECTRONIC COMPONENTS AND ACCESSORIES	12	573,945	42,062	2,444.89
3900	MISCELLANEOUS MANUFACTURING	23	996,931	104,260	6,060.12
MFG-	TOT. MANUFACTURING	23	990,931	104,280	8,060.12
4100	LOCAL AND HIGHWAY PASSENGER TRANSPORTATION				
4200	MOTOR FREIGHT TRANS., WAREHOUSING, TRANS. SERVICES	5	3,699,346	59,567	3,434.70
4500	AIR TRANSPORTATION	•	-,,		,
4810	TELEPHONE AND TELEGRAPH COMMUNICATIONS	37	1,124,544	1,132,910	65,850.42
4830	RADIO AND TELEVISION BROADCASTING		.,,	· • • • - • -	• • • • • • •
4900	ELECTRIC WATER AND SANITARY SERVICE UTILITIES	23	4,991,772	3,620,490	210,440.97
4920	GAS UTILITIES	8	290,956	266,669	15,500.13
TCU-	TOT. TRANSPORTATION, COMMUNICATIONS AND UTILITIES	78	10,666,800	5,639,219	327,751.94
100	TOT: TRANSFORTATION, COMMONTORTIONS AND CITETITES		,,	-,,	
5010	MOTOR VEHICLES AND AUTOMOTIVE EQUIPMENT				
5020	DRUGS, CHEMICALS AND ALLIED PRODUCTS				
5040	GROCERIES AND RELATED PRODUCTS	4	194,892	149,511	8,690.34
5060	ELECTRICAL GOODS AND HOUSEHOLD APPLIANCES				
5080	MACHINERY, EQUIPMENT AND SUPPLIES	4	370,608	202,849	11,790.58
5090	MISCELLANEOUS WHOLESALERS	32	440,314	102,950	5,983.92
5092	PETROLEUM AND PETROLEUM PRODUCTS	6	396,556	333,088	19,360.77
WHSL	TOT. WHOLESALE TRADE	51	2,931,728	822,895	47,830.78
WHOL	TOT. HIDLESALE TRADE		2,000,020		,
5200	BUILDING MATERIALS				
5251	HARDWARE STORES	3	60,243	46,369	2,695.18
5252	FARM EQUIPMENT DEALERS				



PAGE 156 RUN DATE: 10/09/98 RUN NUMBER: 249.00

\* EDITED \*

### BUSINESS ACTIVITY REPORTED IN SEPTEMBER, 1998

LOCATION : 07-007 RMDR DONA ANA CNTY

SIC CODE		ND. TAX RETURNS	TOTAL REPORTED GROSS RECEIPTS	TAXABLE GROSS RECEIPTS	REPORTED TAX DUE
5300 5310	GENERAL MERCHANDISE, EXCEPT DEPARTMENT STORES DEPARTMENT STORES	5	523,109	167,959	9,762.63
5400 5510	RETAIL FOOD STORES MOTOR VEHICLE DEALERS	23	1,091,790	666,055	38,714.43
5540	GASOLINE SERVICE STATIONS	5	107,510	105,559	6,135.64
5599	MISCELLANEOUS VEHICLE AND AUTO ACCESSORY DEALERS	3	20,670	17,695	1,028.51
5600	APPAREL AND ACCESSORY STORES				
5700	FURNITURE, HOME FURNISHINGS AND APPLIANCE STORES	. –			
5800	EATING AND DRINKING PLACES	15	269,894	267,190	15,530.39
5813	LIQUOR DISPENSERS - BY THE DRINK	9	382,255	382,200	22,215.41
5920	PACKAGE LIQUOR STORES	3	96,218	94,505	5,493.10
5990	MISCELLANEOUS RETAILERS	91	1,530,842	991,141	57,599.60
RETL	TOT. RETAIL TRADE	164	4,428,269	2,917,221	169,553.03
6000	BANKS				
6200	SECUTY, AND COMDTY, BROKERS, DELRS., EXCGS., SERV.				
6200	DEAL EST ODED-LEED-ACT ETC AND TITLE ARETDACT	10	105,330	96,753	5,623.77
	REAL EST. OPER-LESR-AGT., ETC., AND TITLE ABSTRACT	10	105,330	30,733	5,625.77
6550	REAL ESTATE SUBDIVIDERS AND DEVELOPERS	20	162,097	145,570	8,461.26
FIRE	TOT. FINANCE, INSURANCE AND REAL ESTATE	20	162,097	145,570	8,461.20
7000	HOTELS, MOTELS, TRAILER PARKS AND OTHER LODGING	4	19,525	15,178	882.25
7200	PERSONAL SERVICES	18	290,248	289,832	16,846.50
7300	MISCELLANEOUS BUSINESS SERVICES	49	1,600,346	1,449,016	84,224.05
7391	COMMERCIAL RESEARCH AND DEVELOPMENT LABORATORIES	4	3,862,806	3,862,806	224,525.60
7500	AUTOMOBILE RENTAL, REPAIR AND OTHER SERVICES	43	336,001	243, 174	14,134.49
7600	MISCELLANEOUS REPAIR SERVICES	15	237,758	208,579	12, 123.65
7900	AMUSEMENT AND RECREATION SERVICES	10	201,100	200,010	,
8010	PHYSICIANS, DENTISTS AND OTHERS	3	31,274	18.049	1,049,12
8060	HOSPITALS AND OTHER HEALTH SERVICES	4	614,392	315,903	18,361.89
8200	EDUCATIONAL SERVICES	-	014,002	010,000	10,001.00
8900	MISCELLANEOUS SERVICES	109	4,798,696	4,498,367	261,467.52
8910	ENGINEERING AND ARCHITECTURAL SERVICES	3	813,919	813,919	47,309.08
SERV		255	13,054,830	12, 164, 688	707,072.50
SERV	TOT. SERVICES	255	13,054,850	12,104,000	101,012.30
9100	FEDERAL GOVERNMENT - ALL OTHER				
GOVT	TOT. GOVERNMENT				
9999	NONCLASSIFIABLE ESTABLISHMENTS - (SERVICES)				
TOT-	TOTAL FOR ALL INDUSTRIES IN THIS LOCATION	786	42,499,732	29,278,188	1,701,756.57
TEL-	INTERSTATE TELECOMMUNICATIONS	24	336,988	341,706	14,522.52

PAGE 157 RUN DATE: 10/09/98 RUN NUMBER: 249.00

\* MONTHLY \* \* EDITED \*

LOCATION	:	03-106	CARLSBAD
LOOKITON	•	00 100	UNICEDEND

SIC CODE		NO. TAX RETURNS	TOTAL REPORTED GROSS RECEIPTS	TAXABLE GROSS RECEIPTS	REPORTED TAX DUE
0100 0700 AGRI	AGRICULTURAL PRODUCTION AGRICULTURAL SERVICES TOT. AGRICULTURE				
1381 1389 1474	OIL AND GAS WELL DRILLING OIL AND GAS FIELD SERVICES, EXCEPT DRILLING POTASH	19	460,020	428,195	26,494.59
MINE	TOT. MINING	22	493,293	433,152	26,801.26
1500 1610 1700 CONS	GENERAL BUILDING CONTRACTORS HIGHWAY CONTRACTORS SPECIAL TRADE CONTRACTORS TOT. CONTRACT CONSTRUCTION	66 130	2,451,615 4,943,815	1,234,499 3,468,101	76,384.66 214,588.78
2300 2700 2800 2900 3200 3400	APPAREL AND TEXTILE MILL PRODUCTS PRINTING AND PUBLISHING CHEMICALS AND ALLIED PRODUCTS PETROLEUM REFINING AND RELATED INDUSTRIES STONE, CLAY, GLASS, AND CONCRETE PRODUCTS PRIMARY METAL INDUST., FABRICATED METAL PRODUCTS	3	100,778	64,114	3,967.05
3500 3600 3700	MACHINERY, EXCEPT ELECTRICAL ELECTRICAL MACHINERY,EQUIPMENT AND SUPPLIES TRANSPORTATION EQUIPMENT	4	46,620	16,136	998.44
3800 3900 MFG-	PROF., SCIENTIF., OPTIC., OTHER PRECIS. INSTRUMTS. MISCELLANEDUS MANUFACTURING TOT. MANUFACTURING	12 28	139,032 1,006,125	36,097 648,676	2,233.50 40,136.86
4100 4200 4810 4830 4900	LOCAL AND HIGHWAY PASSENGER TRANSPORTATION MOTOR FREIGHT TRANS., WAREHOUSING, TRANS. SERVICES TELEPHONE AND TELEGRAPH COMMUNICATIONS RADIO AND TELEVISION BROADCASTING ELECTRIC WATER AND SANITARY SERVICE UTILITIES	30 5	651,038 65,366	585,228 49,956	36,211.00 3,091.03
4920 TCU-	GAS UTILITIES TOT. TRANSPORTATION, COMMUNICATIONS AND UTILITIES	7 47	206,641 2,378,194	195,064 2,111,981	12,069.61 130,678.79
5010 5020	MOTOR VEHICLES AND AUTOMOTIVE EQUIPMENT DRUGS, CHEMICALS AND ALLIED PRODUCTS				
5040 5060	GROCERIES AND RELATED PRODUCTS Electrical goods and household appliances	4	227,066	9,531	589.74
5070 5080	HARDWARE, PLUMBING AND HEATING EQUIP. AND SUPPLIES MACHINERY, EQUIPMENT AND SUPPLIES	3 10	19,862 577,825	4,805 488,641	297.32 30,234.69
5090	MISCELLANEOUS WHOLESALERS	55	1,443,796	397,097	24,570.40
5092 WHSL	PETROLEUM AND PETROLEUM PRODUCTS TOT. WHOLESALE TRADE	9 86	718,975 3,712,033	593,025 2,046,964	36,693.42 126,655.92

PAGE 158 RUN DATE: 10/09/98 RUN NUMBER: 249.00

\* MONTHLY \* \* EDITED \*

### BUSINESS ACTIVITY REPORTED IN SEPTEMBER, 1998

LOCATION : 03-106 CARLSBAD

SIC CODE		NO. TAX RETURNS	TOTAL REPORTED GROSS RECEIPTS	TAXABLE GROSS RECEIPTS	REPORTED TAX DUE
5200 5251	BUILDING MATERIALS HARDWARE STORES	7	814,461	543,217	33,611.54
5300	GENERAL MERCHANDISE, EXCEPT DEPARTMENT STORES	8	208,917	158,852	9,828,94
5310	DEPARTMENT STORES	7	1,270,727	1,217,219	75,315.42
5400	RETAIL FOOD STORES	15	4,263,724	3,843,759	237,832.58
5510	MOTOR VEHICLE DEALERS	5	275,850	156,361	9,674.80
5540	GASOLINE SERVICE STATIONS	6	139,623	67,333	4,166.24
5592	MOBILE HOME DEALERS	-	,		4,100124
5599	MISCELLANEOUS VEHICLE AND AUTO ACCESSORY DEALERS	9	722,359	567,136	35,091.53
5600	APPAREL AND ACCESSORY STORES	10	460,771	454,510	28, 122.82
5700	FURNITURE, HOME FURNISHINGS AND APPLIANCE STORES	13	624,370	596,465	36,906.23
5800	EATING AND DRINKING PLACES	53	1,750,162	1,735,518	107,385.22
5813	LIQUOR DISPENSERS - BY THE DRINK	11	331,376	331,376	20,503.91
5910	DRUG AND PROPRIETARY STORES	3	873,647	748,410	46,307.86
5920	PACKAGE LIQUOR STORES	3	359,151	359,151	22,222.47
5990	MISCELLANEOUS RETAILERS	143	6,135,381	5,538,056	342,667.01
RETL	TOT. RETAIL TRADE	297	18,582,846	16,606,513	1,027,527.81
			,,	10,000,010	,,,,,,,,,,,,,,,,,,,,,,,,,,,,,,,,,,,,,,,
6000 6100	BANKS CREDIT AGENCIES, EXCEPT BANKS AND S-AND-L ASSOC.	7	296,247	225,139	13,930.49
6120 6200	SAVINGS AND LOAN ASSOCIATIONS		04 470	04 450	
6300	SECUTY. AND COMDTY. BROKERS, DELRS., EXCGS., SERV.	4	21,476	21,476	1,328.83
6510	INSURANCE AGENTS, CARRIERS, BROKERS AND SERVICES	•	15,276	13,884	859.05
6700	REAL EST. OPER-LESR-AGT., ETC., AND TITLE ABSTRACT HOLDING AND OTHER INVESTMENT COMPANIES	14	263,191	245,953	15,218.33
FIRE	TOT. FINANCE, INSURANCE AND REAL ESTATE	34	630,140	525,087	32,489.79
7000	HOTELS, MOTELS, TRAILER PARKS AND OTHER LODGING	13	699,314	695,914	43,059,68
7200	PERSONAL SERVICES	51	420,625	410,786	25,417.42
7300	MISCELLANEOUS BUSINESS SERVICES	40	892,599	839,604	51,950.46
7391	COMMERCIAL RESEARCH AND DEVELOPMENT LABORATORIES		001,000	000,004	01,000140
7500	AUTOMOBILE RENTAL, REPAIR AND OTHER SERVICES	36	2,226,035	831,163	51,428,19
7600	MISCELLANEOUS REPAIR SERVICES	22	370,735	346,808	21,458.73
7800	MOTION PICTURE THEATERS AND PRODUCTION		,		_ ,
7900	AMUSEMENT AND RECREATION SERVICES	4	10,953	10,953	677.71
8010	PHYSICIANS, DENTISTS AND OTHERS	50	1,442,561	1,283,444	79,413.10
8060	HOSPITALS AND OTHER HEALTH SERVICES	8	4,848,579	850,316	52,613.29
8100	LEGAL SERVICES	14	509,676	509,676	31,536,21
8200	EDUCATIONAL SERVICES	3	1,003	1,003	62.02
8600	NONPROFIT MEMBERSHIP ORGANIZATIONS	3	8,763	8,763	542.19
8900	MISCELLANEOUS SERVICES	183	1,547,616	1,240,745	76,771.07
8910	ENGINEERING AND ARCHITECTURAL SERVICES	7	284,388	282,055	17,452.14
SERV	TOT. SERVICES	437	14,255,934	8,304,316	513,829.53

REPORT I	NO. (	080
----------	-------	-----

\* MONTHLY \* \* EDITED \*

LOC	ATION : 03-106 CARLSBAD				
SIC COD		NO. TAX RETURNS	TOTAL REPORTED GROSS RECEIPTS	TAXABLE GROSS RECEIPTS	REPORTED TAX DUE
920 GOV					
999	9 NONCLASSIFIABLE ESTABLISHMENTS - (SERVICES)				
тот	- TOTAL FOR ALL INDUSTRIES IN THIS LOCATION	1,087	46,326,908	34,150,906	2,113,087.20
TEL	- INTERSTATE TELECOMMUNICATIONS	16	71,853	72,509	3,081.63

PORT NO. 080

### TAXATION AND REVENUE DEPARTMENT STATE OF NEW MEXICO COMBINED REVENUE SYSTEM

PAGE 160

RUN DATE: 10/09/98

RUN NUMBER: 249.00

\* MONTHLY \*

\* EDITED \*

ANALYSIS OF GROSS RECEIPTS TAX BY STANDARD INDUSTRIAL CLASSIFICATION

BUSINESS ACTIVITY REPORTED IN SEPTEMBER, 1998

LOCATION : 03-205 ARTESIA

SIC CODE		ND. TAX RETURNS	TOTAL REPORTED GROSS RECEIPTS	TAXABLE GROSS RECEIPTS	REPORTED TAX DUE
0700 AGR I	AGRICULTURAL SERVICES TOT. AGRICULTURE				
1310 1381 1389 MINE	CRUDE PETROL., NATURAL GAS, NATURAL GAS LIQUIDS OIL AND GAS WELL DRILLING OIL AND GAS FIELD SERVICES, EXCEPT DRILLING TOT. MINING	7 12	176,506 703,557	175,431 693,465	10,854.77 42,908.17
1500 1610 1700 CONS	GENERAL BUILDING CONTRACTORS HIGHWAY CONTRACTORS SPECIAL TRADE CONTRACTORS TOT. CONTRACT CONSTRUCTION	37 63	1,855,024 2,506,366	1,008,914 1,585,930	62,420.73 98,123.59
2400 2700 2800 2900 3200 3400 3500	LUMBER, WOOD AND PAPER PRODUCTS PRINTING AND PUBLISHING CHEMICALS AND ALLIED PRODUCTS PETROLEUM REFINING AND RELATED INDUSTRIES STONE, CLAY, GLASS, AND CONCRETE PRODUCTS PRIMARY METAL INDUST., FABRICATED METAL PRODUCTS MACHINERY, EXCEPT ELECTRICAL	0	216-	216-	13.39-
3600 3700 3900 MFG-	ELECTRICAL MACHINERY,EQUIPMENT AND SUPPLIES TRANSPORTATION EQUIPMENT MISCELLANEOUS MANUFACTURING TOT. MANUFACTURING	6 17	324,246 4,317,977	284,449 1,107,428	17,600.26 68,522.10
4100 4200 4810 4830 4900	LOCAL AND HIGHWAY PASSENGER TRANSPORTATION MOTOR FREIGHT TRANS., WAREHOUSING, TRANS. SERVICES TELEPHONE AND TELEGRAPH COMMUNICATIONS RADIO AND TELEVISION BROADCASTING ELECTRIC WATER AND SANITARY SERVICE UTILITIES	4 30	46,882 373,908	32,496 368,115	2,010.67 22,777.08
4920 TCU-	GAS UTILITIES TOT. TRANSPORTATION, COMMUNICATIONS AND UTILITIES	7 46	117,911 1,608,002	88,132 1,463,389	5,453.16 90,547.20
5010 5020 5040 5070 5080 5090 5092 WHSL	MOTOR VEHICLES AND AUTOMOTIVE EQUIPMENT DRUGS, CHEMICALS AND ALLIED PRODUCTS GROCERIES AND RELATED PRODUCTS HARDWARE, PLUMBING AND HEATING EQUIP. AND SUPPLIES MACHINERY, EQUIPMENT AND SUPPLIES MISCELLANEOUS WHOLESALERS PETROLEUM AND PETROLEUM PRODUCTS TOT. WHOLESALE TRADE	5 17 7 36	762,350 257,999 668,590 1,907,839	620,316 125,397 486,125 1,415,500	38,382.02 7,758.94 30,078.97 87,584.05
5200	BUILDING MATERIALS				

5200 BUILDING MATERIALS 5251 HARDWARE STORES

#### BUSINESS ACTIVITY REPORTED IN SEPTEMBER, 1998

LOCATION : 03-205 ARTESIA

SIC CODE		NO. TAX RETURNS	TOTAL REPORTED GROSS RECEIPTS	TAXABLE GROSS RECEIPTS	REPORTED TAX DUE
5252 5300 5310 5400 5510	FARM EQUIPMENT DEALERS GENERAL MERCHANDISE, EXCEPT DEPARTMENT STORES DEPARTMENT STORES RETAIL FOOD STORES MOTOR VEHICLE DEALERS	7 4 6 3	444,230 1,068,671 1,439,682 213,201	154,735 1,044,426 1,319,468 144,690	9,574.19 64,623.83 81,642.11 8,952.67
5540 5599 5600 5700 5800 5813 5910	GASOLINE SERVICE STATIONS MISCELLANEOUS VEHICLE AND AUTO ACCESSORY DEALERS APPAREL AND ACCESSORY STORES FURNITURE, HOME FURNISHINGS AND APPLIANCE STORES EATING AND DRINKING PLACES LIQUOR DISPENSERS - BY THE DRINK DRUG AND PROPRIETARY STORES	3 8 5 24 5 3	192,951 216,153 98,796 890,275 23,654 247,719	158,997 216,153 98,303 785,446 23,654 139,248	9,837.92 13,374.46 6,082.50 48,599.44 1,463.61 8,615.97
5920 5990 RETL	PACKAGE LIQUOR STORES MISCELLANEOUS RETAILERS TOT. RETAIL TRADE	86 162	1,538,310 7,142,296	968,503 5,382,846	59,911.09 333,048.53
6000 6100	BANKS CREDIT AGENCIES, EXCEPT BANKS AND S-AND-L ASSOC.	З	164,183	82,959	5,133.11
6200 6510 6700 FIRE	SECUTY. AND COMDTY. BROKERS, DELRS., EXCGS., SERV. REAL EST. OPER-LESR-AGT., ETC., AND TITLE ABSTRACT HOLDING AND OTHER INVESTMENT COMPANIES	5 12	58,264	58,264	3,605.11
7000 7200 7300 7500 7600	TOT. FINANCE, INSURANCE AND REAL ESTATE HOTELS, MOTELS, TRAILER PARKS AND OTHER LODGING PERSONAL SERVICES MISCELLANEOUS BUSINESS SERVICES AUTOMOBILE RENTAL, REPAIR AND OTHER SERVICES MISCELLANEOUS REPAIR SERVICES	12 5 35 33 11 21	234,184 212,546 183,730 639,306 105,591 219,581	152,960 209,911 150,790 503,475 94,547 192,322	9,464.43 12,988.26 9,330.15 31,152.50 5,850.13 11,899.91
7800 7900 8010 8060 8100 8200	MOTION PICTURE THEATERS AND PRODUCTION AMUSEMENT AND RECREATION SERVICES PHYSICIANS, DENTISTS AND OTHERS HOSPITALS AND OTHER HEALTH SERVICES LEGAL SERVICES EDUCATIONAL SERVICES	12 7	278,135 90,603	274,060 90,603	16,957.45 5,606.08
8900 8910 SERV	MISCELLANEOUS SERVICES ENGINEERING AND ARCHITECTURAL SERVICES TOT. SERVICES	92 3 225	1,245,550 4,826 3,077,021	1,003,870 4,646 2,621,374	62,114.43 287.45 162,197.55
9999	NONCLASSIFIABLE ESTABLISHMENTS - (SERVICES)				
TOT-	TOTAL FOR ALL INDUSTRIES IN THIS LOCATION	577	21,605,766	14,513,715	898,015.25
TEL-	INTERSTATE TELECOMMUNICATIONS	17	105,353	106,037	4,506.57

REPORT NO. 080

#### TAXATION AND REVENUE DEPARTMENT STATE OF NEW MEXICO COMBINED REVENUE SYSTEM ANALYSIS OF GROSS RECEIPTS TAX BY STANDARD INDUSTRIAL CLASSIFICATION

PAGE 162 RUN DATE: 10/09/98 RUN NUMBER: 249.00

\* MONTHLY \* \* EDITED \*

LOCAT	ION : 03-304 HOPE				
SIC CODE		ND. TAX RETURNS	TOTAL REPORTED GROSS RECEIPTS	TAXABLE GROSS RECEIPTS	REPORTED TAX DUE
1700 CONS	SPECIAL TRADE CONTRACTORS TOT. CONTRACT CONSTRUCTION				
4810 4900 TCU-	TELEPHONE AND TELEGRAPH COMMUNICATIONS ELECTRIC WATER AND SANITARY SERVICE UTILITIES TOT. TRANSPORTATION, COMMUNICATIONS AND UTILITIES	6	7,414	6,281	376.87
5990 RETL	MISCELLANEOUS RETAILERS Tot. Retail trade				
7300 7500 8900 SERV	MISCELLANEOUS BUSINESS SERVICES AUTOMOBILE RENTAL, REPAIR AND OTHER SERVICES MISCELLANEOUS SERVICES TOT. SERVICES	5	3,440	3,439	206.33
TOT-	TOTAL FOR ALL INDUSTRIES IN THIS LOCATION	15	11,740	10,607	636.41
TEL-	INTERSTATE TELECOMMUNICATIONS	3	70	70	2.95

\* MONTHLY \* \* EDITED \*

LOCAT	ION : 03-403 LOVING				
SIC CODE		NO. TAX RETURNS	TOTAL REPORTED GROSS RECEIPTS	TAXABLE GROSS RECEIPTS	REPORTED TAX DUE
0700 AGRI	AGRICULTURAL SERVICES TOT. AGRICULTURE				
1400 MINE	NONMETALLIC MINERALS, EXCEPT FUELS AND POTASH TOT. MINING				
1500 1700 CONS	GENERAL BUILDING CONTRACTORS SPECIAL TRADE CONTRACTORS TOT. CONTRACT CONSTRUCTION	3	6,592	6,121	378.73
3600 MFG-	ELECTRICAL MACHINERY,EQUIPMENT AND SUPPLIES TOT. MANUFACTURING				
4200 4810 4900 4920	MOTOR FREIGHT TRANS., WAREHOUSING, TRANS. SERVICES TELEPHONE AND TELEGRAPH COMMUNICATIONS ELECTRIC WATER AND SANITARY SERVICE UTILITIES GAS UTILITIES	12	7,673	6,825	422.28
4920 TCU-	TOT. TRANSPORTATION, COMMUNICATIONS AND UTILITIES	21	96,848	52,510	3,249.09
5300 5310 5400 5800	GENERAL MERCHANDISE, EXCEPT DEPARTMENT STORES DEPARTMENT STORES RETAIL FOOD STORES EATING AND DRINKING PLACES				
5990 RETL	MISCELLANEOUS RETAILERS TOT. RETAIL TRADE	4 10	27 178,927	27 178,927	1.66 11,071.12
7200 7300 7500 7600	PERSONAL SERVICES MISCELLANEOUS BUSINESS SERVICES AUTOMOBILE RENTAL, REPAIR AND OTHER SERVICES MISCELLANEOUS REPAIR SERVICES				
8900 SERV	MISCELLANEOUS SERVICES TOT. SERVICES	8 14	12,972 52,579	12,972 50,783	802.63 3,142.23
9999	NONCLASSIFIABLE ESTABLISHMENTS - (SERVICES)				
тот-	TOTAL FOR ALL INDUSTRIES IN THIS LOCATION	54	608,858	315,026	19,492.23
TEL-	INTERSTATE TELECOMMUNICATIONS	10	957	957	40.69

PAGE 164 RUN DATE: 10/09/98 RUN NUMBER: 249.00

\* MONTHLY \* \* EDITED \*

### BUSINESS ACTIVITY REPORTED IN SEPTEMBER, 1998

LOCATION : 03-003 RMDR EDDY CNTY

SIC CODE		NO. TAX Returns	TOTAL REPORTED GROSS RECEIPTS	TAXABLE GROSS RECEIPTS	REPORTED TAX DUE
0100 0700 AGRI	AGRICULTURAL PRODUCTION AGRICULTURAL SERVICES TOT. AGRICULTURE	5	24,669	23,025	1,295.14
1381 1389 1400	OIL AND GAS WELL DRILLING OIL AND GAS FIELD SERVICES, EXCEPT DRILLING NONMETALLIC MINERALS, EXCEPT FUELS AND POTASH	36	5,270,405	5,195,157	292,227.59
MINE	TOT. MINING	53	11,048,789	9,357,432	526,355.59
1500 1610	GENERAL BUILDING CONTRACTORS HIGHWAY CONTRACTORS	25 4	8,825,526 1,186,929	8,579,006 1,176,639	482,569.11 66,185.95
1620 1700	NON-BUILDING HEAVY CONTRACTORS, EXCEPT HIGHWAY Special trade contractors	8 35	923,500 1,913,860	866,850 1,655,769	48,760.31 93,137.03
CONS	TOT. CONTRACT CONSTRUCTION	72	12,849,816	12,278,265	690,652.40
2900 3400 3600	PETROLEUM REFINING AND RELATED INDUSTRIES PRIMARY METAL INDUST., FABRICATED METAL PRODUCTS ELECTRICAL MACHINERY,EQUIPMENT AND SUPPLIES				
3900	MISCELLANEOUS MANUFACTURING	4	108,262	96,261	5,414.66
MFG-	TOT. MANUFACTURING	10	165,034	151,993	8,549.58
4100	LOCAL AND HIGHWAY PASSENGER TRANSPORTATION				
4200 4500	MOTOR FREIGHT TRANS., WAREHOUSING, TRANS. SERVICES AIR TRANSPORTATION	7	1,090,958	1,030,607	56,114.96
4810	TELEPHONE AND TELEGRAPH COMMUNICATIONS	26	344,437	308,063	17,328.54
4900	ELECTRIC WATER AND SANITARY SERVICE UTILITIES	4	4,182,715	3,609,585	203,039.17
4920	GAS UTILITIES	7	203,252	162,376	9,133.66
TCU-	TOT. TRANSPORTATION, COMMUNICATIONS AND UTILITIES	47	5,825,191	5,114,459	285,831.67
5020	DRUGS, CHEMICALS AND ALLIED PRODUCTS	3	331,757	27,241	1,532.32
5040	GROCERIES AND RELATED PRODUCTS	3	27,104	26,914	1,513.93
5080	MACHINERY, EQUIPMENT AND SUPPLIES	5	804,072	757,320	42,599.27
5090	MISCELLANEOUS WHOLESALERS	10	161,786	133,074	7,485.41
5092	PETROLEUM AND PETROLEUM PRODUCTS	8	360,461	152,095	8,555.38
WHSL	TOT. WHOLESALE TRADE	29	1,685,180	1,096,645	61,686.31
5300 5310	GENERAL MERCHANDISE, EXCEPT DEPARTMENT STORES DEPARTMENT STORES	3	11,086	11,086	623.56
5400 5510 5540	RETAIL FOOD STORES MOTOR VEHICLE DEALERS GASOLINE SERVICE STATIONS	3	76,038	71,716	4,034.00
5599 5800 5920	MISCELLANEOUS VEHICLE AND AUTO ACCESSORY DEALERS EATING AND DRINKING PLACES PACKAGE LIQUOR STORES	4	37,936	37,936	2,133.88

\*

\* MONTHLY \* \* EDITED \*

### BUSINESS ACTIVITY REPORTED IN SEPTEMBER, 1998

LOCATION : 03-003 RMDR EDDY CNTY

SIC CODE		NO. TAX RETURNS	TOTAL REPORTED GROSS RECEIPTS	TAXABLE GROSS RECEIPTS	REPORTED TAX DUE
5990 RETL	MISCELLANEOUS RETAILERS TOT. RETAIL TRADE	37 54	1,534,176 2,046,242	1,057,543 1,560,810	59,486.78 87,795.57
7000 7200 7500 7500 7600 7900 8600 8900 8910 SERV	HOTELS, MOTELS, TRAILER PARKS AND OTHER LODGING PERSONAL SERVICES MISCELLANEOUS BUSINESS SERVICES AUTOMOBILE RENTAL, REPAIR AND OTHER SERVICES MISCELLANEOUS REPAIR SERVICES AMUSEMENT AND RECREATION SERVICES NONPROFIT MEMBERSHIP ORGANIZATIONS MISCELLANEOUS SERVICES ENGINEERING AND ARCHITECTURAL SERVICES TOT. SERVICES	7 10 11 20 3 100 156	37,304 70,477 119,895 171,026 21,799 1,644,313 2,163,871	36,474 69,822 113,113 106,931 19,448 1,614,720 2,059,246	2,051.67 3,927.47 6,362.60 6,014.90 1,093.94 90,828.02 115,832.63
TOT-	TOTAL FOR ALL INDUSTRIES IN THIS LOCATION	426	35,808,791	31,641,875	1,777,998.89
TEL-	INTERSTATE TELECOMMUNICATIONS	. 14	40,819	40,819	1,734.80

PAGE 166 RUN DATE: 10/09/98 RUN NUMBER: 249.00

\* MONTHLY \* \* EDITED \*

### BUSINESS ACTIVITY REPORTED IN SEPTEMBER, 1998

LOCATION : 08-107 SILVER CITY

SIC COOE		NO. TAX RETURNS	TOTAL REPORTEO GROSS RECEIPTS	TAXABLE GROSS RECEIPTS	REPORTED TAX DUE
1200 MINE	COAL TOT. MINING				
1500 1620 1700 CONS	GENERAL BUILDING CONTRACTORS NON-BUILDING HEAVY CONTRACTORS, EXCEPT HIGHWAY SPECIAL TRADE CONTRACTORS TOT. CONTRACT CONSTRUCTION	22 3 28 53	1,455,400 32,672 1,413,492 2,901,564	1,183,421 30,440 833,885 2,047,745	75,443.08 1,940.52 53,160.15 130,543.75
2700 3500 3600 3700	PRINTING AND PUBLISHING MACHINERY, EXCEPT ELECTRICAL ELECTRICAL MACHINERY,EQUIPMENT AND SUPPLIES TRANSPORTATION EQUIPMENT	3	76,866	68,073	4,339.63
3900 MFG-	MISCELLANEOUS MANUFACTURING TOT. MANUFACTURING	7 15	63,467 357,756	32,738 296,960	2,087.07 18,931.20
4200 4810 4830 4900	MOTOR FREIGHT TRANS., WAREHOUSING, TRANS. SERVICES TELEPHONE AND TELEGRAPH COMMUNICATIONS RADIO AND TELEVISION BROADCASTING ELECTRIC WATER AND SANITARY SERVICE UTILITIES	6 30	7,809 320,438	7,809 319,326	497.85 20,357.01
4920 TCU-	GAS UTILITIES TOT. TRANSPORTATION, COMMUNICATIONS AND UTILITIES	7 49	101,892 1,168,992	99,325 1,058,540	6,331.97 67,481.92
5010 5020 5040 5060	MOTOR VEHICLES AND AUTOMOTIVE EQUIPMENT DRUGS, CHEMICALS AND ALLIED PRODUCTS GROCERIES AND RELATED PRODUCTS ELECTRICAL GOODS AND HOUSEHOLD APPLIANCES				
5070 5080	HARDWARE, PLUMBING AND HEATING EQUIP. AND SUPPLIES MACHINERY, EQUIPMENT AND SUPPLIES	3	129,143	76,616	4,884.30
5090 5092 WHSL	MISCELLANEOUS WHOLESALERS PETROLEUM AND PETROLEUM PRODUCTS TOT. WHOLESALE TRADE	27 4 39	169,924 133,126 441,061	24,808 73,386 201,712	1,581.56 4,678.37 12,859.16
5200 5300 5310 5400	BUILDING MATERIALS GENERAL MERCHANDISE, EXCEPT DEPARTMENT STORES DEPARTMENT STORES DETAIL FOOD STORES	10 5	150,707 247,978	136,214 * 216,734	8,683.65 13,816.81
5400 5510 5540 5599 5600	RETAIL FOOD STORES MOTOR VEHICLE DEALERS GASOLINE SERVICE STATIONS MISCELLANEOUS VEHICLE AND AUTO ACCESSORY DEALERS APPAREL AND ACCESSORY STORES	14 4 3 7 7	3,237,815 309,445 42,055 1,155,755	2,944,746 128,408 39,168 992,374	187,727.54 8,186.03 2,496.96 63,263.86
5700 5800 5813	FURNITURE, HOME FURNISHINGS AND APPLIANCE STORES EATING AND DRINKING PLACES LIQUOR DISPENSERS - BY THE DRINK	7 7 28 5	206,410 305,069 863,750 78,247	206,017 302,978 844,465 78,247	13,133.58 19,314.82 53,834.65 4,988.24

\* MONTHLY \* \* EDITED \*

#### BUSINESS ACTIVITY REPORTED IN SEPTEMBER, 1998

LOCATION : 08-107 SILVER CITY

SIC CODE		NO. TAX RETURNS	TOTAL REPORTED GROSS RECEIPTS	TAXABLE GROSS RECEIPTS	REPORTED TAX DUE
5910 5920	DRUG AND PROPRIETARY STORES PACKAGE LIQUOR STORES	3	225,756	191,975	12,238.38
5990 RETL	MISCELLANEOUS RETAILERS TOT. RETAIL TRADE	116 213	4,460,805 12,185,096	4,209,136 10,878,224	268,192.29 693,346.64
6000 6200	BANKS SECUTY. AND COMDTY. BROKERS, DELRS., EXCGS., SERV.	4	146,811	130,533	8,321.48
6300	INSURANCE AGENTS, CARRIERS, BROKERS AND SERVICES	4	15,275	7,834	499.39
6510 6550	REAL EST. OPER-LESR-AGT., ETC., AND TITLE ABSTRACT REAL ESTATE SUBDIVIDERS AND DEVELOPERS	12	194, 181	152,637	9,730.62
6700	HOLDING AND OTHER INVESTMENT COMPANIES	3	7,554	7,554	481.57
FIRE	TOT. FINANCE, INSURANCE AND REAL ESTATE	26	430,512	365,248	23,284.55
7000	HOTELS, MOTELS, TRAILER PARKS AND OTHER LODGING	9	161,538	158,455	10,101.50
7200	PERSONAL SERVICES	39	283,441	272,851	17,394.28
7300	MISCELLANEOUS BUSINESS SERVICES	37	401,231	359,637	22,926.87
7500	AUTOMOBILE RENTAL, REPAIR AND OTHER SERVICES	26	248,780	219,011	13,961.92
7600	MISCELLANEOUS REPAIR SERVICES	13	173,069	78,620	5,012.03
7800	MOTION PICTURE THEATERS AND PRODUCTION			-	-
8010	PHYSICIANS, DENTISTS AND OTHERS	29	942,731	843,827	53,793.95
8060	HOSPITALS AND OTHER HEALTH SERVICES	21	574,330	565,902	36,076.30
8100	LEGAL SERVICES	10	143,924	143,924	9,175.19
8200	EDUCATIONAL SERVICES				
8900	MISCELLANEOUS SERVICES	71	908,716	695,666	44,348.73
8910	ENGINEERING AND ARCHITECTURAL SERVICES				
SERV	TOT. SERVICES	260	3,974,423	3,465,847	220,947.81
9999	NONCLASSIFIABLE ESTABLISHMENTS - (SERVICES)				
тот-	TOTAL FOR ALL INDUSTRIES IN THIS LOCATION	658	21,798,996	18,591,680	1,185,079.51
TEL-	INTERSTATE TELECOMMUNICATIONS	19	123,598	123,717	5,257.99

\* MONTHLY \* \* EDITED \*

#### BUSINESS ACTIVITY REPORTED IN SEPTEMBER, 1998

LOCATION : 08-206 BAYARD

SIC CODE		NO. TAX RETURNS	TOTAL REPORTED GROSS RECEIPTS	TAXABLE GROSS RECEIPTS	REPORTED TAX DUE
1500 1700 CONS	GENERAL BUILDING CONTRACTORS SPECIAL TRADE CONTRACTORS TOT. CONTRACT CONSTRUCTION	5 11 16	151,725 58,448 210,173	124,438 6,661 131,099	7,932.91 424.65 8,357.56
2000 3600 MFG-	FOOD AND KINDRED PRODUCTS, EXCEPT MEAT PRODUCTS ELECTRICAL MACHINERY,EQUIPMENT AND SUPPLIES TOT. MANUFACTURING	4	74,004	3,737	238.26
4200 4810 4900	MOTOR FREIGHT TRANS., WAREHOUSING, TRANS. SERVICES TELEPHONE AND TELEGRAPH COMMUNICATIONS ELECTRIC WATER AND SANITARY SERVICE UTILITIES	23	47,987	47,963	3,057.65
4920 TCU-	GAS UTILITIES Tot. Transportation, communications and utilities	32	172,869	156,724	9,991.14
5080 5092 WHSL	MACHINERY, EQUIPMENT AND SUPPLIES Petroleum and petroleum products Tot. wholesale trade	3	502,595	401,217	25,577.55
5252 5300 5400 5540	FARM EQUIPMENT DEALERS GENERAL MERCHANDISE, EXCEPT DEPARTMENT STORES RETAIL FOOD STORES GASOLINE SERVICE STATIONS	3	11,323	11,323	721.83
5599 5600 5800 5813 5920	MISCELLANEOUS VEHICLE AND AUTO ACCESSORY DEALERS APPAREL AND ACCESSORY STORES EATING AND DRINKING PLACES LIQUOR DISPENSERS - BY THE DRINK PACKAGE LIQUOR STORES	4	51,442	51,442	3,279.42
5990 RETL	MISCELLANEOUS RETAILERS TOT. RETAIL TRADE	18 33	269,163 755,183	258,973 646,555	16,497.99 41,206.34
6000 6100 FIRE	BANKS CREDIT AGENCIES, EXCEPT BANKS AND S-AND-L ASSOC. TOT. FINANCE, INSURANCE AND REAL ESTATE	З	9,763	8,755	558.10
7000 7200 7300	HOTELS, MOTELS, TRAILER PARKS AND OTHER LODGING PERSONAL SERVICES MISCELLANEOUS BUSINESS SERVICES	5 9	6,770 5,100	6,770 5,100	431.59 325.14
7500 7600 8010	AUTOMOBILE RENTAL, REPAIR AND OTHER SERVICES MISCELLANEOUS REPAIR SERVICES PHYSICIANS, DENTISTS AND OTHERS				
8900 SERV	MISCELLANEOUS SERVICES TOT. SERVICES	9 28	1,551 70,098	1,531 65,338	97.62 4,165.30

PAGE 168 RUN DATE: 10/09/98 RUN NUMBER: 249.00

REPORT	NO.	080
--------	-----	-----

PAGE 169 RUN DATE: 10/09/98 RUN NUMBER: 249.00

\* MONTHLY \* \* EDITED \*

LOCATION : 08-206 BAYARD					
SIC CODE			REPORTED RECEIPTS GRO		REPORTED TAX DUE
TOT- TOTAL FOR ALL INDUSTRIES IN	N THIS LOCATION	119	1,794,685	1,413,424	90,094.25
TEL- INTERSTATE TELECOMMUNICATIO	DNS	17	19,158	19,155	814.07

PAGE 170 RUN DATE: 10/09/98 RUN NUMBER: 249.00

\* MONTHLY \* \* EDITED \*

### BUSINESS ACTIVITY REPORTED IN SEPTEMBER, 1998

LOCATION : 08-305 SANTA CLARA

SIC CODE		ND. TAX RETURNS	TOTAL REPORTED GROSS RECEIPTS	TAXABLE GROSS RECEIPTS	REPORTED TAX DUE
1500 1700 CONS	GENERAL BUILDING CONTRACTORS SPECIAL TRADE CONTRACTORS TOT. CONTRACT CONSTRUCTION	5 3 8	126,245 3,828 130,073	126,245 3,828 130,073	8,048.12 244.03 8,292.15
4810 4900 4920 TCU-	TELEPHONE AND TELEGRAPH COMMUNICATIONS ELECTRIC WATER AND SANITARY SERVICE UTILITIES GAS UTILITIES TOT. TRANSPORTATION, COMMUNICATIONS AND UTILITIES	7 13	13,696 70,653	13,302 60,358	848.01 3,847.83
5300 5813 5990 RETL	GENERAL MERCHANDISE, EXCEPT DEPARTMENT STORES LIQUOR DISPENSERS - BY THE DRINK MISCELLANEOUS RETAILERS TOT. RETAIL TRADE	9 13	1,642 52,715	1,642 52,715	103.19 3,359.06
7200 7300 7600 7900 8010 8900 SERV	PERSONAL SERVICES MISCELLANEOUS BUSINESS SERVICES MISCELLANEOUS REPAIR SERVICES AMUSEMENT AND RECREATION SERVICES PHYSICIANS, DENTISTS AND OTHERS MISCELLANEOUS SERVICES TOT. SERVICES	5	8,517 50,912	8,517 50,232	542.93 3,202.31
TOT-	TOTAL FOR ALL INDUSTRIES IN THIS LOCATION	45	304,353	293.378	
TEL-	INTERSTATE TELECOMMUNICATIONS	6	3,427	3,427	18,701.35

PAGE 171 RUN DATE: 10/09/98 RUN NUMBER: 249.00

\* MONTHLY \* \* EDITED \*

### BUSINESS ACTIVITY REPORTED IN SEPTEMBER, 1998

LOCATION : 08-404 HURLEY

SIC CODE		NO. TAX RETURNS	TOTAL REPORTED GROSS RECEIPTS	TAXABLE GROSS RECEIPTS	REPORTED TAX DUE
1020 MINE	COPPER TOT. MINING				
1500 1700 CONS	GENERAL BUILDING CONTRACTORS SPECIAL TRADE CONTRACTORS TOT. CONTRACT CONSTRUCTION	7	11,630	11,630	741.39
3600 MFG-	ELECTRICAL MACHINERY,EQUIPMENT AND SUPPLIES TOT. MANUFACTURING				
4000 4810 4900	RAILROAD TRANSPORTATION TELEPHONE AND TELEGRAPH COMMUNICATIONS ELECTRIC WATER AND SANITARY SERVICE UTILITIES	9	12,347	12,347	787.15
4920 TCU-	GAS UTILITIES TOT. TRANSPORTATION, COMMUNICATIONS AND UTILITIES	18	347,346	111,833	7,129.36
5070 5090 WHSL	HARDWARE, PLUMBING AND HEATING EQUIP. AND SUPPLIES MISCELLANEOUS WHOLESALERS TOT. WHOLESALE TRADE				
5300 5310	GENERAL MERCHANDISE, EXCEPT DEPARTMENT STORES DEPARTMENT STORES				
5813 5990 RETL	LIQUOR DISPENSERS - BY THE DRINK MISCELLANEOUS RETAILERS TOT. RETAIL TRADE	7 11	6,163 28,338	6,163 28,338	391.90 1,805.53
7200 7300	PERSONAL SERVICES MISCELLANEOUS BUSINESS SERVICES	3	2,930	2,930	186.79
8900 SERV		9 15	45,518 53,683	45,205 53,327	2,881.81 3,399.60
тот-	TOTAL FOR ALL INDUSTRIES IN THIS LOCATION	59	474,714	223,580	14,252.22
TEL-	INTERSTATE TELECOMMUNICATIONS	8	7,149	7,149	303.83

PAGE 172 RUN DATE: 10/09/98 RUN NUMBER: 249.00

\* MONTHLY \* \* EDITED \*

LOCATI	ION : 08-008 RMDR GRANT CNTY				
SIC CODE		NO. TAX RETURNS	TOTAL REPORTED GROSS RECEIPTS	TAXABLE GROSS RECEIPTS	REPORTED TAX DUE
0700 AGR I	AGRICULTURAL SERVICES TOT. AGRICULTURE				
1094 MINE	URANIUM TOT. MINING				
1500 1610 1620 1700 CONS	GENERAL BUILDING CONTRACTORS HIGHWAY CONTRACTORS NON-BUILDING HEAVY CONTRACTORS, EXCEPT HIGHWAY SPECIAL TRADE CONTRACTORS TOT. CONTRACT CONSTRUCTION	30 59	1,079,269 3,149,086	971,429 2,972,789	56,464.29 172,793.39
2400 2800 3600 3900 MFG-	LUMBER, WOOD AND PAPER PRODUCTS CHEMICALS AND ALLIED PRODUCTS ELECTRICAL MACHINERY,EQUIPMENT AND SUPPLIES MISCELLANEOUS MANUFACTURING TOT. MANUFACTURING	3 7	30,470 376,943	29,885 376,358	1,737.04 21,875.83
4100 4200 4500 4810 4900 4920 TCU-	LOCAL AND HIGHWAY PASSENGER TRANSPORTATION MOTOR FREIGHT TRANS., WAREHOUSING, TRANS. SERVICES AIR TRANSPORTATION TELEPHONE AND TELEGRAPH COMMUNICATIONS ELECTRIC WATER AND SANITARY SERVICE UTILITIES GAS UTILITIES TOT. TRANSPORTATION, COMMUNICATIONS AND UTILITIES	30 6 7 48	309,334 6,637,173 29,993 7,098,542	267,385 6,529,134 24,429 6,942,990	15,541.75 379,505.92 1,419.95 403,561.29
5010 5020 5070 5080 5090	MOTOR VEHICLES AND AUTOMOTIVE EQUIPMENT DRUGS, CHEMICALS AND ALLIED PRODUCTS HARDWARE, PLUMBING AND HEATING EQUIP. AND SUPPLIES MACHINERY, EQUIPMENT AND SUPPLIES MISCELLANEOUS WHOLESALERS	16	249,900	202,989	11,798.74
5092 WHSL	PETROLEUM AND PETROLEUM PRODUCTS TOT. WHOLESALE TRADE	21	290,611	241,575	14,041.54
5200 5251 5300 5310 5400 5540	BUILDING MATERIALS HARDWARE STORES GENERAL MERCHANDISE, EXCEPT DEPARTMENT STORES DEPARTMENT STORES RETAIL FOOD STORES GASOLINE SERVICE STATIONS	6	38,037 97,959	38,037 93,076	2,210.92 5,410.04
5599 5600 5700 5800	MISCELLANEOUS VEHICLE AND AUTO ACCESSORY DEALERS APPAREL AND ACCESSORY STORES FURNITURE, HOME FURNISHINGS AND APPLIANCE STORES EATING AND DRINKING PLACES	10	126,343	118,607	6,894.06

\* EDITED \*

### BUSINESS ACTIVITY REPORTED IN SEPTEMBER, 1998

#### LOCATION : 08-008 RMDR GRANT CNTY

SIC CODE		NO. TAX RETURNS	TOTAL REPORTED GROSS RECEIPTS	TAXABLE GROSS RECEIPTS	REPORTED TAX DUE
5813 5990 RETL	LIQUOR DISPENSERS - BY THE DRINK MISCELLANEOUS RETAILERS TOT. RETAIL TRADE	6 40 79	29,840 755,950 1,258,636	27,861 713,868 1,183,933	1,619.40 41,484.59 68,807.10
6200 6300 6510 FIRE	SECUTY. AND COMDTY. BROKERS, DELRS., EXCGS., SERV. INSURANCE AGENTS, CARRIERS, BROKERS AND SERVICES REAL EST. OPER-LESR-AGT., ETC., AND TITLE ABSTRACT TOT. FINANCE, INSURANCE AND REAL ESTATE	6	51,619	45,678	2,655.06
7000	HOTELS, MOTELS, TRAILER PARKS AND OTHER LODGING	6	93,315	63,702	3,702.68
7200 7300 7500 7600 7900 8010 8060 8100 8900 8910	PERSONAL SERVICES MISCELLANEOUS BUSINESS SERVICES AUTOMOBILE RENTAL, REPAIR AND OTHER SERVICES MISCELLANEOUS REPAIR SERVICES AMUSEMENT AND RECREATION SERVICES PHYSICIANS, DENTISTS AND OTHERS HOSPITALS AND OTHER HEALTH SERVICES LEGAL SERVICES MISCELLANEOUS SERVICES ENGINEERING AND ARCHITECTURAL SERVICES	20 6 5 91	1,298,632 60,978 102,924 871,632	1,073,627 56,742 72,518 805,320	62,404.59 3,298.14 4,215.14 46,728.41
SERV	TOT. SERVICES	138	2,540,084	2,150,526	124,918.48
9999	NONCLASSIFIABLE ESTABLISHMENTS - (SERVICES)				
тот-	TOTAL FOR ALL INDUSTRIES IN THIS LOCATION	363	14,878,549	13,978,043	812,383.96
TEL-	INTERSTATE TELECOMMUNICATIONS	18	79,412	79,300	3,370.24

PAGE 174 RUN DATE: 10/09/98 RUN NUMBER: 249.00

\* MONTHLY \* \* EDITED \*

LOCATION	:	24-108	SANTA	ROSA

SIC CODE		NO. TAX RETURNS	TOTAL REPORTED GROSS RECEIPTS	TAXABLE GROSS RECEIPTS	REPORTED TAX DUE
1389 MINE	OIL AND GAS FIELD SERVICES, EXCEPT DRILLING TOT. MINING				
1500 1700 CONS	GENERAL BUILDING CONTRACTORS SPECIAL TRADE CONTRACTORS TOT. CONTRACT CONSTRUCTION	8 18 26	1,465,642 856,013 2,321,655	1,390,328 164,620 1,554,948	85,157.58 10,083.01 95,240.59
2700 3600 MFG-	PRINTING AND PUBLISHING ELECTRICAL MACHINERY,EQUIPMENT AND SUPPLIES TOT. MANUFACTURING				
4100 4200 4810 4830 4900	LOCAL AND HIGHWAY PASSENGER TRANSPORTATION MOTOR FREIGHT TRANS., WAREHOUSING, TRANS. SERVICES TELEPHONE AND TELEGRAPH COMMUNICATIONS RADIO AND TELEVISION BROADCASTING ELECTRIC WATER AND SANITARY SERVICE UTILITIES	21	100,224	94,428	5,783.73
TCU-	TOT. TRANSPORTATION, COMMUNICATIONS AND UTILITIES	25	324,621	254,432	15,567.20
5040 5070 5080	GROCERIES AND RELATED PRODUCTS HARDWARE, PLUMBING AND HEATING EQUIP. AND SUPPLIES MACHINERY, EQUIPMENT AND SUPPLIES				
5090 5092 WHSL	MISCELLANEOUS WHOLESALERS PETROLEUM AND PETROLEUM PRODUCTS TOT. WHOLESALE TRADE	7 3 15	4,408 130,764 146,797	4,408 130,764 146,496	270.00 8,009.29 8,972.89
5200 5300 5400	BUILDING MATERIALS GENERAL MERCHANDISE, EXCEPT DEPARTMENT STORES RETAIL FOOD STORES	З	19,883	13,857	848.72
5540 5599	GASOLINE SERVICE STATIONS MISCELLANEOUS VEHICLE AND AUTO ACCESSORY DEALERS	6	128,003	126,576	7,752.78
5600 5800 5813 5910	APPAREL AND ACCESSORY STORES EATING AND DRINKING PLACES LIQUOR DISPENSERS - BY THE DRINK DRUG AND PROPRIETARY STORES	3 12	13,761 654,401	13,691 652,446	838.59 39,962.32
5990 RETL	MISCELLANEOUS RETAILERS TOT. RETAIL TRADE	19 51	1,230,418 2,129,535	606,699 1,488,539	37,160.23 91,172.93
6000 6300 6510	BANKS INSURANCE AGENTS, CARRIERS, BROKERS AND SERVICES REAL EST. OPER-LESR-AGT., ETC., AND TITLE ABSTRACT				
FIRE	TOT. FINANCE, INSURANCE AND REAL ESTATE	4	21,981	12,762	781.67
7000	HOTELS, MOTELS, TRAILER PARKS AND OTHER LODGING	15	388,431	388,431	23,791.40

\* MONTHLY \*

\* EDITED \*

#### BUSINESS ACTIVITY REPORTED IN SEPTEMBER, 1998

#### LOCATION : 24-108 SANTA ROSA

SIC CODE		NO. TAX RETURNS	TOTAL REPORTED GROSS RECEIPTS	TAXABLE GROSS RECEIPTS	REPORTED TAX DUE
7200	PERSONAL SERVICES	3	7,682	6,530	399.96
7300 7500 7600 7900	MISCELLANEOUS BUSINESS SERVICES AUTOMOBILE RENTAL, REPAIR AND OTHER SERVICES MISCELLANEOUS REPAIR SERVICES AMUSEMENT AND RECREATION SERVICES	9	162,547	140,937	8,632.37
8010 8900 SERV	PHYSICIANS, DENTISTS AND OTHERS MISCELLANEOUS SERVICES TOT. SERVICES	22 55	67,576 698,317	39,204 635,692	2,401.24 38,936.11
9999	NONCLASSIFIABLE ESTABLISHMENTS - (SERVICES)				
тот-	TOTAL FOR ALL INDUSTRIES IN THIS LOCATION	182	5,753,152	4,199,524	257,204.02
TEL-	INTERSTATE TELECOMMUNICATIONS	12	6,101	6,072	258.07

REPORT NO. 080

#### TAXATION AND REVENUE DEPARTMENT STATE OF NEW MEXICO COMBINED REVENUE SYSTEM ANALYSIS OF GROSS RECEIPTS TAX BY STANDARD INDUSTRIAL CLASSIFICATION

PAGE 176 RUN DATE: 10/09/98 RUN NUMBER: 249.00

\* MONTHLY \* \* EDITED \*

LOCATION : 24-207 VAUGHN						
SIC CODE		NO. TAX RETURNS	TOTAL REPORTED GROSS RECEIPTS	TAXABLE GROSS RECEIPTS	REPORTED TAX DUE	
0100 AGRI	AGRICULTURAL PRODUCTION Tot. Agriculture					
1500 CONS	GENERAL BUILDING CONTRACTORS TOT. CONTRACT CONSTRUCTION					
4000 4810 4830 4900 4920	RAILROAD TRANSPORTATION TELEPHONE AND TELEGRAPH COMMUNICATIONS RADIO AND TELEVISION BROADCASTING ELECTRIC WATER AND SANITARY SERVICE UTILITIES GAS UTILITES	11	22,747	21,812	1,322.34	
TCU-	TOT. TRANSPORTATION, COMMUNICATIONS AND UTILITIES	15	57,355	53,453	3,240.60	
5090 WHSL	MISCELLANEOUS WHOLESALERS TOT. WHOLESALE TRADE					
5300 5400 5540 5599	GENERAL MERCHANDISE, EXCEPT DEPARTMENT STORES RETAIL FOOD STORES GASOLINE SERVICE STATIONS MISCELLANEOUS VEHICLE AND AUTO ACCESSORY DEALERS	3 3	1,401 159,122	1,401 155,402	84.96 9,421.24	
5800 5920	EATING AND DRINKING PLACES PACKAGE LIQUOR STORES	3	21,046	21,387	1,296.59	
5990 RETL	MISCELLANEOUS RETAILERS TOT. RETAIL TRADE	9 22	6,702 206,514	5,994 201,787	363.41 12,233.35	
6000 F I R E	BANKS TOT. FINANCE, INSURANCE AND REAL ESTATE					
7000 7200 7300 7500	HOTELS, MOTELS, TRAILER PARKS AND OTHER LODGING PERSONAL SERVICES MISCELLANEOUS BUSINESS SERVICES AUTOMOBILE RENTAL, REPAIR AND OTHER SERVICES	8	64,048	64,048	3,882.90	
8900 SERV	MISCELLANEOUS SERVICES TOT. SERVICES	3 15	1,058 74,512	1,058 73,606	64.13 4,462.35	
TOT-	TOTAL FOR ALL INDUSTRIES IN THIS LOCATION	57	446,242	436,277	26,449.26	
TEL-	INTERSTATE TELECOMMUNICATIONS	4	512	510	21.69	

REPORT NO. 080

#### TAXATION AND REVENUE DEPARTMENT STATE OF NEW MEXICO COMBINED REVENUE SYSTEM \* MONTHLY \* ANALYSIS OF GROSS RECEIPTS TAX BY STANDARD INDUSTRIAL CLASSIFICATION

PAGE 177 RUN DATE: 10/09/98 RUN NUMBER: 249.00

\* EDITED \*

### BUSINESS ACTIVITY REPORTED IN SEPTEMBER, 1998

LOCATION : 24-024 RMDR GUADALUPE CNTY

SIC CODE		NO. TAX RETURNS	TOTAL REPORTED GROSS RECEIPTS	TAXABLE GROSS RECEIPTS	REPORTED TAX DUE
1389 MINE	OIL AND GAS FIELD SERVICES, EXCEPT DRILLING TOT. MINING				
1500 1610 1700 CONS	GENERAL BUILDING CONTRACTORS HIGHWAY CONTRACTORS SPECIAL TRADE CONTRACTORS TOT. CONTRACT CONSTRUCTION	6 10	179,893 324,731	5,816 150,654	312.62 8,097.68
4810 4900 TCU-	TELEPHONE AND TELEGRAPH COMMUNICATIONS ELECTRIC WATER AND SANITARY SERVICE UTILITIES TOT. TRANSPORTATION, COMMUNICATIONS AND UTILITIES	11 3 14	40,787 69,273 110,060	39,200 64,081 103,282	2,107.01 3,444.37 5,551.38
5080 5090 WHSL	MACHINERY, EQUIPMENT AND SUPPLIES MISCELLANEOUS WHOLESALERS TOT. WHOLESALE TRADE				
5300 5400 5540 5813	GENERAL MERCHANDISE, EXCEPT DEPARTMENT STORES RETAIL FOOD STORES GASOLINE SERVICE STATIONS LIQUOR DISPENSERS - BY THE DRINK	3	151,674	64,109	3,445.88
5990 RETL	MISCELLANEOUS RETAILERS TOT. RETAIL TRADE	8 15	1,699 168,568	1,699 77,371	91.30 4,158.71
6510 FIRE	REAL EST. OPER-LESR-AGT., ETC., AND TITLE ABSTRACT TOT. FINANCE, INSURANCE AND REAL ESTATE				
7300 8060 8900 SERV	MISCELLANEOUS BUSINESS SERVICES HOSPITALS AND OTHER HEALTH SERVICES MISCELLANEOUS SERVICES TOT. SERVICES	9 13	28,285 35,595	14,261 21,038	766.54 1,130.76
TOT-	TOTAL FOR ALL INDUSTRIES IN THIS LOCATION	56	748,881	433, 123	23,280.35
TEL-	INTERSTATE TELECOMMUNICATIONS	6	875	868	36.90



DRT NO. 080

\* MONTHLY \*

\* EDITED \*

TAXATION AND REVENUE DEPARTMENT STATE OF NEW MEXICO COMBINED REVENUE SYSTEM ANALYSIS OF GROSS RECEIPTS TAX BY STANDARD INDUSTRIAL CLASSIFICATION PAGE 178 RUN DATE: 10/09/98 RUN NUMBER: 249.00

LOCATI	ION : 31-109 ROY				
SIC CODE		NO. TAX RETURNS	TOTAL REPORTED GROSS RECEIPTS	TAXABLE GROSS RECEIPTS	REPORTED TAX DUE
1700 CONS	SPECIAL TRADE CONTRACTORS Tot. Contract construction	3 3	53,814 53,814	47,132 47,132	2,857.39 2,857.39
3600 MFG-	ELECTRICAL MACHINERY,EQUIPMENT AND SUPPLIES TOT. MANUFACTURING				
4 100 48 10 4900 TCU-	LOCAL AND HIGHWAY PASSENGER TRANSPORTATION TELEPHONE AND TELEGRAPH COMMUNICATIONS ELECTRIC WATER AND SANITARY SERVICE UTILITIES TOT. TRANSPORTATION, COMMUNICATIONS AND UTILITIES	12	31,414	28,514	1,728.66
5090 5092 WHSL	MISCELLANEOUS WHOLESALERS PETROLEUM AND PETROLEUM PRODUCTS TOT. WHOLESALE TRADE				
5300 5400 5540 5800 5920	GENERAL MERCHANDISE, EXCEPT DEPARTMENT STORES RETAIL FOOD STORES GASOLINE SERVICE STATIONS EATING AND DRINKING PLACES PACKAGE LIQUOR STORES	3	7,183	2,102	127.44
5990 RETL	MISCELLANEOUS RETAILERS TOT. RETAIL TRADE	3 10	8,761 103,900	8,737 88,731	529.65 5,379.30
7000 7300 8900	HOTELS, MOTELS, TRAILER PARKS AND OTHER LODGING MISCELLANEOUS BUSINESS SERVICES MISCELLANEOUS SERVICES	4	14,724	14,607	885.55
SERV	TOT. SERVICES	8	21,961	20,896	1,266.84
гот-	TOTAL FOR ALL INDUSTRIES IN THIS LOCATION	36	305,452	185,439	11,242.22
FEL-	INTERSTATE TELECOMMUNICATIONS	6	629-	600-	25.50-

REPORT NO. 080

#### TAXATION AND REVENUE DEPARTMENT STATE OF NEW MEXICO COMBINED REVENUE SYSTEM ANALYSIS OF GROSS RECEIPTS TAX BY STANDARD INOUSTRIAL CLASSIFICATION

PAGE 179 RUN DATE: 10/09/98 RUN NUMBER: 249.00

\*

\* MONTHLY \* \* EDITED \*

LOCAT	ION : 31-208 MOSQUERO				
SIC CODE		NO. TAX RETURNS	TOTAL REPORTED GROSS RECEIPTS	TAXABLE GROSS RECEIPTS	REPORTED TAX DUE
1500 CONS	GENERAL BUILDING CONTRACTORS TOT. CONTRACT CONSTRUCTION				
4810 4900 TCU-	TELEPHONE AND TELEGRAPH COMMUNICATIONS ELECTRIC WATER AND SANITARY SERVICE UTILITIES TOT. TRANSPORTATION, COMMUNICATIONS AND UTILITIES	3	11,636	9,169	498.55
5990 RETL	MISCELLANEOUS RETAILERS TOT. RETAIL TRADE				
6510 FIRE	REAL EST. OPER-LESR-AGT., ETC., AND TITLE ABSTRACT TOT. FINANCE, INSURANCE AND REAL ESTATE				
7300 8900 SERV	MISCELLANEOUS BUSINESS SERVICES MISCELLANEOUS SERVICES TOT. SERVICES	3	1,617	1,456	79.15
TOT-	TOTAL FOR ALL INDUSTRIES IN THIS LOCATION	10	13,635	23,727-	1,290.14-
TEL-	INTERSTATE TELECOMMUNICATIONS	2	209	209	8.89



RT NO. 080

----

TAXATION AND REVENUE DEPARTMENT STATE OF NEW MEXICO COMBINED REVENUE SYSTEM ANALYSIS OF GROSS RECEIPTS TAX BY STANDARD INDUSTRIAL CLASSIFICATION PAGE 180 RUN DATE: 10/09/98 RUN NUMBER: 249.00

\* MONTHLY \* \* EDITED \*

A A A A A

DUDD LLADDING ONTY

ON : 31-031 RMDR HARDING CNTY				
	NO. TAX RETURNS	TOTAL REPORTED GROSS RECEIPTS	TAXABLE GROSS RECEIPTS	REPORTED TAX DUE
AGRICULTURAL SERVICES TOT. AGRICULTURE				
GENERAL BUILDING CONTRACTORS HIGHWAY CONTRACTORS SPECIAL TRADE CONTRACTORS TOT. CONTRACT CONSTRUCTION				
PETROLEUM REFINING AND RELATED INDUSTRIES MISCELLANEOUS MANUFACTURING TOT. MANUFACTURING	4	5,100	5,100	267.76
LOCAL AND HIGHWAY PASSENGER TRANSPORTATION TELEPHONE AND TELEGRAPH COMMUNICATIONS	8	16,620	16,120	846.28
ELECTRIC WATER AND SANITARY SERVICE UTILITIES TOT. TRANSPORTATION, COMMUNICATIONS AND UTILITIES	12	83,117	82,382	4,325.04
DRUGS, CHEMICALS AND ALLIED PRODUCTS HARDWARE, PLUMBING AND HEATING EQUIP. AND SUPPLIES MISCELLANEOUS WHOLESALERS PETROLEUM AND PETROLEUM PRODUCTS TOT. WHOLESALE TRADE	4	65,224	5,768	302.80
GENERAL MERCHANDISE, EXCEPT DEPARTMENT STORES APPAREL AND ACCESSORY STORES MISCELLANEOUS RETAILERS TOT. RETAIL TRADE	3	607	607	31.85
MISCELLANEOUS BUSINESS SERVICES MISCELLANEOUS REPAIR SERVICES MISCELLANEOUS SERVICES TOT. SERVICES	5	33,621-	33,638-	1,765.98-
TOTAL FOR ALL INDUSTRIES IN THIS LOCATION	32	201,657	141,448	7,426.02
INTERSTATE TELECOMMUNICATIONS	4	1,647	1,647	69.99
	AGRICULTURAL SERVICES TOT. AGRICULTURE GENERAL BUILDING CONTRACTORS HIGHWAY CONTRACTORS SPECIAL TRADE CONTRACTORS TOT. CONTRACT CONSTRUCTION PETROLEUM REFINING AND RELATED INDUSTRIES MISCELLANEOUS MANUFACTURING TOT. MANUFACTURING LOCAL AND HIGHWAY PASSENGER TRANSPORTATION TELEPHONE AND TELEGRAPH COMMUNICATIONS ELECTRIC WATER AND SANITARY SERVICE UTILITIES TOT. TRANSPORTATION, COMMUNICATIONS AND UTILITIES DRUGS, CHEMICALS AND ALLIED PRODUCTS HAROWARE, PLUMBING AND HEATING EQUIP. AND SUPPLIES MISCELLANEOUS WHOLESALERS PETROLEUM AND PETROLEUM PRODUCTS TOT. WHOLESALE TRADE GENERAL MERCHANDISE, EXCEPT DEPARTMENT STORES APPAREL AND ACCESSORY STORES MISCELLANEOUS RETAILERS TOT. RETAIL TRADE MISCELLANEOUS BUSINESS SERVICES MISCELLANEOUS SERVICES TOT. SERVICES TOT. SERVICES TOT. SERVICES	NO. TAX         AGRICULTURAL SERVICES         GENERAL BUILDING CONTRACTORS         HIGHWAY CONTRACTORS         SPECIAL TRADE CONTRACTORS         SPECIAL TRADE CONTRACTORS         TOT. CONTRACT CONSTRUCTION         PETROLEUM REFINING AND RELATED INDUSTRIES         MISCELLANEOUS MANUFACTURING         TOT. MANUFACTURING         LOCAL AND HIGHWAY PASSENGER TRANSPORTATION         TELEPHONE AND TELEGRAPH COMMUNICATIONS         BELECTRIC WATER AND SANITARY SERVICE UTILITIES         TOT. TRANSPORTATION, COMMUNICATIONS AND UTILITIES         DRUGS, CHEMICALS AND ALLIED PRODUCTS         HARDWARE, PLUMBING AND HEATING EQUIP. AND SUPPLIES         MISCELLANEOUS WHOLESALERS         PETROLEUM AND PETROLEUM PRODUCTS         TOT. WHOLESALE TRADE         4         GENERAL MERCHANDISE, EXCEPT DEPARTMENT STORES         APPAREL AND ACCESSORY STORES         MISCELLANEOUS BUSINESS SERVICES         MISCELLANEOUS BUSINESS SERVICES         MISCELLANEOUS BUSINESS SERVICES         MISCELLANEOUS SERVICES <td< td=""><td>NO. TAX RETURNSTOTAL REPORTED GROSS RECEIPTSAGRICULTURAL SERVICES TOT. AGRICULTUREGENERAL BUILDING CONTRACTORS HIGHWAY CONTRACTORS SPECIAL TRADE CONTRACTORS TOT. CONTRACT CONSTRUCTIONPETROLEUM REFINING AND RELATED INDUSTRIES MISCELLANEOUS MANUFACTURING10T. MANUFACTURING45, 100LOCAL AND HIGHWAY PASSENGER TRANSPORTATION TELEPHONE AND TELEGRAPH COMMUNICATIONS ELECTRIC WATER AND SANITARY SERVICE UTILITIES TOT. TRANSPORTATION, COMMUNICATIONS AND UTILITIES TOT. RETAILED RECEIVES MISCELLANEOUS WHOLESALERS PETROLEUM AND PETROLEUM PRODUCTS TOT. WHOLESALERS TOT. WHOLESALERS MISCELLANEOUS BUSINESS SERVICES MISCELLANEOUS BUSINESS SERVICES MISCELLANEOUS BUSINESS SERVICES MISCELLANEOUS SERE</td><td>NO. TAX RETURNSTOTAL REPORTED GROSS RECEIPTSTAXABLE GROSS RECEIPTSAGRICULTURAL SERVICES TOT. AGRICULTUREGROSS RECEIPTSTAXABLE GROSS RECEIPTSGENERAL BUILDING CONTRACTORS HIGHWAY CONTRACTORS SPECIAL TRADE CONTRACTORS TOT. MANUFACTURING45,100PETROLEUM REFINING AND RELATED INDUSTRIES MISCELLANEOUS MANUFACTURING TOT. MANUFACTURING45,100LOCAL AND HIGHWAY PASSENGER TRANSPORTATION TELEGRAPH COMMUNICATIONS AND UTILITIES ELECTRIC WATER AND SANITARY SERVICE UTILITIES TOT. TRANSPORTATION, COMMUNICATIONS AND UTILITIES TOT. TRANSPORTATION, COMMUNICATING EQUIP. AND SUPPLIES MISCELLANEOUS MOLESALERS TOT. WHOLESALERS TOT. WHOLESALERS TOT. RETAIL TRADE TOT. RETAIL TRADE TOT. RETAIL TRADE607607MISCELLANEOUS REPART SERVICES MISCELLANEOUS SERVICES TOT. SERVICES TOT. SERVICES32201,657141,448</td></td<>	NO. TAX RETURNSTOTAL REPORTED GROSS RECEIPTSAGRICULTURAL SERVICES TOT. AGRICULTUREGENERAL BUILDING CONTRACTORS HIGHWAY CONTRACTORS SPECIAL TRADE CONTRACTORS TOT. CONTRACT CONSTRUCTIONPETROLEUM REFINING AND RELATED INDUSTRIES MISCELLANEOUS MANUFACTURING10T. MANUFACTURING45, 100LOCAL AND HIGHWAY PASSENGER TRANSPORTATION TELEPHONE AND TELEGRAPH COMMUNICATIONS ELECTRIC WATER AND SANITARY SERVICE UTILITIES TOT. TRANSPORTATION, COMMUNICATIONS AND UTILITIES TOT. RETAILED RECEIVES MISCELLANEOUS WHOLESALERS PETROLEUM AND PETROLEUM PRODUCTS TOT. WHOLESALERS TOT. WHOLESALERS MISCELLANEOUS BUSINESS SERVICES MISCELLANEOUS BUSINESS SERVICES MISCELLANEOUS BUSINESS SERVICES MISCELLANEOUS SERE	NO. TAX RETURNSTOTAL REPORTED GROSS RECEIPTSTAXABLE GROSS RECEIPTSAGRICULTURAL SERVICES TOT. AGRICULTUREGROSS RECEIPTSTAXABLE GROSS RECEIPTSGENERAL BUILDING CONTRACTORS HIGHWAY CONTRACTORS SPECIAL TRADE CONTRACTORS TOT. MANUFACTURING45,100PETROLEUM REFINING AND RELATED INDUSTRIES MISCELLANEOUS MANUFACTURING TOT. MANUFACTURING45,100LOCAL AND HIGHWAY PASSENGER TRANSPORTATION TELEGRAPH COMMUNICATIONS AND UTILITIES ELECTRIC WATER AND SANITARY SERVICE UTILITIES TOT. TRANSPORTATION, COMMUNICATIONS AND UTILITIES TOT. TRANSPORTATION, COMMUNICATING EQUIP. AND SUPPLIES MISCELLANEOUS MOLESALERS TOT. WHOLESALERS TOT. WHOLESALERS TOT. RETAIL TRADE TOT. RETAIL TRADE TOT. RETAIL TRADE607607MISCELLANEOUS REPART SERVICES MISCELLANEOUS SERVICES TOT. SERVICES TOT. SERVICES32201,657141,448

\* MONTHLY \* \* EDITED \*

### BUSINESS ACTIVITY REPORTED IN SEPTEMBER, 1998

### LOCATION : 23-110 LORDSBURG

SIC CODE		NO. TAX RETURNS	TOTAL REPORTED GROSS RECEIPTS	TAXABLE GROSS RECEIPTS	REPORTED TAX DUE
1500 1700 CONS	GENERAL BUILDING CONTRACTORS SPECIAL TRADE CONTRACTORS TOT. CONTRACT CONSTRUCTION	7 7 14	63,300 51,377 114,677	59,431 38,224 97,655	3,677.28 2,365.10 6,042.38
2700 3400 3600 3700	PRINTING AND PUBLISHING PRIMARY METAL INDUST., FABRICATED METAL PRODUCTS ELECTRICAL MACHINERY,EQUIPMENT AND SUPPLIES TRANSPORTATION EQUIPMENT	4	17,924	16,190	1,001.78
3900 MFG-	MISCELLANEOUS MANUFACTURING Tot. Manufacturing	11	24,740	21,900	1,355.03
4100 4200 4810 4900	LOCAL AND HIGHWAY PASSENGER TRANSPORTATION MOTOR FREIGHT TRANS., WAREHOUSING, TRANS. SERVICES TELEPHONE AND TELEGRAPH COMMUNICATIONS ELECTRIC WATER AND SANITARY SERVICE UTILITIES	19	112,658	80,693	4,992.88
4920 TCU-	GAS UTILITIES TOT. TRANSPORTATION, COMMUNICATIONS AND UTILITIES	25	283,119	217,754	13,468.87
5080 5090 5092	MACHINERY, EQUIPMENT AND SUPPLIES MISCELLANEOUS WHOLESALERS PETROLEUM AND PETROLEUM PRODUCTS				
WHSL	TOT. WHOLESALE TRADE	9	432,058	96,750	5,986.42
5200 5251	BUILDING MATERIALS HARDWARE STORES	4	69,908	57,475	3,556.25
5300 5400 5510 5540 5599	GENERAL MERCHANDISE, EXCEPT DEPARTMENT STORES RETAIL FOOD STORES MOTOR VEHICLE DEALERS GASOLINE SERVICE STATIONS MISCELLANEOUS VEHICLE AND AUTO ACCESSORY DEALERS	4 5	13,799 447,973	13,799 396,065	853.84 24,506.53
5700 5800	FURNITURE, HOME FURNISHINGS AND APPLIANCE STORES EATING AND DRINKING PLACES	7	380,710	376,714	23,309.16
5813 5910 5920	LIQUOR DISPENSERS - BY THE DRINK DRUG AND PROPRIETARY STORES PACKAGE LIQUOR STORES	5	8,251	8,251	510.53
5990	MISCELLANEOUS RETAILERS TOT. RETAIL TRADE	31 65	71,530	56,272	3,470.43
RETL 6000	BANKS	69	1,312,105	1,194,384	73,891.15

6100 CREDIT AGENCIES, EXCEPT BANKS AND S-AND-L ASSOC.

6510 REAL EST. OPER-LESR-AGT., ETC., AND TITLE ABSTRACT

6700 HOLDING AND OTHER INVESTMENT COMPANIES

PAGE 182 RUN DATE: 10/09/98 RUN NUMBER: 249.00

\* MONTHLY \* \* EDITED \*

# BUSINESS ACTIVITY REPORTED IN SEPTEMBER, 1998

LOCATION : 23-110 LORDSBURG

SIC CODE		NO. TAX RETURNS	TOTAL REPORTED GROSS RECEIPTS	TAXABLE GROSS RECEIPTS	REPORTED TAX DUE
FIRE	TOT. FINANCE, INSURANCE AND REAL ESTATE				
7000 7200 7300 7500 7600 8010 8060 8900 SERV	HOTELS, MOTELS, TRAILER PARKS AND OTHER LODGING PERSONAL SERVICES MISCELLANEOUS BUSINESS SERVICES AUTOMOBILE RENTAL, REPAIR AND OTHER SERVICES MISCELLANEOUS REPAIR SERVICES PHYSICIANS, DENTISTS AND OTHERS HOSPITALS AND OTHER HEALTH SERVICES MISCELLANEOUS SERVICES TOT. SERVICES	9 5 6 10 15 50	250,510 7,404 15,966 138,961 19,794 722,169	194,055 7,404 14,955 97,006 19,626 622,290	12,007.15 458.15 925.38 6,002.22 1,214.37 38,504.18
9393 GOVT	LOCAL GOVERNMENT - MUNICIPALITIES Tot. Government				
тот-	TOTAL FOR ALL INDUSTRIES IN THIS LOCATION	181	2,962,576	2,318,091	143,415.84
TEL-	INTERSTATE TELECOMMUNICATIONS	12	4,321	4,693	199.44

	STA	AND REVENUE DEP TE OF NEW MEXIC NED REVENUE SYS AX BY STANDARD	O TEM	ICATION	PAGE 183 RUN DATE: 10/09/98 RUN NUMBER: 249.00
	BUSINESS ACTIVIT	Y REPORTED IN S	EPTEMBER, 1998		
LOCATI	ON : 23-209 VIRDEN				
SIC CODE		NO. TAX RETURNS	TOTAL REPORTED GROSS RECEIPTS	TAXABLE GROSS RECEIPTS	REPORTED TAX DUE
1700 CONS	SPECIAL TRADE CONTRACTORS TOT. CONTRACT CONSTRUCTION				
4810 4900 TCU-	TELEPHONE AND TELEGRAPH COMMUNICATIONS Electric water and sanitary service utilities Tot. transportation, communications and utilities	3	7,747	7,638	420.08
5990 RETL	MISCELLANEOUS RETAILERS TOT. RETAIL TRADE				
8900 SERV	MISCELLANEOUS SERVICES TOT. SERVICES				
TOT-	TOTAL FOR ALL INDUSTRIES IN THIS LOCATION	6	12,579	12,470	685.84
TEL-	INTERSTATE TELECOMMUNICATIONS	1	33	33	1.39

PAGE 184 RUN DATE: 10/09/98 RUN NUMBER: 249.00

\* MONTHLY \* \* EDITED \*

# BUSINESS ACTIVITY REPORTED IN SEPTEMBER, 1998

LOCATION : 23-023 RMDR HIDALGO CNTY

SIC CODE		NO. TAX RETURNS	TOTAL REPORTED GROSS RECEIPTS	TAXABLE GROSS RECEIPTS	REPORTED TAX DUE
1094 MINE	URANIUM TOT. MINING				
1500 1610 1620 1700 CONS 3600	GENERAL BUILDING CONTRACTORS HIGHWAY CONTRACTORS NON-BUILDING HEAVY CONTRACTORS, EXCEPT HIGHWAY SPECIAL TRADE CONTRACTORS TOT. CONTRACT CONSTRUCTION ELECTRICAL MACHINERY,EQUIPMENT AND SUPPLIES	23 8 38	673,447 130,566 2,400,637	471,132 69,502 2,026,558	24,734.46 3,735.74 108,338.58
MFG-	TOT. MANUFACTURING				
48 10 4900 4920 TCU-	TELEPHONE AND TELEGRAPH COMMUNICATIONS ELECTRIC WATER AND SANITARY SERVICE UTILITIES GAS UTILITIES TOT. TRANSPORTATION, COMMUNICATIONS AND UTILITIES	21 3 7 31	39,546 1,068,202 52,922 1,160,670	37,677 1,060,339 52,620 1,150,637	2,025.16 56,993.24 2,828.35 61,846.75
5090 5092 WHSL	MISCELLANEOUS WHOLESALERS PETROLEUM AND PETROLEUM PRODUCTS TOT. WHOLESALE TRADE	6 3 9	1,324,365 62,619 1,386,984	38,492 62,619 101,110	2,068.93 3,365.75 5,434.68
5200 5252	BUILDING MATERIALS FARM EQUIPMENT DEALERS	3	9,375	8,828	474.50
5300 5310 5400 5600	GENERAL MERCHANDISE, EXCEPT DEPARTMENT STORES DEPARTMENT STORES RETAIL FOOD STORES	4	180,928	154,199	8,288.19
5800 5813 5920	APPAREL AND ACCESSORY STORES EATING AND DRINKING PLACES LIQUOR DISPENSERS - BY THE DRINK PACKAGE LIQUOR STORES	6	1,015,710	145,077	7,797.86
5990 RETL	MISCELLANEOUS RETAILERS TOT. RETAIL TRADE	18 38	1,413,928 2,735,071	1,208,371 1,625,884	64,949.96 87,391.26
6510 FIRE	REAL EST. OPER-LESR-AGT., ETC., AND TITLE ABSTRACT TOT. FINANCE, INSURANCE AND REAL ESTATE				
7000 7200 7300 7500 8010	HOTELS, MOTELS, TRAILER PARKS AND OTHER LODGING PERSONAL SERVICES MISCELLANEOUS BUSINESS SERVICES AUTOMOBILE RENTAL, REPAIR AND OTHER SERVICES PHYSICIANS, DENTISTS AND OTHERS	8 3	4,074 546	4,074 546	219.00 29.33
8900 SERV	MISCELLANEOUS SERVICES TOT. SERVICES	10 25	176,051 195,482	149,991 169,124	8,062.01 9,090.44

REPORT NO. 080

### TAXATION AND REVENUE DEPARTMENT STATE OF NEW MEXICO COMBINED REVENUE SYSTEM ANALYSIS OF GROSS RECEIPTS TAX BY STANDARD INDUSTRIAL CLASSIFICATION

\* MONTHLY \* \* EDITED \*

# BUSINESS ACTIVITY REPORTED IN SEPTEMBER, 1998

LOCATION : 23-023 RMDR HIDALGO CNTY

SIC CODE		NO. TAX RETURNS	TOTAL REPORTED GROSS RECEIPTS	TAXABLE GROSS RECEIPTS	REPORTED TAX DUE
9999	NONCLASSIFIABLE ESTABLISHMENTS - (SERVICES)				
тот-	TOTAL FOR ALL INDUSTRIES IN THIS LOCATION	145	8,048,507	5,097,833	273,419.66
TEL-	INTERSTATE TELECOMMUNICATIONS	11	954	1,079	45.88

PAGE 186 RUN DATE: 10/09/98 RUN NUMBER: 249.00

\* MONTHLY \* \* EDITED \*

			-		
LOCAT	ION : OG-111 HOBBS				
SIC		NO. TAX	TOTAL REPORTED	TAXABLE	REPORTED
CODE		RETURNS	GROSS RECEIPTS	GROSS RECEIPTS	TAX DUE
0700	AGRICULTURAL SERVICES				
AGRI	TOT. AGRICULTURE				
4040					
1310 1381	CRUDE PETROL., NATURAL GAS, NATURAL GAS LIQUIDS OIL AND GAS WELL DRILLING				
1389	OIL AND GAS FIELD SERVICES, EXCEPT DRILLING				
MINE	TOT. MINING	67	8,832,773	8,104,413	486,264.82
1500	GENERAL BUILDING CONTRACTORS	40	2,806,187	2,713,308	162,798.51
1610	HIGHWAY CONTRACTORS		_,,	2,,,,,,,,,,,,,,,,,,,,,,,,,,,,,,,,,,,,,,	102,700.01
1620 1700	NON-BUILDING HEAVY CONTRACTORS, EXCEPT HIGHWAY SPECIAL TRADE CONTRACTORS	85	2,591,904	1 201 110	70 000 50
CONS	TOT. CONTRACT CONSTRUCTION	129	6,017,313	1,201,110 4,404,654	72,066.59 264,279.26
2000			-,,	· • • • • • • • • • • •	201,210120
2000 2700	FOOD AND KINDRED PRODUCTS, EXCEPT MEAT PRODUCTS PRINTING AND PUBLISHING	5	316,198	221,468	13,288.07
2900	PETROLEUM REFINING AND RELATED INDUSTRIES	_		221,400	13,200.07
3200 3400	STONE, CLAY, GLASS, AND CONCRETE PRODUCTS PRIMARY METAL INDUST., FABRICATED METAL PRODUCTS	3	298,679	121,359	7,281.54
3500	MACHINERY, EXCEPT ELECTRICAL				
3600	ELECTRICAL MACHINERY, EQUIPMENT AND SUPPLIES				
3670 3700	ELECTRONIC COMPONENTS AND ACCESSORIES TRANSPORTATION EQUIPMENT				
3900	MISCELLANEOUS MANUFACTURING	20	335,659	102,652	6,159,12
MFG-	TOT. MANUFACTURING	40	1,653,854	972,583	58,354.99
4100	LOCAL AND HIGHWAY PASSENGER TRANSPORTATION	3	109,895	18,614	1,116.81
4200	MOTOR FREIGHT TRANS., WAREHOUSING, TRANS. SERVICES	5	131,353	99,625	5,977.50
4810	TELEPHONE AND TELEGRAPH COMMUNICATIONS	33	1,046,731	988,180	59,290.81
4830 4900	RADIO AND TELEVISION BROADCASTING ELECTRIC WATER AND SANITARY SERVICE UTILITIES	4	377,302	356,466	21,387.99
4920	GAS UTILITIES				
TCU-	TOT. TRANSPORTATION, COMMUNICATIONS AND UTILITIES	48	4,006,865	3,523,251	211,395.04
5020	DRUGS, CHEMICALS AND ALLIED PRODUCTS	5	443.851	354,159	21,249.56
5040	GROCERIES AND RELATED PRODUCTS	3	149,281	4,049	242.91
5060	ELECTRICAL GOODS AND HOUSEHOLD APPLIANCES	6	739,687	147,175	8,830.52
5070 5080	HARDWARE, PLUMBING AND HEATING EQUIP. AND SUPPLIES MACHINERY, EQUIPMENT AND SUPPLIES	6 24	220,305	137,682	8,260.90
5090	MISCELLANEOUS WHOLESALERS	63	1,091,603 2,170,604	727,290 753,997	43,637.43 45,239.86
5092	PETROLEUM AND PETROLEUM PRODUCTS	12	1,155,934	924,630	45,239.88
WHSL	TOT. WHOLESALE TRADE	119	5,971,264	3,048,982	182,938.95
5200	BUILDING MATERIALS	4	909,683	636,535	38,192.11
		4	303,085	000,000	30, 192.11

\* MONTHLY \* \* EDITED \*

SIC CODE		NO. TAX RETURNS	TOTAL REPORTED GROSS RECEIPTS	TAXABLE GROSS RECEIPTS	REPORTED TAX DUE
5251 5300 5310 5400 5510 5540 5592	HARDWARE STORES GENERAL MERCHANDISE, EXCEPT DEPARTMENT STORES DEPARTMENT STORES RETAIL FOOD STORES MOTOR VEHICLE DEALERS GASOLINE SERVICE STATIONS	5 5 16 5 9	119,664 1,633,566 3,192,533 469,206 198,166	108,375 1,604,676 2,857,868 367,642 170,512	6,502.47 96,280.53 171,472.09 22,058.53 10,230.75
5592 5599 5600 5700 5800 5813 5910 5920 5990 RETL	MOBILE HOME DEALERS MISCELLANEOUS VEHICLE AND AUTO ACCESSORY DEALERS APPAREL AND ACCESSORY STORES FURNITURE, HOME FURNISHINGS AND APPLIANCE STORES EATING AND DRINKING PLACES LIQUOR DISPENSERS - BY THE DRINK DRUG AND PROPRIETARY STORES PACKAGE LIQUOR STORES MISCELLANEOUS RETAILERS TOT. RETAIL TRADE	14 18 51 3 5 207 369	1,711,132 855,107 351,495 1,958,202 213,631 761,560 357,667 9,592,649 22,491,496	1,312,782 839,641 314,331 1,949,048 210,019 704,743 350,623 8,213,363 19,715,189	78,766.91 50,378.46 18,859.88 116,942.89 12,601.14 42,284.61 21,037.41 492,801.82 1,182,911.46
6000 6100 6200 6300 6510 6700 FIRE	BANKS CREDIT AGENCIES, EXCEPT BANKS AND S-AND-L ASSOC. SAVINGS AND LOAN ASSOCIATIONS SECUTY. AND COMDTY. BROKERS, DELRS., EXCGS., SERV. INSURANCE AGENTS, CARRIERS, BROKERS AND SERVICES REAL EST. OPER-LESR-AGT., ETC., AND TITLE ABSTRACT HOLDING AND OTHER INVESTMENT COMPANIES TOT. FINANCE, INSURANCE AND REAL ESTATE				
7000 7200 7300 7500 7600	HOTELS, MOTELS, TRAILER PARKS AND OTHER LODGING PERSONAL SERVICES MISCELLANEOUS BUSINESS SERVICES AUTOMOBILE RENTAL, REPAIR AND OTHER SERVICES MISCELLANEOUS REPAIR SERVICES	21 56 49 45 40	413,576 129,032- 2,507,068 1,239,470 1,110,036	411,512 141,589- 2,100,907 924,068 748,519	24,690.71 8,495.36- 126,054.43 55,444.09 44,911.18
7800 7900 8010 8060 8100 8200 8600	MOTION PICTURE THEATERS AND PRODUCTION AMUSEMENT AND RECREATION SERVICES PHYSICIANS, DENTISTS AND OTHERS HOSPITALS AND OTHER HEALTH SERVICES LEGAL SERVICES EDUCATIONAL SERVICES NONPROFIT MEMBERSHIP ORGANIZATIONS	6 35 10 18 3	55,706 1,207,468 5,147,564 435,327 15,784	55,167 1,159,473 1,666,758 428,046 15,784	3,310.04 69,568.41 100,005.50 25,682.78 947.03
8900 8910 SERV	MISCELLANEOUS SERVICES ENGINEERING AND ARCHITECTURAL SERVICES TOT. SERVICES	223 4 513	4,705,476 320,761 17,118,824	4,325,566 166,687 11,949,496	259,533.97 10,001.24 716,969.90
9999	NONCLASSIFIABLE ESTABLISHMENTS - (SERVICES)	47	56,063	6,832	409.90



PORT NO. 080

### TAXATION AND REVENUE DEPARTMENT STATE OF NEW MEXICO COMBINED REVENUE SYSTEM ANALYSIS OF GROSS RECEIPTS TAX BY STANDARD INDUSTRIAL CLASSIFICATION

PAGE 188 RUN DATE: 10/09/98 RUN NUMBER: 249.00

\* MONTHLY \* \* EDITED \*

LOCATI	ON : OG-111 HOBBS				
SIC CODE		ND. TAX RETURNS	TOTAL REPORTED GROSS RECEIPTS	TAXABLE GROSS RECEIPTS	REPORTED TAX DUE
тот-	TOTAL FOR ALL INDUSTRIES IN THIS LOCATION	1,362	66,786,051	52,169,556	3,130,173.65
TEL-	INTERSTATE TELECOMMUNICATIONS	16	93,489	95,183	4,045.32

PAGE 189 RUN DATE: 10/09/98 RUN NUMBER: 249.00

\* MONTHLY \* \* EDITED \*

# BUSINESS ACTIVITY REPORTED IN SEPTEMBER, 1998

### LOCATION : 06-157 HOBBS INDUSTRIAL PK

SIC	NO. TAX	TOTAL REPORTED	TAXABLE	REPORTED
CODE	RETURNS	GROSS RECEIPTS	GROSS RECEIPTS	TAX DUE

PAGE 190 RUN DATE: 10/09/98 RUN NUMBER: 249.00

\* MONTHLY \* \* EDITED \*

# BUSINESS ACTIVITY REPORTED IN SEPTEMBER, 1998

### LOCATION : 06-158 LOVINGTON INDUSTR PK

SIC CODE	NO. TAX RETURNS	TOTAL REPORTED	TAXABLE	REPORTED
SODE	RETURNS	GROSS RECEIPTS	GROSS RECEIPTS	TAX DUE

### 1500 GENERAL BUILDING CONTRACTORS CONS TOT. CONTRACT CONSTRUCTION

2900 PETROLEUM REFINING AND RELATED INDUSTRIES 3400 PRIMARY METAL INDUST., FABRICATED METAL PRODUCTS MFG- TOT. MANUFACTURING

4810 TELEPHONE AND TELEGRAPH COMMUNICATIONS 4900 ELECTRIC WATER AND SANITARY SERVICE UTILITIES TCU- TOT. TRANSPORTATION, COMMUNICATIONS AND UTILITIES

5813 LIQUOR DISPENSERS - BY THE DRINK RETL TOT. RETAIL TRADE

⊤ <b>0</b> Т-	TOTAL FOR ALL INDUSTRIES IN THIS LOCATION	6	567,615	236,226	12,401.87
TEL-	INTERSTATE TELECOMMUNICATIONS	1	66	66	2.80

PAGE 191 RUN DATE: 10/09/98 RUN NUMBER: 249.00

\* MONTHLY \* \* EDITED \*

BUSINESS ACTIVITY REPORTED IN SEPTEMBER, 1998

LOCAT	ION : 06-210 EUNICE				
SIC CODE		NO. TAX RETURNS	TOTAL REPORTED GROSS RECEIPTS	TAXABLE GROSS RECEIPTS	REPORTED TAX DUE
0100 AGRI	AGRICULTURAL PRODUCTION TOT. AGRICULTURE				
1381 1389 MINE	OIL AND GAS WELL DRILLING OIL AND GAS FIELD SERVICES, EXCEPT DRILLING TOT. MINING	10	1,225,756	1,208,572	74,780.39
1500 1700 CDNS	GENERAL BUILDING CONTRACTORS SPECIAL TRADE CONTRACTORS TOT. CONTRACT CONSTRUCTION	7	41,980	39,080	2,418.09
2010 3200 3600 3900	MEAT PACKING AND OTHER MEAT PRODUCTS STONE, CLAY, GLASS, AND CONCRETE PRODUCTS ELECTRICAL MACHINERY,EQUIPMENT AND SUPPLIES MISCELLANEOUS MANUFACTURING				
MFG-	TOT. MANUFACTURING	5	105,892	71,584	4,429.26
4200 4810 4900 4920	MOTOR FREIGHT TRANS., WAREHOUSING, TRANS. SERVICES TELEPHONE AND TELEGRAPH COMMUNICATIONS ELECTRIC WATER AND SANITARY SERVICE UTILITIES GAS UTILITIES	17	83,031	79,739	4,933.89
TCU-	TOT. TRANSPORTATION, COMMUNICATIONS AND UTILITIES	27	273,501	222,380	13,759.79
5040 5080 5090	GROCERIES ANO RELATED PRODUCTS MACHINERY, EQUIPMENT AND SUPPLIES MISCELLANEOUS WHOLESALERS				
WHSL	TOT. WHOLESALE TRADE	8 11	56,936 125,380	56,248 124,144	3,480.35 7,681.43
5200 5300 5310 5400	BUILDING MATERIALS GENERAL MERCHANDISE, EXCEPT DEPARTMENT STORES DEPARTMENT STORES RETAIL FOOD STORES	4	127,663	69,953	4,328.34
5510 5540 5599 5700	MOTOR VEHICLE DEALERS GASOLINE SERVICE STATIONS MISCELLANEOUS VEHICLE AND AUTO ACCESSORY DEALERS FURNITURE, HOME FURNISHINGS AND APPLIANCE STORES	3	87,384	85,880	5,313.81
5800 5813	EATING AND DRINKING PLACES LIQUOR DISPENSERS - BY THE DRINK	4	73,698	70,201	4,343.69
5990 RETL	MISCELLANEOUS RETAILERS TOT. RETAIL TRADE	13 33	94,254 736,306	84,862 * 643,540	5,250.84 39,819.05
6000					

6100 CREDIT AGENCIES, EXCEPT BANKS AND S-AND-L ASSOC.

6300 INSURANCE AGENTS, CARRIERS, BROKERS AND SERVICES



RT ND. 080

TAXATION AND REVENUE DEPARTMENT STATE OF NEW MEXICO COMBINED REVENUE SYSTEM ANALYSIS OF GROSS RECEIPTS TAX BY STANDARD INDUSTRIAL CLASSIFICATION PAGE 192 RUN DATE: 10/09/98 RUN NUMBER: 249.00

\*

\* MONTHLY \* \* EDITED \*

OCAT	ION : 06-210 EUNICE				
IC ODE		NO. TAX RETURNS	TOTAL REPORTED GROSS RECEIPTS	TAXABLE GROSS RECEIPTS	REPORTED TAX DUE
IRE	TOT. FINANCE, INSURANCE AND REAL ESTATE				
200 300 500 600 900	PERSONAL SERVICES MISCELLANEOUS BUSINESS SERVICES AUTOMOBILE RENTAL, REPAIR AND OTHER SERVICES MISCELLANEOUS REPAIR SERVICES AMUSEMENT AND RECREATION SERVICES	3 4	5,491 128,804	5,118 128,691	316.65 7,962.74
060 900 ERV	HOSPITALS AND OTHER HEALTH SERVICES MISCELLANEOUS SERVICES TOT. SERVICES	19 31	70,832 292,578	62,508 273,940	3,867.71 16,950.05
от-	TOTAL FOR ALL INDUSTRIES IN THIS LOCATION	. 129	2,814,803	2,592,337	160,400.90
EL-	INTERSTATE TELECOMMUNICATIONS	14	6,780	6,962	295.89

\* MONTHLY \* \* EDITED \*

LOCAT	ION : 06-306 JAL				
SIC CODE		NO. TAX RETURNS	TOTAL REPORTED GROSS RECEIPTS	TAXABLE GROSS RECEIPTS	REPORTED TAX DUE
1381 1389 MINE	OIL AND GAS WELL DRILLING OIL AND GAS FIELD SERVICES, EXCEPT DRILLING TOT. MINING	4	26,264	26,264	1,625.06
1700 CONS	SPECIAL TRADE CONTRACTORS TOT. CONTRACT CONSTRUCTION				
2700 3900 MFG-	PRINTING AND PUBLISHING MISCELLANEOUS MANUFACTURING TOT. MANUFACTURING				
4810 4900 4920	TELEPHONE AND TELEGRAPH COMMUNICATIONS ELECTRIC WATER AND SANITARY SERVICE UTILITIES GAS UTILITIES	22	48,476	46,443	2,873.69
TCU-	TOT. TRANSPORTATION, COMMUNICATIONS AND UTILITIES	25	162,783	143,963	8,907.75
5020 5080 5090 WHSL	DRUGS, CHEMICALS AND ALLIED PRODUCTS MACHINERY, EQUIPMENT AND SUPPLIES MISCELLANEOUS WHOLESALERS TOT. WHOLESALE TRADE	6	29,570	21,583	1,335.44
5300 5400 5540 5599	GENERAL MERCHANDISE, EXCEPT DEPARTMENT STORES RETAIL FOOD STORES GASOLINE SERVICE STATIONS MISCELLANEOUS VEHICLE AND AUTO ACCESSORY DEALERS	3	290,981	278,723	17,245.98
5800 5813 5990 RETL	EATING AND DRINKING PLACES LIQUOR DISPENSERS - BY THE DRINK MISCELLANEOUS RETAILERS TOT. RETAIL TRADE	8 19	5,302 428,835	4,998 398,219	309.25 24,639.79
6000 FIRE	BANKS TOT. FINANCE, INSURANCE AND REAL ESTATE				
7200 7300 7500	PERSONAL SERVICES MISCELLANEOUS BUSINESS SERVICES AUTOMOBILE RENTAL, REPAIR AND OTHER SERVICES	7	254,110	254,104	15,722.66
7600 7900 8010 8060	MISCELLANEOUS REPAIR SERVICES AMUSEMENT AND RECREATION SERVICES PHYSICIANS, DENTISTS AND OTHERS HOSPITALS AND OTHER HEALTH SERVICES	3	27,255	25,387	1,570.81
8900 SERV	MISCELLANEOUS SERVICES TOT. SERVICES	11 28	101,440 419,132	50,531 365,249	3,126.61 22,599.76

PAGE 194 RUN DATE: 10/09/98 RUN NUMBER: 249.00

\* MONTHLY \* \* EDITED \*

LOCATIO	N : 06-306 JAL				
SIC CODE		ND. TAX Returns	TOTAL REPORTED GROSS RECEIPTS	TAXABLE GROSS RECEIPTS	REPORTED TAX DUE
тот-	TOTAL FOR ALL INDUSTRIES IN THIS LOCATION	87	1,090,635	979,070	60,579.95
TEL-	INTERSTATE TELECOMMUNICATIONS	12	2,821	3,040	129.21

\* MONTHLY \* \* EDITED \*

SIC CODE		NO. TAX RETURNS	TOTAL REPORTED GROSS RECEIPTS	TAXABLE GROSS RECEIPTS	REPORTED TAX DUE
0700 AGR I	AGRICULTURAL SERVICES TOT. AGRICULTURE				
1389 MINE	OIL AND GAS FIELD SERVICES, EXCEPT DRILLING TOT. MINING	16 16	600,673 600,673	385,617 385,617	23,619.07 23,619.07
1500 1610	GENERAL BUILDING CONTRACTORS HIGHWAY CONTRACTORS				
1700	SPECIAL TRADE CONTRACTORS	20	484,289	227,092	13,909.37
CONS	TOT. CONTRACT CONSTRUCTION	28	744,614	464,263	28,436.11
2000 2400	FOOD AND KINDRED PRODUCTS, EXCEPT MEAT PRODUCTS LUMBER, WOOD AND PAPER PRODUCTS	4	790,601	22,421	1,373.26
2700	PRINTING AND PUBLISHING	3	77,841	48,106	2,946.51
3200 3600 3700	STONE, CLAY, GLASS, AND CONCRETE PRODUCTS ELECTRICAL MACHINERY,EQUIPMENT AND SUPPLIES TRANSPORTATION EQUIPMENT	-	,	,	
3900	MISCELLANEOUS MANUFACTURING	5	696,375	5,528	338.61
MFG-	TOT. MANUFACTURING	18	1,604,363	95,572	5,853.78
MFG-	TUT. MANUFACTURING	10	1,004,303	33,372	5,855.78
4100	LOCAL AND HIGHWAY PASSENGER TRANSPORTATION				
4810	TELEPHONE AND TELEGRAPH COMMUNICATIONS	32	329,727	314,166	19,242.68
4810	RADIO AND TELEVISION BROADCASTING	52	525,727	314,100	13,242.00
4900	ELECTRIC WATER AND SANITARY SERVICE UTILITIES				
4900	GAS UTILITIES	7	106,743	104,211	6,382.90
TCU-	TOT. TRANSPORTATION, COMMUNICATIONS AND UTILITIES	44	919,865	850,999	52,123,69
100-	TUT. TRANSFORTATION, COMMONICATIONS AND UTILITIES		313,885	850,859	52, 125.05
5020	DRUGS, CHEMICALS AND ALLIED PRODUCTS				
5040	GROCERIES AND RELATED PRODUCTS				
5070	HARDWARE, PLUMBING AND HEATING EQUIP. AND SUPPLIES				
5080	MACHINERY, EQUIPMENT AND SUPPLIES	6	193,399	166,958	10,226.18
5090	MISCELLANEOUS WHOLESALERS	35	407,261	228,723	14,009.33
5092	PETROLEUM AND PETROLEUM PRODUCTS		407,201	220,720	14,000.00
WHSL	TOT. WHOLESALE TRADE	47	861,758	616,768	37,777.04
				····, ····	
5200	BUILDING MATERIALS				
5300	GENERAL MERCHANDISE, EXCEPT DEPARTMENT STORES	6	212,584	209,767	12,848.24
5310	DEPARTMENT STORES	-	<b>_</b> · <b>_ ,</b> - <b>_</b> ·	, · _ ·	
5400	RETAIL FOOD STORES	7	2,104,487	1,940,330	118,845.23
5540	GASOLINE SERVICE STATIONS		<b>_</b> , <b>· · ·</b> , <b>· ·</b> ·	· • • • • • • • • • •	
5599	MISCELLANEOUS VEHICLE AND AUTO ACCESSORY DEALERS	4	181,150	154,592	9,468.79
5600	APPAREL AND ACCESSORY STORES	8	145,905	145,905	8,936.65
5700	FURNITURE, HOME FURNISHINGS AND APPLIANCE STORES		,		-,
5800	EATING AND DRINKING PLACES	18	450,336	422,033	25,849.52
			,,,,,,,,,,,,,,,,,,,,,,,,,,,,,,,,,,,,,,,		_ ,

ORT NO. 080

### TAXATION AND REVENUE DEPARTMENT STATE OF NEW MEXICO COMBINED REVENUE SYSTEM ANALYSIS OF GROSS RECEIPTS TAX BY STANDARD INDUSTRIAL CLASSIFICATION

\* MONTHLY \* \* EDITED \*

BUSINESS ACTIVITY REPORTED IN SEPTEMBER, 1998

LOCATION : 06-405 LOVINGTON

SIC CODE		NO. TAX RETURNS	TOTAL REPORTED GROSS RECEIPTS	TAXABLE GROSS RECEIPTS	REPORTED TAX DUE
5813 5910 5920 5990 RETL	LIQUOR DISPENSERS - BY THE DRINK DRUG AND PROPRIETARY STORES PACKAGE LIQUOR STORES MISCELLANEOUS RETAILERS TOT. RETAIL TRADE	61 115	596,082 4,114,232	503,136 3,761,012	30,817.10 230,362.00
6000 6100 6200 6300 6510 6550 FIRE	BANKS CREDIT AGENCIES, EXCEPT BANKS AND S-AND-L ASSOC. SECUTY. AND COMDTY. BROKERS, DELRS., EXCGS., SERV. INSURANCE AGENTS, CARRIERS, BROKERS AND SERVICES REAL EST. OPER-LESR-AGT., ETC., AND TITLE ABSTRACT REAL ESTATE SUBDIVIDERS AND DEVELOPERS TOT. FINANCE, INSURANCE AND REAL ESTATE				
7000 7200 7300 7500 8010 8100 8200 8900 8910 SERV	HOTELS, MOTELS, TRAILER PARKS AND OTHER LODGING PERSONAL SERVICES MISCELLANEOUS BUSINESS SERVICES AUTOMOBILE RENTAL, REPAIR AND OTHER SERVICES MISCELLANEOUS REPAIR SERVICES PHYSICIANS, DENTISTS AND OTHERS LEGAL SERVICES EDUCATIONAL SERVICES MISCELLANEOUS SERVICES ENGINEERING AND ARCHITECTURAL SERVICES TOT. SERVICES	3 14 13 19 4 13 5 74 149	13,706 20,101 39,072 286,150 18,372 236,953 155,768 703,319 1,489,750	13,706 20,101 34,956 181,312 13,265 236,953 154,004 428,303 1,098,908	839.52 1,231.21 2,141.07 11,105.34 812.48 14,513.38 9,432.77 26,233.53 67,308.15
9999	NONCLASSIFIABLE ESTABLISHMENTS - (SERVICES)				
TOT-	TOTAL FOR ALL INDUSTRIES IN THIS LOCATION	429	10,475,886	7,408,138	453,748.57
TEL-	INTERSTATE TELECOMMUNICATIONS	15	19,251	19,708	837.57

PAGE 196 RUN DATE: 10/09/98 RUN NUMBER: 249.00

\* MONTHLY \* \* EDITED \*

LOCATION	•	06-500	TATUM

SIC CODE		NO. TAX Returns	TOTAL REPORTED GROSS RECEIPTS	TAXABLE GROSS RECEIPTS	REPORTED TAX DUE
0700 AGRI	AGRICULTURAL SERVICES TOT. AGRICULTURE				
1389 MINE	OIL AND GAS FIELD SERVICES, EXCEPT DRILLING TOT. MINING	4 4	174,812 174,812	174,812 174,812	10,379.47 10,379.47
1500 1700 CONS	GENERAL BUILDING CONTRACTORS SPECIAL TRADE CONTRACTORS TOT. CONTRACT CONSTRUCTION	4	12,736	12,736	756.22
3400 3900 MFG-	PRIMARY METAL INDUST., FABRICATED METAL PRODUCTS MISCELLANEOUS MANUFACTURING TOT. MANUFACTURING				
4810 4830 4900 4920	TELEPHONE AND TELEGRAPH COMMUNICATIONS RADIO AND TELEVISION BROADCASTING ELECTRIC WATER AND SANITARY SERVICE UTILITIES GAS UTILITIES	12	40,049	40,283	2,391.77
TCU-	TOT. TRANSPORTATION, COMMUNICATIONS AND UTILITIES	21	79,218	73,804	4,382.08
5080 5090 WHSL	MACHINERY, EQUIPMENT AND SUPPLIES MISCELLANEOUS WHOLESALERS TOT. WHOLESALE TRADE	3	35,998	26,065	1,547.63
5251 5300 5400 5700	HARDWARE STORES GENERAL MERCHANDISE, EXCEPT DEPARTMENT STORES RETAIL FOOD STORES FURNITURE, HOME FURNISHINGS AND APPLIANCE STORES	3	3,113	3,113	184.84
5800 5920 5990 RETL	EATING AND DRINKING PLACES PACKAGE LIQUOR STORES MISCELLANEOUS RETAILERS TOT. RETAIL TRADE	4 13	3,644 218,865	3,644 213,146	216.35 12,655.52
6 100 F I R E	CREDIT AGENCIES, EXCEPT BANKS AND S-AND-L ASSOC. TOT. FINANCE, INSURANCE AND REAL ESTATE				
7000 7300 7500 8900 SERV	HOTELS, MOTELS, TRAILER PARKS AND OTHER LODGING MISCELLANEOUS BUSINESS SERVICES AUTOMOBILE RENTAL, REPAIR AND OTHER SERVICES MISCELLANEOUS SERVICES TOT. SERVICES	3 6 13	402 69,665 74,998	402 69,665 74,993	23.89 4,136.34 4,452.69

PAGE 198 RUN DATE: 10/09/98 RUN NUMBER: 249.00

\* MONTHLY \* \* EDITED \*

LOCATION	:	06-500	TATUM
LOCATION	•	06-300	TATUM

SIC CODE		NO. TAX Returns	TOTAL REPORTED GROSS RECEIPTS	TAXABLE GROSS RECEIPTS	REPORTED TAX DUE
<b>TO</b> T-	TOTAL FOR ALL INDUSTRIES IN THIS LOCATION	63	620,148	590,281	35,047.89
TEL-	INTERSTATE TELECOMMUNICATIONS	7	3,551	3,673	156.11

REPORT NO. 080

### TAXATION AND REVENUE DEPARTMENT STATE OF NEW MEXICO COMBINED REVENUE SYSTEM ANALYSIS OF GROSS RECEIPTS TAX BY STANDARD INDUSTRIAL CLASSIFICATION

PAGE 199 RUN DATE: 10/09/98 RUN NUMBER: 249.00

\* MONTHLY \*

\* EDITED \*

# BUSINESS ACTIVITY REPORTED IN SEPTEMBER, 1998

LOCATION : 06-006 RMDR LEA CNTY

SIC CODE		NO. TAX RETURNS	TOTAL REPORTED GROSS RECEIPTS	TAXABLE GROSS RECEIPTS	REPORTED TAX DUE
0100 0700 AGRI	AGRICULTURAL PRODUCTION Agricultural services Tot. Agriculture				
1310 1381 1389 MINE	CRUDE PETROL., NATURAL GAS, NATURAL GAS LIQUIDS OIL AND GAS WELL DRILLING OIL AND GAS FIELD SERVICES, EXCEPT DRILLING TOT. MINING	4 10 49 63	19,658 1,972,982 3,835,799 5,828,439	14,720 1,972,982 3,628,301 5,616,003	772.81 103,581.53 190,485.82 294,840.16
1500 1610 1620 1700 CONS	GENERAL BUILDING CONTRACTORS HIGHWAY CONTRACTORS NON-BUILDING HEAVY CONTRACTORS, EXCEPT HIGHWAY SPECIAL TRADE CONTRACTORS TOT. CONTRACT CONSTRUCTION	13 38 58	807,507 2,317,402 4,821,677	802,202 2,213,401 4,132,392	42,115.59 116,203.53 216,950.53
2800 2900 3200 3400 3500 3600 3900 MFG-	CHEMICALS AND ALLIED PRODUCTS PETROLEUM REFINING AND RELATED INDUSTRIES STONE, CLAY, GLASS, AND CONCRETE PRODUCTS PRIMARY METAL INDUST., FABRICATED METAL PRODUCTS MACHINERY, EXCEPT ELECTRICAL ELECTRICAL MACHINERY,EQUIPMENT AND SUPPLIES MISCELLANEOUS MANUFACTURING TOT. MANUFACTURING	3	264,926 1,159,154	234,832	12,328.69 34,563.95
4200 4500 4600	MOTOR FREIGHT TRANS., WAREHOUSING, TRANS. SERVICES AIR TRANSPORTATION PIPELINE TRANSPORTATION	8	1,013,043	918,369	48,214.36
4810 4830 4900 4920 TCU-	TELEPHONE AND TELEGRAPH COMMUNICATIONS RADIO AND TELEVISION BROADCASTING ELECTRIC WATER AND SANITARY SERVICE UTILITIES GAS UTILITIES TOT. TRANSPORTATION, COMMUNICATIONS AND UTILITIES	24 6 8 51	280,800 4,976,082 307,016 6,692,579	262,055 4,888,503 167,410 6,333,867	13,757.91 256,646.40 8,789.00 332,528.01
5020 5040 5080 5090 5092 WHSL	DRUGS, CHEMICALS AND ALLIED PRODUCTS GROCERIES AND RELATED PRODUCTS MACHINERY, EQUIPMENT AND SUPPLIES MISCELLANEOUS WHOLESALERS PETROLEUM AND PETROLEUM PRODUCTS TOT. WHOLESALE TRADE	5 10 8 26	1,009,752 948,224 125,176 2,303,320	991,217 322,270 124,146 1,640,457	52,038.91 16,919.15 6,517.65 86,124.00
5300 5310 5400 5540	GENERAL MERCHANDISE, EXCEPT DEPARTMENT STORES DEPARTMENT STORES RETAIL FOOD STORES GASOLINE SERVICE STATIONS	4	318,286	300,946	15,799.69

\* MONTHLY \* \* EDITED \*

# BUSINESS ACTIVITY REPORTED IN SEPTEMBER, 1998

LOCATION : 06-006 RMDR LEA CNTY

SIC CODE		NO. TAX RETURNS	TOTAL REPORTED GROSS RECEIPTS	TAXABLE GROSS RECEIPTS	REPORTED TAX DUE
5592 5600 5800	MOBILE HOME DEALERS APPAREL AND ACCESSORY STORES EATING AND DRINKING PLACES				
5813 5920	LIQUOR DISPENSERS - BY THE DRINK PACKAGE LIQUOR STORES	4	93,747	93,747	4,921.73
5990 RETL	MISCELLANEOUS RETAILERS TOT. RETAIL TRADE	4 1 58	1,515,686 2,324,143	803,384 1,594,238	42,177.65 83,697.52
6510 FIRE	REAL EST. OPER-LESR-AGT., ETC., AND TITLE ABSTRACT TOT. FINANCE, INSURANCE AND REAL ESTATE				
7200 7300 7500 7600 8010 8200	PERSONAL SERVICES MISCELLANEOUS BUSINESS SERVICES AUTOMOBILE RENTAL, REPAIR AND OTHER SERVICES MISCELLANEOUS REPAIR SERVICES PHYSICIANS, DENTISTS AND OTHERS EDUCATIONAL SERVICES	4 8 4 13	4,064 959,436 69,186 188,335	4,064 454,703 44,083 166,937	213.36 23,871.90 2,314.35 8,764.19
8900 8910 SERV	MISCELLANEOUS SERVICES ENGINEERING AND ARCHITECTURAL SERVICES TOT. SERVICES	103 4 140	1,810,470 76,803 3,267,971	1,761,590 76,803 2,651,018	92,483.52 4,032.14 139,178.55
тот-	TOTAL FOR ALL INDUSTRIES IN THIS LOCATION	416	26,436,726	22,633,757	1,188,272.32
TEL-	INTERSTATE TELECOMMUNICATIONS	15	35,563	35,563	1,511.40

PAGE 201 RUN DATE: 10/09/98 RUN NUMBER: 249.00

\* MONTHLY \*

\* EDITED \*

LOCATION	:	26-112	RUIDOSO
----------	---	--------	---------

SIC CODE		NO. TAX Returns	TOTAL REPORTED GROSS RECEIPTS	TAXABLE GROSS RECEIPTS	REPORTED TAX DUE
0700 AGR I	AGRICULTURAL SERVICES TOT. AGRICULTURE				
1500 1610 1700 CONS	GENERAL BUILDING CONTRACTORS HIGHWAY CONTRACTORS SPECIAL TRADE CONTRACTORS TOT. CONTRACT CONSTRUCTION	58 111	901,097 2,401,090	549,347 1,574,357	38,110.95 109,221.06
2400 2700 3200 3400 3600 3670	LUMBER, WOOD AND PAPER PRODUCTS PRINTING AND PUBLISHING STONE, CLAY, GLASS, AND CONCRETE PRODUCTS PRIMARY METAL INDUST., FABRICATED METAL PRODUCTS ELECTRICAL MACHINERY, EQUIPMENT AND SUPPLIES ELECTRONIC COMPONENTS AND ACCESSORIES	5 3	226,338 22,979	90,554 20,354	6,282.17 1,412.09
3700 3900 MFG-	TRANSPORTATION EQUIPMENT MISCELLANEOUS MANUFACTURING TOT. MANUFACTURING	9 25	436,255 756,001	19,848 184,143	1,376.96 12,774.93
4100 4200 4810 4830 4900 4920	LOCAL AND HIGHWAY PASSENGER TRANSPORTATION MOTOR FREIGHT TRANS., WAREHOUSING, TRANS. SERVICES TELEPHONE AND TELEGRAPH COMMUNICATIONS RADIO AND TELEVISION BROADCASTING ELECTRIC WATER AND SANITARY SERVICE UTILITIES GAS UTILITIES	3 30	47,358 321,873	44,333 263,035	3,075.62 18,248.06
4920 TCU-	TOT. TRANSPORTATION, COMMUNICATIONS AND UTILITIES	38	1,276,424	1,139,904	79,080.84
5020 5040 5080 5090	DRUGS, CHEMICALS AND ALLIED PRODUCTS GROCERIES AND RELATED PRODUCTS MACHINERY, EQUIPMENT AND SUPPLIES MISCELLANEOUS WHOLESALERS	6 12	232,414	159,057- 61,261	11,034.56- 4,249.96
5092 WHSL	PETROLEUM AND PETROLEUM PRODUCTS TOT. WHOLESALE TRADE	3	22,744 351,012	18,208 51,596-	4,249.96 1,263.21 3,579.48-
5200	BUILDING MATERIALS				
5251 5300	HARDWARE STORES General merchandise, except department stores	3 9	238,116 53,705	200,817 53,705	13,931.66 3,725.79
5310 5400	DEPARTMENT STORES RETAIL FOOD STORES	4	1,812,512	1,754,800	121,739.24
5510 5540 5599	MOTOR VEHICLE DEALERS GASOLINE SERVICE STATIONS MISCELLANEOUS VEHICLE AND AUTO ACCESSORY DEALERS	6	394,758	146,225	10,144.35
5600 5700	APPAREL AND ACCESSORY STORES FURNITURE, HOME FURNISHINGS AND APPLIANCE STORES	27 14	721,774 342,551	708,438 247,550	49,147.87 17,173.78

\* MONTHLY \* \* EDITED \*

### BUSINESS ACTIVITY REPORTED IN SEPTEMBER, 1998

LOCATION : 26-112 RUIDOSO

SIC CODE		ND. TAX RETURNS	TOTAL REPORTED GROSS RECEIPTS	TAXABLE GROSS RECEIPTS	REPORTED TAX DUE
5800 5813 5910	EATING AND DRINKING PLACES LIQUOR DISPENSERS - BY THE DRINK DRUG AND PROPRIETARY STORES	47	2,098,798	2,079,139	144,240.27
5920	PACKAGE LIQUOR STORES	3	871,048	845,971	58,689.26
5990	MISCELLANEOUS RETAILERS	134	2,083,447	1,669,307	115,808.04
RETL	TOT. RETAIL TRADE	256	10,147,538	8,659,648	600,763.01
6000	BANKS	4	397,771	109,913	7,625.24
6100 6120	CREDIT AGENCIES, EXCEPT BANKS AND S-AND-L ASSOC. SAVINGS AND LOAN ASSOCIATIONS				
6200	SECUTY. AND COMDTY. BROKERS, DELRS., EXCGS., SERV.	<u> </u>	050 000	050 308	17 505 00
6300	INSURANCE AGENTS, CARRIERS, BROKERS AND SERVICES	6 21	252,328 573,828	252,328 499,208	17,505.23 34,632.61
6510 6550	REAL EST. OPER-LESR-AGT., ETC., AND TITLE ABSTRACT REAL ESTATE SUBDIVIDERS AND DEVELOPERS	21	24,929	18,098	1,255.56
FIRE	TOT. FINANCE, INSURANCE AND REAL ESTATE	39	1,307,735	930,840	64,577.03
FIRE	IUI. FINANCE, INSORANCE AND REAL ESTATE	00	1,007,700	566,646	04,077.00
7000	HOTELS, MOTELS, TRAILER PARKS AND OTHER LODGING	38	771,239	765,110	53,079.56
7200	PERSONAL SERVICES	29	189,384	184,415	12,793.80
7300	MISCELLANEOUS BUSINESS SERVICES	37	204,732	153,643	10,658.97
7500	AUTOMOBILE RENTAL, REPAIR AND OTHER SERVICES	14	78,851	61,515	4,267.61
7600	MISCELLANEOUS REPAIR SERVICES	7	61,372	42,191	2,927.04
7900	AMUSEMENT AND RECREATION SERVICES				
8010	PHYSICIANS, DENTISTS AND OTHERS	20	273,534	267,940	18,588.33
8060	HOSPITALS AND OTHER HEALTH SERVICES	14	441,939	441,838	30,652.52
8100	LEGAL SERVICES	12	148,798	148,798	10,322.86
8600	NONPROFIT MEMBERSHIP ORGANIZATIONS			101 000	
8900	MISCELLANEOUS SERVICES	104	537,858	431,966	29,967.65
8910	ENGINEERING AND ARCHITECTURAL SERVICES	3	22,450	18,919	1,312.53
SERV	TOT. SERVICES	281	2,835,919	2,622,097	181,908.05
9999	NONCLASSIFIABLE ESTABLISHMENTS - (SERVICES)				
тот-	TOTAL FOR ALL INDUSTRIES IN THIS LOCATION	779	19,135,045	15,118,718	1,048,861.12
TEL-	INTERSTATE TELECOMMUNICATIONS	13	16,528	17,505	743.94

REPORT NO. 080

### TAXATION AND REVENUE DEPARTMENT STATE OF NEW MEXICO COMBINED REVENUE SYSTEM ANALYSIS OF GROSS RECEIPTS TAX BY STANDARD INDUSTRIAL CLASSIFICATION

PAGE 203 RUN DATE: 10/09/98 RUN NUMBER: 249.00

\* MONTHLY \* \* EDITED \*

BUSINESS ACTIVITY REPORTED IN SEPTEMBER, 1998

LOCATION : 26-211 CAPITAN

SIC CODE		NO. TAX RETURNS	TOTAL REPORTED GROSS RECEIPTS	TAXABLE GROSS RECEIPTS	REPORTED TAX DUE
1381 MINE	OIL AND GAS WELL DRILLING TOT. MINING				
1500 1700 CONS	GENERAL BUILDING CONTRACTORS SPECIAL TRADE CONTRACTORS TOT. CONTRACT CONSTRUCTION	4 8 12	19,303 20,007 39,311	16,985 7,987 24,973	1,008.50 474.24 1,482.74
2400 3200 3600 3900	LUMBER, WOOD AND PAPER PRODUCTS STONE, CLAY, GLASS, AND CONCRETE PRODUCTS ELECTRICAL MACHINERY,EQUIPMENT AND SUPPLIES MISCELLANEOUS MANUFACTURING				
MFG-	TOT. MANUFACTURING	5	53,515	31,201	1,852.54
4810 4830 4900 4920	TELEPHONE AND TELEGRAPH COMMUNICATIONS RADIO AND TELEVISION BROADCASTING ELECTRIC WATER AND SANITARY SERVICE UTILITIES GAS UTILITIES	18	35,325	32,252	1,914.94
TCU-	TOT. TRANSPORTATION, COMMUNICATIONS AND UTILITIES	21	101,515	91,625	5,440.22
5040 5090 5092 WHSL	GROCERIES AND RELATED PRODUCTS MISCELLANEOUS WHOLESALERS PETROLEUM AND PETROLEUM PRODUCTS TOT. WHOLESALE TRADE				
5300	GENERAL MERCHANDISE, EXCEPT DEPARTMENT STORES				
5540 5600 5700 5800	GASOLINE SERVICE STATIONS APPAREL AND ACCESSORY STORES FURNITURE, HOME FURNISHINGS AND APPLIANCE STORES EATING AND DRINKING PLACES	З	32,315	32,315	1,918.69
5990	MISCELLANEOUS RETAILERS	22	336,175	261,323	15,516.06
RETL	TOT. RETAIL TRADE	31	413,765	338,831	20,118.09
6550 FIRE	REAL ESTATE SUBDIVIDERS AND DEVELOPERS TOT. FINANCE, INSURANCE AND REAL ESTATE				
7000 7200 7300 7500	HOTELS, MOTELS, TRAILER PARKS AND OTHER LODGING PERSONAL SERVICES MISCELLANEOUS BUSINESS SERVICES AUTOMOBILE RENTAL, REPAIR AND OTHER SERVICES	3	17,668	14,868	882.76
7600 8010	MISCELLANEOUS REPAIR SERVICES PHYSICIANS, DENTISTS AND OTHERS	4	12,569	12,569	746.27
8100 8900	LEGAL SERVICES MISCELLANEOUS SERVICES	19	48,024	47,914	2,844.90

PAGE 204 RUN DATE: 10/09/98 RUN NUMBER: 249.00

\*

\* MONTHLY \* \* EDITED \*

LOCATION	:	26-211	CAPITAN
COORTION	•	20 211	VALITAN

SIC CODE		NO. TAX RETURNS	TOTAL REPORTED GROSS RECEIPTS	TAXABLE GROSS RECEIPTS	REPORTED TAX DUE
SERV	TOT. SERVICES	33	86,645	83,524	4,959.23
тот-	TOTAL FOR ALL INDUSTRIES IN THIS LOCATION	107	826,143	683,573	40,587.09
TEL-	INTERSTATE TELECOMMUNICATIONS	11	2,485	2,850	121.11

REPORT NO. 080

### TAXATION AND REVENUE DEPARTMENT STATE OF NEW MEXICO COMBINED REVENUE SYSTEM ANALYSIS OF GROSS RECEIPTS TAX BY STANDARD INDUSTRIAL CLASSIFICATION

PAGE 205 RUN DATE: 10/09/98 RUN NUMBER: 249.00

\* MONTHLY \*

\* EDITED \*

### BUSINESS ACTIVITY REPORTED IN SEPTEMBER, 1998

# LOCATION : 26-307 CARRIZOZO

SIC CODE		NO. TAX RETURNS	TOTAL REPORTED GROSS RECEIPTS	TAXABLE GROSS RECEIPTS	REPORTED TAX DUE
1500 1620 1700 CONS	GENERAL BUILDING CONTRACTORS NON-BUILDING HEAVY CONTRACTORS, EXCEPT HIGHWAY SPECIAL TRADE CONTRACTORS TOT. CONTRACT CONSTRUCTION				
2700 3600 3900 MFG-	PRINTING AND PUBLISHING ELECTRICAL MACHINERY,EQUIPMENT AND SUPPLIES MISCELLANEOUS MANUFACTURING TOT. MANUFACTURING	5	47,365	34,760	2,042.15
4810 4830 4900 4920 TCU-	TELEPHONE AND TELEGRAPH COMMUNICATIONS RADIO AND TELEVISION BROADCASTING ELECTRIC WATER AND SANITARY SERVICE UTILITIES GAS UTILITIES TOT. TRANSPORTATION, COMMUNICATIONS AND UTILITIES	19 22	929 71,828	5,792	340.26 3,773.90
5010 5040 5070 WHSL	MOTOR VEHICLES AND AUTOMOTIVE EQUIPMENT GROCERIES AND RELATED PRODUCTS HARDWARE, PLUMBING AND HEATING EQUIP. AND SUPPLIES TOT. WHOLESALE TRADE	3	19,895	13,814	811.59
5251 5300 5400	HARDWARE STORES GENERAL MERCHANDISE, EXCEPT DEPARTMENT STORES RETAIL FOOD STORES	3	1,007	1,007	59.14
5540 5700 5800 5813	GASOLINE SERVICE STATIONS FURNITURE, HOME FURNISHINGS AND APPLIANCE STORES EATING AND DRINKING PLACES LIQUOR DISPENSERS - BY THE DRINK	3 3	189,167 27,390	66,143 27,234	3,885.93 1,600.00
5990 RETL	MISCELLANEOUS RETAILERS TOT. RETAIL TRADE	11 25	69,764 461,484	62,104 320,380	3,647.94 18,821.65
6000 FIRE	BANKS Tot. Finance, insurance and real estate				
7000 7200	HOTELS, MOTELS, TRAILER PARKS AND OTHER LODGING PERSONAL SERVICES	3	16,117	14,382	844.95
7300 7500 7600	MISCELLANEOUS BUSINESS SERVICES AUTOMOBILE RENTAL, REPAIR AND OTHER SERVICES MISCELLANEOUS REPAIR SERVICES	4	729	489	28.72
8900 SERV	MISCELLANEOUS SERVICES TOT. SERVICES	7 17	40,326 62,117	40,326 60,008	2,369.17 3,525.46

PAGE 206 RUN DATE: 10/09/98 RUN NUMBER: 249.00

\* MONTHLY \* \* EDITED \*

LOCATION :	26-307 CARRIZOZO				
SIC CODE		NO. TAX RETURNS	TOTAL REPORTED GROSS RECEIPTS	TAXABLE GROSS RECEIPTS	REPORTED TAX DUE
тот- тот	AL FOR ALL INDUSTRIES IN THIS LOCATION	76	730,916	558,037	32,784.05
TEL- INT	ERSTATE TELECOMMUNICATIONS	13	5,006	7,412	314.97

EPORT NO.	080
-----------	-----

PAGE 207 RUN DATE: 10/09/98 RUN NUMBER: 249.00

\* MONTHLY \* \* EDITED \*

LDCAT	IDN : 26-406 CORDNA				
SIC CODE		ND. TAX RETURNS	TOTAL REPORTED GROSS RECEIPTS	TAXABLE GROSS RECEIPTS	REPORTED TAX DUE
1500 CONS	GENERAL BUILDING CONTRACTORS TOT. CONTRACT CONSTRUCTION				
4100 4810 4900	LOCAL AND HIGHWAY PASSENGER TRANSPORTATION TELEPHONE AND TELEGRAPH COMMUNICATIONS ELECTRIC WATER AND SANITARY SERVICE UTILITIES	9	9,064	8,778	510.21
TCU-		12	26,002	23,044	1,339.47
5300 5800 5990 RETL	GENERAL MERCHANDISE, EXCEPT DEPARTMENT STORES EATING AND DRINKING PLACES MISCELLANEOUS RETAILERS TOT. RETAIL TRADE	15 18	96,962 126,923	85,429 115,390	4,965.60 6,707.06
7200 7300 7600 8900 SERV	PERSONAL SERVICES MISCELLANEOUS BUSINESS SERVICES MISCELLANEOUS REPAIR SERVICES MISCELLANEOUS SERVICES TOT. SERVICES				
TOT-	TOTAL FOR ALL INDUSTRIES IN THIS LOCATION	39	165,491	150,811	8,765.89
TEL-	INTERSTATE TELECOMMUNICATIONS	4	96-	2	0.07

PAGE 208 RUN DATE: 10/09/98 RUN NUMBER: 249.00

\* MONTHLY \* \* EDITED \*

LOCATION	:	26-501	RUIDOSO DOWNS
LUCATION		20-501	KUIDUSU DUWNS

SIC CODE		NO. TAX RETURNS	TOTAL REPORTED GROSS RECEIPTS	TAXABLE GROSS RECEIPTS	REPORTED TAX DUE
0700 AGRI	AGRICULTURAL SERVICES TOT. AGRICULTURE				
1500 1700 CONS	GENERAL BUILDING CONTRACTORS SPECIAL TRADE CONTRACTORS TOT. CONTRACT CONSTRUCTION	4 12 16	28,384 37,763 66,147	15,015 18,323 33,339	891.54 1,087.95 1,979.49
3400 3900 MFG-	PRIMARY METAL INDUST., FABRICATED METAL PRODUCTS MISCELLANEOUS MANUFACTURING TOT. MANUFACTURING	6	67,179	33,329	1,978.90
4810 4830 4900	TELEPHONE AND TELEGRAPH COMMUNICATIONS RADIO AND TELEVISION BROADCASTING ELECTRIC WATER AND SANITARY SERVICE UTILITIES	18	62,219	52,953	3,144.09
4920 TCU-	GAS UTILITIES TOT. TRANSPORTATION, COMMUNICATIONS AND UTILITIES	21	222,470	209,137	12,417.49
5040 5060 5070 5080	GROCERIES AND RELATED PRODUCTS ELECTRICAL GOODS AND HOUSEHOLD APPLIANCES HARDWARE, PLUMBING AND HEATING EQUIP. AND SUPPLIES MACHINERY, EQUIPMENT AND SUPPLIES				
5090 5092	MISCELLANEOUS WHOLESALERS PETROLEUM AND PETROLEUM PRODUCTS	6	107,654	2,221	131.88
WHSL	TOT. WHOLESALE TRADE	12	221,582	51,460	3,055.44
5200 5300 5310 5400 5510	BUILDING MATERIALS GENERAL MERCHANDISE, EXCEPT DEPARTMENT STORES DEPARTMENT STORES RETAIL FOOD STORES MOTOR VEHICLE DEALERS	4	74,586	47,150	2,799.50
5540 5592 5600 5700	GASOLINE SERVICE STATIONS MOBILE HOME DEALERS APPAREL AND ACCESSORY STORES FURNITURE, HOME FURNISHINGS AND APPLIANCE STORES				
5800 5813	EATING AND DRINKING PLACES LIQUOR DISPENSERS - BY THE DRINK	3	206,734	207,418	12,315.46
5990 RETL	MISCELLANEOUS RETAILERS TOT. RETAIL TRADE	16 36	4,520,261 5,561,533	4,234,366 4,939,223	251,415.50 293,266.41
6000 6100 6510 6700	BANKS CREDIT AGENCIES, EXCEPT BANKS AND S-AND-L ASSOC. REAL EST. OPER-LESR-AGT., ETC., AND TITLE ABSTRACT HOLDING AND OTHER INVESTMENT COMPANIES	З	13,405	13,405	795.92

REPORT NO. 080

### TAXATION AND REVENUE DEPARTMENT STATE OF NEW MEXICO COMBINED REVENUE SYSTEM ANALYSIS OF GROSS RECEIPTS TAX BY STANDARD INDUSTRIAL CLASSIFICATION

PAGE 209 RUN DATE: 10/09/98 RUN NUMBER: 249.00

\* MONTHLY \*

\* EDITED \*

### BUSINESS ACTIVITY REPORTED IN SEPTEMBER, 1998

LOCATION : 26-501 RUIDOSO DOWNS

SIC CODE		NO. TAX RETURNS	TOTAL REPORTED GROSS RECEIPTS	TAXABLE GROSS RECEIPTS	REPORTED TAX DUE
FIRE	TOT. FINANCE, INSURANCE AND REAL ESTATE	6	41,904	41,402	2,458.24
7000 7200 7500 7500 7600 7900 8010 8060 8900 SERV	HOTELS, MOTELS, TRAILER PARKS AND OTHER LODGING PERSONAL SERVICES MISCELLANEOUS BUSINESS SERVICES AUTOMOBILE RENTAL, REPAIR AND OTHER SERVICES MISCELLANEOUS REPAIR SERVICES AMUSEMENT AND RECREATION SERVICES PHYSICIANS, DENTISTS AND OTHERS HOSPITALS AND OTHER HEALTH SERVICES MISCELLANEOUS SERVICES TOT. SERVICES	8 3 4 3 25 49	195,546 1,616 321,041 39,780 88,470 821,267	189,958 1,616 320,891 33,848 63,198 784,325	11,278.76 95.96 19,052.87 2,009.73 3,752.40 46,569.29
9999	NONCLASSIFIABLE ESTABLISHMENTS - (SERVICES)				
тот-	TOTAL FOR ALL INDUSTRIES IN THIS LOCATION	150	7,135,989	6,221,055	369,375.18
TEL-	INTERSTATE TELECOMMUNICATIONS	12	4,407	4,512	191.75

\* MONTHLY \* \* EDITED \*

# BUSINESS ACTIVITY REPORTED IN SEPTEMBER, 1998

LOCATION : 26-026 RMDR LINCOLN CNTY

SIC CODE		NO. TAX RETURNS	TOTAL REPORTED GROSS RECEIPTS	TAXABLE GROSS RECEIPTS	REPORTED TAX DUE
0100 AGRI	AGRICULTURAL PRODUCTION TOT. AGRICULTURE				
1500 1610 1620	GENERAL BUILDING CONTRACTORS HIGHWAY CONTRACTORS NON-BUILDING HEAVY CONTRACTORS, EXCEPT HIGHWAY	55	1,519,803	1,359,916	69,695.69
1700 CONS	SPECIAL TRADE CONTRACTORS TOT. CONTRACT CONSTRUCTION	45 110	705,834 3,268,564	624,670 2,406,535	32,014.37 123,334.94
2400 2700 3200 3600 3900 MFG-	LUMBER, WOOD AND PAPER PRODUCTS PRINTING AND PUBLISHING STONE, CLAY, GLASS, AND CONCRETE PRODUCTS ELECTRICAL MACHINERY,EQUIPMENT AND SUPPLIES MISCELLANEOUS MANUFACTURING TOT. MANUFACTURING	7	26,383	8,365	428.70
4100 4200 4810 4830	LOCAL AND HIGHWAY PASSENGER TRANSPORTATION MOTOR FREIGHT TRANS., WAREHOUSING, TRANS. SERVICES TELEPHONE AND TELEGRAPH COMMUNICATIONS RADIO AND TELEVISION BROADCASTING	30	165,800	138,428	7,094.43
4900 4920	ELECTRIC WATER AND SANITARY SERVICE UTILITIES GAS UTILITIES	6	479,457	417,057	21,374.16
TCU-	TOT. TRANSPORTATION, COMMUNICATIONS AND UTILITIES	43	792,554	691,511	35,439.97
5040 5090 WHSL	GROCERIES AND RELATED PRODUCTS MISCELLANEOUS WHOLESALERS TOT. WHOLESALE TRADE	11	111,410	88,065	4,513.35
5200 5300 5310	BUILDING MATERIALS GENERAL MERCHANDISE, EXCEPT DEPARTMENT STORES DEPARTMENT STORES	з	14,525	14,525	744.43
5400 5540 5600	RETAIL FOOD STORES GASOLINE SERVICE STATIONS APPAREL AND ACCESSORY STORES	3	48,036	47,494	2,434.07
5700	FURNITURE, HOME FURNISHINGS AND APPLIANCE STORES	4	38,160	38,160	1,955.69
5800 5813	EATING AND DRINKING PLACES LIQUOR DISPENSERS - BY THE DRINK	5	110,817	110,817	5,679.37
5990 RETL	MISCELLANEOUS RETAILERS TOT. RETAIL TRADE	29 53	508,598 1,083,370	346,431 897,529	17,754.60 45,998.35
6300 6510 6550	INSURANCE AGENTS, CARRIERS, BROKERS AND SERVICES REAL EST. OPER-LESR-AGT., ETC., AND TITLE ABSTRACT REAL ESTATE SUBDIVIDERS AND DEVELOPERS	9	85,624	85,624	4,388.21

----

\* EDITED \*

# BUSINESS ACTIVITY REPORTED IN SEPTEMBER, 1998

LOCATION : 26-026 RMDR LINCOLN CNTY

SIC CODE		NO. TAX Returns	TOTAL REPORTED GROSS RECEIPTS	TAXABLE GROSS RECEIPTS	REPORTED TAX DUE
6700 FIRE	HOLDING AND OTHER INVESTMENT COMPANIES TOT. FINANCE, INSURANCE AND REAL ESTATE	13	235,431	224,925	11,527.41
7000 7200 7300 7500	HOTELS, MOTELS, TRAILER PARKS AND OTHER LODGING PERSONAL SERVICES MISCELLANEOUS BUSINESS SERVICES AUTOMOBILE RENTAL, REPAIR AND OTHER SERVICES	19 4 11	150,403 23,504 37,552	124,376 22,824 34,617	6,374.26 1,169.75 1,774.10
7600 8060 8900	7600 MISCELLANEOUS REPAIR SERVICES 8060 HOSPITALS AND OTHER HEALTH SERVICES 8900 MISCELLANEOUS SERVICES	4 37	59,441 276,273	41,138 205,782	2,108.32 10,546.33
8910 SERV	ENGINEERING AND ARCHITECTURAL SERVICES TOT. SERVICES	80	575,301	450,031	23,064.10
9999	NONCLASSIFIABLE ESTABLISHMENTS - (SERVICES)				
тот-	TOTAL FOR ALL INDUSTRIES IN THIS LOCATION	320	6,112,735	4,786,684	245,317.57
TEL-	INTERSTATE TELECOMMUNICATIONS	14	3,348	3,590	152.59

RT NO. 080

### TAXATION AND REVENUE DEPARTMENT STATE OF NEW MEXICO COMBINED REVENUE SYSTEM ANALYSIS OF GROSS RECEIPTS TAX BY STANDARD INDUSTRIAL CLASSIFICATION

\* MONTHLY \* \* EDITED \*

# BUSINESS ACTIVITY REPORTED IN SEPTEMBER, 1998

OCATION : 32-032 LOS ALAMOS

IC ODE		NO. TAX Returns	TOTAL REPORTED GROSS RECEIPTS	TAXABLE GROSS RECEIPTS	REPORTED TAX DUE
0100 0700 IGRI	AGRICULTURAL PRODUCTION Agricultural services Tot. Agriculture				
GRI	IOI. AGRICULIORE				
500	GENERAL BUILDING CONTRACTORS	40	2,358,912	1,943,353	117,766.99
610	HIGHWAY CONTRACTORS		,,		,,,,,,,,,,,,,,,,,,,,,,,,,,,,,,,,,,,,,,,
620	NON-BUILDING HEAVY CONTRACTORS, EXCEPT HIGHWAY				
700	SPECIAL TRADE CONTRACTORS	64	3,530,762	2,527,296	153,216.36
ONS	TOT. CONTRACT CONSTRUCTION	109	5,970,924	4,494,527	272,430.96
2700	PRINTING AND PUBLISHING				
200	STONE, CLAY, GLASS, AND CONCRETE PRODUCTS				
400	PRIMARY METAL INDUST., FABRICATED METAL PRODUCTS				
1500	MACHINERY, EXCEPT ELECTRICAL				
8600	ELECTRICAL MACHINERY, EQUIPMENT AND SUPPLIES	5	1,093,115	124,875	7,570.90
670	ELECTRONIC COMPONENTS AND ACCESSORIES				
900	MISCELLANEOUS MANUFACTURING	13	398,680	6,019	363.74
IFG-	TOT. MANUFACTURING	27	2,160,977	486,582	29,498.16
200	MOTOR FREIGHT TRANS., WAREHOUSING, TRANS. SERVICES				
500	AIR TRANSPORTATION				
810	TELEPHONE AND TELEGRAPH COMMUNICATIONS	40	775.083	769,965	46,677.74
830	RADIO AND TELEVISION BROADCASTING	4	237,960	212,010	12,853.13
900	ELECTRIC WATER AND SANITARY SERVICE UTILITIES				,
920	GAS UTILITIES	7	24,443	0	0.00
'CU-	TOT. TRANSPORTATION, COMMUNICATIONS AND UTILITIES	55	1,055,802	987,209	59,848.17
010	MOTOR VEHICLES AND AUTOMOTIVE EQUIPMENT				
020	DRUGS, CHEMICALS AND ALLIED PRODUCTS				
6040	GROCERIES AND RELATED PRODUCTS	3	2,399	2,225	134.57
6060	ELECTRICAL GOODS AND HOUSEHOLD APPLIANCES	3	254,226	32,792	1,988.02
6070	HARDWARE, PLUMBING AND HEATING EQUIP. AND SUPPLIES	4	373,563	56,010	3,395.62
080	MACHINERY, EQUIPMENT AND SUPPLIES	10	3,970	1,851	112.99
090	MISCELLANEOUS WHOLESALERS	23	1,208,899	363,696	22,049.05
092	PETROLEUM AND PETROLEUM PRODUCTS		11200,000	000,000	22,040.00
HSL	TOT. WHOLESALE TRADE	48	1,993,436	585,210	35,478.80
200	BUILDING MATERIALS				
300	GENERAL MERCHANDISE, EXCEPT DEPARTMENT STORES	7	275,767	275,441	16 699 60
310	DEPARTMENT STORES	,	213,707	2/3,44/	16,698.60
400	RETAIL FOOD STORES	15	3,365,385	3,299,435	199 <b>,8</b> 96.66
510	MOTOR VEHICLE DEALERS	.5	0,000,000	0,233,433	133,030.00
540	GASOLINE SERVICE STATIONS	4	185,924	92,125	5,585.10
	••••		,524	, .23	0,000.10

PAGE 212 RUN DATE: 10/09/98 RUN NUMBER: 249.00

\* MONTHLY \* \* EDITED \*

### BUSINESS ACTIVITY REPORTED IN SEPTEMBER, 1998

### LOCATION : 32-032 LOS ALAMOS

SIC CODE		NO. TAX RETURNS	TOTAL REPORTED GROSS RECEIPTS	TAXABLE GROSS RECEIPTS	REPORTED TAX DUE
5599 5600 5700 5800 5813 5910 5920 5920 5990 RETL 6000	MISCELLANEOUS VEHICLE AND AUTO ACCESSORY DEALERS APPAREL AND ACCESSORY STORES FURNITURE, HOME FURNISHINGS AND APPLIANCE STORES EATING AND DRINKING PLACES LIQUOR DISPENSERS - BY THE DRINK DRUG AND PROPRIETARY STORES PACKAGE LIQUOR STORES MISCELLANEOUS RETAILERS TOT. RETAIL TRADE BANKS	6 3 28 6 3 93 173 4	110,527 65,105 939,730 130,451 173,822 1,313,789 7,172,669 495,824	109,307 64,605 939,730 121,956 170,152 874,978 6,459,883 43,535	6,601.70 3,916.69 56,971.14 7,363.92 10,315.44 52,957.22 391,353.79 2,639.33
6100 6200 6300 6510 6550 FIRE	CREDIT AGENCIES, EXCEPT BANKS AND S-AND-L ASSOC. SECUTY. AND COMDTY. BROKERS, DELRS., EXCGS., SERV. INSURANCE AGENTS, CARRIERS, BROKERS AND SERVICES REAL EST. OPER-LESR-AGT., ETC., AND TITLE ABSTRACT REAL ESTATE SUBDIVIDERS AND DEVELOPERS TOT. FINANCE, INSURANCE AND REAL ESTATE	3 16 4 30	414,457 115,104 1,059,257	403,114 66,743 547,264	24,438.80 4,046.29 33,177.89
7000 7200 7300 7391 7500 7600 8010 8060 8100	HOTELS, MOTELS, TRAILER PARKS AND OTHER LODGING PERSONAL SERVICES MISCELLANEOUS BUSINESS SERVICES COMMERCIAL RESEARCH AND DEVELOPMENT LABORATORIES AUTOMOBILE RENTAL, REPAIR AND OTHER SERVICES MISCELLANEOUS REPAIR SERVICES PHYSICIANS, DENTISTS AND OTHERS HOSPITALS AND OTHER HEALTH SERVICES LEGAL SERVICES	10 38 65 11 12 39 7 11	334,946 217,255 8,898,934 433,810 193,909 1,227,830 187,291 86,275	334,946 217,255 6,365,960 395,240 55,231 1,222,852 187,291 85,284	20,296.37 13,122.99 385,872.47 23,935.39 3,333.94 74,135.35 11,354.49 5,156.76
8200 8600 8900 8910 SERV 9300 GDVT	EDUCATIONAL SERVICES NONPROFIT MEMBERSHIP ORGANIZATIONS MISCELLANEOUS SERVICES ENGINEERING AND ARCHITECTURAL SERVICES TOT. SERVICES LOCAL GOVERNMENT - COUNTIES TOT. GOVERNMENT	4 113 15 330	63,114 18,093,258 2,595,333 32,489,683	647 14,462,137 1,589,462 24,970,178	39.21 876,723.56 96,361.16 1,513,597.24
9999	NONCLASSIFIABLE ESTABLISHMENTS - (SERVICES)				
тот-	TOTAL FOR ALL INDUSTRIES IN THIS LOCATION	777	54,247,448	39,296,523	2,381,803.65
TEL-	INTERSTATE TELECOMMUNICATIONS	23	484,338	484,005	20,570.22

\* MONTHLY \* \* EDITED \*

# BUSINESS ACTIVITY REPORTED IN SEPTEMBER, 1998

LOCAT	[ON : 19-113 DEMING				
SIC CODE		NO. TAX RETURNS	TOTAL REPORTED GROSS RECEIPTS	TAXABLE GROSS RECEIPTS	REPORTED TAX DUE
0700 AGRI	AGRICULTURAL SERVICES Tot. Agriculture				
1500 1620 1700	GENERAL BUILDING CONTRACTORS NON-BUILDING HEAVY CONTRACTORS, EXCEPT HIGHWAY SPECIAL TRADE CONTRACTORS	34	625,653	563,143	35,548.37
CONS	TOT. CONTRACT CONSTRUCTION	62	1,009,808	777,579	49,084.65
2000 2400 2700	FOOD AND KINDRED PRODUCTS, EXCEPT MEAT PRODUCTS LUMBER, WOOD AND PAPER PRODUCTS PRINTING AND PUBLISHING				
3500 3600	MACHINERY, EXCEPT ELECTRICAL ELECTRICAL MACHINERY,EQUIPMENT AND SUPPLIES	0 4	187-	187-	11.79-
3700 3800	TRANSPORTATION EQUIPMENT PROF., SCIENTIF., OPTIC., OTHER PRECIS. INSTRUMTS.	4	7,641	7,355	464.22
3900 MFG-	MISCELLANEOUS MANUFACTURING	6	409,452	7,559	477.13
MFG-	TOT. MANUFACTURING	16	544,950	54,342	3,430.31
4100	LOCAL AND HIGHWAY PASSENGER TRANSPORTATION				
4200 4810	MOTOR FREIGHT TRANS., WAREHOUSING, TRANS. SERVICES TELEPHONE AND TELEGRAPH COMMUNICATIONS	5	142,867	7,381	465.92
4830	RADIO AND TELEVISION BROADCASTING	31 3	278,117 146,294	277,633	17,525.60
4900	ELECTRIC WATER AND SANITARY SERVICE UTILITIES	5	148,294	142,976	9,025.33
4920	GAS UTILITIES	7	2,917	2,915	184.03
TCU-	TOT. TRANSPORTATION, COMMUNICATIONS AND UTILITIES	50	1,183,166	917,644	57,892.97
5010	MOTOR VEHICLES AND AUTOMOTIVE EQUIPMENT				
5040 5070 5080	GROCERIES AND RELATED PRODUCTS HARDWARE, PLUMBING AND HEATING EQUIP. AND SUPPLIES MACHINERY, EQUIPMENT AND SUPPLIES	6	235,724	79,947	5,046.65
5090	MISCELLANEOUS WHOLESALERS	19	109,434	40,443	0 550 00
5092	PETROLEUM AND PETROLEUM PRODUCTS	6	321,679	40,443	2,552.99 5,553,59
WHSL	TOT. WHOLESALE TRADE	37	705,628	225,900	14,259.93
5200 5251	BUILDING MATERIALS HARDWARE STORES				
5300	GENERAL MERCHANDISE, EXCEPT DEPARTMENT STORES	7	1,793,716	1,680,553	106,084.89
5310 5400	DEPARTMENT STORES RETAIL FOOD STORES	3	1,393,615	1,377,984	86,985.27
5510	MOTOR VEHICLE DEALERS	9 3	928,351	840,300	53,043.92
5540	GASOLINE SERVICE STATIONS	6	43,216 190,941	38,954 190,144	2,458.97 12,002.84
5592	MOBILE HOME DEALERS	_		100,144	12,002.84
5599	MISCELLANEOUS VEHICLE AND AUTO ACCESSORY DEALERS	9	468,238	338,699	21,380.34

PAGE 214 RUN DATE: 10/09/98 RUN NUMBER: 249.00

\*

\* MONTHLY \* \* EDITED \*

### BUSINESS ACTIVITY REPORTED IN SEPTEMBER, 1998

#### LOCATION : 19-113 DEMING

SIC CODE		NO. TAX RETURNS	TOTAL REPORTED GROSS RECEIPTS	TAXABLE GROSS RECEIPTS	REPORTED TAX DUE
5600 5700 5800 5813 5990 RETL	APPAREL AND ACCESSORY STORES FURNITURE, HOME FURNISHINGS AND APPLIANCE STORES EATING AND DRINKING PLACES LIQUOR DISPENSERS - BY THE DRINK MISCELLANEOUS RETAILERS TOT. RETAIL TRADE	3 6 24 89 172	118,842 155,259 1,071,731 285,988 595,161 7,551,418	118,842 151,295 1,071,578 285,988 531,158 6,998,903	7,501.93 9,550.51 67,643.34 18,053.00 33,498.82 441,775.19
6000 6100 6200 6300 6510 6700 FIRE	BANKS CREDIT AGENCIES, EXCEPT BANKS AND S-AND-L ASSOC. SECUTY. AND COMDTY. BROKERS, DELRS., EXCGS., SERV. INSURANCE AGENTS, CARRIERS, BROKERS AND SERVICES REAL EST. OPER-LESR-AGT., ETC., AND TITLE ABSTRACT HOLDING AND OTHER INVESTMENT COMPANIES TOT. FINANCE, INSURANCE AND REAL ESTATE				
7000 7200 7300 7500 7600 7900	HOTELS, MOTELS, TRAILER PARKS AND OTHER LODGING PERSONAL SERVICES MISCELLANEOUS BUSINESS SERVICES AUTOMOBILE RENTAL, REPAIR AND OTHER SERVICES MISCELLANEOUS REPAIR SERVICES AMUSEMENT AND RECREATION SERVICES	22 27 32 26 5	331,581 155,026 328,828 324,181 19,464	302,005 144,624 275,704 262,803 13,762	18,856.23 9,129.42 17,403.84 16,601.45 876.83
8010	PHYSICIANS, DENTISTS AND OTHERS	20	345,351	324,401	20,477.78
8060 8100	HOSPITALS AND OTHER HEALTH SERVICES LEGAL SERVICES	11 7	1,408,944 77,849	835,433 77,080	52,736.74
8200	EDUCATIONAL SERVICES	,	//,049	//,080	4,865.70
8900	MISCELLANEOUS SERVICES	62	394,937	152,158	9,605.01
8910 SERV	ENGINEERING AND ARCHITECTURAL SERVICES TOT. SERVICES	216	3,451,523	2,453,334	154,679.06
тот-	TOTAL FOR ALL INDUSTRIES IN THIS LOCATION	570	14,646,320	11,616,609	733,046.88
TEL-	INTERSTATE TELECOMMUNICATIONS	19	88,393	88,863	3,776.67

PAGE 216 RUN DATE: 10/09/98 RUN NUMBER: 249.00

\*

\* MONTHLY \* \* EDITED \*

### BUSINESS ACTIVITY REPORTED IN SEPTEMBER, 1998

### LOCATION : 19-155 DEMING INDUSTRIAL PK

SIC CODE		NO. TAX RETURNS	TOTAL REPORTED GROSS RECEIPTS	TAXABLE GROSS RECEIPTS	REPORTED TAX DUE
1700 CONS	SPECIAL TRADE CONTRACTORS TOT. CONTRACT CONSTRUCTION				
2000 2400 3400 3600 3700 3900	FOOD AND KINDRED PRODUCTS, EXCEPT MEAT PRODUCTS LUMBER, WOOD AND PAPER PRODUCTS PRIMARY METAL INDUST., FABRICATED METAL PRODUCTS ELECTRICAL MACHINERY,EQUIPMENT AND SUPPLIES TRANSPORTATION EQUIPMENT MISCELLANEOUS MANUFACTURING	7	70,080	37,137	2,118.59
MFG- 4900	TOT. MANUFACTURING ELECTRIC WATER AND SANITARY SERVICE UTILITIES	13	4,562,518	133,695	7,610.32
TCU-	TOT. TRANSPORTATION, COMMUNICATIONS AND UTILITIES				
5040 WHSL	GROCERIES AND RELATED PRODUCTS Tot. WHOLESALE TRADE				
TOT-	TOTAL FOR ALL INDUSTRIES IN THIS LOCATION	18	5,396,191	601,597	34,222.22

REPORT NO	STATI	ND REVENUE DEP E OF NEW MEXICO ED REVENUE SYS	D TEM		PAGE 217 RUN DATE: 10/09/98 RUN NUMBER: 249.00
	EDITED *	K BY STANDARD .	INDUSTRIAL CLASSIF	ICATION	
BUSINESS ACTIVITY REPORTED IN SEPTEMBER, 1998					
LOCATI	ION : 19-212 COLUMBUS				
SIC CODE		NO. TAX RETURNS	TOTAL REPORTED GROSS RECEIPTS	TAXABLE GROSS RECEIPTS	REPORTED TAX DUE
1500 1620 1700 CONS	GENERAL BUILDING CONTRACTORS NON-BUILDING HEAVY CONTRACTORS, EXCEPT HIGHWAY SPECIAL TRADE CONTRACTORS TOT. CONTRACT CONSTRUCTION				
48 10 4900 TCU-	TELEPHONE AND TELEGRAPH COMMUNICATIONS ELECTRIC WATER AND SANITARY SERVICE UTILITIES TOT. TRANSPORTATION, COMMUNICATIONS AND UTILITIES	11	50,050	45,476	2,899.08
5090 WHSL	MISCELLANEOUS WHOLESALERS TOT. WHOLESALE TRADE				
5251 5300 5400 5510 5700	HARDWARE STORES GENERAL MERCHANDISE, EXCEPT DEPARTMENT STORES RETAIL FOOD STORES MOTOR VEHICLE DEALERS FURNITURE, HOME FURNISHINGS AND APPLIANCE STORES				
5990 RETL	MISCELLANÉOUS RETAILERS TOT. RETAIL TRADE	7 12	1,547 54,302	1,398 53,505	88.96 3,410.77
7000 7200	HOTELS, MOTELS, TRAILER PARKS AND OTHER LODGING PERSONAL SERVICES				
7500 7600	AUTOMOBILE RENTAL, REPAIR AND OTHER SERVICES MISCELLANEOUS REPAIR SERVICES	3	10,089	10,089	643.18
8900 SERV	MISCELLANEOUS SERVICES TOT. SERVICES	8	17,831	17,831	1,136.70
тот-	TOTAL FOR ALL INDUSTRIES IN THIS LOCATION	36	219,867	213,869	13,634.01
TEL-	INTERSTATE TELECOMMUNICATIONS	7	2,457	2,432	103.37

\* MONTHLY \* \* EDITED \*

# BUSINESS ACTIVITY REPORTED IN SEPTEMBER, 1998

LOCAT	ION : 19-019 RMDR LUNA CNTY				
SIC CODE		NO. TAX RETURNS	TOTAL REPORTED GROSS RECEIPTS	TAXABLE GROSS RECEIPTS	REPORTED TAX DUE
0100 0700 AGRI	AGRICULTURAL PRODUCTION AGRICULTURAL SERVICES TOT. AGRICULTURE				
1500 1610 1620 1700	GENERAL BUILDING CONTRACTORS HIGHWAY CONTRACTORS NON-BUILDING HEAVY CONTRACTORS, EXCEPT HIGHWAY	13	182,877	170,551	9,700.09
CONS	SPECIAL TRADE CONTRACTORS TOT. CONTRACT CONSTRUCTION	7 23	45,136 247,831	36,142 226,511	2,055.59 12,882.84
2000 2010 3500 3900	FOOD AND KINDRED PRODUCTS, EXCEPT MEAT PRODUCTS MEAT PACKING AND OTHER MEAT PRODUCTS MACHINERY, EXCEPT ELECTRICAL MISCELLANEOUS MANUFACTURING				
MFG-	TOT. MANUFACTURING	6	34,959	17,902	1,018.49
4100 4200 4810 4900 4920	LOCAL AND HIGHWAY PASSENGER TRANSPORTATION MOTOR FREIGHT TRANS., WAREHOUSING, TRANS. SERVICES TELEPHONE AND TELEGRAPH COMMUNICATIONS ELECTRIC WATER AND SANITARY SERVICE UTILITIES GAS UTILITIES	17 4 7	369,644 503,129 50,960	368,884 480,125 50,637	20,980.26 27,307.13
TCU-	TOT. TRANSPORTATION, COMMUNICATIONS AND UTILITIES	33	942,746	905,632	2,879.97 51,507.81
5040 5080 5090 5092 WHSL	GROCERIES AND RELATED PRODUCTS MACHINERY, EQUIPMENT AND SUPPLIES MISCELLANEOUS WHOLESALERS PETROLEUM AND PETROLEUM PRODUCTS TOT. WHOLESALE TRADE	3 3 9	252,515 4,117 863,332	156,114 4,117 279,075	8,878.99 234.17 15,872.39
5200 5252 5300 5510 5540 5599 5813 5990 RETL	BUILDING MATERIALS FARM EQUIPMENT DEALERS GENERAL MERCHANDISE, EXCEPT DEPARTMENT STORES MOTOR VEHICLE DEALERS GASOLINE SERVICE STATIONS MISCELLANEOUS VEHICLE AND AUTO ACCESSORY DEALERS LIQUOR DISPENSERS - BY THE DRINK MISCELLANEOUS RETAILERS TOT. RETAIL TRADE	17 27	610,375 784,808	421,222 520,957	23,956.82 29,629.24
6700 FIRE	HOLDING AND OTHER INVESTMENT COMPANIES TOT. FINANCE, INSURANCE AND REAL ESTATE				

7000 HOTELS, MOTELS, TRAILER PARKS AND OTHER LODGING

PAGE 218 RUN DATE: 10/09/98 RUN NUMBER: 249.00

\_

\* MONTHLY \* \* EDITED \*

### BUSINESS ACTIVITY REPORTED IN SEPTEMBER, 1998

RMDR LUNA CNTY LOCATION : 19-019

SIC CODE		NO. TAX Returns	TOTAL REPORTED GROSS RECEIPTS	TAXABLE GROSS RECEIPTS	REPORTED TAX DUE
7200 7300 7500 7600 8900 SERV	PERSONAL SERVICES MISCELLANEOUS BUSINESS SERVICES AUTOMOBILE RENTAL, REPAIR AND OTHER SERVICES MISCELLANEOUS REPAIR SERVICES MISCELLANEOUS SERVICES TOT. SERVICES	8 6 5 18 40	102,015 116,021 23,128 136,695 381,090	101,939 110,877 22,631 92,832 331,509	5,797.78 6,306.10 1,287.13 5,279.85 18,854.56
тот-	TOTAL FOR ALL INDUSTRIES IN THIS LOCATION	143	3,400,595	2,306,077	131,158.25
TEL-	INTERSTATE TELECOMMUNICATIONS	11	39,568	39,568	1,681.65

PAGE 220 RUN DATE: 10/09/98 RUN NUMBER: 249.00

\* MONTHLY \* \* EDITED \*

### BUSINESS ACTIVITY REPORTED IN SEPTEMBER, 1998

LOCATION : 13-114

GALLUP

SIC CODE		NO. TAX Returns	TOTAL REPORTED GROSS RECEIPTS	TAXABLE GROSS RECEIPTS	REPORTED TAX DUE
1381 MINE	OIL AND GAS WELL DRILLING TOT. MINING				
1500 1620 1700 CONS	GENERAL BUILDING CONTRACTORS NON-BUILDING HEAVY CONTRACTORS, EXCEPT HIGHWAY SPECIAL TRADE CONTRACTORS TOT. CONTRACT CONSTRUCTION	33 3 56 92	1,325,401 360,268 1,823,471 3,509,140	730,338 53,921 1,211,422 1,995,680	45,189.63 3,336.35 74,956.70 123,482.68
2000 2700 2800 2900	FOOD AND KINDRED PRODUCTS, EXCEPT MEAT PRODUCTS PRINTING AND PUBLISHING CHEMICALS AND ALLIED PRODUCTS PETROLEUM REFINING AND RELATED INDUSTRIES	3	1,606,860	44,010	2,723.12
3200 3400	STONE, CLAY, GLASS, AND CONCRETE PRODUCTS PRIMARY METAL INDUST., FABRICATED METAL PRODUCTS	4	434,834	73,372	4,539.91
3500 3600 3700 3800	MACHINERY, EXCEPT ELECTRICAL ELECTRICAL MACHINERY,EQUIPMENT AND SUPPLIES TRANSPORTATION EQUIPMENT PROF., SCIENTIF., OPTIC., OTHER PRECIS. INSTRUMTS.	0	1,254-	1,254-	77.56-
3900	MISCELLANEOUS MANUFACTURING	23	1,179,041	63,118	3,905.43
MFG-	TOT. MANUFACTURING	40	4,050,460	649,155	40,166.48
4100	LOCAL AND HIGHWAY PASSENGER TRANSPORTATION	З	46,170	10,359	542.34
4200	MOTOR FREIGHT TRANS., WAREHOUSING, TRANS. SERVICES	9	67,780	29,976	1,854.78
4810	TELEPHONE AND TELEGRAPH COMMUNICATIONS	29	683,872	670,574	41,491.77
4830	RADIO AND TELEVISION BROADCASTING	3	316,859	286,743	17,742.22
4920	GAS UTILITIES	8	226,847	201,865	12,490.39
TCU-	TOT. TRANSPORTATION, COMMUNICATIONS AND UTILITIES	52	1,341,527	1,199,516	74,121.50
5010	MOTOR VEHICLES AND AUTOMOTIVE EQUIPMENT	10	696,796	189,798	11,743.78
5040	GROCERIES AND RELATED PRODUCTS	8	1,436,560	158,789	9,825.09
5060	ELECTRICAL GOODS AND HOUSEHOLD APPLIANCES	5	228,702	145,613	9,009.78
5070	HARDWARE, PLUMBING AND HEATING EQUIP. AND SUPPLIES	3	24,903	21,538	1,332.66
5080	MACHINERY, EQUIPMENT AND SUPPLIES	7	25,484	7,319	452.86
5090	MISCELLANEOUS WHOLESALERS	65	5,908,615	597,102	36,945.70
5092	PETROLEUM AND PETROLEUM PRODUCTS	3	207, 187	196,403	12, 152, 42
WHSL	TOT. WHOLESALE TRADE	101	8,528,247	1,316,562	81,462.29
5200 5251 5252	BUILDING MATERIALS HARDWARE STORES FARM EQUIPMENT DEALERS	З	1,781,887	1,223,005	75,673.43
5300	GENERAL MERCHANDISE, EXCEPT DEPARTMENT STORES	13	662,630	660,403	40,862.41
5310	DEPARTMENT STORES	4	2,310,265	2,287,728	141,553.15
5400	RETAIL FOOD STORES	35	5,752,759	5,042,648	312,013.85

\* MONTHLY \* \* EDITED \*

## BUSINESS ACTIVITY REPORTED IN SEPTEMBER, 1998

### LOCATION : 13-114 GALLUP

SIC		NO. TAX	TOTAL REPORTED	TAXABLE	REPORTED
CODE		RETURNS	GROSS RECEIPTS	GROSS RECEIPTS	TAX DUE
5510	MOTOR VEHICLE DEALERS	6	1,060,651	897,698	55,545.03
5540	GASOLINE SERVICE STATIONS	13	717,441	386,757	23,930.58
5592	MOBILE HOME DEALERS	4	998,574	708,893	43,862.77
5599	MISCELLANEOUS VEHICLE AND AUTO ACCESSORY DEALERS	19	1,220,211	1,069,072	66,148.80
5600	Apparel and accessory stores	17	1,769,693	1,565,391	96,858.57
5700	FURNITURE, HOME FURNISHINGS AND APPLIANCE STORES	14	986,439	553,425	34,243.14
5800	EATING AND DRINKING PLACES	54	3,024,165	3,012,981	186,428.21
5813	LIQUOR DISPENSERS - BY THE DRINK	15	805,495	805,325	49,829.49
5910 5920	DRUG AND PROPRIETARY STORES PACKAGE LIQUOR STORES		603,495	805,325	43,623.43
5990	MISCELLANEOUS RETAILERS	179	13,182,229	9,042,869	559,527.52
RETL	TOT. RETAIL TRADE	380	35,570,227	28,170,450	1,743,046.63
6000	BANKS	4	244,094	219,898	13,606.17
6100	CREDIT AGENCIES, EXCEPT BANKS AND S-AND-L ASSOC.	3	25,077	O	0.00
6120 6200	SAVINGS AND LOAN ASSOCIATIONS SECUTY. AND COMDTY. BROKERS, DELRS., EXCGS., SERV.				
6300	INSURANCE AGENTS, CARRIERS, BROKERS AND SERVICES	4	9,813	5,279	326.65
6510	REAL EST. OPER-LESR-AGT., ETC., AND TITLE ABSTRACT	15	577,752	451,399	27,930.30
6700	HOLDING AND OTHER INVESTMENT COMPANIES	5	68,444	19,895	1,230.97
FIRE	TOT. FINANCE, INSURANCE AND REAL ESTATE	34	970,384	727,305	45,002.04
7000	HOTELS, MOTELS, TRAILER PARKS AND OTHER LODGING	25	924,996	922,898	57,104.36
7200	PERSONAL SERVICES	50	546,938	498,619	30,852.06
7300	MISCELLANEOUS BUSINESS SERVICES	37	757,923	699,921	43,307.63
7500	AUTOMOBILE RENTAL, REPAIR AND OTHER SERVICES	40	673,169	597,277	36,956.49
7600	MISCELLANEOUS REPAIR SERVICES	16	265,004	220,539	13,645.86
7800 7900	MOTION PICTURE THEATERS AND PRODUCTION AMUSEMENT AND RECREATION SERVICES	8	222,865	169,015	10,457.78
8010	PHYSICIANS, DENTISTS AND OTHERS	23	703,783	696,498	43,095.80
8060	HOSPITALS AND OTHER HEALTH SERVICES	8	1,131,084	491,929	30,438.11
8100 8200 8600	LEGAL SERVICES EDUCATIONAL SERVICES NONPROFIT MEMBERSHIP ORGANIZATIONS	20 3	265,452 20,093	253,234 20,059	15,668.83 1,241.17
8900 8910	MISCELLANEOUS SERVICES ENGINEERING AND ARCHITECTURAL SERVICES	122	1,708,190	521,571	32,272.22
SERV 9200	TOT. SERVICES STATE GOVT EXCLUDE EDUCATION AND INSTITUTIONS	357	7,409,630	5,280,235	326,714.61
9393 GOVT	LOCAL GOVERNMENT - MUNICIPALITIES	з	1,741,915	922,403	57,073.69
9999	NONCLASSIFIABLE ESTABLISHMENTS - (SERVICES)				

----

### TAXATION AND REVENUE DEPARTMENT STATE OF NEW MEXICO COMBINED REVENUE SYSTEM ANALYSIS OF GROSS RECEIPTS TAX BY STANDARD INDUSTRIAL CLASSIFICATION

\* MONTHLY \* \* EDITED \*

LOCATION : 13-	114 GALLUP				
SIC CODE		NO. TAX RETURNS	TOTAL REPORTED GROSS RECEIPTS	TAXABLE GROSS RECEIPTS	REPORTED TAX DUE
TOT- TOTAL F	OR ALL INDUSTRIES IN THIS LOCATION	1,062	63,152,395	40,270,147	2,491,616.86
TEL- INTERST	ATE TELECOMMUNICATIONS	21	197,398	197,109	8,377.11

### TAXATION AND REVENUE DEPARTMENT STATE OF NEW MEXICO COMBINED REVENUE SYSTEM \* MONTHLY \* ANALYSIS OF GROSS RECEIPTS TAX BY STANDARD INDUSTRIAL CLASSIFICATION

PAGE 223 RUN DATE: 10/09/98 RUN NUMBER: 249.00

\* EDITED \*

### BUSINESS ACTIVITY REPORTED IN SEPTEMBER, 1998

LOCATION : 13-013 RMDR MCKINLEY CNTY

0700 AGRICULTURAL SERVICES AGRI TOT. AGRICULTURE	
1094 URANIUM 1200 COAL 1389 OIL AND GAS FIELD SERVICES, EXCEPT DRILLING	
MINE TOT. MINING 4 1,693,311 25,766	1,449.35
1500 GENERAL BUILDING CONTRACTORS 13 1,050,258 800,189 1610 HIGHWAY CONTRACTORS EXCEPT LICOLWAY	45,010.64
1620 NON-BUILDING HEAVY CONTRACTORS, EXCEPT HIGHWAY 1700 SPECIAL TRADE CONTRACTORS 35 2,445,856 1,919,136	107,951.38
CONS TOT. CONTRACT CONSTRUCTION 53 3,617,758 2,759,890	155,243.79
2400 LUMBER, WOOD AND PAPER PRODUCTS 2700 PRINTING AND PUBLISHING	
2900 PETROLEUM REFINING AND RELATED INDUSTRIES 3 1,524,023 949,998 3200 STONE, CLAY, GLASS, AND CONCRETE PRODUCTS	53,437.37
3600 ELECTRICAL MACHINERY,EQUIPMENT AND SUPPLIES 3900 MISCELLANEDUS MANUFACTURING 6 206,258 149,466	8,407.48
MFG- TOT. MANUFACTURING 14 1,861,349 1,142,359	64,257.72
4200 MOTOR FREIGHT TRANS., WAREHOUSING, TRANS. SERVICES 12 174,922 27,229 4500 AIR TRANSPORTATION	1,531.61
4600 PIPELINE TRANSPORTATION 4810 TELEPHONE AND TELEGRAPH COMMUNICATIONS 33 556,849 491,059	27,622.03
4830 RADIO AND TELEVISION BROADCASTING	27,022.00
4900 ELECTRIC WATER AND SANITARY SERVICE UTILITIES 7 1,539,236 1,327,257	74,658.22
4920 GAS UTILITIES 7 29,682 10,370	583.30
TCU- TOT. TRANSPORTATION, COMMUNICATIONS AND UTILITIES 63 2,333,085 1,878,862	105,685.95
5040 GROCERIES AND RELATED PRODUCTS 5070 Hardware, plumbing and heating equip. And supplies 5080 Machinery, equipment and supplies	
5090 MISCELLANEOUS WHOLESALERS 15 305,836 50,514	2,841.42
5092 PETROLEUM AND PETROLEUM PRODUCTS 6 2,458,506 2,048,709	115,239.88
WHSL TOT. WHOLESALE TRADE 24 2,766,711 2,101,375	118,202.33
5300 GENERAL MERCHANDISE, EXCEPT DEPARTMENT STORES 8 697,248 297,706 5310 DEPARTMENT STORES	16,745.95
5400 RETAIL FOOD STORES 7 1,009,550 719,693	40,482.73
5540 GASOLINE SERVICE STATIONS 6 832,953 733,839	41,278.41
5592 MOBILE HOME DEALERS 5599 MISCELLANEOUS VEHICLE AND AUTO ACCESSORY DEALERS 4 105,046 57,183	3,216.56



### TAXATION AND REVENUE DEPARTMENT STATE OF NEW MEXICO COMBINED REVENUE SYSTEM \* MONTHLY \* ANALYSIS OF GROSS RECEIPTS TAX BY STANDARD INDUSTRIAL CLASSIFICATION

PAGE 224 RUN DATE: 10/09/98 RUN NUMBER: 249.00

\* EDITED \*

## BUSINESS ACTIVITY REPORTED IN SEPTEMBER, 1998

LOCATION : 13-013 RMDR MCKINLEY CNTY

SIC CODE		NO. TAX RETURNS	TOTAL REPORTED GROSS RECEIPTS	TAXABLE GROSS RECEIPTS	REPORTED TAX DUE
5600 5800 5813 5920	APPAREL AND ACCESSORY STORES EATING AND DRINKING PLACES LIQUOR DISPENSERS - BY THE DRINK PACKAGE LIQUOR STORES	7 5	160,180 378,687	160,180 378,687	9,010.11 21,301.17
5990 RETL	MISCELLANEOUS RETAILERS TOT. RETAIL TRADE	66 111	17,464,511 21,054,386	17,017,489 19,470,984	957,233.79 1,095,242.85
6000 6510 FIRE	BANKS REAL EST. OPER-LESR-AGT., ETC., AND TITLE ABSTRACT TOT. FINANCE, INSURANCE AND REAL ESTATE	4	17,060	16,062	903.51
7200 7300 7500 7900 8010 8200	PERSONAL SERVICES MISCELLANEOUS BUSINESS SERVICES AUTOMOBILE RENTAL, REPAIR AND OTHER SERVICES AMUSEMENT AND RECREATION SERVICES PHYSICIANS, DENTISTS AND OTHERS EDUCATIONAL SERVICES	7 15 6	100,237 146,778 74,905	79,473 116,472 69,750	4,470.37 6,551.58 3,923.45
8900 SERV	MISCELLANEOUS SERVICES TOT. SERVICES	37 70	381,208 752,001	156,654 471,222	8,811.83 26,506.32
9393 GOVT	LOCAL GOVERNMENT - MUNICIPALITIES TOT. GOVERNMENT				
9999	NONCLASSIFIABLE ESTABLISHMENTS - (SERVICES)				
тот-	TOTAL FOR ALL INDUSTRIES IN THIS LOCATION	346	34,241,124	27,989,094	1,574,386.56
TEL-	INTERSTATE TELECOMMUNICATIONS	18	117,377	117,113	4,977.31

REPORT	NO.	080
--------	-----	-----

PAGE 225 RUN DATE: 10/09/98 RUN NUMBER: 249.00

\* MONTHLY \* \* EDITED \*

LOCATION : 30-115 WA	GON MOUND
----------------------	-----------

SIC CODE		NO. TAX RETURNS	TOTAL REPORTED GROSS RECEIPTS	TAXABLE GROSS RECEIPTS	REPORTED TAX DUE
1700 CONS	SPECIAL TRADE CONTRACTORS Tot. Contract construction				
4810 4900 TCU-	TELEPHONE AND TELEGRAPH COMMUNICATIONS ELECTRIC WATER AND SANITARY SERVICE UTILITIES TOT. TRANSPORTATION, COMMUNICATIONS AND UTILITIES	9	34,965	22,634	1,386.35
5090 WHSL	MISCELLANEOUS WHOLESALERS TOT. WHOLESALE TRADE				
5300 5400 5540 5800 5990	GENERAL MERCHANDISE, EXCEPT DEPARTMENT STORES RETAIL FOOD STORES GASOLINE SERVICE STATIONS EATING AND DRINKING PLACES MISCELLANEOUS RETAILERS				
RETL	TOT. RETAIL TRADE	7	59,002	58,494	3,582.74
7300 8900 SERV	MISCELLANEOUS BUSINESS SERVICES MISCELLANEOUS SERVICES TOT. SERVICES	3	1,796	1,649	101.01
тот-	TOTAL FOR ALL INDUSTRIES IN THIS LOCATION	23	120,244	107,259	6,569.61
TEL-	INTERSTATE TELECOMMUNICATIONS	6	1,192	1,100	46.75

\* MONTHLY \* \* EDITED \*

### BUSINESS ACTIVITY REPORTED IN SEPTEMBER, 1998

LOCAT	ION : 30-030 RMDR MORA CNTY				
SIC CODE		NO. TAX RETURNS	TOTAL REPORTED GROSS RECEIPTS	TAXABLE GROSS RECEIPTS	REPORTED TAX DUE
0100 AGRI	AGRICULTURAL PRODUCTION TOT. AGRICULTURE				
1500 1610 1620	GENERAL BUILDING CONTRACTORS HIGHWAY CONTRACTORS NON-BUILDING HEAVY CONTRACTORS, EXCEPT HIGHWAY	7	221,736	221,736	12,430.39
1700 CONS	SPECIAL TRADE CONTRACTORS TOT. CONTRACT CONSTRUCTION	13 23	86,625 2,900,383	59,912 2,852,915	3,370.02 160,434.17
2300 2400 MFG-	APPAREL AND TEXTILE MILL PRODUCTS LUMBER, WOOD AND PAPER PRODUCTS TOT. MANUFACTURING				
4200 4810 4900	MOTOR FREIGHT TRANS., WAREHOUSING, TRANS. SERVICES TELEPHONE AND TELEGRAPH COMMUNICATIONS ELECTRIC WATER AND SANITARY SERVICE UTILITIES	18	91,878	70,903	3,988.28
TCU-	TOT. TRANSPORTATION, COMMUNICATIONS AND UTILITIES	23	236,466	201,095	11,311.57
5070 5090 5092	HARDWARE, PLUMBING AND HEATING EQUIP. AND SUPPLIES MISCELLANEOUS WHOLESALERS PETROLEUM AND PETROLEUM PRODUCTS				
WHSL	TOT. WHOLESALE TRADE	8	34,163	27,184	1,529.09
5300 5310	GENERAL MERCHANDISE, EXCEPT DEPARTMENT STORES DEPARTMENT STORES	3	5,912	5,912	332.57
5400 5510	RETAIL FOOD STORES MOTOR VEHICLE DEALERS	4	314,997	269,397	15,153.58
5540 5599 5600 5700 5800	GASOLINE SERVICE STATIONS MISCELLANEOUS VEHICLE AND AUTO ACCESSORY DEALERS APPAREL AND ACCESSORY STORES FURNITURE, HOME FURNISHINGS AND APPLIANCE STORES EATING AND DRINKING PLACES	3	5,713	3,394	190.93
5813 5990 RETL	LIQUOR DISPENSERS - BY THE DRINK MISCELLANEOUS RETAILERS TOT. RETAIL TRADE	16 33	62,513 461,956	62,397 404,918	3,509.82 22,776.65
6300 6510 6550 FIRE	INSURANCE AGENTS, CARRIERS, BROKERS AND SERVICES REAL EST. OPER-LESR-AGT., ETC., AND TITLE ABSTRACT REAL ESTATE SUBDIVIDERS AND DEVELOPERS TOT. FINANCE, INSURANCE AND REAL ESTATE	8	44,720	42, 470	2 288 04
7000	HOTELS, MOTELS, TRAILER PARKS AND OTHER LODGING	o	44,720	42,470	2,388.94

7000 HUTELS, MUTELS, TRAILER PARKS AND OTHER 7200 PERSONAL SERVICES PAGE 226 RUN DATE: 10/09/98 RUN NUMBER: 249.00

\* MONTHLY \* \* EDITED \*

### BUSINESS ACTIVITY REPORTED IN SEPTEMBER, 1998

LOCATION : 30-030 RMDR MORA CNTY

SIC CODE		NO. TAX Returns	TOTAL REPORTED GROSS RECEIPTS	TAXABLE GROSS RECEIPTS	REPORTED Tax due
7300 7500 7600 7900	MISCELLANEOUS BUSINESS SERVICES AUTOMOBILE RENTAL, REPAIR AND OTHER SERVICES MISCELLANEOUS REPAIR SERVICES AMUSEMENT AND RECREATION SERVICES	7 5	15,949 6,145	15,459 6,145	869.59 345.67
8900 SERV	MISCELLANEOUS SERVICES TOT. SERVICES	13 30	81,665 129,396	58,682 105,923	3,300.89 5,958.19
9999	NONCLASSIFIABLE ESTABLISHMENTS - (SERVICES)	3	13,336	3,015	169.57
тот-	TOTAL FOR ALL INDUSTRIES IN THIS LOCATION	131	3,835,707	3,651,667	205,364.04
TEL-	INTERSTATE TELECOMMUNICATIONS	10	2,030	1,976	83.99

\* MONTHLY \* \* EDITED \*

### BUSINESS ACTIVITY REPORTED IN SEPTEMBER, 1998

LOCATION : 15-116 ALAMOGORDO

SIC CODE		NO. TAX RETURNS	TOTAL REPORTED GROSS RECEIPTS	TAXABLE GROSS RECEIPTS	REPORTED TAX DUE
1500 1610 1620	GENERAL BUILDING CONTRACTORS HIGHWAY CONTRACTORS NON-BUILDING HEAVY CONTRACTORS, EXCEPT HIGHWAY	59	2,612,284	2,181,110	134,956.16
1700 CONS	SPECIAL TRADE CONTRACTORS TOT. CONTRACT CONSTRUCTION	72 134	2,532,538 5,857,509	714,612 3,582,977	44,216.67 221,696.74
2000 2010 2400	FOOD AND KINDRED PRODUCTS, EXCEPT MEAT PRODUCTS MEAT PACKING AND OTHER MEAT PRODUCTS LUMBER, WOOD AND PAPER PRODUCTS				
2700	PRINTING AND PUBLISHING	4	245,493	153,148	9,476.03
3200	STONE, CLAY, GLASS, AND CONCRETE PRODUCTS	3	330,921	59,247	3,665.92
3400	PRIMARY METAL INDUST., FABRICATED METAL PRODUCTS	4	4,641,766	7,011	433.79
3500 3600 3700	MACHINERY, EXCEPT ELECTRICAL ELECTRICAL MACHINERY,EQUIPMENT AND SUPPLIES TRANSPORTATION EQUIPMENT				
3900	MISCELLANEOUS MANUFACTURING	8	70,910	33,344	2,063.17
MFG-	TOT. MANUFACTURING	29	5,603,573	331,422	20,506.72
4100 4200 4500	LOCAL AND HIGHWAY PASSENGER TRANSPORTATION MOTOR FREIGHT TRANS., WAREHOUSING, TRANS. SERVICES AIR TRANSPORTATION	16	289,681	64,731	4,005.24
4600	PIPELINE TRANSPORTATION				
4810	TELEPHONE AND TELEGRAPH COMMUNICATIONS	26	658,300	657,070	40,656.19
4830	RADIO AND TELEVISION BROADCASTING	3	735,626	735,626	45,516.86
4900 4920	ELECTRIC WATER AND SANITARY SERVICE UTILITIES GAS UTILITIES	3	1,696,288	1,370,000	84,768.72
4920 TCU-	TOT. TRANSPORTATION, COMMUNICATIONS AND UTILITIES	7 59	263,470	253,163	15,664.45
100	, , , , , , , , , , , , , , , , , , ,	59	3,741,162	3,116,995	192,864.11
5010 5020	MOTOR VEHICLES AND AUTOMOTIVE EQUIPMENT DRUGS, CHEMICALS AND ALLIED PRODUCTS				
5040	GROCERIES AND RELATED PRODUCTS	6	110,534	95,811	5,928.32
5060	ELECTRICAL GOODS AND HOUSEHOLD APPLIANCES	Э	723,345	87,556	5,417.52
5070	HARDWARE, PLUMBING AND HEATING EQUIP. AND SUPPLIES			*	
5080 5090	MACHINERY, EQUIPMENT AND SUPPLIES	4	72,411	* 48,350	2,991.68
5090	MISCELLANEOUS WHOLESALERS PETROLEUM AND PETROLEUM PRODUCTS	44	1,518,738	386,468	23,912.67
WHSL	TOT. WHOLESALE TRADE	63	2,964,465	834,221	51,617.37
5200	BUILDING MATERIALS	4	1,084,172	454,322	28,111.17
5251	HARDWARE STORES	4	309,829	212,038	13,119.85
5300	GENERAL MERCHANDISE, EXCEPT DEPARTMENT STORES	11	190,300	173.652	10,744.69
5310	DEPARTMENT STORES	6	2,214,318	2, 184, 277	135, 152.13
				-	-

PAGE 228 RUN DATE: 10/09/98 RUN NUMBER: 249.00

\* MONTHLY \* \* EDITED \*

### BUSINESS ACTIVITY REPORTED IN SEPTEMBER, 1998

#### LOCATION : 15-116 ALAMOGORDO

SIC CODE		NO. TAX RETURNS	TOTAL REPORTED GROSS RECEIPTS	TAXABLE GROSS RECEIPTS	REPORTED TAX DUE
5400 5510 5540 5592	RETAIL FOOD STORES MOTOR VEHICLE DEALERS GASOLINE SERVICE STATIONS MOBILE HOME DEALERS	15 6 7 5	4,870,805 2,288,156 513,918 330,635	4,367,200 269,664 227,007 294,676	270,220.49 16,685.47 14,046.04 18,233.08
5599	MISCELLANEOUS VEHICLE AND AUTO ACCESSORY DEALERS	12	863,142	644.798	39.896.87
5600	APPAREL AND ACCESSORY STORES	11	558,712	556,877	34,456.73
5700	FURNITURE, HOME FURNISHINGS AND APPLIANCE STORES	10	499,136	468,698	29,000.67
5800 5813 5910	EATING AND DRINKING PLACES LIQUOR DISPENSERS - BY THE DRINK DRUG AND PROPRIETARY STORES	48	1,985,914	1,906,324	117,953.80
5920 5990	PACKAGE LIQUOR STORES	151	5,499,407	4,999,599	309,303.47
RETL	MISCELLANEOUS RETAILERS TOT. RETAIL TRADE	295	21,893,494	17,435,674	1,078,785.65
REIL	IOT. RETAIL TRADE	295	21,035,454	17,435,674	1,078,785.85
6000	BANKS	5	1,288,615	238,260	14,742.37
6100 6120	CREDIT AGENCIES, EXCEPT BANKS AND S-AND-L ASSOC. SAVINGS AND LOAN ASSOCIATIONS				·
6200	SECUTY. AND COMDTY. BROKERS, DELRS., EXCGS., SERV.	4	22,565	22,565	1,396.19
6300	INSURANCE AGENTS, CARRIERS, BROKERS AND SERVICES	4	10,949	10,949	677.46
6510	REAL EST. OPER-LESR-AGT., ETC., AND TITLE ABSTRACT	14	344,688	308,652	19,097.86
6700	HOLDING AND OTHER INVESTMENT COMPANIES	3	70,286	61,631	3,813.41
FIRE	TOT. FINANCE, INSURANCE AND REAL ESTATE	34	1,814,100	667,113	41,277.65
7000	HOTELS, MOTELS, TRAILER PARKS AND OTHER LODGING	24	578,764	478,656	29,616.81
7200	PERSONAL SERVICES	80	736,695	713,960	44,176.28
7300	MISCELLANEOUS BUSINESS SERVICES	94	969,293	854,584	
7391	COMMERCIAL RESEARCH AND DEVELOPMENT LABORATORIES		,		,
7500	AUTOMOBILE RENTAL, REPAIR AND OTHER SERVICES	38	526,536	423,129	26,181.13
7600	MISCELLANEOUS REPAIR SERVICES	17	162,821	133,705	8,273.00
7800	MOTION PICTURE THEATERS AND PRODUCTION				
7900	AMUSEMENT AND RECREATION SERVICES				
8010	PHYSICIANS, DENTISTS AND OTHERS	53	1,390,910	1,340,610	82,950.26
8060	HOSPITALS AND OTHER HEALTH SERVICES	22	788,338	775,844 218,981	48,005.35
8100	LEGAL SERVICES	15	225,682		13,549.43
8200	EDUCATIONAL SERVICES	15	40,250	40,250	2,490.43
8600	NONPROFIT MEMBERSHIP ORGANIZATIONS	3	12,198	670	41.46 9.091.95-
8900	MISCELLANEOUS SERVICES	135 3	65,367 79,007	146,941-	
8910 SERV	ENGINEERING AND ARCHITECTURAL SERVICES	503	5,716,200	77,611 5,025,568	4,802.21 310,957.02
SERV	TOT. SERVICES	503	5,716,200	5,025,568	310,357.02
9393 00VT	LOCAL GOVERNMENT - MUNICIPALITIES				

GOVT TOT. GOVERNMENT

9999 NONCLASSIFIABLE ESTABLISHMENTS - (SERVICES)

PAGE 230 RUN DATE: 10/09/98 RUN NUMBER: 249.00

\* MONTHLY \* \* EDITED \*

### BUSINESS ACTIVITY REPORTED IN SEPTEMBER, 1998

### LOCATION : 15-116 ALAMOGORDO

SIC CODE		ND. TAX Returns	TOTAL REPORTED GROSS RECEIPTS	TAXABLE GROSS RECEIPTS	REPORTED TAX DUE
TOT-	TOTAL FOR ALL INDUSTRIES IN THIS LOCATION	1,122	48,285,304	31,682,278	1,960,294.28
TEL-	INTERSTATE TELECOMMUNICATIONS	22	315,778	315,729	13,418.50

PAGE 231 RUN DATE: 10/09/98 RUN NUMBER: 249.00

\* MONTHLY \* \* EDITED \*

### BUSINESS ACTIVITY REPORTED IN SEPTEMBER, 1998

# LOCATION : 15-153 SNOW CANYON

SIC	NO. TAX	TOTAL REPORTED	TAXABLE	REPORTED
CODE	RETURNS	GROSS RECEIPTS	GROSS RECEIPTS	TAX DUE

\* MONTHLY \* \* EDITED \*

## BUSINESS ACTIVITY REPORTED IN SEPTEMBER, 1998

LOCATION : 15-213 CLOUDCROFT

SIC CODE		NO. TAX RETURNS	TOTAL REPORTED GROSS RECEIPTS	TAXABLE GROSS RECEIPTS	REPORTED TAX DUE
1500 1700 CONS	GENERAL BUILDING CONTRACTORS SPECIAL TRADE CONTRACTORS TOT. CONTRACT CONSTRUCTION	4 7 1 1	51,814 15,329 67,144	51,814 7,248 59,063	3,206.01 448.48 3,654.49
3200 3600 3900 MFG-	STONE, CLAY, GLASS, AND CONCRETE PRODUCTS ELECTRICAL MACHINERY,EQUIPMENT AND SUPPLIES MISCELLANEOUS MANUFACTURING TOT. MANUFACTURING	4	1,890	1,770	109.53
4810 4830 4900 TCU-	TELEPHONE AND TELEGRAPH COMMUNICATIONS RADIO AND TELEVISION BROADCASTING ELECTRIC WATER AND SANITARY SERVICE UTILITIES TOT. TRANSPORTATION, COMMUNICATIONS AND UTILITIES	20	93,413	87.457	5,411.39
5040 5090 WHSL	GROCERIES AND RELATED PRODUCTS MISCELLANEOUS WHOLESALERS TOT. WHOLESALE TRADE	5	26,987	26,987	1,669.80
5251 5300 5310 5400	HARDWARE STORES GENERAL MERCHANDISE, EXCEPT DEPARTMENT STORES DEPARTMENT STORES RETAIL FOOD STORES	5	16,275	16,275	1,006.99
5599 5700 5800 5813 5990	MISCELLANEOUS VEHICLE AND AUTO ACCESSORY DEALERS FURNITURE, HOME FURNISHINGS AND APPLIANCE STORES EATING AND DRINKING PLACES LIQUOR DISPENSERS - BY THE DRINK MISCELLANEOUS RETAILERS	7 26	84,086	84,086	5,202.81
RETL 6000 6100	TOT. RETAIL TRADE BANKS CREDIT AGENCIES, EXCEPT BANKS AND S-AND-L ASSOC.	26 45	244,777 542,738	235,588 528,033	14,576.68 32,671.69
6510 FIRE	REAL EST. OPER-LESR-AGT., ETC., AND TITLE ABSTRACT TOT. FINANCE, INSURANCE AND REAL ESTATE	6	45,642	45,642	2,824.07
7000 7200 7300	HOTELS, MOTELS, TRAILER PARKS AND OTHER LODGING PERSONAL SERVICES MISCELLANEOUS BUSINESS SERVICES	5	540,599	533,233	32,993.77
7500 7600 8060 8100	AUTOMOBILE RENTAL, REPAIR AND OTHER SERVICES MISCELLANEOUS REPAIR SERVICES HOSPITALS AND OTHER HEALTH SERVICES LEGAL SERVICES	3	23,097	20,060	1,241.22
8900	MISCELLANEOUS SERVICES	12	53,160	53,160	3,289.29

PAGE 232 RUN DATE: 10/09/98 RUN NUMBER: 249.00

### TAXATION AND REVENUE DEPARTMENT STATE OF NEW MEXICO COMBINED REVENUE SYSTEM ANALYSIS OF GROSS RECEIPTS TAX BY STANDARD INDUSTRIAL CLASSIFICATION

\* MONTHLY \* \* EDITED \*

### BUSINESS ACTIVITY REPORTED IN SEPTEMBER, 1998

LOCATION : 15-213 CLOUDCROFT

SIC CODE		NO. TAX RETURNS	TOTAL REPORTED GROSS RECEIPTS	TAXABLE GROSS RECEIPTS	REPORTED TAX DUE
8910 SERV	ENGINEERING AND ARCHITECTURAL SERVICES TOT. SERVICES	29	632,658	622,244	38,501.34
тот-	TOTAL FOR ALL INDUSTRIES IN THIS LOCATION	120	1,410,471	1,371,195	84,842.31
TEL-	INTERSTATE TELECOMMUNICATIONS	11	14,406	14,358	610.21

\* MONTHLY \* \* EDITED \*

## BUSINESS ACTIVITY REPORTED IN SEPTEMBER, 1998

LOCATION : 15-308 TULAROSA

SIC CODE		NO. TAX RETURNS	TOTAL REPORTED GROSS RECEIPTS	TAXABLE GROSS RECEIPTS	REPORTED TAX DUE
1500 1610	GENERAL BUILDING CONTRACTORS HIGHWAY CONTRACTORS				
1700 CONS	SPECIAL TRADE CONTRACTORS TOT. CDNTRACT CONSTRUCTION	11 15	41,171 57,149	32,613 48,592	2,017.94 3,006.65
3200 3500 3600	STONE, CLAY, GLASS, AND CONCRETE PRODUCTS MACHINERY, EXCEPT ELECTRICAL ELECTRICAL MACHINERY,EQUIPMENT AND SUPPLIES	3 0	19,299 28-	4,063 28-	251.38 1.74-
3900 MFG-	MISCELLANEOUS MANUFACTURING TOT. MANUFACTURING	7	31,885-	5,434	336.24
4200 4810 4830 4900	MOTOR FREIGHT TRANS., WAREHOUSING, TRANS. SERVICES TELEPHONE AND TELEGRAPH COMMUNICATIONS RADIO AND TELEVISION BROADCASTING ELECTRIC WATER AND SANITARY SERVICE UTILITIES	18	5,290	5,120	316.79
4920 TCU-	GAS UTILITIES TOT. TRANSPORTATION, COMMUNICATIONS AND UTILITIES	7 29	20,957 161,289	20,216 132,474	1,250.86 8,196.86
5090 WHSL	MISCELLANEOUS WHOLESALERS TOT. WHOLESALE TRADE	3 3	415 415	196 196	12.10 12.10
5251 5300 5310 5400 5510	HARDWARE STORES GENERAL MERCHANDISE, EXCEPT DEPARTMENT STORES DEPARTMENT STORES RETAIL FOOD STORES MOTOR VEHICLE DEALERS				
5540 5700	GASOLINE SERVICE STATIONS FURNITURE, HOME FURNISHINGS AND APPLIANCE STORES				
5800 5910 5920	EATING AND DRINKING PLACES DRUG AND PROPRIETARY STORES PACKAGE LIQUOR STORES	3 4	43,688 73,341	43,598 38,717	2,697.62 2,395.59
5990 RETL	MISCELLANEOUS RETAILERS TOT. RETAIL TRADE	2 1 38	148,740 842,201	99,721 642,855	6,170.22 39,776.69
6000 6510 FIRE	BANKS REAL EST. OPER-LESR-AGT., ETC., AND TITLE ABSTRACT TOT. FINANCE, INSURANCE AND REAL ESTATE	6	18,955	18,326	1,133.90
7000 7200 7300	HOTELS, MOTELS, TRAILER PARKS AND OTHER LODGING PERSONAL SERVICES MISCELLANEOUS BUSINESS SERVICES				

7500 AUTDMOBILE RENTAL, REPAIR AND OTHER SERVICES

\* MONTHLY \*

\* EDITED \*

LOCATION	:	15-308	TULAROSA

SIC CODE		NO. TAX RETURNS	TOTAL REPORTED GROSS RECEIPTS	TAXABLE GROSS RECEIPTS	REPORTED TAX DUE
7600 8100 8900 SERV	MISCELLANEOUS REPAIR SERVICES LEGAL SERVICES MISCELLANEOUS SERVICES TOT. SERVICES	16 24	83,352 107,820	82,743 106,387	5,119.75 6,582.68
тот-	TOTAL FOR ALL INDUSTRIES IN THIS LOCATION	122	1,155,944	954,264	59,045.12
TEL-	INTERSTATE TELECOMMUNICATIONS	11	22,910	22,910	973.67

PAGE 236 RUN DATE: 10/09/98 RUN NUMBER: 249.00

\* MONTHLY \* \* EDITED \*

LOCATION : 15-015 RMDR OTERO CNTY	LOCATION	:	15-015	RMDR	OTERO	CNTY	
-----------------------------------	----------	---	--------	------	-------	------	--

SIC CODE		NO. TAX RETURNS	TOTAL REPORTED GROSS RECEIPTS	TAXABLE GROSS RECEIPTS	REPORTED TAX DUE
0100 0700 0800 AGRI	AGRICULTURAL PRODUCTION AGRICULTURAL SERVICES FORESTRY AND FISHERIES TOT. AGRICULTURE				
1389 MINE	OIL AND GAS FIELD SERVICES, EXCEPT DRILLING TOT. MINING				
1500 1610 1620	GENERAL BUILDING CONTRACTORS HIGHWAY CONTRACTORS NON-BUILDING HEAVY CONTRACTORS, EXCEPT HIGHWAY	44	1,566,104-	1,619,985-	91,124.19-
1700	SPECIAL TRADE CONTRACTORS		000 171	500.001	00 000 00
		32	969,474	590,904	33,238.33
CONS	TOT. CONTRACT CONSTRUCTION	79	243,966-	918,248-	51,651.53-
2400 3200 3400 3600	LUMBER, WOOD AND PAPER PRODUCTS STONE, CLAY, GLASS, AND CONCRETE PRODUCTS PRIMARY METAL INDUST., FABRICATED METAL PRODUCTS ELECTRICAL MACHINERY,EQUIPMENT AND SUPPLIES				
3900	MISCELLANEOUS MANUFACTURING	4	36,788	1,017	57.18
MFG-	TOT. MANUFACTURING	10	133,464	32,393	1,822.11
4100 4200 4500 4810 4830 4900 4920 TCU-	LOCAL AND HIGHWAY PASSENGER TRANSPORTATION MOTOR FREIGHT TRANS., WAREHOUSING, TRANS. SERVICES AIR TRANSPORTATION TELEPHONE AND TELEGRAPH COMMUNICATIONS RADIO AND TELEVISION BROADCASTING ELECTRIC WATER AND SANITARY SERVICE UTILITIES GAS UTILITIES TOT. TRANSPORTATION, COMMUNICATIONS AND UTILITIES	37 3 6 8 59	368,050 49,322 1,417,401 59,252 1,920,299	337,161 47,473 641,680 35,471 1,088,025	18,965.28 2,670.36 36,094.51 1,995.27 61,201.39
		•••	1,020,200	1,000,020	01,201.00
5040 5060 5070 5080	GROCERIES AND RELATED PRODUCTS ELECTRICAL GODDS AND HOUSEHOLD APPLIANCES HARDWARE, PLUMBING AND HEATING EQUIP. AND SUPPLIES MACHINERY, EQUIPMENT AND SUPPLIES	4	6,330	520	29.26
5090	MISCELLANEOUS WHOLESALERS	8	42,178	13.345	750.64
5092	PETROLEUM AND PETROLEUM PRODUCTS	4	157,420	144.964	8,154.20
WHSL	TOT, WHOLESALE TRADE	21	251,756	166,419	9,361.10
		21	201,700	100,410	5,301.10
5200 5300 5310	BUILDING MATERIALS GENERAL MERCHANDISE, EXCEPT DEPARTMENT STORES DEPARTMENT STORES	9	64,115	63,551	3,574.76
5400	RETAIL FOOD STORES	7	280,074	211,210	11,880.57
5510 5540	MOTOR VEHICLE DEALERS GASOLINE SERVICE STATIONS	4	114,717	44,334	2,493.80

#### TAXATION AND REVENUE DEPARTMENT STATE OF NEW MEXICO COMBINED REVENUE SYSTEM ANALYSIS OF GROSS RECEIPTS TAX BY STANDARD INDUSTRIAL CLASSIFICATION

PAGE 237 RUN DATE: 10/09/98 RUN NUMBER: 249.00

\* MONTHLY \*

\* EDITED \*

### BUSINESS ACTIVITY REPORTED IN SEPTEMBER, 1998

LOCATION : 15-015 RMDR OTERO CNTY

SIC CODE		NO. TAX RETURNS	TOTAL REPORTED GROSS RECEIPTS	TAXABLE GROSS RECEIPTS	REPORTED TAX DUE
5592 5599 5600	MOBILE HOME DEALERS MISCELLANEOUS VEHICLE AND AUTO ACCESSORY DEALERS APPAREL AND ACCESSORY STORES	3	545	545	30,63
5700	FURNITURE, HOME FURNISHINGS AND APPLIANCE STORES	5	545	545	00.00
5800	EATING AND DRINKING PLACES	20	281,200	274,133	15,419.98
5813	LIQUOR DISPENSERS - BY THE DRINK	4	57,107	57,107	3,212.29
5920 5990	PACKAGE LIQUOR STORES MISCELLANEOUS RETAILERS	60	406,703	358,284	20,152.65
RETL	TOT. RETAIL TRADE	117	1,259,778	1,061,740	59,722.05
					·
6000	BANKS				
6100 6510	CREDIT AGENCIES, EXCEPT BANKS AND S-AND-L ASSOC. REAL EST. OPER-LESR-AGT., ETC., AND TITLE ABSTRACT	9	102,279	102,279	5,753.21
6550	REAL ESTATE SUBDIVIDERS AND DEVELOPERS	Ũ	102,270	102,210	0,.00.21
6700	HOLDING AND OTHER INVESTMENT COMPANIES				
FIRE	TOT. FINANCE, INSURANCE AND REAL ESTATE	13	128,963	127,422	7,167.52
7000	HOTELS, MOTELS, TRAILER PARKS AND OTHER LODGING	4	28,189	14,352	807.29
7200	PERSONAL SERVICES	15	72,170	72,170	4,059.56
7300	MISCELLANEOUS BUSINESS SERVICES	28	281,262	266,849	15,010.28
7391	COMMERCIAL RESEARCH AND DEVELOPMENT LABORATORIES			07.050	4 500 00
7500	AUTOMOBILE RENTAL, REPAIR AND OTHER SERVICES	13 17	13,131-	27,250- 18,864	1,532.83- 1,061.10
7600 7900	MISCELLANEOUS REPAIR SERVICES AMUSEMENT AND RECREATION SERVICES	. 17	72,101	18,864	1,081.10
8010	PHYSICIANS, DENTISTS AND OTHERS				
8060	HOSPITALS AND OTHER HEALTH SERVICES	5	24,641	24,641	1,386.06
8100	LEGAL SERVICES				
8200	EDUCATIONAL SERVICES	4	25,485	24,714	1,390.14
8600 8900	NONPROFIT MEMBERSHIP ORGANIZATIONS MISCELLANEOUS SERVICES	90	6,720,774	6,322,839	355,659.73
8910	ENGINEERING AND ARCHITECTURAL SERVICES	6	1,087,292	1,087,159	61,152.69
SERV	TOT. SERVICES	189	8,399,920	7,901,076	444,435.63
•=					
TOT-	TOTAL FOR ALL INDUSTRIES IN THIS LOCATION	494	11,941,869	9,483,251	533,432.08
TEL-	INTERSTATE TELECOMMUNICATIONS	25	160,778	160,757	6,832.18

PAGE 238 RUN DATE: 10/09/98 RUN NUMBER: 249.00

\* MONTHLY \* \* EDITED \*

### BUSINESS ACTIVITY REPORTED IN SEPTEMBER, 1998

LOCATION : 10-117 TUCUMCARI

SIC CODE		NO. TAX RETURNS	TOTAL REPORTED GROSS RECEIPTS	TAXABLE GROSS RECEIPTS	REPORTED TAX DUE
1500 1700 CONS	GENERAL BUILDING CONTRACTORS SPECIAL TRADE CONTRACTORS TOT. CONTRACT CONSTRUCTION	26 17 43	232,660 391,635 624,295	218,700 345,400 564,100	14,078.79 22,235.15 36,313.94
3400 3600 3700	PRIMARY METAL INDUST., FABRICATED METAL PRODUCTS ELECTRICAL MACHINERY,EQUIPMENT AND SUPPLIES TRANSPORTATION EQUIPMENT	3	9,500	10,685	687.85
3900 MFG-	MISCELLANEOUS MANUFACTURING TOT. MANUFACTURING	5 11	553,526 568,097	2,406 18,112	154.86 1,165.97
4100 4200 4810 4830 4900 4920 TCU-	LOCAL AND HIGHWAY PASSENGER TRANSPORTATION MOTOR FREIGHT TRANS., WAREHOUSING, TRANS. SERVICES TELEPHONE AND TELEGRAPH COMMUNICATIONS RADIO AND TELEVISION BROADCASTING ELECTRIC WATER AND SANITARY SERVICE UTILITIES GAS UTILITIES TOTATEORDETICATION. COMMUNICATIONS AND UTILITIES	5 30 3 7	38,404 166,880 88,888 61,149	22,380 165,604 81,806 57,621	1,440.69 10,660.77 5,266.27 3,709.36
5070 5080 5090 5092 WHSL	TOT. TRANSPORTATION, COMMUNICATIONS AND UTILITIES HARDWARE, PLUMBING AND HEATING EQUIP. AND SUPPLIES MACHINERY, EQUIPMENT AND SUPPLIES MISCELLANEOUS WHOLESALERS PETROLEUM AND PETROLEUM PRODUCTS TOT. WHOLESALE TRADE	49 5 11 21	710,107 5,005 53,082 612,260	591,370 527- 51,104 594,956	38,067.82 33.90- 3,289.85
5200 5252 5300 5310	BUILDING MATERIALS FARM EQUIPMENT DEALERS GENERAL MERCHANDISE, EXCEPT DEPARTMENT STORES DEPARTMENT STORES	35	104,092 317,890	55,749 290,033	38,300.30 3,588.86 18,670.85
5400 5510 5540 5599 5600	RETAIL FOOD STORES MOTOR VEHICLE DEALERS GASOLINE SERVICE STATIONS MISCELLANEOUS VEHICLE AND AUTO ACCESSORY DEALERS APPAREL AND ACCESSORY STORES	4 4 10 7	1,188,475 139,069 171,375 206,775	1,085,338 104,019 111,610 123,965	69,868.61 6,696.19 7,184.89 7,980.21
5700 5800 5813 5910	FURNITURE, HOME FURNISHINGS AND APPLIANCE STORES EATING AND DRINKING PLACES LIQUOR DISPENSERS - BY THE DRINK DRUG AND PROPRIETARY STORES	3 15	24,010 581,258	24,010 580,977	1,545.64 37,400.37
5920 5990 RETL	PACKAGE LIQUOR STORES MISCELLANEOUS RETAILERS TOT. RETAIL TRADE	35 95	126,429 3,405,319	117,915 3,023,596	7,590.05 194,643.26

6000 BANKS

\* MONTHLY \* \* EDITED \*

### BUSINESS ACTIVITY REPORTED IN SEPTEMBER, 1998

### LOCATION : 10-117 TUCUMCARI

SIC CODE		NO. TAX RETURNS	TOTAL REPORTED GROSS RECEIPTS	TAXABLE GROSS RECEIPTS	REPORTED TAX DUE
6120 6200 6510 FIRE	SAVINGS AND LOAN ASSOCIATIONS SECUTY. AND COMDTY. BROKERS, DELRS., EXCGS., SERV. REAL EST. OPER-LESR-AGT., ETC., AND TITLE ABSTRACT TOT. FINANCE, INSURANCE AND REAL ESTATE	3 6	16,075 55,257	16,075 52,645	1,034.86 3,389.04
7000 7200 7300 7500 7600 7800	HOTELS, MOTELS, TRAILER PARKS AND OTHER LODGING PERSONAL SERVICES MISCELLANEOUS BUSINESS SERVICES AUTOMOBILE RENTAL, REPAIR AND OTHER SERVICES MISCELLANEOUS REPAIR SERVICES MOTION PICTURE THEATERS AND PRODUCTION	22 13 17 13 8	467,033 77,218 157,437 141,595 110,558	466,583 75,738 132,671 122,394 104,785	30,036.27 4,875.65 8,540.69 7,879.09 6,745.56
7900 8010 8060 8100 8900 8910	AMUSEMENT AND RECREATION SERVICES PHYSICIANS, DENTISTS AND OTHERS HOSPITALS AND OTHER HEALTH SERVICES LEGAL SERVICES MISCELLANEOUS SERVICES ENGINEERING AND ARCHITECTURAL SERVICES	21 5 64	334,993 92,538 487,197	321,632 92,538 472,744	20,705.08 5,957.16 30,432.90
SERV 9282 9395 GOVT	TOT. SERVICES STATE GOVERNMENT - EDUCATIONAL INSTITUTIONS LOCAL GOVERNMENT - SCHOOL DISTRICTS TOT. GOVERNMENT	170	2,248,912	2,155,861	138,783.49
9999	NONCLASSIFIABLE ESTABLISHMENTS - (SERVICES)				
тот-	TOTAL FOR ALL INDUSTRIES IN THIS LOCATION	398	8,266,236	7,042,629	453,366.80
TEL-	INTERSTATE TELECOMMUNICATIONS	18	57,534	57,465	2,442.26

PAGE 240 RUN DATE: 10/09/98 RUN NUMBER: 249.00

\* MONTHLY \* \* EDITED \*

## BUSINESS ACTIVITY REPORTED IN SEPTEMBER, 1998

### LOCATION : 10-165 TUCUMCARI AIRPORT

SIC	ND. TAX	TOTAL REPORTED	TAXABLE	REPORTED
CODE	Returns	GROSS RECEIPTS	GROSS RECEIPTS	TAX DUE

### TAXATION AND REVENUE DEPARTMENT STATE OF NEW MEXICO COMBINED REVENUE SYSTEM ANALYSIS OF GROSS RECEIPTS TAX BY STANDARD INDUSTRIAL CLASSIFICATION

PAGE 241 RUN DATE: 10/09/98 RUN NUMBER: 249.00

\*

\* MONTHLY \* \* EDITED \*

LOCATION : 10-214 SAN	JON
-----------------------	-----

SIC CODE		NO. TAX RETURNS	TOTAL REPORTED GROSS RECEIPTS	TAXABLE GROSS RECEIPTS	REPORTED TAX DUE
1500 CONS	GENERAL BUILDING CONTRACTORS TOT. CONTRACT CONSTRUCTION		x		
4200 4810 4830	MOTOR FREIGHT TRANS., WAREHOUSING, TRANS. SERVICES TELEPHONE AND TELEGRAPH COMMUNICATIONS RADIO AND TELEVISION BROADCASTING	12	10,128	9,267	596.57
4900 TCU-	ELECTRIC WATER AND SANITARY SERVICE UTILITIES Tot. TRANSPORTATION, COMMUNICATIONS AND UTILITIES	15	35,335	29,796	1,918.14
5092 WHSL	PETROLEUM AND PETROLEUM PRODUCTS TOT. WHOLESALE TRADE				
5540 5592 5700 5990 RETL	GASOLINE SERVICE STATIONS MOBILE HOME DEALERS FURNITURE, HOME FURNISHINGS AND APPLIANCE STORES MISCELLANEOUS RETAILERS TOT. RETAIL TRADE	6	681,915	259,258	16,689.73
7000 7200 7300	HOTELS, MOTELS, TRAILER PARKS AND OTHER LODGING PERSONAL SERVICES MISCELLANEOUS BUSINESS SERVICES				
7500 8900	AUTOMOBILE RENTAL, REPAIR AND OTHER SERVICES MISCELLANEOUS SERVICES	3	7,638	87	5.58
8910 SERV	ENGINEERING AND ARCHITECTURAL SERVICES TOT. SERVICES	10	31,766	23,487	1,511.98
TOT-	TOTAL FOR ALL INDUSTRIES IN THIS LOCATION	35	760,017	268,174	17,263.74
TEL-	INTERSTATE TELECOMMUNICATIONS	6	1,128	1,123	47.75

\* MONTHLY \* \* EDITED \* PAGE 242 RUN DATE: 10/09/98 RUN NUMBER: 249.00

LOCATI	DN : 10-309 LOGAN				
SIC CODE		NO. TAX RETURNS	TOTAL REPORTED GROSS RECEIPTS	TAXABLE GROSS RECEIPTS	REPORTED TAX DUE
1500 1700 CONS	GENERAL BUILDING CONTRACTORS SPECIAL TRADE CONTRACTORS TOT. CONTRACT CONSTRUCTION	4	29,156	28,755	1,851.08
3900 MFG-	MISCELLANEOUS MANUFACTURING TOT. MANUFACTURING				
4200 4810 4830 4900 4920	MOTOR FREIGHT TRANS., WAREHOUSING, TRANS. SERVICES TELEPHONE AND TELEGRAPH COMMUNICATIONS RADIO AND TELEVISION BROADCASTING ELECTRIC WATER AND SANITARY SERVICE UTILITIES GAS UTILITIES	15	38,288	36,170	2,328.45
4920 TCU-	TOT. TRANSPORTATION, COMMUNICATIONS AND UTILITIES	19	153,904	125,426	8,074.29
5020 5090 WHSL	DRUGS, CHEMICALS AND ALLIED PRODUCTS MISCELLANEOUS WHOLESALERS TOT. WHOLESALE TRADE				
5251 5300 5310	HARDWARE STORES General merchandise, except department stores Department stores				
5400 5540 5700 5800	RETAIL FOOD STORES GASOLINE SERVICE STATIONS FURNITURE, HOME FURNISHINGS AND APPLIANCE STORES EATING AND DRINKING PLACES	3 4	227,281 39,142	149,068 33,852	9,596.22 2,179.19
5813 5990 RETL	LIQUOR DISPENSERS - BY THE DRINK MISCELLANEOUS RETAILERS TOT. RETAIL TRADE	7 24	16,672 345,619	11,405 254,627	734.19 16,391.61
7000 7200	HOTELS, MOTELS, TRAILER PARKS AND OTHER LODGING PERSONAL SERVICES	3	16,638	16,638	1,071.05
7300 7600 8010 8600	MISCELLANEOUS BUSINESS SERVICES MISCELLANEOUS REPAIR SERVICES PHYSICIANS, DENTISTS AND OTHERS NONPROFIT MEMBERSHIP ORGANIZATIONS	4	17,790	<b>* 16,461</b>	1,059.65
8900 8910	MISCELLANEOUS SERVICES ENGINEERING AND ARCHITECTURAL SERVICES	6	10,173	6,180	397.82
SERV	TOT. SERVICES	19	65,781	60,458	3,892.00

\* MONTHLY \* \* EDITED \*

LOCAT	ION : 10-309 LOGAN				
SIC CODE		NO. TAX RETURNS	TOTAL REPORTED GROSS RECEIPTS	TAXABLE GROSS RECEIPTS	REPORTED TAX DUE
TOT-	TOTAL FOR ALL INDUSTRIES IN THIS LOCATION	70	598,327	469,841	30,246.04
TEL-	INTERSTATE TELECOMMUNICATIONS	8	706	706	30.04

REPORT	NO.	080
--------	-----	-----

PAGE 244

RUN DATE: 10/09/98

RUN NUMBER: 249.00

\* MONTHLY \* \* EDITED \*

LOCAT	ION : 10-407 HOUSE				
SIC CODE		NO. TAX RETURNS	TOTAL REPORTED GROSS RECEIPTS	TAXABLE GROSS RECEIPTS	REPORTED TAX DUE
1700 CONS	SPECIAL TRADE CONTRACTORS TOT. CONTRACT CONSTRUCTION				
4810 4900 TCU-	TELEPHONE AND TELEGRAPH COMMUNICATIONS ELECTRIC WATER AND SANITARY SERVICE UTILITIES TOT. TRANSPORTATION, COMMUNICATIONS AND UTILITIES	8	6,487	5,290	340.57
5251 5300 5990 RETL	HARDWARE STORES GENERAL MERCHANDISE, EXCEPT DEPARTMENT STORES MISCELLANEOUS RETAILERS TOT. RETAIL TRADE	3 6	18 127, 163	18 86,867	1.11 5,592.03
7300 8900 SERV	MISCELLANEOUS BUSINESS SERVICES MISCELLANEOUS SERVICES TOT. SERVICES				
TOT-	TOTAL FOR ALL INDUSTRIES IN THIS LOCATION	17	141,223	99,700	6,418.15
TEL-	INTERSTATE TELECOMMUNICATIONS	4	108	108	4.57

### TAXATION AND REVENUE DEPARTMENT STATE OF NEW MEXICO COMBINED REVENUE SYSTEM ANALYSIS OF GROSS RECEIPTS TAX BY STANDARD INDUSTRIAL CLASSIFICATION

PAGE 245 RUN DATE: 10/09/98 RUN NUMBER: 249.00

\* MONTHLY \*

\* EDITED \*

### BUSINESS ACTIVITY REPORTED IN SEPTEMBER, 1998

LOCATION : 10-010 RMDR QUAY CNTY

SIC CODE		NO. TAX RETURNS	TOTAL REPORTED GROSS RECEIPTS	TAXABLE GROSS RECEIPTS	REPORTED TAX DUE
0700 AGRI	AGRICULTURAL SERVICES TOT. AGRICULTURE				
1500 1610 1620	GENERAL BUILDING CONTRACTORS HIGHWAY CONTRACTORS NON-BUILDING HEAVY CONTRACTORS, EXCEPT HIGHWAY	4	71,005	71,005	3,994.02
1700 CONS	SPECIAL TRADE CONTRACTORS TOT. CONTRACT CONSTRUCTION	7 15	58,037 577,545	58,037 577,545	3,264.56 32,486.90
3900 MFG-	MISCELLANEOUS MANUFACTURING TOT. MANUFACTURING				
4200 4810 4900	MOTOR FREIGHT TRANS., WAREHOUSING, TRANS. SERVICES TELEPHONE AND TELEGRAPH COMMUNICATIONS ELECTRIC WATER AND SANITARY SERVICE UTILITIES	18	71,204	68,680	3,863.23
4920 TCU-	GAS UTILITIES TOT. TRANSPORTATION, COMMUNICATIONS AND UTILITIES	7 31	1,806 269,565	1,754 250,037	98.67 13,872.99
5020 5080	DRUGS, CHEMICALS AND ALLIED PRODUCTS MACHINERY, EQUIPMENT AND SUPPLIES	-		10 500	500.40
5090 5092 WHSL	MISCELLANEOUS WHOLESALERS PETROLEUM AND PETROLEUM PRODUCTS TOT. WHOLESALE TRADE	3 7	13,504 406,451	10,532 11,119	592.43 625.44
5200 5300 5310 5400 5540 5813 5990	BUILDING MATERIALS GENERAL MERCHANDISE, EXCEPT DEPARTMENT STORES DEPARTMENT STORES RETAIL FOOD STORES GASOLINE SERVICE STATIONS LIQUOR DISPENSERS - BY THE DRINK MISCELLANEOUS RETAILERS	12 20	231,955	44,383 137,539	2,495.93 7,735.99
RETL 6510 FIRE	TOT. RETAIL TRADE REAL EST. OPER-LESR-AGT., ETC., AND TITLE ABSTRACT TOT. FINANCE, INSURANCE AND REAL ESTATE	20	458,165	137,539	7,733.39
7300 7500	MISCELLANEOUS BUSINESS SERVICES AUTOMOBILE RENTAL, REPAIR AND OTHER SERVICES	4 8	3,846 233,184	3,436 200,797	193.29 11,294.82
7600 8900 8910	MISCELLANEOUS REPAIR SERVICES MISCELLANEOUS SERVICES ENGINEERING AND ARCHITECTURAL SERVICES	5	5,532	5,532	311.17
SERV	TOT. SERVICES	22	270,014	230,710	12,977.45

	REPO	RT	NO.	080
--	------	----	-----	-----

PAGE 246

RUN DATE: 10/09/98

RUN NUMBER: 249.00

\* MONTHLY \* \* EDITED \*

### BUSINESS ACTIVITY REPORTED IN SEPTEMBER, 1998

LOCATION : 10-010 RMDR QUAY CNTY

SIC CODE		ND. TAX Returns	TOTAL REPORTED GROSS RECEIPTS	TAXABLE GROSS RECEIPTS	REPORTED TAX DUE
9999	NONCLASSIFIABLE ESTABLISHMENTS - (SERVICES)				
⊤ <b>от</b> -	TOTAL FOR ALL INDUSTRIES IN THIS LOCATION	100	2,009,287	1,207,711	67,759.56
TEL-	INTERSTATE TELECOMMUNICATIONS	11	9,578	9,578	407.08

### TAXATION AND REVENUE DEPARTMENT STATE OF NEW MEXICO

COMBINED REVENUE SYSTEM ANALYSIS OF GROSS RECEIPTS TAX BY STANDARD INDUSTRIAL CLASSIFICATION PAGE 247 RUN DATE: 10/09/98 RUN NUMBER: 249.00

\* MONTHLY \* \* EDITED \*

LOCAT	ION : 17-118 CHAMA				
SIC CODE		NO. TAX RETURNS	TOTAL REPORTED GROSS RECEIPTS	TAXABLE GROSS RECEIPTS	REPORTED TAX DUE
0100 AGRI	AGRICULTURAL PRODUCTION TOT. AGRICULTURE				
1500 1700 CONS	GENERAL BUILDING CONTRACTORS SPECIAL TRADE CONTRACTORS TOT. CONTRACT CONSTRUCTION	3 7 10	57,157 20,474 77,631	57,157 20,094 77,251	3,536.60 1,243.32 4,779.92
2000 2400 3600 MFG-	FOOD AND KINDRED PRODUCTS, EXCEPT MEAT PRODUCTS LUMBER, WOOD AND PAPER PRODUCTS ELECTRICAL MACHINERY,EQUIPMENT AND SUPPLIES TOT. MANUFACTURING	5	98,891	94,783	5,864.70
4000 4810 4900	RAILROAD TRANSPORTATION TELEPHONE AND TELEGRAPH COMMUNICATIONS ELECTRIC WATER AND SANITARY SERVICE UTILITIES	14	38,925	33,487	2,072.00
4920 TCU-	GAS UTILITIES TOT. TRANSPORTATION, COMMUNICATIONS AND UTILITIES	7 24	14,977 502,080	13,941 115,742	862.60 7,161.53
5090 5092 WHSL	MISCELLANEOUS WHOLESALERS PETROLEUM AND PETROLEUM PRODUCTS TOT. WHOLESALE TRADE	6	85,144	77,123	4,771.97
5251 5300 5310 5400 5540 5599 5600	HARDWARE STORES GENERAL MERCHANDISE, EXCEPT DEPARTMENT STORES DEPARTMENT STORES RETAIL FOOD STORES GASOLINE SERVICE STATIONS MISCELLANEOUS VEHICLE AND AUTO ACCESSORY DEALERS APPAREL AND ACCESSORY STORES	4	396,416	354,670	21,945.18
5700 5800 5813	FURNITURE, HOME FURNISHINGS AND APPLIANCE STORES EATING AND DRINKING PLACES LIQUOR DISPENSERS - BY THE DRINK	9	246,880	246,247	15,236.55
5990 RETL	MISCELLANEOUS RETAILERS TOT. RETAIL TRADE	27 51	295,160 1,067,925	221,980 926,253	13,735.01 57,311.90
6300 6510 FIRE	INSURANCE AGENTS, CARRIERS, BROKERS AND SERVICES REAL EST. OPER-LESR-AGT., ETC., AND TITLE ABSTRACT TOT. FINANCE, INSURANCE AND REAL ESTATE				
7000 7200 7300	HOTELS, MOTELS, TRAILER PARKS AND OTHER LODGING PERSONAL SERVICES MISCELLANEOUS BUSINESS SERVICES	12 4	194,257 4,170	194,257 4,170	12,019.67 258.01
7500	AUTOMOBILE RENTAL, REPAIR AND OTHER SERVICES	8	8,741	8,741	540.88

\_

RUN DATE: 10/09/98

RUN NUMBER: 249.00

PAGE 248

\* MONTHLY \* \* EDITED \*

# BUSINESS ACTIVITY REPORTED IN SEPTEMBER, 1998

LOCATION : 17-118 CHAMA

SIC CODE		ND. TAX RETURNS	TOTAL REPORTED GROSS RECEIPTS	TAXABLE GROSS RECEIPTS	REPORTED TAX DUE
8010 8100 8900 8910	PHYSICIANS, DENTISTS AND OTHERS LEGAL SERVICES MISCELLANEOUS SERVICES ENGINEERING AND ARCHITECTURAL SERVICES	17	103,060	102,260	6,327.33
SERV	TOT. SERVICES	47	354,248	353,448	21,869.58
9999	NONCLASSIFIABLE ESTABLISHMENTS - (SERVICES)				
тот-	TOTAL FOR ALL INDUSTRIES IN THIS LOCATION	148	2,227,711	1,686,391	104,345.47
TEL-	INTERSTATE TELECOMMUNICATIONS	9	3,068	2,943	125.10

### TAXATION AND REVENUE DEPARTMENT STATE OF NEW MEXICO COMBINED REVENUE SYSTEM ANALYSIS OF GROSS RECEIPTS TAX BY STANDARD INDUSTRIAL CLASSIFICATION

\* MONTHLY \* \* EDITED \*

BUSINESS ACTIVITY REPORTED IN SEPTEMBER, 1998

LOCATION : 17-215 ESPANOLA (R.A.)

SIC CODE		NO. TAX Returns	TOTAL REPORTED GROSS RECEIPTS	TAXABLE GROSS RECEIPTS	REPORTED TAX DUE
0700 AGRI	AGRICULTURAL SERVICES Tot. Agriculture				
1400 MINE	NONMETALLIC MINERALS, EXCEPT FUELS AND POTASH TOT. MINING				
1500 1610 1700 CONS	GENERAL BUILDING CONTRACTORS HIGHWAY CONTRACTORS SPECIAL TRADE CONTRACTORS TOT. CONTRACT CONSTRUCTION	28 34	459,574 821,975	312,031 490,543	19,306.91 30,352.33
2000 2700 3600 3700 3900 MFG-	FOOD AND KINDRED PRODUCTS, EXCEPT MEAT PRODUCTS PRINTING AND PUBLISHING ELECTRICAL MACHINERY,EQUIPMENT AND SUPPLIES TRANSPORTATION EQUIPMENT MISCELLANEOUS MANUFACTURING TOT. MANUFACTURING	8	94,132	E0.007	
4100		0	94,132	58,897	3,644.25
4200 4810 4830	LOCAL AND HIGHWAY PASSENGER TRANSPORTATION MOTOR FREIGHT TRANS., WAREHOUSING, TRANS. SERVICES TELEPHONE AND TELEGRAPH COMMUNICATIONS RADIO AND TELEVISION BROADCASTING	7 17	18,522 361,442	6,181 299,151	382.45 18,509.97
4900 4920 TCU-	ELECTRIC WATER AND SANITARY SERVICE UTILITIES GAS UTILITIES TOT. TRANSPORTATION, COMMUNICATIONS AND UTILITIES	3 7 37	413,788 75,553 911,751	288,392 61,828 685,075	17,844.26 3,825.60 42,389.03
5010	MOTOR VEHICLES AND AUTOMOTIVE EQUIPMENT	3	11,837	11,837	732.39
5040 5080 5090 5092	GROCERIES AND RELATED PRODUCTS MACHINERY, EQUIPMENT AND SUPPLIES MISCELLANEOUS WHOLESALERS PETROLEUM AND PETROLEUM PRODUCTS	3 14	933 72,805	917 54,416	56.74 3,367.00
WHSL	TOT. WHOLESALE TRADE	24	404,857	320,496	19,830.70
5200 5251	BUILDING MATERIALS HARDWARE STORES	3	1,214,984	462,308	28,605.32
5300 5400 5510	GENERAL MERCHANDISE, EXCEPT DEPARTMENT STORES RETAIL FOOD STORES MOTOR VEHICLE DEALERS	9 7	674,464 2,722,415	666,606 2,420,714	41,246.24 149,781.68
5540 5592 5599	GASOLINE SERVICE STATIONS MOBILE HOME DEALERS MISCELLANEOUS VEHICLE AND AUTO ACCESSORY DEALERS	5	189,158	189,158	11,704.17
5600	APPAREL AND ACCESSORY STORES	5	164,658	155,812	9,640.88
5700 5800	FURNITURE, HOME FURNISHINGS AND APPLIANCE STORES EATING AND DRINKING PLACES	4 16	87,438 671,245	47,315 671,245	2,927.63 41,533.28

\* MONTHLY \* \* EDITED \*

### BUSINESS ACTIVITY REPORTED IN SEPTEMBER, 1998

### LOCATION : 17-215 ESPANOLA (R.A.)

SIC CODE		NO. TAX RETURNS	TOTAL REPORTED GROSS RECEIPTS	TAXABLE GROSS RECEIPTS	REPORTED TAX DUE
5813	LIQUOR DISPENSERS - BY THE DRINK	3	108.368	108,368	6,705,28
5910 5920	DRUG AND PROPRIETARY STORES PACKAGE LIQUOR STORES	4	1,365,818	1,168,289	72,287.90
5990	MISCELLANEOUS RETAILERS	57	1,398,747	1,008,637	62,409,42
RETL	TOT. RETAIL TRADE	120	9,175,013	7,410,782	458,542.17
6000 6120 6300	BANKS SAVINGS AND LOAN ASSOCIATIONS INSURANCE AGENTS, CARRIERS, BROKERS AND SERVICES	4	144,116	142,725	8,831.10
6510 6550 6700	REAL EST. OPER-LESR-AGT., ETC., AND TITLE ABSTRACT REAL ESTATE SUBDIVIDERS AND DEVELOPERS HOLDING AND OTHER INVESTMENT COMPANIES	5	68,804	67,104	4,152.03
FIRE	TOT. FINANCE, INSURANCE AND REAL ESTATE	14	765,137	712,335	44,075.73
7000	HOTELS, MOTELS, TRAILER PARKS AND OTHER LODGING	6	148,839	148,839	9,209.40
7200	PERSONAL SERVICES	23	95,421	95,318	5,897.80
7300	MISCELLANEOUS BUSINESS SERVICES	13	46,630	43,993	2,722.07
7500	AUTOMOBILE RENTAL, REPAIR AND OTHER SERVICES	15	112,109	104,478	6,464.56
7600	MISCELLANEOUS REPAIR SERVICES	3	3,642	3,642	225.35
7900	AMUSEMENT AND RECREATION SERVICES	3	8,764	8,764	542.29
8010	PHYSICIANS, DENTISTS AND OTHERS	20	459,655	446,731	27,641.47
8060	HOSPITALS AND OTHER HEALTH SERVICES	6	409,950	403,807	24,985.59
8100	LEGAL SERVICES	7	118,466	118,466	7,330.09
8900	MISCELLANEOUS SERVICES	54	1,549,859	1,431,173	88,553.82
8910	ENGINEERING AND ARCHITECTURAL SERVICES	3	12,144	12,144	751.43
SERV	TOT. SERVICES	153	2,965,481	2,817,356	174,323.87
9999	NONCLASSIFIABLE ESTABLISHMENTS - (SERVICES)				
TOT-	TOTAL FOR ALL INDUSTRIES IN THIS LOCATION	394	15,256,313	12,521,736	774,782.38
TEL-	INTERSTATE TELECOMMUNICATIONS	12	12,713	12,713	540.29

PAGE 250 RUN DATE: 10/09/98 RUN NUMBER: 249.00

\* MONTHLY \* \* EDITED \*

### BUSINESS ACTIVITY REPORTED IN SEPTEMBER, 1998

### LOCATION : 17-931 SANTA CLARA-IN ESPL

SIC	NO. TAX	TOTAL REPORTED	TAXABLE	REPORTED
CODE	RETURNS	GROSS RECEIPTS	GROSS RECEIPTS	TAX DUE

PAGE 252 RUN DATE: 10/09/98 RUN NUMBER: 249.00

\* MONTHLY \* \* EDITED \*

## BUSINESS ACTIVITY REPORTED IN SEPTEMBER, 1998

#### LOCATION : 17-941 SANTA CLARA-OUT ESPL

SIC	NO. TAX	TOTAL REPORTED	TAXABLE	REPORTED
CODE	RETURNS	GROSS RECEIPTS	GROSS RECEIPTS	TAX DUE

\* EDITED \*

## BUSINESS ACTIVITY REPORTED IN SEPTEMBER, 1998

LOCATION : 17-017 RMDR RIO ARRIBA CNTY

SIC CODE		NO. TAX RETURNS	TOTAL REPORTED GROSS RECEIPTS	TAXABLE GROSS RECEIPTS	REPORTED TAX DUE
0700 0800 AGRI	AGRICULTURAL SERVICES FORESTRY AND FISHERIES TOT. AGRICULTURE				
1381 1389 MINE	OIL AND GAS WELL DRILLING OIL AND GAS FIELD SERVICES, EXCEPT DRILLING TOT. MINING	0 18 18	22,663- 4,170,201 4,147,539	22,663- 3,795,538 3,772,876	1,274.78- 213,499.04 212,224.26
1500 1610 1620 1700 CONS	GENERAL BUILDING CONTRACTORS HIGHWAY CONTRACTORS NON-BUILDING HEAVY CONTRACTORS, EXCEPT HIGHWAY SPECIAL TRADE CONTRACTORS TOT. CONTRACT CONSTRUCTION	46 7 7 60 120	2,016,498 2,936,412 234,901 714,735 5,902,545	1,904,811 2,657,764 234,651 460,249 5,257,476	107,145.61 149,499.26 13,199.13 25,889.05 295,733.05
2000 2300 2400 3200 3400 3600 3900 MFG-	FOOD AND KINDRED PRODUCTS, EXCEPT MEAT PRODUCTS APPAREL AND TEXTILE MILL PRODUCTS LUMBER, WOOD AND PAPER PRODUCTS STONE, CLAY, GLASS, AND CONCRETE PRODUCTS PRIMARY METAL INDUST., FABRICATED METAL PRODUCTS ELECTRICAL MACHINERY, EQUIPMENT AND SUPPLIES MISCELLANEOUS MANUFACTURING TOT. MANUFACTURING	4 3 12 26	13,658 25,896 192,699 323,844	12,935 5,803 57,725 167,008	727.62 326.42 3,247.04 9,394.25
4100 4200 4600	LOCAL AND HIGHWAY PASSENGER TRANSPORTATION MOTOR FREIGHT TRANS., WAREHOUSING, TRANS. SERVICES PIPELINE TRANSPORTATION	10	217,770	24,292	1,361.32
4810 4900 4920 TCU-	TELEPHONE AND TELEGRAPH COMMUNICATIONS ELECTRIC WATER AND SANITARY SERVICE UTILITIES GAS UTILITIES TOT. TRANSPORTATION, COMMUNICATIONS AND UTILITIES	49 9 7 78	516,795 1,218,517 45,686 2,104,370	472,348 996,671 78,431 1,677,344	26,569.58 56,062.72 4,411.76 94,345.49
5020 5040 5070 5080 5090 5092 WHSL	DRUGS, CHEMICALS AND ALLIED PRODUCTS GROCERIES AND RELATED PRODUCTS HARDWARE, PLUMBING AND HEATING EQUIP. AND SUPPLIES MACHINERY, EQUIPMENT AND SUPPLIES MISCELLANEOUS WHOLESALERS PETROLEUM AND PETROLEUM PRODUCTS TOT. WHOLESALE TRADE	3 17 3 26	499 81,722 298 197,687	383 35,490 298 106,192	21.55 1,996.31 16.75 5,973.31
5200 5300 5310 5400	BUILDING MATERIALS GENERAL MERCHANDISE, EXCEPT DEPARTMENT STORES DEPARTMENT STORES RETAIL FOOD STORES	11 21	260,763 280,077	* 254,536 229,108	14,317.66
5540	GASOLINE SERVICE STATIONS	6	128,340	123,445	6,943.76

\* MONTHLY \*

\* EDITED \*

# BUSINESS ACTIVITY REPORTED IN SEPTEMBER, 1998

LOCATION : 17-017 RMDR RIO ARRIBA CNTY

SIC CODE		NO. TAX RETURNS	TOTAL REPORTED GROSS RECEIPTS	TAXABLE GROSS RECEIPTS	REPORTED TAX DUE
5599 5600 5700	MISCELLANEOUS VEHICLE AND AUTO ACCESSORY DEALERS APPAREL AND ACCESSORY STORES FURNITURE, HOME FURNISHINGS AND APPLIANCE STORES				
5800	EATING AND DRINKING PLACES	22	371,833	347,854	19,566.79
5813 5920	LIQUOR DISPENSERS - BY THE DRINK PACKAGE LIQUOR STORES	8	90,823	90,823	5,108.81
5990	MISCELLANEOUS RETAILERS	64	650,242	435,557	24,500.07
RETL	TOT. RETAIL TRADE	141	1,855,804	1,532,647	86,211.38
6000 6510 6700 FIRE	BANKS REAL EST. OPER-LESR-AGT., ETC., AND TITLE ABSTRACT HOLDING AND OTHER INVESTMENT COMPANIES TOT. FINANCE, INSURANCE AND REAL ESTATE	8	157,612	147,595	8,302.25
7000	HOTELS, MOTELS, TRAILER PARKS AND OTHER LODGING	8	80,480	80, 400	
7200	PERSONAL SERVICES	6	80,489 8,636	80,489 8,636	4,527.51
7300	MISCELLANEOUS BUSINESS SERVICES	46	326,124	11,962	485.75 672.85
7500	AUTOMOBILE RENTAL, REPAIR AND OTHER SERVICES	10	32,927	31,486	1,771.06
7600	MISCELLANEOUS REPAIR SERVICES	6	28,662	25,041	1,408.54
7900	AMUSEMENT AND RECREATION SERVICES	U	20,002	23,041	1,408.54
8010	PHYSICIANS, DENTISTS AND OTHERS	6	53,059	51,246	2,882.60
8060	HOSPITALS AND OTHER HEALTH SERVICES	8	228,206	228,206	12,836.59
8100	LEGAL SERVICES		,	,	12,000,00
8200	EDUCATIONAL SERVICES				
8600	NONPROFIT MEMBERSHIP ORGANIZATIONS				
8900	MISCELLANEOUS SERVICES	74	3,856,743	3,706,011	208,463.15
8910	ENGINEERING AND ARCHITECTURAL SERVICES	6	99,320	99,320	5,586.76
SERV	TOT. SERVICES	175	4,770,779	4,248,683	238,988.45
9393 GOVT	LOCAL GOVERNMENT - MUNICIPALITIES TOT. GOVERNMENT				
9999	NONCLASSIFIABLE ESTABLISHMENTS - (SERVICES)	4	45,496	33,187	1,866.77
TOT-	TOTAL FOR ALL INDUSTRIES IN THIS LOCATION	599	19,528,706	<b>†</b> 6,959,060	953,942.15
TEL-	INTERSTATE TELECOMMUNICATIONS	28	12,937	11,758	499.71

PAGE 254 RUN DATE: 10/09/98 RUN NUMBER: 249.00

#### TAXATION AND REVENUE DEPARTMENT STATE OF NEW MEXICO COMBINED REVENUE SYSTEM ANALYSIS OF GROSS RECEIPTS TAX BY STANDARD INDUSTRIAL CLASSIFICATION

PAGE 255 RUN DATE: 10/09/98 RUN NUMBER: 249.00

\* MONTHLY \*

\* EDITED \*

LOCATION	:	11-119	PORTALES
----------	---	--------	----------

SIC CODE		NO. TAX RETURNS	TOTAL REPORTED GROSS RECEIPTS	TAXABLE GROSS RECEIPTS	REPORTED TAX DUE
0700 AGRI	AGRICULTURAL SERVICES Tot. Agriculture				
1389 MINE	OIL AND GAS FIELD SERVICES, EXCEPT DRILLING TOT. MINING				
1500 1700 CONS	GENERAL BUILDING CONTRACTORS SPECIAL TRADE CONTRACTORS TOT. CONTRACT CONSTRUCTION	34 33 67	1,077,449 231,622 1,309,071	587,725 117,548 705,273	36,365.48 7,273.29 43,638.77
2000 2400 2700 3200 3600 3700 3900 MFG-	FOOD AND KINDRED PRODUCTS, EXCEPT MEAT PRODUCTS LUMBER, WOOD AND PAPER PRODUCTS PRINTING AND PUBLISHING STONE, CLAY, GLASS, AND CONCRETE PRODUCTS ELECTRICAL MACHINERY,EQUIPMENT AND SUPPLIES TRANSPORTATION EQUIPMENT MISCELLANEOUS MANUFACTURING TOT. MANUFACTURING				
4200 4810 4830 4900 4920 TCU-	MOTOR FREIGHT TRANS., WAREHOUSING, TRANS. SERVICES TELEPHONE AND TELEGRAPH COMMUNICATIONS RADIO AND TELEVISION BROADCASTING ELECTRIC WATER AND SANITARY SERVICE UTILITIES GAS UTILITIES TOT. TRANSPORTATION, COMMUNICATIONS AND UTILITIES	3 29 4 4 7 47	49,871 254,676 120,361 722,772 101,729 1,249,409	1,909 254,164 109,721 567,370 91,961 1,025,126	118.10 15,726.43 6,789.02 35,106.04 5,690.08 63,429.67
5010 5020 5040 5070 5080 5090 5092 WHSL	MOTOR VEHICLES AND AUTOMOTIVE EQUIPMENT DRUGS, CHEMICALS AND ALLIED PRODUCTS GROCERIES AND RELATED PRODUCTS HARDWARE, PLUMBING AND HEATING EQUIP. AND SUPPLIES MACHINERY, EQUIPMENT AND SUPPLIES MISCELLANEOUS WHOLESALERS PETROLEUM AND PETROLEUM PRODUCTS TOT. WHOLESALE TRADE	4 5 13 3 29	30,992 29,459 15,835 24,821 113,717	614 10,548 5,749 23,984 48,517	38.00 652.65 355.73 1,484.02 3,001.97
5200 5251 5252 5300 5310 5400 5510 5540 5592	BUILDING MATERIALS HARDWARE STORES FARM EQUIPMENT DEALERS GENERAL MERCHANDISE, EXCEPT DEPARTMENT STORES DEPARTMENT STORES RETAIL FOOD STORES MOTOR VEHICLE DEALERS GASOLINE SERVICE STATIONS MOBILE HOME DEALERS	11 7 3 4	469,127 1,652,207 356,086 679,693	362,376 1,470,453 152,288 277,232	22,421.99 90,984.29 9,422.81 17,153.70

\* MONTHLY \* \* EDITED \*

#### BUSINESS ACTIVITY REPORTED IN SEPTEMBER, 1998

LOCATION : 11-119 PORTALES

SIC CODE		NO. TAX RETURNS	TOTAL REPORTED GROSS RECEIPTS	TAXABLE GROSS RECEIPTS	REPORTED TAX DUE
5599 5600 5700 5800	MISCELLANEOUS VEHICLE AND AUTO ACCESSORY DEALERS APPAREL AND ACCESSORY STORES FURNITURE, HOME FURNISHINGS AND APPLIANCE STORES EATING AND DRINKING PLACES	5 9 5 18	275,420 137,637 140,638 698,630	246,975 137,637 130,521 618,848	15,281.57 8,516.28 8,075.97 38,291.21
5910 5920	DRUG AND PROPRIETARY STORES PACKAGE LIQUOR STORES	3	241,079	172,521	10,674.76
5990 RETL	MISCELLANEOUS RETAILERS TOT. RETAIL TRADE	58 133	3,407,864 9,781,777	2,555,240 7,623,720	158,105.43 471,717.64
6000 6100 6200 6300 6510 6550 6700	BANKS CREDIT AGENCIES, EXCEPT BANKS AND S-AND-L ASSOC. SAVINGS AND LOAN ASSOCIATIONS SECUTY. AND COMDTY. BROKERS, DELRS., EXCGS., SERV. INSURANCE AGENTS, CARRIERS, BROKERS AND SERVICES REAL EST. DPER-LESR-AGT., ETC., AND TITLE ABSTRACT REAL ESTATE SUBDIVIDERS AND DEVELOPERS HOLDING AND OTHER INVESTMENT COMPANIES	3	105,375	94,397	5,840.80
FIRE	TOT. FINANCE, INSURANCE AND REAL ESTATE	12	227,379	216,401	13,389.80
7000 7200 7300	HOTELS, MOTELS, TRAILER PARKS AND OTHER LODGING PERSONAL SERVICES MISCELLANEOUS BUSINESS SERVICES	4 24 18	70,939 135,724 168,762	70,939 134,969 156,958	4,389.33 8,351.24 9,711.78
7500	AUTOMOBILE RENTAL, REPAIR AND OTHER SERVICES	18	132,818	108,760	6,729.54
7600 7800	MISCELLANEOUS REPAIR SERVICES MOTION PICTURE THEATERS AND PRODUCTION	6	72,103	59,342	3,671.81
7900	AMUSEMENT AND RECREATION SERVICES	4	16,946	16,946	1,048.51
8010 8060 8100 8600	PHYSICIANS, DENTISTS AND OTHERS HOSPITALS AND OTHER HEALTH SERVICES LEGAL SERVICES NONPROFIT MEMBERSHIP ORGANIZATIONS	10	239,646	202,106	12,505.30
8900	MISCELLANEOUS SERVICES	52	358,779	305,420	18,897.88
8910 SERV	ENGINEERING AND ARCHITECTURAL SERVICES TOT. SERVICES	141	1,274,536	1,133,954	70,163.45
тот-	TOTAL FOR ALL INDUSTRIES IN THIS LOCATION	442	18,939,418	10,793,069	667,821.20
TEL-	INTERSTATE TELECOMMUNICATIONS	18	78,290	78,245	3,325.42

PAGE 256 RUN DATE: 10/09/98 RUN NUMBER: 249.00

\* MONTHLY \* \* EDITED \*

LOCAT	ION : 11-216 ELIDA				
SIC CODE		NO. TAX RETURNS	TOTAL REPORTED GROSS RECEIPTS	TAXABLE GROSS RECEIPTS	REPORTED TAX DUE
0100 AGRI	AGRICULTURAL PRODUCTION TOT. AGRICULTURE				
1700 CONS	SPECIAL TRADE CONTRACTORS TOT. CONTRACT CONSTRUCTION	3 3	1,169 1,169	1,101 1,101	66.73 66.73
4100 4810 4900	LOCAL AND HIGHWAY PASSENGER TRANSPORTATION TELEPHONE AND TELEGRAPH COMMUNICATIONS ELECTRIC WATER AND SANITARY SERVICE UTILITIES	8	6,022	4,788	290.27
TCU-	TOT. TRANSPORTATION, COMMUNICATIONS AND UTILITIES	14	23,618	20,744	1,257.57
5020 5090 WHSL	DRUGS, CHEMICALS AND ALLIED PRODUCTS MISCELLANEOUS WHOLESALERS TOT. WHOLESALE TRADE				
5200 5300 5400 5540 5700 5800 5990 RETL	BUILDING MATERIALS GENERAL MERCHANDISE, EXCEPT DEPARTMENT STORES RETAIL FOOD STORES GASOLINE SERVICE STATIONS FURNITURE, HOME FURNISHINGS AND APPLIANCE STORES EATING AND DRINKING PLACES MISCELLANEOUS RETAILERS TOT. RETAIL TRADE	8	181,847	68,185	4,133.73
7200 7300 7500	PERSONAL SERVICES MISCELLANEOUS BUSINESS SERVICES AUTOMOBILE RENTAL, REPAIR AND OTHER SERVICES				
8900 8910	MISCELLANEDUS SERVICES ENGINEERING AND ARCHITECTURAL SERVICES	3	10,745	10,061	609.93
SERV	TOT. SERVICES	9	18,620	17,329	1,050.56
тот-	TOTAL EDD ALL INDUCTDIES IN THIS LOCATION	07	000 454		
101-	TOTAL FDR ALL INDUSTRIES IN THIS LOCATION	37	329,181	110,190	6,680.30
TEL-	INTERSTATE TELECOMMUNICATIONS	4	467	467	19.84

REPORT NO	. (	080
-----------	-----	-----

\* MONTHLY \* \* EDITED \*

LOCATION : 11-310 DORA				
SIC CODE	NO. TAX RETURNS	TOTAL REPORTED GROSS RECEIPTS	TAXABLE GROSS RECEIPTS	REPORTED TAX DUE
1700 SPECIAL TRADE CONTRACTORS CONS TOT. CONTRACT CONSTRUCTION				
4100 LOCAL AND HIGHWAY PASSENGER TRANSPORTATION 4810 TELEPHONE AND TELEGRAPH COMMUNICATIONS 4900 ELECTRIC WATER AND SANITARY SERVICE UTILITIES TCU- TOT. TRANSPORTATION, COMMUNICATIONS AND UTILITIES	4	14,290	10,671	586.89
5080 MACHINERY, EQUIPMENT AND SUPPLIES WHSL TOT. WHOLESALE TRADE	3 3	77 77	0	0.00
<ul> <li>5310 DEPARTMENT STORES</li> <li>5540 GASOLINE SERVICE STATIONS</li> <li>5700 FURNITURE, HOME FURNISHINGS AND APPLIANCE STORES</li> <li>5990 MISCELLANEOUS RETAILERS</li> <li>RETL TOT. RETAIL TRADE</li> <li>7300 MISCELLANEOUS BUSINESS SERVICES</li> </ul>	3 7	3,354 13,316	3,217 12,763	176.95 701.96
8900 MISCELLANEOUS SERVICES SERV TOT. SERVICES				
TOT- TOTAL FOR ALL INDUSTRIES IN THIS LOCATION	18	29,421	25,117	1,381.44
TEL- INTERSTATE TELECOMMUNICATIONS	1	241	241	10.26

		ON AND REVENUE DEP STATE OF NEW MEXIC MBINED REVENUE SYS S TAX BY STANDARD	0 TEM	ICATION	PAGE 259 RUN DATE: 10/09/98 RUN NUMBER: 249.00
	BUSINESS ACTI	VITY REPORTED IN S	EPTEMBER, 1998		
LOCATIO	N : 11-408 CAUSEY				
SIC CODE		NO. TAX RETURNS	TOTAL REPORTED GROSS RECEIPTS	TAXABLE GROSS RECEIPTS	REPORTED TAX DUE
4900   TCU- 5092   WHSL	TELEPHONE AND TELEGRAPH COMMUNICATIONS ELECTRIC WATER AND SANITARY SERVICE UTILITIES TOT. TRANSPORTATION, COMMUNICATIONS AND UTILIT PETROLEUM AND PETROLEUM PRODUCTS TOT. WHOLESALE TRADE HARDWARE STORES	IES			
5990	MISCELLANEOUS RETAILERS TOT. RETAIL TRADE	3	631	631	33.13
8900	MISCELLANEOUS BUSINESS SERVICES MISCELLANEOUS SERVICES TOT. SERVICES	3	4,914	4,900	257.27
TOT-	TOTAL FOR ALL INDUSTRIES IN THIS LOCATION	10	23,792	22,451	1,178.68
TEL-	INTERSTATE TELECOMMUNICATIONS	2	377	377	16.02

REPORT	NO.	080
--------	-----	-----

	TAXATION AND REVENUE DEPARTMENT				
STATE OF NEW MEXICO					
COMBINED REVENUE SYSTEM					
ANALYSIS OF	GROSS RECEIPTS TAX BY STANDARD INDUSTRIAL CL	ASSIFICATION			

PAGE 260 RUN DATE: 10/09/98 RUN NUMBER: 249.00

\* MONTHLY \* \* EDITED \*

LOCATION : 11-502 FLOYD				
SIC CODE	ND. TAX RETURNS	TOTAL REPORTED GROSS RECEIPTS	TAXABLE GROSS RECEIPTS	REPORTED TAX DUE
1500 GENERAL BUILDING CONTRACTORS CONS TOT. CONTRACT CONSTRUCTION				
4810 TELEPHONE AND TELEGRAPH COMMUNICATIONS 4900 ELECTRIC WATER AND SANITARY SERVICE UTILITIES 4920 GAS UTILITIES TCU- TOT. TRANSPORTATION, COMMUNICATIONS AND UTILITIES	8	6,614	4,763	250.06
5020 DRUGS, CHEMICALS AND ALLIED PRODUCTS WHSL TOT. WHOLESALE TRADE			.,,	230.00
5300 GENERAL MERCHANDISE, EXCEPT DEPARTMENT STORES 5990 MISCELLANEOUS RETAILERS RETL TOT. RETAIL TRADE	7	239,204	238,440	12,518.12
7300 MISCELLANEOUS BUSINESS SERVICES 8900 MISCELLANEOUS SERVICES SERV TOT. SERVICES				
TOT- TOTAL FOR ALL INDUSTRIES IN THIS LOCATION	20	248,276	245,494	12,888.46
TEL- INTERSTATE TELECOMMUNICATIONS	2	325	325	13.83

\* MONTHLY \* \* EDITED \*

# BUSINESS ACTIVITY REPORTED IN SEPTEMBER, 1998

LOCATION : 11-011 RMDR ROOSEVELT CNTY

SIC CODE		NO. TAX Returns	TOTAL REPORTED GROSS RECEIPTS	TAXABLE GROSS RECEIPTS	REPORTED TAX DUE
0100 0700 AGRI	AGRICULTURAL PRODUCTION AGRICULTURAL SERVICES TOT. AGRICULTURE	4	161,474	39,510	2,074.25
1389 MINE	OIL AND GAS FIELD SERVICES, EXCEPT DRILLING TOT. MINING				
1500 1610 1700	GENERAL BUILDING CONTRACTORS HIGHWAY CONTRACTORS SPECIAL TRADE CONTRACTORS	13	230,276	152,195	7,990.24
CONS	TOT. CONTRACT CONSTRUCTION	26	539,224	222,081	11,659.28
2000 2400 3200 3500 3900 MFG-	FOOD AND KINDRED PRODUCTS, EXCEPT MEAT PRODUCTS LUMBER, WOOD AND PAPER PRODUCTS STONE, CLAY, GLASS, AND CONCRETE PRODUCTS MACHINERY, EXCEPT ELECTRICAL MISCELLANEOUS MANUFACTURING TOT. MANUFACTURING	7	637,010	58,651	0.010.40
4100	LOCAL AND HIGHWAY PASSENGER TRANSPORTATION	, 5	-	-	3,079.19
4200 4810 4900	MOTOR FREIGHT TRANS., WAREHOUSING, TRANS. SERVICES TELEPHONE AND TELEGRAPH COMMUNICATIONS ELECTRIC WATER AND SANITARY SERVICE UTILITIES	15 17 3	281,856 468,590 130,130 1,217,660	487 31,188 107,509 1,186,905	25.57 1,600.68 5,644.20 62,312.52
4920 TCU-	GAS UTILITIES TOT. TRANSPORTATION, COMMUNICATIONS AND UTILITIES	9 49	44,604 2,142,840	42,218 1,368,307	2,216.43 71,799.40
5090 WHSL	MISCELLANEOUS WHOLESALERS TOT. WHOLESALE TRADE				
5252 5300 5310 5540 5700	FARM EQUIPMENT DEALERS GENERAL MERCHANDISE, EXCEPT DEPARTMENT STORES DEPARTMENT STORES GASOLINE SERVICE STATIONS FURNITURE, HOME FURNISHINGS AND APPLIANCE STORES				
5990 RETL	MISCELLANEOUS RETAILERS TOT. RETAIL TRADE	20 27	35,233 99,147	14,840 37,620	778.98 1,974.93
7200	PERSONAL SERVICES				
7300 7600	MISCELLANEOUS BUSINESS SERVICES MISCELLANEOUS REPAIR SERVICES	7 3	120,928 34,818	29,965 34,818	1,573.16 1,827.94
7900 8900 8910	AMUSEMENT AND RECREATION SERVICES MISCELLANEOUS SERVICES ENGINEERING AND ARCHITECTURAL SERVICES	19	126,586	116,482	6,115.33

PAGE 262 RUN DATE: 10/09/98 RUN NUMBER: 249.00

\* MONTHLY \* \* EDITED \*

# BUSINESS ACTIVITY REPORTED IN SEPTEMBER, 1998

LOCATION : 11-011 RMDR ROOSEVELT CNTY

SIC CODE		ND. TAX RETURNS	TOTAL REPORTED GROSS RECEIPTS	TAXABLE GROSS RECEIPTS	REPORTED TAX DUE
SERV	TOT. SERVICES	32	290,031	188,964	9,920.61
тот-	TOTAL FOR ALL INDUSTRIES IN THIS LOCATION	149	3,894,539	1,934,322	101,515,10
TEL-	INTERSTATE TELECOMMUNICATIONS	11	20, 196	20, 196	858.31

PAGE 263 RUN DATE: 10/09/98 RUN NUMBER: 249.00

\* MONTHLY \* \* EDITED \*

EDITED \*

LOCATION	:	29-120	BERNALILLO

SIC CODE		NO. TAX RETURNS	TOTAL REPORTED GROSS RECEIPTS	TAXABLE GROSS RECEIPTS	REPORTED TAX DUE
1094 MINE	URANIUM TOT. MINING				
1500 1610 1700 CONS	GENERAL BUILDING CONTRACTORS HIGHWAY CONTRACTORS SPECIAL TRADE CONTRACTORS TOT. CONTRACT CONSTRUCTION	26 34	377,864 563,264	195,878 329,472	11,997.58 20,180.20
2400 2900 3200 3400 3500 3600	LUMBER, WOOD AND PAPER PRODUCTS PETROLEUM REFINING AND RELATED INDUSTRIES STONE, CLAY, GLASS, AND CONCRETE PRODUCTS PRIMARY METAL INDUST., FABRICATED METAL PRODUCTS MACHINERY, EXCEPT ELECTRICAL ELECTRICAL MACHINERY,EQUIPMENT AND SUPPLIES	o	81-	81-	4.98-
3900 MFG-	MISCELLANEOUS MANUFACTURING TOT. MANUFACTURING	13 20	1,065,976 2,741,117	37,164 215,775	2,276.29 13,216.24
4200 4810 4900	MOTOR FREIGHT TRANS., WAREHOUSING, TRANS. SERVICES TELEPHONE AND TELEGRAPH COMMUNICATIONS ELECTRIC WATER AND SANITARY SERVICE UTILITIES	19	192,405	187,779	11,501.50
4920 TCU-	GAS UTILITIES TOT. TRANSPORTATION, COMMUNICATIONS AND UTILITIES	7 29	66,216 640,334	38,994 569,202	2,388.40 34,863.62
5040 5070	GROCERIES AND RELATED PRODUCTS HARDWARE, PLUMBING AND HEATING EQUIP. AND SUPPLIES				
5080	MACHINERY, EQUIPMENT AND SUPPLIES	3	632	53	3.26
5090 WHSL	MISCELLANEOUS WHOLESALERS TOT. WHOLESALE TRADE	11 17	349,307 355,235	99,807 99,940	6,113.22 6,121.36
5251	HARDWARE STORES				
5300 5310	GENERAL MERCHANDISE, EXCEPT DEPARTMENT STORES DEPARTMENT STORES	5	178,492	129,309	7,920.19
5400	RETAIL FOOD STORES	З	413,269	369,603	22,638.17
5540 5599	GASOLINE SERVICE STATIONS MISCELLANEOUS VEHICLE AND AUTO ACCESSORY DEALERS	3	214,106	196,562	12,039.45
5600 5700	APPAREL AND ACCESSORY STORES FURNITURE, HOME FURNISHINGS AND APPLIANCE STORES	3	49,324	48,447	2,967.37
5800 5813 5910	EATING AND DRINKING PLACES LIQUOR DISPENSERS - BY THE DRINK DRUG AND PROPRIETARY STORES	9 7	580,982 129,104	579,656 123,923	35,503.96 7,590.25
5990 RETL	MISCELLANEOUS RETAILERS TOT. RETAIL TRADE	32 69	178,744 1,998,779	142,986 1,790,865	8,757.92 109,690.47

## TAXATION AND REVENUE DEPARTMENT STATE OF NEW MEXICO COMBINED REVENUE SYSTEM ANALYSIS OF GROSS RECEIPTS TAX BY STANDARD INDUSTRIAL CLASSIFICATION

\* MONTHLY \* \* EDITED \*

# BUSINESS ACTIVITY REPORTED IN SEPTEMBER, 1998

\_

RUN DATE: 10/09/98

RUN NUMBER: 249.00

PAGE 264

LOCATION : 29-120 BERNALILLO

SIC CODE		NO. TAX RETURNS	TOTAL REPORTED GROSS RECEIPTS	TAXABLE GROSS RECEIPTS	REPORTED TAX DUE
6000 6100 6200 6510 6550 FIRE	BANKS CREDIT AGENCIES, EXCEPT BANKS AND S-AND-L ASSOC. SECUTY. AND COMDTY. BROKERS, DELRS., EXCGS., SERV. REAL EST. OPER-LESR-AGT., ETC., AND TITLE ABSTRACT REAL ESTATE SUBDIVIDERS AND DEVELOPERS TOT. FINANCE, INSURANCE AND REAL ESTATE				
7000 7200 7300 7500 7600 8010 8100 8200	HOTELS, MOTELS, TRAILER PARKS AND OTHER LODGING PERSONAL SERVICES MISCELLANEOUS BUSINESS SERVICES AUTOMOBILE RENTAL, REPAIR AND OTHER SERVICES MISCELLANEOUS REPAIR SERVICES PHYSICIANS, DENTISTS AND OTHERS LEGAL SERVICES EDUCATIONAL SERVICES	12 13 6	71,828 121,775 71,294	71,828 120,117 66,348	4,399.45 7,357.17 4,063.82
8600 8900 SERV	NONPROFIT MEMBERSHIP ORGANIZATIONS MISCELLANEOUS SERVICES TOT. SERVICES	34 74	56,448 427,460	54,396 418,292	3,331.74 25,620.39
9999	NONCLASSIFIABLE ESTABLISHMENTS - (SERVICES)				
тот-	TOTAL FOR ALL INDUSTRIES IN THIS LOCATION	257	6,951,427	3,638,053	222,830.83
TEL-	INTERSTATE TELECOMMUNICATIONS	13	37,299	37,001	1,572.57

\* MONTHLY \* \* EDITED \*

# BUSINESS ACTIVITY REPORTED IN SEPTEMBER, 1998

## LOCATION : 29-217 JEMEZ SPRINGS

SIC CODE		NO. TAX RETURNS	TOTAL REPORTED GROSS RECEIPTS	TAXABLE GROSS RECEIPTS	REPORTED TAX DUE
1500 1700 CONS	GENERAL BUILDING CONTRACTORS SPECIAL TRADE CONTRACTORS TOT. CONTRACT CONSTRUCTION	12	30,846	16,242	1,004.98
3600 MFG-	ELECTRICAL MACHINERY,EQUIPMENT AND SUPPLIES TOT. MANUFACTURING				
4810 4900 TCU-	TELEPHONE AND TELEGRAPH COMMUNICATIONS ELECTRIC WATER AND SANITARY SERVICE UTILITIES TOT. TRANSPORTATION, COMMUNICATIONS AND UTILITIES	14	37,611	31,796	1,967.39
5090 WHSL	MISCELLANEOUS WHOLESALERS Tot. Wholesale trade				
5300 5400 5592 5600 5700 5800 5990 RETL	GENERAL MERCHANDISE, EXCEPT DEPARTMENT STORES RETAIL FOOD STORES MOBILE HOME DEALERS APPAREL AND ACCESSORY STORES FURNITURE, HOME FURNISHINGS AND APPLIANCE STORES EATING AND DRINKING PLACES MISCELLANEOUS RETAILERS TOT. RETAIL TRADE	13 22	107,513 44,024 169,790	107,513 44,024 156,497	6,652.38 2,724.02 9,683.27
7000 7300 7500 8600 8900 SERV	HOTELS, MOTELS, TRAILER PARKS AND OTHER LODGING MISCELLANEOUS BUSINESS SERVICES AUTOMOBILE RENTAL, REPAIR AND OTHER SERVICES NONPROFIT MEMBERSHIP ORGANIZATIONS MISCELLANEOUS SERVICES TOT. SERVICES	6 11	1,409 43,492	1,409 13,417	* 87.16 830.20
TOT-	TOTAL FOR ALL INDUSTRIES IN THIS LOCATION	62	282,369	218,484	13,518.70
TEL-	INTERSTATE TELECOMMUNICATIONS	7	3,616	* 3,506	149.00

# JRT ND. OBO TAXATION AND REVENUE DEPARTMENT STATE OF NEW MEXICO COMBINED REVENUE SYSTEM \* EDITED \* ANALYSIS OF GROSS RECEIPTS TAX BY STANDARD INDUSTRIAL CLASSIFICATION

# BUSINESS ACTIVITY REPORTED IN SEPTEMBER, 1998

PAGE 266

RUN DATE: 10/09/98

RUN NUMBER: 249.00

LOCATION : 29-311

CUBA

SIC CODE		NO. TAX RETURNS	TOTAL REPORTED GROSS RECEIPTS	TAXABLE GROSS RECEIPTS	REPORTED TAX DUE
1500 1700 CONS	GENERAL BUILDING CONTRACTDRS SPECIAL TRADE CONTRACTORS TOT. CONTRACT CONSTRUCTION	3 6 9	24,000 53,006 77,006	6,000 10,433 16,433	363.75 632.48 996.23
2900 3600 MFG-	PETROLEUM REFINING AND RELATED INDUSTRIES ELECTRICAL MACHINERY,EQUIPMENT AND SUPPLIES TOT. MANUFACTURING				000.20
4200 4810 4900 4920	MOTOR FREIGHT TRANS., WAREHOUSING, TRANS. SERVICES TELEPHONE AND TELEGRAPH COMMUNICATIONS ELECTRIC WATER AND SANITARY SERVICE UTILITIES GAS UTILITIES	18	37,090	30,596	1,854.87
TCU-	TOT. TRANSPORTATION, COMMUNICATIONS AND UTILITIES	7 29	11,282 116,281	9,807 93,323	594.56 5,657.72
5040 5080 5090 WHSL	GROCERIES AND RELATED PRODUCTS MACHINERY, EQUIPMENT AND SUPPLIES MISCELLANEOUS WHOLESALERS TOT. WHOLESALE TRADE	3	281	161-	9.76-
5200 5251	BUILDING MATERIALS HARDWARE STORES	6	70,086	161-	9.76-
5300 5400 5540 5599 5700	GENERAL MERCHANDISE, EXCEPT DEPARTMENT STORES RETAIL FOOD STORES GASOLINE SERVICE STATIONS MISCELLANEOUS VEHICLE AND AUTO ACCESSORY DEALERS FURNITURE, HOME FURNISHINGS AND APPLIANCE STORES	4 5	177,272 173,902	126,148 126,409	7,647.74 7,663.57
5800 5813 5990	LIQUOR DISPENSERS - BY THE DRINK	6	128,429	128,429	7,786.02
RETL	MISCELLANEOUS RETAILERS TOT. RETAIL TRADE	15 38	28,943 837,882	27,846 663,325	1,688.16 40,214.05
6000 FIRE	BANKS TOT. FINANCE, INSURANCE AND REAL ESTATE				
7000 7200 7500	HOTELS, MOTELS, TRAILER PARKS AND OTHER LODGING PERSONAL SERVICES			*	
8010 8900	AUTOMOBILE RENTAL, REPAIR AND OTHER SERVICES PHYSICIANS, DENTISTS AND OTHERS	6	68,257	65,877	3,993.80
SERV	MISCELLANEOUS SERVICES TOT. SERVICES	8 19	13,207 135,400	9,680 129,494	586.87 7,850.57
9393	LOCAL GOVERNMENT - MUNICIPALITIES				

REPORT NO. 08	0	080	NO.	REPORT	
---------------	---	-----	-----	--------	--

\* MONTHLY \* \* EDITED \*

LOCATION :	29-311 CUBA				
SIC CODE		ND. TAX RETURNS	TOTAL REPORTED GROSS RECEIPTS	TAXABLE GROSS RECEIPTS	REPORTED TAX DUE
GOVT TOT	. GOVERNMENT				
τοτ- τοτ	AL FOR ALL INDUSTRIES IN THIS LOCATION	106	1,284,782	947,863	57,464.20
TEL- INT	ERSTATE TELECOMMUNICATIONS	10	1,420	1,374	58.37

PAGE 268 RUN DATE: 10/09/98 RUN NUMBER: 249.00

\* MONTHLY \* \* EDITED \*

# BUSINESS ACTIVITY REPORTED IN SEPTEMBER, 1998

LOCATION : 29-409 SAN YSIDRO

SIC CODE		ND. TAX RETURNS	TOTAL REPORTED GROSS RECEIPTS	TAXABLE GROSS RECEIPTS	REPORTED TAX DUE
1500 1620 1700 CDNS	GENERAL BUILDING CONTRACTORS NON-BUILDING HEAVY CONTRACTORS, EXCEPT HIGHWAY SPECIAL TRADE CONTRACTORS TOT. CONTRACT CONSTRUCTION	4 7	46,980 182,769	46,980 69,875	2,818.80 4,192.52
2900 3900 MFG-	PETROLEUM REFINING AND RELATED INDUSTRIES MISCELLANEOUS MANUFACTURING TOT. MANUFACTURING				
4810 4900 TCU-	TELEPHONE AND TELEGRAPH COMMUNICATIONS ELECTRIC WATER AND SANITARY SERVICE UTILITIES TOT. TRANSPORTATION, COMMUNICATIONS AND UTILITIES	12	28,101	24,553	1,473.16
5080 WHSL	MACHINERY, EQUIPMENT AND SUPPLIES Tot. WHOLESALE TRADE				
5300 5540 5800 5990 RETL	GENERAL MERCHANDISE, EXCEPT DEPARTMENT STORES GASOLINE SERVICE STATIONS EATING AND DRINKING PLACES MISCELLANEOUS RETAILERS TOT. RETAIL TRADE	3 8	5,091 276,889	5,091 236,660	305.46 14,199.60
8060 8900 SERV	HOSPITALS AND OTHER HEALTH SERVICES MISCELLANEOUS SERVICES TOT. SERVICES	3	25,187	24,637	1,478.22
тот-	TOTAL FOR ALL INDUSTRIES IN THIS LOCATION	35	518,407	360,635	21,638.07
TEL-	INTERSTATE TELECOMMUNICATIONS	7	741	717	30.47

#### TAXATION AND REVENUE DEPARTMENT STATE OF NEW MEXICO COMBINED REVENUE SYSTEM ANALYSIS OF GROSS RECEIPTS TAX BY STANDARD INDUSTRIAL CLASSIFICATION

\* MONTHLY \* \* EDITED \*

LOCATION	:	29-504	CORRALES
SIC			

SIC CODE		NO. TAX RETURNS	TOTAL REPORTED GROSS RECEIPTS	TAXABLE GROSS RECEIPTS	REPORTED TAX DUE
0100 0700 AGRI	AGRICULTURAL PRODUCTION AGRICULTURAL SERVICES TOT. AGRICULTURE				
1094 MINE	URANIUM Tot. Mining				
1500 1620 1700 CONS	GENERAL BUILDING CONTRACTORS NON-BUILDING HEAVY CONTRACTORS, EXCEPT HIGHWAY SPECIAL TRADE CONTRACTORS TOT. CONTRACT CONSTRUCTION	45 64	245,347 601,468	152,326 289,775	9,329.98 17,748.72
2400 2700	LUMBER, WOOD AND PAPER PRODUCTS PRINTING AND PUBLISHING				
3200 3600	STONE, CLAY, GLASS, AND CONCRETE PRODUCTS ELECTRICAL MACHINERY,EQUIPMENT AND SUPPLIES	4	9,467	9,429	577.51
3900	MISCELLANEOUS MANUFACTURING	5	53,382	14,748	903.30
MFG-	TOT. MANUFACTURING	15	105,230	57,340	3,512.09
4100	LOCAL AND HIGHWAY PASSENGER TRANSPORTATION				
4810 4900 4920	TELEPHONE AND TELEGRAPH COMMUNICATIONS ELECTRIC WATER AND SANITARY SERVICE UTILITIES GAS UTILITIES	16	172,962	172,983	10,595.20
4920 TCU-	TOT. TRANSPORTATION, COMMUNICATIONS AND UTILITIES	25	537,762	525,359	32,178.26
5080	MACHINERY, EQUIPMENT AND SUPPLIES	4	1,739	1,670	102.29
5090	MISCELLANEOUS WHOLESALERS	5	103,659	22,254	1,363,06
WHSL	TOT. WHOLESALE TRADE	9	105,397	23,924	1,465.35
5300 5400	GENERAL MERCHANDISE, EXCEPT DEPARTMENT STORES RETAIL FOOD STORES	5	8,430	8,427	516.16
5600	APPAREL AND ACCESSORY STORES	3	6,729	6,729	412.12
5800	EATING AND DRINKING PLACES	4	179,000	172,119	10,542.32
5813	LIQUOR DISPENSERS - BY THE DRINK	<i></i>			10 150 00
5990	MISCELLANEOUS RETAILERS	26	846,923	758,431	46,453.92
RETL	TOT. RETAIL TRADE	43	1,123,132	1,019,272	62,430.43
6000	BANKS				
6510 FIRE	REAL EST. OPER-LESR-AGT., ETC., AND TITLE ABSTRACT TOT. FINANCE, INSURANCE AND REAL ESTATE	4	17,492	16,298	998.25
7000	HOTELS, MOTELS, TRAILER PARKS AND OTHER LODGING				
7200	PERSONAL SERVICES	6	16,520	16,520	1,011.88
7300	MISCELLANEOUS BUSINESS SERVICES	27	332,610	126,083	7,722.58

PAGE 270 RUN DATE: 10/09/98 RUN NUMBER: 249.00

\* MONTHLY \* \* EDITED \*

# BUSINESS ACTIVITY REPORTED IN SEPTEMBER, 1998

LOCATION : 29-504 CORRALES

SIC CODE		ND. TAX Returns	TOTAL REPORTED GROSS RECEIPTS	TAXABLE GROSS RECEIPTS	REPORTED TAX DUE
7500 7600 7800 8010	AUTOMOBILE RENTAL, REPAIR AND OTHER SERVICES MISCELLANEOUS REPAIR SERVICES MOTION PICTURE THEATERS AND PRODUCTION PHYSICIANS, DENTISTS AND OTHERS	4	49,754	47,407	2,903.69
8060	HOSPITALS AND OTHER HEALTH SERVICES	3	58,002	57,703	3,534.32
8100	LEGAL SERVICES	5	51,131	47,559	2,913.00
8900	MISCELLANEOUS SERVICES	32	129,810	110,089	6,742.94
8910	ENGINEERING AND ARCHITECTURAL SERVICES				
SERV	TOT. SERVICES	84	852,389	431,199	26,410.92
9999	NONCLASSIFIABLE ESTABLISHMENTS ~ (SERVICES)	4	41,266	o	0.00
тот-	TOTAL FOR ALL INDUSTRIES IN THIS LOCATION	252	3,426,950	2,405,005	147,306.63
TEL-	INTERSTATE TELECOMMUNICATIONS	14	40,043	40,053	1,702.23

PAGE 271 RUN DATE: 10/09/98 RUN NUMBER: 249.00

\* MONTHLY \*

\* EDITED \*

# BUSINESS ACTIVITY REPORTED IN SEPTEMBER, 1998

LOCATION : 29-524 RIO RANCHO

SIC CODE		NO. TAX RETURNS	TOTAL REPORTED GROSS RECEIPTS	TAXABLE GROSS RECEIPTS	REPORTED TAX DUE
0700 AGRI	AGRICULTURAL SERVICES Tot. Agriculture				
1094 MINE	URANIUM TOT. MINING				
1500 1610	GENERAL BUILDING CONTRACTORS Highway contractors Non-building heavy contractors, except highway	58	3,369,360	2,898,171	179,324.36
1620 1700 CONS	SPECIAL TRADE CONTRACTORS TOT. CONTRACT CONSTRUCTION	74 135	3,049,362 7,178,179	1,156,076 4,804,504	71,532.20 297,278.72
2700 2900	PRINTING AND PUBLISHING PETROLEUM REFINING AND RELATED INDUSTRIES STONE, CLAY, GLASS, AND CONCRETE PRODUCTS	5	203,155	114,251	7,069.25
3200 3400 3500 3600	PRIMARY METAL INDUST., FABRICATED METAL PRODUCTS Machinery, except electrical Electrical machinery,equipment and supplies	3 3	256,602 277,927	89,657 11,391	5,547.50 704.81
3670 3800 3900 MFG-	ELECTRONIC COMPONENTS AND ACCESSORIES PROF., SCIENTIF., OPTIC., OTHER PRECIS. INSTRUMTS. MISCELLANEOUS MANUFACTURING TOT. MANUFACTURING	3 24 44	407,925 2,076,240 5,114,618	226,640 444,844 1,181,832	14,023.35 27,524.70 73,125.86
4100 4200 4810 4900 4920 TCU-	LOCAL AND HIGHWAY PASSENGER TRANSPORTATION MOTOR FREIGHT TRANS., WAREHOUSING, TRANS. SERVICES TELEPHONE AND TELEGRAPH COMMUNICATIONS ELECTRIC WATER AND SANITARY SERVICE UTILITIES GAS UTILITIES TOT. TRANSPORTATION, COMMUNICATIONS AND UTILITIES				
5010 5020	MOTOR VEHICLES AND AUTOMOTIVE EQUIPMENT DRUGS, CHEMICALS AND ALLIED PRODUCTS	З	167,791	98,960	6,123.18
5040 5060 5070 5080 5090 5092 WHSL	GROCERIES AND RELATED PRODUCTS ELECTRICAL GOODS AND HOUSEHOLD APPLIANCES HARDWARE, PLUMBING AND HEATING EQUIP. AND SUPPLIES MACHINERY, EQUIPMENT AND SUPPLIES MISCELLANEOUS WHOLESALERS PETROLEUM AND PETROLEUM PRODUCTS TOT. WHOLESALE TRADE	12 3 5 24 4 55	1,027,906 358,024 50,632 755,367 153,116 2,517,734	398,596 58,598 49,934 231,756 138,888 980,007	24,663.11 3,625.77 3,089.66 14,339.90 8,593.69 60,637.94
5200 5251 5300 5310	BUILDING MATERIALS HARDWARE STORES GENERAL MERCHANDISE, EXCEPT DEPARTMENT STORES DEPARTMENT STORES	3 9	91,505 140,037	38,805 137,364	2,401.07 8,499.41

# BUSINESS ACTIVITY REPORTED IN SEPTEMBER, 1998

LOCATION : 29-524 RIO RANCHO

SIC CODE		NO. TAX RETURNS	TOTAL REPORTED GROSS RECEIPTS	TAXABLE GROSS RECEIPTS	REPORTED TAX DUE
5400	RETAIL FOOD STORES	9	4,366,108	4,169,887	258,011.79
5540	GASOLINE SERVICE STATIONS	õ	229,221	218,452	13,516.68
5599		5			
5600	MISCELLANEOUS VEHICLE AND AUTO ACCESSORY DEALERS APPAREL AND ACCESSORY STORES	5	415,010	376,901	23,320.73
5700	FURNITURE, HOME FURNISHINGS AND APPLIANCE STORES	5	29,737	27,317	1,690.25
5800	EATING AND DRINKING PLACES	24	1,338,720	1,335,492	82,633.63
5813	LIQUOR DISPENSERS - BY THE DRINK	4	236,141	229,244	14, 184, 48
5910	DRUG AND PROPRIETARY STORES	4	6,359,577	1,402,387	86,772.71
5920	PACKAGE LIQUOR STORES	4	8,358,577	1,402,387	00,772.71
5990	MISCELLANEOUS RETAILERS	103	4,099,138	3,605,627	223,098.08
RETL	TOT. RETAIL TRADE	178	18,762,768	12,977,948	803,010.43
NLIL	TOT. RETAIL TRADE	178	18,702,708	12, 377, 348	803,010.43
6000 6200	BANKS SECUTY. AND COMDTY. BROKERS, DELRS., EXCGS., SERV.	8	250,858	183,539	11,356.49
6300	INSURANCE AGENTS, CARRIERS, BROKERS AND SERVICES				
6510	REAL EST. OPER-LESR-AGT., ETC., AND TITLE ABSTRACT	30	353,854	242,994	15,035.21
6550	REAL ESTATE SUBDIVIDERS AND DEVELOPERS			-	
6700	HOLDING AND OTHER INVESTMENT COMPANIES				
FIRE	TOT. FINANCE, INSURANCE AND REAL ESTATE	44	2,905,587	2,727,408	168,758.37
7000	HOTELS, MOTELS, TRAILER PARKS AND OTHER LODGING	3	54,635	54,635	3,380.54
7200	PERSONAL SERVICES	51	634,521	599,184	37,074.54
7300	MISCELLANEOUS BUSINESS SERVICES	64	2,551,697	1,866,967	115,518.58
7500	AUTOMOBILE RENTAL, REPAIR AND OTHER SERVICES	18	370,018	285,469	17,663.40
7600	MISCELLANEOUS REPAIR SERVICES	19			
7800	MOTION PICTURE THEATERS AND PRODUCTION	19	166,244	78,505	4,857.52
7900	AMUSEMENT AND RECREATION SERVICES	9	678,713	666,342	41,229.88
8010	PHYSICIANS, DENTISTS AND OTHERS	24	808,500	807,505	49,964.40
8060	HOSPITALS AND OTHER HEALTH SERVICES	27	462,704	412,174	25,503.29
8100	LEGAL SERVICES	10	112,394	108,572	6,717.87
8200	EDUCATIONAL SERVICES	10	112,334	108,372	0,717.87
8600	NONPROFIT MEMBERSHIP ORGANIZATIONS				
8900	MISCELLANEOUS SERVICES	129	2,377,898	1,358,512	84,057.98
8910	ENGINEERING AND ARCHITECTURAL SERVICES	5	83,377	79,236	
SERV	TOT. SERVICES	344	8,505,710		4,902.75
SERV	IUI. SERVICES	344	8,505,710	6,343,000	392,473.15
TOT-	TOTAL FOR ALL INDUSTRIES IN THIS LOCATION	841	51,328,920	34,892,112	2,158,949.41
TEL-	INTERSTATE TELECOMMUNICATIONS	16	221,405	221,405	9,409.71

\* MONTHLY \*

\* EDITED \*

# BUSINESS ACTIVITY REPORTED IN SEPTEMBER, 1998

# LOCATION : 29-029 RMDR SANDOVAL CNTY

SIC CODE		NO. TAX RETURNS	TOTAL REPORTED GROSS RECEIPTS	TAXABLE GROSS RECEIPTS	REPORTED TAX DUE
0100 0800 AGRI	AGRICULTURAL PRODUCTION FORESTRY AND FISHERIES TOT. AGRICULTURE				
1094	URANIUM				
1381 1389	OIL AND GAS WELL DRILLING OIL AND GAS FIELD SERVICES, EXCEPT DRILLING	0	294-	294-	16.53-
MINE	TOT. MINING	5	129,706	128,591	7,233.25
1500	GENERAL BUILDING CONTRACTORS	57	3,955,137	3,563,624	200,453.83
1610	HIGHWAY CONTRACTORS	5	340,471	199,255	11,208.10
1620	NON-BUILDING HEAVY CONTRACTORS, EXCEPT HIGHWAY	5	1,185,053	1,185,053	66,659.25
1700	SPECIAL TRADE CONTRACTORS	50	2,144,656	1,665,500	93,684.34
CONS	TOT. CONTRACT CONSTRUCTION	117	7,625,318	6,613,432	372,005.52
2400	LUMBER, WOOD AND PAPER PRODUCTS				
3200	STONE, CLAY, GLASS, AND CONCRETE PRODUCTS				
3400	PRIMARY METAL INDUST., FABRICATED METAL PRODUCTS				
3500	MACHINERY, EXCEPT ELECTRICAL				
3600	ELECTRICAL MACHINERY, EQUIPMENT AND SUPPLIES	3	586	181	10.18
3670	ELECTRONIC COMPONENTS AND ACCESSORIES				
3800	PROF., SCIENTIF., OPTIC., OTHER PRECIS. INSTRUMTS.				
3900	MISCELLANEOUS MANUFACTURING	9	435,928	143,192	8,054.57
MFG-	TOT. MANUFACTURING	20	1,046,883	191,583	10,776.56
4100	LOCAL AND HIGHWAY PASSENGER TRANSPORTATION				
4200	MOTOR FREIGHT TRANS., WAREHOUSING, TRANS. SERVICES				
4810	TELEPHONE AND TELEGRAPH COMMUNICATIONS	28	415,409	407,888	22,943.72
4900	ELECTRIC WATER AND SANITARY SERVICE UTILITIES		751,299	594,590	33,445.70
4920	GAS UTILITIES	ż	49,226	38,127	2,144.66
TCU-	TOT. TRANSPORTATION, COMMUNICATIONS AND UTILITIES	48	1,291,000	1,064,481	59,877.06
•			1,201,000	,,,,,,,,,,,,,,,,,,,,,,,,,,,,,,,,,,,,,,,	00,077700
5020	DRUGS, CHEMICALS AND ALLIED PRODUCTS				
5040	GROCERIES AND RELATED PRODUCTS				
5070	HARDWARE, PLUMBING AND HEATING EQUIP. AND SUPPLIES				
5080	MACHINERY, EQUIPMENT AND SUPPLIES	3	199	27	1.53
5090	MISCELLANEOUS WHOLESALERS	16	149,911	75,100	4,224.38
5092	PETROLEUM AND PETROLEUM PRODUCTS	.0	140,011	,,,,,,,,,,,,,,,,,,,,,,,,,,,,,,,,,,,,,,,	4,224.00
WHSL	TOT. WHOLESALE TRADE	25	431,027	95,971	5,398.33
5300 5310	GENERAL MERCHANDISE, EXCEPT DEPARTMENT STORES DEPARTMENT STORES	5	32,347	23,754	1,336.19
5400	RETAIL FOOD STORES	5	160 060	150 776	8 E00 CE
5540	GASOLINE SERVICE STATIONS	5	168,868	152,776	8,593.65
5540	GASULINE SERVICE STATIONS	4	35,252	29,628	1,666.59

\* MONTHLY \* \* EDITED \*

# BUSINESS ACTIVITY REPORTED IN SEPTEMBER, 1998

LOCATION : 29-029 RMDR SANDOVAL CNTY

SIC CODE		NO. TAX Returns	TOTAL REPORTED GROSS RECEIPTS	TAXABLE GROSS RECEIPTS	REPORTED TAX DUE
5592 5700 5800 5813 5920	MOBILE HOME DEALERS FURNITURE, HOME FURNISHINGS AND APPLIANCE STORES EATING AND DRINKING PLACES LIQUOR DISPENSERS - BY THE DRINK PACKAGE LIQUOR STORES	5 4	28,978 3,980	28,628 3,980	1,610.34 223.89
5990 RETL	MISCELLANEOUS RETAILERS TOT. RETAIL TRADE	43 71	21,837,253 22,133,766	1,113,392 1,355,523	62,628.31 76,248.21
6000 6200 6510	BANKS SECUTY. AND COMDTY. BROKERS, DELRS., EXCGS., SERV. REAL EST. OPER-LESR-AGT., ETC., AND TITLE ABSTRACT	11	220 744	240, 207	
6550	REAL ESTATE SUBDIVIDERS AND DEVELOPERS		239,744	219,387	12,340.50
FIRE	TOT. FINANCE, INSURANCE AND REAL ESTATE	16	262,711	236,042	13,277.38
7000 7200 7300 7391 7500 8010 8060 8100	HOTELS, MOTELS, TRAILER PARKS AND OTHER LODGING PERSONAL SERVICES MISCELLANEOUS BUSINESS SERVICES COMMERCIAL RESEARCH AND DEVELOPMENT LABORATORIES AUTOMOBILE RENTAL, REPAIR AND OTHER SERVICES PHYSICIANS, DENTISTS AND OTHERS HOSPITALS AND OTHER HEALTH SERVICES LEGAL SERVICES	5 10 29	67,236 29,680 730,433	67,236 28,096 623,410	3,781.99 1,580.38 35,066.82
8200 8900 8910 SERV	EDUCATIONAL SERVICES MISCELLANEOUS SERVICES ENGINEERING AND ARCHITECTURAL SERVICES TOT. SERVICES	67 25 144	988,282 2,759,006 4,602,810	585,324 2,740,458 4,066,514	32,921.46 154,146.23 228,733.90
9999	NONCLASSIFIABLE ESTABLISHMENTS - (SERVICES)				
тот-	TOTAL FOR ALL INDUSTRIES IN THIS LOCATION	449	37,583,671	13,767,708	774,426.07
TEL-	INTERSTATE TELECOMMUNICATIONS	17	71,226	71,192	3,025.66

PAGE 274 RUN DATE: 10/09/98 RUN NUMBER: 249.00

\* MONTHLY \* \* EDITED \*

BUSINESS ACTIVITY REPORTED IN SEPTEMBER, 1998

LOCATION : 16-121 FARMINGTON

SIC		NO. TAX	TOTAL REPORTED	TAXABLE	REPORTED
CODE		RETURNS	GROSS RECEIPTS	GROSS RECEIPTS	TAX DUE
0100 0700 AGRI	AGRICULTURAL PRODUCTION Agricultural services Tot. Agriculture	8	236,853	187,558	11,136.26
1381	OIL AND GAS WELL DRILLING	7	186,621	186,621	11,080.59
1389	OIL AND GAS FIELD SERVICES, EXCEPT DRILLING	43	5,330,323	5,026,763	298,464.05
MINE	TOT. MINING	50	5,516,943	5,213,383	309,544.64
1500 1610 1620	GENERAL BUILDING CONTRACTORS HIGHWAY CONTRACTORS NON-BUILDING HEAVY CONTRACTORS, EXCEPT HIGHWAY	87	4,185,869	3,404,043	202,098.42
1700	SPECIAL TRADE CONTRACTORS	96	4,821,118	2,385,475	141,637.59
CONS	TOT. CONTRACT CONSTRUCTION	189	9,675,281	6,392,951	379,564.83
2000 2300 2400	FOOD AND KINDRED PRODUCTS, EXCEPT MEAT PRODUCTS APPAREL AND TEXTILE MILL PRODUCTS LUMBER, WOOD AND PAPER PRODUCTS				
2700	PRINTING AND PUBLISHING	5	563,982	423,310	25,134.05
2900	PETROLEUM REFINING AND RELATED INDUSTRIES	3	1,284,321	1,258,660	74,732.91
3200	STONE, CLAY, GLASS, AND CONCRETE PRODUCTS	3	336,049	127,796	7,587.90
3400 3500 3600	PRIMARY METAL INDUST., FABRICATED METAL PRODUCTS MACHINERY, EXCEPT ELECTRICAL ELECTRICAL MACHINERY, EQUIPMENT AND SUPPLIES	5 4 5	69,819 1,480,794	21,588 706,712	1,281.77 41,961.00
3670 3700 3800	ELECTRONIC COMPONENTS AND ACCESSORIES TRANSPORTATION EQUIPMENT PROF., SCIENTIF., OPTIC., OTHER PRECIS. INSTRUMTS.				
3900	MISCELLANEOUS MANUFACTURING	20	718,779	214,028	12,707.94
MFG-	TOT. MANUFACTURING	51	5,164,798	2,868,806	170,335.37
4100	LOCAL AND HIGHWAY PASSENGER TRANSPORTATION	6	46,012	, .	•
4200 4500	MOTOR FREIGHT TRANS., WAREHOUSING, TRANS. SERVICES AIR TRANSPORTATION	18	443,633	46,012 293,328	2,731.94 17,416.35
4810	TELEPHONE AND TELEGRAPH COMMUNICATIONS	36	1,842,630	1,838,162	109,139.45
4830	RADIO AND TELEVISION BROADCASTING	4	337,181	196,084	11,642.51
4900 4920	ELECTRIC WATER AND SANITARY SERVICE UTILITIES GAS UTILITIES	7	374,908	355,557	21,111.17
TCU-	TOT. TRANSPORTATION, COMMUNICATIONS AND UTILITIES	75	3,975,245	3,154,446	187,293.87
5010	MOTOR VEHICLES AND AUTOMOTIVE EQUIPMENT	5	509,573	237,821	14,120.64
5020	DRUGS, CHEMICALS AND ALLIED PRODUCTS	5	374,389	248,073	14,729.34
5040	GROCERIES AND RELATED PRODUCTS	7	412,268	71,966	4,272.97
5060	ELECTRICAL GOODS AND HOUSEHOLD APPLIANCES		875,545	520,121	30,882.19
5070	HARDWARE, PLUMBING AND HEATING EQUIP. AND SUPPLIES	9	1,042,055	363,896	21,606.31
5080	MACHINERY, EQUIPMENT AND SUPPLIES	21	4,921,901	3,529,950	209,590.78

PAGE 276 RUN DATE: 10/09/98 RUN NUMBER: 249.00

\* EDITED \*

# BUSINESS ACTIVITY REPORTED IN SEPTEMBER, 1998

LOCATION : 16-121 FARMINGTON

SIC CODE		NO. TAX RETURNS	TOTAL REPORTED GROSS RECEIPTS	TAXABLE GROSS RECEIPTS	REPORTED TAX DUE
5090	MISCELLANEOUS WHOLESALERS	68	3 700 035	1 797 000	100 101 05
5092	MISCELLANEOUS WHOLESALERS PETROLEUM AND PETROLEUM PRODUCTS TOT. WHOLESALE TRADE	7	3,789,235	1,787,990	106,161.95
WHSL	TOT WHOLESALE TRADE	100	927,692	315,524	18,734.25
WHSL	TOT. WHOLESALE TRADE	126	12,852,657	7,075,342	420,098.43
5200	BUILDING MATERIALS	11	3,498,223 676,973 802,738 5,187,672 7,561,114 1,172,550 754,903 3,423,490 2,547,334 1,973,011	1,756,392	104,285.81
5251	HARDWARE STORES	11	676,973	405,135	24,054.90
5300	GENERAL MERCHANDISE, EXCEPT DEPARTMENT STORES	15	802.738	626,081	37,173.61
5310	DEPARTMENT STORES	6	5.187.672	5,047,017	299,666.65
5400	RETAIL FOOD STORES	15	7 561 114	6,444,779	382,658,76
5510	MOTOR VEHICLE DEALERS	11	1 172 550	676,113	40,144.18
5540	GASOLINE SERVICE STATIONS	7	754 903	647,388	38,438.68
5592	MOBILE HOME DEALERS	11	2 422 400	1,951,941	
5599	MISCELLANEOUS VEHICLE AND AUTO ACCESSORY DEALERS	18	0 547 004	1,951,941	115,896.51
5600	APPAREL AND ACCESSORY STORES		2,547,334	1,809,738	107,453.18
5700		25	1,375,011	1,312,302	113,547.65
	FURNITURE, HOME FURNISHINGS AND APPLIANCE STORES	19	1,532,811	1,318,388	78,279.27
5800	EATING AND DRINKING PLACES	73	4,640,363	4,452,279	264,354.07
5813	LIQUOR DISPENSERS - BY THE DRINK	7	750,735	748,746	44,456.77
5910	DRUG AND PROPRIETARY STORES	6	1,663,624 22,435,363	1,450,608	86,129.86
5990	MISCELLANEOUS RETAILERS	275	22,435,363	19,132,128	1,135,966.26
RETL	TOT. RETAIL TRADE	510	58,620,903	48,379,117	2,872,506.16
6000	BANKS	5	597,091	433,779	25,755.62
6100	CREDIT AGENCIES, EXCEPT BANKS AND S-AND-L ASSOC.	ĕ	41,509	34,084	2,023.76
6120	SAVINGS AND LOAN ASSOCIATIONS	v	41,505	54,084	2,023.78
6200	SECUTY. AND COMDTY. BROKERS, DELRS., EXCGS., SERV.	5	58,601	E9 601	2 470 40
6300	INSURANCE AGENTS, CARRIERS, BROKERS AND SERVICES	5	58,801	58,601	3,479.42
6510	REAL EST. OPER-LESR-AGT., ETC., AND TITLE ABSTRACT	31	E04 707	107 000	
6550		31	524,707	437,989	26,005.57
	REAL ESTATE SUBDIVIDERS AND DEVELOPERS	•			
6700	HOLDING AND OTHER INVESTMENT COMPANIES	_6	626,908	592,926	35,205.00
FIRE	TOT. FINANCE, INSURANCE AND REAL ESTATE	57	1,911,698	1,594,550	94,676.38
7000	HOTELS, MOTELS, TRAILER PARKS AND OTHER LODGING	26	1,580,022	1,565,816	92,970.33
7200	PERSONAL SERVICES	135	1,205,618	1,134,018	67,332.39
7300	MISCELLANEOUS BUSINESS SERVICES	120	5,428,954	4,411,759	261,948.21
7391	COMMERCIAL RESEARCH AND DEVELOPMENT LABORATORIES	120	0,420,004	4,411,755	201, 340. 21
7500	AUTOMOBILE RENTAL, REPAIR AND OTHER SERVICES	68	1,599,814	1,277,659	75 960 00
7600	MISCELLANEOUS REPAIR SERVICES	50			75,860.99
7800		50	2,138,617	1,358,245	80,645.78
7900	MOTION PICTURE THEATERS AND PRODUCTION		0.05 1.05	005 105	
	AMUSEMENT AND RECREATION SERVICES	14	225,107	225,107	13,365.73
8010	PHYSICIANS, DENTISTS AND OTHERS	100	3,413,235	3,322,909	197,297.70
8060	HOSPITALS AND OTHER HEALTH SERVICES	18	1,960,238	1,797,403	106,720.84
8100	LEGAL SERVICES	43	696,393	686,936	40,786.85
8200	EDUCATIONAL SERVICES	6	269,756	266,634	15,831.40
8600	NONPROFIT MEMBERSHIP ORGANIZATIONS				-

-

\*

\* MONTHLY \* \* EDITED \*

## BUSINESS ACTIVITY REPORTED IN SEPTEMBER, 1998

LOCATION : 16-121 FARMINGTON

SIC CODE		NO. TAX Returns	TOTAL REPORTED GROSS RECEIPTS	TAXABLE GROSS RECEIPTS	REPORTED TAX DUE
8900 8910 SERV	MISCELLANEOUS SERVICES ENGINEERING AND ARCHITECTURAL SERVICES TOT. SERVICES	218 14 815	4,674,465 465,087 24,164,131	4,066,823 296,937 20,880,115	241,467.64 17,630.64 1,239,756.83
9393 GOVT	LOCAL GOVERNMENT - MUNICIPALITIES TOT. GOVERNMENT				
9999	NONCLASSIFIABLE ESTABLISHMENTS - (SERVICES)				
тот-	TOTAL FOR ALL INDUSTRIES IN THIS LOCATION	1,887	124,347,206	97,565,240	5,792,914.28
TEL-	INTERSTATE TELECOMMUNICATIONS	21	390,587	390,389	16,591.54

#### TAXATION AND REVENUE DEPARTMENT STATE OF NEW MEXICO COMBINED REVENUE SYSTEM ANALYSIS OF GROSS RECEIPTS TAX BY STANDARD INDUSTRIAL CLASSIFICATION

PAGE 278 RUN DATE: 10/09/98 RUN NUMBER: 249.00

\* MONTHLY \* \* EDITED \*

## BUSINESS ACTIVITY REPORTED IN SEPTEMBER, 1998

LOCATION : 16-218 AZTEC

SIC CODE		NO. TAX RETURNS	TOTAL REPORTED GROSS RECEIPTS	TAXABLE GROSS RECEIPTS	REPORTED TAX DUE
0700 AGRI	AGRICULTURAL SERVICES TOT. AGRICULTURE				
1389 MINE	OIL AND GAS FIELD SERVICES, EXCEPT DRILLING TOT. MINING				
1500 1610 1620 1700 CONS	GENERAL BUILDING CONTRACTORS HIGHWAY CONTRACTORS NON-BUILDING HEAVY CONTRACTORS, EXCEPT HIGHWAY SPECIAL TRADE CONTRACTORS TOT. CONTRACT CONSTRUCTION	16 33	442,170 1,147,327	329,127 864,654	20,159.05 52,960.05
2000 2900 3400 3600 3700 MFG-	FOOD AND KINDRED PRODUCTS, EXCEPT MEAT PRODUCTS PETROLEUM REFINING AND RELATED INDUSTRIES PRIMARY METAL INDUST., FABRICATED METAL PRODUCTS ELECTRICAL MACHINERY,EQUIPMENT AND SUPPLIES TRANSPORTATION EQUIPMENT TOT. MANUFACTURING	3 10	40,609 220,175	4,280 97,767	262.18 5,988.21
4200 4810 4830 4900 4920 TCU-	MOTOR FREIGHT TRANS., WAREHOUSING, TRANS. SERVICES TELEPHONE AND TELEGRAPH COMMUNICATIONS RADIO AND TELEVISION BROADCASTING ELECTRIC WATER AND SANITARY SERVICE UTILITIES GAS UTILITIES TOT. TRANSPORTATION, COMMUNICATIONS AND UTILITIES	26 7 37	147,881 57,963 273,436	147,199 54,889 238,493	9,015.95 3,361.95 14,607.67
5020 5040 5060 5080 5090 5092	DRUGS, CHEMICALS AND ALLIED PRODUCTS GROCERIES AND RELATED PRODUCTS ELECTRICAL GOODS AND HOUSEHOLD APPLIANCES MACHINERY, EQUIPMENT AND SUPPLIES MISCELLANEOUS WHOLESALERS PETROLEUM AND PETROLEUM PRODUCTS	14	17,307	12, 155	744.48
WHSL 5200	TOT. WHOLESALE TRADE BUILDING MATERIALS	20	994,332	986,931	60,449.52
5251 5300 5310	HARDWARE STORES GENERAL MERCHANDISE, EXCEPT DEPARTMENT STORES DEPARTMENT STORES	7	41,602	* 41,572	2,546.30
5400 5510 5540	RETAIL FOOD STORES MOTOR VEHICLE DEALERS GASOLINE SERVICE STATIONS	4	1,518,529	1,470,155	90,047.02
5599 5600 5700	MISCELLANEOUS VEHICLE AND AUTO ACCESSORY DEALERS APPAREL AND ACCESSORY STORES FURNITURE, HOME FURNISHINGS AND APPLIANCE STORES	3 3	9,293 10,087	9,293 10,087	569.18 617.85

\* MONTHLY \* \* EDITED \*

# BUSINESS ACTIVITY REPORTED IN SEPTEMBER, 1998

LOCATION : 16-218 AZTEC

SIC CODE		NO. TAX RETURNS	TOTAL REPORTED GROSS RECEIPTS	TAXABLE GROSS RECEIPTS	REPORTED TAX DUE
5800 5813 5910	EATING AND DRINKING PLACES LIQUOR DISPENSERS - BY THE DRINK DRUG AND PROPRIETARY STORES	12 6	484,865 56,468	466,702 56,468	28,585.51 3,458.69
5990 RETL	MISCELLANEOUS RETAILERS TOT. RETAIL TRADE	36 80	273,455 3,276,687	138,234 2,838,135	8,466.84 173,835.80
6000 6100 6200 6300	BANKS CREDIT AGENCIES, EXCEPT BANKS AND S-AND-L ASSOC. SECUTY. AND COMDTY. BROKERS, DELRS., EXCGS., SERV. INSURANCE AGENTS, CARRIERS, BROKERS AND SERVICES	3	22,436	19,731	1,208.53
6510 6700	REAL EST. OPER-LESR-AGT., ETC., AND TITLE ABSTRACT HOLDING AND OTHER INVESTMENT COMPANIES	9	34,508	32,748	2,005.85
FIRE	TOT. FINANCE, INSURANCE AND REAL ESTATE	18	180,826	53,241	3,261.05
7000 7200 7300 7500 7600 7900 8010 8060 8100	HOTELS, MOTELS, TRAILER PARKS AND OTHER LODGING PERSONAL SERVICES MISCELLANEOUS BUSINESS SERVICES AUTOMOBILE RENTAL, REPAIR AND OTHER SERVICES MISCELLANEOUS REPAIR SERVICES AMUSEMENT AND RECREATION SERVICES PHYSICIANS, DENTISTS AND OTHERS HOSPITALS AND OTHER HEALTH SERVICES LEGAL SERVICES	4 37 24 14 5 5 4	63,176 233,782 166,987 242,311 33,846 71,926 87,852	63,176 179,461 88,023 200,759 23,022 63,609 87,852	3,869.50 10,987.33 5,391.43 12,296.50 1,410.10 3,896.03 5,380.96
8900 8910	MISCELLANEOUS SERVICES ENGINEERING AND ARCHITECTURAL SERVICES	31	423,212	339,485	20,793.48
SERV	TOT. SERVICES	128	1,361,109	1,065,514	65,258.12
9393 GOVT	LOCAL GOVERNMENT - MUNICIPALITIES TOT. GOVERNMENT				
тот-	TOTAL FOR ALL INDUSTRIES IN THIS LOCATION	331	7,750,308	6,374,542	390,436.12
TEL-	INTERSTATE TELECOMMUNICATIONS	19	119,087	119,000	5,057.51

TAXATION AND REVENUE DEPARTMENT STATE OF NEW MEXICO COMBINED REVENUE SYSTEM ANALYSIS OF GROSS RECEIPTS TAX BY STANDARD INDUSTRIAL CLASSIFICATION

PAGE 280 RUN DATE: 10/09/98 RUN NUMBER: 249.00

\* MONTHLY \*

\* EDITED \*

# BUSINESS ACTIVITY REPORTED IN SEPTEMBER, 1998

LOCATION : 16-312 BLOOMFIELD

SIC CODE		NO. TAX RETURNS	TOTAL REPORTED GROSS RECEIPTS	TAXABLE GROSS RECEIPTS	REPORTED TAX DUE
1389 MINE	OIL AND GAS FIELD SERVICES, EXCEPT DRILLING TOT. MINING				
1500 1610 1620	GENERAL BUILDING CONTRACTORS Highway contractors Non-Building Heavy contractors, except Highway	8	69,271-	176,492-	10,589.51-
1700	SPECIAL TRADE CONTRACTORS	14	270,718	227,750	13,665.00
CONS	TOT. CONTRACT CONSTRUCTION	25	277,610	56,926	3,415.54
00110		20	277,010	30,320	3,413.34
2000 2400 2900 3400	FOOD AND KINDRED PRODUCTS, EXCEPT MEAT PRODUCTS LUMBER, WOOD AND PAPER PRODUCTS PETROLEUM REFINING AND RELATED INDUSTRIES PRIMARY METAL INDUST., FABRICATED METAL PRODUCTS	7	5,700	3,700	222.00
3600	ELECTRICAL MACHINERY, EQUIPMENT AND SUPPLIES				
3900	MISCELLANEOUS MANUFACTURING	3	8,943	2,488	149.25
MFG-	TOT. MANUFACTURING	16	125,729	27,938	1,676.28
			-		
4200	MOTOR FREIGHT TRANS., WAREHOUSING, TRANS. SERVICES	3	20,590	8,326	499.54
4810	TELEPHONE AND TELEGRAPH COMMUNICATIONS	18	105,522	105,366	6,321.96
4920	GAS UTILITIES	7	51,191	49,574	2,974,43
TCU-	TOT. TRANSPORTATION, COMMUNICATIONS AND UTILITIES	28	177,303	163,265	9,795.93
5020 5040 5070	DRUGS, CHEMICALS AND ALLIED PRODUCTS GROCERIES AND RELATED PRODUCTS HARDWARE, PLUMBING AND HEATING EQUIP. AND SUPPLIES				
5090	MISCELLANEOUS WHOLESALERS	12	4,118	4,118	247.09
5092	PETROLEUM AND PETROLEUM PRODUCTS				
WHSL	TOT. WHOLESALE TRADE	17	291,278	248,261	14,895.68
5200 5300 5310	BUILDING MATERIALS GENERAL MERCHANDISE, EXCEPT DEPARTMENT STORES DEPARTMENT STORES	6	279,057	273,576	16,414.58
5400	RETAIL FOOD STORES	5	1,072,739	958,687	57,521.20
5540	GASOLINE SERVICE STATIONS	5	1,012,100	350,007	57,521.20
5592	MOBILE HOME DEALERS	3	557,660	246,286	14,777.16
5599 5600 5700	MISCELLANEOUS VEHICLE AND AUTO ACCESSORY DEALERS APPAREL AND ACCESSORY STORES FURNITURE, HOME FURNISHINGS AND APPLIANCE STORES	5	557,660	240,200	14,///.10
5800 5910 5920	EATING AND DRINKING PLACES DRUG AND PROPRIETARY STORES PACKAGE LIQUOR STORES	9	320,915	320,915	19,254.93
5990	MISCELLANEOUS RETAILERS	35	191,683	142,067	8,523.98
RETL	TOT, RETAIL TRADE	68	3,136,064	2,524,748	
RETE	TOT: RETAIL TRADE	00	3, 138,084	2,524,748	151,484.84

\* MONTHLY \* \* EDITED \*

LOCATION : 16-312 BLOOMFIEL	LOCATION	:	16-312	BLOOMFIELD
-----------------------------	----------	---	--------	------------

SIC CODE		NO. TAX RETURNS	TOTAL REPORTED GROSS RECEIPTS	TAXABLE GROSS RECEIPTS	REPORTED TAX DUE
6000 6300 6510 FIRE	BANKS INSURANCE AGENTS, CARRIERS, BROKERS AND SERVICES REAL EST. OPER-LESR-AGT., ETC., AND TITLE ABSTRACT TOT. FINANCE, INSURANCE AND REAL ESTATE	6 9	17,326 73,712	17,326 61,231	1,039.54 3,673.84
7000 7200 7500 7500 7600 7900 8010 8060 8900 SERV	HOTELS, MOTELS, TRAILER PARKS AND OTHER LODGING PERSONAL SERVICES MISCELLANEOUS BUSINESS SERVICES AUTOMOBILE RENTAL, REPAIR AND OTHER SERVICES MISCELLANEOUS REPAIR SERVICES AMUSEMENT AND RECREATION SERVICES PHYSICIANS, DENTISTS AND OTHERS HOSPITALS AND OTHER HEALTH SERVICES MISCELLANEOUS SERVICES TOT. SERVICES	14 8 4 9 6 26 72	31,471 101,298 31,709 229,314 122,980 387,960 1,216,560	31,450 101,003 21,782- 81,749 122,980 384,961 1,005,851	1,886.99 6,060.21 1,306.89- 4,904.92 7,378.82 23,097.67 60,351.05
9393 GOVT	LOCAL GOVERNMENT - MUNICIPALITIES TOT. GOVERNMENT				
9999	NONCLASSIFIABLE ESTABLISHMENTS - (SERVICES)				
тот-	TOTAL FOR ALL INDUSTRIES IN THIS LOCATION	240	5,512,309	4,263,662	255,819.74
TEL-	INTERSTATE TELECOMMUNICATIONS	16	42,092	42,092	1,788.94

PAGE 282 RUN DATE: 10/09/98 RUN NUMBER: 249.00

\* MONTHLY \* \* EDITED \*

# BUSINESS ACTIVITY REPORTED IN SEPTEMBER, 1998

LOCATION : 16-016 RMDR SAN JUAN CNTY

SIC CODE		NO. TAX RETURNS	TOTAL REPORTED GROSS RECEIPTS	TAXABLE GROSS RECEIPTS	REPORTED Tax due
0100 0700 AGRI	AGRICULTURAL PRODUCTION AGRICULTURAL SERVICES TOT. AGRICULTURE				
1200 1310 1381	COAL CRUDE PETROL., NATURAL GAS, NATURAL GAS LIQUIDS OIL AND GAS WELL DRILLING	6	14,374	10,292	578.93
1389 1400 MINE	OIL AND GAS FIELD SERVICES, EXCEPT DRILLING NONMETALLIC MINERALS, EXCEPT FUELS AND POTASH TOT. MINING	46 3 60	8,794,835 14,148 40,845,282	7,596,519 2,092 39,618,531	427,304.23 117.65 2,228,542.39
1500 1610	GENERAL BUILDING CONTRACTORS HIGHWAY CONTRACTORS	70	3,150,511	2,620,748	147,417.07
1620 1700 CONS	NON-BUILDING HEAVY CONTRACTORS, EXCEPT HIGHWAY SPECIAL TRADE CONTRACTORS TOT. CONTRACT CONSTRUCTION	66 151	6,683,061 11,889,261	5,278,660 9,308,789	289,137.24 515,832.01
2000 2400	FOOD AND KINDRED PRODUCTS, EXCEPT MEAT PRODUCTS LUMBER, WOOD AND PAPER PRODUCTS				
2900 3200 3400	PETROLEUM REFINING AND RELATED INDUSTRIES STONE, CLAY, GLASS, AND CONCRETE PRODUCTS PRIMARY METAL INDUST., FABRICATED METAL PRODUCTS	6 6	1,007,808 143,251	799,473 124,262	44,970.36 6,989.77
3600 3900 MFG-	ELECTRICAL MACHINERY,EQUIPMENT AND SUPPLIES MISCELLANEOUS MANUFACTURING TOT. MANUFACTURING	22 39	1,208,815 2,736,047	715,005 1,747,559	40,219.04 98,300.20
4100 4200	LOCAL AND HIGHWAY PASSENGER TRANSPORTATION MOTOR FREIGHT TRANS., WAREHOUSING, TRANS. SERVICES	20	2,296,192	1,231,073	69,161.42
4500 4810 4900	AIR TRANSPORTATION TELEPHONE AND TELEGRAPH COMMUNICATIONS ELECTRIC WATER AND SANITARY SERVICE UTILITIES	37 11	743,312 879,935	716,238 841,863	40,288.38 47,354.82
4920 TCU-	GAS UTILITIES TOT. TRANSPORTATION, COMMUNICATIONS AND UTILITIES	78	4,432,122	3,258,648	183,212.54
5040 5060 5070	GROCERIES AND RELATED PRODUCTS ELECTRICAL GOODS AND HOUSEHOLD APPLIANCES HARDWARE, PLUMBING AND HEATING EQUIP. AND SUPPLIES	4	16,537	15,895	894.11
5080 5090 5092 WHSL	MACHINERY, EQUIPMENT AND SUPPLIES MISCELLANEOUS WHOLESALERS PETROLEUM AND PETROLEUM PRODUCTS TOT. WHOLESALE TRADE	8 31 6 52	275,841 31,901,668 8,667,238 40,866,890	234,456 653,967 118,284 1,027,722	13,188.12 36,785.65 6,653.47 57,809.35
5200 5252	BUILDING MATERIALS FARM EQUIPMENT DEALERS	6 5	185,345 333,518	50,494 173,130	2,840.29 9,738.59

\* MONTHLY \* \* EDITED \*

#### BUSINESS ACTIVITY REPORTED IN SEPTEMBER, 1998

#### LOCATION : 16-016 RMDR SAN JUAN CNTY

SIC CODE		NO. TAX RETURNS	TOTAL REPORTED GROSS RECEIPTS	TAXABLE GROSS RECEIPTS	REPORTED TAX DUE
5300 5310	GENERAL MERCHANDISE, EXCEPT DEPARTMENT STORES DEPARTMENT STORES	15	486,609	392,317	22,067.83
5400	RETAIL FOOD STORES	15	1,510,605	538,726	30,303.33
5510	MOTOR VEHICLE DEALERS	3	38,042	22,727	1,278.38
5540	GASOLINE SERVICE STATIONS	7	891,445	879,985	49,499.13
5592	MOBILE HOME DEALERS	3	37,242	37,242	2,094.87
5599 5600	MISCELLANEOUS VEHICLE AND AUTO ACCESSORY DEALERS APPAREL AND ACCESSORY STORES	8	660,350	368,718	20,740.40
5700	FURNITURE, HOME FURNISHINGS AND APPLIANCE STORES				
5800	EATING AND DRINKING PLACES	12	132,359	74,801	4,207.53
5813	LIQUOR DISPENSERS - BY THE DRINK				
5990	MISCELLANEOUS RETAILERS	82	2,263,236	1,434,689	80,701.29
RETL	TOT. RETAIL TRADE	163	6,674,167	4,060,923	228,426.95
6000 6100 6200 6300	BANKS CREDIT AGENCIES, EXCEPT BANKS AND S-AND-L ASSOC. SECUTY. AND COMDTY. BROKERS, DELRS., EXCGS., SERV. INSURANCE AGENTS, CARRIERS, BROKERS AND SERVICES				
6510	REAL EST. OPER-LESR-AGT., ETC., AND TITLE ABSTRACT	19	192,861	192,861	10,848.45
6700	HOLDING AND OTHER INVESTMENT COMPANIES		,	· • <b>_ ;</b> • • •	
FIRE	TOT. FINANCE, INSURANCE AND REAL ESTATE	26	238,271	230,866	12,986.23
7000	HOTELS, MOTELS, TRAILER PARKS AND OTHER LODGING				
7200	PERSONAL SERVICES	22	160,535	143,421	8,067.43
7300	MISCELLANEOUS BUSINESS SERVICES	46	3,186,540	3,045,229	171,294.17
7500	AUTOMOBILE RENTAL, REPAIR AND OTHER SERVICES	24	250,012	157,999	8,887.47
7600	MISCELLANEOUS REPAIR SERVICES	22	834,909	312,859	17,598.34
7900	AMUSEMENT AND RECREATION SERVICES	13	191,431	186,877	10,511.84
8010	PHYSICIANS, DENTISTS AND OTHERS	5	102,547	102,337	5,756.44
8060	HOSPITALS AND OTHER HEALTH SERVICES	4	217,420	74,822	4,208.72
8100	LEGAL SERVICES				
8600	NONPROFIT MEMBERSHIP ORGANIZATIONS				
8900	MISCELLANEOUS SERVICES	115	9,297,971	8,456,606	475,684.13
8910	ENGINEERING AND ARCHITECTURAL SERVICES	10	732,087	595,789	33,513.14
SERV	TOT. SERVICES	266	15,040,529	13,129,709	738,546.28
9393 GOVT	LOCAL GOVERNMENT - MUNICIPALITIES TOT. GOVERNMENT				
9999	NONCLASSIFIABLE ESTABLISHMENTS - (SERVICES)	8	63,580	3,268-	183.80-
тот-	TOTAL FOR ALL INDUSTRIES IN THIS LOCATION	850	125,282,657	74,416,447	4,178,051.58
TEL-	INTERSTATE TELECOMMUNICATIONS	26	235,710	235,696	10,017.09

#### TAXATION AND REVENUE DEPARTMENT STATE OF NEW MEXICO COMBINED REVENUE SYSTEM ANALYSIS OF GROSS RECEIPTS TAX BY STANDARD INDUSTRIAL CLASSIFICATION

\_

PAGE 284 RUN DATE: 10/09/98 RUN NUMBER: 249.00

\* MONTHLY \* \* EDITED \*

## BUSINESS ACTIVITY REPORTED IN SEPTEMBER, 1998

LOCATION : 12-122 LAS VEGAS CITY

SIC CODE		NO. TAX RETURNS	TOTAL REPORTED GROSS RECEIPTS	TAXABLE GROSS RECEIPTS	REPORTED TAX DUE
0700 0800 AGR I	AGRICULTURAL SERVICES FORESTRY AND FISHERIES TOT. AGRICULTURE				
1500 1620 1700 CONS	GENERAL BUILDING CONTRACTORS NON-BUILDING HEAVY CONTRACTORS, EXCEPT HIGHWAY SPECIAL TRADE CONTRACTORS TOT. CONTRACT CONSTRUCTION	40 58	1,859,819 2,273,115	1,531,980 1,898,832	97,663.70 121,050.53
2000 2400 2700 3400 3600 3700	FOOD AND KINDRED PRODUCTS, EXCEPT MEAT PRODUCTS LUMBER, WOOD AND PAPER PRODUCTS PRINTING AND PUBLISHING PRIMARY METAL INDUST., FABRICATED METAL PRODUCTS ELECTRICAL MACHINERY,EQUIPMENT AND SUPPLIES TRANSPORTATION EQUIPMENT				
3900 MFG-	MISCELLANEOUS MANUFACTURING TOT. MANUFACTURING	8 17	122,236 398,292	91,404 189,694	5,827.00 12,093.01
4100 4200 4810 4830	LOCAL AND HIGHWAY PASSENGER TRANSPORTATION MOTOR FREIGHT TRANS., WAREHOUSING, TRANS. SERVICES TELEPHONE AND TELEGRAPH COMMUNICATIONS RADIO AND TELEVISION BROADCASTING	3 28 3	2,871 412,473 186,935	1,221 404,603 183,656	77.84 25,793.42 11,708.10
4900 TCU-	ELECTRIC WATER AND SANITARY SERVICE UTILITIES TOT. TRANSPORTATION, COMMUNICATIONS AND UTILITIES	38	1,267,689	1,083,382	69,065.62
5040 5070	GROCERIES AND RELATED PRODUCTS HARDWARE, PLUMBING AND HEATING EQUIP. AND SUPPLIES	5	121,994	642	40.92
5080 5090 5092	MACHINERY, EQUIPMENT AND SUPPLIES MISCELLANEOUS WHOLESALERS PETROLEUM AND PETROLEUM PRODUCTS	5 20	39,720 475,246	21,407 37,173	1,364.72 2,369.77
WHSL	TOT. WHOLESALE TRADE	35	779,012	129,398	8,249.16
5200 5251	BUILDING MATERIALS HARDWARE STORES	_			
5300 5310 5400 5510	GENERAL MERCHANDISE, EXCEPT DEPARTMENT STORES DEPARTMENT STORES RETAIL FOOD STORES MOTOR VEHICLE DEALERS	7 5 10	98,193 75,856 2,558,981	67,902 64,817 2,105,658	4,328.79 4,132.06 134,235.72
5540 5592	GASOLINE SERVICE STATIONS MOBILE HOME DEALERS	6	349,753	183,764	11,714.93
5599 5600 5700	MISCELLANEOUS VEHICLE AND AUTO ACCESSORY DEALERS APPAREL AND ACCESSORY STORES FURNITURE, HOME FURNISHINGS AND APPLIANCE STORES	5 9 7	215,002 203,509 267,632	188,190 203,509 265,232	11,997.11 12,973.69 16,908.53

\* MONTHLY \* \* EDITED \*

# BUSINESS ACTIVITY REPORTED IN SEPTEMBER, 1998

#### LOCATION : 12-122 LAS VEGAS CITY

SIC CODE		NO. TAX RETURNS	TOTAL REPORTED GROSS RECEIPTS	TAXABLE GROSS RECEIPTS	REPORTED TAX DUE
5800 5813 5910 5920	EATING AND DRINKING PLACES LIQUOR DISPENSERS - BY THE DRINK DRUG AND PROPRIETARY STORES PACKAGE LIQUOR STORES	32 8 3	1,254,007 350,983 815,650	1,142,476 350,750 564,334	72,832.90 22,360.33 35,976.29
5990 RETL	MISCELLANEOUS RETAILERS TOT. RETAIL TRADE	74 173	3,991,498 11,105,398	3,279,589 9,020,640	209,073.77 575,065.83
6000 6100 6200 6300	BANKS CREDIT AGENCIES, EXCEPT BANKS AND S-AND-L ASSOC. SECUTY. AND COMDTY. BROKERS, DELRS., EXCGS., SERV. INSURANCE AGENTS, CARRIERS, BROKERS AND SERVICES	4	92,068	75,728	4,827.68
6510 6700	REAL EST. OPER-LESR-AGT., ETC., AND TITLE ABSTRACT HOLDING AND OTHER INVESTMENT COMPANIES	10	55,674	47,432	3,023.80
FIRE	TOT. FINANCE, INSURANCE AND REAL ESTATE	19	571,859	488,490	31,141.24
7000 7200 7500 7500 7900 8010 8060 8100 8200 8600 8900 8910 SERV	HOTELS, MOTELS, TRAILER PARKS AND OTHER LODGING PERSONAL SERVICES MISCELLANEOUS BUSINESS SERVICES AUTOMOBILE RENTAL, REPAIR AND OTHER SERVICES MISCELLANEOUS REPAIR SERVICES AMUSEMENT AND RECREATION SERVICES PHYSICIANS, DENTISTS AND OTHERS HOSPITALS AND OTHER HEALTH SERVICES LEGAL SERVICES EDUCATIONAL SERVICES NONPROFIT MEMBERSHIP ORGANIZATIONS MISCELLANEOUS SERVICES ENGINEERING AND ARCHITECTURAL SERVICES TOT. SERVICES	19 28 33 23 6 4 29 10 11 75 4 246	471,349 215,845 540,006 180,811 30,683 27,778 615,845 384,805 101,612 580,377 101,830 3,313,220	469,619 212,495 492,460 157,943 20,590 27,778 590,162 382,235 101,212 449,627 35,203 2,995,670	29,938.22 13,546.53 31,394.30 10,068.82 1,312.61 1,770.82 37,622.85 24,367.49 6,452.28 28,663.69 2,244.19 190,973.93
9999	NONCLASSIFIABLE ESTABLISHMENTS - (SERVICES)				
TOT-	TOTAL FOR ALL INDUSTRIES IN THIS LOCATION	591	19,750,009	15,825,382	1,008,868.12
TEL-	INTERSTATE TELECOMMUNICATIONS	18	72,170	71,873	3,054.60

SIC CODE

### TAXATION AND REVENUE DEPARTMENT STATE OF NEW MEXICO COMBINED REVENUE SYSTEM ANALYSIS OF GROSS RECEIPTS TAX BY STANDARD INDUSTRIAL CLASSIFICATION

PAGE 286 RUN DATE: 10/09/98 RUN NUMBER: 249.00

\* MONTHLY \* \* EDITED \*

# BUSINESS ACTIVITY REPORTED IN SEPTEMBER, 1998

### LOCATION : 12-219 LAS VEGAS TOWN

NO. TAX	TOTAL REPORTED	TAXABLE	REPORTED
RETURNS	GROSS RECEIPTS	GROSS RECEIPTS	TAX DUE

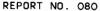
\* MONTHLY \* \* EDITED \*

# BUSINESS ACTIVITY REPORTED IN SEPTEMBER, 1998

# LOCATION : 12-313 PECOS

SIC CODE		NO. TAX RETURNS	TOTAL REPORTED GROSS RECEIPTS	TAXABLE GROSS RECEIPTS	REPORTED TAX DUE
1500 1700 CONS	GENERAL BUILDING CONTRACTORS SPECIAL TRADE CONTRACTORS TOT. CONTRACT CONSTRUCTION	6 8 14	156,355 18,325 174,680	134,768 7,302 142,070	8,423.00 456.39 8,879.39
3600 MFG-	ELECTRICAL MACHINERY,EQUIPMENT AND SUPPLIES TOT. MANUFACTURING				
4200 4810 4900	MOTOR FREIGHT TRANS., WAREHOUSING, TRANS. SERVICES TELEPHONE AND TELEGRAPH COMMUNICATIONS ELECTRIC WATER AND SANITARY SERVICE UTILITIES	16	15,340	13,585	849.09
TCU-	TOT. TRANSPORTATION, COMMUNICATIONS AND UTILITIES	20	72,197	60,730	3,795.64
5020 5070 5080	DRUGS, CHEMICALS AND ALLIED PRODUCTS HARDWARE, PLUMBING AND HEATING EQUIP. AND SUPPLIES MACHINERY, EQUIPMENT AND SUPPLIES				
WHSL	TOT. WHOLESALE TRADE	5	1,037	84	5.28
5300 5310 5540	GENERAL MERCHANDISE, EXCEPT DEPARTMENT STORES DEPARTMENT STORES GASOLINE SERVICE STATIONS	3	51,348	46,844	2,927.77
5800 5813	EATING AND DRINKING PLACES LIQUOR DISPENSERS - BY THE DRINK	3	14,363	14,363	897.71
5990 RETL	MISCELLANEOUS RETAILERS TOT. RETAIL TRADE	14 24	16,766 163,334	4,259 146,323	266.21 9,145.22
7200 7300 7500 8900	PERSONAL SERVICES MISCELLANEOUS BUSINESS SERVICES AUTOMOBILE RENTAL, REPAIR AND OTHER SERVICES MISCELLANEOUS SERVICES	7	332,825	271,693	16,000,04
SERV	TOT. SERVICES	12	339,901	277,578	16,980.84 17,348.60
9999	NONCLASSIFIABLE ESTABLISHMENTS - (SERVICES)				
T <b>OT-</b>	TOTAL FOR ALL INDUSTRIES IN THIS LOCATION	78	772,469	626,972	39,185.75
TEL-	INTERSTATE TELECOMMUNICATIONS	11	7,208	7,051	299.65





PAGE 288 RUN DATE: 10/09/98 RUN NUMBER: 249.00

BUSINESS ACTIVITY REPORTED IN SEPTEMBER, 1998

LOCATION : 12-418

SIC NO. TAX	TOTAL REPORTED	TAXABLE	REPORTED
CODE RETURNS	GROSS RECEIPTS	GROSS RECEIPTS	TAX DUE

TELEPHONE AND TELEGRAPH COMMUNICATIONS 4810 TOT. TRANSPORTATION, COMMUNICATIONS AND UTILITIES TCU-

MOSQUERO

- 5990 MISCELLANEOUS RETAILERS RETL TOT. RETAIL TRADE
- 7300 MISCELLANEOUS BUSINESS SERVICES 8900 MISCELLANEOUS SERVICES
- SERV
- TOT. SERVICES

<b>T</b> OT-	TOTAL FOR ALL INDUSTRIES IN THIS LOCATION	5	531	511	29.36
TEL-	INTERSTATE TELECOMMUNICATIONS	2	410	410	17 43

PAGE 289 RUN DATE: 10/09/98 RUN NUMBER: 249.00

\* EDITED \*

### BUSINESS ACTIVITY REPORTED IN SEPTEMBER, 1998

### LOCATION : 12-012 RMDR SAN MIGUEL CNTY

SIC CODE		ND. TAX RETURNS	TOTAL REPORTED GROSS RECEIPTS	TAXABLE GROSS RECEIPTS	REPORTED TAX DUE
1500 1610 1620	GENERAL BUILDING CONTRACTORS HIGHWAY CONTRACTORS NON-BUILDING HEAVY CONTRACTORS, EXCEPT HIGHWAY	21	2,185,792	2,169,442	126,098.80
1700 CONS	SPECIAL TRADE CONTRACTORS TOT. CONTRACT CONSTRUCTION	18 46	264,948 2,630,612	176,177 2,443,136	10,240.31 142,007.32
2000 2400 3200 3600 3900 MFG-	FOOD AND KINDRED PRODUCTS, EXCEPT MEAT PRODUCTS LUMBER, WOOD AND PAPER PRODUCTS STONE, CLAY, GLASS, AND CONCRETE PRODUCTS ELECTRICAL MACHINERY,EQUIPMENT AND SUPPLIES MISCELLANEOUS MANUFACTURING TOT. MANUFACTURING				
4100 4200	LOCAL AND HIGHWAY PASSENGER TRANSPORTATION MOTOR FREIGHT TRANS., WAREHOUSING, TRANS. SERVICES				
4810	TELEPHONE AND TELEGRAPH COMMUNICATIONS ELECTRIC WATER AND SANITARY SERVICE UTILITIES	24	213,925	210,386	12,228.68
4900 TCU-	TOT. TRANSPORTATION, COMMUNICATIONS AND UTILITIES	33	674,904	585,403	34,026.54
5020 5040 5080	DRUGS, CHEMICALS AND ALLIED PRODUCTS GROCERIES AND RELATED PRODUCTS MACHINERY, EQUIPMENT AND SUPPLIES	3	84,111	70,063	4,072.40
5090	MISCELLANEOUS WHOLESALERS	7	9,723	1,756	102.08
WHSL	TOT. WHOLESALE TRADE	13	93,856	71,841	4,175.76
5300 5310	GENERAL MERCHANDISE, EXCEPT DEPARTMENT STORES DEPARTMENT STORES	3	43,730	43,730	2,541.78
5400 5540 5600	RETAIL FOOD STORES GASOLINE SERVICE STATIONS APPAREL AND ACCESSORY STORES	7	130,988	127,641	7,419.11
5700	FURNITURE, HOME FURNISHINGS AND APPLIANCE STORES	-	70, 700	70 440	4 000 05
5813	LIQUOR DISPENSERS - BY THE DRINK	7 34	79,799 173,297	73,443 118,195	4,268.85 6,869.99
5990 RETL	MISCELLANEOUS RETAILERS TOT. RETAIL TRADE	56	468,974	404,167	23,492.13
REIL	TOT. RETATE TRADE	20	400,074	404,107	10,401,10
6510	REAL EST. OPER-LESR-AGT., ETC., AND TITLE ABSTRACT	6	121,831	121,831	7,081.42
FIRE	TOT. FINANCE, INSURANCE AND REAL ESTATE	6	121,831	121,831	7,081.42
7000 7200	HOTELS, MOTELS, TRAILER PARKS AND OTHER LODGING PERSONAL SERVICES	5	99,986	99,186	5,765.17
7300 7500	MISCELLANEOUS BUSINESS SERVICES AUTOMOBILE RENTAL, REPAIR AND OTHER SERVICES	11	48,427	42,342	2,461.10

#### TAXATION AND REVENUE DEPARTMENT STATE OF NEW MEXICO COMBINED REVENUE SYSTEM ANALYSIS OF GROSS RECEIPTS TAX BY STANDARD INDUSTRIAL CLASSIFICATION

PAGE 290 RUN DATE: 10/09/98 RUN NUMBER: 249.00

\* MONTHLY \* \* EDITED \*

### BUSINESS ACTIVITY REPORTED IN SEPTEMBER, 1998

LOCATION : 12-012 RMDR SAN MIGUEL CNTY

SIC CODE		NO. TAX RETURNS	TOTAL REPORTED GROSS RECEIPTS	TAXABLE GROSS RECEIPTS	REPORTED TAX DUE
8900 SERV	MISCELLANEOUS SERVICES TOT. SERVICES	30 5 1	87,206 292,703	95,883 292,877	5,573.20 17,023.45
9999	NONCLASSIFIABLE ESTABLISHMENTS - (SERVICES)				
тот-	TOTAL FOR ALL INDUSTRIES IN THIS LOCATION	212	4,309,561	3,932,165	228,557.08
TEL-	INTERSTATE TELECOMMUNICATIONS	15	28,653	28,645	1,217.42

BUSINESS ACTIVITY REPORTED IN SEPTEMBER, 1998

\* MONTHLY \* \* EDITED \*

LOCATION : 01-123

SANTA FE

SIC CODE		NO. TAX RETURNS	TOTAL REPORTED GROSS RECEIPTS	TAXABLE GROSS RECEIPTS	REPORTED TAX DUE
0100 0700 AGRI	AGRICULTURAL PRODUCTION AGRICULTURAL SERVICES TOT. AGRICULTURE	6 24 30	514,860 535,190 1,050,051	376,305 513,081 889,386	23,519.06 32,067.57 55,586.63
1500 1610 1620 1700 CONS	GENERAL BUILDING CONTRACTORS HIGHWAY CONTRACTORS NON-BUILDING HEAVY CONTRACTORS, EXCEPT HIGHWAY SPECIAL TRADE CONTRACTORS TOT. CONTRACT CONSTRUCTION	185 3 8 291 487	15,212,371 1,061,044 790,216 11,594,864 28,658,495	13,763,508 985,939 645,195 3,508,354 18,902,996	860,219.36 61,621.20 40,324.70 219,272.31 1,181,437.57
2000 2300 2400 2700 2900	FOOD AND KINDRED PRODUCTS, EXCEPT MEAT PRODUCTS APPAREL AND TEXTILE MILL PRODUCTS LUMBER, WOOD AND PAPER PRODUCTS PRINTING AND PUBLISHING PETROLEUM REFINING AND RELATED INDUSTRIES	7 9 11 24	2,617,238 405,537 217,216 1,466,694	141,725 253,482 85,505 1,249,936	
3200 3400 3500 3600 3700	STONE, CLAY, GLASS, AND CONCRETE PRODUCTS PRIMARY METAL INDUST., FABRICATED METAL PRODUCTS MACHINERY, EXCEPT ELECTRICAL ELECTRICAL MACHINERY, EQUIPMENT AND SUPPLIES TRANSPORTATION EQUIPMENT	0	796,298 1,963,261 560-		20,372.85 35.01-
3800 3900 MFG-	PROF., SCIENTIF., OPTIC., OTHER PRECIS. INSTRUMTS. MISCELLANEOUS MANUFACTURING TOT. MANUFACTURING	4 96 166	68,107 7,237,032 15,588,228	46,394 706,879 3,784,622	2,899.60 44,179.95 236,538.92
4000 4100 4200 4500	RAILROAD TRANSPORTATION LOCAL AND HIGHWAY PASSENGER TRANSPORTATION MOTOR FREIGHT TRANS., WAREHOUSING, TRANS. SERVICES AIR TRANSPORTATION	4 9	11,792 123,346	4,746 76,525	296.65 4,782.85
4810 4830 4900 4920	TELEPHONE AND TELEGRAPH COMMUNICATIONS RADIO AND TELEVISION BROADCASTING ELECTRIC WATER AND SANITARY SERVICE UTILITIES GAS UTILITIES	52 8 7	5,937,990 566,856 750,642	5,797,716 541,068 691,269	362,356.04 33,816.72 43,204.31
TCU- 5010	TOT. TRANSPORTATION, COMMUNICATIONS AND UTILITIES MOTOR VEHICLES AND AUTOMOTIVE EQUIPMENT	84 4	12,535,712 304,624	11,558,392 54,578	722,398.32 3,411.13
5020 5040 5060 5070	DRUGS, CHEMICALS AND ALLIED PRODUCTS GROCERIES AND RELATED PRODUCTS ELECTRICAL GOODS AND HOUSEHOLD APPLIANCES HARDWARE, PLUMBING AND HEATING EQUIP. AND SUPPLIES	3 12 5 7 16	3,283 1,478,399 997,289 1,540,709 1,847,449	2,484 195,198 210,629 * 247,044 1,406,689 1.307,093	155.25 12,199.90 13,164.35 15,440.27 87,918.02
5080 5090 5092 WHSL	MACHINERY, EQUIPMENT AND SUPPLIES MISCELLANEOUS WHOLESALERS PETROLEUM AND PETROLEUM PRODUCTS TOT. WHOLESALE TRADE	16 124 5 176	6,933,799 588,248 13,693,801	* 247,044 1,406,689 1,307,093 355,246 3,778,962	87,918.02 81,693.38 22,202.87 236,185.17



### TAXATION AND REVENUE DEPARTMENT STATE OF NEW MEXICO COMBINED REVENUE SYSTEM ANALYSIS OF GROSS RECEIPTS TAX BY STANDARD INDUSTRIAL CLASSIFICATION

PAGE 292 RUN DATE: 10/09/98 RUN NUMBER: 249.00

\* MONTHLY \* \* EDITED \*

### BUSINESS ACTIVITY REPORTED IN SEPTEMBER, 1998

LOCATION : 01-123 SANTA FE

SIC CODE		NO. TAX RETURNS	TOTAL REPORTED GROSS RECEIPTS	TAXABLE GROSS RECEIPTS	REPORTED TAX DUE
5200	BUILDING MATERIALS	9	3,957,309	2,320,988	145,061.74
5251	HARDWARE STORES	9	1,093,238	613,272	38,329.47
5300	GENERAL MERCHANDISE, EXCEPT DEPARTMENT STORES	23	1,491,046	1,214,763	75,922.73
5310	DEPARTMENT STORES	9	6,207,883	6,024,267	376,516.71
5400	RETAIL FOOD STORES	34	13,489,831	13,017,960	813,622.51
5510	MOTOR VEHICLE DEALERS	11	5,318,200	1,473,509	92,094.29
5540	GASOLINE SERVICE STATIONS	5	73,019	69,312	4,331.98
5592	MOBILE HOME DEALERS				
5599	MISCELLANEOUS VEHICLE AND AUTO ACCESSORY DEALERS	17	2,233,943	1,905,937	119,121.07
5600	APPAREL AND ACCESSORY STORES	84	6,619,259	5,753,114	359,569.64
5700	FURNITURE, HOME FURNISHINGS AND APPLIANCE STORES	32	3,404,162	2,697,275	168,579.65
5800	EATING AND DRINKING PLACES	147	12,799,565	12,252,286	765,767.95
5813	LIQUOR DISPENSERS - BY THE DRINK	13	1,456,015	1,454,705	90,919.04
5910	DRUG AND PROPRIETARY STORES	5	2,681,614	2,548,639	159,289.93
5920	PACKAGE LIQUOR STORES				
5990	MISCELLANEOUS RETAILERS	808	57,817,862	34,314,122	2,144,626.79
RETL	TOT. RETAIL TRADE	1,211	119,277,328	34,314,122 86,284,364	5,392,767.04
6000	DANKS				
6000	BANKS	11	1,444,505	849,010	53,063.15
6100 6120	CREDIT AGENCIES, EXCEPT BANKS AND S-AND-L ASSOC.				
6200	SAVINGS AND LOAN ASSOCIATIONS SECUTY. AND COMDTY. BROKERS, DELRS., EXCGS., SERV.	12	600 00 <b>7</b>		
6300			623,827	623,827	38,989.19
6510	INSURANCE AGENTS, CARRIERS, BROKERS AND SERVICES	8	78,024	68,902	4,306.37
6550	REAL EST. OPER-LESR-AGT., ETC., AND TITLE ABSTRACT	102	3,629,196	2,266,182	141,636.47
6700	REAL ESTATE SUBDIVIDERS AND DEVELOPERS HOLDING AND OTHER INVESTMENT COMPANIES	10	2,038,283	1,916,882	119,805.09
FIRE	TOT. FINANCE, INSURANCE AND REAL ESTATE	13 163	2,855,406	596,236	37,264.78
FIRE	TOT. FINANCE, INSURANCE AND REAL ESTATE	163	11,009,883	6,454,625	403,414.16
7000	HOTELS, MOTELS, TRAILER PARKS AND OTHER LODGING	74	11,796,059	11,565,181	722,823.81
7200	PERSONAL SERVICES	239	2,391,479	2,080,045	130,002.98
7300	MISCELLANEOUS BUSINESS SERVICES	324	11,429,786	9,201,160	575,072,61
7391	COMMERCIAL RESEARCH AND DEVELOPMENT LABORATORIES			-,,,	
7500	AUTOMOBILE RENTAL, REPAIR AND OTHER SERVICES	71	2,163,301	2,030,526	126,907.88
7600	MISCELLANEOUS REPAIR SERVICES	28	290,043	235,254	14,703.42
7800	MOTION PICTURE THEATERS AND PRODUCTION	9	2,090-	14,719	919.95
7900	AMUSEMENT AND RECREATION SERVICES	13	232,906	171,228	10,701.77
8010	PHYSICIANS, DENTISTS AND OTHERS	210	5,369,672	4,969,130	310,570.71
8060	HOSPITALS AND OTHER HEALTH SERVICES	66	4,053,044	3,856,740	241,046.31
8100	LEGAL SERVICES	171	6,659,146	6,387,078	399, 192.52
8200	EDUCATIONAL SERVICES	24	477,420	459,582	28,723.89
8600	NONPROFIT MEMBERSHIP ORGANIZATIONS	2.	, 20	,	20, 20,00
8900	MISCELLANEOUS SERVICES	581	15,657,622	7,749,318	484,332.63
8910	ENGINEERING AND ARCHITECTURAL SERVICES	79	1,993,919	1,741,099	108,818.74
SERV	TOT. SERVICES	1,899	63, 117, 463	50,921,405	3, 182, 588.73
					-,,, -

	RE	POR	T NO	). O	80
--	----	-----	------	------	----

REPORTED

TAX DUE

\* MONTHLY \* \* EDITED \*

### BUSINESS ACTIVITY REPORTED IN SEPTEMBER, 1998

NO. TAX

RETURNS

TOTAL REPORTED

GROSS RECEIPTS

TAXABLE

GROSS RECEIPTS

LOCATION : 01-123 SANTA FE SIC CODE

9100	FEDERAL GOVERNMENT - ALL OTHER
GOVT	TOT, GOVERNMENT

### 9999 NONCLASSIFIABLE ESTABLISHMENTS - (SERVICES)

тот-	TOTAL FOR ALL INDUSTRIES IN THIS LOCATION	4,235	265,312,187	182,713,672	11,419,598.29
TEL-	INTERSTATE TELECOMMUNICATIONS	23	1,140,119	1,132,413	48,127.54





TAXATION AND REVENUE DEPARTMENT STATE OF NEW MEXICO COMBINED REVENUE SYSTEM \* ANALYSIS OF GROSS RECEIPTS TAX BY STANDARD INDUSTRIAL CLASSIFICATION

PAGE 294 RUN DATE: 10/09/98 RUN NUMBER: 249.00

\* MONTHLY \* \* EDITED \*

### BUSINESS ACTIVITY REPORTED IN SEPTEMBER, 1998

SIC CODE		NO. TAX RETURNS	TOTAL REPORTED GROSS RECEIPTS	TAXABLE GROSS RECEIPTS	REPORTED TAX DUE
1500 1700 CONS	GENERAL BUILDING CONTRACTORS SPECIAL TRADE CONTRACTORS TOT. CONTRACT CONSTRUCTION	7	68,492	7,180	412.83
3900 MFG-	MISCELLANEOUS MANUFACTURING TOT. MANUFACTURING				
4200 4500 TCU-	MOTOR FREIGHT TRANS., WAREHOUSING, TRANS. SERVICES AIR TRANSPORTATION TOT. TRANSPORTATION, COMMUNICATIONS AND UTILITIES	5	163,179	70,259	4,039.91
5080 5090 5092 WHSL	MACHINERY, EQUIPMENT AND SUPPLIES MISCELLANEOUS WHOLESALERS PETROLEUM AND PETROLEUM PRODUCTS TOT. WHOLESALE TRADE				
5300 5800 5813 5990 RETL	GENERAL MERCHANDISE, EXCEPT DEPARTMENT STORES EATING AND DRINKING PLACES LIQUOR DISPENSERS - BY THE DRINK MISCELLANEOUS RETAILERS TOT. RETAIL TRADE	4	175,679	168,209	9,672.03
6510 FIRE	REAL EST. OPER-LESR-AGT., ETC., AND TITLE ABSTRACT TOT. FINANCE, INSURANCE AND REAL ESTATE				
7300 8900 SERV	MISCELLANEOUS BUSINESS SERVICES MISCELLANEOUS SERVICES TOT. SERVICES	4	40,494	40,494	2,328.41
TOT-	TOTAL FOR ALL INDUSTRIES IN THIS LOCATION	25	498,062	326,356	18,765.45

\* MONTHLY \*

\* EDITED \*

### BUSINESS ACTIVITY REPORTED IN SEPTEMBER, 1998

### LOCATION : 01-226 ESPANOLA (S.F.)

SIC CODE		NO. TAX RETURNS	TOTAL REPORTED GROSS RECEIPTS	TAXABLE GROSS RECEIPTS	REPORTED TAX DUE
1500 1700 CONS	GENERAL BUILDING CONTRACTORS SPECIAL TRADE CONTRACTORS TOT. CONTRACT CONSTRUCTION	13	777,551	724,136	45,711.13
2400 3600 3900 MFG-	LUMBER, WOOD AND PAPER PRODUCTS ELECTRICAL MACHINERY,EQUIPMENT AND SUPPLIES MISCELLANEOUS MANUFACTURING TOT. MANUFACTURING	5	2,399,164	1,984	125.25
4100 4810 4900 4920 TCU-	LOCAL AND HIGHWAY PASSENGER TRANSPORTATION TELEPHONE AND TELEGRAPH COMMUNICATIONS ELECTRIC WATER AND SANITARY SERVICE UTILITIES GAS UTILITIES TOT. TRANSPORTATION, COMMUNICATIONS AND UTILITIES	15 7 25	65,965 23,547 192,777	54,079 22,547 165,501	3,413.73 1,423.27 10,447.21
5040 5080 5090 WHSL	GROCERIES AND RELATED PRODUCTS MACHINERY, EQUIPMENT AND SUPPLIES MISCELLANEOUS WHOLESALERS TOT. WHOLESALE TRADE	9 13	38,793 39,892	38,793 39,832	2,448.82 2,514.46
5300 5400 5510 5599	GENERAL MERCHANDISE, EXCEPT DEPARTMENT STORES RETAIL FOOD STORES MOTOR VEHICLE DEALERS MISCELLANEOUS VEHICLE AND AUTO ACCESSORY DEALERS APPAREL AND ACCESSORY STORES	6 3	176,618 519,840	63,561 464,794	4,012.26 29,340.13
5600 5700 5800 5813 5910	FURNITURE, HOME FURNISHINGS AND APPLIANCE STORES EATING AND DRINKING PLACES LIQUOR DISPENSERS - BY THE DRINK DRUG AND PROPRIETARY STORES	8	360,726	360,726	22,770.83
5920 5990 RETL	PACKAGE LIQUOR STORES MISCELLANEOUS RETAILERS TOT. RETAIL TRADE	19 44	400,875 1,707,706	382,740 1,448,169	24,160.45 91,415.64
6000 6510 FIRE	BANKS REAL EST. OPER-LESR-AGT., ETC., AND TITLE ABSTRACT TOT. FINANCE, INSURANCE AND REAL ESTATE	3	8,801	4,497	283.88
7000 7200 7300 7600 8010	HOTELS, MOTELS, TRAILER PARKS AND OTHER LODGING PERSONAL SERVICES MISCELLANEOUS BUSINESS SERVICES MISCELLANEOUS REPAIR SERVICES PHYSICIANS, DENTISTS AND OTHERS	5 8 4 3	39,033 180,001 9,348 54,936	38,783 180,001 8,666 54,904	2,448.14 11,362.54 547.04 3,465.79

PAGE 296 RUN DATE: 10/09/98 RUN NUMBER: 249.00

\* MONTHLY \* \* EDITED \*

### BUSINESS ACTIVITY REPORTED IN SEPTEMBER, 1998

LOCATION : 01-226 ESPANOLA (S.F.)

SIC CODE		NO. TAX RETURNS	TOTAL REPORTED GROSS RECEIPTS	TAXABLE GROSS RECEIPTS	REPORTED TAX DUE
8060 8100 8600 8900 SERV	HOSPITALS AND OTHER HEALTH SERVICES LEGAL SERVICES NONPROFIT MEMBERSHIP ORGANIZATIONS MISCELLANEOUS SERVICES TOT. SERVICES	19 43	91,983 592,199	78,228 573,097	4,938.10 36,176.73
тот-	TOTAL FOR ALL INDUSTRIES IN THIS LOCATION	146	5,718,090	2,957,216	186,674.30
TEL-	INTERSTATE TELECOMMUNICATIONS	6	11,863	11,615	493.64

PAGE 297 RUN DATE: 10/09/98 RUN NUMBER: 249.00

\* MONTHLY \* \* EDITED \*

# BUSINESS ACTIVITY REPORTED IN SEPTEMBER, 1998

# LOCATION : 01-911 POJOAQUE PUEBLO

SIC	NO. TAX	TOTAL REPORTED	TAXABLE	REPORTED
CODE	RETURNS	GROSS RECEIPTS	GROSS RECEIPTS	TAX DUE

SIC

### TAXATION AND REVENUE DEPARTMENT STATE OF NEW MEXICO COMBINED REVENUE SYSTEM ANALYSIS OF GROSS RECEIPTS TAX BY STANDARD INDUSTRIAL CLASSIFICATION

PAGE 298 RUN DATE: 10/09/98 RUN NUMBER: 249.00

\* MONTHLY \* \* EDITED \*

# BUSINESS ACTIVITY REPORTED IN SEPTEMBER, 1998

# LOCATION : 01-921 SANTA CLARA PUEBLO

SIC	NO. TAX	TOTAL REPORTED	TAXABLE	REPORTED
CODE	RETURNS	GROSS RECEIPTS	GROSS RECEIPTS	TAX DUE

### TAXATION AND REVENUE DEPARTMENT STATE OF NEW MEXICO COMBINED REVENUE SYSTEM CUMBINED REVENUE SYSTEM \* MONTHLY \* ANALYSIS OF GROSS RECEIPTS TAX BY STANDARD INDUSTRIAL CLASSIFICATION \* EDITED \*

PAGE 299 RUN DATE: 10/09/98 RUN NUMBER: 249.00

\* EDITED \*

## BUSINESS ACTIVITY REPORTED IN SEPTEMBER, 1998

### LOCATION : 01-001 RMDR SANTA FE CNTY

SIC CODE		NO. TAX RETURNS	TOTAL REPORTED GROSS RECEIPTS	TAXABLE GROSS RECEIPTS	REPORTED TAX DUE
0100 0700 AGRI	AGRICULTURAL PRODUCTION AGRICULTURAL SERVICES TOT. AGRICULTURE	6 15 21	20,632 691,629 712,261	14,263 579,105 593,368	820.11 33,298.55 34,118.66
1381 1389 MINE	OIL AND GAS WELL DRILLING OIL AND GAS FIELD SERVICES, EXCEPT DRILLING TOT. MINING				
1500	GENERAL BUILDING CONTRACTORS	185	10,006,996	8,963,407	515,395.93
1610	HIGHWAY CONTRACTORS	9	2,808,396	2,351,470	135,209.52
1620	NON-BUILDING HEAVY CONTRACTORS, EXCEPT HIGHWAY	14	533,799	426,673	24,533.71
1700	SPECIAL TRADE CONTRACTORS	139	2,720,725	1,367,502	78,631.43
CONS	TOT. CONTRACT CONSTRUCTION	347	16,069,916	13,109,052	753,770.59
	FOOD AND KINDDED DEODUCTS EXCEPT MEAT DEODUCTS				
2000	FOOD AND KINDRED PRODUCTS, EXCEPT MEAT PRODUCTS	16	259,912	41,462	2,384.04
2300 2400	APPAREL AND TEXTILE MILL PRODUCTS	14	215,823	29,995	2,384.04
	LUMBER, WOOD AND PAPER PRODUCTS PRINTING AND PUBLISHING	6	146,423	44,538	2,560.96
2700	STONE, CLAY, GLASS, AND CONCRETE PRODUCTS	3	67,894	36,818	2,117.01
3200 3400	PRIMARY METAL INDUST., FABRICATED METAL PRODUCTS	3	67,894	30,818	2,117.01
3600	ELECTRICAL MACHINERY, EQUIPMENT AND SUPPLIES				
3900	MISCELLANEOUS MANUFACTURING	33	1,128,413	205,735	11,829.76
MFG-	TOT. MANUFACTURING	33 77	2,457,367	480,906	27,652.13
MFG-	TUT. MANUFACTORING		2,457,587	480,908	27,052.15
4100	LOCAL AND HIGHWAY PASSENGER TRANSPORTATION				
4200	MOTOR FREIGHT TRANS., WAREHOUSING, TRANS. SERVICES	11	123,930	115,256	6,627.19
4500	AIR TRANSPORTATION		· <b>-</b> - <b>, -</b> - <b>-</b>	, , , , , , , , , , , , , , , , , , , ,	
4810	TELEPHONE AND TELEGRAPH COMMUNICATIONS	42	1,537,960	1,517,362	87,248.29
4830	RADIO AND TELEVISION BROADCASTING				
4900	ELECTRIC WATER AND SANITARY SERVICE UTILITIES	13	2,624,857	2,209,952	127,072.24
4920	GAS UTILITIES	8	305,880	252,159	14,499.12
TCU-	TOT. TRANSPORTATION, COMMUNICATIONS AND UTILITIES	79	4,720,765	4,222,091	242,770.20
5020	DRUGS, CHEMICALS AND ALLIED PRODUCTS				
5040	GROCERIES AND RELATED PRODUCTS	11	352,471	166,249	9,559.33
5060	ELECTRICAL GOODS AND HOUSEHOLD APPLIANCES		0.000.450	000 040	10, 100, 00
5070	HARDWARE, PLUMBING AND HEATING EQUIP. AND SUPPLIES	4	2,893,153	228,349	13,130.06
5080	MACHINERY, EQUIPMENT AND SUPPLIES	05	000 001	00,400	E 070 E (
5090	MISCELLANEOUS WHOLESALERS	35	822,364	88,183	5,070.54
5092	PETROLEUM AND PETROLEUM PRODUCTS	5	322,290	264,713	15,221.00
WHSL	TOT. WHOLESALE TRADE	60	4,395,311	752,527	43,270.34
5200	BUILDING MATERIALS	3	104,736	56,874	3,270,24
5300	GENERAL MERCHANDISE, EXCEPT DEPARTMENT STORES	8	1,881,505	1,827,584	105,086,08
5300	GENERAL MERCHANDIJE, ENGERI DEFARIMENT STORES	0	1,001,005	1,027,304	103,000.08

\* MONTHLY \* \* EDITED \*

### BUSINESS ACTIVITY REPORTED IN SEPTEMBER, 1998

LOCATION : 01-001 RMDR SANTA FE CNTY

SIC		NO. TAX	TOTAL REPORTED	TAXABLE	REPORTED
CODE		RETURNS	GROSS RECEIPTS	GROSS RECEIPTS	TAX DUE
5310	DEPARTMENT STORES	3	27,997	27,997	1,609.85
5400 5510	RETAIL FOOD STORES MOTOR VEHICLE DEALERS	16	775,218	595,773	34,256.97
5540 5592	GASOLINE SERVICE STATIONS MOBILE HOME DEALERS	5	88,004	81,679	4,696.52
5592	MISCELLANEOUS VEHICLE AND AUTO ACCESSORY DEALERS	3 3	447,937	446,475	25,672.29
5600	APPAREL AND ACCESSORY STORES	28	67,833 935,427	56,955	3,274.90
5700	FURNITURE, HOME FURNISHINGS AND APPLIANCE STORES	28 5	407,757	894,149 94,680	51,413.61
5800	EATING AND DRINKING PLACES	27	1,053,992	1,050,949	5,444.12 60,429.59
5813	LIQUOR DISPENSERS - BY THE DRINK	5	14,062	14,062	808.59
5910	DRUG AND PROPRIETARY STORES		,	11002	000.35
5920	PACKAGE LIQUOR STORES				
5990 DETI	MISCELLANEOUS RETAILERS	160	4,097,640	2,404,609	138,264.94
RETL	TOT. RETAIL TRADE	270	10,291,766	7,764,482	446,457.67
6000	BANKS				
6100	CREDIT AGENCIES, EXCEPT BANKS AND S-AND-L ASSOC.				
6200	SECUTY. AND COMDTY. BROKERS, DELRS., EXCGS., SERV.	3	5,438	198	11.00
6300	INSURANCE AGENTS, CARRIERS, BROKERS AND SERVICES	3	34,919	22,269	11.39 1,280.47
6510	REAL EST. OPER-LESR-AGT., ETC., AND TITLE ABSTRACT	43	669,837	527,387	30,324.79
6550	REAL ESTATE SUBDIVIDERS AND DEVELOPERS			527,007	30,324.79
6700	HOLDING AND OTHER INVESTMENT COMPANIES				
FIRE	TOT. FINANCE, INSURANCE AND REAL ESTATE	54	2,489,930	1,542,729	88,706.97
7000	HOTELS, MOTELS, TRAILER PARKS AND OTHER LODGING	10	1,358,914	1,310,990	75,381,93
7200	PERSONAL SERVICES	46	250,415	179,762	10,336.34
7300	MISCELLANEOUS BUSINESS SERVICES	119	787,105	450,280	25,891,14
7500	AUTOMOBILE RENTAL, REPAIR AND OTHER SERVICES	20	280,272	244,248	14.044.25
7600	MISCELLANEOUS REPAIR SERVICES	15	199,293	42,433	2,439.91
7800	MOTION PICTURE THEATERS AND PRODUCTION				-,
7900 8010	AMUSEMENT AND RECREATION SERVICES	4	293,637	293,637	16,884.15
8060	PHYSICIANS, DENTISTS AND OTHERS	15	252,226	183,681	10,561.64
8100	HOSPITALS AND OTHER HEALTH SERVICES LEGAL SERVICES	9	163,363	163,363	9,393.39
8200	EDUCATIONAL SERVICES	10	36,741	36,741	2,112.59
8600	NONPROFIT MEMBERSHIP ORGANIZATIONS	8	63,705	43,896	2,524.03
8900	MISCELLANEOUS SERVICES	203	4,804,192	2 479 704	
8910	ENGINEERING AND ARCHITECTURAL SERVICES	15	286,894	3,178,794 246,288	182,780.68
SERV	TOT. SERVICES	477	8,953,768	6,388,947	14,161.60 367,364.60
			0,000,000	0,000,047	367,364.60
9100 GOVT	FEDERAL GOVERNMENT - ALL OTHER TOT. GOVERNMENT				
9999	NONCLASSIFIABLE ESTABLISHMENTS - (SERVICES)	6	135,211	96,140	5,528.03

----

\* MONTHLY \* \* EDITED \*

### BUSINESS ACTIVITY REPORTED IN SEPTEMBER, 1998

#### LOCATION : 01-001 RMDR SANTA FE CNTY

SIC CODE		NO. TAX RETURNS	TOTAL REPORTED GROSS RECEIPTS	TAXABLE GROSS RECEIPTS	REPORTED TAX DUE
тот-	TOTAL FOR ALL INDUSTRIES IN THIS LOCATION	1,394	50,392,530	35,116,477	2,019,197.67
TEL-	INTERSTATE TELECOMMUNICATIONS	26	408,704	408,492	17,360.90

### TAXATION AND REVENUE DEPARTMENT STATE OF NEW MEXICO COMBINED REVENUE SYSTEM ANALYSIS OF GROSS RECEIPTS TAX BY STANDARD INDUSTRIAL CLASSIFICATION

\_

RUN DATE: 10/09/98

RUN NUMBER: 249.00

PAGE 302

\* MONTHLY \* \* EDITED \*

### BUSINESS ACTIVITY REPORTED IN SEPTEMBER, 1998

LOCATION : 21-124 T OR C

SIC CODE		ND. TAX RETURNS	TOTAL REPORTED GROSS RECEIPTS	TAXABLE GROSS RECEIPTS	REPORTED TAX DUE
1500 1700 CONS	GENERAL BUILDING CONTRACTORS SPECIAL TRADE CONTRACTORS TOT. CONTRACT CONSTRUCTION	16 11 27	287,262 108,705 395,967	273,491 70,934 344,425	17,947.84 4,655.08 22,602.92
2700 3200 3600 3700 MFG-	PRINTING AND PUBLISHING STONE, CLAY, GLASS, AND CONCRETE PRODUCTS ELECTRICAL MACHINERY,EQUIPMENT AND SUPPLIES TRANSPORTATION EQUIPMENT TOT. MANUFACTURING				
4810 4830 4900	TELEPHONE AND TELEGRAPH COMMUNICATIONS RADIO AND TELEVISION BROADCASTING ELECTRIC WATER AND SANITARY SERVICE UTILITIES	27	203,934	127,056	8,338.09
4920 TCU-	GAS UTILITIES TOT. TRANSPORTATION, COMMUNICATIONS AND UTILITIES	7 39	65,587 427,924	62,061 344,412	4,072.75 22,602.04
5040 5060	GROCERIES AND RELATED PRODUCTS ELECTRICAL GOODS AND HOUSEHOLD APPLIANCES	З	179,524	126,765-	8,318.98-
5090 5092	MISCELLANEOUS WHOLESALERS PETROLEUM AND PETROLEUM PRODUCTS	10	27,395	2,297	150.74
WHSL	TOT. WHOLESALE TRADE	16	417,185	78,823-	5,172.75-
5200 5300	BUILDING MATERIALS GENERAL MERCHANDISE, EXCEPT DEPARTMENT STORES	3 15	383,402 697,120	216,464	14,205.45
5310	DEPARTMENT STORES	15	697,120	614,644	40,336.01
5400 5510 5540 5592	RETAIL FOOD STORES MOTOR VEHICLE DEALERS GASOLINE SERVICE STATIONS MOBILE HOME DEALERS	4	1,513,293	1,377,874	90,423.00
5599	MISCELLANEOUS VEHICLE AND AUTO ACCESSORY DEALERS	5	190,911	117,000	7,678,13
5600 5700	APPAREL AND ACCESSORY STORES FURNITURE, HOME FURNISHINGS AND APPLIANCE STORES	3	4,699	4,395	288.40
5800	EATING AND DRINKING PLACES	11	345,285	344,758	22,624.77
5813 5910	LIQUOR DISPENSERS - BY THE DRINK DRUG AND PROPRIETARY STORES	7	206,064	205,871	13,510.26
5990	MISCELLANEOUS RETAILERS	3 56	215,452 486,636	137,451 455,392	9,020.19 29,815.03
RETL	TOT. RETAIL TRADE	112	4,149,544	3,580,530	234,902.23

6000 BANKS
6100 CREDIT AGENCIES, EXCEPT BANKS AND S-AND-L ASSOC.
6200 SECUTY. AND COMDTY. BROKERS, DELRS., EXCGS., SERV.
6300 INSURANCE AGENTS, CARRIERS, BROKERS AND SERVICES

\*

\* MONTHLY \* \* EDITED \*

BUSINESS ACTIVITY REPORTED IN SEPTEMBER, 1998

LOCATION : 21-124 T OR C

SIC CODE		ND. TAX RETURNS	TOTAL REPORTED GROSS RECEIPTS	TAXABLE GROSS RECEIPTS	REPORTED TAX DUE
6510 6550	REAL EST. OPER-LESR-AGT., ETC., AND TITLE ABSTRACT REAL ESTATE SUBDIVIDERS AND DEVELOPERS	5	46,725	33,477	2,196.92
FIRE	TOT. FINANCE, INSURANCE AND REAL ESTATE	13	249,241	198,056	12,997.39
7000 7200 7300	HOTELS, MOTELS, TRAILER PARKS AND OTHER LODGING PERSONAL SERVICES MISCELLANEOUS BUSINESS SERVICES	16 20 24	146,477 123,858 102,070	136,594 94,875 92,642	8,963.98 6,226.19 6,079.65
7500 7600 7800	AUTOMOBILE RENTAL, REPAIR AND OTHER SERVICES MISCELLANEOUS REPAIR SERVICES MOTION PICTURE THEATERS AND PRODUCTION	12 7	232,038 18,031	54,041 16,896	3,546.45 1,108.77
8010 8060 8100 8200	PHYSICIANS, DENTISTS AND OTHERS HOSPITALS AND OTHER HEALTH SERVICES LEGAL SERVICES EDUCATIONAL SERVICES	8 8	94,987 89,270	94,987 53,912	6,233.52 3,537.96
8900 SERV	MISCELLANEOUS SERVICES TOT. SERVICES	45 144	123,378 970,970	117,428 702,234	7,706.19 46,084.17
9393 GOVT	LOCAL GOVERNMENT - MUNICIPALITIES TOT. GOVERNMENT				
тот-	TOTAL FOR ALL INDUSTRIES IN THIS LOCATION	358	6,953,335	5,369,463	352,301.04
TEL-	INTERSTATE TELECOMMUNICATIONS	11	8,617	9,087	386.19

PAGE 304 RUN DATE: 10/09/98 RUN NUMBER: 249.00

\*

\* MONTHLY \* \* EDITED \*

### BUSINESS ACTIVITY REPORTED IN SEPTEMBER, 1998

LOCATION : 21-164 T O	RC	AIRPORT
-----------------------	----	---------

SIC CODE		ND. TAX RETURNS	TOTAL REPORTED GROSS RECEIPTS	TAXABLE GROSS RECEIPTS	REPORTED TAX DUE
4500 TCU-	AIR TRANSPORTATION TOT. TRANSPORTATION, COMMUNICATIONS AND UTILITIES				
5600 5990 RETL	APPAREL AND ACCESSORY STORES MISCELLANEOUS RETAILERS TOT. RETAIL TRADE	3	15,981	15,981	918.89
7200 8900 SERV	PERSONAL SERVICES MISCELLANEOUS SERVICES TOT. SERVICES				
TOT-	TOTAL FOR ALL INDUSTRIES IN THIS LOCATION	6	24,068	19,375	1,114.07

\* MONTHLY \* \* EDITED \*

### BUSINESS ACTIVITY REPORTED IN SEPTEMBER, 1998

LOCATION : 21-220 WILLIAMSBURG				
SIC CODE	ND. TAX RETURNS	TOTAL REPORTED GROSS RECEIPTS	TAXABLE GROSS RECEIPTS	REPORTED TAX DUE
1389 DIL AND GAS FIELD SERVICES, EXCEPT DRILLING MINE TOT. MINING				
4810 TELEPHONE AND TELEGRAPH COMMUNICATIONS 4830 RADIO AND TELEVISION BROADCASTING 4920 GAS UTILITIES TCU- TOT. TRANSPORTATION, COMMUNICATIONS AND UTILITIES	7 12	4,400 14,520	4,338 14,459	282.00 939.83
5070 HARDWARE, PLUMBING AND HEATING EQUIP. AND SUPPLIES 5090 MISCELLANEOUS WHOLESALERS 5092 PETROLEUM AND PETROLEUM PRODUCTS WHSL TOT. WHOLESALE TRADE				
5300 GENERAL MERCHANDISE, EXCEPT DEPARTMENT STORES 5310 DEPARTMENT STORES 5700 FURNITURE, HOME FURNISHINGS AND APPLIANCE STORES 5813 LIQUOR DISPENSERS - BY THE DRINK 5990 MISCELLANEOUS RETAILERS RETL TOT. RETAIL TRADE	7 12	7,517 24,062	7,370 23,915	477.59 1,553.04
6300 INSURANCE AGENTS, CARRIERS, BROKERS AND SERVICES FIRE TOT. FINANCE, INSURANCE AND REAL ESTATE				
7000 HOTELS, MOTELS, TRAILER PARKS AND OTHER LODGING 7300 MISCELLANEOUS BUSINESS SERVICES 7600 MISCELLANEOUS REPAIR SERVICES 8900 MISCELLANEOUS SERVICES SERV TOT. SERVICES	8 12	68,326 82,695	62,359 75,403	4,053.31 4,901.18
TOT- TOTAL FOR ALL INDUSTRIES IN THIS LOCATION	41	185,340	136,122	8,846.46
TEL- INTERSTATE TELECOMMUNICATIONS	з	406	406	17.25



D TAXATION AND REVENUE DEPARTMENT STATE OF NEW MEXICO COMBINED REVENUE SYSTEM LY \* ANALYSIS OF GROSS RECEIPTS TAX BY STANDARD INDUSTRIAL CLASSIFICATION PAGE 306 RUN DATE: 10/09/98 RUN NUMBER: 249.00

\* MONTHLY \*

\* EDITED \*

### BUSINESS ACTIVITY REPORTED IN SEPTEMBER, 1998

LOCATION : 21-021 RMDR SIERRA CNTY

SIC CODE		NO. TAX Returns	TOTAL REPORTED GROSS RECEIPTS	TAXABLE GROSS RECEIPTS	REPORTED TAX DUE
1381 MINE	OIL AND GAS WELL DRILLING TOT. MINING				
1500 1610 1700 CONS	GENERAL BUILDING CONTRACTORS HIGHWAY CONTRACTORS SPECIAL TRADE CONTRACTORS TOT. CONTRACT CONSTRUCTION	11 15	56,983 145,684	41,669 130,370	2,395.97 7,496.28
3600 3900 MFG-	ELECTRICAL MACHINERY,EQUIPMENT AND SUPPLIES MISCELLANEOUS MANUFACTURING TOT. MANUFACTURING				
4200 4810 4900	MOTOR FREIGHT TRANS., WAREHOUSING, TRANS. SERVICES TELEPHONE AND TELEGRAPH COMMUNICATIONS ELECTRIC WATER AND SANITARY SERVICE UTILITIES	24	102,947	83,475	4,799.81
4920 TCU-	GAS UTILITIES TOT. TRANSPORTATION, COMMUNICATIONS AND UTILITIES	7 35	60,642 430,904	60,451 389,267	3,475.93 22,382.87
5020 5070 5080	DRUGS, CHEMICALS AND ALLIED PRODUCTS HARDWARE, PLUMBING AND HEATING EQUIP. AND SUPPLIES MACHINERY, EQUIPMENT AND SUPPLIES				
5090 5092 WHSL	MISCELLANÉOUS WHOLESALERS PETROLEUM AND PETROLEUM PRODUCTS TOT. WHOLESALE TRADE	6 3 12	207,629 7,672 215,753	86,039 7,663 94,151	4,947.28 440.64 5,413.72
5300 5310 5400 5540	GENERAL MERCHANDISE, EXCEPT DEPARTMENT STORES DEPARTMENT STORES RETAIL FOOD STORES GASOLINE SERVICE STATIONS	5	92,741	92,704	5,330.48
5700 5800 5813 5990 RETL	FURNITURE, HOME FURNISHINGS AND APPLIANCE STORES EATING AND DRINKING PLACES LIQUOR DISPENSERS - BY THE DRINK MISCELLANEOUS RETAILERS TOT. RETAIL TRADE	4 24 43	21,459 144,614 116,022 412,640	21,459 138,594 115,071 390,211	1,233.87 7,969.17 6,613.23 22,433.77
6000 6300 6510	BANKS INSURANCE AGENTS, CARRIERS, BROKERS AND SERVICES REAL EST. OPER-LESR-AGT., ETC., AND TITLE ABSTRACT	4	14,097	14,097	8 10 . 58
6550 FIRE	REAL ESTATE SUBDIVIDERS AND DEVELOPERS TOT. FINANCE, INSURANCE AND REAL ESTATE	7	22,848	22,848	1,313.75
7000 7200	HOTELS, MOTELS, TRAILER PARKS AND OTHER LODGING PERSONAL SERVICES	7 5	15,264 88,041	12,351 55,226	710.17 3,175.46

\* MONTHLY \* \* EDITED \*

# BUSINESS ACTIVITY REPORTED IN SEPTEMBER, 1998

LOCATION : 21-021 RMDR SIERRA CNTY

SIC CODE		NO. TAX RETURNS	TOTAL REPORTED GROSS RECEIPTS	TAXABLE GROSS RECEIPTS	REPORTED TAX DUE
7300 7500	MISCELLANEOUS BUSINESS SERVICES AUTOMOBILE RENTAL, REPAIR AND OTHER SERVICES	10	24,035	22,695	1,304.98
7600 7900	MISCELLANEOUS REPAIR SERVICES AMUSEMENT AND RECREATION SERVICES	7	28,100	24,573	1,412.92
8900 8910	MISCELLANEOUS SERVICES ENGINEERING AND ARCHITECTURAL SERVICES	25	209,111	114,469	6,581.98
SERV	TOT. SERVICES	59	511,806	339,679	19,531.53
9200 GDVT	STATE GOVT EXCLUDE EDUCATION AND INSTITUTIONS TOT. GOVERNMENT				
тот-	TOTAL FOR ALL INDUSTRIES IN THIS LOCATION	177	1,755,485	1,368,160	78,665.88
TEL-	INTERSTATE TELECOMMUNICATIONS	16	6,175	6,161	261.84

### TAXATION AND REVENUE DEPARTMENT STATE OF NEW MEXICO COMBINED REVENUE SYSTEM ANALYSIS OF GROSS RECEIPTS TAX BY STANDARD INDUSTRIAL CLASSIFICATION

\* MONTHLY \* \* EDITED \*

# BUSINESS ACTIVITY REPORTED IN SEPTEMBER, 1998

LOCATION : 25-125

SOCORRO

SIC CODE		NO. TAX RETURNS	TOTAL REPORTED GROSS RECEIPTS	TAXABLE GROSS RECEIPTS	REPORTED TAX DUE
1500 1620 1700 CONS	GENERAL BUILDING CONTRACTORS NON-BUILDING HEAVY CONTRACTORS, EXCEPT HIGHWAY SPECIAL TRADE CONTRACTORS TOT. CONTRACT CONSTRUCTION	27 42	598,843 1,227,478	538,609 1,137,244	32,316.53 68,234.63
2400 2700 3200 3600 3700 3900	LUMBER, WOOD AND PAPER PRODUCTS PRINTING AND PUBLISHING STONE, CLAY, GLASS, AND CONCRETE PRODUCTS ELECTRICAL MACHINERY,EQUIPMENT AND SUPPLIES TRANSPORTATION EQUIPMENT MISCELLANEOUS MANUFACTURING	4	490,681	6 424	222.00
MFG-	TOT. MANUFACTURING	12	601,181	6,434 39,343	386.06 2,360.60
4100 4200	LOCAL AND HIGHWAY PASSENGER TRANSPORTATION MOTOR FREIGHT TRANS., WAREHOUSING, TRANS. SERVICES				_,
4810 4900	TELEPHONE AND TELEGRAPH COMMUNICATIONS ELECTRIC WATER AND SANITARY SERVICE UTILITIES	27	212,993	212,382	12,742.94
TCU-	TOT. TRANSPORTATION, COMMUNICATIONS AND UTILITIES	31	794,525	565,773	33,946.36
5020	DRUGS, CHEMICALS AND ALLIED PRODUCTS				
5040 5080	GROCERIES AND RELATED PRODUCTS MACHINERY, EQUIPMENT AND SUPPLIES	30	249,424	216	12.98
5090 5092	MISCELLANEOUS WHOLESALERS PETROLEUM AND PETROLEUM PRODUCTS	19	306,151	194,312	11,658.69
WHSL	TOT. WHOLESALE TRADE	54	572,034	210,876	12,652.51
5200	BUILDING MATERIALS				
5251	HARDWARE STORES	3	97,523	63,318	3,799.09
5300 5310	GENERAL MERCHANDISE, EXCEPT DEPARTMENT STORES DEPARTMENT STORES	12	1,088,150	765,878	45,952.69
5400 5510	RETAIL FOOD STORES MOTOR VEHICLE DEALERS	3	1,202,381	1,070,845	64,250.72
5540 5599	GASOLINE SERVICE STATIONS MISCELLANEOUS VEHICLE AND AUTO ACCESSORY DEALERS	8	118,738	105,430	6,325.80
5600 5700	APPAREL AND ACCESSORY STORES FURNITURE, HOME FURNISHINGS AND APPLIANCE STORES	3	7,044	7,044	422.65
5800	EATING AND DRINKING PLACES	14	567,698	567,030	34,021.80
5813 5910	LIQUOR DISPENSERS - BY THE DRINK DRUG AND PROPRIETARY STORES	6	204,110	204,101	12,246.08
5990	MISCELLANEOUS RETAILERS	57	721,907	483,422	29,005.01
RETL	TOT. RETAIL TRADE	115	4,334,123	3,485,621	209,136.94

PAGE 308 RUN DATE: 10/09/98 RUN NUMBER: 249.00

....

\* MONTHLY \* \* EDITED \*

### BUSINESS ACTIVITY REPORTED IN SEPTEMBER, 1998

#### LOCATION : 25-125 SOCORRO

SIC CODE		NO. TAX RETURNS	TOTAL REPORTED GROSS RECEIPTS	TAXABLE GROSS RECEIPTS	REPORTED TAX DUE
6000 6100 6200 6300	BANKS CREDIT AGENCIES, EXCEPT BANKS AND S-AND-L ASSOC. SECUTY. AND COMDTY. BROKERS, DELRS., EXCGS., SERV. INSURANCE AGENTS, CARRIERS, BROKERS AND SERVICES	3	55,217	49,698	2,981.86
6510	REAL EST. OPER-LESR-AGT., ETC., AND TITLE ABSTRACT	10	127,711	62,796	3,767.79
FIRE	TOT. FINANCE, INSURANCE AND REAL ESTATE	17	188,715	118,282	7,096.90
	····· ··· · · · · · · · · · · · · · ·		,	,	,,,,,,,,,,,,,,,,,,,,,,,,,,,,,,,,,,,,,,,
7000	HOTELS, MOTELS, TRAILER PARKS AND OTHER LODGING	10	374,744	374,744	22,484,64
7200	PERSONAL SERVICES	16	57,104	53,901	3,234.08
7300	MISCELLANEOUS BUSINESS SERVICES	20	232,989	186,108	11, 166.52
7500	AUTOMOBILE RENTAL, REPAIR AND OTHER SERVICES	15	106,286	96,172	5,770.34
7600	MISCELLANEOUS REPAIR SERVICES	3	28,382	25,760	1,545,58
7800	MOTION PICTURE THEATERS AND PRODUCTION		-		, -
8010	PHYSICIANS, DENTISTS AND OTHERS	12	392,072	388,418	23,305.10
8060	HOSPITALS AND OTHER HEALTH SERVICES			•	,
8100	LEGAL SERVICES	6	26,627	26,627	1,597.64
8200	EDUCATIONAL SERVICES			,	
8600	NONPROFIT MEMBERSHIP ORGANIZATIONS				
8900	MISCELLANEOUS SERVICES	56	351,684	308,558	18,513.52
8910	ENGINEERING AND ARCHITECTURAL SERVICES	4	46,041	46,041	2,762.45
SERV	TOT. SERVICES	146	1,705,165	1,595,567	95,734.06
			- •		,
9393	LOCAL GOVERNMENT - MUNICIPALITIES				
GOVT	TOT. GOVERNMENT				
9999	NONCLASSIFIABLE ESTABLISHMENTS - (SERVICES)	,			
тот-	TOTAL FOR ALL INDUSTRIES IN THIS LOCATION	421	9,789,219	7,495,873	449,752,12
		421	0,700,210	.,	440,752.12
TEL-	INTERSTATE TELECOMMUNICATIONS	18	E0 675	E0.000	0 540 00
IEL-	INTERSTATE TELECOMMUNICATIONS	18	59,675	59,922	2,546.68

REPORT NO * M * E	PAGE 310 RUN DATE: 10/09/98 RUN NUMBER: 249.00				
LOCATI	ION : 25-162 SOCORRO INDUSTR PK				
SIC CODE		ND. TAX Returns	TOTAL REPORTED GROSS RECEIPTS	TAXABLE GROSS RECEIPTS	REPORTED TAX DUE
1700 CONS	SPECIAL TRADE CONTRACTORS TOT. CONTRACT CONSTRUCTION				
3900 MFG-	MISCELLANEOUS MANUFACTURING TOT. MANUFACTURING				
48 10 TCU-	TELEPHONE AND TELEGRAPH COMMUNICATIONS TOT. TRANSPORTATION, COMMUNICATIONS AND UTILITIES				
7500 8010 8900 SERV	AUTOMOBILE RENTAL, REPAIR AND OTHER SERVICES PHYSICIANS, DENTISTS AND OTHERS MISCELLANEOUS SERVICES TOT. SERVICES	3	15,072	15,072	838.39
TOT-	TOTAL FOR ALL INDUSTRIES IN THIS LOCATION	6	42,699	39,739	2,210.47
TEL-	INTERSTATE TELECOMMUNICATIONS	1	401	401	17.05

\* MONTHLY \* \* EDITED \*

BUSINESS ACTIVITY REPORTED IN SEPTEMBER, 1998

LOCATION : 25-221 MAGDALENA

SIC CODE		NO. TAX RETURNS	TOTAL REPORTED GROSS RECEIPTS	TAXABLE GROSS RECEIPTS	REPORTED TAX DUE
1500 1700 CONS	GENERAL BUILDING CONTRACTORS SPECIAL TRADE CONTRACTORS TOT. CONTRACT CONSTRUCTION	3 4 7	10,767 19,042 29,810	10,767 6,690 17,457	646.05 401.37 1,047.42
3600 MFG-	ELECTRICAL MACHINERY,EQUIPMENT AND SUPPLIES TOT. MANUFACTURING				
4810 4900 TCU-	TELEPHONE AND TELEGRAPH COMMUNICATIONS ELECTRIC WATER AND SANITARY SERVICE UTILITIES TOT. TRANSPORTATION, COMMUNICATIONS AND UTILITIES	17	68,117	49,540	2,972.39
5090 5092 WHSL	MISCELLANEOUS WHOLESALERS PETROLEUM AND PETROLEUM PRODUCTS TOT. WHOLESALE TRADE	6	12,351	10,062	603.71
5251 5300 5400	HARDWARE STORES GENERAL MERCHANDISE, EXCEPT DEPARTMENT STORES RETAIL FOOD STORES	з	2,187	2,187	131.21
5540 5700	GASOLINE SERVICE STATIONS FURNITURE, HOME FURNISHINGS AND APPLIANCE STORES	3	22,098	4,129	247.73
5800 5813	EATING AND DRINKING PLACES LIQUOR DISPENSERS - BY THE DRINK	3	15,018	15,018	901.09
5990 RETL	MISCELLANEOUS RETAILERS TOT. RETAIL TRADE	14 27	69,253 171,343	58,503 136,012	3,509.94 8,160.50
6000 FIRE	BANKS TOT. FINANCE, INSURANCE AND REAL ESTATE				
7200 7500 8900 SERV	PERSONAL SERVICES AUTOMOBILE RENTAL, REPAIR AND OTHER SERVICES MISCELLANEOUS SERVICES TOT. SERVICES	3 3 6 12	2,294 4,074 18,037 24,405	2,294 3,843 17,572 23,709	137.65 230.55 1,054.32 1,422.52
TOT-	TOTAL FOR ALL INDUSTRIES IN THIS LOCATION	72	311,278	239,814	14,388.61
TEL-	INTERSTATE TELECOMMUNICATIONS	13	187	160	6.82

### TAXATION AND REVENUE DEPARTMENT STATE OF NEW MEXICO COMBINED REVENUE SYSTEM ANALYSIS OF GROSS RECEIPTS TAX BY STANDARD INDUSTRIAL CLASSIFICATION

PAGE 312 RUN DATE: 10/09/98 RUN NUMBER: 249.00

\* MONTHLY \* \* EDITED \*

### BUSINESS ACTIVITY REPORTED IN SEPTEMBER, 1998

LOCATION : 25-025 RMDR SOCORRO CNTY

SIC CODE		NO. TAX RETURNS	TOTAL REPORTED GROSS RECEIPTS	TAXABLE GROSS RECEIPTS	REPORTED TAX DUE
0700 AGRI	AGRICULTURAL SERVICES TOT. AGRICULTURE				
1094 MINE	URANIUM Tot. Mining				
1500 1620 1700 CONS	GENERAL BUILDING CONTRACTORS NON-BUILDING HEAVY CONTRACTORS, EXCEPT HIGHWAY SPECIAL TRADE CONTRACTORS TOT. CONTRACT CONSTRUCTION	12 22	238,296 1,281,371	201,631 1,231,749	11,191.64 68,491.92
2400 3400 3600 3700 3900	LUMBER, WOOD AND PAPER PRODUCTS PRIMARY METAL INDUST., FABRICATED METAL PRODUCTS ELECTRICAL MACHINERY,EQUIPMENT AND SUPPLIES TRANSPORTATION EQUIPMENT MISCELLANEOUS MANUFACTURING	3	22,413	502	27.90
MFG-	TOT. MANUFACTURING	8	57,034	1,966	109.37
4100 4810 4900	LOCAL AND HIGHWAY PASSENGER TRANSPORTATION TELEPHONE AND TELEGRAPH COMMUNICATIONS ELECTRIC WATER AND SANITARY SERVICE UTILITIES	24	94,139	89,810	4,995.67
TCU-	TOT. TRANSPORTATION, COMMUNICATIONS AND UTILITIES	31	659,987	498,410	27,724.03
5080 5090 WHSL	MACHINERY, EQUIPMENT AND SUPPLIES MISCELLANEOUS WHOLESALERS TOT. WHOLESALE TRADE	4	1,001	980	54.51
5252 5300 5310 5540 5540 5600 5700 5800 5813 5920	FARM EQUIPMENT DEALERS GENERAL MERCHANDISE, EXCEPT DEPARTMENT STORES DEPARTMENT STORES RETAIL FOOD STORES GASOLINE SERVICE STATIONS APPAREL AND ACCESSORY STORES FURNITURE, HOME FURNISHINGS AND APPLIANCE STORES EATING AND DRINKING PLACES LIQUOR DISPENSERS - BY THE DRINK PACKAGE LIQUOR STORES	3	118,694	33,841	1,882.42
5990 RETL	MISCELLANEOUS RETAILERS TOT. RETAIL TRADE	27 42	101,168 331,971	71,746 217,058	3,990.89 12,073.86
6510 FIRE	REAL EST. OPER-LESR-AGT., ETC., AND TITLE ABSTRACT TOT. FINANCE, INSURANCE AND REAL ESTATE	3 3	22,073 22,073	21,450 21,450	1,193.14 1,193.14
7300	MISCELLANEOUS BUSINESS SERVICES	4	17,781	15,988	889.32

### TAXATION AND REVENUE DEPARTMENT STATE OF NEW MEXICO COMBINED REVENUE SYSTEM ANALYSIS OF GROSS RECEIPTS TAX BY STANDARD INDUSTRIAL CLASSIFICATION

PAGE 313 RUN DATE: 10/09/98 RUN NUMBER: 249.00

\* MONTHLY \*

\* EDITED \*

### BUSINESS ACTIVITY REPORTED IN SEPTEMBER, 1998

LOCATION : 25-025 RMDR SOCORRO CNTY

SIC CODE		NO. TAX RETURNS	TOTAL REPORTED GROSS RECEIPTS	TAXABLE GROSS RECEIPTS	REPORTED TAX DUE
7500 7600 8010 8060 8100 8200	AUTOMOBILE RENTAL, REPAIR AND OTHER SERVICES MISCELLANEOUS REPAIR SERVICES PHYSICIANS, DENTISTS AND OTHERS HOSPITALS AND OTHER HEALTH SERVICES LEGAL SERVICES EDUCATIONAL SERVICES				
8900 8910	MISCELLANEOUS SERVICES ENGINEERING AND ARCHITECTURAL SERVICES	20	375,299	372,611	20,726.51
SERV	TOT. SERVICES	34	452,464	434,947	24,193.94
9999	NONCLASSIFIABLE ESTABLISHMENTS - (SERVICES)				
тот-	TOTAL FOR ALL INDUSTRIES IN THIS LOCATION	148	2,821,391	2,412,106	134,149.28
TEL-	INTERSTATE TELECOMMUNICATIONS	16	19,477	19,477	827.77

### TAXATION AND REVENUE DEPARTMENT STATE OF NEW MEXICO COMBINED REVENUE SYSTEM ANALYSIS OF GROSS RECEIPTS TAX BY STANDARD INDUSTRIAL CLASSIFICATION

PAGE 314

19.734.34

RUN DATE: 10/09/98

RUN NUMBER: 249.00

\* MONTHLY \* \* EDITED \*

#### BUSINESS ACTIVITY REPORTED IN SEPTEMBER, 1998

LOCATION : 20-126 TAOS SIC NO. TAX TOTAL REPORTED TAXABLE REPORTED CODE RETURNS GROSS RECEIPTS GROSS RECEIPTS TAX DUE 0700 AGRICULTURAL SERVICES AGRI TOT. AGRICULTURE 1500 GENERAL BUILDING CONTRACTORS 27 746,303 516,909 35,537,48 1610 HIGHWAY CONTRACTORS NON-BUILDING HEAVY CONTRACTORS, EXCEPT HIGHWAY 1620 1700 SPECIAL TRADE CONTRACTORS 38 342.098 137,137 9,428.20 TOT. CONTRACT CONSTRUCTION CONS 69 1,942,370 1,496,076 102,855.21 2000 FOOD AND KINDRED PRODUCTS, EXCEPT MEAT PRODUCTS 2300 APPAREL AND TEXTILE MILL PRODUCTS 6 220.512 76.123 5,233.49 2400 LUMBER, WOOD AND PAPER PRODUCTS 5 89,559 11,709 804.96 2700 PRINTING AND PUBLISHING 3200 STONE, CLAY, GLASS, AND CONCRETE PRODUCTS PRIMARY METAL INDUST., FABRICATED METAL PRODUCTS 3400 3600 ELECTRICAL MACHINERY, EQUIPMENT AND SUPPLIES 3 10,051 9,905 680.95 3700 TRANSPORTATION EQUIPMENT 3900 MISCELLANEOUS MANUFACTURING 22 401.069 98,624 6,780.43 MFG-TOT. MANUFACTURING 44 810,418 270,273 18,581.31 4100 LOCAL AND HIGHWAY PASSENGER TRANSPORTATION 5 20.865 20,865 1,434.46 4200 MOTOR FREIGHT TRANS., WAREHOUSING, TRANS. SERVICES 4810 TELEPHONE AND TELEGRAPH COMMUNICATIONS 30 354,481 342.659 23,557.47 4830 RADIO AND TELEVISION BROADCASTING 4900 ELECTRIC WATER AND SANITARY SERVICE UTILITIES GAS UTILITIES 4920 7 85.899 79,147 5.441.34 TCU-TOT. TRANSPORTATION, COMMUNICATIONS AND UTILITIES 48 989,777 935,343 64.304.52 5010 MOTOR VEHICLES AND AUTOMOTIVE EQUIPMENT 5040 GROCERIES AND RELATED PRODUCTS HARDWARE, PLUMBING AND HEATING EQUIP. AND SUPPLIES 5070 5080 MACHINERY, EQUIPMENT AND SUPPLIES 3 100 100 6.85 MISCELLANEOUS WHOLESALERS 5090 20 368,922 189,994 13,062.06 5092 PETROLEUM AND PETROLEUM PRODUCTS WHSL TOT. WHOLESALE TRADE 29 603,420 236,373 16.250.63 5200 BUILDING MATERIALS 7 432.363 235.925 16,219.88 5251 HARDWARE STORES 4 396,188 230.967 15,878.98 5300 GENERAL MERCHANDISE, EXCEPT DEPARTMENT STORES 10 234.531 168,015 11,551.00 5310 DEPARTMENT STORES 4 219.831 194,430 13.367.06 5400 RETAIL FOOD STORES 11 3,964,103 3,667,607 252,147.98 5510 MOTOR VEHICLE DEALERS 3 563.619 169,706 11,667.31 5540 GASOLINE SERVICE STATIONS

5

915,972

287,045

\* MONTHLY \* \* EDITED \*

# BUSINESS ACTIVITY REPORTED IN SEPTEMBER, 1998

#### LOCATION : 20-126 TAOS

SIC CODE		NO. TAX RETURNS	TOTAL REPORTED GROSS RECEIPTS	TAXABLE GROSS RECEIPTS	REPORTED TAX DUE
5599 5600 5700 5800 5813 5990 RETL	MISCELLANEOUS VEHICLE AND AUTO ACCESSORY DEALERS APPAREL AND ACCESSORY STORES FURNITURE, HOME FURNISHINGS AND APPLIANCE STORES EATING AND DRINKING PLACES LIQUOR DISPENSERS - BY THE DRINK MISCELLANEOUS RETAILERS TOT. RETAIL TRADE	3 18 5 40 4 184 298	137,710 479,433 80,636 2,249,520 364,781 7,182,238 17,220,925	110,136 464,379 67,422 2,230,867 364,501 5,823,212 14,014,213	7,571.88 31,926.09 4,635.26 153,372.14 25,059.44 400,345.81 963,477.17
6000 6100 6200 6300 6510 FIRE	BANKS CREDIT AGENCIES, EXCEPT BANKS AND S-AND-L ASSOC. SECUTY. AND COMDTY. BROKERS, DELRS., EXCGS., SERV. INSURANCE AGENTS, CARRIERS, BROKERS AND SERVICES REAL EST. OPER-LESR-AGT., ETC., AND TITLE ABSTRACT TOT. FINANCE, INSURANCE AND REAL ESTATE	5 3 12 23	400,047 119,389 165,852 690,622	180,936 39,905 154,691 380,865	12,439.33 2,743.44 10,634.97 26,184.44
7000 7200 7500 7500 7600 7900 8010 8060 8100 8200 8200 8910 SERV	HOTELS, MOTELS, TRAILER PARKS AND OTHER LODGING PERSONAL SERVICES MISCELLANEOUS BUSINESS SERVICES AUTOMOBILE RENTAL, REPAIR AND OTHER SERVICES MISCELLANEOUS REPAIR SERVICES AMUSEMENT AND RECREATION SERVICES PHYSICIANS, DENTISTS AND OTHERS HOSPITALS AND OTHER HEALTH SERVICES LEGAL SERVICES EDUCATIONAL SERVICES MISCELLANEOUS SERVICES ENGINEERING AND ARCHITECTURAL SERVICES TOT. SERVICES	27 46 34 17 7 20 14 19 101 6 294	1,730,395 210,606 405,533 347,377 92,850 372,998 838,503 264,047 1,470,925 66,642 5,871,629	1,663,329 210,180 191,031 287,077 50,222 357,265 835,594 262,373 1,053,846 54,824 4,991,749	114,353.89 14,449.86 13,133.36 19,736.54 3,452.74 24,561.98 57,447.11 18,038.12 72,451.88 3,769.13 343,182.79
9999	NONCLASSIFIABLE ESTABLISHMENTS - (SERVICES)				
тот-	TOTAL FOR ALL INDUSTRIES IN THIS LOCATION	816	28,260,305	22,404,219	1,540,289.84
TEL-	INTERSTATE TELECOMMUNICATIONS	20	108,952	106,818	4,539.77

\*



REPORT	NO	080	

PAGE 316 RUN DATE: 10/09/98 RUN NUMBER: 249.00

\*

\* EDITED \*

### BUSINESS ACTIVITY REPORTED IN SEPTEMBER, 1998

#### LOCATION : 20-160 QUESTA AIRPORT

SIC	NO. TAX	TOTAL REPORTED	TAXABLE	REPORTED
CODE	Returns	GROSS RECEIPTS	GROSS RECEIPTS	TAX DUE

### 4810 TELEPHONE AND TELEGRAPH COMMUNICATIONS TCU- TOT. TRANSPORTATION, COMMUNICATIONS AND UTILITIES

TOT-	TOTAL FOR ALL INDUSTRIES IN THIS LOCATION	1	24	24	1.49
TEL-	INTERSTATE TELECOMMUNICATIONS	1	24	24	1.01

REPORT NO. 080 * MONTHLY * * EDITED *	STATE OF NEW MEXICO COMBINED REVENUE SYSTEM * MONTHLY * ANALYSIS OF GROSS RECEIPTS TAX BY STANDARD INDUSTRIAL CLASSIFICATION						
	BUSINESS ACTIVITY	REPORTED IN S	EPTEMBER, 1998				
LOCATION : 20-163	TAOS AIRPORT						
SIC CODE		NO. TAX RETURNS	TOTAL REPORTED GROSS RECEIPTS	TAXABLE GROSS RECEIPTS	REPORTED TAX DUE		
1500 GENERAL BUILD Cons Tot. Contract	ING CONTRACTORS CONSTRUCTION						
5300 GENERAL MERCH. 5990 MISCELLANEOUS RETL TOT. RETAIL T							
7500 AUTOMOBILE REI	S, TRAILER PARKS AND OTHER LODGING NTAL, REPAIR AND OTHER SERVICES ENTISTS AND OTHERS SERVICES	5	37,485	35,872	2,264.42		
TOT- TOTAL FDR ALL	INDUSTRIES IN THIS LOCATION	8	41,109	38,394	2,423.64		

TAXATION AND REVENUE DEPARTMENT STATE OF NEW MEXICO COMBINED REVENUE SYSTEM ANALYSIS OF GROSS RECEIPTS TAX BY STANDARD INDUSTRIAL CLASSIFICATION

RUN DATE: 10/09/98 RUN NUMBER: 249.00

\* MONTHLY \* \* EDITED \*

### BUSINESS ACTIVITY REPORTED IN SEPTEMBER, 1998

QUESTA LOCATION : 20-222

SIC CODE		NO. TAX RETURNS	TOTAL REPORTED GROSS RECEIPTS	TAXABLE GROSS RECEIPTS	REPORTED TAX DUE
1500 1620 1700 CONS	GENERAL BUILDING CONTRACTORS NON-BUILDING HEAVY CONTRACTORS, EXCEPT HIGHWAY SPECIAL TRADE CONTRACTORS TOT. CONTRACT CONSTRUCTION	6 13	26,392 181,348	12,745 138,885	876.24 9,548.34
2400 3400 3600 3900 MFG-	LUMBER, WOOD AND PAPER PRODUCTS PRIMARY METAL INDUST., FABRICATED METAL PRODUCTS ELECTRICAL MACHINERY,EQUIPMENT AND SUPPLIES MISCELLANEOUS MANUFACTURING TOT. MANUFACTURING	5	57,998	20,070	
4810	TELEPHONE AND TELEGRAPH COMMUNICATIONS	16	42,600	20,079	1,380.41 2,873.51
4900 4920	ELECTRIC WATER AND SANITARY SERVICE UTILITIES GAS UTILITIES		12,000	41,101	2,073.31
TCU-	TOT. TRANSPORTATION, COMMUNICATIONS AND UTILITIES	24	107,627	96,434	6,629.85
5040 5090 WHSL	GROCERIES AND RELATED PRODUCTS MISCELLANEOUS WHOLESALERS TOT. WHOLESALE TRADE				
5200 5300 5400 5540 5600	BUILDING MATERIALS GENERAL MERCHANDISE, EXCEPT DEPARTMENT STORES RETAIL FOOD STORES GASOLINE SERVICE STATIONS APPAREL AND ACCESSORY STORES	4 5 3	5,302 162,787 14,772	5,302 148,887 14,772	364.51 10,235.96 1,015.60
5700 5800	FURNITURE, HOME FURNISHINGS AND APPLIANCE STORES EATING AND DRINKING PLACES	3	14,161	14,161	973.55
5990 RETL	MISCELLANEOUS RETAILERS TOT. RETAIL TRADE	13 31	55,225 500,092	54,212 401,881	3,727.09 27,629.35
6000 FIRE	BANKS TOT. FINANCE, INSURANCE AND REAL ESTATE				
7300 7500 7600 8010	MISCELLANEOUS BUSINESS SERVICES AUTOMOBILE RENTAL, REPAIR AND OTHER SERVICES MISCELLANEOUS REPAIR SERVICES PHYSICIANS, DENTISTS AND OTHERS				
8900 SERV	MISCELLANEOUS SERVICES TOT. SERVICES	13 18	17,203 44,438	13,713 40,872	942.79 2,809.94

PAGE 318

#### TAXATION AND REVENUE DEPARTMENT STATE OF NEW MEXICO COMBINED REVENUE SYSTEM ANALYSIS OF GROSS RECEIPTS TAX BY STANDARD INDUSTRIAL CLASSIFICATION

\* MONTHLY \* \* EDITED \*

### BUSINESS ACTIVITY REPORTED IN SEPTEMBER, 1998

LOCATION : 20-222 QUESTA				
SIC CODE	NO. TAX RETURNS	TOTAL REPORTED GROSS RECEIPTS	TAXABLE GROSS RECEIPTS	REPORTED TAX DUE
TOT- TOTAL FOR ALL INDUSTRIES IN THIS LOCATION	96	906,468	706,425	48,566.72
TEL- INTERSTATE TELECOMMUNICATIONS	13	9,753	9,484	403.06

### TAXATION AND REVENUE DEPARTMENT STATE OF NEW MEXICO COMBINED REVENUE SYSTEM

\_

\* MONTHLY \* \* EDITED \*

ANALYSIS OF GROSS RECEIPTS TAX BY STANDARD INDUSTRIAL CLASSIFICATION

# BUSINESS ACTIVITY REPORTED IN SEPTEMBER, 1998

LOCATION : 20-317 RED RIVER

SIC CODE		NO. TAX RETURNS	TOTAL REPORTED GROSS RECEIPTS	TAXABLE GROSS RECEIPTS	REPORTED TAX DUE
1500 1610 1620 1700 CONS	GENERAL BUILDING CONTRACTORS HIGHWAY CONTRACTORS NON-BUILDING HEAVY CONTRACTORS, EXCEPT HIGHWAY SPECIAL TRADE CONTRACTORS TOT. CONTRACT CONSTRUCTION	9 18	27,439 408,029	12,479 383,104	857.97 26,338.40
2000 3600 3900 MFG-	FOOD AND KINDRED PRODUCTS, EXCEPT MEAT PRODUCTS ELECTRICAL MACHINERY,EQUIPMENT AND SUPPLIES MISCELLANEOUS MANUFACTURING TOT. MANUFACTURING	4	4,184	4,141	284.69
4500 4810 4830 4900	AIR TRANSPORTATION TELEPHONE AND TELEGRAPH COMMUNICATIONS RADIO AND TELEVISION BROADCASTING ELECTRIC WATER AND SANITARY SERVICE UTILITIES	16	58,055	57,132	3,927.79
4920 TCU- 5040 5070	GAS UTILITIES TOT. TRANSPORTATION, COMMUNICATIONS AND UTILITIES GROCERIES AND RELATED PRODUCTS HARDWARE, PLUMBING AND HEATING EQUIP. AND SUPPLIES	7 28	22,199 291,291	21,484 287,375	1,477.04 19,757.01
5080 5090 WHSL	MACHINERY, EQUIPMENT AND SUPPLIES MISCELLANEOUS WHOLESALERS TOT. WHOLESALE TRADE	4 7	7,966 9,851	7,499 9,355	515.53 643.13
5251 5300 5310	HARDWARE STORES GENERAL MERCHANDISE, EXCEPT DEPARTMENT STORES DEPARTMENT STORES	5	104,931	99,382	6,832.55
5400 5600 5700	RETAIL FOOD STORES APPAREL AND ACCESSORY STORES	4	314,297	306,216	21,052.37
5800 5813	FURNITURE, HOME FURNISHINGS AND APPLIANCE STORES EATING AND DRINKING PLACES LIQUOR DISPENSERS - BY THE DRINK	7	418,302	418,302	28,758.29
5990 RETL	MISCELLANEOUS RETAILERS TOT. RETAIL TRADE	21 44	360,060 1,236,356	357,210 1,219,132	24,558.17 83,815.33
6100 6200 6510 FIRE	CREDIT AGENCIES, EXCEPT BANKS AND S-AND-L ASSOC. SECUTY. AND COMDTY. BROKERS, DELRS., EXCGS., SERV. REAL EST. OPER-LESR-AGT., ETC., AND TITLE ABSTRACT TOT. FINANCE, INSURANCE AND REAL ESTATE	8 11	177,824 180,854	177,824 180,854	12,225.38 12,433.74
7000 7200	HOTELS, MOTELS, TRAILER PARKS AND OTHER LODGING PERSONAL SERVICES	36 3	772,084 21,688	767,115 5,737	52,739.17 394.40

PAGE 320 RUN DATE: 10/09/98 RUN NUMBER: 249.00

### TAXATION AND REVENUE DEPARTMENT STATE OF NEW MEXICO COMBINED REVENUE SYSTEM ANALYSIS OF GROSS RECEIPTS TAX BY STANDARD INDUSTRIAL CLASSIFICATION

PAGE 321 RUN DATE: 10/09/98 RUN NUMBER: 249.00

- \* MONTHLY \* \* EDITED \*

# BUSINESS ACTIVITY REPORTED IN SEPTEMBER, 1998

LOCATION : 20-317 RED RIVER

SIC CODE		NO. TAX RETURNS	TOTAL REPORTED GROSS RECEIPTS	TAXABLE GROSS RECEIPTS	REPORTED TAX DUE
7300 7500 7900 8010	MISCELLANEOUS BUSINESS SERVICES AUTOMOBILE RENTAL, REPAIR AND OTHER SERVICES AMUSEMENT AND RECREATION SERVICES PHYSICIANS, DENTISTS AND OTHERS	Э	13,505	13,486	927.16
8600	NONPROFIT MEMBERSHIP ORGANIZATIONS	3	63.743	63,743	4,382.34
8900 8910	MISCELLANEOUS SERVICES ENGINEERING AND ARCHITECTURAL SERVICES	20	274,834	274,834	18,894.79
SERV	TOT. SERVICES	70	1,215,879	1,194,524	82,123.52
TOT-	TOTAL FOR ALL INDUSTRIES IN THIS LOCATION	182	3,346,443	3,278,484	225,395.82
TEL-	INTERSTATE TELECOMMUNICATIONS	13	18,926	18,907	803.55

	STATE	D REVENUE DEP OF NEW MEXIC D REVENUE SYS BY STANDARD		ICATION	PAGE 322 RUN DATE: 10/09/98 RUN NUMBER: 249.00
	BUSINESS ACTIVITY	REPORTED IN S	EPTEMBER, 1998		
LOCAT	ION : 20-414 TAOS SKI VALLEY				
SIC CODE		NO. TAX RETURNS	TOTAL REPORTED GROSS RECEIPTS	TAXABLE GROSS RECEIPTS	REPORTED TAX DUE
1500 1700 CONS	GENERAL BUILDING CONTRACTORS SPECIAL TRADE CONTRACTORS TOT. CONTRACT CONSTRUCTION	3	7,318	5,467	375.82
4810 4900 TCU-	TELEPHONE AND TELEGRAPH COMMUNICATIONS ELECTRIC WATER AND SANITARY SERVICE UTILITIES TOT. TRANSPORTATION, COMMUNICATIONS AND UTILITIES				
5090 WHSL	MISCELLANEOUS WHOLESALERS TOT. WHOLESALE TRADE	3 3	8,500 8,500	8,500 8,500	584.41 584.41
5200 5600 5800 5813	BUILDING MATERIALS APPAREL AND ACCESSORY STORES EATING AND DRINKING PLACES LIQUOR DISPENSERS - BY THE DRINK	3	67,676	67,676	4,652.70
5990 RETL	MISCELLANEOUS RETAILERS TOT. RETAIL TRADE	5 11	38,980 119,436	38,980 119,301	2,679.88 8,201.97
6200 6510 FIRE	SECUTY. AND COMDTY. BROKERS, DELRS., EXCGS., SERV. REAL EST. OPER-LESR-AGT., ETC., AND TITLE ABSTRACT TOT. FINANCE, INSURANCE AND REAL ESTATE				
7000 7200 7300 7600 7900 8010 8200	HOTELS, MOTELS, TRAILER PARKS AND OTHER LODGING PERSONAL SERVICES MISCELLANEOUS BUSINESS SERVICES MISCELLANEOUS REPAIR SERVICES AMUSEMENT AND RECREATION SERVICES PHYSICIANS, DENTISTS AND OTHERS EDUCATIONAL SERVICES	5	124,704	112,757	7,752.06
8900 SERV	MISCELLANEOUS SERVICES TOT. SERVICES	7 2 1	56,235 291,164	56,235 221,710	3,866.18 15,242.59

42

465,250

393,809

тот-TOTAL FOR ALL INDUSTRIES IN THIS LOCATION

27,074.37

\* MONTHLY \* \* EDITED \*

### BUSINESS ACTIVITY REPORTED IN SEPTEMBER, 1998

### LOCATION : 20-020 RMDR TAOS CNTY

SIC CODE		NO. TAX RETURNS	TOTAL REPORTED GROSS RECEIPTS	TAXABLE GROSS RECEIPTS	REPORTED TAX DUE
0100 0700 AGRI	AGRICULTURAL PRODUCTION AGRICULTURAL SERVICES TOT. AGRICULTURE	4 3 7	99,435 12,867 112,302	1,545 12,243 13,787	97.50 772.83 870.33
1000 MINE	METAL MINING, EXCEPT COPPER, URANIUM, MOLYBDENUM Tot. Mining				
1500 1610 1620 1700 CONS	GENERAL BUILDING CONTRACTORS HIGHWAY CONTRACTORS NON-BUILDING HEAVY CONTRACTORS, EXCEPT HIGHWAY SPECIAL TRADE CONTRACTORS TOT. CONTRACT CONSTRUCTION	63 4 5 48 120	2,219,160 849,764 546,229 1,061,550 4,676,703	1,990,709 841,136 182,963 823,186 3,837,994	125,663.51 53,096.72 11,549.53 51,963.57 242,273.33
2400 3200 3400 3600	LUMBER, WOOD AND PAPER PRODUCTS STONE, CLAY, GLASS, AND CONCRETE PRODUCTS PRIMARY METAL INDUST., FABRICATED METAL PRODUCTS ELECTRICAL MACHINERY,EQUIPMENT AND SUPPLIES	5 4	38,621 59,220	28,840 16,980	1,820.54 1,071.84
3900 MFG-	MISCELLANEOUS MANUFACTURING TOT. MANUFACTURING	24 36	591,562 689,636	174,431 220,483	11,010.93 13,918.01
4 100 4 200 4 8 10 4 8 30	LOCAL AND HIGHWAY PASSENGER TRANSPORTATION MOTOR FREIGHT TRANS., WAREHOUSING, TRANS. SERVICES TELEPHONE AND TELEGRAPH COMMUNICATIONS RADIO AND TELEVISION BROADCASTING	40	522,643	514,549	32,480.46
4900 4920 TCU-	ELECTRIC WATER AND SANITARY SERVICE UTILITIES GAS UTILITIES TOT. TRANSPORTATION, COMMUNICATIONS AND UTILITIES	8 8 62	948,523 117,588 1,705,690	840,219 105,152 1,491,912	53,038.83 6,637.69 94,176.51
5040 5070 5090 WHSL	GROCERIES AND RELATED PRODUCTS HARDWARE, PLUMBING AND HEATING EQUIP. AND SUPPLIES MISCELLANEOUS WHOLESALERS TOT. WHOLESALE TRADE	12 17	50,410 194,193	21,047 45,789	1,328.56 2,890.44
5200 5251	BUILDING MATERIALS HARDWARE STORES	5	297,736	148,475	9,372.48
5300 5310	GENERAL MERCHANDISE, EXCEPT DEPARTMENT STORES Department stores	6	68,259	67,876	4,284.66
5400 5540 5592 5599	RETAIL FOOD STORES GASOLINE SERVICE STATIONS MOBILE HOME DEALERS MISCELLANEOUS VEHICLE AND AUTO ACCESSORY DEALERS	9 10	155,027 1,468,804	145,079 348,310	9,158.11 21,987.04
5600 5700 5800	APPAREL AND ACCESSORY STORES FURNITURE, HOME FURNISHINGS AND APPLIANCE STORES EATING AND DRINKING PLACES	3 4 17	173,483 15,226 497,155	130,698 13,155 496,464	8,250.28 830.39 31,339.27

REPORT ND. 080

### TAXATION AND REVENUE DEPARTMENT STATE OF NEW MEXICO COMBINED REVENUE SYSTEM \* MONTHLY \* ANALYSIS OF GROSS RECEIPTS TAX BY STANDARD INDUSTRIAL CLASSIFICATION

\_

\* EDITED \*

# BUSINESS ACTIVITY REPORTED IN SEPTEMBER, 1998

LOCATION : 20-020 RMDR TADS CNTY

Υ.

SIC CODE		NO. TAX RETURNS	TOTAL REPORTED GROSS RECEIPTS	TAXABLE GROSS RECEIPTS	REPORTED TAX DUE
5813 5910 5920	LIQUOR DISPENSERS - BY THE DRINK DRUG AND PROPRIETARY STORES PACKAGE LIQUOR STORES	6	175,486	175,486	11,077.58
5990	MISCELLANEOUS RETAILERS	99	814,869	546,842	34,519.24
RETL	TOT. RETAIL TRADE	167	3,791,862	2,185,660	137,969.60
6100	CREDIT AGENCIES, EXCEPT BANKS AND S-AND-L ASSOC.				
6510 6550	REAL EST. OPER-LESR-AGT., ETC., AND TITLE ABSTRACT REAL ESTATE SUBDIVIDERS AND DEVELOPERS	10	223,122	223,122	14,084.59
FIRE	TOT. FINANCE, INSURANCE AND REAL ESTATE	13	306,269	306,269	19,333.22
7000	HOTELS, MOTELS, TRAILER PARKS AND OTHER LODGING	27	374,262	371.793	23,469.40
7200	PERSONAL SERVICES	36	388,443	355,654	22,450.64
7300	MISCELLANEOUS BUSINESS SERVICES	26	155,772	113,355	7,155.55
7500	AUTOMOBILE RENTAL, REPAIR AND OTHER SERVICES	16	95,010	75,610	4,772.89
7600	MISCELLANEOUS REPAIR SERVICES	5	19,122	18,986	1, 198, 46
7900 8010	AMUSEMENT AND RECREATION SERVICES PHYSICIANS, DENTISTS AND OTHERS			,	1,100110
8060	HOSPITALS AND OTHER HEALTH SERVICES	4	37,858	37,858	2,389.78
8100 8200	LEGAL SERVICES EDUCATIONAL SERVICES				
8600	NONPROFIT MEMBERSHIP ORGANIZATIONS				
8900	MISCELLANEOUS SERVICES	76	511,929	439,179	27,723.18
8910	ENGINEERING AND ARCHITECTURAL SERVICES	, 0	87,221	82.528	5,209.58
SERV	TOT. SERVICES	207	1,711,722	1,537,067	97,027,36
					•
9999	NONCLASSIFIABLE ESTABLISHMENTS - (SERVICES)				
ToT					
TOT-	TOTAL FOR ALL INDUSTRIES IN THIS LOCATION	634	13,693,634	10,144,219	640,353.14
TEL-	INTERSTATE TELECOMMUNICATIONS	27	120,087	119,750	E 080 20
·		21	120,087	119,750	5,089.39

PAGE 324 RUN DATE: 10/09/98 RUN NUMBER: 249.00

\_

#### TAXATION AND REVENUE DEPARTMENT STATE OF NEW MEXICO

COMBINED REVENUE SYSTEM ANALYSIS OF GROSS RECEIPTS TAX BY STANDARD INDUSTRIAL CLASSIFICATION

\* MONTHLY \* \* EDITED \*

BUSINESS ACTIVITY REPORTED IN SEPTEMBER, 1998

LOCATION : 22-127 MOUNTAINAIR

SIC CODE		NO. TAX RETURNS	TOTAL REPORTED GROSS RECEIPTS	TAXABLE GROSS RECEIPTS	REPORTED TAX DUE
1500 1700 CONS	GENERAL BUILDING CONTRACTORS SPECIAL TRADE CONTRACTORS TOT. CONTRACT CONSTRUCTION	6	144,879	12,828	801.75
2400 3600 MFG-	LUMBER, WOOD AND PAPER PRODUCTS ELECTRICAL MACHINERY,EQUIPMENT AND SUPPLIES TOT. MANUFACTURING	3	439	394	24.63
4200 4810 4900	MOTOR FREIGHT TRANS., WAREHOUSING, TRANS. SERVICES TELEPHONE AND TELEGRAPH COMMUNICATIONS	21	26,688	26,388	1,649.23
4900 TCU-	ELECTRIC WATER AND SANITARY SERVICE UTILITIES TOT. TRANSPORTATION, COMMUNICATIONS AND UTILITIES	27	113,732	106,234	6,639.60
5060 5080 5090 WHSL	ELECTRICAL GOODS AND HOUSEHOLD APPLIANCES MACHINERY, EQUIPMENT AND SUPPLIES MISCELLANEOUS WHOLESALERS TOT. WHOLESALE TRADE	5	122,818	36,957	2,309.83
5300 5400 5599 5700	GENERAL MERCHANDISE, EXCEPT DEPARTMENT STORES RETAIL FOOD STORES MISCELLANEOUS VEHICLE AND AUTO ACCESSORY DEALERS FURNITURE, HOME FURNISHINGS AND APPLIANCE STORES	3	77,561	64,903	4,056.42
5800 5813	EATING AND DRINKING PLACES LIQUOR DISPENSERS - BY THE DRINK	5	33,620	33,620	2,101.27
5990 RETL	MISCELLANEOUS RETAILERS TOT. RETAIL TRADE	19 31	83,577 224,902	61,148 189,605	3,821.77 11,850.33
6000 6100 6510 FIRE	BANKS CREDIT AGENCIES, EXCEPT BANKS AND S-AND-L ASSOC. REAL EST. OPER-LESR-AGT., ETC., AND TITLE ABSTRACT TOT. FINANCE, INSURANCE AND REAL ESTATE	4	9,540	9,412	588.28
7000 7200	HOTELS, MOTELS, TRAILER PARKS AND OTHER LODGING PERSONAL SERVICES				
7300 7500 7600 8010	MISCELLANEOUS BUSINESS SERVICES AUTOMOBILE RENTAL, REPAIR AND OTHER SERVICES MISCELLANEOUS REPAIR SERVICES PHYSICIANS, DENTISTS AND OTHERS	5 8	2,912 3,727	2,912 3,727	182.00 232.92
8900 SERV	MISCELLANEOUS SERVICES TOT. SERVICES	11 29	18,211 38,578	18,211 38,551	1,138.21 2,409.48

R	EF	<b>'</b> OF	T١	NO	 080	

PAGE 326 RUN DATE: 10/09/98 RUN NUMBER: 249.00

\* MONTHLY \* \* EDITED \*

LOCAT	ION : 22-127 MOUNTAINAIR				
SIC CODE		NO. TAX RETURNS	TOTAL REPORTED GROSS RECEIPTS	TAXABLE GROSS RECEIPTS	REPORTED TAX DUE
TOT-	TOTAL FOR ALL INDUSTRIES IN THIS LOCATION	105	654,889	393,982	24,623.90
TEL-	INTERSTATE TELECOMMUNICATIONS	14	5,075	5,042	214.30

REPORT	NO.	080
--------	-----	-----

\*

\* MONTHLY \* \* EDITED \*

LOCATION	:	22-159	MORIARTY	AIRPORT	
----------	---	--------	----------	---------	--

SIC CODE		NO. TAX RETURNS	TOTAL REPORTED GROSS RECEIPTS	TAXABLE GROSS RECEIPTS	REPORTED TAX DUE
1500 1700 CONS	GENERAL BUILDING CONTRACTORS SPECIAL TRADE CONTRACTORS TOT. CONTRACT CONSTRUCTION	3	16,541	16,541	940.77
7300 7600 8900 SERV	MISCELLANEOUS BUSINESS SERVICES MISCELLANEOUS REPAIR SERVICES MISCELLANEOUS SERVICES TOT. SERVICES	3	35,130	23,379	1,329.67
тот-	TOTAL FOR ALL INDUSTRIES IN THIS LOCATION	. 6	51,671	39,920	2,270.44

### TAXATION AND REVENUE DEPARTMENT STATE OF NEW MEXICO COMBINED REVENUE SYSTEM ANALYSIS OF GROSS RECEIPTS TAX BY STANDARD INDUSTRIAL CLASSIFICATION

PAGE 328

69.06

RUN DATE: 10/09/98

RUN NUMBER: 249.00

\* MONTHLY \* \* EDITED \*

### BUSINESS ACTIVITY REPORTED IN SEPTEMBER, 1998

LOCATION : 22-223 MORIARTY SIC NO. TAX TOTAL REPORTED TAXABLE REPORTED CODE RETURNS GROSS RECEIPTS GROSS RECEIPTS TAX DUE 0100 AGRICULTURAL PRODUCTION AGRI TOT. AGRICULTURE 1500 GENERAL BUILDING CONTRACTORS 1620 NON-BUILDING HEAVY CONTRACTORS, EXCEPT HIGHWAY 1700 SPECIAL TRADE CONTRACTORS 20 361.600 41,518 2.594.86 CONS TOT. CONTRACT CONSTRUCTION 29 507.369 158,512 9,907.02 2700 PRINTING AND PUBLISHING 3600 ELECTRICAL MACHINERY, EQUIPMENT AND SUPPLIES 3700 TRANSPORTATION EQUIPMENT 3900 MISCELLANEOUS MANUFACTURING MFG-TOT. MANUFACTURING 4100 LOCAL AND HIGHWAY PASSENGER TRANSPORTATION TELEPHONE AND TELEGRAPH COMMUNICATIONS 4810 20 93,092 87,681 5,480.04 ELECTRIC WATER AND SANITARY SERVICE UTILITIES 4900 TCU-TOT. TRANSPORTATION, COMMUNICATIONS AND UTILITIES 23 229,260 196,688 12,292.75 5040 GROCERIES AND RELATED PRODUCTS 5080 MACHINERY, EQUIPMENT AND SUPPLIES 5090 MISCELLANEOUS WHOLESALERS 6 4,238 1.105 5092 PETROLEUM AND PETROLEUM PRODUCTS 4 154.669 153,517 9.594.83 WHSL TOT. WHOLESALE TRADE 15 168,819 159,015 9.938.47 5300 GENERAL MERCHANDISE, EXCEPT DEPARTMENT STORES 5 93.566 70.864 4,429.02 5400 RETAIL FOOD STORES 3 773.733 678.236 42,389.72 5510 MOTOR VEHICLE DEALERS 5540 GASOLINE SERVICE STATIONS 5592 MOBILE HOME DEALERS MISCELLANEOUS VEHICLE AND AUTO ACCESSORY DEALERS 5599 3 118.786 82,248 5,140.48 5600 APPAREL AND ACCESSORY STORES EATING AND DRINKING PLACES 5800 12 689,554 687,987 42.999.16 LIQUOR DISPENSERS - BY THE DRINK 5813 5910 DRUG AND PROPRIETARY STORES \* 5990 MISCELLANEOUS RETAILERS 34 879,718 242.974 15,185.91 RETL TOT. RETAIL TRADE 64 3,440,018 2,462,608 153,913.03

6000 BANKS 4 36,683 30.290 1.893.15 CREDIT AGENCIES, EXCEPT BANKS AND S-AND-L ASSOC. 6100 INSURANCE AGENTS, CARRIERS, BROKERS AND SERVICES 6300 REAL EST. OPER-LESR-AGT., ETC., AND TITLE ABSTRACT 6510 4 12.949 12,949 809.33 FIRE TOT. FINANCE, INSURANCE AND REAL ESTATE 11 56.544 50,151 3,134.47

\* MONTHLY \* \* EDITED \*

# BUSINESS ACTIVITY REPORTED IN SEPTEMBER, 1998

LOCATION : 22-223 MORIARTY

SIC CODE		ND. TAX RETURNS	TOTAL REPORTED GROSS RECEIPTS	TAXABLE GROSS RECEIPTS	REPORTED TAX DUE
7000 7200 7300 7500 7600 7900 8100	HOTELS, MOTELS, TRAILER PARKS AND OTHER LODGING PERSONAL SERVICES MISCELLANEOUS BUSINESS SERVICES AUTOMOBILE RENTAL, REPAIR AND OTHER SERVICES MISCELLANEOUS REPAIR SERVICES AMUSEMENT AND RECREATION SERVICES LEGAL SERVICES	6 3 9 6	159,869 31,633 76,012 42,587	159,869 31,633 67,812 39,070	9,991.83 1,977.06 4,238.26 2,441.87
8900 8910	MISCELLANEOUS SERVICES ENGINEERING AND ARCHITECTURAL SERVICES	30	82,981	75,796	4,737.23
SERV	TOT. SERVICES	59	424,539	405,006	25,312.87
9999	NONCLASSIFIABLE ESTABLISHMENTS - (SERVICES)				
TOT-	TOTAL FOR ALL INDUSTRIES IN THIS LOCATION	213	4,921,837	3,457,100	216,068.54
TEL-	INTERSTATE TELECOMMUNICATIONS	14	16,622	16,620	706.36

### TAXATION AND REVENUE DEPARTMENT STATE OF NEW MEXICO COMBINED REVENUE SYSTEM ANALYSIS OF GROSS RECEIPTS TAX BY STANDARD INDUSTRIAL CLASSIFICATION

PAGE 330

RUN DATE: 10/09/98

RUN NUMBER: 249.00

\_

\* MONTHLY \* \* EDITED \*

LOCAT	ION : 22-314 WILLARD				
SIC CODE		ND. TAX RETURNS	TOTAL REPORTED GROSS RECEIPTS	TAXABLE GROSS RECEIPTS	REPDRTED TAX DUE
1700 CONS	SPECIAL TRADE CONTRACTORS TOT. CONTRACT CONSTRUCTION				
4810 4900 TCU-	TELEPHONE AND TELEGRAPH COMMUNICATIONS ELECTRIC WATER AND SANITARY SERVICE UTILITIES TOT. TRANSPORTATION, COMMUNICATIONS AND UTILITIES	4	11,426	10,081	617.44
5800 5990 RETL	EATING AND DRINKING PLACES MISCELLANEOUS RETAILERS TOT. RETAIL TRADE	3	30,203	30,203	1,849.94
7300 8900 SERV	MISCELLANEOUS BUSINESS SERVICES MISCELLANEOUS SERVICES TOT. SERVICES				
9999	NONCLASSIFIABLE ESTABLISHMENTS - (SERVICES)				
тот-	TOTAL FOR ALL INDUSTRIES IN THIS LOCATION	11	44,112	42,738	2,617.68
TEL-	INTERSTATE TELECOMMUNICATIONS	4	534	534	22.71

### TAXATION AND REVENUE DEPARTMENT STATE OF NEW MEXICO COMBINEO REVENUE SYSTEM ANALYSIS OF GROSS RECEIPTS TAX BY STANDARD INDUSTRIAL CLASSIFICATION

PAGE 331 RUN DATE: 10/09/98 RUN NUMBER: 249.00

\* MONTHLY \* \* EOITED \*

LOCATION	:	22-410	ENCINO
----------	---	--------	--------

SIC CODE		ND. TAX RETURNS	TOTAL REPORTED GROSS RECEIPTS	TAXABLE GROSS RECEIPTS	REPORTED TAX DUE
3600 MFG-	ELECTRICAL MACHINERY,EQUIPMENT AND SUPPLIES Tot. Manufacturing				
4200 4810 4900 TCU-	MOTOR FREIGHT TRANS., WAREHOUSING, TRANS. SERVICES TELEPHONE AND TELEGRAPH COMMUNICATIONS ELECTRIC WATER AND SANITARY SERVICE UTILITIES TOT. TRANSPORTATION, COMMUNICATIONS AND UTILITIES	5	4,506 89,077	4,380 30,324	246.38 1,705.71
5010 WHSL	MOTOR VEHICLES AND AUTOMOTIVE EQUIPMENT TOT. WHOLESALE TRADE				.,
5200 5300 5540 5990 RETL	BUILDING MATERIALS GENERAL MERCHANDISE, EXCEPT DEPARTMENT STORES GASOLINE SERVICE STATIONS MISCELLANEOUS RETAILERS TOT. RETAIL TRADE	5	89,852	23,862	1,342.23
7300 8900 SERV	MISCELLANEOUS BUSINESS SERVICES MISCELLANEOUS SERVICES TOT. SERVICES	4 4 8	2,021 7,671 9,692	1,243 7,002 8,244	69.91 393.85 463.76
TOT-	TOTAL FOR ALL INDUSTRIES IN THIS LOCATION	24	192,523	64,580	3,632.63
TEL-	INTERSTATE TELECOMMUNICATIONS	2	127	127	5.41

### TAXATION AND REVENUE DEPARTMENT STATE OF NEW MEXICO COMBINED REVENUE SYSTEM ANALYSIS OF GROSS RECEIPTS TAX BY STANDARD INDUSTRIAL CLASSIFICATION

PAGE 332 RUN DATE: 10/09/98 RUN NUMBER: 249.00

\* MONTHLY \* \* EDITED \*

			,		
LOCAT	ION : 22-503 ESTANCIA				
SIC CODE		ND. TAX RETURNS	TOTAL REPORTED GROSS RECEIPTS	TAXABLE GROSS RECEIPTS	REPORTED TAX DUE
0800 AGR I	FORESTRY AND FISHERIES TOT. AGRICULTURE				
1500 1620 1700 CDNS 3600	GENERAL BUILDING CONTRACTORS NON-BUILDING HEAVY CONTRACTORS, EXCEPT HIGHWAY SPECIAL TRADE CONTRACTORS TOT. CONTRACT CONSTRUCTION ELECTRICAL MACHINERY,EQUIPMENT AND SUPPLIES	5 10	3,809 216,790	3,334 216,315	204.19 13,249.28
MFG-	TOT. MANUFACTURING				
4200 4810 4900 TCU-	MOTOR FREIGHT TRANS., WAREHOUSING, TRANS. SERVICES TELEPHONE AND TELEGRAPH COMMUNICATIONS ELECTRIC WATER AND SANITARY SERVICE UTILITIES TOT. TRANSPORTATION, COMMUNICATIONS AND UTILITIES	19 24	44,545 432,330	44,189 88,126	2,706.60
5080	MACHINERY, EQUIPMENT AND SUPPLIES		402,000	00,120	5,397.71
5090 5092	MISCELLANEOUS WHOLESALERS PETROLEUM AND PETROLEUM PRODUCTS	6	2,164	2,164	132.54
WHSL	TOT. WHOLESALE TRADE	9	47,065	38,021	2,328.79
5300 5400 5540 5600 5700 5800 5990 RETL	GENERAL MERCHANDISE, EXCEPT DEPARTMENT STORES RETAIL FOOD STORES GASOLINE SERVICE STATIONS APPAREL AND ACCESSORY STORES FURNITURE, HOME FURNISHINGS AND APPLIANCE STORES EATING AND DRINKING PLACES MISCELLANEOUS RETAILERS TOT. RETAIL TRADE	15 22	58,601 308,802	43,316 268,931	2,653.11
6000	BANKS		000,002	200,331	16,472.02
6300 6510 FIRE	INSURANCE AGENTS, CARRIERS, BRDKERS AND SERVICES REAL EST. OPER-LESR-AGT., ETC., AND TITLE ABSTRACT TOT. FINANCE, INSURANCE AND REAL ESTATE	4	30,029	28,259	1,730.86
7200	PERSONAL SERVICES		,-=0	20,200	1,730.86
7300 7500 7600	MISCELLANEOUS BUSINESS SERVICES AUTOMOBILE RENTAL, REPAIR AND OTHER SERVICES MISCELLANEOUS REPAIR SERVICES	4	2,902	2,295	140.56
8900 SERV	MISCELLANEOUS SERVICES TOT. SERVICES	8 17	10,000 59,109	10,000 55,500	612.47 3,399.34

#### TAXATION AND REVENUE DEPARTMENT STATE OF NEW MEXICO COMBINED REVENUE SYSTEM ANALYSIS OF GROSS RECEIPTS TAX BY STANDARD INDUSTRIAL CLASSIFICATION

\* MONTHLY \* \* EDITED \*

LOCATION : 22-5	D3 ESTANCIA				
SIC CODE		NO. TAX RETURNS	TOTAL REPORTED GROSS RECEIPTS	TAXABLE GROSS RECEIPTS	REPORTED TAX DUE
9999 NONCLASS	IFIABLE ESTABLISHMENTS - (SERVICES)				
TOT- TOTAL FO	R ALL INDUSTRIES IN THIS LOCATION	89	1,105,599	705,868	43,234.40
TEL- INTERSTA	TE TELECOMMUNICATIONS	14	7,503	7,484	318.05

### TAXATION AND REVENUE DEPARTMENT STATE OF NEW MEXICO COMBINED REVENUE SYSTEM ANALYSIS OF GROSS RECEIPTS TAX BY STANDARD INDUSTRIAL CLASSIFICATION

\_\_\_\_

\* MONTHLY \* \* EDITED \*

# BUSINESS ACTIVITY REPORTED IN SEPTEMBER, 1998

LOCATION : 22-022 RMDR TORRANCE CNTY

SIC CODE		NO. TAX RETURNS	TOTAL REPORTED GROSS RECEIPTS	TAXABLE GROSS RECEIPTS	REPORTED TAX DUE
0100 AGRI	AGRICULTURAL PRODUCTION TOT. AGRICULTURE				
1389 1400 MINE	OIL AND GAS FIELD SERVICES, EXCEPT DRILLING NONMETALLIC MINERALS, EXCEPT FUELS AND POTASH TOT. MINING				
1500 1620 1700 CONS	GENERAL BUILDING CONTRACTORS NON-BUILDING HEAVY CONTRACTORS, EXCEPT HIGHWAY SPECIAL TRADE CONTRACTORS TOT. CONTRACT CONSTRUCTION	33 5 25 63	492,713 42,869 252,732 788,315	396,527 42,869 125,109 564,505	22,552.44 2,438.20 7,115.10 32,105.74
2010 2700 3200 3900 MFG-	MEAT PACKING AND OTHER MEAT PRODUCTS PRINTING AND PUBLISHING STONE, CLAY, GLASS, AND CONCRETE PRODUCTS MISCELLANEOUS MANUFACTURING TOT. MANUFACTURING	6	25,090 760,275	25,090	1,426.96
4100 4200 4810 4900 TCU-	LOCAL AND HIGHWAY PASSENGER TRANSPORTATION MOTOR FREIGHT TRANS., WAREHOUSING, TRANS. SERVICES TELEPHONE AND TELEGRAPH COMMUNICATIONS ELECTRIC WATER AND SANITARY SERVICE UTILITIES TOT. TRANSPORTATION, COMMUNICATIONS AND UTILITIES	17 5 27	209,154 523,891 834,296	202,278 512,934 776,361	32,936.44 11,504.58 29,173.12 44,155.52
5070 5090 WHSL	HARDWARE, PLUMBING AND HEATING EQUIP. AND SUPPLIES MISCELLANEOUS WHOLESALERS TOT. WHOLESALE TRADE	7	165,759	46,069	2,620.17
5300 5310 5540 5600 5700 5800 5813 5990 RETL	GENERAL MERCHANDISE, EXCEPT DEPARTMENT STORES DEPARTMENT STORES GASOLINE SERVICE STATIONS APPAREL AND ACCESSORY STORES FURNITURE, HOME FURNISHINGS AND APPLIANCE STORES EATING AND DRINKING PLACES LIQUOR DISPENSERS - BY THE DRINK MISCELLANEOUS RETAILERS TOT. RETAIL TRADE	29 38	264,260 824,817	106,810 661,859	6,074.86 37,643.26
6100 6300 6510 FIRE 7000	CREDIT AGENCIES, EXCEPT BANKS AND S-AND-L ASSOC. INSURANCE AGENTS, CARRIERS, BROKERS AND SERVICES REAL EST. OPER-LESR-AGT., ETC., AND TITLE ABSTRACT TOT. FINANCE, INSURANCE AND REAL ESTATE HOTELS, MOTELS, TRAILER PARKS AND OTHER LODGING	7	16,114	16,114	916.48
	and any other could and any other could and				

PAGE 334 RUN DATE: 10/09/98 RUN NUMBER: 249.00

\* MONTHLY \* \* EDITED \*

# BUSINESS ACTIVITY REPORTED IN SEPTEMBER, 1998

LOCATION : 22-022 RMDR TORRANCE CNTY

SIC CODE		NO. TAX RETURNS	TOTAL REPORTED GROSS RECEIPTS	TAXABLE GROSS RECEIPTS	REPORTED TAX DUE
7200 7300 7500 7900	PERSONAL SERVICES MISCELLANEOUS BUSINESS SERVICES AUTOMOBILE RENTAL, REPAIR AND OTHER SERVICES AMUSEMENT AND RECREATION SERVICES	3 13 4	12,455 1,394,906 21,296	12,455 1,388,979 19,483	708.40 78,998.20 1,108.12
8010 8900 8910	PHYSICIANS, DENTISTS AND OTHERS MISCELLANEOUS SERVICES ENGINEERING AND ARCHITECTURAL SERVICES	4 34	40,186 143,213	40,186 99,684	2,285.56 5,669.54
SERV 9999	TOT. SERVICES	62	1,639,896	1,588,627	90,353.20
9999 TOT-	NONCLASSIFIABLE ESTABLISHMENTS - (SERVICES)				
TEL-	INTERSTATE TELECOMMUNICATIONS	221	5,227,836	4,357,331	247,822.71
		13	30,346	30,345	1,289.66

### TAXATION AND REVENUE DEPARTMENT STATE OF NEW MEXICO COMBINED REVENUE SYSTEM ANALYSIS OF GROSS RECEIPTS TAX BY STANDARD INDUSTRIAL CLASSIFICATION

\_

PAGE 336 RUN DATE: 10/09/98 RUN NUMBER: 249.00

\* MONTHLY \* \* EDITED \*

LOCATION : 18-1	28 CLAYTON
-----------------	------------

SIC CODE		NO. TAX RETURNS	TOTAL REPORTED GROSS RECEIPTS	TAXABLE GROSS RECEIPTS	REPORTED TAX DUE
O1OO AGRI	AGRICULTURAL PRODUCTION TOT. AGRICULTURE				
1500 1610 1700 CONS	GENERAL BUILDING CONTRACTORS HIGHWAY CONTRACTORS SPECIAL TRADE CONTRACTORS TOT. CONTRACT CONSTRUCTION	8 17	186,668 470,942	76,673 337,636	4,744.11 20,891.23
2700 3200 3600 3700 3900 MFG-	PRINTING AND PUBLISHING STONE, CLAY, GLASS, AND CONCRETE PRODUCTS ELECTRICAL MACHINERY,EQUIPMENT AND SUPPLIES TRANSPORTATION EQUIPMENT MISCELLANEOUS MANUFACTURING TOT. MANUFACTURING	6	82,075	31,039	1 000 54
4100	LOCAL AND HIGHWAY PASSENGER TRANSPORTATION	Ū	62,075	31,039	1,920.54
4200 4810 4830 4900	MOTOR FREIGHT TRANS., WAREHOUSING, TRANS. SERVICES TELEPHONE AND TELEGRAPH COMMUNICATIONS RADIO AND TELEVISION BROADCASTING ELECTRIC WATER AND SANITARY SERVICE UTILITIES	16	99,159	92,439	5,719.64
4920 TCU-	GAS UTILITIES TOT. TRANSPORTATION, COMMUNICATIONS AND UTILITIES	7 30	33,785	31,508	1,949.59
5020 5090 5092 WHSL	DRUGS, CHEMICALS AND ALLIED PRODUCTS MISCELLANEOUS WHOLESALERS PETROLEUM AND PETROLEUM PRODUCTS TOT. WHOLESALE TRADE	10	328,784 33,737	284,323 6,423	17,592.45 397.40
5200	BUILDING MATERIALS				
5251 5300 5310	HARDWARE STORES GENERAL MERCHANDISE, EXCEPT DEPARTMENT STORES DEPARTMENT STORES	6	133,597	132,955	8,226.59
5400	RETAIL FOOD STORES	6	509,488	470,751	29,127.75
5540 5599	GASOLINE SERVICE STATIONS MISCELLANEOUS VEHICLE AND AUTO ACCESSORY DEALERS	6	156,120	71,755	4,439.86
5600 5700	APPAREL AND ACCESSORY STORES FURNITURE, HOME FURNISHINGS AND APPLIANCE STORES	5	24,635	24,635	1,524.32
5800	EATING AND DRINKING PLACES	3	64,547	64,458	3,988.31
5910 5920	DRUG AND PROPRIETARY STORES PACKAGE LIQUOR STORES	3	89,635	74,543	4,612.33
5990	MISCELLANEOUS RETAILERS	35	137,658	128,435	7,946.89
RETL	TOT. RETAIL TRADE	72	1,343,605	1,171,105	72,462.13
			.,,	,,,,,,,,,,,,,,,,,,,,,,,,,,,,,,,,,,,,,,,	12,402.13

#### TAXATION AND REVENUE DEPARTMENT STATE OF NEW MEXICO COMBINED REVENUE SYSTEM ANALYSIS OF GROSS RECEIPTS TAX BY STANDARD INDUSTRIAL CLASSIFICATION

PAGE 337 RUN DATE: 10/09/98 RUN NUMBER: 249.00

\* MONTHLY \* \* EDITED \*

# BUSINESS ACTIVITY REPORTED IN SEPTEMBER, 1998

LOCATION : 18-128 CLAYTON

SIC CODE		NO. TAX RETURNS	TOTAL REPORTED GROSS RECEIPTS	TAXABLE GROSS RECEIPTS	REPORTED TAX DUE
6000 6300 6510 FIRE	BANKS INSURANCE AGENTS, CARRIERS, BROKERS AND SERVICES REAL EST. OPER-LESR-AGT., ETC., AND TITLE ABSTRACT TOT. FINANCE, INSURANCE AND REAL ESTATE				
7000 7200	HOTELS, MOTELS, TRAILER PARKS AND OTHER LODGING PERSONAL SERVICES	9	280,520	280,347	17,346.46
7300 7500	MISCELLANEOUS BUSINESS SERVICES AUTOMOBILE RENTAL, REPAIR AND OTHER SERVICES	12	194,454	177,160	10,961.77
7600	MISCELLANEOUS REPAIR SERVICES	3 3	15,308	15,308	947.20
8010 8060 8100	PHYSICIANS, DENTISTS AND OTHERS HOSPITALS AND OTHER HEALTH SERVICES LEGAL SERVICES	3	37,510	35,375	2,188.82
8900 8910	MISCELLANEOUS SERVICES ENGINEERING AND ARCHITECTURAL SERVICES	13	43,432	43,432	2,687.35
SERV	TOT. SERVICES	48	821,997	795,801	49,240.21
тот-	TOTAL FOR ALL INDUSTRIES IN THIS LOCATION	189	3,195,233	2,724,142	168,556.34
TEL-	INTERSTATE TELECOMMUNICATIONS	11	81,943	81,938	3,482.36

					-
	STAT	ND REVENUE DEF E OF NEW MEXIC ED REVENUE SYS X BY STANDARD		ICATION	PAGE 338 RUN DATE: 10/09/98 RUN NUMBER: 249.00
	BUSINESS ACTIVITY	REPORTED IN S	EPTEMBER, 1998		
LOCAT	ION : 18-224 DES MOINES				
SIC CODE		NO. TAX Returns	TOTAL REPORTED GROSS RECEIPTS	TAXABLE GROSS RECEIPTS	REPORTED TAX DUE
1500 1620 1700 CONS	GENERAL BUILDING CONTRACTORS NON-BUILDING HEAVY CONTRACTORS, EXCEPT HIGHWAY SPECIAL TRADE CONTRACTORS TOT. CONTRACT CONSTRUCTION				
48 10 4900 4920 TCU- 5090	TELEPHONE AND TELEGRAPH COMMUNICATIONS ELECTRIC WATER AND SANITARY SERVICE UTILITIES GAS UTILITIES TOT. TRANSPORTATION, COMMUNICATIONS AND UTILITIES MISCELLANEOUS WHOLESALERS	10	67,508	44,459	2,639.76
WHSL	TOT. WHOLESALE TRADE				
5300 5990 RETL	GENERAL MERCHANDISE, EXCEPT DEPARTMENT STORES MISCELLANEOUS RETAILERS TOT. RETAIL TRADE	3 5 8	4,082 2,380 6,461	4,082 2,380 6,461	242.35 141.30 383.65
6000 FIRE	BANKS TOT. FINANCE, INSURANCE AND REAL ESTATE				
7000 7300 8900	HOTELS, MOTELS, TRAILER PARKS AND OTHER LODGING MISCELLANEOUS BUSINESS SERVICES MISCELLANEOUS SERVICES	3	4,999	4,775	283.54
SERV	TOT. SERVICES	6	8,676	8,452	501.83
			,	C, 102	501.65
TOT-	TOTAL FOR ALL INDUSTRIES IN THIS LOCATION	29	98,279	74,902	4,447.33
TEL-	INTERSTATE TELECOMMUNICATIONS	5	1,524	1,511	64.22

	D. 080 Monthly * Edited *	TAXA ANALYSIS OF GROSS RECEI	TION AND REVENUE DE STATE OF NEW MEXI COMBINED REVENUE SY PTS TAX BY STANDARD	CO STEM	FICATION	PAGE 339 RUN DATE: 10/09/98 RUN NUMBER: 249.00
		BUSINESS AC	TIVITY REPORTED IN	SEPTEMBER, 1998		
LOCATI	ION : 18-315	GRENVILLE				
SIC CODE			NO. TAX RETURNS	TOTAL REPORTED GROSS RECEIPTS	TAXABLE GROSS RECEIPTS	REPORTED TAX DUE
1500 CONS	GENERAL BUILDI TOT. CONTRACT	NG CONTRACTORS CONSTRUCTION				
4810 4900 TCU-	ELECTRIC WATER	TELEGRAPH COMMUNICATIONS AND SANITARY SERVICE UTILITIE ATION, COMMUNICATIONS AND UTIL				
5300 5310 5990 RETL	GENERAL MERCHA Department sto Miscellaneous Tot. Retail tr	RETAILERS	'S 4	545	545	33.73
7300 8900 SERV	MISCELLANEOUS MISCELLANEOUS TOT. SERVICES	BUSINESS SERVICES SERVICES	3	453	451	27.93
TOT-	TOTAL FOR ALL	INDUSTRIES IN THIS LOCATION	11	10,266	10,132	626.91
TEL-	INTERSTATE TEL	ECOMMUNICATIONS	2	96	96	4.06

REPORT NO. 080	TAXATION AND REVENUE DEPARTMENT STATE OF NEW MEXICO

PAGE 340 RUN DATE: 10/09/98 RUN NUMBER: 249.00

\*

---

\* MONTHLY \* \* EDITED \*

....

# BUSINESS ACTIVITY REPORTED IN SEPTEMBER, 1998

COMBINED REVENUE SYSTEM

ANALYSIS OF GROSS RECEIPTS TAX BY STANDARD INDUSTRIAL CLASSIFICATION

LOCATION : 18-411 FOLSOM

SIC CODE		NO. TAX RETURNS	TOTAL REPORTED GROSS RECEIPTS	TAXABLE GROSS RECEIPTS	REPORTED TAX DUE
4810 4900 TCU-	TELEPHONE AND TELEGRAPH COMMUNICATIONS ELECTRIC WATER AND SANITARY SERVICE UTILITIES TOT. TRANSPORTATION, COMMUNICATIONS AND UTILITIES	5	3,712	3,524	218.08
5300 5310 5800 5990 RETL	GENERAL MERCHANDISE, EXCEPT DEPARTMENT STORES DEPARTMENT STORES EATING AND DRINKING PLACES MISCELLANEOUS RETAILERS TOT. RETAIL TRADE	-	4.970	4 070	
KEIL	IUI. RETAIL TRADE	5	1,879	1,879	116.27
7300 8900 SERV	MISCELLANEOUS BUSINESS SERVICES MISCELLANEOUS SERVICES TOT. SERVICES	3	958	958	59.30
TOT-	TOTAL FOR ALL INDUSTRIES IN THIS LOCATION	13	6,550	6,362	393.65
TEL-	INTERSTATE TELECOMMUNICATIONS	3	327	327	13.91

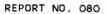
- \* MONTHLY \* \* EDITED \*

BUSINESS ACTIVITY REPORTED IN SEPTEMBER, 1998

LOCATION : 18-018 RMDR UNION CNTY

SIC		NO. TAX	TOTAL REPORTED	TAXABLE	REPORTED
CODE		RETURNS	GROSS RECEIPTS	GROSS RECEIPTS	TAX DUE
0700 AGR I	AGRICULTURAL SERVICES Tot. Agriculture				
1389 1400 MINE	OIL AND GAS FIELD SERVICES, EXCEPT DRILLING Nonmetallic Minerals, except fuels and potash Tot. Mining	3	28,871	28,871	1,515.74
1500 1610 1700 CONS	GENERAL BUILDING CONTRACTORS Highway contractors Special trade contractors Tot. contract construction	5	332,916	331,143	17,385.02
3200 3400 3900 MFG-	STONE, CLAY, GLASS, AND CONCRETE PRODUCTS PRIMARY METAL INDUST., FABRICATED METAL PRODUCTS MISCELLANEOUS MANUFACTURING TOT. MANUFACTURING	з	28,590	14,845	779.34
4100 4200 4810 4900 4920 TCU-	LOCAL AND HIGHWAY PASSENGER TRANSPORTATION MOTOR FREIGHT TRANS., WAREHOUSING, TRANS. SERVICES TELEPHONE AND TELEGRAPH COMMUNICATIONS ELECTRIC WATER AND SANITARY SERVICE UTILITIES GAS UTILITIES TOT. TRANSPORTATION, COMMUNICATIONS AND UTILITIES	20 3 7 33	36,018 1,578,266 211,149 1,832,206	34,401 1,574,085 210,556 1,825,815	1,806.06 82,639.46 11,054.17 95,855.31
5092 WHSL	PETROLEUM AND PETROLEUM PRODUCTS TOT. WHOLESALE TRADE				
5300 5310 5540 5800	GENERAL MERCHANDISE, EXCEPT DEPARTMENT STORES DEPARTMENT STORES GASOLINE SERVICE STATIONS EATING AND DRINKING PLACES	3	25,358	25,344	1,330.55
5990 RETL	MISCELLANEOUS RETAILERS TOT. RETAIL TRADE	10 17	103,291 170,535	14,962 82,193	785.53 4,315.12
7300 7500 7600 8900 SERV	MISCELLANEOUS BUSINESS SERVICES AUTOMOBILE RENTAL, REPAIR AND OTHER SERVICES MISCELLANEOUS REPAIR SERVICES MISCELLANEOUS SERVICES TOT. SERVICES	3 16 22	12,167 182,168 200,309	8,993 175,602 190,242	472.14 9,219.12 9,987.71
9396	LOCAL GOVERNMENT - SPECIAL DISTRICTS AND OTHER				

GOVT TOT. GOVERNMENT



----

### TAXATION AND REVENUE DEPARTMENT STATE OF NEW MEXICO COMBINED REVENUE SYSTEM ANALYSIS OF GROSS RECEIPTS TAX BY STANDARD INDUSTRIAL CLASSIFICATION

PAGE 342 RUN DATE: 10/09/98 RUN NUMBER: 249.00

\* MONTHLY \* \* EDITED \*

	LOCATION	:	18-018	RMDR	UNION	CNTY	
--	----------	---	--------	------	-------	------	--

SIC CODE		NO. TAX RETURNS	TOTAL REPORTED GROSS RECEIPTS	TAXABLE GROSS RECEIPTS	REPORTED TAX DUE
9999	NONCLASSIFIABLE ESTABLISHMENTS - (SERVICES)				
TOT-	TOTAL FOR ALL INDUSTRIES IN THIS LOCATION	89	2,699,533	2,561,085	134,456.99
TEL-	INTERSTATE TELECOMMUNICATIONS	11	420	420	17.85

### TAXATION AND REVENUE DEPARTMENT STATE OF NEW MEXICO COMBINED REVENUE SYSTEM ANALYSIS OF GROSS RECEIPTS TAX BY STANDARD INDUSTRIAL CLASSIFICATION

PAGE 343 RUN DATE: 10/09/98 RUN NUMBER: 249.00

\* MONTHLY \* \* EDITED \*

SICNO. TAX RETURNSTOTAL REPORTED GROSS RECEIPTSTAXABLE GROSS RECEIPTSPEPORTED TAX.DUE0700 AGRICULTURAL SERVICES AGRICAGRICULTURAL SERVICES TOT. AGRICULTURENO. TAX TOT. AGRICULTURESECONDAL1400 1400 1620NOMETALLIC MINERALS, EXCEPT FUELS AND POTASHSECONDALSECONDAL1500 16200 16200 16200 16200 16200 16200 16200 162000 162000 162000 162000 1620000 162000000000000000000000000000000000000	LOCAT	ION : 14-129 BELEN				
AGRI       TOT. AGRICULTURE         1400       NONMETALLIC MINERALS, EXCEPT FUELS AND POTASH         MINE       TOT. MINING         1500       GENERAL BUILDING CONTRACTORS         1200       NON-BUILDING CONTRACTORS         1200       RECAL TRADE CONTRACTORS         1200       PECIAL TRADE CONSTRUCTION         1201       TARA CONSTRUCTION         1202       PERNIEN AND PUBLISHING         1200       PERNIEN AND ACCESSORIES         1200       MACHINERY, EXCEPT ELECTRICAL         1200       MACHINERY, EXCEPT AND SOPTATION         1200       LOCAL AND HIGHWAY PASSENGER TRANSPORTATION         1200       LOCAL AND HIGHWAY PASSENGER TRANSPORTATION         1400       LOCAL AND HIGHWAY PASSENGER TRANSPORTATION         1200       LOCAL AND HIGHWAY PASSENGER TRANSPORTATIONS         121111ES       7       66.9225						
MINE       TOT. MINING         1500       GENERAL BUILDING CONTRACTORS         1620       NON-BUILDING LADY CONTRACTORS, EXCEPT HIGHWAY         1700       SPECIAL TRADE CONTRACTORS, EXCEPT HIGHWAY         1700       PRINTING AND PUBLISHING         2000       PETROLEUM REFINING AND PUBLISHING         3000       STONE, CLAY, GLASS, AND CONCRETE PRODUCTS         3000       MICCEPTOLEUM REFINING AND PUBLISHING         3000       MICCEPTOLEUM REFINING AND PUBLISHING         3000       MICCEPTOLEUM REFINING AND PUBLISHING         3000       MICCEPTOLEUM REFINING AND ACCESSORIES         3700       TRANSPORTATION EQUIPMENT         3000       MISCELLANEOULTING         110       111.453       40.251         110       111.453       40.251         110       LOCAL AND HIGHWAY PASENGER TRANSPORTATION         4100       LOCAL AND HIGHWAY PASENGER TRANSPOR						
1620       NON-BUILDING HEAVY CONTRACTORS, EXCEPT HIGHWAY         1700       SPECIAL TRADE CONTRACTORS       41       595,503       246,926       15,432.89         1700       SPECIAL TRADE CONTRACT CONSTRUCTION       58       809,770       440,194       27,512.11         2700       PERNTING AND PUBLISHING       200       PERNELUM REFINING AND RELATED INDUSTRIES       200       539-       517-       32.31-         3600       MACHINERY, ECORF TELECTRICAL       0       539-       517-       32.31-         3600       TRANSPORTATION EQUIPMENT AND SUPPLIES       0       518       2,444,330       134,541       8,408.81         3900       MISCELLANEOUS MANUFACTURING       10       111,453       40,251       2,515.67         3900       MISCELLANEOUS MANUFACTURING       18       2,444,330       134,541       8,408.81         4100       LOCAL AND HIGHWAY PASENGER TRANSPORTATION       3       62,4577       562,127       35,132.93         4900       ELECTRICIAL RAND AND ALLIED PRODUCTS       7       66,925       63,911       3,994.43         4900       GAS UTILITIES       3       2,283       4,075       254.69         5020       DRUGS, CHEMICALS AND ALLIED PRODUCTS       3       2,983       4,075						
2800         PETROLEUM REFINING AND RELATED INDUSTRIES           3200         STOME, CLAY, GLASS, AND CONCRETE PRODUCTS         0         539-         517-         32.31-           3600         ELECTRICAL MACHINERY, EQUIPMENT AND SUPPLIES         0         111,453         40.251         2.515.67           3600         IECTROLIC COMPONENTS AND ACCESSORIES         10         111,453         40.251         2.515.67           3700         TRANSPORTATION EQUIPMENT         18         2.444,330         134,541         8.408.81           4100         LOCAL AND HIGHWAY PASSENGER TRANSPORTATION         18         2.444,330         134,541         8.408.81           4100         LOCAL AND HIGHWAY PASSENGER TRANSPORTATION         18         2.444,330         134,541         8.408.81           4100         LOCAL AND HIGHWAY PASSENGER TRANSPORTATION         18         2.444,330         134,541         8.408.81           4100         LECTRIC WATER AND SANTARY SERVICE UTILITIES         31         207,651         206,421         12,901.30           4200         GAS UTILITIES         7         66.925         63,911         3.994.43           5020         DRUGS, CHEMICALS AND ALLIED PRODUCTS         2         53,132.93         593.64           5030         MICHARERY, EQUIPMENT	1620 1700	NON-BUILDING HEAVY CONTRACTORS, EXCEPT HIGHWAY SPECIAL TRADE CONTRACTORS				
4100LOCAL AND HIGHWAY PASSENGER TRANSPORTATION 4200104,0418,408.814100MOTOR FREIGHT TRANS., WAREHOUSING, TRANS. SERVICES 481031207,651206,42112,901.304900ELECTRIC WATER AND SANITARY SERVICE UTILITIES 490031207,651206,42112,901.304920GAS UTILITIES TOT. TRANSPORTATION, COMMUNICATIONS AND UTILITIES 4920766,925 63,91163,9113,994.435020DRUGS, CHEMICALS AND ALLIED PRODUCTS 	2900 3200 3500 3600 3670 3700 3900	PETROLEUM REFINING AND RELATED INDUSTRIES STONE, CLAY, GLASS, AND CONCRETE PRODUCTS MACHINERY, EXCEPT ELECTRICAL ELECTRICAL MACHINERY,EQUIPMENT AND SUPPLIES ELECTRONIC COMPONENTS AND ACCESSORIES TRANSPORTATION EQUIPMENT MISCELLANEOUS MANUFACTURING	-	111,453		
4900ELECTRIC WATER AND SANITARY SERVICE UTILITIES766.92563.9113.994.434920GAS UTILITIES766.92563.9113.594.43TCU-TOT. TRANSPORTATION, COMMUNICATIONS AND UTILITIES43624,577562,12735,132.935020DRUGS, CHEMICALS AND ALLIED PRODUCTS6244.3149.498593.645040GROCERIES AND RELATED PRODUCTS6244.3149.498593.645080MACHINERY, EQUIPMENT AND SUPPLIES32.9834.075254.695090MISCELLANEOUS WHOLESALERS20170.8998.348521.785092PETROLEUM AND PETROLEUM PRODUCTS33567.823119.9027.493.855003BUILDING MATERIALS33153.99899.7736.235.795400RETAIL FOOD STORES51.493.1191.309.63381.852.055400RETAIL FOOD STORES4175.421154.4449.652.785540GASOLINE SERVICE STATIONS580.25880.2585.016.115599MISCELLANEOUS VEHICLE AND AUTO ACCESSORY DEALERS5426.714356.34322.271.42	4100 4200	LOCAL AND HIGHWAY PASSENGER TRANSPORTATION MOTOR FREIGHT TRANS., WAREHOUSING, TRANS. SERVICES			134,541	8,408.81
4920       GAS UTILITIES       7       66,925       63,911       3,994.43         TCU-       TOT. TRANSPORTATION, COMMUNICATIONS AND UTILITIES       43       624,577       562,127       35,132.93         5020       DRUGS, CHEMICALS AND ALLIED PRODUCTS       6       244,314       9,498       593.64         5040       GROCERIES AND RELATED PRODUCTS       6       244,314       9,498       593.64         5080       MACHINERY, EQUIPMENT AND SUPPLIES       3       2,983       4,075       254.69         5090       MISCELLANEOUS WHOLESALERS       20       170.899       8,348       521.78         5092       PETROLEUM AND PETROLEUM PRODUCTS       33       567,823       119,902       7,493.85         5200       BUILDING MATERIALS       33       567,823       119,902       7,493.85         5200       BUILDING MATERIALS       3       153,998       9,773       6,235.79         5310       DEPARTMENT STORES       9       462,925       366,290       22,893.12         5510       MOTOR VEHICLE DEALERS       5       1,493,119       1,309,633       81,852.05         5510       MOTOR VEHICLE DEALERS       5       80,258       80,258       5,016.111         5529		TELEPHONE AND TELEGRAPH COMMUNICATIONS ELECTRIC WATER AND SANITARY SERVICE UTILITIES	31	207,651	206,421	12,901.30
5020DRUGS, CHEMICALS AND ALLIED PRODUCTS5040GROCERIES AND RELATED PRODUCTS6244,3149,498593.645080MACHINERY, EQUIPMENT AND SUPPLIES32,9834,075254.695090MISCELLANEOUS WHOLESALERS20170,8998,348521.785092PETROLEUM AND PETROLEUM PRODUCTS33567,823119,9027,493.855000BUILDING MATERIALS33567,823119,9027,493.855200BUILDING MATERIALS33567,823119,9027,493.855200BUILDING MATERIALS3153,99899,7736,235.795300GENERAL MERCHANDISE, EXCEPT DEPARTMENT STORES9462,925366,29022,893.125310DEPARTMENT STORES3153,99899,7736,235.795400RETAIL FOOD STORES51,493,1191,309,63381,852.055510MOTOR VEHICLE DEALERS4175,421154,4449,652.785592MOBILE HOME DEALERS5426,714356,34322,271.425699MISCELLANEOUS VEHICLE AND AUTO ACCESSORY DEALERS5426,714356,34322,271.42		GAS UTILITIES				
5040       GROCERIES AND RELATED PRODUCTS       6       244,314       9,498       593.64         5080       MACHINERY, EQUIPMENT AND SUPPLIES       3       2,983       4,075       254.69         5090       MISCELLANEOUS WHOLESALERS       20       170,899       8,348       521.78         5092       PETROLEUM AND PETROLEUM PRODUCTS       33       567,823       119,902       7,493.85         5000       BUILDING MATERIALS       33       567,823       119,902       7,493.85         5200       BUILDING MATERIALS       3       153,998       99,773       6,235.79         5400       RETAIL FOOD STORES       3       153,998       99,773       6,235.79         5400       RETAIL FOOD STORES       5       1,493,119       1,309,633       81,852.05         5510       MOTOR VEHICLE DEALERS       4       175,421       154,444       9,652.78         5540       GASOLINE SERVICE STATIONS       5       80,258       80,258       5,016.11         5592       MOBILE HOME DEALERS       5       426,714       356,343       22,271.42			43	624,577	562,127	35,132.93
5300       GENERAL MERCHANDISE, EXCEPT DEPARTMENT STORES       9       462,925       366,290       22,893.12         5310       DEPARTMENT STORES       3       153,998       99,773       6,235.79         5400       RETAIL FOOD STORES       5       1,493,119       1,309,633       81,852.05         5510       MOTOR VEHICLE DEALERS       4       175,421       154,444       9,652.78         5540       GASOLINE SERVICE STATIONS       5       80,258       5,016.11         5599       MISCELLANEOUS VEHICLE AND AUTO ACCESSORY DEALERS       5       426,714       356,343       22,271.42	5040 5080 5090 5092	GROCERIES AND RELATED PRODUCTS MACHINERY, EQUIPMENT AND SUPPLIES MISCELLANEOUS WHOLESALERS PETROLEUM AND PETROLEUM PRODUCTS	3 20	2,983 170,899	4,075 8,348	254.69 521.78
ECO2 ADDADEL AND ACCESCODY STODES	5300 5310 5400 5510 5540 5592	GENERAL MERCHANDISE, EXCEPT DEPARTMENT STORES DEPARTMENT STORES RETAIL FOOD STORES MOTOR VEHICLE DEALERS GASOLINE SERVICE STATIONS MOBILE HOME DEALERS	3 5 4 5	153,998 1,493,119 175,421 80,258	99,773 1,309,633 154,444 80,258	6,235.79 81,852.05 9,652.78 5,016.11

TAXATION AND REVENUE DEPARTMENT STATE OF NEW MEXICO COMBINED REVENUE SYSTEM \* MONTHLY \*

\* EDITED \*

ANALYSIS OF GROSS RECEIPTS TAX BY STANDARD INDUSTRIAL CLASSIFICATION

PAGE 344

RUN DATE: 10/09/98

RUN NUMBER: 249.00

# BUSINESS ACTIVITY REPORTED IN SEPTEMBER, 1998

LOCATION : 14-129 BELEN

SIC CODE		NO. TAX	TOTAL REPORTED	TAXABLE	REPORTED
CODE		RETURNS	GROSS RECEIPTS	GROSS RECEIPTS	TAX DUE
5700	FURNITURE, HOME FURNISHINGS AND APPLIANCE STORES	3	21.787	21,133	1,320.84
5800	EATING AND DRINKING PLACES	23	670,397	636,922	39,807,60
5813	LIQUOR DISPENSERS - BY THE DRINK		197,909	197,909	12,369.29
5910	DRUG AND PROPRIETARY STORES	•	107,000	107,000	12,363.29
5990	MISCELLANEOUS RETAILERS	69	8,260,644	6,307,746	394,233.52
RETL	TOT. RETAIL TRADE	146	13,623,637	10,751,044	671,939.67
					0/1,000.0/
6000	BANKS	3	79,172	70,112	4,382.03
6120	SAVINGS AND LOAN ASSOCIATIONS				,
6300	INSURANCE AGENTS, CARRIERS, BROKERS AND SERVICES				
6510	REAL EST. OPER-LESR-AGT., ETC., AND TITLE ABSTRACT	5	89,792	86,988	5,436.78
6550	REAL ESTATE SUBDIVIDERS AND DEVELOPERS	_			-
6700 FIRE	HOLDING AND OTHER INVESTMENT COMPANIES	3	59,752	55,852	3,490.74
FIRE	TOT. FINANCE, INSURANCE AND REAL ESTATE	14	239,194	219,894	13,743.37
7000	HOTELS, MOTELS, TRAILER PARKS AND OTHER LODGING	3	07 004	07.004	
7200	PERSONAL SERVICES	30	97,304	97,304	6,081.52
7300	MISCELLANEOUS BUSINESS SERVICES	20	130,149	128,244	8,015.28
7500	AUTOMOBILE RENTAL, REPAIR AND OTHER SERVICES	13	376,979	364,254	22,765.91
7600	MISCELLANEOUS REPAIR SERVICES	3	293,216 33,720	280,046	17,502.88
7900	AMUSEMENT AND RECREATION SERVICES	3	33,720	28,281	1,767.55
8010	PHYSICIANS, DENTISTS AND OTHERS	13	330,412	202 045	
8060	HOSPITALS AND OTHER HEALTH SERVICES	6	677,566	293,045	18,315.35
8100	LEGAL SERVICES	5	49,689	616,441 49,089	38,527.56
8200	EDUCATIONAL SERVICES	5	49,089	49,089	3,068.05
8900	MISCELLANEOUS SERVICES	52	335,412	243,802	15 007 05
8910	ENGINEERING AND ARCHITECTURAL SERVICES		555,412	243,802	15,237.65
SERV	TOT. SERVICES	148	2,333,459	2,109,492	131,843,36
			2,000,400	2,100,402	131,843.36
тот-	TOTAL FOR ALL INDUSTRIES IN THIS LOCATION	463	20,762,544	14 375 000	000 407 55
		403	20,762,544	14,375,006	898,437.38
TEL					
TEL-	INTERSTATE TELECOMMUNICATIONS	19	45,483	45,459	1,931.99

#### TAXATION AND REVENUE DEPARTMENT STATE OF NEW MEXICO COMBINED REVENUE SYSTEM ANALYSIS OF GROSS RECEIPTS TAX BY STANDARD INDUSTRIAL CLASSIFICATION

PAGE 345

RUN DATE: 10/09/98 RUN NUMBER: 249.00

\* MONTHLY \* \* EDITED \*

# BUSINESS ACTIVITY REPORTED IN SEPTEMBER, 1998

### LOCATION : 14-152 ALEXANDER AIRPORT

SIC	NO. TAX	TOTAL REPORTED	TAXABLE	REPORTED
CODE	Returns	GROSS RECEIPTS	GROSS RECEIPTS	TAX DUE

#### 2010 MEAT PACKING AND OTHER MEAT PRODUCTS MFG- TOT. MANUFACTURING

TOT-	TOTAL FOR ALL INDUSTRIES IN THIS LOCATION	1	3,481	3,481	197.96
TEL-	INTERSTATE TELECOMMUNICATIONS	1	953	953	40.48

١.

SIC CODE

#### TAXATION AND REVENUE DEPARTMENT STATE OF NEW MEXICO COMBINED REVENUE SYSTEM ANALYSIS OF GROSS RECEIPTS TAX BY STANDARD INDUSTRIAL CLASSIFICATION

PAGE 346 RUN DATE: 10/09/98 RUN NUMBER: 249.00

\* MONTHLY \* \* EDITED \*

# BUSINESS ACTIVITY REPORTED IN SEPTEMBER, 1998

# LOCATION : 14-225 GRANTS (V.)

RETURNS GRUSS RECEIPTS GRUSS RECEIPTS TAX DUE		NO. TAX RETURNS	TOTAL REPORTED GROSS RECEIPTS	TAXABLE GROSS RECEIPTS	REPORTED TAX DUE
---	--	--------------------	----------------------------------	---------------------------	---------------------

\* MONTHLY \* \* EDITED \*

LOCATION	:	14-316	LOS	LUNAS

SIC CODE		ND. TAX RETURNS	TOTAL REPORTED GROSS RECEIPTS	TAXABLE GROSS RECEIPTS	REPORTED TAX DUE
1500 1610 1620	GENERAL BUILDING CONTRACTORS HIGHWAY CONTRACTORS NON-BUILDING HEAVY CONTRACTORS, EXCEPT HIGHWAY	22	2,099,796	1,835,928	114,745.54
1700 CONS	SPECIAL TRADE CONTRACTORS TOT. CONTRACT CONSTRUCTION	70 97	1,753,149 3,877,094	725,315 2,573,278	45,332.23 160,829.93
2400 2700	LUMBER, WOOD AND PAPER PRODUCTS PRINTING AND PUBLISHING				
2900 3600 3700	PETROLEUM REFINING AND RELATED INDUSTRIES ELECTRICAL MACHINERY,EQUIPMENT AND SUPPLIES TRANSPORTATION EQUIPMENT	3	1,934	1,797	112.32
3900 MFG-	MISCELLANEOUS MANUFACTURING TOT. MANUFACTURING	9 17	64,356 535,658	33,619 392,659	2,101.17 24,541.21
4200 4810 4900	MOTOR FREIGHT TRANS., WAREHOUSING, TRANS. SERVICES TELEPHONE AND TELEGRAPH COMMUNICATIONS ELECTRIC WATER AND SANITARY SERVICE UTILITIES	27	247,256	244,666	15,291.61
4920 TCU-	GAS UTILITIES TOT. TRANSPORTATION, COMMUNICATIONS AND UTILITIES	7 38	83,893 779,057	80,948 691,008	5,059.23 43,188.00
5020 5040 5070	DRUGS, CHEMICALS AND ALLIED PRODUCTS GROCERIES AND RELATED PRODUCTS HARDWARE, PLUMBING AND HEATING EQUIP. AND SUPPLIES	з	704	535	33.46
5080 5090 WHSL	MACHINERÝ, EQUIPMENT AND SUPPLIES MISCELLANEOUS WHOLESALERS TOT. WHOLESALE TRADE	4 28 38	27,918 1,017,911 1,049,154	11,324 445,794 459,041	707.77 27,862.12 28,690.07
5200	BUILDING MATERIALS				
5300 5400 5510	GENERAL MERCHANDISE, EXCEPT DEPARTMENT STORES RETAIL FOOD STORES MOTOR VEHICLE DEALERS	12 5	180,581 3,141,558	163,686 2,839,263	10,230.40 177,453.91
5540 5592	GASOLINE SERVICE STATIONS MOBILE HOME DEALERS	4	136,621	128,187	8,011.69
5599 5600 5700 5800 5813	MISCELLANEOUS VEHICLE AND AUTO ACCESSORY DEALERS APPAREL AND ACCESSORY STORES FURNITURE, HOME FURNISHINGS AND APPLIANCE STORES EATING AND DRINKING PLACES LIQUOR DISPENSERS - BY THE DRINK	4 3 4 22 5	364,243 226,181 197,547 866,033 136,312	317,187 224,716 115,016 866,033 135,376	19,824.17 14,044.76 7,188.49 54,127.06 8,460.98
5910 5990 RETL	DRUG AND PROPRIETARY STORES MISCELLANEOUS RETAILERS TOT. RETAIL TRADE	66 129	540,389 6,718,946	444,942 6,073,234	27,808.70 379,576.99

#### TAXATION AND REVENUE DEPARTMENT STATE OF NEW MEXICO COMBINED REVENUE SYSTEM ANALYSIS OF GROSS RECEIPTS TAX BY STANDARD INDUSTRIAL CLASSIFICATION

\* MONTHLY \* \* EDITED \*

#### BUSINESS ACTIVITY REPORTED IN SEPTEMBER, 1998

LOCATION : 14-316 LOS LUNAS

SIC CODE		NO. TAX RETURNS	TOTAL REPORTED GROSS RECEIPTS	TAXABLE GROSS RECEIPTS	REPORTED TAX DUE
6000 6100 6200 6300	BANKS CREDIT AGENCIES, EXCEPT BANKS AND S-AND-L ASSOC. SECUTY. AND COMDTY. BROKERS, DELRS., EXCGS., SERV. INSURANCE AGENTS, CARRIERS, BROKERS AND SERVICES	6	172,476	98,760	6,172.52
6510	REAL EST. OPER-LESR-AGT., ETC., AND TITLE ABSTRACT	14	214,444	124,174	7,760.87
FIRE	TOT. FINANCE, INSURANCE AND REAL ESTATE	25	419,672	255,686	15,980.41
7000	HOTELS, MOTELS, TRAILER PARKS AND OTHER LODGING				
7200	PERSONAL SERVICES	36	191,694	191,694	11,980.86
7300	MISCELLANEOUS BUSINESS SERVICES	24	274,624	263,677	16,479.80
7500	AUTOMOBILE RENTAL, REPAIR AND OTHER SERVICES	15	403,217	386, 173	24,135.84
7600	MISCELLANEOUS REPAIR SERVICES	8	60,658	43,995	2,749.68
7800	MOTION PICTURE THEATERS AND PRODUCTION				
8010	PHYSICIANS, DENTISTS AND OTHERS	16	293,251	293,251	18,328.20
8060	HOSPITALS AND OTHER HEALTH SERVICES	4	101,850	101,850	6,365.65
8100	LEGAL SERVICES	19	236,549	235,949	14,746.84
8200	EDUCATIONAL SERVICES	3	127,031	5,214	325.88
8900	MISCELLANEOUS SERVICES	112	866,034	519,918	32,494.86
SERV	TOT. SERVICES	240	2,647,457	2,134,269	133,391.88
тот-	TOTAL FOR ALL INDUSTRIES IN THIS LOCATION	584	16,027,037	12,579,175	786,198.49
TEL-	INTERSTATE TELECOMMUNICATIONS	19	60,869	60,795	2,583.81

REPORT	NO.	080
--------	-----	-----

\* MONTHLY \* \* EDITED \*

# BUSINESS ACTIVITY REPORTED IN SEPTEMBER, 1998

LOCATION : 14-412 MILAN (V.)

SIC

CODE

NO. TAX TOTAL REPORTED TAXABLE REPORTED RETURNS GROSS RECEIPTS GROSS RECEIPTS TAX DUE

### TAXATION AND REVENUE DEPARTMENT STATE OF NEW MEXICO COMBINED REVENUE SYSTEM ANALYSIS OF GROSS RECEIPTS TAX BY STANDARD INDUSTRIAL CLASSIFICATION

\_

\* MONTHLY \* \* EDITED \*

# BUSINESS ACTIVITY REPORTED IN SEPTEMBER, 1998

LOCATI	ON : 14-505 BOSQUE FARMS				
SIC CODE		NO. TAX RETURNS	TOTAL REPORTED GROSS RECEIPTS	TAXABLE GROSS RECEIPTS	REPORTED TAX DUE
0700 AGRI	AGRICULTURAL SERVICES TOT. AGRICULTURE				
1500 1610 1700 CONS	GENERAL BUILDING CONTRACTORS HIGHWAY CONTRACTORS SPECIAL TRADE CONTRACTORS TOT. CONTRACT CONSTRUCTION	15 26	152,215 1,185,402	97,714 673,472	6,107.14 42,092.02
2300 2700 3600 3900 MFG-	APPAREL AND TEXTILE MILL PRODUCTS PRINTING AND PUBLISHING ELECTRICAL MACHINERY,EQUIPMENT AND SUPPLIES MISCELLANEOUS MANUFACTURING TOT. MANUFACTURING				
4200 4810 4900 4920 TCU-	MOTOR FREIGHT TRANS., WAREHOUSING, TRANS. SERVICES TELEPHONE AND TELEGRAPH COMMUNICATIONS ELECTRIC WATER AND SANITARY SERVICE UTILITIES GAS UTILITIES TOT. TRANSPORTATION, COMMUNICATIONS AND UTILITIES	13 22	97,010	95,935	5,995.92
5020 5040 5080	DRUGS, CHEMICALS AND ALLIED PRODUCTS GROCERIES AND RELATED PRODUCTS MACHINERY, EQUIPMENT AND SUPPLIES	22	269,091	260,517	16,282.30
5090	MISCELLANEOUS WHOLESALERS	8	24,105	8,973	560.85
5092 WHSL	PETROLEUM AND PETROLEUM PRODUCTS TOT. WHOLESALE TRADE	3 16	31,755	31,755	1,984.69
		16	62,166	46,946	2,934.12
5200 5300 5540 5592 5700	BUILDING MATERIALS GENERAL MERCHANDISE, EXCEPT DEPARTMENT STORES GASOLINE SERVICE STATIONS MOBILE HOME DEALERS FURNITURE, HOME FURNISHINGS AND APPLIANCE STORES	3	11,563	11,563	722.66
5800	EATING AND DRINKING PLACES	4	234,960	234,960	14 685 00
5813	LIQUOR DISPENSERS - BY THE DRINK	-	204,000	234,380	14,685.00
5990	MISCELLANEOUS RETAILERS	39	239,626	138,849	8,677.98
RETL	TOT. RETAIL TRADE	52	631,143	501,881	31,367.46
6000	BANKS				
6100 6510	CREDIT AGENCIES, EXCEPT BANKS AND S-AND-L ASSOC. REAL EST. OPER-LESR-AGT., ETC., AND TITLE ABSTRACT	6			
6700	HOLDING AND OTHER INVESTMENT COMPANIES	8	33,580	33,580	2,098.78
FIRE	TOT. FINANCE, INSURANCE AND REAL ESTATE	11	340,928	296,043	18,502.69

PAGE 350 RUN DATE: 10/09/98 RUN NUMBER: 249.00

#### TAXATION AND REVENUE DEPARTMENT STATE OF NEW MEXICO COMBINED REVENUE SYSTEM

# ANALYSIS OF GROSS RECEIPTS TAX BY STANDARD INDUSTRIAL CLASSIFICATION

\* MONTHLY \* \* EDITED \*

#### BUSINESS ACTIVITY REPORTED IN SEPTEMBER, 1998

LOCATION : 14-505 BOSQUE FARMS

SIC CODE		NO. TAX RETURNS	TOTAL REPORTED GROSS RECEIPTS	TAXABLE GROSS RECEIPTS	REPORTED TAX DUE
7200 7300 7500 7600	PERSONAL SERVICES MISCELLANEOUS BUSINESS SERVICES AUTOMOBILE RENTAL, REPAIR AND OTHER SERVICES MISCELLANEOUS REPAIR SERVICES	3 18	6,280 58,425	6,280 46,279	392.48 2,892.48
8010 8100	PHYSICIANS, DENTISTS AND OTHERS LEGAL SERVICES	4	71,242	71,242	4,452.63
8900 SERV	MISCELLANEOUS SERVICES TOT. SERVICES	33 64	309,435 512,281	273,961 459,752	17,122.63 28,734.57
тот-	TOTAL FOR ALL INDUSTRIES IN THIS LOCATION	202	3,063,777	2,265,788	141,611.78
TEL-	INTERSTATE TELECOMMUNICATIONS	12	23,413	23,413	995.05

### TAXATION AND REVENUE DEPARTMENT STATE OF NEW MEXICO COMBINED REVENUE SYSTEM \* MONTHLY \* ANALYSIS OF GROSS RECEIPTS TAX BY STANDARD INDUSTRIAL CLASSIFICATION

PAGE 352 RUN DATE: 10/09/98 RUN NUMBER: 249.00

\* EDITED \*

#### BUSINESS ACTIVITY REPORTED IN SEPTEMBER, 1998

LOCATION : 14-014 RMDR VALENCIA CNTY

SIC CODE		NO. TAX RETURNS	TOTAL REPORTED GROSS RECEIPTS	TAXABLE GROSS RECEIPTS	REPORTED TAX DUE
0100 0700 AGRI	AGRICULTURAL PRODUCTION AGRICULTURAL SERVICES TOT. AGRICULTURE				
1500 1610 1620	GENERAL BUILDING CONTRACTORS Highway contractors Non-Building Heavy contractors, except Highway	26	1,177,848	883,115	50,227.17
1700 CONS	SPECIAL TRADE CONTRACTORS TOT. CONTRACT CONSTRUCTION	49 82	833,734 2,419,563	562,964 1,844,854	32,018.58 104,926.09
2400 2900 3400 3500 3600	LUMBER, WOOD AND PAPER PRODUCTS PETROLEUM REFINING AND RELATED INDUSTRIES PRIMARY METAL INDUST., FABRICATED METAL PRODUCTS MACHINERY, EXCEPT ELECTRICAL ELECTRICAL MACHINERY, EQUIPMENT AND SUPPLIES	14	4 200 745	70, 110	4 404 75
3900 MFG-	MISCELLANEOUS MANUFACTURING TOT. MANUFACTURING	14 21	1,308,715 1,737,931	72,119 380,133	4,101.75 21,620.07
4000 4100 4200	RAILROAD TRANSPORTATION LOCAL AND HIGHWAY PASSENGER TRANSPORTATION MOTOR FREIGHT TRANS., WAREHOUSING, TRANS. SERVICES	8	53,854	6,278	357.05
4810 4900	TELEPHONE AND TELEGRAPH COMMUNICATIONS ELECTRIC WATER AND SANITARY SERVICE UTILITIES	18	686,774	681,788	38,776.70
4920 TCU-	GAS UTILITIES TOT. TRANSPORTATION, COMMUNICATIONS AND UTILITIES	8 42	362,537 2,662,495	309,822 2,389,234	17,621.13 135,887.71
5020 5040	DRUGS, CHEMICALS AND ALLIED PRODUCTS GROCERIES AND RELATED PRODUCTS				
5080	MACHINERY, EQUIPMENT AND SUPPLIES	3	1,025	0	0.00
5090	MISCELLANEOUS WHOLESALERS	13	107,573	34,776	1,977.87
5092	PETROLEUM AND PETROLEUM PRODUCTS	3	136,540	11,935	678.79
WHSL	TOT. WHOLESALE TRADE	23	412,931	186,797	10,624.07
5200 5300 5310	BUILDING MATERIALS GENERAL MERCHANDISE, EXCEPT DEPARTMENT STORES DEPARTMENT STORES	5	26,094	26,077	1,483.12
5400 5510 5540 5592	RETAIL FOOD STORES MOTOR VEHICLE DEALERS GASOLINE SERVICE STATIONS MOBILE HOME DEALERS	5	216,159	204,136	11,610.26
5600	APPAREL AND ACCESSORY STORES	3	411	411	23.37
5700	FURNITURE, HOME FURNISHINGS AND APPLIANCE STORES	3	9,303	3,156	179.52
5800	EATING AND DRINKING PLACES	4	21,087	20,366	1,158.32

#### TAXATION AND REVENUE DEPARTMENT STATE OF NEW MEXICO COMBINED REVENUE SYSTEM

¥

ANALYSIS OF GROSS RECEIPTS TAX BY STANDARD INDUSTRIAL CLASSIFICATION

\* MONTHLY \* \* EDITED \*

# BUSINESS ACTIVITY REPORTED IN SEPTEMBER, 1998

LOCATION : 14-014 RMDR VALENCIA CNTY

SIC CODE		NO. TAX RETURNS	TOTAL REPORTED GROSS RECEIPTS	TAXABLE GROSS RECEIPTS	REPORTED TAX DUE
5813 5910 5920 5990 RETL	LIQUOR DISPENSERS - BY THE DRINK DRUG AND PROPRIETARY STORES PACKAGE LIQUOR STORES MISCELLANEOUS RETAILERS TOT. RETAIL TRADE	86 116	1,576,123 2,173,097	764,534 1,210,066	43,482.89 68,822.54
6000 6510 6550 6700 FIRE	BANKS REAL EST. OPER-LESR-AGT., ETC., AND TITLE ABSTRACT REAL ESTATE SUBDIVIDERS AND DEVELOPERS HOLDING AND OTHER INVESTMENT COMPANIES TDT. FINANCE, INSURANCE AND REAL ESTATE	18 22	305,947 678,803	254,443 376,878	14,471.46
7000 7200 7500 7600 8010 8060 8100 8200 8600 8900 8910 SERV	HOTELS, MOTELS, TRAILER PARKS AND OTHER LODGING PERSONAL SERVICES MISCELLANEOUS BUSINESS SERVICES AUTOMOBILE RENTAL, REPAIR AND OTHER SERVICES MISCELLANEOUS REPAIR SERVICES PHYSICIANS, DENTISTS AND OTHERS HOSPITALS AND OTHER HEALTH SERVICES LEGAL SERVICES EDUCATIONAL SERVICES NONPROFIT MEMBERSHIP ORGANIZATIONS MISCELLANEOUS SERVICES ENGINEERING AND ARCHITECTURAL SERVICES TOT. SERVICES	14 19 12 3 70 3 147	37,737 82,811 165,070 172,548 17,810 702,230 24,973 1,268,327	21,625 59,531 147,944 140,473 17,810 527,501 24,944 986,468	1,229.90 3,385.84 8,414.34 7,989.39 1,012.94 30,001.63 1,418.71 56,105.40
9999	NONCLASSIFIABLE ESTABLISHMENTS - (SERVICES)				
тот-	TOTAL FOR ALL INDUSTRIES IN THIS LOCATION	459	11,423,811	7,395,751	420,633.41
TEL-	INTERSTATE TELECOMMUNICATIONS	14	121,016	121,016	5,143.18

					PAGE 354 RUN DATE: 10/09/98 RUN NUMBER: 249.00
	ION : 77-777 R & D SERVICES	REPORTED IN S	EPTEMBER, 1998		
SIC CODE	SAL TT TT R & D SERVICES	NO. TAX RETURNS	TOTAL REPORTED GROSS RECEIPTS	TAXABLE GROSS RECEIPTS	REPORTED TAX DUE
3400 3670 3700 3900 MFG- 5080 5090 WHSL	PRIMARY METAL INDUST., FABRICATED METAL PRODUCTS ELECTRICAL MACHINERY,EQUIPMENT AND SUPPLIES ELECTRONIC COMPONENTS AND ACCESSORIES TRANSPORTATION EQUIPMENT MISCELLANEOUS MANUFACTURING TOT. MANUFACTURING MACHINERY, EQUIPMENT AND SUPPLIES MISCELLANEOUS WHOLESALERS TOT. WHOLESALE TRADE	7	222,517	35,117	1,755.83
5599 5990 RETL 6300 FIRE	MISCELLANEOUS VEHICLE AND AUTO ACCESSORY DEALERS MISCELLANEOUS RETAILERS TOT. RETAIL TRADE INSURANCE AGENTS, CARRIERS, BROKERS AND SERVICES TOT. FINANCE, INSURANCE AND REAL ESTATE	3	69,333	68,034	3,401.69
7300 7391	MISCELLANEOUS BUSINESS SERVICES COMMERCIAL RESEARCH AND DEVELOPMENT LABORATORIES	10	2,050,300	912,011	45,600.52
8900 8910	MISCELLANEOUS SERVICES ENGINEERING AND ARCHITECTURAL SERVICES	11	579,272	567,518	28,375.90
SERV	TOT. SERVICES	25	2,970,716	1,820,672	91,033.60

38

3,288,163

1,949,419

\*

тот-TOTAL FOR ALL INDUSTRIES IN THIS LOCATION

97,470.98

### TAXATION AND REVENUE DEPARTMENT STATE OF NEW MEXICO

### COMBINED REVENUE SYSTEM ANALYSIS OF GROSS RECEIPTS TAX BY STANDARD INDUSTRIAL CLASSIFICATION

\* MONTHLY \* \* EDITED \*

# BUSINESS ACTIVITY REPORTED IN SEPTEMBER, 1998

LOCATION : 88-888 OUT-OF-STATE

SIC CODE		ND. TAX RETURNS	TOTAL REPORTED GROSS RECEIPTS	TAXABLE GROSS RECEIPTS	REPORTED TAX DUE
0100 0700 AGRI	AGRICULTURAL PRODUCTION AGRICULTURAL SERVICES TOT. AGRICULTURE				
1310 1381 1389 MINE	CRUDE PETROL., NATURAL GAS, NATURAL GAS LIQUIDS OIL AND GAS WELL DRILLING OIL AND GAS FIELD SERVICES, EXCEPT DRILLING TOT. MINING	3 3 39 45	11,702,923 7,053 4,816,599 16,526,574	1,340,494 7,053 927,909 2,275,455	67,024.68 352.65 46,395.44 113,772.77
1500 1610 1620	GENERAL BUILDING CONTRACTORS HIGHWAY CONTRACTORS NON-BUILDING HEAVY CONTRACTORS, EXCEPT HIGHWAY	21	1,511,201	915,684	45,784.21
1700	SPECIAL TRADE CONTRACTORS	72	2,926,913	1,727,682	86,384.14
CONS	TOT. CONTRACT CONSTRUCTION	97	4,861,358	2,790,179	139,508.96
			4,001,000	2,750,175	139,508.90
2000 2300 2400	FOOD AND KINDRED PRODUCTS, EXCEPT MEAT PRODUCTS APPAREL AND TEXTILE MILL PRODUCTS LUMBER, WOOD AND PAPER PRODUCTS	3	229,824	36,404	1,820.21
2700	PRINTING AND PUBLISHING	18	1,933,798	628,554	31,427.73
2800		14	487,223	151,282	
2900	CHEMICALS AND ALLIED PRODUCTS PETROLEUM REFINING AND RELATED INDUSTRIES STONE, CLAY, GLASS, AND CONCRETE PRODUCTS PRIMARY METAL INDUST., FABRICATED METAL PRODUCTS	5			7,564.13
3200	STONE CLAY CLASS AND CONCRETE DODUCTS	5	328,800	249,647	12,482.37
	STUNE, CLAT, GLASS, AND CONCRETE PRODUCTS	4	238,389	110,209	5,510.47
3400	PRIMARY METAL INDUST., FABRICATED METAL PRODUCTS	13	1,226,800	110,319	5,515.94
3500	MACHINERT, EXCEPT ELECTRICAL	12	232,505	44,481	
3600	ELECTRICAL MACHINERY, EQUIPMENT AND SUPPLIES	9	4,534,795	2,777,007	138,850.33
3670	ELECTRONIC COMPONENTS AND ACCESSORIES	5	564,849	64,077	3,203.83
3700	TRANSPORTATION EQUIPMENT				-
3800	PROF., SCIENTIF., OPTIC., OTHER PRECIS. INSTRUMTS.	6	1,228,934	194,028	9,701.42
3900	MISCELLANEOUS MANUFACTURING	122	11,579,933	3,777,519	188,875,96
MFG-	TOT. MANUFACTURING	215	23, 150, 589	8,692,152	434,607.65
			20,000,000	0,002,022	404,007.00
4000	RAILROAD TRANSPORTATION				
4100	LOCAL AND HIGHWAY PASSENGER TRANSPORTATION	6	221,599	207,426	10,371.30
4200	MOTOR FREIGHT TRANS., WAREHOUSING, TRANS. SERVICES	33	13,361,249	724,334	36,216.70
4500	AIR TRANSPORTATION		10,001,240	724,004	36,218.70
4600	PIPELINE TRANSPORTATION				
4810	TELEPHONE AND TELEGRAPH COMMUNICATIONS	25	0 404 540	0 405 770	100 500 00
		25	2,404,512	2,135,778	106,788.90
4830	RADIO AND TELEVISION BROADCASTING	-	4 000 000		
4900	ELECTRIC WATER AND SANITARY SERVICE UTILITIES	7	4,382,024	1,262,159	63,107.94
4920	GAS UTILITIES	4	1,662,330	1,126,220	56,310.99
тси-	TOT. TRANSPORTATION, COMMUNICATIONS AND UTILITIES	81	23,373,284	6,716,678	335,833.95
50.10					
5010	MOTOR VEHICLES AND AUTOMOTIVE EQUIPMENT	57	5,638,177	2,124,562	106,228.13
5020	DRUGS, CHEMICALS AND ALLIED PRODUCTS	49	13,666,927	621,245	31,062.25

### TAXATION AND REVENUE DEPARTMENT STATE OF NEW MEXICO COMBINED REVENUE SYSTEM ANALYSIS OF GROSS RECEIPTS TAX BY STANDARD INDUSTRIAL CLASSIFICATION

----

\* MONTHLY \* \* EDITED \*

#### BUSINESS ACTIVITY REPORTED IN SEPTEMBER, 1998

LOCATION : 88-888 OUT-OF-STATE

SIC CODE		NO. TAX RETURNS	TOTAL REPORTED GROSS RECEIPTS	TAXABLE GROSS RECEIPTS	REPORTED TAX DUE
5040	GROCERIES AND RELATED PRODUCTS	37	29,135,646	701,074	35,053.73
5060	ELECTRICAL GOODS AND HOUSEHOLD APPLIANCES	18	7,627,292	1,696,453	84,822.63
5070	HARDWARE, PLUMBING AND HEATING EQUIP. AND SUPPLIES	27	3,601,992	157,404	7,870.18
5080	MACHINERY, EQUIPMENT AND SUPPLIES	71	9,477,933	5,054,942	252,747.10
5090	MISCELLANEOUS WHOLESALERS	401	205,039,495	10,323,318	516,165.94
5092	PETROLEUM AND PETROLEUM PRODUCTS	30	20,358,725	1,255,633	62,781.62
WHSL	TOT. WHOLESALE TRADE	690	294,546,186	10,323,318 1,255,633 21,934,630	1,096,731.58
5200	BUILDING MATERIALS	22	2,023,613	493,569	24,678.44
5251	HARDWARE STORES	6	609,412	437,599	21,879.94
5252	FARM EQUIPMENT DEALERS	9	788,424	184,971	9,248.52
5300 5310	GENERAL MERCHANDISE, EXCEPT DEPARTMENT STORES DEPARTMENT STORES	9	476,568	415,428	20,771.41
5400		8	534,146	046 544	10 007 00
	RETAIL FOOD STORES	3		246,544	12,327.23
5510	MOTOR VEHICLE DEALERS	3	9,769	9,280	464.01
5540	GASOLINE SERVICE STATIONS	4.0	100.005	050 440	
5599	MISCELLANEOUS VEHICLE AND AUTO ACCESSORY DEALERS	18	438,065	352,416	17,620.81
5600	APPAREL AND ACCESSORY STORES	9	329,274	127,354	6,367.68
5700	FURNITURE, HOME FURNISHINGS AND APPLIANCE STORES	23	1,910,113	526,664	26,333.19
5800	EATING AND DRINKING PLACES	10	160,473	160,470	8,023.48
5813	LIQUOR DISPENSERS - BY THE DRINK	12	83,992	83,992	4,199.60
5910	DRUG AND PROPRIETARY STORES	9	3,286,772	1,859,942	92,997.08
5990	MISCELLANEOUS RETAILERS	772	59,269,320	24,642,986	1,232,149.38
RETL	TOT. RETAIL TRADE	915	71,887,055	30,792,639	1,539,632.07
6000	BANKS				
6100	CREDIT AGENCIES, EXCEPT BANKS AND S-AND-L ASSOC.	15	4,688,409	4,208,171	210,408.55
6120 6200	SAVINGS AND LOAN ASSOCIATIONS SECUTY. AND COMDTY. BROKERS, DELRS., EXCGS., SERV.	3	81,635	4,022	201.10
6300	INSURANCE AGENTS, CARRIERS, BROKERS AND SERVICES	9	95,843	95,843	4,792.17
6510	REAL EST. OPER-LESR-AGT., ETC., AND TITLE ABSTRACT	20	1,393,829	1,284,931	64,246.54
6550	REAL ESTATE SUBDIVIDERS AND DEVELOPERS			, ,	· · · · · · · · · · · · · · · · · · ·
6700	HOLDING AND OTHER INVESTMENT COMPANIES	4	641,124	77,699	3,884.97
FIRE	TOT. FINANCE, INSURANCE AND REAL ESTATE	56	7,646,404	6,378,537	318,926.86
7000	HOTELS, MOTELS, TRAILER PARKS AND OTHER LODGING	8	463,526	463,526	23,176.28
7200	PERSONAL SERVICES	21	156,723	145,069	7,253.48
7300	MISCELLANEOUS BUSINESS SERVICES	192	16,506,382	9, 182, 492	459,124.68
7500	AUTOMOBILE RENTAL, REPAIR AND OTHER SERVICES	66	5,622,052	5,065,889	253,294.42
7600	MISCELLANEOUS REPAIR SERVICES	32	39,393,999	593,707	29,685.39
7800	MOTION PICTURE THEATERS AND PRODUCTION	52	33, 333, 333	555,707	29,000.09
7900	AMUSEMENT AND RECREATION SERVICES	•	170 000	100 001	0.004.00
8010	PHYSICIANS, DENTISTS AND OTHERS	9	178,368	160,021	8,001.06
8060	HOSPITALS AND OTHER HEALTH SERVICES	7	196,724	188,054	9,402.70

----

# \* MONTHLY \*

\* EDITED \*

### BUSINESS ACTIVITY REPORTED IN SEPTEMBER, 1998

#### LOCATION : 88-888 OUT-OF-STATE

SIC CODE		ND. TAX RETURNS	TOTAL REPORTED GROSS RECEIPTS	TAXABLE GROSS RECEIPTS	REPORTED TAX DUE
8100 8200 8600 8900 8910 SERV	LEGAL SERVICES EDUCATIONAL SERVICES NONPROFIT MEMBERSHIP ORGANIZATIONS MISCELLANEOUS SERVICES ENGINEERING AND ARCHITECTURAL SERVICES TOT. SERVICES	3 4 5 53 1 22 903	490,956 23,562 456,990 26,162,568 1,125,535 90,873,189	480,844 20,616 291,357 19,781,099 1,047,923 37,445,099	24,042.18 1,030.81 14,567.83 989,054.98 52,396.12 1,872,255.05
9300 GDVT	LOCAL GOVERNMENT - COUNTIES TOT. GOVERNMENT				
9999	NONCLASSIFIABLE ESTABLISHMENTS - (SERVICES)	6	43,055	30,549	1,527.44
тот-	TOTAL FOR ALL INDUSTRIES IN THIS LOCATION	3,014	533,309,616	117,073,108	5,853,655.80
TEL-	INTERSTATE TELECOMMUNICATIONS	24	1,735,301	1,674,365	71,273.39

EORO

SERV

TOT. SERVICES

#### TAXATION AND REVENUE DEPARTMENT STATE OF NEW MEXICO COMBINED REVENUE SYSTEM ANALYSIS OF GROSS RECEIPTS TAX BY STANDARD INDUSTRIAL CLASSIFICATION

PAGE 358 RUN DATE: 10/09/98 RUN NUMBER: 249.00

82,936.60-

1,653.08

12,674.45-11,021.37-

491,655.46 115,417.06

607,072.52

513,564.93

\* MONTHLY \* \* EDITED \*

#### BUSINESS ACTIVITY REPORTED IN SEPTEMBER, 1998

#### LOCATION : 44-444 LEASED VEHICLES

SIC CODE		NO. TAX RETURNS	TOTAL REPORTED GROSS RECEIPTS	TAXABLE GROSS RECEIPTS	REPORTED TAX DUE
4200 TCU-					
5010	MOTOR VEHICLES AND AUTOMOTIVE EQUIPMENT				

з

23

37

1,658,732-

12,201,090

10,330,938

1,658,732-

12,141,450

10,271,298

5090 WHSL	MISCELLANEOUS WHOLESALERS TOT. WHOLESALE TRADE
5510	MOTOR VEHICLE DEALERS

5510	MOTOR VEHICLE DEALERS	8	33,061	33,061	
5990	MISCELLANEOUS RETAILERS	0	253,489-	253,489-	
RETL	TOT. RETAIL TRADE	8	220,428-	220,428-	
6100 6200 FIRE	CREDIT AGENCIES, EXCEPT BANKS AND S-AND-L ASSOC. SECUTY. AND COMDTY. BROKERS, DELRS., EXCGS., SERV. TOT. FINANCE, INSURANCE AND REAL ESTATE				
7500	AUTOMOBILE RENTAL, REPAIR AND OTHER SERVICES	13	9,892,749	9,833,109	
8900	MISCELLANEOUS SERVICES	10	2,308,341	2,308,341	

TOT- TOTAL FOR ALL INDUSTRIES IN THIS LOCATION

MACUTNERY FOUTPMENT AND SUDDITES

# TAXATION AND REVENUE DEPARTMENT STATE OF NEW MEXICO COMBINED REVENUE SYSTEM ANALYSIS OF GROSS RECEIPTS TAX BY STANDARD INDUSTRIAL CLASSIFICATION

PAGE 359 RUN DATE: 10/09/98 RUN NUMBER: 249.00

\* MONTHLY \* \* EDITED \*

# BUSINESS ACTIVITY REPORTED IN SEPTEMBER, 1998

#### LOCATION : 55-055 GOVERNMENTAL GRS

SIC CODE		NO. TAX RETURNS	TOTAL REPORTED GROSS RECEIPTS	TAXABLE GROSS RECEIPTS	REPORTED TAX DUE
1500 1620 1700 CONS	GENERAL BUILDING CONTRACTORS NON-BUILDING HEAVY CONTRACTORS, EXCEPT HIGHWAY SPECIAL TRADE CONTRACTORS TOT. CONTRACT CONSTRUCTION	6 11	27,091 59,996	11,422 44,198	642.49 2,477.68
3600 MFG-	ELECTRICAL MACHINERY,EQUIPMENT AND SUPPLIES Tot. Manufacturing				
4810 4830 4900 4920 TCU-	TELEPHONE AND TELEGRAPH COMMUNICATIONS RADIO AND TELEVISION BROADCASTING ELECTRIC WATER AND SANITARY SERVICE UTILITIES GAS UTILITIES TOT. TRANSPORTATION, COMMUNICATIONS AND UTILITIES	43 16 62	2,224,715 120,220 2,367,312	2,084,048 38,180 2,144,606	104,898.59 2,147.62 108,304.95
5070 5090 WHSL	HARDWARE, PLUMBING AND HEATING EQUIP. AND SUPPLIES MISCELLANEOUS WHOLESALERS TOT. WHOLESALE TRADE				
5310 5400 5510 5540 5800 5813	DEPARTMENT STORES RETAIL FOOD STORES MOTOR VEHICLE DEALERS GASOLINE SERVICE STATIONS EATING AND DRINKING PLACES LIQUOR DISPENSERS - BY THE DRINK	11	6,684	6,684	6,683.68
5990 RETL	MISCELLANEOUS RETAILERS TOT, RETAIL TRADE	9 27	379,796 937,782	326,887 746,768	16,678.03 46,604.10
6000	BANKS		007,702	,40,700	40,004.10
6510 6550	REAL EST. OPER-LESR-AGT., ETC., AND TITLE ABSTRACT REAL ESTATE SUBDIVIDERS AND DEVELOPERS	5	11,767	11,767	661.91
FIRE	TOT. FINANCE, INSURANCE AND REAL ESTATE	8	26,819	26,819	1,508.56
7000 7200	HOTELS, MOTELS, TRAILER PARKS AND OTHER LODGING PERSONAL SERVICES				
7300	MISCELLANEOUS BUSINESS SERVICES	4	33,656	10,036	564.52
7500	AUTOMOBILE RENTAL, REPAIR AND OTHER SERVICES	17	535,181	534,281	492,522.87
7600 7900 8200	MISCELLANEOUS REPAIR SERVICES AMUSEMENT AND RECREATION SERVICES EDUCATIONAL SERVICES	3	28,329	4,225	237.63
8600	NONPROFIT MEMBERSHIP ORGANIZATIONS	45	004 840	004 004	105 101 50
8900 SERV	MISCELLANEOUS SERVICES TOT. SERVICES	15 46	381,742 1,246,641	381,391 1,174,780	135,481.56 642,127.04
	· · · · · · · · · · · · · · · · · · ·		.,,	.,	0.2, .204

PAGE 360 RUN DATE: 10/09/98 RUN NUMBER: 249.00

7

\* MONTHLY \* \* EDITED \*

#### BUSINESS ACTIVITY REPORTED IN SEPTEMBER, 1998

LOCATION : 55-055 GOVERNMENTAL GRS

SIC CODE		NO. TAX RETURNS	TOTAL REPORTED GROSS RECEIPTS	TAXABLE GROSS RECEIPTS	REPORTED TAX DUE
9100 9200 9282 9300 9393 9395 GOVT	FEDERAL GOVERNMENT - ALL OTHER STATE GOVT EXCLUDE EDUCATION AND INSTITUTIONS STATE GOVERNMENT - EDUCATIONAL INSTITUTIONS LOCAL GOVERNMENT - COUNTIES LOCAL GOVERNMENT - MUNICIPALITIES LOCAL GOVERNMENT - SCHOOL DISTRICTS TOT. GOVERNMENT	12 10 14 46 85	1,355,563 5,242,243 1,925,263 23,296,829 33,250,988	791,598 4,144,880 1,551,200 22,362,309 30,163,298	39,579.94 207,243.96 77,559.98 1,118,115.47 1,508,164.90
9999	NONCLASSIFIABLE ESTABLISHMENTS - (SERVICES)	9	370,929	370,885	18,544.26
тот-	TOTAL FOR ALL INDUSTRIES IN THIS LOCATION	255	38,272,360	34,682,500	2,328,346.69
TEL-	INTERSTATE TELECOMMUNICATIONS	1	1,018	1,018	43.25

PAGE 361 RUN DATE: 10/09/98 RUN NUMBER: 249.00

### BUSINESS ACTIVITY REPORTED IN SEPTEMBER, 1998

# LOCATION : 99-000 STATE OF NEW MEXICO

SIC CODE		NO. TAX Returns	TOTAL REPORTED GROSS RECEIPTS	TAXABLE GROSS RECEIPTS	REPORTED TAX DUE
0100	AGRICULTURAL PRODUCTION	89	4,660,292	896,824	54,348.45
0700	AGRICULTURAL SERVICES	186	10,337,249	3,901,117	232,907.02
0800	FORESTRY AND FISHERIES	9	28,697	17,439	1,026,40
AGRI	TOT. AGRICULTURE	284	15,026,238		
		201	10,020,200	4,010,000	200,201.07
1000 1020	METAL MINING, EXCEPT COPPER, URANIUM, MOLYBDENUM COPPER				
1094	URANIUM	9	276.112	83,350	4,767.97
1200	COAL	5	33,443,665	31,753,795	1,786,238.64
1310	CRUDE PETROL., NATURAL GAS, NATURAL GAS LIQUIDS	21	12,413,954	1,968,334	105,774.26
1381	OIL AND GAS WELL DRILLING	59	7,394,677	7,190,293	400.071.27
1389	OIL AND GAS FIELD SERVICES, EXCEPT DRILLING	395	44,085,138	37,129,381	
1400	NONMETALLIC MINERALS, EXCEPT FUELS AND POTASH	15	44,085,138 2,419,893	90,046	2,127,537.35
1474	POTASH	15	2,419,893	30,048	5,178.87
MINE	TOT. MINING	508	100,557,931	78,710,714	4 460 840 44
MITINE	IOI. MINING	508	100,557,931	/8,/10,/14	4,460,849.11
1500	GENERAL BUILDING CONTRACTORS	3,289	210,974,419	172,059,392	10, 100, 100, 00
1610	HIGHWAY CONTRACTORS	133	35,554,003		10,168,468.29
1620		217		28,587,680	1,677,469.39
	NON-BUILDING HEAVY CONTRACTORS, EXCEPT HIGHWAY		13,365,815	10,965,455	638,015.64
1700	SPECIAL TRADE CONTRACTORS	4,145	147,579,115	74,368,622	4,371,992.28
CONS	TOT. CONTRACT CONSTRUCTION	7,784	407,473,352	285,981,149	16,855,945.60
2000	FOOD AND KINDRED PRODUCTS, EXCEPT MEAT PRODUCTS	84	25,869,268	2,132,886	127,406.21
2010	MEAT PACKING AND OTHER MEAT PRODUCTS	13	461,863	87,862	5,201.19
2300	APPAREL AND TEXTILE MILL PRODUCTS	53	3,100,545	591,111	36,209.39
2400	LUMBER, WOOD AND PAPER PRODUCTS	156	13, 159, 142	1, 182, 858	70,797.84
2700	PRINTING AND PUBLISHING	230	23,767,236	16,383,671	961,477.39
2800	CHEMICALS AND ALLIED PRODUCTS	230		540,522	
2900	PETROLEUM REFINING AND RELATED INDUSTRIES	44	1,331,506		30,290.98
3200		118	11,811,473	7,167,513	416,395.07
	STONE, CLAY, GLASS, AND CONCRETE PRODUCTS		21,337,900	4,716,385	271,549.42
3400	PRIMARY METAL INDUST., FABRICATED METAL PRODUCTS	145	16,660,186	2,703,808	159,457.23
3500	MACHINERY, EXCEPT ELECTRICAL	57	6,332,508	1,561,400	90,866.77
3600	ELECTRICAL MACHINERY, EQUIPMENT AND SUPPLIES	204	13,958,264	11,339,793	645,564.92
3670	ELECTRONIC COMPONENTS AND ACCESSORIES	32	5,341,230	1,529,106	85,218.49
3700	TRANSPORTATION EQUIPMENT	76	1,534,595	980,665	53,331.62
3800	PROF., SCIENTIF., OPTIC., OTHER PRECIS. INSTRUMTS.	35	30,900,722	926,950	53,422.24
3900	MISCELLANEOUS MANUFACTURING	1,227	101,179,975	13,010,477	726,655.10
MFG-	TOT. MANUFACTURING	2,496	276,746,413	64,855,008	3,733,843.86
4000	RAILROAD TRANSPORTATION	8	1,310,299	652,744	34,342.39
4100	LOCAL AND HIGHWAY PASSENGER TRANSPORTATION	140	5,023,152	3,996,101	229,284.27
4200	MOTOR FREIGHT TRANS., WAREHOUSING, TRANS. SERVICES	449	46,011,981	7,951,325	442.783.80
4500	AIR TRANSPORTATION	449	1,917,233	671,437	442,783.80
4600	PIPELINE TRANSPORTATION	8			
4000	FIFELINE TRANSPORTATION	8	405,613	184,546	9,880.04

•

PAGE 362 RUN DATE: 10/09/98 RUN NUMBER: 249.00

\* MONTHLY \* \* EDITED \*

#### BUSINESS ACTIVITY REPORTED IN SEPTEMBER, 1998

LOCATION : 99-000 STATE OF NEW MEXICO

SIC CODE		NO. TAX RETURNS	TOTAL REPORTED GROSS RECEIPTS	TAXABLE GROSS RECEIPTS	REPORTED TAX DUE
4810	TELEPHONE AND TELEGRAPH COMMUNICATIONS	2,658	59,120,552	57,014,532	3,377,846.19
4830	KAUIU ANU TELEVIJIUN DKUAUUAJIINU	155	13,282,387	7,808,032	472,146.88
4900	ELECTRIC WATER AND SANITARY SERVICE UTILITIES	369	131 345 678	99,234,223	5,798,642.64
4920	GAS UTILITIES	558	15 870 051	13,717,649	798,527.25
TCU-	TOT. TRANSPORTATION, COMMUNICATIONS AND UTILITIES		131,345,678 15,870,051 274,286,946	191,230,590	11,203,820.90
	Torr Handlokrafion, commonications and chilings	4,000	274,200,340	131,230,330	11,203,820.90
5010	MOTOR VEHICLES AND AUTOMOTIVE EQUIPMENT DRUGS, CHEMICALS AND ALLIED PRODUCTS GROCERIES AND RELATED PRODUCTS ELECTRICAL GOODS AND HOUSEHOLD APPLIANCES HARDWARE, PLUMBING AND HEATING EQUIP. AND SUPPLIES	165	17,946,605 19,717,173 71,310,834 28,271,842 29,866,017 40,907,283 415,768,187 52,808,188 676,596,129	4,973,594	275,660.76
5020	DRUGS, CHEMICALS AND ALLIED PRODUCTS	145	19.717.173	2,722,169	155,378.00
5040	GROCERIES AND RELATED PRODUCTS	321	71,310,834	5, 183, 440	297, 131, 18
5060	ELECTRICAL GOODS AND HOUSEHOLD APPLIANCES	124	28,271,842	6,262,941	350, 183.21
5070	HARDWARE, PLUMBING AND HEATING EQUIP, AND SUPPLIES	178	29.866.017	3,938,918	230,796.97
5080	MACHINERY, EQUIPMENT AND SUPPLIES	484	40,907,283	24,780,345	
5090	MISCELLANEOUS WHOLESALERS	2,489	415,768,187	55,423,875	3,161,961.17
5092	PETROLEUM AND PETROLEUM PRODUCTS	281	52,808,188	14 383 716	851,104.71
WHSL	TOT. WHOLESALE TRADE	4,187	676,596,129	55,423,875 14,383,716 117,668,998	6,735,418.86
	MACHINERÝ, EQUIPMENT AND SUPPLIES MISCELLANEOUS WHOLESALERS PETROLEUM AND PETROLEUM PRODUCTS TOT. WHOLESALE TRADE BUILDING MATERIALS HARDWARE STORES FARM EQUIPMENT DEALERS	.,	0,000,120	111,000,000	0,700,410.00
5200	BUILDING MATERIALS	215	42,752,809	20, 425, 030 6, 063, 374 1, 891, 774 25, 598, 652 65, 116, 410 151, 019, 778 15, 107, 003 13, 637, 994 15, 013, 481 25, 941, 512 34, 423, 576 24, 681, 162 102, 829, 696 17, 586, 976 32, 203, 126	1,241,546.63
5251	HARDWARE STORES	127	9,592,295	6,063,374	376, 158.99
5252	FARM EQUIPMENT DEALERS	44	4,785,280	1,891,774	110,562.00
5300	GENERAL MERCHANDISE, EXCEPT DEPARTMENT STORES	696	31,724,379	25,598,652	1,549,366.27
5310	DEPARTMENT STORES	180	67,558,994	65 116 410	3,922,814.67
5400	RETAIL FOOD STORES	755	169,103,810	151 019 778	9,206,366.30
5510	MOTOR VEHICLE DEALERS	199	35,368,210	15 107 003	912,258.77
5540	GASOLINE SERVICE STATIONS	381	22,678,321	13,637,994	823,894.46
5592	MOBILE HOME DEALERS	95	19,448,853	15,013,481	906,814.58
5599	MISCELLANEOUS VEHICLE AND AUTO ACCESSORY DEALERS		33,776,586	25 941 512	1,561,763.31
5600	APPAREL AND ACCESSORY STORES	659	36,944,779	34 423 576	2,080,282.43
5700	FURNITURE, HOME FURNISHINGS AND APPLIANCE STORES	457	33,693,239	24 681 162	1,471,543.36
5800			107,530,587	102 829 696	6,253,980.46
5813	LIQUOR DISPENSERS - BY THE DRINK	396	17,711,369	17 586 976	1,057,350.85
5910	DRUG AND PROPRIETARY STORES	132	44 339 124	32 203 126	1,925,540.26
5920	PACKAGE LIQUOR STORES	80	5,559,111	5,476,570	335,471.14
5990	EATING AND DRINKING PLACES LIQUOR DISPENSERS - BY THE DRINK DRUG AND PROPRIETARY STORES PACKAGE LIQUOR STORES MISCELLANEOUS RETAILERS TOT. RETAIL TRADE	8,895	519,716,701	32,203,126 5,476,570 349,489,816 906,505,929	20,713,327.25
RETL	TOT. RETAIL TRADE	15,772	1,202,284,445	906,505,929	54,449,041.73
			17,711,369 44,339,124 5,559,111 519,716,701 1,202,284,445 16,232,175	000,000,020	34,443,041.78
6000	BANKS	234	16,232,175	10,878,273 5,788,823 186,184 3,219,909	655,475.67
6100	CREDIT AGENCIES, EXCEPT BANKS AND S-AND-L ASSOC.	112	6,891,740	5,788,823	304,823.60
6120	SAVINGS AND LOAN ASSOCIATIONS	35	767.304	186, 184	11,589.63
6200	SECUTY. AND COMDTY. BROKERS, DELRS., EXCGS., SERV.	115	3.378.921	3,219,909	189,659.18
6300	SECUTY. AND COMDTY. BROKERS, DELRS., EXCGS., SERV. INSURANCE AGENTS, CARRIERS, BROKERS AND SERVICES	163	3,535,365	2,691,195	160 208 00
6510	REAL EST. OPER-LESR-AGT., ETC., AND TITLE ABSTRACT	1,107	16,232,175 6,891,740 767,304 3,378,921 3,535,365 34,015,148 9,213,061 21,493,327 95,527,042	23,730,237 7,525,880 5,101,060 59,121,561	1,409,877.20
6550	REAL ESTATE SUBDIVIDERS AND DEVELOPERS	88	9,213,061	7.525.880	457,376.58
6700	REAL ESTATE SUBDIVIDERS AND DEVELOPERS HOLDING AND OTHER INVESTMENT COMPANIES TOT. FINANCE, INSURANCE AND REAL ESTATE	112	21,493,327	5,101,060	307,246.32
FIRE	TOT. FINANCE, INSURANCE AND REAL ESTATE	1.966	95,527,042	59, 121, 561	3,496,447.08
		.,	00,021,042	55, 121, 551	0,400,447.00

\* EDITED \*

# BUSINESS ACTIVITY REPORTED IN SEPTEMBER, 1998

### LOCATION : 99-000 STATE OF NEW MEXICO

SIC CODE		NO. TAX RETURNS	TOTAL REPORTED GROSS RECEIPTS	TAXABLE GROSS RECEIPTS	REPORTED TAX DUE
7000 7200 7300 7391 7500 7800 7800 7800 8010 8060 8100 8200 8600 8900 8910 SERV	HOTELS, MOTELS, TRAILER PARKS AND OTHER LODGING PERSONAL SERVICES MISCELLANEOUS BUSINESS SERVICES COMMERCIAL RESEARCH AND DEVELOPMENT LABORATORIES AUTOMOBILE RENTAL, REPAIR AND OTHER SERVICES MISCELLANEOUS REPAIR SERVICES MOTION PICTURE THEATERS AND PRODUCTION AMUSEMENT AND RECREATION SERVICES PHYSICIANS, DENTISTS AND OTHERS HOSPITALS AND OTHER HEALTH SERVICES LEGAL SERVICES EDUCATIONAL SERVICES NONPROFIT MEMBERSHIP ORGANIZATIONS MISCELLANEOUS SERVICES ENGINEERING AND ARCHITECTURAL SERVICES TOT. SERVICES	938 2,823 4,252 48 1,658 947 61 240 1,927 591 1,297 247 104 8,769 573 24,475	$\begin{array}{c} 49,509,141\\ 25,707,972\\ 172,592,632\\ 100,790,648\\ 49,110,186\\ 53,647,382\\ 4,843,455\\ 8,865,070\\ 61,262,185\\ 52,063,760\\ 38,261,597\\ 5,381,157\\ 2,888,713\\ 252,325,657\\ 32,632,591\\ 909,882,146\\ \end{array}$	$\begin{array}{c} 47,331,626\\24,259,115\\117,143,834\\77,388,896\\41,174,419\\10,025,783\\4,164,998\\7,026,195\\58,200,228\\39,553,810\\37,066,377\\4,506,472\\2,315,856\\181,596,693\\20,819,512\\672,573,816\end{array}$	$\begin{array}{c} 2,897,238.95\\ 1,460,233.76\\ 6,856,480.57\\ 4,190,041.96\\ 2,405,084.76\\ 590,936.23\\ 249,729.18\\ 413,942.63\\ 3,513,937.35\\ 2,396,888.88\\ 2,209,295.84\\ 269,536.08\\ 135,541.35\\ 10,527,456.21\\ 1,202,877.49\\ 39,319,221.24\\ \end{array}$
9100 9200 9282 9300 9393 9395 9396 GOVT	FEDERAL GOVERNMENT - ALL OTHER STATE GOVT EXCLUDE EDUCATION AND INSTITUTIONS STATE GOVERNMENT - EDUCATIONAL INSTITUTIONS LOCAL GOVERNMENT - COUNTIES LOCAL GOVERNMENT - MUNICIPALITIES LOCAL GOVERNMENT - SCHOOL DISTRICTS LOCAL GOVERNMENT - SPECIAL DISTRICTS AND OTHER TOT. GOVERNMENT	6 14 3 15 41	185,144 11,664 2,314,901 8,463,977 11,014,333	157,745 11,220 736,488 6,696,480 7,640,580	9,188.10 626.72 44,632.92 401,262.02 458,196.10
9999	NONCLASSIFIABLE ESTABLISHMENTS - (SERVICES)	218	7,279,456	4,227,554	251,684.59
тот-	TOTAL FOR ALL INDUSTRIES IN THIS LOCATION	62,117	3,976,674,431	2,393,331,279	141,252,750.94
TEL-	INTERSTATE TELECOMMUNICATIONS	1,693	15,619,144	15,548,605	660,928.61