# University of New Mexico UNM Digital Repository

New Mexico Gross Receipts Tax Monthly Reports

New Mexico Gross Receipts Tax Reports

3-11-1999

# Analysis of gross receipts tax by standard industrial classification: Monthly Summary -- Business activity reported in February, 1999

Taxation and Revenue Department, State of New Mexico

Follow this and additional works at: https://digitalrepository.unm.edu/nm\_grt\_m

# **Recommended** Citation

 $Taxation and Revenue Department, State of New Mexico. "Analysis of gross receipts tax by standard industrial classification: Monthly Summary -- Business activity reported in February, 1999." (1999). https://digitalrepository.unm.edu/nm_grt_m/34$ 

This Report is brought to you for free and open access by the New Mexico Gross Receipts Tax Reports at UNM Digital Repository. It has been accepted for inclusion in New Mexico Gross Receipts Tax Monthly Reports by an authorized administrator of UNM Digital Repository. For more information, please contact disc@unm.edu.



#### TAXATION AND REVENUE DEPARTMENT STATE OF NEW MEXICO Combined Revenue System Analysis of Gross Receipts TAX by Standard Industrial Classification

PAGE 1 RUN DATE: 03/11/99 RUN NUMBER: 340.00

\* MONTHLY \* \* EDITED \*

## BUSINESS ACTIVITY REPORTED IN FEBRUARY, 1999

#### LOCATION : 02-000 BERNALILLO COUNTY

SIC CODE		NO. TAX RETURNS	TOTAL REPORTED GROSS RECEIPTS		
0100 0700 0800	AGRICULTURAL PRODUCTION AGRICULTURAL SERVICES FORESTRY AND FISHERIES TOT. AGRICULTURE	26	955, 121	758,585	43,637.99
AGRI	TOT. AGRICULTURE	41	1,812,422	1,060,886	61,829.11
1000 1094 1310 1381 1389	METAL MINING, EXCEPT COPPER, URANIUM, MOLYBDENUM URANIUM CRUDE PETROL., NATURAL GAS, NATURAL GAS LIQUIDS OIL AND GAS WELL DRILLING OIL AND GAS FIELD SERVICES, EXCEPT DRILLING TOT. MINING			24,582 322,890 352,451	
MINE	TOT. MINING	11	404,209	352,451	19,412.45
1500 1610 1620 1700 CONS	GENERAL BUILDING CONTRACTORS Highway contractors Non-Building Heavy contractors, except Highway Special Trade contractors Tot. Contract construction	731 27 29 945 1,732	73,549,808 11,639,914 2,194,632 46,771,964 134,155,318	55,049,593 9,754,672 475,269 14,914,471 80,194,005	3,171,415.37 564,245.57 27,600.76 859,845.25 4,623,106.95
2000 2010 2300 2400 2700 2900 3200 3400 3500 3500 3670 3670 3800 3900 MFG-	FOOD AND KINDRED PRODUCTS, EXCEPT MEAT PRODUCTS MEAT PACKING AND OTHER MEAT PRODUCTS APPAREL AND TEXTILE MILL PRODUCTS LUMBER, WOOD AND PAPER PRODUCTS PRINTING AND PUBLISHING CHEMICALS AND ALLIED PRODUCTS PETROLEUM REFINING AND RELATED INDUSTRIES STONE, CLAY, GLASS, AND CONCRETE PRODUCTS PRIMARY METAL INDUST., FABRICATED METAL PRODUCTS MACHINERY, EXCEPT ELECTRICAL ELECTRICAL MACHINERY, EQUIPMENT AND SUPPLIES ELECTRONIC COMPONENTS AND ACCESSORIES TRANSPORTATION EQUIPMENT PROF., SCIENTIF., OPTIC., OTHER PRECIS. INSTRUMTS. MISCELLANEOUS MANUFACTURING TOT. MANUFACTURING	17 4 12 47 90 4 22 38 12 20 12 3 14 512 811	5,565,704 277,675 1,149,668 5,500,706 14,537,796 52,277 1,187,740 3,644,007 5,355,185 2,326,616 2,231,813 2,990,753 634,291 16,217,940 41,860,613 103,532,786	625,639 5,311 57,364 215,146 11,429,838 30,573 1,171,778 107,625 873,515 122,115 1,024,914 1,048,349 3,726,716 21,742,192	36,078.50 308.70 3,334.25 12,519.00 664,284.69 1,777.04 66,729.99 6,168.49 50,700.75 7,094.68 59,653.93 72,139.88 3,615.03 60,902.98 215,180.94 1,260,488.85
4 100 4200 4500 48 10 48 30 4900 4920 TCU -	LOCAL AND HIGHWAY PASSENGER TRANSPORTATION MOTOR FREIGHT TRANS., WAREHOUSING, TRANS. SERVICES AIR TRANSPORTATION TELEPHONE AND TELEGRAPH COMMUNICATIONS RADIO AND TELEVISION BROADCASTING ELECTRIC WATER AND SANITARY SERVICE UTILITIES GAS UTILITIES TOT. TRANSPORTATION, COMMUNICATIONS AND UTILITIES	26 83 15 142 16 22 6 310	1,612,462 11,998,031 190,427 22,933,056 5,150,422 42,421,070 12,230,368 96,535,835	1,419,164 1,663,320 129,304 22,193,999 1,562,324 24,660,337 11,045,318 62,673,767	80,304.07 93,335.47 7,483.06 1,278,971.30 90,810.10 1,415,105.79 634,933.23 3,600,943.02

PAGE 2 RUN DATE: 03/11/99 RUN NUMBER: 340.00

\* MONTHLY \* \* EDITED \*

## BUSINESS ACTIVITY REPORTED IN FEBRUARY, 1999

## LOCATION : 02-000 BERNALILLO COUNTY

SIC CODE		NO. TAX RETURNS	TOTAL REPORTED Gross receipts	TAXABLE GROSS RECEIPTS	
5010	MOTOR VEHICLES AND AUTOMOTIVE EQUIPMENT DRUGS, CHEMICALS AND ALLIED PRODUCTS GROCERIES AND RELATED PRODUCTS ELECTRICAL GOODS AND HOUSEHOLD APPLIANCES HARDWARE, PLUMBING AND HEATING EQUIP. AND SUPPLIES MACHINERY. EQUIPMENT AND SUPPLIES	50	8 410 844	1 482 008	95 017 09
5020		10	0,413,044	1,402,330	05,917.90
5040	CROCEDIES AND RELATED DRODUCTS	19	2,1/4,012	560,667	33,673.58
5060	GROCERIES AND RELATED PRODUCTS	40	17,455,212	1,194,257	69,432.31
	ELECTRICAL GUUDS AND HUUSEHULD APPLIANCES	35	10,483,971	1,495,839	86,986.30
5070	MARDWARE, PLUMBING AND MEATING EQUIP. AND SUPPLIES	46	12,561,591	1,838,725	106,378.54
5080		••	16,484,587	8,753,1 <b>5</b> 7	508,319.27
5090	MISCELLANEOUS WHOLESALERS	667	106,514,309	19,516,444	1,127,442.43
5092	PETROLEUM AND PETROLEUM PRODUCTS	9	5,779,434	2 , 026 , 235	115,128.75
WHSL	TOT. WHOLESALE TRADE	971	179,873,560	1,482,998 580,867 1,194,257 1,495,839 1,838,725 8,753,157 19,516,444 2,026,235 36,888,521	2,133,279.16
5200	BUILDING MATERIALS	28	8,934,606	4,567,759 630,901	264,624.57
5251	HARDWARE STORES	17	1,330,480	630,901	36,526.13
5252	FARM EQUIPMENT DEALERS				
5300	GENERAL MERCHANDISE, EXCEPT DEPARTMENT STORES	91	7,634,977	5,623,389	325,377.79
5310	DEPARTMENT STORES	16	20,497,387	19,131,769	1,112,018.41
5400	RETAIL FOOD STORES	94	59,818,127	53,729,485	3,105,521.02
5510	MOTOR VEHICLE DEALERS	62	11,942,391	5,936,518	346, 131.95
5540	GASOLINE SERVICE STATIONS	35	1,555,873	1,069,338	62,211,44
5592	MOBILE HOME DEALERS	22	3,966,521	3,403,118	197.787.92
5599	MISCELLANEOUS VEHICLE AND AUTO ACCESSORY DEALERS	88	7.818.546	5,623,389 19,131,769 53,729,485 5,936,518 1,069,338 3,403,118 5,861,931 11,808,084 10,958,345 32,817,250 4,921,196 8,319,499	337,391,89
5600	APPAREL AND ACCESSORY STORES	168	7,818,546 12,102,110 12,700,203	11,808,084	686.302.01
5700	FURNITURE, HOME FURNISHINGS AND APPLIANCE STORES	85	12,700,203	10,958,345	635 565 41
5800	EATING AND DRINKING PLACES	456	33 441 590	32 817 250	1 898 816 87
5813	LIQUOR DISPENSERS - BY THE DRINK	64	4,956,060	4 921 196	283 788 79
5910	DRUG AND PROPRIETARY STORES	17	14 579 996	8 319 499	470 270 07
5920	PACKAGE I TOUOR STORES		14,070,000	0,010,400	4/3,2/3.3/
5990	MISCELLANEOUS RETAILERS	1 024	241 719 959	175 224 226	10 147 004 08
RETL	TOT PETATI TRADE	2 174	442 040 151	175,324,326 344,993,102	10, 147,004.20
	DEPARTMENT STORES RETAIL FOOD STORES MOTOR VEHICLE DEALERS GASOLINE SERVICE STATIONS MOBILE HOME DEALERS MISCELLANEOUS VEHICLE AND AUTO ACCESSORY DEALERS APPAREL AND ACCESSORY STORES FURNITURE, HOME FURNISHINGS AND APPLIANCE STORES EATING AND DRINKING PLACES LIQUOR DISPENSERS - BY THE DRINK DRUG AND PROPRIETARY STORES PACKAGE LIQUOR STORES MISCELLANEOUS RETAILERS TOT. RETAIL TRADE	3,174	443,940,151		
6000	BANKS	17	5,226,363	2,689,849	156.337.44
6100	CREDIT AGENCIES, EXCEPT BANKS AND S-AND-L ASSOC.	22	2,168,662	1,213,556	70,537.95
6120	SAVINGS AND LOAN ASSOCIATIONS	5	55,993	13,661	794.06
6200	SECUTY, AND COMDTY, BROKERS, DELRS, EXCGS, SERV.	32	2.211.253	2.191.691	127.390.74
6300	INSURANCE AGENTS, CARRIERS, BROKERS AND SERVICES	52	1,899,584	1,295,336	75 300 10
6510	REAL EST. OPER-LESR-AGT. ETC. AND TITLE ABSTRACT	379	19 015 201	7 021 541	413 791 15
6550	REAL ESTATE SUBDIVIDERS AND DEVELOPERS	31	8 332 612	1 418 054	82 263 60
6700	HOLDING AND OTHER INVESTMENT COMPANIES	37	3 032 829	597 377	34 225 26
FIRE	TOT EINANCE INSURANCE AND REAL ESTATE	575	A1 942 498	16 431 066	960 740 40
	BANKS CREDIT AGENCIES, EXCEPT BANKS AND S-AND-L ASSOC. SAVINGS AND LOAN ASSOCIATIONS SECUTY. AND COMDTY. BROKERS, DELRS., EXCGS., SERV. INSURANCE AGENTS, CARRIERS, BROKERS AND SERVICES REAL EST. OPER-LESR-AGT., ETC., AND TITLE ABSTRACT REAL ESTATE SUBDIVIDERS AND DEVELOPERS HOLDING AND OTHER INVESTMENT COMPANIES TOT. FINANCE, INSURANCE AND REAL ESTATE	3,5	71,872,730	10,431,000	300,740.40
7000	HOTELS, MOTELS, TRAILER PARKS AND OTHER LODGING	180	13,488,985	10,603,155	616,676.23
7200	PERSONAL SERVICES	1,078	10,283,572	9,549,835	553, 504.89
7300	MISCELLANEOUS BUSINESS SERVICES	1,707	99,372,417	53,494,391	3,090,965.62
7391	COMMERCIAL RESEARCH AND DEVELOPMENT LABORATORIES	25	98,515,741	80,380,770	4,326,909,18
7500	HOTELS, MOTELS, TRAILER PARKS AND OTHER LODGING PERSONAL SERVICES MISCELLANEOUS BUSINESS SERVICES COMMERCIAL RESEARCH AND DEVELOPMENT LABORATORIES AUTOMOBILE RENTAL, REPAIR AND OTHER SERVICES	340	16,288,059	10,603,155 9,549,835 53,494,391 80,380,770 14,163,597	819,929.22
					,



#### TAXATION AND REVENUE DEPARTMENT STATE OF NEW MEXICO COMBINED REVENUE SYSTEM ANALYSIS OF GROSS RECEIPTS TAX BY STANDARD INDUSTRIAL CLASSIFICATION

PAGE 3 RUN DATE: 03/11/99 RUN NUMBER: 340.00

\* MONTHLY \* \* EDITED \*

## BUSINESS ACTIVITY REPORTED IN FEBRUARY, 1999

#### LOCATION : 02-000 BERNALILLO COUNTY

SIC CODE		NO. TAX RETURNS	TOTAL REPORTED GROSS RECEIPTS	TAXABLE GROSS RECEIPTS	REPORTED TAX DUE
7600 7800 7900 8010 8060 8100 8200 8600 8900 8910 SERV	MISCELLANEOUS REPAIR SERVICES MOTION PICTURE THEATERS AND PRODUCTION AMUSEMENT AND RECREATION SERVICES PHYSICIANS, DENTISTS AND OTHERS HOSPITALS AND OTHER HEALTH SERVICES LEGAL SERVICES EDUCATIONAL SERVICES NONPROFIT MEMBERSHIP ORGANIZATIONS MISCELLANEOUS SERVICES ENGINEERING AND ARCHITECTURAL SERVICES TOT. SERVICES	202 24 74 582 157 575 91 41 2,568 211 7,855	3,932,963 1,982,834 3,160,875 22,306,075 18,849,294 20,091,554 2,447,607 1,186,337 87,070,669 21,211,051 420,188,034	1,651,086 1,798,583 1,912,259 21,327,355 17,218,734 19,009,128 2,320,773 696,115 52,001,901 9,958,968 296,086,648	95,014.58 104,542.61 109,794.93 1,239,621.16 1,000,408.50 1,104,565.02 135,207.48 40,429.34 3,002,780.42 576,988.93 16,817.338.11
9200 9300 GOVT	STATE GOVT EXCLUDE EDUCATION AND INSTITUTIONS LOCAL GOVERNMENT - COUNTIES TOT. GOVERNMENT	26	62,341	59,674	3,288.49
9999	NONCLASSIFIABLE ESTABLISHMENTS - (SERVICES)	41	2,577,499	1,078,176	62 , 606 . 95
тот-	TOTAL FOR ALL INDUSTRIES IN THIS LOCATION	15,547	1,425,025,654	861,560,487	49,511,431.71
TEL-	INTERSTATE TELECOMMUNICATIONS	105	6,145,900	6,145,863	261,199.19

PAGE 4 RUN DATE: 03/11/99 RUN NUMBER: 340.00

\* MONTHLY \* \* EDITED \*

## BUSINESS ACTIVITY REPORTED IN FEBRUARY, 1999

LOCATION	28-000	CATRON	COUNTY	
LUCATION	20-000	CAIRUN	COUNT	

SIC CODE		NO. TAX RETURNS	TOTAL REPORTED GROSS RECEIPTS	TAXABLE GROSS RECEIPTS	REPORTED TAX DUE
0700 AGRI	AGRICULTURAL SERVICES Tot. Agriculture				
1500 1620 1700 CONS	GENERAL BUILDING CONTRACTORS NDN-BUILDING HEAVY CONTRACTORS, EXCEPT HIGHWAY SPECIAL TRADE CONTRACTORS TOT. CONTRACT CONSTRUCTION	9 13	133,657 178,371	121,925 166,638	6,673.61 8,965.19
2700 2800 3600 MFG-	PRINTING AND PUBLISHING CHEMICALS AND ALLIED PRODUCTS Electrical Machinery,equipment and supplies Tot. Manufacturing				
4200 4810 4830	MOTOR FREIGHT TRANS., WAREHOUSING, TRANS. SERVICES Telephone and telegraph communications Radio and television broadcasting	24	131,855	86,467	4,649.82
4900 TCU-	ELECTRIC WATER AND SANITARY SERVICE UTILITIES TOT. TRANSPORTATION, COMMUNICATIONS AND UTILITIES	4 32	163,324 306,150	146,040 237,953	7,678.46 12,639.75
5070 5090 WHSL	HARDWARE, PLUMBING AND HEATING EQUIP. AND SUPPLIES Miscellaneous Wholesalers Tot. Wholesale trade	6	10,260	4,661	250.56
5300	GENERAL MERCHANDISE, EXCEPT DEPARTMENT STORES	8	86,800	72,183	4,314.04
5400 5540 5599 5600	GASOLINE SERVICE STATIONS MISCELLANEOUS VEHICLE AND AUTO ACCESSORY DEALERS APPAREL AND ACCESSORY STORES	0	80,800	72,105	4,314.04
5800	EATING AND DRINKING PLACES	8	57,997	57,997	3,211.62
5813 5990	LIQUOR DISPENSERS - BY THE DRINK MISCELLANEOUS RETAILERS	3 27	12,028 51,525	12,028 37,357	616.45 1,923.02
RETL	TOT. RETAIL TRADE	51	230, 340	196,340	11,044.46
6100 6510 6550	CREDIT AGENCIES, EXCEPT BANKS AND S-AND-L ASSOC. REAL EST. OPER-LESR-AGT., ETC., AND TITLE ABSTRACT REAL ESTATE SUBDIVIDERS AND DEVELOPERS				
FIRE	TOT. FINANCE, INSURANCE AND REAL ESTATE	9	157, 185	139,942	7,078.10
7000 7200	HOTELS, MOTELS, TRAILER PARKS AND OTHER LODGING Personal Services	4	27,755	27,755	1,518.74
7300	MISCELLANEOUS BUSINESS SERVICES	9	9,851	9,850	572.43
7500 7600	AUTOMOBILE RENTAL, REPAIR AND OTHER SERVICES Miscellaneous repair services	5	14,483	14,483	801.48

#### TAXATION AND REVENUE DEPARTMENT STATE OF NEW MEXICO COMBINED REVENUE SYSTEM ANALYSIS OF GROSS RECEIPTS TAX BY STANDARD INDUSTRIAL CLASSIFICATION

PAGE 5 RUN DATE: 03/11/99 RUN NUMBER: 340.00

\* MONTHLY \* \* EDITED \*

## BUSINESS ACTIVITY REPORTED IN FEBRUARY, 1999

LOCATION : 28-000 CATRON COUNTY

SIC CODE		NO. TAX Returns	TOTAL REPORTED GROSS RECEIPTS	TAXABLE GROSS RECEIPTS	REPORTED TAX DUE
7900 8900	AMUSEMENT AND RECREATION SERVICES MISCELLANEOUS SERVICES	20	127,773	122,380	6,329.68
SERV	8910 ENGINEERING AND ARCHITECTURAL SERVICES SERV TOT. SERVICES	45	280,666	274,747	14,381.55
9999	NONCLASSIFIABLE ESTABLISHMENTS - (SERVICES)				
TOT-	TOTAL FOR ALL INDUSTRIES IN THIS LOCATION	164	1, 177, 032	1,029,768	54,846.32
TEL-	INTERSTATE TELECOMMUNICATIONS	14	1, 155	1,155	49.10

PAGE 6 RUN DATE: 03/11/99 RUN NUMBER: 340.00

\* MONTHLY \*

\* EDITED \*

## BUSINESS ACTIVITY REPORTED IN FEBRUARY, 1999

LOCATION : 04-000 CHAVES COUNTY

SIC CODE		NO. TAX RETURNS	TOTAL REPORTED GROSS RECEIPTS	TAXABLE GROSS RECEIPTS	REPORTED TAX DUE
0100	AGRICULTURAL PRODUCTION	5	1,014,068	15,241	954.85
0700	AGRICULTURAL SERVICES	10	1,014,068 310,397 1,324,465	15,241 183,940 199,181	304,00
AGRI		15	1 224 465	103, 540	11,233.38
AGKI	TOT. AGRICULTURE	15	1,324,405	199,181	12,188.23
1381	OIL AND GAS WELL DRILLING	5	284.859	284.859	17,060,19
1389	OIL AND GAS FIELD SERVICES, EXCEPT DRILLING	9	366.717	366.717	23,040.51
MINE	TOT. MINING	14	284,859 366,717 651,576	284,859 366,717 651,576	40, 100.70
1200					
1500		90	2,973,652	2,693,766	169,032.85
1610	HIGHWAY CONTRACTORS	7	2,950,466	2,492,914	148,830.70
1620	NON-BUILDING HEAVY CONTRACTORS, EXCEPT HIGHWAY	4	18,572	11,533	736.70
1700	SPECIAL TRADE CONTRACTORS	64	1,243,945	885,282	56,616.75
CONS	TOT. CONTRACT CONSTRUCTION	165	7, 186, 635	2,693,766 2,492,914 11,533 885,282 6,083,495	375,217.00
2000	FOOD AND KINDRED DRODUCTS EXCEPT MEAT PRODUCTS				
2400	FOOD AND KINDRED PRODUCTS, EXCEPT MEAT PRODUCTS Lumber, wood and paper products	3	12,519 49,473	10,860 3,677	705.90
	LUMBER, WOOD AND PAPER PRODUCTS	0	49,473	3,677	236.97
2700	PRINTING AND PUBLISHING				
3200	STONE, CLAY, GLASS, AND CONCRETE PRODUCTS	_			
3400	PRIMARY METAL INDUST., FABRICATED METAL PRODUCTS	6	9,189	9,189	545.56
3600	PRIMARY METAL INDUST., FABRICATED METAL PRODUCTS ELECTRICAL MACHINERY, EQUIPMENT AND SUPPLIES TRANSPORTATION EQUIPMENT	5	31,498	20,130	1,308.02
3700	TRANSPORTATION EQUIPMENT				
3900	MISCELLANEOUS MANUFACTURING	32	1,323,635	311.923	20,089.17
MFG-	TOT. MANUFACTURING	57	1,323,635 1,957,869	311,923 650,910	41,607.81
4100	LOCAL AND LITCHWAY DASSENCED TRANSPORTATION				
	LOCAL AND HIGHWAY PASSENGER TRANSPORTATION		0.000.000	00.004	
4200		22	2,390,330	39 , 324	2,521.59
4500	AIR TRANSPORTATION				
4810	TELEPHONE AND TELEGRAPH COMMUNICATIONS	76	1,365,752	1,289,450 74,156 2,431,956	82,808.47
4830	RADIO AND TELEVISION BROADCASTING	5	98,211	74,156	4,820.15
4900	ELECTRIC WATER AND SANITARY SERVICE UTILITIES	15	2,713,804	2,431,956	152,864.24
4920	GAS UTILITIES	6	1,072,368	957,251	61,570.06
TCU-	TOT. TRANSPORTATION, COMMUNICATIONS AND UTILITIES	130	1,365,752 98,211 2,713,804 1,072,368 7,767,308	957,251 4,899,400	310,957.47
EALO	NOTOR VEHICLES AND AUTOMOTIVE COULDMENT	-			
5010	MOTOR VEHICLES AND AUTOMOTIVE EQUIPMENT	5	203 , 545	86,220	5,544.63
5020	DRUGS, CHEMICALS AND ALLIED PRODUCTS	-			
5040	GROCERIES AND RELATED PRODUCTS	9	595,471	165,820	10,777.63
5060	ELECTRICAL GOODS AND HOUSEHOLD APPLIANCES				
5070	HARDWARE, PLUMBING AND HEATING EQUIP. AND SUPPLIES	8	337,030	29,908 176,330	1,944.04
5080	MACHINERY, EQUIPMENT AND SUPPLIES	11	254,264	176,330	11,248.87
5090	MISCELLANEOUS WHOLESALERS	59	1,936,803	654.952	42,424.48
5092	PETROLEUM AND PETROLEUM PRODUCTS	9	304.593	192,743	12,438.33
WHSL	TOT. WHOLESALE TRADE	107	337,030 254,264 1,936,803 304,593 4,082,818	654,952 192,743 1,490,968	96,399.14
	tett mig-lenge three		+,002,010	1,400,000	00,000.14
5200	BUILDING MATERIALS	4	491,502	349,554	22,721.05





#### TAXATION AND REVENUE DEPARTMENT STATE OF NEW MEXICO COMBINED REVENUE SYSTEM ANALYSIS OF GROSS RECEIPTS TAX BY STANDARD INDUSTRIAL CLASSIFICATION

PAGE 7 RUN DATE: 03/11/99 RUN NUMBER: 340.00

\* MONTHLY \* \* EDITED \*

## BUSINESS ACTIVITY REPORTED IN FEBRUARY, 1999

LOCATION : 04-000 CHAVES COUNTY

SIC CODE		NO. TAX RETURNS	TOTAL REPORTED GROSS RECEIPTS	TAXABLE GROSS RECEIPTS	REPORTED TAX DUE
5251 5252 5300 5310 5400 5510 5540 5592	HARDWARE STORES FARM EQUIPMENT DEALERS GENERAL MERCHANDISE, EXCEPT DEPARTMENT STORES DEPARTMENT STORES RETAIL FOOD STORES MOTOR VEHICLE DEALERS GASOLINE SERVICE STATIONS MOBILE HOME DEALERS	3 12 7 31 10 4	751,818 368,419 1,898,694 5,762,990 208,720 212,784	445,596 332,851 1,625,061 5,116,337 205,931 75,307	28,612.80 21,603.10 105,628.90 331,349.76 13,357.38 4,538.63
5599 5600 5700 5800 5813 5910	MISCELLANEOUS VEHICLE AND AUTO ACCESSORY DEALERS APPAREL AND ACCESSORY STORES FURNITURE, HOME FURNISHINGS AND APPLIANCE STORES EATING AND DRINKING PLACES LIQUOR DISPENSERS - BY THE DRINK DRUG AND PROPRIETARY STORES	7 20 16 45	322,675 354,922 474,700 1,989,960	144,592 354,661 421,214 1,940,925	27,331.19 125,788.12
5920 5990 Retl	PACKAGE LIQUOR STORES MISCELLANEOUS RETAILERS TOT. RETAIL TRADE	8 268 442	390,628 9,640,921 24,367,337	382,145 8,487,469 20,802,719	24,640.01 547,449.08 1,344,896.69
6000 6100 6120	BANKS CREDIT AGENCIES, EXCEPT BANKS AND S-AND-L ASSOC. SAVINGS AND LOAN ASSOCIATIONS	7	264,701 326,647	245,554	•
6200 6300 6510 6550 6700	SECUTY. AND COMDTY. BROKERS, DELRS., EXCGS., SERV. INSURANCE AGENTS, CARRIERS, BROKERS AND SERVICES REAL EST. OPER-LESR-AGT., ETC., AND TITLE ABSTRACT REAL ESTATE SUBDIVIDERS AND DEVELOPERS HOLDING AND OTHER INVESTMENT COMPANIES	9 7 20	157,945	85,825 157,945 38,629 87,404	10,266.08 2,510.90 5,584.42
FIRE	TOT. FINANCE, INSURANCE AND REAL ESTATE	52	1,008,718	623,085	40,375.94
7000 7200 7300 7500 7600 7800	MISCELLANEOUS BUSINESS SERVICES Automobile Rental, Repair and other services	14 55 104 63 28	489,537 318,630 1,265,732 787,077 197,131	401,400 305,044 1,151,541 673,802 163,683	43,448.27 10,314.29
7900 8010 8060 8100 8200 8600	MISCELLANEOUS REPAIR SERVICES MOTION PICTURE THEATERS AND PRODUCTION AMUSEMENT AND RECREATION SERVICES PHYSICIANS, DENTISTS AND OTHERS HOSPITALS AND OTHER HEALTH SERVICES LEGAL SERVICES EDUCATIONAL SERVICES NONPROFIT MEMBERSHIP ORGANIZATIONS	14 48 13 28 8	199,948 1,813,701 1,214,177 797,321 54,571	184,844 1,736,215 1,187,429 797,232 54,571	
8900 8910 SERV	MISCELLANEOUS SERVICES Engineering and architectural services Tot. Services	414 11 804	3,355,190 1,394,296 12,038,567	2 , 568 , 4 16 184 , 89 1 9 , 545 , 504	164,996.60 11,994.24 616,970.11

\* MONTHLY \* \* EDITED \*

## BUSINESS ACTIVITY REPORTED IN FEBRUARY, 1999

LOCATION : 04-000 CHAVES COUNTY

SIC CODE		NO. TAX RETURNS	TOTAL REPORTED GROSS RECEIPTS	TAXABLE GROSS RECEIPTS	REPORTED TAX DUE
9999	NONCLASSIFIABLE ESTABLISHMENTS - (SERVICES)	4	61,679	31,742	2,063.22
TOT-	TOTAL FOR ALL INDUSTRIES IN THIS LOCATION	1,790	60,446,972	44,978,581	2,880,776.31
TEL-	INTERSTATE TELECOMMUNICATIONS	47	405, 100	405 , 092	17,216.47



#### TAXATION AND REVENUE DEPARTMENT STATE OF NEW MEXICO COMBINED REVENUE SYSTEM ANALYSIS OF GROSS RECEIPTS TAX BY STANDARD INDUSTRIAL CLASSIFICATION

PAGE 9 RUN DATE: 03/11/99 RUN NUMBER: 340.00

\* MONTHLY \* \* EDITED \*

# BUSINESS ACTIVITY REPORTED IN FEBRUARY, 1999

LOCATION : 33-000 CIBOLA COUNTY

SIC CODE		NO. TAX RETURNS	TOTAL REPORTED GROSS RECEIPTS	TAXABLE GROSS RECEIPTS	REPORTED TAX DUE
0700 AGRI	AGRICULTURAL SERVICES Tot. Agriculture				
1381 Mine	OIL AND GAS WELL DRILLING Tot. Mining				
1500 1610 1620 1700 CONS	GENERAL BUILDING CONTRACTORS HIGHWAY CONTRACTORS NON-BUILDING HEAVY CONTRACTORS, EXCEPT HIGHWAY SPECIAL TRADE CONTRACTORS TOT. CONTRACT CONSTRUCTION	29 12 3 41 85	1,345,690 1,281,425 13,806 1,036,100 3,677,021	1,277,731 1,078,048 13,806 179,029 2,548,614	81,240.84 68,441.26 880.91 12,171.67 162,734.68
2800 3200 3500 3600 3700 3900 MFG-	CHEMICALS AND ALLIED PRODUCTS STONE, CLAY, GLASS, AND CONCRETE PRODUCTS MACHINERY, EXCEPT ELECTRICAL ELECTRICAL MACHINERY,EQUIPMENT AND SUPPLIES TRANSPORTATION EQUIPMENT MISCELLANEOUS MANUFACTURING TOT. MANUFACTURING	6 18 30	12,258 375,892 788,269	9,260 142,159 174,282	622.15 9,117.76 11,296.13
4100 4200 4810 4900 4920 TCU-	LOCAL AND HIGHWAY PASSENGER TRANSPORTATION MOTOR FREIGHT TRANS., WAREHOUSING, TRANS. SERVICES TELEPHONE AND TELEGRAPH COMMUNICATIONS ELECTRIC WATER AND SANITARY SERVICE UTILITIES GAS UTILITIES TOT. TRANSPORTATION, COMMUNICATIONS AND UTILITIES	58 6 4 72	517,322 1,060,728 473,441 2,262,028	506,578 699,079 376,680 1,707,245	33,430.69 46,094.75 25,187.89 113,197.92
5010 5020 5040 5070 5080 5090 5092 WHSL	MOTOR VEHICLES AND AUTOMOTIVE EQUIPMENT DRUGS, CHEMICALS AND ALLIED PRODUCTS GROCERIES AND RELATED PRODUCTS HARDWARE, PLUMBING AND HEATING EQUIP. AND SUPPLIES MACHINERY, EQUIPMENT AND SUPPLIES MISCELLANEOUS WHOLESALERS PETROLEUM AND PETROLEUM PRODUCTS TOT. WHOLESALE TRADE	4 4 25 3 41	23,757 35,300 436,530 258,777 765,992	0 35,300 21,380 157,726 225,723	0.00 2,404.81 1,443.21 9,897.59 14,515.17
5300 5310 5400	GENERAL MERCHANDISE, EXCEPT DEPARTMENT STORES Department stores Retail food stores	18	1,497,860	1,232,800	83,912.67
5510 5540 5599 5600 5700	MOTOR VEHICLE DEALERS GASOLINE SERVICE STATIONS MISCELLANEOUS VEHICLE AND AUTO ACCESSORY DEALERS APPAREL AND ACCESSORY STORES FURNITURE, HOME FURNISHINGS AND APPLIANCE STORES	14 3 5 3 8 6	1,421,724 238,531 247,821 191,227 111,194 4,790	1,307,985 90,565 87,942 125,798 111,194 4,790	88,178.48 6,169.74 5,991.02 8,570.00 7,571.85 321.22

#### TAXATION AND REVENUE DEPARTMENT STATE OF NEW MEXICO COMBINED REVENUE SYSTEM ANALYSIS OF GROSS RECEIPTS TAX BY STANDARD INDUSTRIAL CLASSIFICATION

PAGE 10 RUN DATE: 03/11/99 RUN NUMBER: 340.00

\* MONTHLY \* \* EDITED \*

## BUSINESS ACTIVITY REPORTED IN FEBRUARY, 1999

LOCATION : 33-000 CIBOLA COUNTY

SIC		NO. TAX RETURNS	TOTAL REPORTED Gross receipts	TAXABLE GROSS RECEIPTS	REPORTED TAX DUE
5800 5813 5910 5920	EATING AND DRINKING PLACES LIQUOR DISPENSERS - BY THE DRINK DRUG AND PROPRIETARY STORES PACKAGE LIQUOR STORES	22 8	2,062,349 115,975	1,017,321 115,975	69,156.71 7,773.28
5990	MISCELLANEOUS RETAILERS	92	553,274	489,511	32,858.04
RETL	Tot. Retail trade	182	6,550,458	4,590,504	310,948.86
6000 6100 6120 6300	BANKS CREDIT AGENCIES, EXCEPT BANKS AND S-AND-L ASSOC. SAVINGS AND LOAN ASSOCIATIONS INSURANCE AGENTS, CARRIERS, BROKERS AND SERVICES	3	31,788	31,788	2,161.70
6510	REAL EST. OPER-LÉSR-AGT., ÉTC., AND TITLE ABSTRACT	9	150, 566	57,067	3,867.26
FIRE	TOT. FINANCE, INSURANCE AND REAL ESTATE	16	224, 467	123,645	8,234.59
7000	HOTELS, MOTELS, TRAILER PARKS AND OTHER LODGING	11	357,340	217,260	14,800.86
7200	Personal Services	15	61,081	59,406	4,024.78
7300	MISCELLANEOUS BUSINESS SERVICES	41	398,715	248,017	16,688.20
7500	Automobile Rental, Repair and other services	29	170,732	155,757	10,412.54
7600	MISCELLANEOUS REPAIR SERVICES		63,402	58,050	3,772.26
7900	Amusement and recreation services		24,753	24,648	1,651.43
8010	PHYSICIANS, DENTISTS AND OTHERS	16	268,806	198,957	13,487.52
8060	Hospitals and other health services	5	132,916	130,275	8,874.98
8100	LEGAL SERVICES	4	36,324	36,324	2,474.56
8900	MISCELLANEOUS SERVICES	91	434,878	374,024	24,900.85
SERV	TOT. SERVICES	225	1,948,948	1,502,717	101,087.98
9999	NONCLASSIFIABLE ESTABLISHMENTS - (SERVICES)				
TOT-	TOTAL FOR ALL INDUSTRIES IN THIS LOCATION	658	16,328,753	10,982,585	729,491.15
TEL-	INTERSTATE TELECOMMUNICATIONS	40	111,135	111, 134	4,723.21

\* MONTHLY \* \* EDITED \*

## BUSINESS ACTIVITY REPORTED IN FEBRUARY, 1999

## LOCATION : 09-000 COLFAX COUNTY

SIC CODE		NO. TAX RETURNS	TOTAL REPORTED GROSS RECEIPTS	TAXABLE GROSS RECEIPTS	REPORTED TAX DUE
0100 0700 0800	AGRICULTURAL PRODUCTION AGRICULTURAL SERVICES FORESTRY AND FISHERIES	7	75,804	29,244	1,644.97
AGRI	TOT. AGRICULTURE	12	120, 137	65,721	4,092.03
1381 Mine	OIL AND GAS WELL DRILLING Tot. Mining				
1500 1610 1620	GENERAL BUILDING CONTRACTORS Highway contractors Non-Building Heavy contractors, except Highway	60	2,373,711	2,046,424	127,062.71
1700	SPECIAL TRADE CONTRACTORS	66	4 048 404	040 480	F7 400 00
			1,216,104	942,463	57,428.02
CONS	TOT. CONTRACT CONSTRUCTION	135	4,164,957	3,178,578	196,156.72
2700 3200	PRINTING AND PUBLISHING STONE, CLAY, GLASS, AND CONCRETE PRODUCTS	4	72,334	63,977	4,413.81
3400	PRIMARY METAL INDUST., FABRICATED METAL PRODUCTS	5	363,972	13,411	930.35
3600	ELECTRICAL MACHINERY, EQUIPMENT AND SUPPLIES	11	5,422	4,397	295.08
3700	TRANSPORTATION EQUIPMENT		5,722	4,337	299.00
3900	MISCELLANEOUS MANUFACTURING				
MFG-	TOT. MANUFACTURING	24	497,492	90,706	6,222.12
4100	LOCAL AND HIGHWAY PASSENGER TRANSPORTATION				
4200	MOTOR FREIGHT TRANS., WAREHOUSING, TRANS. SERVICES	8	79,462	41,564	2,532.89
4500	AIR TRANSPORTATION	_			
4810	TELEPHONE AND TELEGRAPH COMMUNICATIONS	103	449,059	443 , 367	28,064.38
4900	ELECTRIC WATER AND SANITARY SERVICE UTILITIES	6	681,300	640,071	39,012.20
4920	GAS UTILITIES	6	468,403	213,674	14,614.38
TCU-	TOT. TRANSPORTATION, COMMUNICATIONS AND UTILITIES	129	1,796,673	1,443,093	90,651.95
5010	MOTOR VEHICLES AND AUTOMOTIVE EQUIPMENT				
5040 5070	GROCERIES AND RELATED PRODUCTS HARDWARE, PLUMBING AND HEATING EQUIP. AND SUPPLIES				
5080	MACHINERY, EQUIPMENT AND SUPPLIES	4	2.557	1,931	133.22
5090	MISCELLANEOUS WHOLESALERS	29	164,711	71,930	4,382.85
5092	PETROLEUM AND PETROLEUM PRODUCTS	20	104,711	71,350	4,382.85
WHSL	TOT. WHOLESALE TRADE	38	E00 07E	155 048	10, 100, 10
WHSL	TOT. WHOLESALE TRADE	30	538,375	155 , 346	10,169.13
5200 5251	BUILDING MATERIALS Hardware stores	6	952,644	214,803	13,960.74
5300	GENERAL MERCHANDISE, EXCEPT DEPARTMENT STORES	15	89,430	90 420	6 140 40
5310				89,430	6,112.42
	DEPARTMENT STORES	6	482,497	477, 192	33,062.98
5400	RETAIL FOOD STORES	10	1,374,487	1, 137, 860	78,002.69
5540	GASOLINE SERVICE STATIONS	7	88,093	74,236	5,093.56

#### TAXATION AND REVENUE DEPARTMENT STATE OF NEW MEXICO Combined Revenue System Analysis of Gross Receipts TAX by Standard Industrial Classification

\* MONTHLY \* \* EDITED \*

## BUSINESS ACTIVITY REPORTED IN FEBRUARY, 1999

LOCATION : 09-000 COLFAX COUNTY

SIC CODE		NO. TAX RETURNS	TOTAL REPORTED GROSS RECEIPTS	TAXABLE GROSS RECEIPTS	REPORTED Tax due
5599 5600 5700 5800 5813 5910 5920 5990	MISCELLANEOUS VEHICLE AND AUTO ACCESSORY DEALERS APPAREL AND ACCESSORY STORES FURNITURE, HOME FURNISHINGS AND APPLIANCE STORES EATING AND DRINKING PLACES LIQUOR DISPENSERS BY THE DRINK DRUG AND PROPRIETARY STORES PACKAGE LIQUOR STORES MISCELLANEOUS RETAILERS	3 9 3 19 5	171,697 88,651 7,258 495,323 46,272 1,277,919	168,641 88,651 6,306 489,484 46,272 842,807	10,321.55 5,895.84 413.53 33,414.40 3,210.13 52,461.58
RETL	TOT. RETAIL TRADE	232	5,451,243	3,757,633	250,235.91
6000	BANKS	5	137,700	76,862	5,153.66
6100 6200 6510 6550 6700 FIRE	CREDIT AGENCIES, EXCEPT BANKS AND S-AND-L ASSOC. SECUTY. AND COMDTY. BROKERS, DELRS., EXCGS., SERV. REAL EST. OPER-LESR-AGT., ETC., AND TITLE ABSTRACT REAL ESTATE SUBDIVIDERS AND DEVELOPERS HOLDING AND OTHER INVESTMENT COMPANIES TOT. FINANCE, INSURANCE AND REAL ESTATE	5 27 3 43	24,969 257,872 18,610 467,677	24,969 11,621- 18,610 132,529	1,716.71 535.02- 1,151.48 8,852.63
7000 7200 7300 7391 7500 7600	HOTELS, MOTELS, TRAILER PARKS AND OTHER LODGING PERSONAL SERVICES MISCELLANEOUS BUSINESS SERVICES COMMERCIAL RESEARCH AND DEVELOPMENT LABORATORIES AUTOMOBILE RENTAL, REPAIR AND OTHER SERVICES MISCELLANEOUS REPAIR SERVICES	34 69 70 0 15 14	2,350,280 577,676 428,699 7,274- 128,530 22,645	2,255,371 577,232 383,838 7,274- 119,219 21,303	141,755.96 39,310.82 25,146.24 504.65- 8,177.58 1,351.47
7900 8010 8060 8100 8200 8900	AMUSEMENT AND RECREATION SERVICES PHYSICIANS, DENTISTS AND OTHERS HOSPITALS AND OTHER HEALTH SERVICES LEGAL SERVICES EDUCATIONAL SERVICES MISCELLANEOUS SERVICES	13 7 6 133	203,680 339,993 83,186 492,625	193,974 339,726 83,186 458,645	13,361.24 23,024.83 5,718.49 28,758.45
8910 SERV	ENGINEERING AND ARCHITECTURAL SERVICES Tot. Services	6 370	54,621 4,838,005	53,144 4,641,708	3,247.99 299,343.18
9393 GOVT	LOCAL GOVERNMENT - MUNICIPALITIES Tot. Government				
9999	NONCLASSIFIABLE ESTABLISHMENTS - (SERVICES)				
тот-	TOTAL FOR ALL INDUSTRIES IN THIS LOCATION	987	17,889,567	13,474,973	866 , 392 . 9 1
TEL-	INTERSTATE TELECOMMUNICATIONS	74	124,885	124,884	5,307.52

đ.

\* MONTHLY \* \* EDITED \*

BUSINESS ACTIVITY REPORTED IN FEBRUARY, 1999

LOCATION : 05-000 CURRY COUNTY

SIC CODE		NO. TAX RETURNS	TOTAL REPORTED GROSS RECEIPTS	TAXABLE GROSS RECEIPTS	REPORTED TAX DUE
0100	AGRICULTURAL PRODUCTION				
0700	AGRICULTURAL SERVICES				
AGRI	TOT. AGRICULTURE	10	334,770	98,041	5,878.95
1400	NONMETALLIC MINERALS, EXCEPT FUELS AND POTASH				
MINE	TOT. MINING				
1500	GENERAL BUILDING CONTRACTORS	50	3, 133, 802	2,546,855	150,316.58
1610	HIGHWAY CONTRACTORS				,
1620	NON-BUILDING HEAVY CONTRACTORS, EXCEPT HIGHWAY				
1700	SPECIAL TRADE CONTRACTORS	70	2,432,995	1,698,111	95.639.40
CONS	TOT. CONTRACT CONSTRUCTION	123	5,602,106	4,265,571	247,230.86
			-,,		247,200.00
2000	FOOD AND KINDRED PRODUCTS, EXCEPT MEAT PRODUCTS				
2300	APPAREL AND TEXTILE MILL PRODUCTS				
2400	LUMBER, WOOD AND PAPER PRODUCTS				
2700	PRINTING AND PUBLISHING				
3200	STONE, CLAY, GLASS, AND CONCRETE PRODUCTS				
3500	MACHINERY, EXCEPT ELECTRICAL				
3600	ELECTRICAL MACHINERY, EQUIPMENT AND SUPPLIES	6	9,611	0.046	<b>E</b> 40.00
3700	TRANSPORTATION EQUIPMENT	0	9,011	8,846	543.90
3800	PROF., SCIENTIF., OPTIC., OTHER PRECIS. INSTRUMTS.				
3900	MISCELLANEOUS MANUFACTURING		0 044 070	05 000	
MFG-	TOT. MANUFACTURING	26	2,041,679	35,696	2,154.09
MF G-	TOT. MANUFACTORING	43	2,189,005	71,885	4,366.46
4000	RAILROAD TRANSPORTATION				
4100	LOCAL AND HIGHWAY PASSENGER TRANSPORTATION	9	121,657	74,815	4,446.47
4200	MOTOR FREIGHT TRANS., WAREHOUSING, TRANS. SERVICES	39	210,990	22,371	1,361.39
4500	AIR TRANSPORTATION				1,001100
4810	TELEPHONE AND TELEGRAPH COMMUNICATIONS	74	1,334,951	1,320,972	77,163.90
4830	RADIO AND TELEVISION BROADCASTING	5	371,889	354,011	21,571.78
4900	ELECTRIC WATER AND SANITARY SERVICE UTILITIES	13	2,242,352	1,839,072	110,937.72
4920	GAS UTILITIES	6	918,765	723,974	43,938,95
TCU-	TOT. TRANSPORTATION, COMMUNICATIONS AND UTILITIES	149	5,201,453	4,336,062	259,471.62
	,		0,201,100	4,000,002	200,471.02
5010	MOTOR VEHICLES AND AUTOMOTIVE EQUIPMENT	3	31,328	6,575	406.81
5020	DRUGS, CHEMICALS AND ALLIED PRODUCTS	•	01,020	0,070	400.01
5040	GROCERIES AND RELATED PRODUCTS	4	212,154	78,191	4,211.30
5060	ELECTRICAL GOODS AND HOUSEHOLD APPLIANCES	-	212,134	70,131	4,211.30
5070	HARDWARE, PLUMBING AND HEATING EQUIP. AND SUPPLIES	6	66,352	15 920	070 45
5080	MACHINERY, EQUIPMENT AND SUPPLIES	8	150,661	15,829	979.45
5090	MISCELLANEOUS WHOLESALERS	56		75,638	4,603.07
5092	PETROLEUM AND PETROLEUM PRODUCTS	4	1,461,997	195,457	11,872.22
WHSL	TOT. WHOLESALE TRADE	84	205,712	197,160	11,930.59
WHSL	TOT. WHOLEGALE TRADE	04	2,466,583	720,735	43,401.25

\* MONTHLY \* \* EDITED \*

## BUSINESS ACTIVITY REPORTED IN FEBRUARY, 1999

LOCATION : 05-000 CURRY COUNTY

SIC CODE		NO. TAX Returns	TOTAL REPORTED GROSS RECEIPTS	TAXABLE GROSS RECEIPTS	REPORTED TAX DUE
5200 525 1	BUILDING MATERIALS Hardware stores	3	64,430	34,414	2,129.36
5252	FARM EQUIPMENT DEALERS	5	81,587	67,046	3,603.75
5300 5310	FARM EQUIPMENT DEALERS GENERAL MERCHANDISE, EXCEPT DEPARTMENT STORES DEPARTMENT STORES	19 5	451,438	319,855	19,708.55 86,095.24
5400	RETAIL FOOD STORES	30	4,411,723	3,723,164	229,697.95
5510 5540	MOTOR VEHICLE DEALERS	6	460,025	319,855 1,391,447 3,723,164 253,380 25,987 175,359 59,719 475,011 325,804 1,584,635 175,281 504,244	15,677.86
5592	MOBILE HOME DEALERS	4	54,774 175,359	25,987	1,603.71 10,850.31
5599	MISCELLANEOUS VEHICLE AND AUTO ACCESSORY DEALERS	3 8 15	161,796	59,719	3,695.11
5600 5700	APPAREL AND ACCESSORY STORES	15	477,371	475,011	29,152.97
5800	EATING AND DRINKING PLACES	27	1.598.146	1,584,635	20,138.49 97,936.79
5813	LIQUOR DISPENSERS - BY THE DRINK	5	175,281	175,281	10,093.83
5910 5920	DRUG AND PROPRIETARY STORES	4	826,571	504,244	31,200.07
5990	MISCELLANEOUS RETAILERS	201	7,255,610	6,653,705	410,621.95
RETL	DEPARTMENT STORES RETAIL FOOD STORES MOTOR VEHICLE DEALERS GASOLINE SERVICE STATIONS MOBILE HOME DEALERS MISCELLANEOUS VEHICLE AND AUTO ACCESSORY DEALERS APPAREL AND ACCESSORY STORES FURNITURE, HOME FURNISHINGS AND APPLIANCE STORES EATING AND DRINKING PLACES LIQUOR DISPENSERS - BY THE DRINK DRUG AND PROPRIETARY STORES PACKAGE LIQUOR STORES MISCELLANEOUS RETAILERS TOT. RETAIL TRADE	349	18,245,829	6,653,705 15,896,567	980,096.05
6000 6100 6120	BANKS CREDIT AGENCIES, EXCEPT BANKS AND S-AND-L ASSOC. Savings and loan associations	8	164,755	158,587	
6200	SECUTY. AND COMDTY. BROKERS, DELRS., EXCGS., SERV.	4	48,933	42 , 756 25 , 666 188 , 345	2,645.50
6300 6510	INSURANCE AGENTS, CARRIERS, BROKERS AND SERVICES	5	25,666	25,666	1,586.24 11,095.19
6700	REAL EST. OPER-LESR-AGT., ETC., AND TITLE ABSTRACT HOLDING AND OTHER INVESTMENT COMPANIES	27			11,095.19
FIRE	TOT. FINANCE, INSURANCE AND REAL ESTATE	45	614,984		
7000	HOTELS, MOTELS, TRAILER PARKS AND OTHER LODGING PERSONAL SERVICES	12	343,052	299,875 318,223 2,172,027 855,981 183,021	18,553.65
7200 7300	PERSONAL SERVICES	107	382,484	318,223	19,020.60
7500	AUTOMOBILE RENTAL, REPAIR AND OTHER SERVICES	/ 8 46	4,390,043	2,1/2,02/	129,312.12 51,338.93
7600	MISCELLANEOUS REPAIR SERVICES	22	340,565	183,021	11,005.17
7800 7900	MOTION PICTURE THEATERS AND PRODUCTION	•	100 400		
8010	PHYSICIANS, DENTISTS AND OTHERS	25	556,732	514,004	6,150.33 31,804.03
8060	HOSPITALS AND OTHER HEALTH SERVICES	16	806,775	808,686	49,893.13
8100	LEGAL SERVICES	11	148,260	99,487 514,004 808,686 148,195 15,717	9,169.56
8200 8600	MISCELLANEOUS BUSINESS SERVICES MISCELLANEOUS BUSINESS SERVICES MISCELLANEOUS REPAIR SERVICES MISCELLANEOUS REPAIR SERVICES MOTION PICTURE THEATERS AND PRODUCTION AMUSEMENT AND RECREATION SERVICES PHYSICIANS, DENTISTS AND OTHERS HOSPITALS AND OTHER HEALTH SERVICES LEGAL SERVICES EDUCATIONAL SERVICES NONPROFIT MEMBERSHIP ORGANIZATIONS MISCELLANEOUS SERVICES ENGINEERING AND ARCHITECTURAL SERVICES TOT. SERVICES	5	15,717		
8900	MISCELLANEOUS SERVICES	186	1,523,876	889,910	54,035.98
8910 SERV	ENGINEERING AND ARCHITECTURAL SERVICES	4 524	271,781	889,910 271,781 6,682,176	16,641.22
SERV	IUI. JERATCEJ	324	9,924,000	0,082,170	404,395.39



## TAXATION AND REVENUE DEPARTMENT STATE OF NEW MEXICO COMBINED REVENUE SYSTEM ANALYSIS OF GROSS RECEIPTS TAX BY STANDARD INDUSTRIAL CLASSIFICATION

PAGE 15 RUN DATE: 03/11/99 RUN NUMBER: 340.00

\* MONTHLY \* \* EDITED \*

## BUSINESS ACTIVITY REPORTED IN FEBRUARY, 1999

LOCATION : 05-000 CURRY COUNTY

SIC CODE		NO. TAX Returns	TOTAL REPORTED Gross receipts	TAXABLE GROSS RECEIPTS	REPORTED Tax due
9393 GOVT	LOCAL GOVERNMENT - MUNICIPALITIES Tot. Government				
9999	NONCLASSIFIABLE ESTABLISHMENTS - (SERVICES)				
тот-	TOTAL FOR ALL INDUSTRIES IN THIS LOCATION	1,333	44,914,134	32,939,591	1,998,010.76
TEL-	INTERSTATE TELECOMMUNICATIONS	44	386,518	386,514	16,426.84

#### TAXATION AND REVENUE DEPARTMENT State of New Mexico Combined Revenue system

PAGE 16 RUN DATE: 03/11/99 RUN NUMBER: 340.00

COMBINED REVENUE SYSTEM ANALYSIS OF GROSS RECEIPTS TAX BY STANDARD INDUSTRIAL CLASSIFICATION

\* MONTHLY \* \* EDITED \*

BUSINESS ACTIVITY REPORTED IN FEBRUARY, 1999

LOCATION : 27-000 DE BACA COUNTY

SIC CODE		NO. TAX Returns	TOTAL REPORTED Gross receipts	TAXABLE GROSS RECEIPTS	REPORTED TAX DUE
0100 AGRI	AGRICULTURAL PRODUCTION Tot. Agriculture				
1400 MINE	NONMETALLIC MINERALS, EXCEPT FUELS AND POTASH Tot. Mining				
1500 1610 1620	GENERAL BUILDING CONTRACTORS Highway contractors Non-building heavy contractors, except highway	5	342,217	49,784	3,042.44
1700 CONS	SPECIAL TRADE CONTRACTORS TOT. CONTRACT CONSTRUCTION	5 14	24, 148 764, 302	24,148 436,378	1,454.99 24,885.02
3500 MFG-	MACHINERY, EXCEPT ELECTRICAL Tot. Manufacturing				
4000 4100 4200 4810 4900 4920	RAILROAD TRANSPORTATION LOCAL AND HIGHWAY PASSENGER TRANSPORTATION MOTOR FREIGHT TRANS., WAREHOUSING, TRANS. SERVICES TELEPHONE AND TELEGRAPH COMMUNICATIONS ELECTRIC WATER AND SANITARY SERVICE UTILITIES GAS UTILITIES	7 15 4	44,514 73,742 91,344	1,851 72,572 91,084	110.17 4,325.86 5,391.87
TCU- 5010 5040 5070 5080	TOT. TRANSPORTATION, COMMUNICATIONS AND UTILITIES MOTOR VEHICLES AND AUTOMOTIVE EQUIPMENT GROCERIES AND RELATED PRODUCTS HARDWARE, PLUMBING AND HEATING EQUIP. AND SUPPLIES MACHINERY, EQUIPMENT AND SUPPLIES	31	308 , 627	250,628	15,035.46
5090 WHSL	MISCELLANEOUS WHOLESALERS Tot. WHOLESALE TRADE	5 10	1,574 51,121	1,115 1,174	67.87 71.53
5200 5300 5310	BUILDING MATERIALS General Merchandise, except department stores Department stores	5	7,156	7,156	423.99
5400 5540 5600	RETAIL FOOD STORES GASOLINE SERVICE STATIONS APPAREL AND ACCESSORY STORES	3	143,929	122,657	7,589.40
5700 5800 5813 5910	FURNITURE, HOME FURNISHINGS AND APPLIANCE STORES EATING AND DRINKING PLACES LIQUOR DISPENSERS - BY THE DRINK DRUG AND PROPRIETARY STORES	3 3	3,424 100,455	3,424 100,455	211.83 6,193.48
5990 RETL	MISCELLANEOUS RETAILERS TOT. RETAIL TRADE	16 38	187,388 589,724	41,858 359,515	2,554.47 22,168.22

6000 BANKS



#### TAXATION AND REVENUE DEPARTMENT STATE OF NEW MEXICO COMBINED REVENUE SYSTEM ANALYSIS OF GROSS RECEIPTS TAX BY STANDARD INDUSTRIAL CLASSIFICATION

PAGE 17 RUN DATE: 03/11/99 RUN NUMBER: 340.00

\* MONTHLY \* \* EDITED \*

# BUSINESS ACTIVITY REPORTED IN FEBRUARY, 1999

LOCATION : 27-000 DE BACA COUNTY

SIC CODE		NO. TAX RETURNS	TOTAL REPORTED Gross receipts	TAXABLE GROSS RECEIPTS	REPORTED TAX DUE
6510 FIRE	REAL EST. OPER-LESR-AGT., ETC., AND TITLE ABSTRACT Tot. Finance, insurance and real estate	3	14,875	14,852	918.98
7000 7200 7300 7500 7600 7900 8010 8010	HOTELS, MOTELS, TRAILER PARKS AND OTHER LODGING PERSONAL SERVICES MISCELLANEOUS BUSINESS SERVICES AUTOMOBILE RENTAL, REPAIR AND OTHER SERVICES MISCELLANEOUS REPAIR SERVICES AMUSEMENT AND RECREATION SERVICES PHYSICIANS, DENTISTS AND OTHERS HOSPITALS AND OTHER HEALTH SERVICES	3 7 3	5,234 39,519 10,038	5,234 35,168 10,038	323.85 2,067.30 616.90
8100 8600 8900 8910 SERV	LEGAL SERVICES Nonprofit membership organizations Miscellaneous services Engineering and architectural services Tot. Services	17 40	125,267 319,791	125,181 315,354	7,132.69 18,778.01
9 100 GDVT	FEDERAL GOVERNMENT - ALL OTHER Tot. Government				
TOT -	TOTAL FOR ALL INDUSTRIES IN THIS LOCATION	141	2,286,779	1,394,808	82,827.33
TEL-	INTERSTATE TELECOMMUNICATIONS	9	392-	392-	16.64-

#### TAXATION AND REVENUE DEPARTMENT STATE OF NEW MEXICO COMBINED REVENUE SYSTEM

ANALYSIS OF GROSS RECEIPTS TAX BY STANDARD INDUSTRIAL CLASSIFICATION

\* MONTHLY \* \* EDITED \*

## BUSINESS ACTIVITY REPORTED IN FEBRUARY, 1999

LOCATION : 07-000 DONA ANA COUNTY

SIC		NO. TAX	TOTAL REPORTED	TAXABLE	REPORTED
CODE		RETURNS	GROSS RECEIPTS	GROSS RECEIPTS	TAX DUE
0100	AGRICULTURAL PRODUCTION	13	1,044,837	16,327	1,005.12
0700	Agricultural services	14	631,898	135,432	8,533.01
AGRI	Tot. Agriculture	27	1,676,735	151,759	9,538.13
1000 1381 1400 MINE	METAL MINING, EXCEPT COPPER, URANIUM, MOLYBDENUM OIL AND GAS WELL DRILLING Nonmetallic Minerals, except fuels and potash Tot. Mining				
1500	GENERAL BUILDING CONTRACTORS	218	12,642,820	10,421,829	640,106.15
1610	HIGHWAY CONTRACTORS	6	982,140	788,650	47,434.70
1620	Non-Building Heavy Contractors, Except Highway	10	741,975	546,713	34,079.58
1700	Special Trade Contractors	199	5,248,850	3,009,447	181,784.47
CONS	Tot. Contract Construction	433	19,615,785	14,766,639	903,404.90
2000 2300 2400 2700 2800 2900	FOOD AND KINDRED PRODUCTS, EXCEPT MEAT PRODUCTS APPAREL AND TEXTILE MILL PRODUCTS LUMBER, WOOD AND PAPER PRODUCTS PRINTING AND PUBLISHING CHEMICALS AND ALLIED PRODUCTS PETROLEUM REFINING AND RELATED INDUSTRIES	12 5 9 11	3,143,939 151,711 560,033 263,697	463,014 27,892 38,340 127,260	29,517.16 1,778.12 2,525.33 8,112.80
3200 3400 3500 3600 3670 3700	STORE, CLAY, GLASS, AND CONCRETE PRODUCTS PRIMARY METAL INDUST., FABRICATED METAL PRODUCTS MACHINERY, EXCEPT ELECTRICAL ELECTRICAL MACHINERY, EQUIPMENT AND SUPPLIES ELECTRONIC COMPONENTS AND ACCESSORIES TRANSPORTATION EQUIPMENT	9 11 5 7	188,770 301,697 297,291 6,712	45,561 97,668 11,608 6,298	2,901.71 5,946.47 693.75 378.31
3900	MISCELLANEOUS MANUFACTURING	64	866 , 729	315,643	19,982.76
MFG-	TOT. MANUFACTURING	141	5 , 966 , 003	1,180,303	74,827.50
4100	LOCAL AND HIGHWAY PASSENGER TRANSPORTATION	3	437,819	406,707	23,694.27
4200	MOTOR FREIGHT TRANS., WAREHOUSING, TRANS. SERVICES	38	1,781,766	161,292	10,144.27
4500	AIR TRANSPORTATION	4	589,218	10,701	680.48
4810	TELEPHONE AND TELEGRAPH COMMUNICATIONS	97	3,311,736	3,308,921	204,724.59
4830	RADIO AND TELEVISION BROADCASTING	10	325,427	270,403	16,890.30
4900	ELECTRIC WATER AND SANITARY SERVICE UTILITIES	35	8,689,278	7,071,242	435,998.31
4920	GAS UTILITIES	5	1,024,376	885,998	53,004.86
TCU-	TOT. TRANSPORTATION, COMMUNICATIONS AND UTILITIES	192	16,159,620	12,115,264	745,137.08
5010 5020 5040 5060 5070	MOTOR VEHICLES AND AUTOMOTIVE EQUIPMENT DRUGS, CHEMICALS AND ALLIED PRODUCTS GROCERIES AND RELATED PRODUCTS ELECTRICAL GOODS AND HOUSEHOLD APPLIANCES HARDWARE, PLUMBING AND HEATING EQUIP. AND SUPPLIES	7 15 7	268,538 374,536 640,874	72,086 181,697 181,445	4,544.29 11,019.40 11,557.35

#### TAXATION AND REVENUE DEPARTMENT STATE OF NEW MEXICO COMBINED REVENUE SYSTEM ANALYSIS OF GROSS RECEIPTS TAX BY STANDARD INDUSTRIAL CLASSIFICATION

\* MONTHLY \* \* EDITED \*

# BUSINESS ACTIVITY REPORTED IN FEBRUARY, 1999

LOCATION : 07-000 DONA ANA COUNTY

SIC CODE		NO. TAX RETURNS	TOTAL REPORTED Gross receipts	TAXABLE GROSS RECEIPTS	REPORTED TAX DUE
5080	MACHINERY, EQUIPMENT AND SUPPLIES MISCELLANEOUS WHOLESALERS Petroleum and Petroleum products Tot. Wholesale trade	15	954,211	433, 152	26,303.44
5090	MISCELLANEOUS WHOLESALERS	117	954,211 1,473,073	429 146	26,965.71
5092	PETROLEUM AND PETROLEUM PRODUCTS	11	805 535	433,152 429,146 751,480 2,138,222	46,431.30
WHSL	TOT. WHOLESALE TRADE	180	895,535 5,059,303	2 129 222	40,431.30
WHOL	TOT. WHOLESALL TRADE	180	5,055,303	2,138,222	132,504.30
5200	BUILDING MATERIALS	8	2,211,020 874,673	742,506 765,301	47,325.54
5251	HARDWARE STORES	8	874,673	765,301	48,536.78
5252	FARM EQUIPMENT DEALERS				
5300	GENERAL MERCHANDISE, EXCEPT DEPARTMENT STORES	33	1,180,073	1,041,561 4,599,624 10,229,861 875,756 330,139 961,315 1,139,261 1,163,631 717,419 3,165,217 1,050,847	65,863.96
5310	DEPARTMENT STORES	10	4,973,863	4,599,624	293,213.58
5400	RETAIL FOOD STORES	54	11,922,502	10,229,861	650,987,56
5510	MOTOR VEHICLE DEALERS	15	4,803,009	875.756	55,801,00
5540	GASOLINE SERVICE STATIONS	12	1.623.891	330, 139	21 038 96
5592	MORTLE HOME DEALEDS	•	1 480 797	961 315	60 856 66
5599	MISCELLANEOUS VEHICLE AND AUTO ACCESSORY DEALERS	25	1 743 682	1 139 261	72 526 89
5600	ADDADEL AND ACCESSORY STORES	<u> </u>	1 215 969	1 163 631	74 166 41
5700	FURNITURE, HOME FURNISHINGS AND APPLIANCE STORES EATING AND DRINKING PLACES	20	032 425	717 410	AE 670 79
5800	FATING AND DETAKING DIACES	20	2 200 066	2 165 217	45,672.78
5813	LIQUOR DISPENSERS - BY THE DRINK	22	1 055 745	3,103,217	201,000.92
5910		44	1,055,745	1,030,847	03,299.34
5920	DRUG AND PROPRIETARY STORES	47			
	PACKAGE LIQUOR STORES	17	1,704,040	1,648,465	104,856.62
5990	MISCELLANEOUS RETAILERS	550	25,374,453 67,325,303	19,136,278	1,215,480.28
RETL	TOT. RETAIL TRADE	929	67,325,303	48,669,196	1,215,480.28 3,093,345.90
6000	BANKS	12	629,213	410,921	26, 123.92
6100	CREDIT AGENCIES, EXCEPT BANKS AND S-AND-L ASSOC.				•
6120	CAVINCE AND LOAN ACCOCTATIONS		163.719	36.747	2,342.59
6200	SECUTY, AND COMDTY, BROKERS, DELRS, EXCGS, SERV.	19	396,085	36,747 396,085 107,998 633,384 328,029	25,248.48
6300	INSURANCE AGENTS, CARRIERS, BROKERS AND SERVICES	7	113,849	107,998	6,884.88
6510	REAL EST. OPER-LESR-AGT. ETC. AND TITLE ABSTRACT	80	2 126 337	633 384	40, 167.58
6550	REAL ESTATE SUBDIVIDERS AND DEVELOPERS	7	522 474	328,029	19,703.14
6700	HOLDING AND OTHER INVESTMENT COMPANIES		022,474	010,010	13,700.14
FIRE	SECUTY. AND COAN ASSOCIATIONS SECUTY. AND COMDTY. BROKERS, DELRS., EXCGS., SERV. INSURANCE AGENTS, CARRIERS, BROKERS AND SERVICES REAL EST. OPER-LESR-AGT., ETC., AND TITLE ABSTRACT REAL ESTATE SUBDIVIDERS AND DEVELOPERS HOLDING AND OTHER INVESTMENT COMPANIES TOT. FINANCE, INSURANCE AND REAL ESTATE	136	3,982,294	1,934,321	121,819.36
			5,352,234	1,004,021	121,018.30
7000	HOTELS, MOTELS, TRAILER PARKS AND OTHER LODGING	65 195	3,080,191	1,632,495	103,900.34
7200	PERSONAL SERVICES	195			
7300				1,612,996 5,479,449	341,285.31
7391	COMMERCIAL RESEARCH AND DEVELOPMENT LABORATORIES		,,,,,,,,,,,,,,,,,,,,,,,,,,,,,,,,,,,,,,,	0,470,440	041,200.01
7500	MISCELLANEOUS BUSINESS SERVICES COMMERCIAL RESEARCH AND DEVELOPMENT LABORATORIES AUTOMOBILE RENTAL, REPAIR AND OTHER SERVICES MISCELLANEOUS REPAIR SERVICES MOTION DICTURE THEATERS AND REPORTICITION	149	1 842 803	1 527 245	95,682.79
7600	MISCELLANFOLIS REPAIR SERVICES	R1	1,842,803 386,643	1,527,245 335,279	20,732.28
7800	MOTION PICTURE THEATERS AND PRODUCTION		300,043	330,278	20,132.28
7900	AMUSEMENT AND RECREATION SERVICES	10	194 142	120 827	0 207 E2
8010	PHYSICIANS, DENTISTS AND OTHERS	117	E 042 429	130,037	0,347.33
8060	MOTION PICTURE THEATERS AND PRODUCTION AMUSEMENT AND RECREATION SERVICES PHYSICIANS, DENTISTS AND OTHERS HOSPITALS AND OTHER HEALTH SERVICES	49	3,042,420	130,837 4,317,277 2,929,286	
8080	NUSPITALS AND UTHER HEALTH SERVICES	40	3, 900, 981	2,929,200	180,048.22

PAGE 20 RUN DATE: 03/11/99 RUN NUMBER: 340.00

\* MONTHLY \*

\* EDITED \*

## BUSINESS ACTIVITY REPORTED IN FEBRUARY, 1999

LOCATION : 07-000 DONA ANA COUNTY

SIC CODE		NO. TAX RETURNS	TOTAL REPORTED Gross receipts	TAXABLE GROSS RECEIPTS	REPORTED TAX DUE
8100 8200 8600 8900 8910 SERV	LEGAL SERVICES EDUCATIONAL SERVICES NONPROFIT MEMBERSHIP ORGANIZATIONS MISCELLANEOUS SERVICES Engineering and architectural services Tot. Services	43 27 7 486 39 1,591	655,993 769,459 20,661 10,032,240 1,196,786 41,432,190	655,830 747,326 12,845 7,370,257 1,035,756 32,061,385	41,796.63 43,990.55 794.95 446,819.83 65,890.66 1,983,013.96
9100 9393 GOVT	FEDERAL GOVERNMENT - ALL OTHER Local Government - Municipalities Tot. Government				
9999	NONCLASSIFIABLE ESTABLISHMENTS - (SERVICES)	5	67,409	60,205	3,838.08
TOT-	TOTAL FOR ALL INDUSTRIES IN THIS LOCATION	3,641	162,856,913	114,355,234	7,148,779.88
TEL-	INTERSTATE TELECOMMUNICATIONS	75	1,038,030	1,038,001	44,115.03



#### TAXATION AND REVENUE DEPARTMENT STATE OF NEW MEXICO COMBINED REVENUE SYSTEM ANALYSIS OF GROSS RECEIPTS TAX BY STANDARD INDUSTRIAL CLASSIFICATION

PAGE 21 RUN DATE: 03/11/99 RUN NUMBER: 340.00

\* MONTHLY \* \* EDITED \*

## BUSINESS ACTIVITY REPORTED IN FEBRUARY, 1999

LOCATION : 03-000 EDDY COUNTY

SIC CODE		NO. TAX RETURNS	TOTAL REPORTED GROSS RECEIPTS	TAXABLE GROSS RECEIPTS	REPORTED TAX DUE
0100 0700 AGRI	AGRICULTURAL PRODUCTION Agricultural services Tot. Agriculture	7	479,909	69 , 396	4,249.47
1000 1310 1381 1389	METAL MINING, EXCEPT COPPER, URANIUM, MOLYBDENUM CRUDE PETROL., NATURAL GAS, NATURAL GAS LIQUIDS OIL AND GAS WELL DRILLING OIL AND GAS FIELD SERVICES, EXCEPT DRILLING	4 9 38	430,687 1,640,126 3,139,795	430,687 1,614,766 3,079,239	26,292.90 90,929.98 177,989.94
1400 1474 MINE	NONMETALLIC MINERALS, EXCEPT FUELS AND POTASH Potash Tot. Mining	56	5,347,688	5,132,772	295,698.37
1500 1610 1620 1700 CONS	GENERAL BUILDING CONTRACTORS Highway contractors Non-Building Heavy contractors, except Highway Special Trade contractors Tot. contract construction	71 6 5 93 175	11,951,886 109,219 200,516 2,780,441 15,042,061	11,847,559 83,254 200,516 2,102,106 14,233,435	677,688.33 5,149.65 11,298.65 125,097.18 819,233.81
2300 2400 2700	APPAREL AND TEXTILE MILL PRODUCTS LUMBER, WOOD AND PAPER PRODUCTS PRINTING AND PUBLISHING				-
2800 2900 3200 3400 3500	CHEMICALS AND ALLIED PRODUCTS PETROLEUM REFINING AND RELATED INDUSTRIES STONE, CLAY, GLASS, AND CONCRETE PRODUCTS PRIMARY METAL INDUST., FABRICATED METAL PRODUCTS MACHINERY, EXCEPT ELECTRICAL	4 6	26,024 2,984,186	25,413 229,854	1,572.43 13,547.84
3600 3700 3800	ELECTRICAL MACHINERY, EQUIPMENT AND SUPPLIES TRANSPORTATION EQUIPMENT PROF., SCIENTIF., OPTIC., OTHER PRECIS. INSTRUMTS.	9	30, 990	28,913	1,763.98
3900 MFG-	MISCELLANEOUS MANUFACTURING TOT. MANUFACTURING	16 47	375,254 3,663,960	295,815 700,084	18,303.57 42,583.49
4100 4200 4500	LOCAL AND HIGHWAY PASSENGER TRANSPORTATION MOTOR FREIGHT TRANS., WAREHOUSING, TRANS. SERVICES AIR TRANSPORTATION	5 24	144,853 1,346,566	144,853 1,187,587	8,962.75 67,659.94
4810 4830 4900	TELEPHONE AND TELEGRAPH COMMUNICATIONS Radio and television broadcasting Electric water and sanitary service utilities	81 5 10	1,172,117 113,150 6,245,243	1,113,873 91,832 4,998,740	67,676.38 5,682.14 290,722.31
4920 TCU-	GAS UTILITIES Tot. Transportation, communications and utilities	131	9,918,169	8,260,809	484,929.21
5010 5020 5040	MOTOR VEHICLES AND AUTOMOTIVE EQUIPMENT DRUGS, CHEMICALS AND ALLIED PRODUCTS GROCERIES AND RELATED PRODUCTS	3 5 6	61,973 191,229 32,417	24,719 190,328 8,897	1,529.49 11,505.15 545.17

#### TAXATION AND REVENUE DEPARTMENT STATE OF NEW MEXICO

COMBINED REVENUE SYSTEM ANALYSIS OF GROSS RECEIPTS TAX BY STANDARD INDUSTRIAL CLASSIFICATION

\* MONTHLY \* \* EDITED \*

### BUSINESS ACTIVITY REPORTED IN FEBRUARY, 1999

LOCATION : 03-000 EDDY COUNTY

SIC CODE		NO. TAX RETURNS	TOTAL REPORTED GROSS RECEIPTS	TAXABLE GROSS RECEIPTS	
5060	ELECTRICAL GOODS AND HOUSEHOLD APPLIANCES	3	467,111	334 743	20,712.25
5070	HADDWADE DITIMETING AND HEATING FOLITE AND SUDDITES	2	^	004,740	0.00
5080	MACHINERY FOULTDMENT AND CUDDITES	47	1,138,973	1 047 926	E4 0E4 70
	MACHINERY, EQUIPMENT AND SUPPLIES		1,138,973	1,047,825	64,264.79
5090	MISCELLANEOUS WHOLESALERS	00	786,953	341,121	20,455.98
5092	PETROLEUM AND PETROLEUM PRODUCTS	15	3,570,083 6,248,738	828,211	49,770.82
WHSL	MACHINERY, FEMIDING AND AND SUPPLIES MISCELLANEOUS WHOLESALERS PETROLEUM AND PETROLEUM PRODUCTS TOT. WHOLESALE TRADE	118	6,248,738	334,743 0 1,047,825 341,121 828,211 2,775,845	168,783.65
5200	BUILDING MATERIALS	6	659,240	485,594	30,046.15
5251	HARDWARE STORES				
5252	FARM EQUIPMENT DEALERS				
5300	GENERAL MERCHANDISE, EXCEPT DEPARTMENT STORES	15	266 . 48 1	221,326	13,681,37
5310	DEPARTMENT STORES	11	1.867.430	1,705,224	105,510.45
5400	RETAIL FOOD STORES	21	5, 183, 536	4,402,168	272,078.94
5510	MOTOR VEHICLE DEALERS	11	5,183,536 371,809	4,402,168 248,457	15,370.92
5592	MOBILE HOME DEALERS	••	0.1,000	240,407	10,010102
5599	MISCELLANEOUS VEHICLE AND AUTO ACCESSORY DEALERS				
5600	APPAREL AND ACCESSORY STORES	18	390 553	389 035	24,071.53
5700	FUENTTIDE HONE FUENTSUTINGS AND ADDITANCE STORES	8	102 552	102 EE2	6,344.88
5800	APPAREL AND ACCESSORY STORES FURNITURE, HOME FURNISHINGS AND APPLIANCE STORES EATING AND DRINKING PLACES LIQUOR DISPENSERS - BY THE DRINK	31	1 102,352	389,035 102,552 1,003,901 141,994	0,344.00
	EATING AND DRINKING PLACES	8	1,100,357	1,003,901	62,092.40
5813		8	141,994	141,994	8,684.70
5910	DRUG AND PROPRIETARY STORES				
5920	PACKAGE LIQUOR STORES	4	282,538	282,538	16,874.35
5990	MISCELLANEOUS RETAILERS	258	8,692,233	7,573,677	464,562.51
RETL	TOT. RETAIL TRADE	400	20,433,475	282,538 7,573,677 17,533,689	1,078,622.89
6000	BANKS CREDIT AGENCIES, EXCEPT BANKS AND S-AND-L ASSOC.	10	548,797 6,975	393,995 6,975	24,378.46
6100 6120	CREDIT AGENCIES, EXCEPT BANKS AND S-AND-L ASSOC. Savings and loan associations	3	6,975	6,975	431.58
6200	SECUTY AND COMPTY PROVERS DELDS EXCOS SERV	10	125 040	66.004	4 140 00
	SECUTY. AND COMDTY. BROKERS, DELRS., EXCGS., SERV.	3	135,040	66,924 15,838 215,758	4,140.92
6300	INSURANCE AGENTS, CARRIERS, BROKERS AND SERVICES		/5,3/4	15,838	979.95
6510 6700	REAL EST. OPER-LESR-AGT., ETC., AND TITLE ABSTRACT Holding and other investment companies	23	285,924	215,758	13,333.06
FIRE	TOT. FINANCE, INSURANCE AND REAL ESTATE	52	1,092,445	731,753	45,260.24
7000	HOTELS, MOTELS, TRAILER PARKS AND OTHER LODGING	8	405 , 664 508 , 76 1 1 , 026 , 186	104, 107 497, 980 805, 490	6,422.75
7200	PERSONAL SERVICES	106	508 761	497, 980	30,661.42
7300	MISCELLANEOUS BUSINESS SERVICES	65	1 026 186	805 490	49,726.48
7391	COMMERCIAL RESEARCH AND DEVELOPMENT LABORATORIES		1,010,100	000,400	40,720.40
7500	AUTOMOBILE RENTAL, REPAIR AND OTHER SERVICES	39	1 458 071	494 097	30,118.70
7600	MISCELLANEOUS REPAIR SERVICES	34	1,458,071 536,453	494,097 454,614	27,316.15
7800	MOTION PICTURE THEATERS AND PRODUCTION	34	330,433	434,014	27,310.15
		4	07 470	27 410	1 606 07
7900	AMUSEMENT AND RECREATION SERVICES			27,418 575,606	1,595.97
8010	PHYSICIANS, DENTISTS AND OTHERS	31		575,606	35,615.63
8060	HOSPITALS AND OTHER HEALTH SERVICES	15	5,650,130	1,331,365	82,378.18



#### TAXATION AND REVENUE DEPARTMENT STATE OF NEW MEXICO COMBINED REVENUE SYSTEM ANALYSIS OF GROSS RECEIPTS TAX BY STANDARD INDUSTRIAL CLASSIFICATION

PAGE 23 RUN DATE: 03/11/99 RUN NUMBER: 340.00

\* MONTHLY \* \* EDITED \*

## BUSINESS ACTIVITY REPORTED IN FEBRUARY, 1999

LOCATION : 03-000 EDDY COUNTY

SIC CODE		NO. TAX RETURNS	TOTAL REPORTED Gross receipts	TAXABLE GROSS RECEIPTS	REPORTED TAX DUE
8 100 8200 8600	LEGAL SERVICES EDUCATIONAL SERVICES NONPROFIT MEMBERSHIP ORGANIZATIONS	23 3	496 , 392 22 , 198	496,392 17,518	30,714.23 1,083.94
8900 8910 SERV	MISCELLANEOUS SERVICES Engineering and Architectural Services Tot. Services	356 6 694	3,784,432 71,405 15,436,062	3,031,253 71,306 8,764,498	179,816.06 4,073.23 532,536.80
9999	NONCLASSIFIABLE ESTABLISHMENTS - (SERVICES)	4	8,637	5,437	336.43
тот-	TOTAL FOR ALL INDUSTRIES IN THIS LOCATION	1,684	77,671,142	58,207,718	3,472,234.36
TEL-	INTERSTATE TELECOMMUNICATIONS	56	209,791	209,787	8,915.93

# TAXATION AND REVENUE DEPARTMENT

PAGE 24 RUN DATE: 03/11/99 RUN NUMBER: 340.00

STATE OF NEW MEXICO COMBINED REVENUE SYSTEM ANALYSIS OF GROSS RECEIPTS TAX BY STANDARD INDUSTRIAL CLASSIFICATION

\* MONTHLY \* \* EDITED \*

BUSINESS ACTIVITY REPORTED IN FEBRUARY, 1999

LOCATION : 08-000 GRANT COUNTY

SIC CODE		NO. TAX RETURNS	TOTAL REPORTED GROSS RECEIPTS	TAXABLE GROSS RECEIPTS	REPORTED TAX DUE
0100 0700 AGRI	AGRICULTURAL PRODUCTION Agricultural services Tot. Agriculture				
1020 1094 Mine	COPPER URANIUM TOT. MINING	3	5,538	1,292	75.60
1500 1610 1620	GENERAL BUILDING CONTRACTORS Highway contractors Non-Building Heavy contractors, except Highway	39	1,668,175	1,530,475	94,186.51
1700 CONS	SPECIAL TRADE CONTRACTORS TOT. CONTRACT CONSTRUCTION	61 105	1 , 442 , 036 4 , 669 , 475	489,589 3,579,329	29,692.88 214,649.32
2400 2700 2800 3200 3400	LUMBER, WOOD AND PAPER PRODUCTS PRINTING AND PUBLISHING CHEMICALS AND ALLIED PRODUCTS STONE, CLAY, GLASS, AND CONCRETE PRODUCTS PRIMARY METAL INDUST., FABRICATED METAL PRODUCTS	4 6	35,063 452,623	16,695 276,156	1,064.30 16,223.39
3500 3600	MACHINERY, EXCEPT ELECTRICAL ELECTRICAL MACHINERY, EQUIPMENT AND SUPPLIES	9	8,292	4,975	316.29
3700 3900 MFG-	TRANSPORTATION EQUIPMENT Miscellaneous manufacturing Tot. Manufacturing	10 34	64 , 922 983 , 066	35,883 754,404	2 , 204 . 27 44 , 308 . 35
4000 4100 4200	RAILROAD TRANSPORTATION Local and Highway Passenger Transportation Motor Freight Trans., Warehousing, Trans. Services	7	65,019	33, 548	2,126.87
4500 48 10 4830 4900 4920 TCU-	AIR TRANSPORTATION TELEPHONE AND TELEGRAPH COMMUNICATIONS Radio and television broadcasting Electric water and sanitary service utilities GAS utilities Tot. Transportation, communications and utilities	80 4 14 5 116	684,648 194,055 4,934,946 420,649 6,693,974	639,987 194,055 4,720,813 382,650 6,069,522	39,353.64 12,370.99 277,850.81 24,061.50 361,794.87
5010 5020 5060 5070 5080 5090 5092 WHSL	MOTOR VEHICLES AND AUTOMOTIVE EQUIPMENT DRUGS, CHEMICALS AND ALLIED PRODUCTS ELECTRICAL GOODS AND HOUSEHOLD APPLIANCES HARDWARE, PLUMBING AND HEATING EQUIP. AND SUPPLIES MACHINERY, EQUIPMENT AND SUPPLIES MISCELLANEOUS WHOLESALERS PETROLEUM AND PETROLEUM PRODUCTS TOT. WHOLESALE TRADE	3 45 7 61	799 740,327 385,889 1,327,887	771 341,062 226,156 628,797	49.17 20,878.40 14,339.99 39,144.07



## TAXATION AND REVENUE DEPARTMENT STATE OF NEW MEXICO COMBINED REVENUE SYSTEM

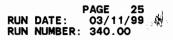
\* MONTHLY \* \* EDITED \*

ANALYSIS OF GROSS RECEIPTS TAX BY STANDARD INDUSTRIAL CLASSIFICATION

BUSINESS ACTIVITY REPORTED IN FEBRUARY, 1999

LOCATION : 08-000 GRANT COUNTY

SIC CODE		NO TAX RETURNS	TOTAL REPORTED GROSS RECEIPTS	TAXABLE GROSS RECEIPTS	REPORTED TAX DUE
5200 5252	BUILDING MATERIALS FARM EQUIPMENT DEALERS	· 4	725,796	432,089	27,498.88
5300	GENERAL MERCHANDISE, EXCEPT DEPARTMENT STORES	24	99,927	97,057	6,063.80
5310	DEPARTMENT STORES	4	224,955	203,665	12,983.10
5400	RETAIL FOOD STORES	18	3,858,550	3,204,442	204,085.14
5510	MOTOR VEHICLE DEALERS	6	303,448	157,071	10,013.31
5540	GASOLINE SERVICE STATIONS	3	52,255	48,144	3,008.86
5592	MOBILE HOME DEALERS	•	01,100	,	0,000100
5599	MISCELLANEOUS VEHICLE AND AUTO ACCESSORY DEALERS	7	953,593	710,375	45,286,40
5600	APPAREL AND ACCESSORY STORES	10	121,883	120,082	7,652.46
5700	FURNITURE, HOME FURNISHINGS AND APPLIANCE STORES	9	140,451	139,068	8,864.27
5800	EATING AND DRINKING PLACES	27	405,430	398,853 164,570	24,769.32
5813	LIQUOR DISPENSERS - BY THE DRINK	13	170,320	164.570	10,397.03
5910	DRUG AND PROPRIETARY STORES	3	267,802	23,660	1,508.35
5920	PACKAGE LIQUOR STORES	-	,		• • • • • •
5990	MISCELLANEOUS RETAILERS	201	6,500,797	5,742,805	362,132.95
RETL	TOT. RETAIL TRADE	333	14,065,597	11,631,891	736,376.90
6000 6100 6200 6300 6510 6550 6700 FIRE	BANKS CREDIT AGENCIES, EXCEPT BANKS AND S-AND-L ASSOC. SECUTY. AND COMDTY. BROKERS, DELRS., EXCGS., SERV. INSURANCE AGENTS, CARRIERS, BROKERS AND SERVICES REAL EST. OPER-LESR-AGT., ETC., AND TITLE ABSTRACT REAL ESTATE SUBDIVIDERS AND DEVELOPERS HOLDING AND OTHER INVESTMENT COMPANIES TOT. FINANCE, INSURANCE AND REAL ESTATE	3 11 20	54,338 148,275 245,582	54,338 117,917 208,685	3,464.04 7,372.00 13,158.50
			-		-
7000	HOTELS, MOTELS, TRAILER PARKS AND OTHER LODGING	9	43,808	14,507	881.77
7200	PERSONAL SERVICES	36	129,351	126,028	7,971.60
7300	MISCELLANEOUS BUSINESS SERVICES	77	2,014,556	1,626,471	96,274.84
7391	COMMERCIAL RESEARCH AND DEVELOPMENT LABORATORIES			405 405	10 000 11
7500	AUTOMOBILE RENTAL, REPAIR AND OTHER SERVICES	24	215,866	165,185	10,208.41
7600	MISCELLANEOUS REPAIR SERVICES	14	141,413	117,629	7,470.53
7800	MOTION PICTURE THEATERS AND PRODUCTION	7	5,641	5,150	316.23
7900	AMUSEMENT AND RECREATION SERVICES	20	925,420	850,005	54.147.97
8010	PHYSICIANS, DENTISTS AND OTHERS	10	357,898	355,386	22,655.86
8060	HOSPITALS AND OTHER HEALTH SERVICES	8		45,377	2,892.75
8100 8200	LEGAL SERVICES EDUCATIONAL SERVICES	ő	45,377 44,665	45,377 44,263	2,637.32
8200	NONPROFIT MEMBERSHIP ORGANIZATIONS	0	44,305	77,203	2,007.02
	MISCELLANEOUS SERVICES	127	845,228	492.999	30,483.87
8900 8910	ENGINEERING AND ARCHITECTURAL SERVICES	5	253,033	223,118	14.207.71
SERV	TOT. SERVICES	346	5,036,264	4,072,840	250,539.63
JERV	IUI. SERTICES	040	3,000,204	4,072,040	200,000.00



#### TAXATION AND REVENUE DEPARTMENT STATE OF NEW MEXICO COMBINED REVENUE SYSTEM ANALYSIS OF GROSS RECEIPTS TAX BY STANDARD INDUSTRIAL CLASSIFICATION

\* MONTHLY \* \* EDITED \*

BUSINESS ACTIVITY REPORTED IN FEBRUARY, 1999

LOCATION : 08-000 GRANT COUNTY

SIC CODE		NO. TAX Returns	TOTAL REPORTED GROSS RECEIPTS	TAXABLE GROSS RECEIPTS	REPORTED TAX DUE
9282 GOVT	STATE GOVERNMENT - EDUCATIONAL INSTITUTIONS TOT. GOVERNMENT				
9999	NONCLASSIFIABLE ESTABLISHMENTS - (SERVICES)	4	5,594	3,849	223.74
тот -	TOTAL FOR ALL INDUSTRIES IN THIS LOCATION	1,026	33,340,399	26,956,932	1,660,642.31
TEL-	INTERSTATE TELECOMMUNICATIONS	57	217,030	217,026	9,223.57

#### TAXATION AND REVENUE DEPARTMENT STATE OF NEW MEXICO Combined Revenue System Analysis of Gross Receipts Tax by Standard Industrial Classification

PAGE 27 RUN DATE: 03/11/99 RUN NUMBER: 340.00

\* MONTHLY \* \* EDITED \*

## BUSINESS ACTIVITY REPORTED IN FEBRUARY, 1999

## LOCATION : 24-000 GUADALUPE COUNTY

SIC CODE		NO. TAX RETURNS	TOTAL REPORTED GROSS RECEIPTS	TAXABLE GROSS RECEIPTS	REPORTED TAX DUE
1389 Mine	OIL AND GAS FIELD SERVICES, EXCEPT DRILLING Tot. Mining				
1500 1610 1620	GENERAL BUILDING CONTRACTORS Highway contractors Non-Building Heavy contractors, except Highway	13	1,942,877	1,930,500	117,890.59
1700 CONS	SPECIAL TRADE CONTRACTORS TOT. CONTRACT CONSTRUCTION	16 32	342,600 2,306,045	86,266 2,022,334	5,232.07 123,427.69
2700 3600 MFG-	PRINTING AND PUBLISHING ELECTRICAL MACHINERY,EQUIPMENT AND SUPPLIES TOT. MANUFACTURING				
4100 4200	LOCAL AND HIGHWAY PASSENGER TRANSPORTATION MOTOR FREIGHT TRANS., WAREHOUSING, TRANS. SERVICES				
4810 4830	TELEPHONE AND TELEGRÀPH COMMUNICATIONS Radio and television broadcasting	30	152,391	148,464	8,806.92
4900 4920	ELECTRIC WATER AND SANITARY SERVICE UTILITIES GAS UTILITIES	5	221,527	214,913	12,634.20
TCU-	TOT. TRANSPORTATION, COMMUNICATIONS AND UTILITIES	41	402 , 509	388,674	22,969.77
5040	GROCERIES AND RELATED PRODUCTS				
5080 5090	MACHINERY, EQUIPMENT AND SUPPLIES MISCELLANEOUS WHOLESALERS	9	23,399	4,833	284.36
5092 WHSL	PETROLEUM AND PETROLEUM PRODUCTS Tot. Wholesale trade	14	68,800	46,408	2,830.82
			2		
5300 5400	GENERAL MERCHANDISE, EXCEPT DEPARTMENT STORES	6 9	25,244	10,024	604.77
5540	RETAIL FOOD STORES GASOLINE SERVICE STATIONS	12	458,656 126,938	426,304 28,793	25,981.47 1,662.82
5599	MISCELLANEOUS VEHICLE AND AUTO ACCESSORY DEALERS		- •	·	
5600 5800	APPAREL AND ACCESSORY STORES EATING AND DRINKING PLACES	3 10	13,172 203,058	13,116 202,977	803.33 12.431.57
5813	LIQUOR DISPENSERS - BY THE DRINK	6	58,234	58,234	3,541.86
5920	PACKAGE LIQUOR STORES			·	
5990 RETL	MISCELLANEOUS RETAILERS Tot. Retail trade	35 85	1,105,325 2,010,125	526,056 1,284,585	32,173.36 78,358.38
REIL	IVI. RETALE TRAVE	00	2,010,125	1,204,303	10,300,38
6000	BANKS	•	0.400	0,400	404
6300 6510	INSURANCE AGENTS, CARRIERS, BROKERS AND SERVICES REAL EST. OPER-LESR-AGT., ETC., AND TITLE ABSTRACT	3	3,182	3,182	194.92
FIRE	TOT. FINANCE, INSURANCE AND REAL ESTATE	6	21,098	17,618	1,077.25

## COMBINED REVENUE SYSTEM

## ANALYSIS OF GROSS RECEIPTS TAX BY STANDARD INDUSTRIAL CLASSIFICATION

\* MONTHLY \* \* EDITED \*

## BUSINESS ACTIVITY REPORTED IN FEBRUARY, 1999

LOCATION : 24-000 GUADALUPE COUNTY

SIC CODE		NO. TAX RETURNS	TOTAL REPORTED Gross receipts	TAXABLE GROSS RECEIPTS	REPORTED Tax due
7000 7200 7500 7500 7600 7900 8010 8060 8600	HOTELS, MOTELS, TRAILER PARKS AND OTHER LODGING PERSONAL SERVICES MISCELLANEOUS BUSINESS SERVICES AUTOMOBILE RENTAL, REPAIR AND OTHER SERVICES MISCELLANEOUS REPAIR SERVICES AMUSEMENT AND RECREATION SERVICES PHYSICIANS, DENTISTS AND OTHERS HOSPITALS AND OTHER HEALTH SERVICES NONPROFIT MEMBERSHIP ORGANIZATIONS	16 6 12 5	304,376 9,208 52,379 15,388	304,376 7,183 46,562 15,388	18,592.79 439.35 2,814.42 934.23
8900 SERV	MISCELLANEOUS SERVICES Tot. Services	37 82	88,774 513,025	84 , 267 496 , 296	5,057.24 30,174.87
9999	NONCLASSIFIABLE ESTABLISHMENTS - (SERVICES)				
TOT-	TOTAL FOR ALL INDUSTRIES IN THIS LOCATION	267	5,401,456	4,326,523	263, 163.51
TEL-	INTERSTATE TELECOMMUNICATIONS	16	6,947	6,947	295.27



TAXATION AND REVENUE DEPARTMENT State of New Mexico Combined Revenue System

PAGE 29 RUN DATE: 03/11/99 RUN NUMBER: 340.00

\* MONTHLY \* \* EDITED \* ANALYSIS OF GROSS RECEIPTS TAX BY STANDARD INDUSTRIAL CLASSIFICATION

# BUSINESS ACTIVITY REPORTED IN FEBRUARY, 1999

LOCATION : 31-000 HARDING COUNTY

SIC CODE		NO. TAX RETURNS	TOTAL REPORTED GROSS RECEIPTS	TAXABLE GROSS RECEIPTS	REPORTED TAX DUE
0700 AGRI	AGRICULTURAL SERVICES Tot. Agriculture				
1500 1700 CONS	GENERAL BUILDING CONTRACTORS Special trade contractors Tot. Contract construction				
2900 3600 MFG-	PETROLEUM REFINING AND RELATED INDUSTRIES ELECTRICAL MACHINERY,EQUIPMENT AND SUPPLIES TOT. MANUFACTURING	4	10,023	10,023	526.24
4100 4810 4900	LOCAL AND HIGHWAY PASSENGER TRANSPORTATION Telephone and telegraph communications Electric water and sanitary service utilities	13	30,751	30,003	1,678.68
TCU-	TOT. TRANSPORTATION, COMMUNICATIONS AND UTILITIES	19	80,205	79,333	4,363.77
5070 5090	HARDWARE, PLUMBING AND HEATING EQUIP. AND SUPPLIES MISCELLANEOUS WHOLESALERS		- /		
WHSL	TOT. WHOLESALE TRADE	4	51,859	2,820	148.05
5300 5310	GENERAL MERCHANDISE, EXCEPT DEPARTMENT STORES DEPARTMENT STORES	3	8,536	6,356	385.32
5400 5600 5800 5813	RETAIL FOOD STORES Apparel and accessory stores Eating and drinking places Liquor dispensers - by the drink	6	343,326	295,589	17,920.08
5920 5990	PACKAGE LIQUOR STORES MISCELLANEOUS RETAILERS	10	34,323	34, 141	2,068.85
RETL	TOT. RETAIL TRADE	26	399,985	348,857	21,123.83
6000 6510 FIRE	BANKS REAL EST. OPER-LESR-AGT., ETC., AND TITLE ABSTRACT TOT. FINANCE, INSURANCE AND REAL ESTATE	3	31,965	31,960	1,708.10
7300 7500 8100	MISCELLANEOUS BUSINESS SERVICES Automobile Rental, Repair and other services Legal Services				
8900 SERV	MISCELLANEOUS SERVICES TOT. SERVICES	9 18	4,624 8,346	4,624 7,930	260.25 446.83

.

.

#### TAXATION AND REVENUE DEPARTMENT STATE OF NEW MEXICO COMBINED REVENUE SYSTEM ANALYSIS OF GROSS RECEIPTS TAX BY STANDARD INDUSTRIAL CLASSIFICATION

PAGE 30 RUN DATE: 03/11/99 RUN NUMBER: 340.00

\* MONTHLY \*

.,

\* EDITED \*

## BUSINESS ACTIVITY REPORTED IN FEBRUARY, 1999

LOCATION : 31-000 HARDING COUNTY

SIC CODE		NO. TAX RETURNS	TOTAL REPORTED Gross receipts	TAXABLE GROSS RECEIPTS	REPORTED TAX DUE
TOT-	TOTAL FOR ALL INDUSTRIES IN THIS LOCATION	78	636,307	534,846	31,198.52
TEL-	INTERSTATE TELECOMMUNICATIONS	10	840	840	35.72







TAXATION AND REVENUE DEPARTMENT STATE OF NEW MEXICO

COMBINED REVENUE SYSTEM ANALYSIS OF GROSS RECEIPTS TAX BY STANDARD INDUSTRIAL CLASSIFICATION PAGE 31 RUN DATE: 03/11/99 RUN NUMBER: 340.00

\* MONTHLY \*

\* EDITED \*

## BUSINESS ACTIVITY REPORTED IN FEBRUARY, 1999

LOCATION : 23-000 HIDALGO COUNTY

SIC		NO. TAX RETURNS	TOTAL REPORTED GROSS RECEIPTS	TAXABLE GROSS RECEIPTS	REPORTED TAX DUE
1094 MINE	URANIUM TOT. MINING				
1500 1700	GENERAL BUILDING CONTRACTORS SPECIAL TRADE CONTRACTORS	9 11	4,518,217 396,767	4, 173, 175 313, 135	225,126.88 18,938.76
CONS	TOT. CONTRACT CONSTRUCTION	20	4,914,984	4,486,310	244,065.64
2000 2700 2800 3600 3700	FOOD AND KINDRED PRODUCTS, EXCEPT MEAT PRODUCTS PRINTING AND PUBLISHING CHEMICALS AND ALLIED PRODUCTS ELECTRICAL MACHINERY, EQUIPMENT AND SUPPLIES TRANSPORTATION EQUIPMENT	4	6,261	3,714	229.79
3900 MFG-	MISCELLANEOUS MANUFACTURING TOT. MANUFACTURING	12	32,025	15,420	903.37
4000 4100 4200	RAILROAD TRANSPORTATION Local and Highway Passenger Transportation Motor Freight Trans., Warehousing, Trans. Services	5	24,684	19,525	1,047.93
4810 4830	TELEPHONE AND TELEGRAPH COMMUNICATIONS RADIO AND TELEVISION BROADCASTING	24	138,495	93,753	5,684.60
4900 4920	ELECTRIC WATER AND SANITARY SERVICE UTILITIES GAS UTILITIES	5	1,279,911	1,244,651	67 , 966 . 29
TCU-	TOT. TRANSPORTATION, COMMUNICATIONS AND UTILITIES	41	1,520,876	1,432,582	78,784.23
5080	MACHINERY, EQUIPMENT AND SUPPLIES	4	951,533	1,044	64.58
5090	MISCELLANEOUS WHOLESALERS	13	632,598	62 , 259	3,375.50
5092	PETROLEUM AND PETROLEUM PRODUCTS	3	18,087	18,087	972.19
WHSL	TOT. WHOLESALE TRADE	20	1,602,218	81,390	4,412.27
5200 5252	BUILDING MATERIALS FARM EQUIPMENT DEALERS	3	52,458	43,998	2,722.38
5300 5310	GENERAL MERCHANDISE, EXCEPT DEPARTMENT STORES DEPARTMENT STORES	7	183,608	159,927	8,649.88
5400 5510 5540	RETAIL FOOD STORES MOTOR VEHICLE DEALERS GASOLINE SERVICE STATIONS	3	265,791	238,779	14,684.72
5599	MISCELLANEOUS VEHICLE AND AUTO ACCESSORY DEALERS				
5600	APPAREL AND ACCESSORY STORES	3	3,139	3,139	193.14
5800 5813 5910 5920	EATING AND DRINKING PLACES LIQUOR DISPENSERS - BY THE DRINK DRUG AND PROPRIETARY STORES PACKAGE LIQUOR STORES	8	149,426	149, 426	9,189.18
5990	MISCELLANEOUS RETAILERS	59	149,538	115,326	6,533.27

#### TAXATION AND REVENUE DEPARTMENT STATE OF NEW MEXICO COMBINED REVENUE SYSTEM ANALYSIS OF GROSS RECEIPTS TAX BY STANDARD INDUSTRIAL CLASSIFICATION

PAGE 32 RUN DATE: 03/11/99 RUN NUMBER: 340.00

\* MONTHLY \* \* EDITED \*

## BUSINESS ACTIVITY REPORTED IN FEBRUARY, 1999

#### LOCATION : 23-000 HIDALGO COUNTY

SIC CODE		NO. TAX RETURNS	TOTAL REPORTED Gross receipts	TAXABLE GROSS RECEIPTS	REPORTED TAX DUE
RETL	TOT. RETAIL TRADE	91	2,043,586	998,933	59,683.32
6000 6100 6510 FIRE	BANKS CREDIT AGENCIES, EXCEPT BANKS AND S-AND-L ASSOC. REAL EST. OPER-LESR-AGT., ETC., AND TITLE ABSTRACT TOT. FINANCE, INSURANCE AND REAL ESTATE				
7000	HOTELS, MOTELS, TRAILER PARKS AND OTHER LODGING	8	110,840	110,704	6,768.98
7200	PERSONAL SERVICES	13	21,462	21,462	1,185.08
7300	MISCELLANEOUS BUSINESS SERVICES	11	14,256	14,256	871.71
7500	AUTOMOBILE RENTAL, REPAIR AND OTHER SERVICES	3	47,604	43,470	2,362.62
7600 7900	MISCELLANEOUS REPAIR SERVICES Amusement and recreation services				
8010	PHYSICIANS, DENTISTS AND OTHERS	3	100,732	100,732	E 440 67
8060	HOSPITALS AND OTHER HEALTH SERVICES	5	100,732	100,732	5,443.67
8200	EDUCATIONAL SERVICES				
8900	MISCELLANEOUS SERVICES	30	1,343,406	97,006	5,218.74
8910	ENGINEERING AND ARCHITECTURAL SERVICES	••	,,,,,,,,,,,,,,,,,,,,,,,,,,,,,,,,,,,,,,,		0,210114
SERV	TOT. SERVICES	75	1,718,812	466,217	26,713.37
9999	NONCLASSIFIABLE ESTABLISHMENTS - (SERVICES)				
TOT-	TOTAL FOR ALL INDUSTRIES IN THIS LOCATION	266	11,971,825	7,526,738	417,359.80
TEL-	INTERSTATE TELECOMMUNICATIONS	14	7,087	7,087	301.22

PAGE 33 RUN DATE: 03/11/99 RUN NUMBER: 340.00

\* MONTHLY \*

\* EDITED \*

### BUSINESS ACTIVITY REPORTED IN FEBRUARY, 1999

LOCATION : 06-000 LEA COUNTY

SIC CODE		NO. TAX RETURNS	TOTAL REPORTED GROSS RECEIPTS	TAXABLE GROSS RECEIPTS	REPORTED TAX DUE
0100 0700 Agri	AGRICULTURAL PRODUCTION Agricultural services Tot. Agriculture	4 3 7	43,637 43,639 87,276	4,130 23,075 27,205	216.83 1,411.70 1,628.53
1310 1381 1389 MINE	CRUDE PETROL., NATURAL GAS, NATURAL GAS LIQUIDS OIL AND GAS WELL DRILLING OIL AND GAS FIELD SERVICES, EXCEPT DRILLING TOT. MINING	116 121	6,134,827 6,355,868	5,786,467 6,004,882	334,609.55 346,144.68
1500 1610 1620 1700 CONS	GENERAL BUILDING CONTRACTORS HIGHWAY CONTRACTORS Non-Building Heavy Contractors, Except Highway Special Trade Contractors Tot. Contract Construction	47 4 6 116 173	2 502 280	2,476,357 184,998 388,778 1,468,640 4,518,772	145 902 17
2000 2300 2400	FOOD AND KINDRED PRODUCTS, EXCEPT MEAT PRODUCTS Apparel and textile mill products Lumber, wood and paper products				
2700 2800 2900 3200	PRINTING AND PUBLISHING CHEMICALS AND ALLIED PRODUCTS PETROLEUM REFINING AND RELATED INDUSTRIES STONE, CLAY, GLASS, AND CONCRETE PRODUCTS	4 5 6 4	97,652	46 , 390 89 463 , 708 238-	5.02 26,512.75 70.83
3400 3500 3600 3670	PRIMARY METAL INDUST., FABRICATED METAL PRODUCTS Machinery, except electrical Electrical Machinery,equipment and supplies Electronic components and accessories	3	49,714 4,997	29,681 4,877	
3700 3900 MFG-	TRANSPORTATION EQUIPMENT Miscellaneous manufacturing Tot. Manufacturing	24 65	594,692 2,109,310	140,971 771,821	8,430.60 45,086.46
4100 4200 4500 4600	LOCAL AND HIGHWAY PASSENGER TRANSPORTATION MOTOR FREIGHT TRANS., WAREHOUSING, TRANS. SERVICES AIR TRANSPORTATION PIPELINE TRANSPORTATION	7 26	308,990 2,294,246	173,360 1,823,209	10,142.04 103,150.67
48 10 4830 4900 4920	TELEPHONE AND TELEGRAPH COMMUNICATIONS Radio and television broadcasting Electric water and sanitary service utilities GAS utilities	86 7 19 11	1,143,999 163,208 219,738,727- 2,070,124	1,068,268 144,612 220,066,944- 1,529,758 215,294,130-	63,018.57 8,780.70 13,102,997.97- 88,590.78
TCU- 5010 5020 5040	TOT. TRANSPORTATION, COMMUNICATIONS AND UTILITIES MOTOR VEHICLES AND AUTOMOTIVE EQUIPMENT DRUGS, CHEMICALS AND ALLIED PRODUCTS GROCERIES AND RELATED PRODUCTS	161 3 11 7	213,699,204- 13,480 661,560 314,615	2,620 280,224	157.17 16.510.72
5060	ELECTRICAL GOODS AND HOUSEHOLD APPLIANCES	3	336,900	130,362 25,377	1,522.62

#### TAXATION AND REVENUE DEPARTMENT STATE OF NEW MEXICO Combined Revenue System Analysis of Gross Receipts TAX by Standard Industrial Classification

- \* MONTHLY \*
- \* EDITED \*

### BUSINESS ACTIVITY REPORTED IN FEBRUARY, 1999

LOCATION : 06-000 LEA COUNTY

SIC CODE		NO. TAX RETURNS	TOTAL REPORTED Gross receipts	TAXABLE GROSS RECEIPTS	REPORTED TAX DUE
5070	HARDWARE, PLUMBING AND HEATING EQUIP. AND SUPPLIES	4	66.716	40,099	2,405.94
				1,044,577	2,403.84
5080	MACHINERY, EQUIPMENT AND SUPPLIES	33	1,195,757	1,044,577	61,491.37
5090	MISCELLANEOUS WHOLESALERS	92	2,212,224	1,154,805	67,701.78
5092	PETROLEUM AND PETROLEUM PRODUCTS	15	666 , 639	382,659	21,262.46
WHSL	TOT. WHOLESALE TRADE	168	2,212,224 666,639 5,467,890	1, 154, 805 382, 659 3, 060, 722	179,030.84
5200	BUILDING MATERIALS	4	640,304	473, 199	28,498.04
5251	HARDWARE STORES				r i
5252	FARM EQUIPMENT DEALERS				
5300		20	310,471	288,412	17,538.76
5310	DEPARTMENT STORES	Ĩě	1,070,432		60,378.85
		36	E 410 070	A 650 154	279,579.78
5400	RETAIL FOOD STORES		5,419,079 368,777 82,675	4,659,154 316,892 73,417	2/9,5/9./0
5510	MOTOR VEHICLE DEALERS	4	368,777	310,892	19,013.51
5540	GASOLINE SERVICE STATIONS	11	82,675	73,417	4,444.17
5592	MOBILE HOME DEALERS				
5599	MISCELLANEOUS VEHICLE AND AUTO ACCESSORY DEALERS	15	1,192,763	690,650	41,633.92
5600	APPAREL AND ACCESSORY STORES	21	524,243	521,956	31,392.70
5700	FURNITURE, HOME FURNISHINGS AND APPLIANCE STORES	7	287,296	239,397	14,364.39
5800	EATING AND DRINKING PLACES	55	1.642.857	1.622.222	97,770.28
5813	LIQUOR DISPENSERS - BY THE DRINK	10	138,628	690,650 521,956 239,397 1,622,222 136,333	7,666.76
5910	DRUG AND PROPRIETARY STORES		,	,	.,
5920	PACKAGE LIQUOR STORES	7	1,011,714	898,350	53,954,41
5990		286	7,392,360	E 220 E22	370,509.18
	MISCELLANEOUS RETAILERS	487	7,382,300	6,230,632 17,607,827	
RETL	TOT. RETAIL TRADE	467	20,798,950	17,607,827	1,053,729.94
6000	BANKS	9	236.956	167,351 17,899	10,097.71
6100	CREDIT AGENCIES, EXCEPT BANKS AND S-AND-L ASSOC.	4	236,956 17,899	17,899	1.064.74
6120	SAVINGS AND LOAN ASSOCIATIONS	-	.,	.,	1,001114
6200	SECUTY. AND COMDTY. BROKERS, DELRS., EXCGS., SERV.	6	56,419	56,419	3,398.77
	SECULAR COMPLETE BRUKERS, DELKS., EACUS., SERV.		50,413	50,418	3,390.77
6300	INSURANCE AGENTS, CARRIERS, BROKERS AND SERVICES		070 574	000 045	10 001 00
6510	REAL EST. OPER-LESR-AGT., ETC., AND TITLE ABSTRACT	39		232,215 488,051	13,804.30
FIRE	TOT. FINANCE, INSURANCE AND REAL ESTATE	62	621,773	488,051	29,216.05
7000	HOTELS, MOTELS, TRAILER PARKS AND OTHER LODGING	18	531,329	138,499	8,322,92
7200	PERSONAL SERVICES	81	240.394	224 205	13,517.07
		66		224,295 2,383,430	140 074 77
7300	MISCELLANEOUS BUSINESS SERVICES	00	3,654,689	2,383,430	140,974.77
7391	COMMERCIAL RESEARCH AND DEVELOPMENT LABORATORIES				44 400 45
7500	AUTOMOBILE RENTAL, REPAIR AND OTHER SERVICES	75	800,673	690,942 433,827	41,480.47
7600	MISCELLANEOUS REPAIR SERVICES	56	502 , 380	433,827	26,025.41
7800	MOTION PICTURE THEATERS AND PRODUCTION				
7900	AMUSEMENT AND RECREATION SERVICES	6	44,669	44 , 395	2,663.87
8010	PHYSICIANS, DENTISTS AND OTHERS	32	44,669 937,657 6,374,577	917,070	54,635.70
8060	HOSPITALS AND OTHER HEALTH SERVICES	13	6,374,577	1.788.048	107,322.49
8100	LEGAL SERVICES	24	299,707	44,395 917,070 1,788,048 298,257	18,014.14
0.00					,

#### TAXATION AND REVENUE DEPARTMENT STATE OF NEW MEXICO COMBINED REVENUE SYSTEM ANALYSIS OF GROSS RECEIPTS TAX BY STANDARD INDUSTRIAL CLASSIFICATION

PAGE 35 RUN DATE: 03/11/99 RUN NUMBER: 340.00

\* MONTHLY \*

\* EDITED \*

## BUSINESS ACTIVITY REPORTED IN FEBRUARY, 1999

LOCATION : 06-000 LEA COUNTY

SIC CODE		NO. TAX RETURNS	TOTAL REPORTED GROSS RECEIPTS	TAXABLE GROSS RECEIPTS	REPORTED TAX DUE
8200 8600 8900 8910 SERV	EDUCATIONAL SERVICES NONPROFIT MEMBERSHIP ORGANIZATIONS MISCELLANEOUS SERVICES Engineering and architectural services Tot. Services	7 7 399 791	24,742 66,134 5,994,161 19,640,643	24,742 28,117 5,203,756 12,336,884	1,447.57 1,698.14 304,981.71 730,749.61
9999	NONCLASSIFIABLE ESTABLISHMENTS - (SERVICES)	3	25,733	21,914	1,314.86
тот-	TOTAL FOR ALL INDUSTRIES IN THIS LOCATION	2,038	152,770,695-	170,456,051-	10,180,074.89-
TEL-	INTERSTATE TELECOMMUNICATIONS	50	154,779	154,779	6,578.11

RUN DATE: 03/11/99 RUN NUMBER: 340.00

1

COMBINED REVENUE SYSTEM ANALYSIS OF GROSS RECEIPTS TAX BY STANDARD INDUSTRIAL CLASSIFICATION

\* MONTHLY \* \* EDITED \*

## BUSINESS ACTIVITY REPORTED IN FEBRUARY, 1999

LOCATION : 26-000 LINCOLN COUNTY

SIC CODE		NO. TAX RETURNS	TOTAL REPORTED GROSS RECEIPTS	TAXABLE GROSS RECEIPTS	REPORTED TAX DUE
0100 0700 AGRI	AGRICULTURAL PRODUCTION Agricultural services Tot. Agriculture				
1000 1381 MINE	METAL MINING, EXCEPT COPPER, URANIUM, MOLYBDENUM OIL AND GAS WELL DRILLING TOT. MINING				
1500 1610 1620 1700 CONS	GENERAL BUILDING CONTRACTORS Highway contractors Non-Building Heavy contractors, except Highway Special Trade contractors Tot. Contract construction	91 5 6 70 172	1,806,179 701,826 75,181 1,040,236 3,623,421	1,581,533 579,395 74,095 545,863 2,780,887	94,215.98 38,344.84 3,859.90 30,502.55 166,923.27
2300 2400 2700 3200	APPAREL AND TEXTILE MILL PRODUCTS Lumber, wood and paper products Printing and publishing Stone, Clay, Glass, and concrete products	7	114,135	37 , 239	1,980.80
3600 3700	ELECTRICAL MACHINERY,EQUIPMENT AND SUPPLIES TRANSPORTATION EQUIPMENT	9	12,500	6,282	424.24
3900 MFG-	MISCELLANEOUS MANUFACTURING Tot. Manufacturing	27 48	160,679 417,353	54,210 176,569	3,161.65 11,025.85
4100 4200 4810 4830 4900 4920 TCU-	LOCAL AND HIGHWAY PASSENGER TRANSPORTATION MOTOR FREIGHT TRANS., WAREHOUSING, TRANS. SERVICES TELEPHONE AND TELEGRAPH COMMUNICATIONS RADIO AND TELEVISION BROADCASTING ELECTRIC WATER AND SANITARY SERVICE UTILITIES GAS UTILITIES TOT. TRANSPORTATION, COMMUNICATIONS AND UTILITIES	7 10 100 10 10 3 140	57,224 32,581 586,695 337,955 1,612,633 584,455 3,211,544	51,845 17,247 519,523 335,344 1,462,254 539,319 2,925,532	2,814.88 1,063.50 32,758.92 21,445.70 87,804.39 35,444.47 181,331.86
5010 5020 5040 5060	MOTOR VEHICLES AND AUTOMOTIVE EQUIPMENT DRUGS, CHEMICALS AND ALLIED PRODUCTS GROCERIES AND RELATED PRODUCTS ELECTRICAL GOODS AND HOUSEHOLD APPLIANCES	9	43,497	5,258	313.03
5080 5090 5092 WHSL	MACHINERY, EQUIPMENT AND SUPPLIES MISCELLANEOUS WHOLESALERS PETROLEUM AND PETROLEUM PRODUCTS TOT. WHOLESALE TRADE	5 39 4 61	12,398 386,488 180,469 627,789	12,398 79,654 160,325 260,785	793.07 4,284.03 9,518.35 15,123.15
5200 5300 5310 5400	BUILDING MATERIALS General Merchandise, except department stores Department stores Retail food stores	24 6 9	164 , 250 85 , 796 1 , 352 , 446	135,822 74,297 1,295,071	8,329.52 5,146.77 88,987.74



#### TAXATION AND REVENUE DEPARTMENT STATE OF NEW MEXICO COMBINED REVENUE SYSTEM E GROSS DECEDTS TAY BY STANDARD INDUSTRIAL CLASSIE

RUN DATE: 03/11/99

RUN NUMBER: 340.00

\* MONTHLY \* \* EDITED \*

# ANALYSIS OF GROSS RECEIPTS TAX BY STANDARD INDUSTRIAL CLASSIFICATION

## BUSINESS ACTIVITY REPORTED IN FEBRUARY, 1999

LOCATION : 26-000 LINCOLN COUNTY

SIC CODE		NO. TAX RETURNS	TOTAL REPORTED Gross receipts	TAXABLE GROSS RECEIPTS	REPORTED TAX DUE
5510 5540 5599 5600 5700 5800 5813 5910 5920 5990 RETL	MOTOR VEHICLE DEALERS GASOLINE SERVICE STATIONS MISCELLANEOUS VEHICLE AND AUTO ACCESSORY DEALERS APPAREL AND ACCESSORY STORES FURNITURE, HOME FURNISHINGS AND APPLIANCE STORES EATING AND DRINKING PLACES LIQUOR DISPENSERS - BY THE DRINK DRUG AND PROPRIETARY STORES PACKAGE LIQUOR STORES MISCELLANEOUS RETAILERS TOT. RETAIL TRADE	4 4 17 10 39 6 5 215 344		15,612 93,377 174,424 155,232 936,100 1,279,664 238,210 4,876,917 9,846,140	
6000 6100 6200 6300 6510 6550 FIRE	BANKS CREDIT AGENCIES, EXCEPT BANKS AND S-AND-L ASSOC. SAVINGS AND LOAN ASSOCIATIONS SECUTY. AND COMDTY. BROKERS, DELRS., EXCGS., SERV. INSURANCE AGENTS, CARRIERS, BROKERS AND SERVICES REAL EST. OPER-LESR-AGT., ETC., AND TITLE ABSTRACT REAL ESTATE SUBDIVIDERS AND DEVELOPERS TOT. FINANCE, INSURANCE AND REAL ESTATE		372,946 215,281 136,420 428,592 29,409 1,237,664	51,652 80,416 293,707 29,409 563,151	3,583.37 5,485.29 18,692.77 1,920.40 37,073.89
7000 7200 7500 7500 7600 8010 8060 8100 8200 8200 8900 8900 8910 SERV	HOTELS, MOTELS, TRAILER PARKS AND OTHER LODGING PERSONAL SERVICES MISCELLANEOUS BUSINESS SERVICES AUTOMOBILE RENTAL, REPAIR AND OTHER SERVICES MISCELLANEOUS REPAIR SERVICES AMUSEMENT AND RECREATION SERVICES PHYSICIANS, DENTISTS AND OTHERS HOSPITALS AND OTHER HEALTH SERVICES LEGAL SERVICES EDUCATIONAL SERVICES NONPROFIT MEMBERSHIP ORGANIZATIONS MISCELLANEOUS SERVICES ENGINEERING AND ARCHITECTURAL SERVICES TOT. SERVICES	43	488,838 157,107 293,702 328,882 107,889 36,620 345,172 319,889 46,771 156,603 37,081 1,130,409 112,832 3,561,796	425,904 152,810 244,892 323,345 65,393 36,620 330,008 319,043 46,771 135,547 33,802 875,610 81,001 3,070,746	28,641.47 10,287.90 16,561.98 21,789.50 4,375.97 2,535.52 22,590.72 22,133.60 3,227.72 6,971.68 2,344.99 52,058.98 4,759.53 198,279.56
9 100 9393 GOVT	FEDERAL GOVERNMENT - ALL OTHER Local Government - Municipalities Tot. Government	3 4 7	47,496 19,729 67,225	47,496 19,729 67,225	3,295.04 1,159.10 4,454.14
TOT-	TOTAL FOR ALL INDUSTRIES IN THIS LOCATION	1,296	25,076,607	19,700,180	1,229,766.98
TEL-	INTERSTATE TELECOMMUNICATIONS	52	37,767	37,767	1,605.08

## TAXATION AND REVENUE DEPARTMENT State of New Mexico

PAGE 38 RUN DATE: 03/11/99 RUN NUMBER: 340.00

COMBINED REVENUE SYSTEM ANALYSIS OF GROSS RECEIPTS TAX BY STANDARD INDUSTRIAL CLASSIFICATION

\* MONTHLY \* \* EDITED \*

## BUSINESS ACTIVITY REPORTED IN FEBRUARY, 1999

LOCATION : 32-000 LOS ALAMOS COUNTY

SIC NO. TAX TOTAL REPORTED CODE RETURNS GROSS RECEIPTS G	TAXABLE GROSS RECEIPTS	REPORTED TAX DUE
0700 AGRICULTURAL SERVICES AGRI TOT. AGRICULTURE		
1500 GENERAL BUILDING CONTRACTORS 34 1,679,111 1610 HIGHWAY CONTRACTORS 1620 NON-BUILDING HEAVY CONTRACTORS, EXCEPT HIGHWAY	1, 175, 925	71,290.45
1700 SPECIAL TRADE CONTRACTORS EXCEPT HIGHWAT 47 1,586,386	676,216	40,994.89
CONS TOT. CONTRACT CONSTRUCTION 85 3,422,138		119,111.80
2400 LUMBER, WOOD AND PAPER PRODUCTS 2700 PRINTING AND PUBLISHING 2800 CHEMICALS AND ALLIED PRODUCTS 3200 STONE, CLAY, GLASS, AND CONCRETE PRODUCTS 3500 MACHINERY, EXCEPT ELECTRICAL		
3600 ELECTRICAL MACHINERY, EQUIPMENT AND SUPPLIES 3 2,545 3670 ELECTRONIC COMPONENTS AND ACCESSORIES	2 , 545	154.29
3800 PROF., SCIENTIF., OPTIC., OTHER PRECIS. INSTRUMTS. 5 0	0	0.00
3900 MISCELLANEOUS MANUFACTURING 13 1,686,530	3,999	242.41
MFG- TOT. MANUFACTURING 31 2,336,737	316,271	19,173.95
4200 MOTOR FREIGHT TRANS., WAREHOUSING, TRANS. SERVICES 3 16,194 4500 AIR TRANSPORTATION	1,003	60.83
4810 TELEPHONE AND TELEGRAPH COMMUNICATIONS 36 761,534	760,656	46,114.78
4830 RADIO AND TELEVISION BROADCASTING 3 211,253 4900 ELECTRIC WATER AND SANITARY SERVICE UTILITIES 4920 GAS UTILITIES	193, 209	11,713.29
TCU- TOT. TRANSPORTATION, COMMUNICATIONS AND UTILITIES 45 1,131,845	967, 134	58,632.48
5010 MOTOR VEHICLES AND AUTOMOTIVE EQUIPMENT 5020 DRUGS, CHEMICALS AND ALLIED PRODUCTS 5040 GROCERIES AND RELATED PRODUCTS		
5060 ELECTRICAL GOODS AND HOUSEHOLD APPLIANCES 4 596,642	16,266	986.16
5070 HARDWARE, PLUMBING AND HEATING EQUIP. AND SUPPLIES 3 397, 132	41,110	2,492.27
5080MACHINERY, EQUIPMENT AND SUPPLIES511,8365090MISCELLANEOUS WHOLESALERS24946.339	2,604	157.84
5090 MISCELLANEOUS WHOLESALERS 24 946,339 5092 PETROLEUM AND PETROLEUM PRODUCTS	190,991	11,578.84
WHSL TOT. WHOLESALE TRADE 42 2,080,354	356 , 868	21,635.12
5300 GENERAL MERCHANDISE, EXCEPT DEPARTMENT STORES 6 228,874 5310 DEPARTMENT STORES	76,215	4,620.55
5400 RETAIL FOOD STORES 5 2,949,215 5400 GASOLINE SERVICE STATIONS 5599 MISCELLANEOUS VEHICLE AND AUTO ACCESSORY DEALERS	2,639,312	160,008.28

5599 MISCELLANEOUS VEHICLE AND AUTO ACCESSORY DEALERS

PAGE 39 RUN DATE: 03/11/99 RUN NUMBER: 340.00

\* MONTHLY \* \* EDITED \*

## BUSINESS ACTIVITY REPORTED IN FEBRUARY, 1999

#### LOCATION : 32-000 LOS ALAMOS COUNTY

SIC CODE		NO. TAX RETURNS	TOTAL REPORTED GROSS RECEIPTS	TAXABLE GROSS RECEIPTS	REPORTED TAX DUE
5600	APPAREL AND ACCESSORY STORES	3	62,885	62,885	3,812.38
5700 5800 5813 5920	FURNITURE, HOME FURNISHINGS AND APPLIANCE STORES EATING AND DRINKING PLACES LIQUOR DISPENSERS - BY THE DRINK PACKAGE LIQUOR STORES	9	233, 191	233, 191	14, 137.24
5990 RETL	MISCELLANEOUS RETAILERS Tot. Retail trade	85 118	1,412,024 5,387,118	475,732 3,906,282	28,841.25 236,818.40
6000 6100 6200 6300 6510 6550 FIRE	BANKS CREDIT AGENCIES, EXCEPT BANKS AND S-AND-L ASSOC. SECUTY. AND COMDTY. BROKERS, DELRS., EXCGS., SERV. INSURANCE AGENTS, CARRIERS, BROKERS AND SERVICES REAL EST. OPER-LESR-AGT., ETC., AND TITLE ABSTRACT REAL ESTATE SUBDIVIDERS AND DEVELOPERS TOT. FINANCE, INSURANCE AND REAL ESTATE				
7000 7200 7300	HOTELS, MOTELS, TRAILER PARKS AND OTHER LODGING Personal Services Miscellaneous Business Services	4 48 64	129,151 147,417 7,552,329	129, 151 125, 362 5, 663, 701	7,829.79 7,580.81 343,361.88
7391 7500	COMMERCIAL RESEARCH AND DEVELOPMENT LABORATORIES Automobile Rental, Repair and other services	9	193,896	184,883	11, 182.87
7600 7800	MISCELLANEOUS REPAIR SERVICES Motion Picture Theaters and Production	7	117,777	25,772	1,562.39
8010	PHYSICIANS, DENTISTS AND OTHERS	30	926 , 265	873,002	52,925.79
8060	HOSPITALS AND OTHER HEALTH SERVICES	12	246, 129	243,699	14,774.29
8100 8200	LEGAL SERVICES EDUCATIONAL SERVICES	7 9	74,273 94,474	73,908 94,190	4,480.69 5,707.91
8600	NONPROFIT MEMBERSHIP ORGANIZATIONS	3	29,403	876	53.13
8900	MISCELLANEOUS SERVICES	146	23,475,902	9,854,073	597,395.28
8910	ENGINEERING AND ARCHITECTURAL SERVICES	17	4,970,978	4, 103, 372	248,725.97
SERV	TOT. SERVICES	360	38,377,926	21,618,951	1,310,552.69
9300 GOVT	LOCAL GOVERNMENT - COUNTIES Tot. Government				
тот-	TOTAL FOR ALL INDUSTRIES IN THIS LOCATION	713	56 , 742 , 366	30,620,992	1,856,298.59
TEL-	INTERSTATE TELECOMMUNICATIONS	17	413,106	413, 103	17,556.88

## TAXATION AND REVENUE DEPARTMENT STATE OF NEW MEXICO COMBINED REVENUE SYSTEM ANALYSIS OF GROSS RECEIPTS TAX BY STANDARD INDUSTRIAL CLASSIFICATION

PAGE 40 RUN DATE: 03/11/99 RUN NUMBER: 340.00

\* MONTHLY \* \* EDITED \*

BUSINESS ACTIVITY REPORTED IN FEBRUARY, 1999

LOCATION : 19-000 LUNA COUNTY

SIC CODE		NO. TAX RETURNS	TOTAL REPORTED GROSS RECEIPTS	TAXABLE GROSS RECEIPTS	REPORTED TAX DUE
0100 0700 AGRI	AGRICULTURAL PRODUCTION Agricultural services Tot. Agriculture	4	40,437	40,437	2,303.91
1000 MINE	METAL MINING, EXCEPT COPPER, URANIUM, MOLYBDENUM Tot. Mining				
1500 1620 1700	GENERAL BUILDING CONTRACTORS Non-Building Heavy Contractors, Except Highway Special Trade Contractors	35	670,338	549 , 559	33,828.29
CONS	TOT. CONTRACT CONSTRUCTION	67	906 , 595	681,262	41,767.27
2000 2400	FOOD AND KINDRED PRODUCTS, EXCEPT MEAT PRODUCTS Lumber, wood and paper products	3	5,008,467	77,716	4,440.40
2700 2800 3500	PRINTING AND PUBLISHING Chemicals and Allied Products	3	130,839	99,922	6,307.60
3600 3600 3700	MACHINERY, EXCEPT ELECTRICAL ELECTRICAL MACHINERY,EQUIPMENT AND SUPPLIES TRANSPORTATION EQUIPMENT	3	27,693	4,177	263.69
3900 MFG-	MISCELLANEOUS MANUFACTURING Tot. Manufacturing	6 20	21,304 5,213,443	12,737 198,076	779.27 12,013.53
4100 4200	LOCAL AND HIGHWAY PASSENGER TRANSPORTATION Motor Freight Trans., Warehousing, Trans. Services	8	157,632	21, 154	1.222.23
4810 4830	TELEPHONE AND TELEGRAPH COMMUNICATIONS RADIO AND TELEVISION BROADCASTING	49	661,091	660,302	40,969.07
4900 4920	ELECTRIC WATER AND SANITARY SERVICE UTILITIES GAS UTILITIES	11	981,754	885,437	52,918.50
TCU-	TOT. TRANSPORTATION, COMMUNICATIONS AND UTILITIES	74	2,014,299	1,756,864	106,743.16
5010 5040	MOTOR VEHICLES AND AUTOMOTIVE EQUIPMENT GROCERIES AND RELATED PRODUCTS	4	825,904	56,724	3,580.70
5080 5090	MACHINERY, EQUIPMENT AND SUPPLIES MISCELLANEOUS WHOLESALERS	5 22	295,083 68,786	192,507 56,253	10,954.29 3.446.90
5092 WHSL	PETROLEUM AND PETROLEUM PRODUCTS Tot. Wholesale trade	35	1,263,852	344,936	20,472.39
5200	BUILDING MATERIALS		1,203,852	344,330	20,472.35
5251	HARDWARE STORES				
5300	GENERAL MERCHANDISE, EXCEPT DEPARTMENT STORES	9	1,700,347	1,590,809	100,320.18
5310 5400	DEPARTMENT STORES Retail food stores	35	1,183,728 1,044,693	1,053,881 867,204	66,526.25 54,742.22
5510	MOTOR VEHICLE DEALERS		134,115	102.829	6.491.11
5540	GASOLINE SERVICE STATIONS	4	67,032	67,032	4,091.72

PAGE 41 RUN DATE: 03/11/99 RUN NUMBER: 340.00

\* MONTHLY \* \* EDITED \*

## BUSINESS ACTIVITY REPORTED IN FEBRUARY, 1999

LOCATION : 19-000 LUNA COUNTY

SIC CODE		NO. TAX RETURNS	TOTAL REPORTED Gross receipts	TAXABLE GROSS RECEIPTS	REPORTED TAX DUE
5599 5600 5700 5800 5813 5910	MISCELLANEOUS VEHICLE AND AUTO ACCESSORY DEALERS APPAREL AND ACCESSORY STORES FURNITURE, HOME FURNISHINGS AND APPLIANCE STORES EATING AND DRINKING PLACES LIQUOR DISPENSERS - BY THE DRINK DRUG AND PROPRIETARY STORES	3 5 7 7 6	193,109 108,045 188,511 88,666 71,229	158,362 108,045 169,800 88,666 71,229	9,968.06 6,816.09 10,718.64 5,586.93 4,486.51
5990 RETL	MISCELLANEOUS RETAILERS TOT. RETAIL TRADE	101 157	824,576 6,146,653	760,920 5,455,607	47,061.18 343,121.24
6000 6100 6200 6300 6510	BANKS CREDIT AGENCIES, EXCEPT BANKS AND S-AND-L ASSOC. SECUTY. AND COMDTY. BROKERS, DELRS., EXCGS., SERV. INSURANCE AGENTS, CARRIERS, BROKERS AND SERVICES REAL EST. OPER-LESR-AGT., ETC., AND TITLE ABSTRACT	4 4 9	6,164 21,252 59,458	4,689 21,252 30,833	296.00 1,341.51 1,892.94
FIRE 7000	TOT. FINANCE, INSURANCE AND REAL ESTATE Hotels. Motels. Trailer parks and other lodging	22 16	155,636 318,588	125,121 165,919	7,844.88 10,470.35
7200 7300 7500 7600	PERSONÁL SERVIĆES Miscellaneous Business Services Automobile Rental, Repair and other Services Miscellaneous Repair Services	16 31 18 11	95,988 158,963 91,604 89,772	91,503 209,278 90,814 87,398	5,773.58 12,600.98 5,728.88 5,423.45
7900 8010 8060 8100 8200	AMUSEMENT AND RECREATION SERVICES PHYSICIANS, DENTISTS AND OTHERS HOSPITALS AND OTHER HEALTH SERVICES LEGAL SERVICES EDUCATIONAL SERVICES	9 10 3	286,970 1,378,359 33,905	137 , 038 796 , 990 33 , 905	8,650.54 50,310.01 2,140.26
8900 8910 SERV	MISCELLANEOUS SERVICES Engineering and architectural services Tot. Services	82 3 204	473,431 55,900 2,993,365	248 , 189 54 , 656 1 , 925 , 577	14,882.71 3,450.14 120,054.98
9393 GOVT	LOCAL GOVERNMENT - MUNICIPALITIES Tot. Government				
9999	NONCLASSIFIABLE ESTABLISHMENTS - (SERVICES)				
тот-	TOTAL FOR ALL INDUSTRIES IN THIS LOCATION	587	19,155,417	10,892,154	677,316.17
TEL-	INTERSTATE TELECOMMUNICATIONS	31	126,763	126,760	5,387.30

# TAXATION AND REVENUE DEPARTMENT STATE OF NEW MEXICO COMBINED REVENUE SYSTEM

ANALYSIS OF GROSS RECEIPTS TAX BY STANDARD INDUSTRIAL CLASSIFICATION

\* MONTHLY \* \* EDITED \*

## BUSINESS ACTIVITY REPORTED IN FEBRUARY, 1999

LOCATION : 13-000 MCKINLEY COUNTY

SIC		NO. TAX	TOTAL REPORTED	TAXABLE	REPORTED
CODE		Returns	GROSS RECEIPTS	GROSS RECEIPTS	TAX DUE
1200 1381 1389 MINE	COAL OIL AND GAS WELL DRILLING OIL AND GAS FIELD SERVICES, EXCEPT DRILLING TOT. MINING	4	2, 427, 706	511,957	28,797.60
1500	GENERAL BUILDING CONTRACTORS	46	1,639,982	1,495,678	91,169.80
1610	HIGHWAY CONTRACTORS	3	43,578	6,796	382.25
1620	NON-BUILDING HEAVY CONTRACTORS, EXCEPT HIGHWAY	4	71,394	33,128	1,931.20
1700	SPECIAL TRADE CONTRACTORS	50	1,112,971	792,262	47,990.67
CONS	TOT. CONTRACT CONSTRUCTION	103	2,867,925	2,327,863	141,473.92
2000 2300 2400 2700 2800 2900 3200 3600 3700 3900	FOOD AND KINDRED PRODUCTS, EXCEPT MEAT PRODUCTS APPAREL AND TEXTILE MILL PRODUCTS LUMBER, WOOD AND PAPER PRODUCTS PRINTING AND PUBLISHING CHEMICALS AND ALLIED PRODUCTS PETROLEUM REFINING AND RELATED INDUSTRIES STONE, CLAY, GLASS, AND CONCRETE PRODUCTS ELECTRICAL MACHINERY, EQUIPMENT AND SUPPLIES TRANSPORTATION EQUIPMENT MISCELLANEOUS MANUFACTURING	4 5 5 4 36	39,376 340,066 1,602,965 185,315 35,795 1,489,252	4,950 169,467 1,080,771 49,558 25,386 67,486	302.99 10,485.79 62,061.50 3,051.30 1,498.51 4,020.37
MFG- 4100 4200 4500	TOT. MANUFACTURING LOCAL AND HIGHWAY PASSENGER TRANSPORTATION MOTOR FREIGHT TRANS., WAREHOUSING, TRANS. SERVICES AIR TRANSPORTATION	65	4,574,953 205,177	1,460,588 42,271	85, 259.27 2, 522.34
48 10	TELEPHONE AND TELEGRAPH COMMUNICATIONS	56	1, 183,795	1,104,522	65,779.72
4830	RADIO AND TELEVISION BROADCASTING	5	166,764	129,920	8,030.02
4900	ELECTRIC WATER AND SANITARY SERVICE UTILITIES	8	1,782,121	1,481,934	83,358.77
4920	GAS UTILITIES	3	811,063	640,442	39,220.12
TCU-	TOT. TRANSPORTATION, COMMUNICATIONS AND UTILITIES	88	4,263,962	3,436,460	201,049.82
5010 5020 5040 5060 5070	MOTOR VEHICLES AND AUTOMOTIVE EQUIPMENT DRUGS, CHEMICALS AND ALLIED PRODUCTS GROCERIES AND RELATED PRODUCTS ELECTRICAL GOODS AND HOUSEHOLD APPLIANCES HARDWARE, PLUMBING AND HEATING EQUIP. AND SUPPLIES	5 5 6	7 12 , 897 444 , 466 19 , 020	210,573 10,382	13,029.20 642.09 0.00
5080	MACHINERY, EQUIPMENT AND SUPPLIES	6	23,575	5,327	328.83
5090	Miscellaneous Wholesalers	67	3,887,023	241,108	14,822.94
5092	Petroleum and Petroleum Products	4	2,345,636	2,146,884	120,763.18
WHSL	Tot. Wholesale Trade	98	7,607,015	2,728,790	156,671.95

5200 BUILDING MATERIALS

#### TAXATION AND REVENUE DEPARTMENT STATE OF NEW MEXICO COMBINED REVENUE SYSTEM ANALYSIS OF GROSS RECEIPTS TAX BY STANDARD INDUSTRIAL CLASSIFICATION

PAGE 43 RUN DATE: 03/11/99 RUN NUMBER: 340.00

\* MONTHLY \* \* EDITED \*

## BUSINESS ACTIVITY REPORTED IN FEBRUARY, 1999

#### LOCATION : 13-000 MCKINLEY COUNTY

SIC CODE		NO. TAX RETURNS	TOTAL REPORTED Gross receipts	TAXABLE GROSS RECEIPTS	REPORTED TAX DUE
5251 5300 5310 5400	HARDWARE STORES GENERAL MERCHANDISE, EXCEPT DEPARTMENT STORES DEPARTMENT STORES RETAIL FOOD STORES	18 5 29	990,361 1,584,800 7,287,025	554,695 1,550,622 6,316,485	32,700.46 95,940.50 386.414.09
5510 5540 5592	MOTOR VEHICLE DEALERS GASOLINE SERVICE STATIONS MOBILE HOME DEALERS	3 14	1,029,242 1,027,672	878,667 627,298	54,367.52 36,572.40
5599 5600 5700	MISCELLANEOUS VEHICLE AND AUTO ACCESSORY DEALERS Apparel and accessory stores Furniture, home furnishings and appliance stores	10 14 7	646,908 876,183 364,551	554,348 875,286 335,585	34,114.95 54,153.40 20,762.96
5800 5813 5910 5920	EATING AND DRINKING PLACES LIQUOR DISPENSERS - BY THE DRINK DRUG AND PROPRIETARY STORES PACKAGE LIQUOR STORES	39 9	364,551 1,730,886 584,502	1,714,401 583,686	105,802.89 35,230.77
5990 RETL	MISCELLANEOUS RETAILERS Tot. Retail trade	241 397	33,358,215 52,097,177	27,446,323 43,273,878	1,590,915.30 2,556,461.85
6000 6100 6120 6200	BANKS CREDIT AGENCIES, EXCEPT BANKS AND S-AND-L ASSOC. SAVINGS AND LOAN ASSOCIATIONS SECUTY. AND COMDTY. BROKERS, DELRS., EXCGS., SERV.	6	130,217	105,978	6,545.95
6300 6510 6700	INSURANCE AGENTS, CARRIERS, BROKERS AND SERVICES REAL EST. OPER-LESR-AGT., ETC., AND TITLE ABSTRACT HOLDING AND OTHER INVESTMENT COMPANIES	7 23	31,344 646,335	17,565 125,406	1,086.85 7,636.00
FIRE	TOT. FINANCE, INSURANCE AND REAL ESTATE	40	870,195	264,854	16,252.94
7000 7200 7300 7500 7600 7800	HOTELS, MOTELS, TRAILER PARKS AND OTHER LODGING PERSONAL SERVICES MISCELLANEOUS BUSINESS SERVICES AUTOMOBILE RENTAL, REPAIR AND OTHER SERVICES MISCELLANEOUS REPAIR SERVICES MOTION PICTURE THEATERS AND PRODUCTION	27 44 52 25 21	610,452 759,904 647,150 417,791 146,146	509,653 722,603 541,846 391,289 129,912	31,534.79 43,785.33 33,072.83 23,592.25 8,037.03
7900 8010 8060 8100 8200	AMUSEMENT AND RECREATION SERVICES PHYSICIANS, DENTISTS AND OTHERS HOSPITALS AND OTHER HEALTH SERVICES LEGAL SERVICES EDUCATIONAL SERVICES	8 17 5 12	156 , 398 528 , 152 645 , 575 153 , 030	80,799 525,352 639,885 148,201	4,868.64 32,506.17 39,592.90 9,169.92
8600 8900 8910 SERV	NONPROFIT MEMBERSHIP ORGANIZATIONS MISCELLANEOUS SERVICES ENGINEERING AND ARCHITECTURAL SERVICES TOT. SERVICES	136 3 355	3,478,242 10,386 7,725,247	508,268 10,386 4,380,217	30,748.57 638.52 268,170.88

9393 LOCAL GOVERNMENT - MUNICIPALITIES

GOVT TOT. GOVERNMENT

REPORT	NO	080
<b>NEFURI</b>		000

\* MONTHLY \* \* EDITED \*

BUSINESS ACTIVITY REPORTED IN FEBRUARY, 1999

LOCATION : 13-000 MCKINLEY COUNTY

SIC CODE 9999	NONCLASSIFIABLE ESTABLISHMENTS - (SERVICES)	NO. TAX RETURNS	TOTAL REPORTED Gross receipts	TAXABLE GROSS RECEIPTS	REPORTED TAX DUE
тот-	TOTAL FOR ALL INDUSTRIES IN THIS LOCATION	1,155	83,994,914	59,351,110	3,513,440.72
TEL-	INTERSTATE TELECOMMUNICATIONS	35	275, 159	275,157	11,694.21

### TAXATION AND REVENUE DEPARTMENT STATE OF NEW MEXICO COMBINED REVENUE SYSTEM ANALYSIS OF GROSS RECEIPTS TAX BY STANDARD INDUSTRIAL CLASSIFICATION

PAGE 45 RUN DATE: 03/11/99 RUN NUMBER: 340.00

\* MONTHLY \*

\* EDITED \*

## BUSINESS ACTIVITY REPORTED IN FEBRUARY, 1999

LOCATION : 30-000 MORA COUNTY

SIC COD		NO. TAX RETURNS	TOTAL REPORTED GROSS RECEIPTS	TAXABLE GROSS RECEIPTS	REPORTED TAX DUE
010 070 AGF	OO AGRICULTURAL SERVICES				
150	OO GENERAL BUILDING CONTRACTORS	10	162,025	129,341	7,275.44
161	O HIGHWAY CONTRACTORS	10	102,023	120,041	7,270.44
CON		18	224, 197	191,513	10,847.81
230 240					
360					
390	MISCELLANEOUS MANUFACTURING	7	19,785	1,802	101.38
MFC	G- TOT. MANUFACTURING	10	24,760	6,093	342.73
410	OO LOCAL AND HIGHWAY PASSENGER TRANSPORTATION				
420					
48		20 5	109,433 146,478	84,528 124,981	4,818.04 7.030.20
490 TCI		28	260,761	214,360	12,121.07
				•	,
504 507					
509		7	23,840	23,470	1,320.81
WHS		11	93,834	23,470	1,320.81
530		4	7,046	7,046	399.33
53		-	076 087	000 E88	12 122 24
540 554		5	276,267	233, 588	13,139.34
55					
560	OO APPAREL AND ACCESSORY STORES				
58		3	11,466	11,466	686.70
599		25	82,533	63,797	3,588.64 18,796.78
RE	TL TOT. RETAIL TRADE	43	401,931	333,369	10,/90./0
60	DO BANKS				
65					
65					
67( FI		4	180,795	180,788	10,177.77
F 1	AL TOT. TIMANCE, INSURANCE AND REAL ESTATE	4	100,795	100,700	<b>v</b> , <i>m</i> , <i>m</i>

7000 HOTELS, MOTELS, TRAILER PARKS AND OTHER LODGING

### TAXATION AND REVENUE DEPARTMENT STATE OF NEW MEXICO COMBINED REVENUE SYSTEM ANALYSIS OF GROSS RECEIPTS TAX BY STANDARD INDUSTRIAL CLASSIFICATION

PAGE 46 RUN DATE: 03/11/99 RUN NUMBER: 340.00

\* MONTHLY \* \* EDITED \*

•

## BUSINESS ACTIVITY REPORTED IN FEBRUARY, 1999

LOCATION : 30-000 MORA COUNTY

SIC CODE		NO. TAX Returns	TOTAL REPORTED GROSS RECEIPTS	TAXABLE GROSS RECEIPTS	REPORTED TAX DUE
7200 7300 7500 7600 7900 8900 SERV	PERSONAL SERVICES MISCELLANEOUS BUSINESS SERVICES AUTOMOBILE RENTAL, REPAIR AND OTHER SERVICES MISCELLANEOUS REPAIR SERVICES AMUSEMENT AND RECREATION SERVICES MISCELLANEOUS SERVICES TOT. SERVICES	10 8 9 13 44	10,690 19,540 33,385 37,767 107,243	10,412 18,342 33,385 37,767 105,766	598.35 1,031.72 1,877.91 2,130.54 5,968.16
9999	NONCLASSIFIABLE ESTABLISHMENTS - (SERVICES)				
тот-	TOTAL FOR ALL INDUSTRIES IN THIS LOCATION	161	1,308,138	1,063,816	60,050.85
TEL-	INTERSTATE TELECOMMUNICATIONS	14	2,694	2,694	114.47

PAGE 47 RUN DATE: 03/11/99 RUN NUMBER: 340.00

\* MONTHLY \* \* EDITED \*

## BUSINESS ACTIVITY REPORTED IN FEBRUARY, 1999

LOCATION : 15-000 OTERO COUNTY

SIC CODE		NO. TAX RETURNS	TOTAL REPORTED GROSS RECEIPTS	TAXABLE GROSS RECEIPTS	REPORTED TAX DUE
0100 0700 0800	AGRICULTURAL PRODUCTION AGRICULTURAL SERVICES FORESTRY AND FISHERIES	5	229,353	552	31.06
AGRI	TOT. AGRICULTURE	10	252,073	23,272	1,323.50
1500 1610	GENERAL BUILDING CONTRACTORS HIGHWAY CONTRACTORS	105 3	7,194,722 896,455	6,859,518 812,124	404,385.28 47,087.74
1620 1700 CONS	NON-BUILDING HEAVY CONTRACTORS, EXCEPT HIGHWAY Special trade contractors Tot. Contract construction	3 92 203	35,461 2,516,605 10,643,243	992 1,091,376 8,764,011	61.41 63,012.19 514,546.62
2000 2010	FOOD AND KINDRED PRODUCTS, EXCEPT MEAT PRODUCTS Meat packing and other meat products				
2400 2700 2800	LUMBER, WOOD AND PAPER PRODUCTS Printing and Publishing Chemicals and Allied Products	5 5	98,598 43,055	20,087 30,801	1,257.49 1,905.81
3200 3400 3600	STONE, CLAY, GLASS, AND CONCRETE PRODUCTS PRIMARY METAL INDUST., FABRICATED METAL PRODUCTS ELECTRICAL MACHINERY, EQUIPMENT AND SUPPLIES	3	105,950 29,757	30,138 5,921	1,820.06 362.43
3700 3900	TRANSPORTATION EQUIPMENT MISCELLANEOUS MANUFACTURING	16 45	432,081	38,694	2,368.30
MFG- 4100	TOT. MANUFACTURING LOCAL AND HIGHWAY PASSENGER TRANSPORTATION	45	3,989,022	158,277	9,733.40
4200 4500 4600	MOTOR FREIGHT TRANS., WAREHOUSING, TRANS. SERVICES AIR TRANSPORTATION PIPELINE TRANSPORTATION	18	330,830	28,628	1,744.20
4810 4830	TELEPHONE AND TELEGRAPH COMMUNICATIONS RADIO AND TELEVISION BROADCASTING	81 13	1,026,288 876,948	1,019,621 876,500	61,252.23 54,131.12
4900 4920 TCU-	ELECTRIC WATER AND SANITARY SERVICE UTILITIES GAS UTILITIES Tot. Transportation, communications and utilities	16 3 134	2,286,943 759,360 5,368,516	1,076,321 576,227 3,612,449	62,891.46 35,377.76 217,374.15
5010 5020	MOTOR VEHICLES AND AUTOMOTIVE EQUIPMENT DRUGS, CHEMICALS AND ALLIED PRODUCTS				
5040 5060 5070	GROCERIES AND RELATED PRODUCTS ELECTRICAL GOODS AND HOUSEHOLD APPLIANCES HARDWARE, PLUMBING AND HEATING EQUIP, AND SUPPLIES	16 3	276,262 1,671,578	85 , 402 128 , 690	5,246.12 7,962.71
5080 5090	MACHINERÝ, EQUIPMENT AND SUPPLIES MISCELLANEOUS WHOLESALERS	6 59	35,482 1,059,149	34,608 420,367	2,141.39 25,410.94
5092 WHSL	PETROLEUM AND PETROLEUM PRODUCTS Tot. Wholesale trade	3 92	267,281 3,373,339	232,525 962,223	13,567.01 58,078.03

\* MONTHLY \* \* EDITED \*

## BUSINESS ACTIVITY REPORTED IN FEBRUARY, 1999

LOCATION : 15-000 OTERO COUNTY

SIC CODE		NO. TAX RETURNS	TOTAL REPORTED GROSS RECEIPTS	TAXABLE GROSS RECEIPTS	REPORTED TAX DUE
5200 5251	BUILDING MATERIALS HARDWARE STORES	5	847,865	369,641	22,870.90
5300	GENERAL MERCHANDISE, EXCEPT DEPARTMENT STORES	20	264 434	260,014 1,231,688 3,919,590 177,366 210,663	15,890.65
5310	DEPARTMENT STORES	8	1 336 492	1 231 688	76,208.16
5400	RETAIL FOOD STORES	20	A 453 586	3 919 590	242,371.88
5510	MOTOR VEHICLE DEALERS	4	208 770	177 366	10,972.54
5540	GASOLINE SERVICE STATIONS	9	783 483	177,366 210,663	12,803.74
5592	MOBILE HOME DEALERS		703,483	210,003	12,803.74
5592	MUDILE NUME DEALERS	0	411 077	294 021	18,184.70
5600	ADDADEL AND ACCESSORY STORES	25	209 475	201 072	18,680.90
5700	APPAREL AND ACCESSURT STURES EUDNITHIDE HOME EUDNICHINGS AND ADDITANCE STORES	10	100 822	180 929	9,889.84
	FURNITURE, NUME FURNISHINGS AND APPLIANCE STURES		1 228 400	1 107 744	69,455.76
5800	LATING AND DRINKING PLACES	77	1,220,403	1,137,744	6,483,35
5813	LIQUUR DISPENSERS - DI THE DRIAN		107,037 650 741	200 419	24,713.97
5910	DRUG AND PROPRIETART STORES	3	41 080	355,410	24,/13.3/
5920	PACKAGE LIQUUR STURES	055	41,203	41,203	2,532.64
5990	MISCELLANEOUS RETAILERS	255	7,851,737	7,040,675	432,912.69
RETL	MOBILE HOME DEALERS MISCELLANEOUS VEHICLE AND AUTO ACCESSORY DEALERS APPAREL AND ACCESSORY STORES FURNITURE, HOME FURNISHINGS AND APPLIANCE STORES EATING AND DRINKING PLACES LIQUOR DISPENSERS - BY THE DRINK DRUG AND PROPRIETARY STORES PACKAGE LIQUOR STORES MISCELLANEOUS RETAILERS TOT. RETAIL TRADE	424	18,800,891	294,021 301,972 160,939 1,137,744 107,857 399,418 41,283 7,040,675 15,761,905	970,698.63
6000	BANKS	10	1,282,390		
6100	CREDIT AGENCIES, EXCEPT BANKS AND S-AND-L ASSOC.				
6120	CAVINCE AND LOAN ACCOUNTATIONS	4	115.955	34.043	2,106.40
6200	SECUTY. AND COMDTY. BROKERS, DELRS., EXCGS., SERV. INSURANCE AGENTS. CAPPTERS BROKERS AND SERVICES	5	1 15 , 955 53 , 058	34,043 53,058	3,282.93
6300	INSURANCE AGENTS, CARRIERS, BROKERS AND SERVICES	-	,	,	-,
6510	REAL EST. OPER-LESR-AGT., ETC., AND TITLE ABSTRACT	30	317,789	308,915	18,588,13
6550	REAL ESTATE SUBDIVIDERS AND DEVELOPERS	•••	,		,
6700	HOLDING AND OTHER INVESTMENT COMPANIES				
FIRE		57	1,883,400	705,847	43,037.17
	TOT. FINANCE, INSURANCE AND REAL ESTATE HOTELS, MOTELS, TRAILER PARKS AND OTHER LODGING PERSONAL SERVICES MISCELLANEOUS BUSINESS SERVICES COMMERCIAL RESEARCH AND DEVELOPMENT LABORATORIES AUTOMOBILE RENTAL, REPAIR AND OTHER SERVICES MISCELLANEOUS REPAIR SERVICES MOTION PICTURE THEATERS AND PRODUCTION AMUSEMENT AND RECREATION SERVICES BUYELTANE DENTITYS AND OTHERS	•••	.,,	•	•
7000	HOTELS, MOTELS, TRAILER PARKS AND OTHER LODGING	24	298.019	215,603 481,190 536,465 18,402 402,399 125,639	13,311.39
7200	PERSONAL SERVICES	102	500,750	481, 190	29,316.78
7300	MISCELLANEOUS BUSINESS SERVICES	114	593,225	536,465	32,417.54
7391	COMMERCIAL RESEARCH AND DEVELOPMENT LABORATORIES	7	34,267	18,402	974.13
7500	AUTOMOBILE RENTAL REPAIR AND OTHER SERVICES	40	423,487	402,399	23,620.25
7600	MISCELLANEOUS REPAIR SERVICES	17	175.577	125,639	7,694.63
7800	MOTION PICTURE THEATERS AND PRODUCTION	••	,	,	.,
7900	AMUSEMENT AND RECREATION SERVICES				
8010	DEVELOTIONS DENTISTS AND OTHERS	39	814 124	783 635	48.166.10
8060	HOSDITALS, DENTISTS AND OTHERS	29	806 946	763 348	47,044.52
8100	LEGAL SERVICES	20	176 718	158 802	9,803.49
8100	EDUCATIONAL SERVICES	5	11 072	11 072	675.58
8200	AUTOMOBILE RENTAL, REPAIR AND OTHER SERVICES MISCELLANEOUS REPAIR SERVICES MOTION PICTURE THEATERS AND PRODUCTION AMUSEMENT AND RECREATION SERVICES PHYSICIANS, DENTISTS AND OTHERS HOSPITALS AND OTHER HEALTH SERVICES LEGAL SERVICES EDUCATIONAL SERVICES NONPROFIT MEMBERSHIP ORGANIZATIONS MISCELLANEOUS SERVICES ENGINEERING AND ARCHITECTURAL SERVICES TOT. SERVICES	5	25 944	783,635 763,348 158,802 11,072 81,281 3,842,914 412,952 7,927,914	4,966.00
8600	NUNPRUFII MEMBERSHIP UKUANIZAIIUNS	238	03,044 A AAE 200	2 942 014	4,500.00 222 045 72
8900	WIGGELLANEUUS SERVICES	238	4,440,220	3,042,314	223,045.72
8910	ENGINEERING AND ARCHITECTURAL SERVICES	9	517,018	412,902	23,717.62
SERV	IUI. SERVICES	657	8,977,088	/,92/,914	470,575.59

\* MONTHLY \* \* EDITED \*

### BUSINESS ACTIVITY REPORTED IN FEBRUARY, 1999

LOCATION : 15-000 OTERO COUNTY

SIC CODE		NO. TAX Returns	TOTAL REPORTED GROSS RECEIPTS	TAXABLE GROSS RECEIPTS	REPORTED TAX DUE
9999	NONCLASSIFIABLE ESTABLISHMENTS - (SERVICES)	5	96,615	53,856	3,332.33
тот-	TOTAL FOR ALL INDUSTRIES IN THIS LOCATION	1,627	53,450,186	37,969,754	2,288,699.42
TEL-	INTERSTATE TELECOMMUNICATIONS	60	468 , 302	468 , 297	19,902.67

### TAXATION AND REVENUE DEPARTMENT STATE OF NEW MEXICO COMBINED REVENUE SYSTEM ANALYSIS OF GROSS RECEIPTS TAX BY STANDARD INDUSTRIAL CLASSIFICATION

PAGE 50 RUN DATE: 03/11/99 RUN NUMBER: 340.00

\* MONTHLY \*

\* EDITED \*

## BUSINESS ACTIVITY REPORTED IN FEBRUARY, 1999

LOCATION : 10-000 QUAY COUNTY

SIC CODE		NO. TAX RETURNS	TOTAL REPORTED GROSS RECEIPTS	TAXABLE GROSS RECEIPTS	REPORTED TAX DUE
0100 AGRI	AGRICULTURAL PRODUCTION Tot. Agriculture				
1500 1610 1620 1700 CONS	GENERAL BUILDING CONTRACTORS HIGHWAY CONTRACTORS Non-Building Heavy Contractors, Except Highway Special Trade Contractors Tot. Contract Construction	19 31	187,546 524,479	144,363 473,732	9,254.76 29,271.45
2000 3600 3700 3900 MFG-	FOOD AND KINDRED PRODUCTS, EXCEPT MEAT PRODUCTS ELECTRICAL MACHINERY,EQUIPMENT AND SUPPLIES TRANSPORTATION EQUIPMENT MISCELLANEOUS MANUFACTURING TOT. MANUFACTURING	7 12	221,056 505,388	3, 101 15, 185	199.62 977.54
4100 4200 4810 4830 4900 4920 TCU-	LOCAL AND HIGHWAY PASSENGER TRANSPORTATION MOTOR FREIGHT TRANS., WAREHOUSING, TRANS. SERVICES TELEPHONE AND TELEGRAPH COMMUNICATIONS RADIO AND TELEVISION BROADCASTING ELECTRIC WATER AND SANITARY SERVICE UTILITIES GAS UTILITIES TOT. TRANSPORTATION, COMMUNICATIONS AND UTILITIES	3 9 63 5 8 3 91	31,538 50,318 287,246 101,485 448,181 190,234 1,109,002	5,497 13,469 278,850 89,199 400,848 165,641 953,503	332.28 859.19 17,373.39 5,742.15 24,854.81 10,632.82 59,794.64
5020 5070 5080 5090 5092 WHSL	DRUGS, CHEMICALS AND ALLIED PRODUCTS HARDWARE, PLUMBING AND HEATING EQUIP. AND SUPPLIES MACHINERY, EQUIPMENT AND SUPPLIES MISCELLANEOUS WHOLESALERS PETROLEUM AND PETROLEUM PRODUCTS TOT. WHOLESALE TRADE	5 15 4 29	0 8 , 109 354 , 467 368 , 65 1	0 1,954 345,998 350,179	0.00 118.31 21,924.81 22,181.12
5200 5251 5252 5300 5310 5510 5540 5599 5600 5700 5800 5800 5813	BUILDING MATERIALS HARDWARE STORES FARM EQUIPMENT DEALERS GENERAL MERCHANDISE, EXCEPT DEPARTMENT STORES DEPARTMENT STORES RETAIL FOOD STORES MOTOR VEHICLE DEALERS GASOLINE SERVICE STATIONS MISCELLANEOUS VEHICLE AND AUTO ACCESSORY DEALERS APPAREL AND ACCESSORY STORES FURNITURE, HOME FURNISHINGS AND APPLIANCE STORES EATING AND DRINKING PLACES LIQUOR DISPENSERS - BY THE DRINK	10 5 18 3 10 5 6 14 6	214,467 318,505 1,301,942 92,593 711,556 111,519 19,092 511,996 47,904	192,950 315,142 1,198,505 63,903 307,944 58,023 19,092 509,958 47,904	12,411.72 20,286.84 77,153.75 4,113.73 19,750.64 3,735.23 1,229.06 32,828.54 3,066.78



## TAXATION AND REVENUE DEPARTMENT STATE OF NEW MEXICO COMBINED REVENUE SYSTEM

PAGE 51 RUN DATE: 03/11/99 RUN NUMBER: 340.00

\* MONTHLY \*

ANALYSIS OF GROSS RECEIPTS TAX BY STANDARD INDUSTRIAL CLASSIFICATION

\* EDITED \*

## BUSINESS ACTIVITY REPORTED IN FEBRUARY, 1999

LOCATION : 10-000 QUAY COUNTY

SIC CODE		NO. TAX RETURNS	TOTAL REPORTED Gross receipts	TAXABLE GROSS RECEIPTS	REPORTED TAX DUE
5910 5990 RETL	DRUG AND PROPRIETARY STORES MISCELLANEOUS RETAILERS Tot. Retail trade	87 171	368,434 3,928,999	150,028 2,994,914	9,341.19 192,380.55
6000 6120	BANKS SAVINGS AND LOAN ASSOCIATIONS	4	45,576	43,545	2,803.21
6200 6300 6510	SECUTY. AND COMDTY. BROKERS, DELRS., EXCGS., SERV. INSURANCE AGENTS. CARRIERS. BROKERS AND SERVICES	3	61,425	1,490	95.92
FIRE	REAL EST. OPER-LÉSR-AGT., ÉTC., AND TITLE ABSTRACT Tot. Finance, insurance and real estate	11	136, 181	74,215	4,777.60
7000 7200	HOTELS, MOTELS, TRAILER PARKS AND OTHER LODGING PERSONAL SERVICES	26 18	304,201 80,638	293,705 80,578	18,907.24 5,187.19
7300	MISCELLANEOUS BUSINESS SERVICES	27	137,953	114,668	7,302.97
7500	AUTOMOBILE RENTAL, REPAIR AND OTHER SERVICES	11	124,025	109,618	6,671.94
7600 7800 7900	MISCELLANEOUS REPAIR SERVICES Motion Picture Theaters and Production Amusement and Recreation Services	8	96,981	88,993	5,554.04
8010 8060	PHYSICIANS, DENTISTS AND OTHERS HOSPITALS AND OTHER HEALTH SERVICES	15	203,750	194,448	12,517.59
8 100 8200 8600	LEGAL SERVICES EDUCATIONAL SERVICES NONPROFIT MEMBERSHIP ORGANIZATIONS	6	17,222	17 , 222	1,108.69
8900	MISCELLANEOUS SERVICES	81	365,662	350,943	22,570.77
8910	ENGINEERING AND ARCHITECTURAL SERVICES	3	43,038	43,038	2,755.46
SERV	TOT. SERVICES	203	1,593,841	1,488,908	95, 170. 15
9999	NONCLASSIFIABLE ESTABLISHMENTS - (SERVICES)				
тот-	TOTAL FOR ALL INDUSTRIES IN THIS LOCATION	552	8,232,817	6,353,102	404,711.08
TEL-	INTERSTATE TELECOMMUNICATIONS	37	55,590	55,588	2,362.48

### TAXATION AND REVENUE DEPARTMENT State of New Mexico Combined Revenue System Analysis of Gross Receipts Tax by Standard Industrial Classification

\* MONTHLY \* \* EDITED \*

### BUSINESS ACTIVITY REPORTED IN FEBRUARY, 1999

LOCATION : 17-000 RID ARRIBA COUNTY

SIC CODE		NO. TAX RETURNS	TOTAL REPORTED GROSS RECEIPTS	TAXABLE GROSS RECEIPTS	REPORTED TAX DUE
0100 0800 AGRI	AGRICULTURAL PRODUCTION Forestry and fisheries Tot. Agriculture	11	171,537	44,836	2,659.87
1389 Mine	OIL AND GAS FIELD SERVICES, EXCEPT DRILLING Tot. Mining	11 11	2 , 538 , 305 2 , 538 , 305	2 , 538 , 305 2 , 538 , 305	142,779.66 142,779.66
1500 1610 1620 1700 CONS	GENERAL BUILDING CONTRACTORS HIGHWAY CONTRACTORS Non-Building Heavy Contractors, Except Highway Special Trade Contractors Tot. Contract Construction	63 5 6 88 162	1,373,784 48,236 578,765 1,723,608 3,724,393	1,247,895 5,586 577,925 1,030,980 2,862,386	72,175.17 314.21 32,508.28 59,449.08 164,446.74
2000 2300 2400 2700 3200 3400 3600 3700	FOOD AND KINDRED PRODUCTS, EXCEPT MEAT PRODUCTS APPAREL AND TEXTILE MILL PRODUCTS LUMBER, WOOD AND PAPER PRODUCTS PRINTING AND PUBLISHING STONE, CLAY, GLASS, AND CONCRETE PRODUCTS PRIMARY METAL INDUST., FABRICATED METAL PRODUCTS ELECTRICAL MACHINERY, EQUIPMENT AND SUPPLIES TRANSPORTATION EQUIPMENT	8 3 5 6		19,334 62,654 5,238 9,320	1,148.48 3,876.71 279.51 537.20
3900 MFG-	MISCELLANEOUS MANUFACTURING TOT. MANUFACTURING	16 45	145,104 376,419	4,342 108,551	245.42 6,540.44
4000 4100 4200 4600	RAILROAD TRANSPORTATION LOCAL AND HIGHWAY PASSENGER TRANSPORTATION MOTOR FREIGHT TRANS., WAREHOUSING, TRANS. SERVICES PIPELINE TRANSPORTATION	6 12	47,012 32,511	47,012 8,460	2,690.42 507.36
4810 4830 4900 4920 TCU-	TELEPHONE AND TELEGRAPH COMMUNICATIONS Radio and television broadcasting Electric water and sanitary service utilities GAS utilities	47 14 3 86	962,107 1,996,225 621,555 2,755	1,615,973 439,862	93,796.66 25,845.08
5010 5020 5040 5070 5080 5090 5092 WHSL	TOT. TRANSPORTATION, COMMUNICATIONS AND UTILITIES MOTOR VEHICLES AND AUTOMOTIVE EQUIPMENT DRUGS, CHEMICALS AND ALLIED PRODUCTS GROCERIES AND RELATED PRODUCTS HARDWARE, PLUMBING AND HEATING EQUIP. AND SUPPLIES MACHINERY, EQUIPMENT AND SUPPLIES MISCELLANEOUS WHOLESALERS PETROLEUM AND PETROLEUM PRODUCTS TOT. WHOLESALE TRADE	4 47 3 59	3,758,837 6,934 1,229,359 283,512 1,526,408	6,849	401.12 5,080.45 13,757.17 19,399.21
			,,,,,,,,,,,,,,,,,,,,,,,,,,,,,,,,,,,,,,,	010,170	10,000,21

5200 BUILDING MATERIALS



### TAXATION AND REVENUE DEPARTMENT STATE OF NEW MEXICO COMBINED REVENUE SYSTEM ANALYSIS OF GROSS RECEIPTS TAX BY STANDARD INDUSTRIAL CLASSIFICATION

PAGE 53 RUN DATE: 03/11/99 RUN NUMBER: 340.00

\* MONTHLY \* \* EDITED \*

### BUSINESS ACTIVITY REPORTED IN FEBRUARY, 1999

LOCATION : 17-000 RID ARRIBA COUNTY

SIC CODE		NO. TAX RETURNS	TOTAL REPORTED GROSS RECEIPTS	TAXABLE GROSS RECEIPTS	REPORTED TAX DUE
5300 5310 5400 5540 5592	GENERAL MERCHANDISE, EXCEPT DEPARTMENT STORES DEPARTMENT STORES RETAIL FOOD STORES GASOLINE SERVICE STATIONS MOBILE HOME DEALERS	21 4 12 7	,	380,362 1,039 2,460,349 132,297	
5599 5600 5700 5800 5813 5910 5920 5990 RETL	MISCELLANEOUS VEHICLE AND AUTO ACCESSORY DEALERS APPAREL AND ACCESSORY STORES FURNITURE, HOME FURNISHINGS AND APPLIANCE STORES EATING AND DRINKING PLACES LIQUOR DISPENSERS - BY THE DRINK DRUG AND PROPRIETARY STORES PACKAGE LIQUOR STORES MISCELLANEOUS RETAILERS TOT. RETAIL TRADE	3 5 26 9 3 3 135 235	107,029 67,040 8,939 102,144 1,086,495 17,618 2,080,6618 7,743,970	87,291 67,040 8,939 424,033 102,144 635,664 17,618 1,863,178 6,406,530	5,331.91 4,143.80 546.56 26,146.35 6,049.01 39,331.70 996.66 114,103.36 393,611.76
6000 6100 6200 6300 6510	BANKS CREDIT AGENCIES, EXCEPT BANKS AND S-AND-L ASSOC. SECUTY. AND COMDTY. BROKERS, DELRS., EXCGS., SERV. INSURANCE AGENTS, CARRIERS, BROKERS AND SERVICES REAL EST. OPER-LESR-AGT., ETC., AND TITLE ABSTRACT	233 3 3 17	54,993	54,501	
6700 FIRE	HOLDING AND OTHER INVESTMENT COMPANIES Tot. Finance, insurance and real estate	27	598,600	556,526	
7000 7200 7300 7500 7600	MISCELLANEOUS BUSINESS SERVICES Automobile Rental, repair and other services Miscellaneous Repair Services	15 31 35 16 9	41,792 99,190 1,482,918 51,714 24,588	26,482 99,093 1,307,791 50,725 12,230	1,549.84 5,976.11 74,681.48 3,027.54 726.24
7800 7900 8010 8060 8100 8600	MOTION PICTURE THEATERS AND PRODUCTION AMUSEMENT AND RECREATION SERVICES PHYSICIANS, DENTISTS AND OTHERS HOSPITALS AND OTHER HEALTH SERVICES LEGAL SERVICES NONPROFIT MEMBERSHIP ORGANIZATIONS	6 25 16 9	42,948 346,650 846,402 122,894	32,734 335,094 828,914 119,428	1,983.56 20,699.81 48,759.12 7,381.63
8900 8910 SERV	MISCELLANEOUS SERVICES Engineering and architectural services Tot. Services	166 6 337	1,893,568 138,272 5,095,106	1, 588, 824 133, 088 4, 537, 396	92,906.52 7,486.23 265,346.41
9300 9393 GOVT	LOCAL GOVERNMENT - COUNTIES LOCAL GOVERNMENT - MUNICIPALITIES TOT. GOVERNMENT	3	239,454	238,539	12 417 62
9999	NONCLASSIFIABLE ESTABLISHMENTS - (SERVICES)	6	239,454 317,736	293,182	13,417.83 16,510.38

#### TAXATION AND REVENUE DEPARTMENT State of New Mexico Combined Revenue System

PAGE 54 RUN DATE: 03/11/99 RUN NUMBER: 340.00

COMBINED REVENUE SYSTEM ANALYSIS OF GROSS RECEIPTS TAX BY STANDARD INDUSTRIAL CLASSIFICATION

\* MONTHLY \* \* EDITED \*

## BUSINESS ACTIVITY REPORTED IN FEBRUARY, 1999

LOCATION : 17-000 RIO ARRIBA COUNTY

SIC CODE		NO. TAX Returns	TOTAL REPORTED GROSS RECEIPTS	TAXABLE GROSS RECEIPTS	REPORTED TAX DUE
TOT-	TOTAL FOR ALL INDUSTRIES IN THIS LOCATION	982	26,090,765	21,004,505	1 , 239 , 359 . 35
TEL-	INTERSTATE TELECOMMUNICATIONS	29	21,300	21,300	905.28



5510

MOTOR VEHICLE DEALERS

TAXATION AND REVENUE DEPARTMENT STATE OF NEW MEXICO COMBINED REVENUE SYSTEM ANALYSIS OF GROSS RECEIPTS TAX BY STANDARD INDUSTRIAL CLASSIFICATION

PAGE 55 RUN DATE: 03/11/99 RUN NUMBER: 340.00

REPORTED

10.312.77

48.148.93

7,245.14

1.535.53

17,860.15

56.046.11

13,071.90

598.21-

330.34

2,755.59

2,665.60

5,269.82

7,609.61

78,144.84

2,925

7,695

ž

147.13

174.30

101,485.48

TAX DUE

\* MONTHLY \*

#### \* EDITED \*

#### BUSINESS ACTIVITY REPORTED IN EERDUARY 4000

	BUSINESS ACTIVITY F	REPORTED IN	FEBRUARY, 1999	
LOCATI	ON : 11-000 ROOSEVELT COUNTY			
SIC CODE		NO. TAX RETURNS	TOTAL REPORTED GROSS RECEIPTS	
1389 MINE	OIL AND GAS FIELD SERVICES, EXCEPT DRILLING Tot. Mining			
1500 1610 1620 1700 CONS	GENERAL BUILDING CONTRACTORS Highway contractors Non-Building Heavy contractors, except Highway Special Trade contractors Tot. Contract construction	31 58		168 , 101 860 , 515
2000 2400 2800 3200 3600 3700 3900 MFG-	FOOD AND KINDRED PRODUCTS, EXCEPT MEAT PRODUCTS LUMBER, WOOD AND PAPER PRODUCTS CHEMICALS AND ALLIED PRODUCTS STONE, CLAY, GLASS, AND CONCRETE PRODUCTS ELECTRICAL MACHINERY,EQUIPMENT AND SUPPLIES TRANSPORTATION EQUIPMENT MISCELLANEOUS MANUFACTURING TOT. MANUFACTURING			
4000 4100 4200 4810 4830	RAILROAD TRANSPORTATION LOCAL AND HIGHWAY PASSENGER TRANSPORTATION MOTOR FREIGHT TRANS., WAREHOUSING, TRANS. SERVICES TELEPHONE AND TELEGRAPH COMMUNICATIONS RADIO AND TELEVISION BROADCASTING	57	387,618 298,060	28,737 297,239
4900 4920 TCU-	ELECTRIC WATER AND SANITARY SERVICE UTILITIES GAS UTILITIES TOT. TRANSPORTATION, COMMUNICATIONS AND UTILITIES	10 5 100	1,126,263 271,290 2,297,546	975,041 218,435 1,733,768
5010 5020 5040 5070 5080	MOTOR VEHICLES AND AUTOMOTIVE EQUIPMENT DRUGS, CHEMICALS AND ALLIED PRODUCTS GROCERIES AND RELATED PRODUCTS HARDWARE, PLUMBING AND HEATING EQUIP. AND SUPPLIES MACHINERY, EQUIPMENT AND SUPPLIES	4	9,668- 6 814	9,668-
5090 5092 WHSL	MISCELLANEOUS WHOLESALERS PETROLEUM AND PETROLEUM PRODUCTS TOT. WHOLESALE TRADE	28 3	62,877	5,339 47,370 45,711
5200 5251 5252	BUILDING MATERIALS HARDWARE STORES FARM EQUIPMENT DEALERS	45	110,521	90,725
5300 5310 5400	GENERAL MERCHANDISE, EXCEPT DEPARTMENT STORES DEPARTMENT STORES RETAIL FOOD STORES	11 3 8	124,580 2,651 1,458,404	123,687 2,651 1,263,796
5510	MOTOR VEHICLE DEALERS	š	1,400,404	1,200,790

\* MONTHLY \*

\* EDITED \*

## BUSINESS ACTIVITY REPORTED IN FEBRUARY, 1999

### LOCATION : 11-000 ROOSEVELT COUNTY

SIC CODE		NO. TAX RETURNS	TOTAL REPORTED GROSS RECEIPTS	TAXABLE GROSS RECEIPTS	REPORTED TAX DUE
5540 5599	GASOLINE SERVICE STATIONS Miscellaneous vehicle and auto accessory dealers	5	620,168	299,419	18,503.08
5600	APPAREL AND ACCESSORY STORES	4	94,050	94,050	5,817.90
5700	FURNITURE, HOME FURNISHINGS AND APPLIANCE STORES	6	164,482	163,968	10, 129.46
5800 5813 5910 5920	EATING AND DRINKING PLACES Liquor dispensers - by the drink Drug and proprietary stores Package liquor stores	11	504,736	501,978	31,057.42
5990	MISCELLANEOUS RETAILERS	101	2,266,296	2,011,555	124,376.57
RETL	TOT. RETAIL TRADE	164	5,625,230	4,717,958	291,666.57
6000 6100 6120	BANKS CREDIT AGENCIES, EXCEPT BANKS AND S-AND-L ASSOC. Savings and loan Associations	3	104,847	92,549	5,726.49
6200 6300	SECUTY. AND COMDTY. BROKERS, DELRS., EXCGS., SERV. INSURANCE AGENTS, CARRIERS, BROKERS AND SERVICES	3	85,886	11,721	725.25
6510	REAL EST. OPER-LESR-AGT., ETC., AND TITLE ABSTRACT	12	16,327	8,711	508.89
FIRE	TOT. FINANCE, INSURANCE AND REAL ESTATE	23	215,528	121,449	7,484.57
7000	HOTELS, MOTELS, TRAILER PARKS AND OTHER LODGING				
7200	PERSONAL SERVICES	26	76,134	55,815	3,447.50
7300	MISCELLANEOUS BUSINESS SERVICES	31	180,586	131,413	8,067.11
7500	AUTOMOBILE RENTAL, REPAIR AND OTHER SERVICES	10	46,012	41,235	2,551.40
7600 7800	MISCELLANEOUS REPAIR SERVICES Motion Picture Theaters and Production	11	124,998	122,132	7,307.96
7900	AMUSEMENT AND RECREATION SERVICES	3	3,749	3,749	231.99
8010	PHYSICIANS, DENTISTS AND OTHERS	3 7	176,232	149,896	9.274.80
8060	HOSPITALS AND OTHER HEALTH SERVICES	3	20,945	20,945	1,296.00
8100	LEGAL SERVICES				· · · · · · · · · · · · · · · · · · ·
8600	NONPROFIT MEMBERSHIP ORGANIZATIONS				
8900	MISCELLANEOUS SERVICES	79	367,540	258,338	15,646.78
SERV	TOT. SERVICES	176	1,031,368	818,695	49,999.84
TOT-	TOTAL FOR ALL INDUSTRIES IN THIS LOCATION	582	14,307,401	8,387,329	506,521.63
TEL-	INTERSTATE TELECOMMUNICATIONS	39	80,067	80,063	3,402.69



. . . . . . . . .

TAXATION AND REVENUE DEPARTMENT STATE OF NEW MEXICO COMBINED REVENUE SYSTEM ANALYSIS OF GROSS RECEIPTS TAX BY STANDARD INDUSTRIAL CLASSIFICATION

PAGE 57 RUN DATE: 03/11/99 RUN NUMBER: 340.00

\* MONTHLY \* \* EDITED \*

-- ---

-----

## BUSINESS ACTIVITY REPORTED IN FEBRUARY, 1999

LOCATI	ON : 29-000 SANDOVAL COUNTY				
SIC		NO. TAX	TOTAL REPORTED	TAXABLE	REPORTED
CODE		RETURNS	GROSS RECEIPTS	GROSS RECEIPTS	TAX DUE
0100 0700 0800 AGRI	AGRICULTURAL PRODUCTION AGRICULTURAL SERVICES Forestry and fisheries Tot. Agriculture				
1094	URANIUM	0	31,086	18,148	1,047.80
1389	OIL AND GAS FIELD SERVICES, EXCEPT DRILLING		84,181	82,201	4,623.81
MINE	TOT. MINING		115,267	100,349	5,671.61
1500	GENERAL BUILDING CONTRACTORS	111	5,860,997	4,857,242	284,709.71
1610	HIGHWAY CONTRACTORS	8	657,967	623,095	37,680.04
1620	NON-BUILDING HEAVY CONTRACTORS, EXCEPT HIGHWAY	9	220,773	219,925	12,636.88
1700	SPECIAL TRADE CONTRACTORS	183	4,804,940	1,732,126	102,484.08
CONS	TOT. CONTRACT CONSTRUCTION	311	11,544,677	7,432,389	437,510.71
2400 2700 3200 3500 3500 3670 3800 3900 MFG-	LUMBER, WOOD AND PAPER PRODUCTS PRINTING AND PUBLISHING PETROLEUM REFINING AND RELATED INDUSTRIES STONE, CLAY, GLASS, AND CONCRETE PRODUCTS PRIMARY METAL INDUST., FABRICATED METAL PRODUCTS MACHINERY, EXCEPT ELECTRICAL ELECTRICAL MACHINERY, EQUIPMENT AND SUPPLIES ELECTRONIC COMPONENTS AND ACCESSORIES PROF., SCIENTIF., OPTIC., OTHER PRECIS. INSTRUMTS. MISCELLANEOUS MANUFACTURING TOT. MANUFACTURING	3 7 5 6 9 6 13 3 7 52 111	276,971 207,305 361,719 928,711 1,209,226 267,622 31,340 939,838 882,501 2,100,086 7,205,319	12,069 154,029 346,622 46,091 240,962 624- 30,020 5,336 598,250 301,045 1,733,799	682.03 9,519.22 21,306.99 2,844.71 14,821.84 3.79 1,851.24 304.92 34,125.84 18,280.88 103,741.46
4100 4200 4810 4830 4900 4920 TCU-	LOCAL AND HIGHWAY PASSENGER TRANSPORTATION MOTOR FREIGHT TRANS., WAREHOUSING, TRANS. SERVICES TELEPHONE AND TELEGRAPH COMMUNICATIONS RADIO AND TELEVISION BROADCASTING ELECTRIC WATER AND SANITARY SERVICE UTILITIES GAS UTILITIES TOT. TRANSPORTATION, COMMUNICATIONS AND UTILITIES	11 107 19 6 149	123,991 2,060,413 6,829,500 1,650,252 10,994,121	18,177 2,034,262 6,003,412 1,249,623 9,630,817	1,113.67 123,250.74 367,285.25 76,536.47 587,900.46
5010	MOTOR VEHICLES AND AUTOMOTIVE EQUIPMENT	3	162,880	89,146	5,515.90
5020	DRUGS, CHEMICALS AND ALLIED PRODUCTS	3	6,483	6,483	399.33
5040	GROCERIES AND RELATED PRODUCTS	10	97,452	5,151	302.63
5060	ELECTRICAL GOODS AND HOUSEHOLD APPLIANCES	3	712,546	257	15.88
5070	HARDWARE, PLUMBING AND HEATING EQUIP. AND SUPPLIES	12	220,254	20,861	1,290.50
5080	MACHINERY, EQUIPMENT AND SUPPLIES	11	66,376	55,185	3,409.70
5090	MISCELLANEOUS WHOLESALERS	83	2,043,532	395,199	24,186.60
5092	PETROLEUM AND PETROLEUM PRODUCTS	3	279,741	101,023	6,190.70
WHSL	TOT. WHOLESALE TRADE	128	3,589,264	673,304	41,311.24

### TAXATION AND REVENUE DEPARTMENT STATE OF NEW MEXICO COMBINED REVENUE SYSTEM ANALYSIS OF GROSS RECEIPTS TAX BY STANDARD INDUSTRIAL CLASSIFICATION

PAGE 58 RUN DATE: 03/11/99 RUN NUMBER: 340.00

\* MONTHLY \*

\* EDITED \*

## BUSINESS ACTIVITY REPORTED IN FEBRUARY, 1999

LOCATION : 29-000 SANDOVAL COUNTY

SIC CODE		NO. TAX RETURNS	TOTAL REPORTED GROSS RECEIPTS	TAXABLE GROSS RECEIPTS	REPORTED TAX DUE
5200	BUILDING MATERIALS				
5251	HARDWARE STORES				
5300	GENERAL MERCHANDISE, EXCEPT DEPARTMENT STORES	30	468,525	338,434	20,631.44
5310	DEPARTMENT STORES	5	1,035,408	965,726	59,741.03
5400	RETAIL FOOD STORES	27	4,903,131	4,572,355	282,359.74
5540 5599	GASOLINE SERVICE STATIONS Miscellaneous vehicle and auto accessory dealers	12	375,895 250,493	356,969 214 555	21,638.94 13,195.92
5600	APPAREL AND ACCESSORY STORES	9	16 376	16 376	1.002.61
5700	FURNITURE, HOME FURNISHINGS AND APPLIANCE STORES	6 9 4	16,376 19,531	214,555 16,376 17,990	1,108.21
5800	EATING AND DRINKING PLACES	38	1,495,171	1,491,368 297,079 982,296	91,473.07
5813	LIQUOR DISPENSERS - BY THE DRINK	11	300,117	297,079	18,302.77
5910	DRUG AND PROPRIETARY STORES	3	7,601,077	982,296	60,763.33
5920	PACKAGE LIQUOR STORES				
5990	MISCELLANEOUS RETAILERS	306	17, 183, 340	4,623,307 13,941,494	279,762.20
RETL	TOT. RETAIL TRADE	457	33,722,031	13,941,494	853,965.28
6000	BANKS	11	186.041	151 355	9,306.01
6100	CREDIT AGENCIES EXCEPT BANKS AND S-AND-L ASSOC.	6	97,934 29,997	97,916	5,998.94
6200	SECUTY, AND COMDTY, BROKERS, DELRS, EXCGS, SERV.	8	29,997	29,997	1,837,94
6300	CREDIT AGENCIES, EXCEPT BANKS AND S-AND-L ASSOC. SECUTY. AND COMDTY. BROKERS, DELRS., EXCGS., SERV. INSURANCE AGENTS, CARRIERS, BROKERS AND SERVICES REAL EST. OPER-LESR-AGT., ETC., AND TITLE ABSTRACT	4	76 569	151,355 97,916 29,997 8,798	544.20
6510	REAL EST. OPER-LESR-AGT., ETC., AND TITLE ABSTRACT REAL ESTATE SUBDIVIDERS AND DEVELOPERS HOLDING AND OTHER INVESTMENT COMPANIES TOT. FINANCE, INSURANCE AND REAL ESTATE	43	797,747	605.303	36,858.43
6550	REAL ESTATE SUBDIVIDERS AND DEVELOPERS	6	2,167,859 31,002 3,387,151	1,966,159	121,503.13
6700	HOLDING AND OTHER INVESTMENT COMPANIES	3	31,002	31,002	1,918.26
FIRE	TOT. FINANCE, INSURANCE AND REAL ESTATE	81	3,387,151	2,890,530	177,966.91
7000	HOTELS, MOTELS, TRAILER PARKS AND OTHER LODGING	9	64,084	62,104	3,783.60
7200	PERSONAL SERVICES	81	478 434	475 047	29,310.36
7300	MISCELLANEOUS BUSINESS SERVICES	179	3,578,110	2,472,631	150, 162, 17
7391	COMMERCIAL RESEARCH AND DEVELOPMENT LABORATORIES			, ,	
7500	AUTOMOBILE RENTAL, REPAIR AND OTHER SERVICES	37 19	574,546	535,744	33,058.38
7600	MISCELLANEOUS REPAIR SERVICES	19	115,183	61,728	3,762.16
7800	MOTION PICTURE THEATERS AND PRODUCTION		40.045	40.047	0 004 50
7900	AMUSEMENT AND RECREATION SERVICES	4	49,047	49,047 548,381 526,247 142,138	3,034.59
8010	PHYSICIANS, DENTISTS AND OTHERS	39 18	548,495	548,381	33,922.05
8060 8100	HOSPITALS AND OTHER HEALTH SERVICES Legal services	14	142 128	142 138	32,541.67 8,636.86
8200	EDUCATIONAL SERVICES	4	46 702	3 051	183.14
8600	NONPROFIT MEMBERSHIP ORGANIZATIONS	ē	582,508 142,138 46,702 46,599	526,247 142,138 3,051 415	25.65
8900	MISCELLANEOUS SERVICES	301	3,597,821	2.139.834	129,447.62
8910	ENGINEERING AND ARCHITECTURAL SERVICES	16	582,263	2,139,834 540,353	32,149.01
SERV	TOT. SERVICES	730	10,465,333	7,558,565	460, 130.33

9393 LOCAL GOVERNMENT - MUNICIPALITIES

GOVT TOT. GOVERNMENT



### TAXATION AND REVENUE DEPARTMENT STATE OF NEW MEXICO COMBINED REVENUE SYSTEM ANALYSIS OF GROSS RECEIPTS TAX BY STANDARD INDUSTRIAL CLASSIFICATION \* MONTHLY \*

PAGE 59 RUN DATE: 03/11/99 RUN NUMBER: 340.00

\* EDITED \*

## BUSINESS ACTIVITY REPORTED IN FEBRUARY, 1999

LOCATION : 29-000 SANDOVAL COUNTY

SIC CODE		NO. TAX RETURNS	TOTAL REPORTED GROSS RECEIPTS	TAXABLE GROSS RECEIPTS	REPORTED TAX DUE
9999	NONCLASSIFIABLE ESTABLISHMENTS - (SERVICES)				
TOT-	TOTAL FOR ALL INDUSTRIES IN THIS LOCATION	1,983	81,073,506	43,992,142	2,670,067.49
TEL-	INTERSTATE TELECOMMUNICATIONS	71	346,498	346,494	14,726.00

PAGE 60 RUN DATE: 03/11/99 RUN NUMBER: 340.00

\* MONTHLY \* \* EDITED \*

## BUSINESS ACTIVITY REPORTED IN FEBRUARY, 1999

LOCATION : 16-000 SAN JUAN COUNTY

SIC CODE		NO. TAX RETURNS	TOTAL REPORTED Gross receipts	TAXABLE GROSS RECEIPTS	REPORTED TAX DUE
0100	AGRICULTURAL PRODUCTION	8	127 919	54 474	3,094,95
0700	AGRICULTURAL SERVICES	6	127,919 255,142 383,062	54,474 255,142 309,616	15,071.14
AGRI		14	200,142	200, 646	19,071.14
AGRI	TOT. AGRICULTURE	14	383,082	309,616	18,166.09
1200	COAL				
1381	ATL AND GAS WELL DETLITING	6	538.043	531.040	29,956.14
1389	OIL AND GAS FIELD SERVICES, EXCEPT DRILLING	81	12 887 403	531,040 12,114,507	699,260.52
1400	NONMETALLIC MINERALS, EXCEPT FUELS AND POTASH	•	12,001,400		000,200.02
MINE	TOT. MINING	92	42,094,568	41,313,169	2,341,770.37
			42,004,000	41,010,100	2,041,770.07
1500	GENERAL BUILDING CONTRACTORS	101	4, 194, 032	3,322,760	193,386.49
1610	HIGHWAY CONTRACTORS				
1620	NON-BUILDING HEAVY CONTRACTORS, EXCEPT HIGHWAY				
1700	SPECIAL TRADE CONTRACTORS	169	8.142.558	5,810,241	331,716.72
CONS	TOT. CONTRACT CONSTRUCTION	288	13,764,899	5,810,241 10,457,202	599,777.16
			,,	,	,
2000	FOOD AND KINDRED PRODUCTS, EXCEPT MEAT PRODUCTS	5	159,023	97,428	5,669,47
2300	APPAREL AND TEXTILE MILL PRODUCTS	-	,	•••,•==	-,
2400	LUMBER, WOOD AND PAPER PRODUCTS				
2700	PRINTING AND PUBLISHING	4	601,058	480,749	28,544.50
2800		•			
2900	CHEMICALS AND ALLIED PRODUCTS PETROLEUM REFINING AND RELATED INDUSTRIES STONE, CLAY, GLASS, AND CONCRETE PRODUCTS PRIMARY METAL INDUST., FABRICATED METAL PRODUCTS MACHINERY FXCEPT FLECTRICAL	15	1 988 404	1,812,026 70,788 78,445 93,828 70,552	105,471,36
3200	STONE CLAY CLASS AND CONCRETE DODUCTS	10	184 810	70 788	4,156.02
3400	DETMARY METAL INDUST EARRICATED METAL RECOURTS	10	142 796	79 445	4,1533.68
3500	PRIMARI METAL INDUST., FADRICATED METAL PRODUCTS		145,780	70,445	4,000.00
		5	185,510 80,041	33,020 70 EE0	5,571.05
3600	ELECTRICAL MACHINERY, EQUIPMENT AND SUPPLIES	8	80,041	70,552	4,193.99
3670	ELECTRONIC COMPONENTS AND ACCESSORIES				
3700	TRANSPORTATION EQUIPMENT	4		16 , 207 165 , 557 2 , 931 , 345	976.87
3900	MISCELLANEOUS MANUFACTURING	36	403,232	165,557	9,622.45
MFG-	TOT. MANUFACTURING	98	3,876,199	2,931,345	171,397.44
4100	LOCAL AND HIGHWAY PASSENGER TRANSPORTATION				
4200	MOTOR FREIGHT TRANS., WAREHOUSING, TRANS. SERVICES	52	2,073,757	728,313	41,285.26
4500	AIR TRANSPORTATION	51	2,010,101	720,010	41,200.20
4810	TELEPHONE AND TELEGRAPH COMMUNICATIONS	96	3,087,347	3,043,992	178,983.45
4830	RADIO AND TELEVISION BROADCASTING	5			
	ELECTRIC WATER AND SANITARY SERVICE UTILITIES	3	298,376	175,269	10,406.58
4900	ELECTRIC WATER AND SANITARY SERVICE UTILITIES	13	1,103,837 1,876,072 8,640,276	992,130 1,642,842 6,783,433	56,652.92
4920	GAS UTILITIES	5	1,8/6,0/2	1,642,842	96,690.34
TCU-	TOT. TRANSPORTATION, COMMUNICATIONS AND UTILITIES	174	8,640,276	6,783,433	395 , 356 . 75
5010	MOTOR VEHICLES AND AUTOMOTIVE EQUIPMENT Drugs, Chemicals and Allied Products Groceries and Related Products Electrical Goods and Household Appliances	7	513,839	224 177	13,312.02
5020	DRUGS, CHEMICALS AND ALLIED PRODUCTS	ś	145 968	143 993	8,113.03
5040	GROCERIES AND RELATED PRODUCTS	11	638 652	130 497	7,902.45
5060	ELECTRICAL GOODS AND HOUSEHOLD APPLIANCES	19	1 487 032	224 , 177 143 , 993 130 , 497 635 , 005	37,690.97
5060	ELECTRICAL GUUDS AND HUDSEHOLD AFFLIANCES	10	1,407,032	035,005	37,030.37



TAXATION AND REVENUE DEPARTMENT STATE OF NEW MEXICO COMBINED REVENUE SYSTEM ANALYSIS OF GROSS RECEIPTS TAX BY STANDARD INDUSTRIAL CLASSIFICATION PAGE 61 RUN DATE: 03/11/99 RUN NUMBER: 340.00

\* MONTHLY \* \* EDITED \*

## BUSINESS ACTIVITY REPORTED IN FEBRUARY, 1999

LOCATION : 16-000 SAN JUAN COUNTY

SIC		NO. TAX	TOTAL REPORTED	TAXABLE GROSS RECEIPTS	REPORTED
CODE		RETURNS	GROSS RECEIPTS	GRUSS RECEIPTS	TAX DUE
5070	HARDWARE, PLUMBING AND HEATING EQUIP. AND SUPPLIES	7	508,835	268,101 2,376,440 1,412,733 1,323,344 6,514,290	15,917.55
5080	MACHINERY, EQUIPMENT AND SUPPLIES	26	3,576,485	2 376 440	140,895.74
5090	MISCELLANEOUS WHOLESALERS	108	B1 240 929	1 412 722	82,564.72
5092	PETROLEUM AND PETROLEUM PRODUCTS	14	61,240,929 18,360,557 86,472,297	1,412,733	02,004.72 70,044.00
			18,300,557	1,323,344	79,844.38
WHSL	TOT. WHOLESALE TRADE	196	80,472,297	6,514,290	386,240.86
5200	BUILDING MATERIALS HARDWARE STORES FARM EQUIPMENT DEALERS GENERAL MERCHANDISE, EXCEPT DEPARTMENT STORES DEPARTMENT STORES	13	1,881,532	773,391 74,820 62,067 1,058,408 3,591,035 8,826,947 753,954 1,738,700 1,174,004 1,598,076 911,853 945,852 2,823,447 772,611 1,162,778 19,476,719 45,744,663	46.076.24
5251	HARDWARE STORES	4	118,270	74,820	4,442,43
5252	FARM EQUIPMENT DEALERS	3	227 429	62 067	3 491 29
5300	GENERAL MERCHANDISE EXCEPT DEPARTMENT STORES	37	1 297 586	1 058 408	62 107 78
5310	DEDADTMENT STOPES	Ğ	3 777 808	3 591 035	212 219 47
5400	DEFATIMENT STORES	25	3,777,808	3,331,033 9,906,047	213,210.47
5510	RETAIL FOOD STORES RETAIL FOOD STORES MOTOR VEHICLE DEALERS GASOLINE SERVICE STATIONS MOBILE HOME DEALERS MISCELLANEOUS VEHICLE AND AUTO ACCESSORY DEALERS APPAREL AND ACCESSORY STORES	35	1 048 050	0,020,34/	527,630.71
	MUTUR VEHICLE DEALERS	9	1,240,952	/53,954	44,752.64
5540	GASULINE SERVICE STATIONS	12	1,938,291	1,738,700	101,076.15
5592	MOBILE HOME DEALERS	12	2,327,556	1,174,004	69 <i>,</i> 489.03
5599	MISCELLANEOUS VEHICLE AND AUTO ACCESSORY DEALERS	31 29	2,036,420	1,598,076	94,659.57
5600	APPAREL AND ACCESSORY STORES	29	922,204	911,853	54,135.32
5700	FURNITURE. HOME FURNISHINGS AND APPLIANCE STORES	21 68	956,733	945,852	56, 129, 05
5800	EATING AND DRINKING PLACES	68	2,988,481	2.823.447	167,762,15
5813	LIQUOR DISPENSERS - BY THE DRINK	13	776 177	772 611	45 219 17
5910	DRUG AND PROPRIFTARY STORES		1 976 997	1 162 778	69 282 42
5990	MISCELLANEOUS DETAILEDS	422	22 758 566	10 476 710	1 161 040 39
RETL	TOT BETATI TRADE	735	EC 245 200	15,470,715 AE 744 660	1,151,540.30
REFE	APPAREL AND ACCESSORY STORES FURNITURE, HOME FURNISHINGS AND APPLIANCE STORES EATING AND DRINKING PLACES LIQUOR DISPENSERS - BY THE DRINK DRUG AND PROPRIETARY STORES MISCELLANEOUS RETAILERS TOT. RETAIL TRADE	/35	56,245,300	45,744,003	2,711,412.80
6000	BANKS	8	370.060	332.561	19.752.18
6100	CREDIT AGENCIES, EXCEPT BANKS AND S-AND-L ASSOC.	5	28.341	11,299	668.84
6200	SECUTY AND COMPTY BROKERS DELRS EXCGS SERV	10	301 510	178 974	10 626 56
6300	INSURANCE AGENTS CARRIERS BROKERS AND SERVICES	4	72 837	65 637	3 939 25
6510	PEAL EST ODED-1 ESD-ACT FTC AND TITLE ABSTRACT	<b>EA</b>	AAE 072	204 056	17 409 20
6550	REAL EST. UPER LESK AGE, ELC., AND TILLE ADSTRACT	37	440,072	234,330	17,490.39
6700	HOLDING AND OTHER INVESTMENT CONDANTES	3	220,390	03,039	3,791.01
	HOLDING AND UTHER INVESTMENT COMPANIES	3	358,381	341,641	20,284.94
FIRE	BANKS CREDIT AGENCIES, EXCEPT BANKS AND S-AND-L ASSOC. SECUTY. AND COMDTY. BROKERS, DELRS., EXCGS., SERV. INSURANCE AGENTS, CARRIERS, BROKERS AND SERVICES REAL EST. OPER-LESR-AGT., ETC., AND TITLE ABSTRACT REAL ESTATE SUBDIVIDERS AND DEVELOPERS HOLDING AND OTHER INVESTMENT COMPANIES TOT. FINANCE, INSURANCE AND REAL ESTATE	87	1,797,590	1,288,927	76,561.77
7000	HOTELS, MOTELS, TRAILER PARKS AND OTHER LODGING Personal services Miscellaneous business services	26	1,102,143 1,042,301 7,387,694	801,002 942,180 4,989,164	47.632.82
7200	PERSONAL SERVICES	176	1 042 301	942 180	55,795.39
7300	MISCELLANFOUS BUSINESS SERVICES	198	7 387 694	4 989 164	289,664.63
7391	COMPERIAL DESEARCH AND DEVELOPMENT LABORATORIES	150	7,007,004	4,000,104	283,004.05
7500	ALTOMOBILE RESTAND BEDATE AND OTHER SERVICES	70	4 014 065	1 570 617	00 445 04
	AUTOMOBILE RENIAL, REPAIR AND UTHER SERVICES	/8	4,214,965 2,644,971	1,573,617 1,441,714	93,445.94
7600	MISGELLANEUUS KEPAIK SEKVIGES	104	2,644,971	1,441,714	85,127.89
7800	MUTION PICTURE THEATERS AND PRODUCTION				
7900	AMUSEMENT AND RECREATION SERVICES	37	214,426	194,908	11,545.39
8010	PHYSICIANS, DENTISTS AND OTHERS	72	2,438,759	2,331,840	138,668.01
8060	HOSPITALS AND OTHER HEALTH SERVICES	26	3,374,932	2,431,888	144,551.41
8 100	PERSONAL SERVICES MISCELLANEOUS BUSINESS SERVICES COMMERCIAL RESEARCH AND DEVELOPMENT LABORATORIES AUTOMOBILE RENTAL, REPAIR AND OTHER SERVICES MISCELLANEOUS REPAIR SERVICES MOTION PICTURE THEATERS AND PRODUCTION AMUSEMENT AND RECREATION SERVICES PHYSICIANS, DENTISTS AND OTHERS HOSPITALS AND OTHER HEALTH SERVICES LEGAL SERVICES	35	481,939	194,908 2,331,840 2,431,888 471,391	27,973.95

PAGE 62 RUN DATE: 03/11/99 RUN NUMBER: 340.00

at the

\* MONTHLY \*

\* EDITED \*

## BUSINESS ACTIVITY REPORTED IN FEBRUARY, 1999

LOCATION : 16-000 SAN JUAN COUNTY

SIC CODE		NO. TAX RETURNS	TOTAL REPORTED Gross receipts	TAXABLE GROSS RECEIPTS	REPORTED TAX DUE
8200 8600 8900 8910 SERV	EDUCATIONAL SERVICES Nonprofit membership organizations Miscellaneous services Engineering and architectural services Tot. Services	6 4 342 33 1,138	43,901 37,568 11,319,156 1,139,484 35,849,796	43,901 29,734 8,719,137 979,157 25,345,848	2,602.64 1,709.37 500,909.11 56,657.36 1,479,809.21
9282 9393 GOVT	STATE GOVERNMENT - EDUCATIONAL INSTITUTIONS LOCAL GOVERNMENT - MUNICIPALITIES TOT. GOVERNMENT	6	5,452,193	4,653,376	268,857.51
9999	NONCLASSIFIABLE ESTABLISHMENTS - (SERVICES)	6	25,307	13,732	782.70
тот-	TOTAL FOR ALL INDUSTRIES IN THIS LOCATION	2,834	254,601,487	145,355,600	8,450,132.66
TEL-	INTERSTATE TELECOMMUNICATIONS	73	726,417	726 , 396	30,871.86



## TAXATION AND REVENUE DEPARTMENT STATE OF NEW MEXICO COMBINED REVENUE SYSTEM

\* MONTHLY \*

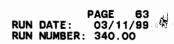
ANALYSIS OF GROSS RECEIPTS TAX BY STANDARD INDUSTRIAL CLASSIFICATION

\* EDITED \*

## BUSINESS ACTIVITY REPORTED IN FEBRUARY, 1999

LOCATION : 12-000 SAN MIGUEL COUNTY

SIC CODE		NO. TAX RETURNS	TOTAL REPORTED GROSS RECEIPTS	TAXABLE GROSS RECEIPTS	REPORTED TAX DUE
0100	AGRICULTURAL PRODUCTION				
0700	AGRICULTURAL SERVICES				
AGRI	TOT. AGRICULTURE	3	8,220	8,175	479.56
1500	GENERAL BUILDING CONTRACTORS	26	616,106	467 , 556	27,523.87
1610	HIGHWAY CONTRACTORS				
1620	NON-BUILDING HEAVY CONTRACTORS, EXCEPT HIGHWAY				
1700	SPECIAL TRADE CONTRACTORS	50	1,009,214	546, 193	33,676.59
CONS	TOT. CONTRACT CONSTRUCTION	81	1,793,718	1, 138, 764	68,467.55
2000	FOOD AND KINDRED PRODUCTS, EXCEPT MEAT PRODUCTS				
2400	LUMBER, WOOD AND PAPER PRODUCTS	3	134,897	2.357	138.44
2700	PRINTING AND PUBLISHING	7	215,513	175,015	11, 157. 17
2800	CHEMICALS AND ALLIED PRODUCTS		210,010	110,010	11,137.17
3600	ELECTRICAL MACHINERY, EQUIPMENT AND SUPPLIES	7	12,271	9,013	573.96
3700	TRANSPORTATION EQUIPMENT	•	12,271	0,010	575.30
3800	PROF., SCIENTIF., OPTIC., OTHER PRECIS. INSTRUMTS.				
3900	MISCELLANEOUS MANUFACTURING	16	49,816	14,662	898.69
MFG-	TOT. MANUFACTURING	38	749,777	226,230	14,351.02
			,		,
4100	LOCAL AND HIGHWAY PASSENGER TRANSPORTATION	6	41,608	36,270	2,158.85
4200	MOTOR FREIGHT TRANS., WAREHOUSING, TRANS. SERVICES	7	11,484	11,484	672 02
4810	TELEPHONE AND TELEGRAPH COMMUNICATIONS	57	624, 118	615,694	38,075.43
4830	RADIO AND TELEVISION BROADCASTING	5	186,465	615,694 182,956 1,290,799	38,075.43 11,663.47 80,065.96
4900	ELECTRIC WATER AND SANITARY SERVICE UTILITIES	10	1,701,928	1,290,799	80,065.96
TCU-	TOT. TRANSPORTATION, COMMUNICATIONS AND UTILITIES	10 85	2,565,604	2,137,203	132,637.69
5010	MOTOR VEHICLES AND AUTOMOTIVE EQUIPMENT				
5020	DRUGS, CHEMICALS AND ALLIED PRODUCTS				
5040	GROCERIES AND RELATED PRODUCTS	5 8	136,563	19,468	1,132.66
5070	GROCERIES AND RELATED PRODUCTS HARDWARE, PLUMBING AND HEATING EQUIP. AND SUPPLIES MACHINERY, EQUIPMENT AND SUPPLIES	8	0	19,468 O	0.00
5080	MACHINERY, EQUIPMENT AND SUPPLIES	5	4,637	4 , 099	259.38
5090	MISCELLANEOUS WHOLESALERS	31	1,006,287	4 , 099 62 , 267	3,899.05
5092	PETROLEUM AND PETROLEUM PRODUCTS				4
WHSL	TOT. WHOLESALE TRADE	53	1,164,641	88,377	5,453.24
5200	BUILDING MATERIALS	3	437,812	114,859	7,321,84
5251	HARDWARE STORES	3	535,806	320,887	20,456.53
5300	GENERAL MERCHANDISE, EXCEPT DEPARTMENT STORES	14	114,761	113 710	7,163.66
5310	DEPARTMENT STORES	5	125,903	113,710 119,818	7,638.16
5400	RETAIL FOOD STORES	19	1,946,126	1,464,402	93,265.01
5510	MOTOR VEHICLE DEALERS	3	141,623	51,369	3,274.76
5540	GASOLINE SERVICE STATIONS	5	67,293	67,293	
		-	,	.,	.,



### TAXATION AND REVENUE DEPARTMENT State of New Mexico

PAGE 64 RUN DATE: 03/11/99 RUN NUMBER: 340.00

## COMBINED REVENUE SYSTEM ANALYSIS OF GROSS RECEIPTS TAX BY STANDARD INDUSTRIAL CLASSIFICATION

\* MONTHLY \* \* EDITED \*

## BUSINESS ACTIVITY REPORTED IN FEBRUARY, 1999

LOCATION : 12-000 SAN MIGUEL COUNTY

SIC CODE		NO. TAX Returns	TOTAL REPORTED GROSS RECEIPTS	TAXABLE GROSS RECEIPTS	REPORTED TAX DUE
5592 5599 5600 5700 5800 5813 5910 5920 5990	MOBILE HOME DEALERS MISCELLANEOUS VEHICLE AND AUTO ACCESSORY DEALERS APPAREL AND ACCESSORY STORES FURNITURE, HOME FURNISHINGS AND APPLIANCE STORES EATING AND DRINKING PLACES LIQUOR DISPENSERS - BY THE DRINK DRUG AND PROPRIETARY STORES PACKAGE LIQUOR STORES MISCELLANEOUS RETAILERS	5 8 39 22 4 115	89,514 225,455 758,660 307,383 849,323 3,926,650	89,514 220,705 686,231 305,751 480,306 3,624,597	5,697.68 14,062.69 43,735.47 19,243.01 30,619.53 230,516.17
RETL	TOT, RETAIL TRADE	250	9,920,290	7,933,742	504,562.26
6000 6200	BANKS SECUTY. AND COMDTY. BROKERS, DELRS., EXCGS., SERV.	5	110,064	102,064	6,501.97
6300 6510 6550 6700	INSURANCE AGENTS, CARRIERS, BROKERS AND SERVICES REAL EST. OPER-LESR-AGT., ETC., AND TITLE ABSTRACT REAL ESTATE SUBDIVIDERS AND DEVELOPERS HOLDING AND OTHER INVESTMENT COMPANIES	25 3	185,424 4,237	159 , 569 4 , 237	9,619.27 246.25
FIRE	TOT. FINANCE, INSURANCE AND REAL ESTATE	37	538,745	467 , 456	29,218.60
7000 7200 7300	HOTELS, MOTELS, TRAILER PARKS AND OTHER LODGING PERSONAL SERVICES MISCELLANEOUS BUSINESS SERVICES	20 39 45	248,768 241,036 393,925	232,743 235,022 294,244	14,814.43 14,981.00 18,571.69
739 1 7500 7600	COMMERCIAL RESEARCH AND DEVELOPMENT LABORATORIES Automobile Rental, Repair and other services Miscellaneous Repair Services	53	1,253,787	198,633	12,408.10
7900 8010 8060 8100 8200	AMUSEMENT AND RECREATION SERVICES PHYSICIANS, DENTISTS AND OTHERS HOSPITALS AND OTHER HEALTH SERVICES LEGAL SERVICES EDUCATIONAL SERVICES	6 58 13 8	37,895 684,796 419,988 76,319	37,895 657,264 370,594 75,919	2,415.79 41,889.15 23,625.36 4,837.88
8600 8900	NONPROFIT MEMBERSHIP ORGANIZATIONS MISCELLANEOUS SERVICES	139	801,860	380,578	23,683.10
8910 SERV	ENGINEERING AND ARCHITECTURAL SERVICES TOT. SERVICES	135 5 391	91,201 4,324,704	43,295 2,585,393	2,752.06 163,753.02
9999	NONCLASSIFIABLE ESTABLISHMENTS - (SERVICES)	3	32,453	624	36.27
тот-	TOTAL FOR ALL INDUSTRIES IN THIS LOCATION	941	21,098,154	14,585,965	918,959.21
TEL-	INTERSTATE TELECOMMUNICATIONS	41	100,477	100,475	4,270.18



TAXATION AND REVENUE DEPARTMENT STATE OF NEW MEXICO COMBINED REVENUE SYSTEM ANALYSIS OF GROSS RECEIPTS TAX BY STANDARD INDUSTRIAL CLASSIFICATION PAGE 65 RUN DATE: 03/11/99 RUN NUMBER: 340.00

\* MONTHLY \* \* EDITED \*

## BUSINESS ACTIVITY REPORTED IN FEBRUARY, 1999

LOCATION : 01-000 SANTA FE COUNTY

SIC		NO. TAX	TOTAL REPORTED	TAXABLE	REPORTED
CODE		Returns	GROSS RECEIPTS	GROSS RECEIPTS	TAX DUE
0100	AGRICULTURAL PRODUCTION	3		5,644	324.54
0700	Agricultural services	26		459,945	28,056.94
AGRI	Tot. Agriculture	29		465,589	28,381.48
1381 Mine	OIL AND GAS WELL DRILLING Tot. Mining				
1500	GENERAL BUILDING CONTRACTORS	348	16,462,739	13,678,181	816,251.24
1610	HIGHWAY CONTRACTORS	10	1,547,831	1,403,458	86,529.68
1620	NON-BUILDING HEAVY CONTRACTORS, EXCEPT HIGHWAY	19	1,524,958	1,124,108	70,518.07
1700	SPECIAL TRADE CONTRACTORS	375	12,004,388	6,100,601	370,304.57
CONS	TOT. CONTRACT CONSTRUCTION	752	31,539,916	22,306,349	1,343,603.56
2000 2300 2400 2700 2900	FOOD AND KINDRED PRODUCTS, EXCEPT MEAT PRODUCTS APPAREL AND TEXTILE MILL PRODUCTS LUMBER, WOOD AND PAPER PRODUCTS PRINTING AND PUBLISHING PETROLEUM REFINING AND RELATED INDUSTRIES		1 , 437 , 896 250 , 114 1 , 903 , 655 1 , 725 , 840	127,175 99,762 392,961 1,115,981	7,972.98 6,266.96 24,604.87 70,159.15
3200 3400 3600 3670 3700	STONE, CLAY, GLASS, AND CONCRETE PRODUCTS PRIMARY METAL INDUST., FABRICATED METAL PRODUCTS ELECTRICAL MACHINERY,EQUIPMENT AND SUPPLIES ELECTRONIC COMPONENTS AND ACCESSORIES TRANSPORTATION FOULTMENT		178,119		
3800	PROF., SCIENTIF., OPTIC., OTHER PRECIS. INSTRUMTS.	5	67,233	31,414	1,965.17
3900	MISCELLANEOUS MANUFACTURING	184	3,926,832	973,725	59,303.90
MFG-	TOT. MANUFACTURING	299	11,411,193	3,471,060	216,041.36
4000 4100 4200 4500	RAILROAD TRANSPORTATION LOCAL AND HIGHWAY PASSENGER TRANSPORTATION MOTOR FREIGHT TRANS., WAREHOUSING, TRANS. SERVICES AIR TRANSPORTATION	6 21			4,454.29 5,726.97
4810	TELEPHONE AND TELEGRAPH COMMUNICATIONS	87	7,289,808	7,229,712	447,769.02
4830	RADIO AND TELEVISION BROADCASTING	8	771,065	761,464	47,444.17
4900	ELECTRIC WATER AND SANITARY SERVICE UTILITIES	17	8,256,464	7,204,232	442,446.46
4920	GAS UTILITIES	4	2,990,908	2,563,653	158,140.22
TCU-	TOT. TRANSPORTATION, COMMUNICATIONS AND UTILITIES	147	19,688,794	17,985,202	1,109,537.62
5010 5020 5040 5060 5070 5080 5090	MOTOR VEHICLES AND AUTOMOTIVE EQUIPMENT DRUGS, CHEMICALS AND ALLIED PRODUCTS GROCERIES AND RELATED PRODUCTS ELECTRICAL GOODS AND HOUSEHOLD APPLIANCES HARDWARE, PLUMBING AND HEATING EQUIP. AND SUPPLIES MACHINERY, EQUIPMENT AND SUPPLIES MISCELLANEOUS WHOLESALERS	7 3 20 5 15 13 223	419,312-		418.60- 204.30 25,193.03 18,261.34 21,958.79 107,575.40 72,528.02

PAGE 66 RUN DATE: 03/11/99 RUN NUMBER: 340.00

\* MONTHLY \*

\* EDITED \*

## BUSINESS ACTIVITY REPORTED IN FEBRUARY, 1999

## LOCATION : 01-000 SANTA FE COUNTY

SIC CODE		NO. TAX RETURNS	TOTAL REPORTED Gross receipts	TAXABLE GROSS RECEIPTS	REPORTED TAX DUE
5092	PETROLEUM AND PETROLEUM PRODUCTS	6	682.444	420,857	25,949.50
		292	682,444 22,986,668	420,857 4,339,231	271,251.78
5200	BUILDING MATERIALS HARDWARE STORES GENERAL MERCHANDISE, EXCEPT DEPARTMENT STORES DEPARTMENT STORES MOTOR VEHICLE DEALERS GASOLINE SERVICE STATIONS MOBILE HOME DEALERS MISCELLANEOUS VEHICLE AND AUTO ACCESSORY DEALERS APPAREL AND ACCESSORY STORES FURNITURE, HOME FURNISHINGS AND APPLIANCE STORES EATING AND DRINKING PLACES LIQUOR DISPENSERS - BY THE DRINK DRUG AND PROPRIETARY STORES PACKAGE LIQUOR STORES MISCELLANEOUS RETAILERS TOT. RETAIL TRADE	7	2,661,847	1,570,593	98,922.84
5251	HARDWARE STORES	6	737,380	436,939	27,581.76
5300	GENERAL MERCHANDISE, EXCEPT DEPARTMENT STORES	32	2,548,511	2,409,357	142,549.19
5310	DEPARTMENT STORES	11	4,274,451	3,927,570	247,352.24
5400	RETAIL FOOD STORES	49	1 594 210	982 425	61 928 65
5510 5540	MUTUR VEHICLE DEALERS	12	78 117	48 463	2 930 39
5592	MOBILE HOME DEALEDS	3	245 761	244,448	15 379 40
5599	MISCELLANEOUS VEHICLE AND AUTO ACCESSORY DEALERS	28	1.682.356	1.297.820	81,098,87
5600	APPAREL AND ACCESSORY STORES	78	3.623.352	3, 157, 316	195,062.26
5700	FURNITURE, HOME FURNISHINGS AND APPLIANCE STORES	35	3,394,878	2,299,194	144, 142.94
5800	EATING AND DRINKING PLACES	106	6,686,045	6, 495, 032	404,802.14
5813	LIQUOR DISPENSERS - BY THE DRINK	9	868,968	867,422	53,203.65
5910	DRUG AND PROPRIETARY STORES	6	2,260,045	1,339,524	84,523.23
5920	PACKAGE LIQUOR STORES	5	156,897	151,090	9,270.69
5990	MISCELLANEOUS RETAILERS	871	39,180,236	26,326,581	1,647,958.30
RETL	TOT. RETAIL TRADE	1,267	93,369,558	73,947,829	4,626,367.36
8000					
6100 6120	CREDIT AGENCIES, EXCEPT BANKS AND S-AND-L ASSOC. SAVINGS AND LOAN ASSOCIATIONS	10	293,907	00,005	3,811.11
6200	SECUTY. AND COMDTY. BROKERS, DELRS., EXCGS., SERV.	16	823,619	818,265	51,594.98
6300	INSURANCE AGENTS, CARRIERS, BROKERS AND SERVICES	11	181,055	125,773	7,828.26
6510	REAL EST. OPER-LESR-AGT., ETC., AND TITLE ABSTRACT	156	3,747,277	1,913,062	117,813.75
6550	REAL ESTATE SUBDIVIDERS AND DEVELOPERS	10	4,168,477	781,677	47,136.24
6700	HOLDING AND OTHER INVESTMENT COMPANIES	13	2,555,930	138,997	8,701.65
FIRE	SAVINGS AND LOAN ASSOCIATIONS SECUTY. AND COMDTY. BROKERS, DELRS., EXCGS., SERV. INSURANCE AGENTS, CARRIERS, BROKERS AND SERVICES REAL EST. OPER-LESR-AGT., ETC., AND TITLE ABSTRACT REAL ESTATE SUBDIVIDERS AND DEVELOPERS HOLDING AND OTHER INVESTMENT COMPANIES TOT. FINANCE, INSURANCE AND REAL ESTATE	227	12,328,062		
7000	HOTELS, MOTELS, TRAILER PARKS AND OTHER LODGING	82	6,930,993 3,116,304 17,330,908	5,444,325 2,271,676 6,041,511	340,881.96
7200	PERSONAL SERVICES	374	3,116,304	2,271,676	140,946.27
7300	MISCELLANEOUS BUSINESS SERVICES	390	17,330,908	6,041,511	378,732.40
7391	COMMERCIAL RESEARCH AND DEVELOPMENT LABORATORIES				
7500	AUTOMOBILE RENTAL, REPAIR AND OTHER SERVICES	175	2,315,952	2,108,592	130,886.94
7600	MISCELLANEOUS REPAIR SERVICES	50	507,426	377,453	23,025.00
7800	MOTION PICTURE THEATERS AND PRODUCTION	22	688,654	30,062	1,872.96
7900	AMUSEMENT AND RECREATION SERVICES	17	1,470,202	1,441,891	83,3/6.23
8010	PHYSICIANS, DENTISTS AND OTHERS	193	4,599,155	4,314,300	2/1,103.29
8060	HOSPITALS AND OTHER HEALTH SERVICES	57	3,906,967	3,385,111	212,095.40
8100	LEGAL SERVICES	122	4,229,751	4,102,005	236,141.04
8200 8600	HOTELS, MOTELS, TRAILER PARKS AND OTHER LODGING PERSONAL SERVICES MISCELLANEOUS BUSINESS SERVICES COMMERCIAL RESEARCH AND DEVELOPMENT LABORATORIES AUTOMOBILE RENTAL, REPAIR AND OTHER SERVICES MISCELLANEOUS REPAIR SERVICES MOTION PICTURE THEATERS AND PRODUCTION AMUSEMENT AND RECREATION SERVICES PHYSICIANS, DENTISTS AND OTHERS HOSPITALS AND OTHER HEALTH SERVICES LEGAL SERVICES EDUCATIONAL SERVICES NONPROFIT MEMBERSHIP ORGANIZATIONS	43	319,018	2,108,592 377,453 30,062 1,441,891 4,314,360 3,385,111 4,102,605 273,192	10,001.30



### TAXATION AND REVENUE DEPARTMENT STATE OF NEW MEXICO COMBINED REVENUE SYSTEM ANALYSIS OF GROSS RECEIPTS TAX BY STANDARD INDUSTRIAL CLASSIFICATION

PAGE 67 RUN DATE: 03/11/99 RUN NUMBER: 340.00

\* MONTHLY \* \* EDITED \*

## BUSINESS ACTIVITY REPORTED IN FEBRUARY, 1999

LOCATION : 01-000 SANTA FE COUNTY

SIC CODE		NO. TAX RETURNS	TOTAL REPORTED Gross receipts	TAXABLE GROSS RECEIPTS	REPORTED Tax due
8900 8910 SERV	MISCELLANEOUS SERVICES Engineering and architectural services Tot. Services	993 106 2,638	18 , 466 , 578 1 , 739 , 688 66 , 423 , 599	8,410,729 1,179,796 39,845,199	515,420.27 73,597.15 2,476,822.14
9200 9393 9396 GDVT	STATE GOVT EXCLUDE EDUCATION AND INSTITUTIONS LOCAL GOVERNMENT - MUNICIPALITIES LOCAL GOVERNMENT - SPECIAL DISTRICTS AND OTHER TOT. GOVERNMENT				
9999	NONCLASSIFIABLE ESTABLISHMENTS - (SERVICES)	21	387,882	96,833	5,663.43
TOT-	TOTAL FOR ALL INDUSTRIES IN THIS LOCATION	5,676	258 , 695 , 068	166,798,567	10,346,125.29
TEL-	INTERSTATE TELECOMMUNICATIONS	49	1,386,066	1,386,060	58,907.56

### TAXATION AND REVENUE DEPARTMENT STATE OF NEW MEXICO COMBINED REVENUE SYSTEM ANALYSIS OF GROSS RECEIPTS TAX BY STANDARD INDUSTRIAL CLASSIFICATION

PAGE 68 RUN DATE: 03/11/99 RUN NUMBER: 340.00

- \* MONTHLY \*
- \* EDITED \*

## BUSINESS ACTIVITY REPORTED IN FEBRUARY, 1999

LOCATION : 21-000 SIERRA COUNTY

SIC CODE		NO. TAX RETURNS	TOTAL REPORTED GROSS RECEIPTS	TAXABLE GROSS RECEIPTS	REPORTED TAX DUE
1000 MINE	METAL MINING, EXCEPT COPPER, URANIUM, MOLYBDENUM Tot. Mining				
1500 1620 1700	GENERAL BUILDING CONTRACTORS Non-Building Heavy Contractors, Except Highway Special Trade Contractors	41	420,476	390,382	24,418.16
CONS	TOT. CONTRACT CONSTRUCTION	64	514,329	460, 163	28,807.88
2700 3200 3400 3600 3700 3900 MFG-	PRINTING AND PUBLISHING STONE, CLAY, GLASS, AND CONCRETE PRODUCTS PRIMARY METAL INDUST., FABRICATED METAL PRODUCTS ELECTRICAL MACHINERY,EQUIPMENT AND SUPPLIES TRANSPORTATION EQUIPMENT MISCELLANEOUS MANUFACTURING TOT. MANUFACTURING				
4200 4500	MOTOR FREIGHT TRANS., WAREHOUSING, TRANS. SERVICES AIR TRANSPORTATION				
4810	TELEPHONE AND TELEGRAPH COMMUNICATIONS	50	519,446	439,012	27,791,72
4830 4900	RADIO AND TELEVISION BROADCASTING Electric water and sanitary service utilities	6 6	152,270 376,407	152,270	9,866.96
4920	GAS UTILITIES	4	319,820	353,936 298,186	20,320.17 18,005.32
TCU-	TOT. TRANSPORTATION, COMMUNICATIONS AND UTILITIES	69	1,390,928	298, 186 1,250,444	76,392.15
5020	DRUGS, CHEMICALS AND ALLIED PRODUCTS				
5040 5070	GROCERIES AND RELATED PRODUCTS HARDWARE, PLUMBING AND HEATING EQUIP. AND SUPPLIES	3 4	34,727	5,418	352.20
5080	MACHINERY, EQUIPMENT AND SUPPLIES	4	0	0	0.00
5090	MISCELLANEOUS WHOLESALERS	18	32,384	6,849	428.29
5092	PETROLEUM AND PETROLEUM PRODUCTS	3	73,728	72,967	4,626.68
WHSL	TOT. WHOLESALE TRADE	31	141,600	85,994	5,455.57
5200	BUILDING MATERIALS				
5252	FARM EQUIPMENT DEALERS				
5300 5310	GENERAL MERCHANDISE, EXCEPT DEPARTMENT STORES DEPARTMENT STORES	17	536,120	518,687	33,805.99
5400	RETAIL FOOD STORES	18	1,502,224	1,379,948	90,362.02
5510	MOTOR VEHICLE DEALERS		·,, <b></b> ·	.,,	
5540 5592	GASOLINE SERVICE STATIONS MOBILE HOME DEALERS				
5599	MISCELLANEOUS VEHICLE AND AUTO ACCESSORY DEALERS	6	166,947	88,772	5,810,44
5600	APPAREL AND ACCESSORY STORES	8	27,317	15,725	1,030.93
5700	FURNITURE, HOME FURNISHINGS AND APPLIANCE STORES	4	18,683	18,683	1,160.60

۰.



### TAXATION AND REVENUE DEPARTMENT STATE OF NEW MEXICO COMBINED REVENUE SYSTEM ANALYSIS OF GROSS RECEIPTS TAX BY STANDARD INDUSTRIAL CLASSIFICATION

PAGE 69 RUN DATE: 03/11/99 RUN NUMBER: 340.00

-

\* MONTHLY \* \* EDITED \*

## BUSINESS ACTIVITY REPORTED IN FEBRUARY, 1999

LOCATION : 21-000 SIERRA COUNTY

SIC CODE		NO. TAX RETURNS	TOTAL REPORTED GROSS RECEIPTS	TAXABLE GROSS RECEIPTS	REPORTED TAX DUE
5800 5813 5910	EATING AND DRINKING PLACES Liquor Dispensers - by the Drink Drug and Proprietary Stores	10 9	234,311 150,047	233,253 119,920	14,982.78 7,385.71
5990 RETL	MISCELLANEOUS RETAILERS TOT. RETAIL TRADE	101 183	514,110 3,726,860	482,291 3,139,997	30,523.39 203,607.26
6000 6100	BANKS CREDIT AGENCIES, EXCEPT BANKS AND S-AND-L ASSOC.	4	169 , 388	128,909	8,426.32
6200 6300	SECUTY. AND COMDTY. BROKERS, DELRS., EXCGS., SERV. INSURANCE AGENTS, CARRIERS, BROKERS AND SERVICES	3	4,011	4,011	263.23
6510	REAL EST. OPER-LESR-AGT., ETC., AND TITLE ABSTRACT	20	196, 120	154,023	9,695.40
6550 6700	REAL ESTATE SUBDIVIDERS AND DEVELOPERS Holding and other investment companies	3	26,272	26,272	1,694.38
FIRE	TOT. FINANCE, INSURANCE AND REAL ESTATE	34	413,647	329,511	21,148.71
7000 7200	HOTELS, MOTELS, TRAILER PARKS AND OTHER LODGING	28	183,655	114,923	7,468.68
7300	PERSONAL SERVICES MISCELLANEOUS BUSINESS SERVICES	21 46	95,343	94,178	6,158.44
7500	AUTOMOBILE RENTAL, REPAIR AND OTHER SERVICES	40	158,562 256,203	132,529 90,514	8,579.16 5,514.19
7600	MISCELLANEOUS REPAIR SERVICES	19	54,839	42,265	2,594.76
7800	MOTION PICTURE THEATERS AND PRODUCTION	10	54,005	42,200	2,334.70
7900	AMUSEMENT AND RECREATION SERVICES	4	68,180	59,938	3,619.33
8010	PHYSICIANS, DENTISTS AND OTHERS	10	74,206	66,701	4.377.25
8060	HOSPITALS AND OTHER HEALTH SERVICES	5	74,847	65, 135	4,274.49
8100 8200	LEGAL SERVICES Educational services	5	86,589	86,292	5,662.94
8600	NONPROFIT MEMBERSHIP ORGANIZATIONS				
8900	MISCELLANEOUS SERVICES	72	385,738	322,847	19,948,54
8910	ENGINEERING AND ARCHITECTURAL SERVICES	3	9,560	7,810	461.05
SERV	TOT. SERVICES	235	1,459,685	1,095,095	69,374.37
9393 GOVT	LOCAL GOVERNMENT - MUNICIPALITIES Tot. Government				
тот-	TOTAL FOR ALL INDUSTRIES IN THIS LOCATION	636	8,023,305	6,645,962	423 , 405 . 38
TEL-	INTERSTATE TELECOMMUNICATIONS	26	15,001	14,999	637.48

\* MONTHLY \* \* EDITED \*

## BUSINESS ACTIVITY REPORTED IN FEBRUARY, 1999

### LOCATION : 25-000 SOCORRO COUNTY

SIC CODE		NO. TAX RETURNS	TOTAL REPORTED GROSS RECEIPTS	TAXABLE GROSS RECEIPTS	REPORTED TAX DUE
0100 0700 Agri	AGRICULTURAL PRODUCTION AGRICULTURAL SERVICES TOT. AGRICULTURE				
1500 1620 1700 CONS	GENERAL BUILDING CONTRACTORS Non-Building Heavy Contractors, Except Highway Special Trade Contractors Tot. Contract Construction	21 5 38 64	2,131,997 265,751 1,177,660 3,575,407	2,123,447 265,007 1,015,519 3,403,973	120,441.86 14,740.99 60,484.84 195,667.69
2400 2700 2800 3200	LUMBER, WOOD AND PAPER PRODUCTS PRINTING AND PUBLISHING CHEMICALS AND ALLIED PRODUCTS STONE, CLAY, GLASS, AND CONCRETE PRODUCTS	3	21,842	21,842	1,309.60
3400	PRIMARY METAL INDUST., FABRICATED METAL PRODUCTS	3	30,338	150	8.34
3600	ELECTRICAL MACHINERY, EQUIPMENT AND SUPPLIES	5	4,307	3,604	215.69
3700	TRANSPORTATION EQUIPMENT	-	4,007	0,004	215.03
3900	MISCELLANEOUS MANUFACTURING	11	419,450	12,095	723.77
MFG-	TOT. MANUFACTURING	26	838,230	100, 157	6,005.31
			000,200	100,107	0,000.01
4100	LOCAL AND HIGHWAY PASSENGER TRANSPORTATION	3	3,942	14,012-	779.43-
4200	MOTOR FREIGHT TRANS., WAREHOUSING, TRANS. SERVICES	- Ă	5,106	5,106	306.39
4500	AIR TRANSPORTATION	•	0,100	0,100	000.00
4810	TELEPHONE AND TELEGRAPH COMMUNICATIONS	57	341,500	325,783	19,171.66
4830	RADIO AND TELEVISION BROADCASTING	•••	,		10,17,100
4900	ELECTRIC WATER AND SANITARY SERVICE UTILITIES	7	1, 120, 909	784,831	45,370.12
TCU-	TOT. TRANSPORTATION, COMMUNICATIONS AND UTILITIES	75	1,476,734	1,106,467	64,354.28
5010 5020	MOTOR VEHICLES AND AUTOMOTIVE EQUIPMENT DRUGS, CHEMICALS AND ALLIED PRODUCTS				
5040 5070 5080	GROCERIES AND RELATED PRODUCTS Hardware, plumbing and heating equip. And supplies Machinery, equipment and supplies	3	5,214	5,135	286.55
5090	MISCELLANEOUS WHOLESALERS	34	230,214	146,426	8,704.81
5092	PETROLEUM AND PETROLEUM PRODUCTS			,	-,
WHSL.	TOT. WHOLESALE TRADE	44	242,379	157,676	9 , 359 . 53
5251	HARDWARE STORES	3	86,772	62,352	3.741.09
5300	GENERAL MERCHANDISE, EXCEPT DEPARTMENT STORES	14	589,856	459, 104	27,532.39
5310	DEPARTMENT STORES			,	
5400	RETAIL FOOD STORES	5	1, 192, 983	944,987	56,646.90
5510	MOTOR VEHICLE DEALERS	-	.,,		,
5540	GASOLINE SERVICE STATIONS	9	69,484	60,838	3,626,36
5599	MISCELLANEOUS VEHICLE AND AUTO ACCESSORY DEALERS	3	86,055	52,108	3, 126, 47
		·		,	0,120.47



### TAXATION AND REVENUE DEPARTMENT STATE OF NEW MEXICO COMBINED REVENUE SYSTEM

\* MONTHLY \*

ANALYSIS OF GROSS RECEIPTS TAX BY STANDARD INDUSTRIAL CLASSIFICATION

\* EDITED \*

## BUSINESS ACTIVITY REPORTED IN FEBRUARY, 1999

### LOCATION : 25-000 SOCORRO COUNTY

SIC CODE		NO. TAX RETURNS	TOTAL REPORTED Gross receipts	TAXABLE GROSS RECEIPTS	REPORTED TAX DUE
5600 5700 5800 5813 5910 5920 5990 RETL	APPAREL AND ACCESSORY STORES FURNITURE, HOME FURNISHINGS AND APPLIANCE STORES EATING AND DRINKING PLACES LIQUOR DISPENSERS - BY THE DRINK DRUG AND PROPRIETARY STORES	9 3 15 6	27,486 4,524 339,776 121,228	27,486 4,524 339,158 121,228	1,649.07 268.78 20,349.48 7,031.38
	PACKAGE LIQUOR STORES MISCELLANEOUS RETAILERS TOT. RETAIL TRADE	13 105 190	57,380 421,811 3,283,274		3,191.78 16,087.27 153,476.05
6000 6100 6200 6300	BANKS CREDIT AGENCIES, EXCEPT BANKS AND S-AND-L ASSOC. SECUTY. AND COMDTY. BROKERS, DELRS., EXCGS., SERV. INSURANCE AGENTS, CARRIERS, BROKERS AND SERVICES	4 3	59,675 2,731	55,640 1,704	3,338.43 102.25
6510 6550 FIRE	REAL EST. OPER-LESR-AGT., ETC., AND TITLE ABSTRACT REAL ESTATE SUBDIVIDERS AND DEVELOPERS TOT. FINANCE, INSURANCE AND REAL ESTATE	9 20	120,269	87,204	5,232.23
7000 7200 7300 7500 7600 7800 7900 8010 8010 8050 8100 8500 8500 8900 8910 SERV	HOTELS, MOTELS, TRAILER PARKS AND OTHER LODGING PERSONAL SERVICES MISCELLANEOUS BUSINESS SERVICES AUTOMOBILE RENTAL, REPAIR AND OTHER SERVICES MISCELLANEOUS REPAIR SERVICES MOTION PICTURE THEATERS AND PRODUCTION AMUSEMENT AND RECREATION SERVICES PHYSICIANS, DENTISTS AND OTHERS HOSPITALS AND OTHER HEALTH SERVICES LEGAL SERVICES EDUCATIONAL SERVICES NONPROFIT MEMBERSHIP ORGANIZATIONS MISCELLANEOUS SERVICES ENGINEERING AND ARCHITECTURAL SERVICES TOT. SERVICES	20 11 19 28 13 5 5 16 3 4 11 95 6 214	252,614 166,531 56,614 341,427 103,758 40,282 351,152 1,223 28,075 125,839 558,686 42,333 1,820,442	147,093 165,002 56,614 255,640 90,936 37,466 346,360 1,223 28,075 45,655 483,412 42,333 1,557,237	8,825.59 9,888.84 3,333.13 15,014.02 5,454.18 2,106.12 20,766.55 70.30 1,671.04 2,527.68 28,450.45 2,537.34 92.091.00
9393 GOVT	LOCAL GOVERNMENT - MUNICIPALITIES Tot. Government		.,,	.,,	
9999	NONCLASSIFIABLE ESTABLISHMENTS - (SERVICES)				
TOT-	TOTAL FOR ALL INDUSTRIES IN THIS LOCATION	637	11,723,782	9,246,781	541,885.09
TEL-	INTERSTATE TELECOMMUNICATIONS	33	78,554	78,553	3,338.49



PAGE 71 RUN DATE: 03/11/99 RUN NUMBER: 340.00

#### TAXATION AND REVENUE DEPARTMENT STATE OF NEW MEXICO COMBINED REVENUE SYSTEM ANALYSIS OF GROSS RECEIPTS TAX BY STANDARD INDUSTRIAL CLASSIFICATION

PAGE 72 RUN DATE: 03/11/99 RUN NUMBER: 340.00

\* MONTHLY \* \* EDITED \*

LOCATION	:	20-000	TAOS	COUNTY
	•	AV VVV		0001111

SIC CODE		NO. TAX RETURNS	TOTAL REPORTED Gross receipts	TAXABLE GROSS RECEIPTS	REPORTED TAX DUE
0100 0700 AGRI	AGRICULTURAL PRODUCTION Agricultural services Tot. Agriculture				
1000 1381 MINE	METAL MINING, EXCEPT COPPER, URANIUM, MOLYBDENUM OIL AND GAS WELL DRILLING TOT. MINING			·	
1500 1610 1620 1700 CONS	GENERAL BUILDING CONTRACTORS HIGHWAY CONTRACTORS Non-Building Heavy Contractors, except Highway Special Trade Contractors Tot. Contract Construction	114 7 11 100 232	3,037,916 187,788 29,000 1,405,276 4,659,980	2,516,452 181,558 11,771 731,941 3,441,722	164,745.59 12,123.78 748.29 47,889.18 225,506.84
2000 2300 2400 3200 3400 3600 3700	FOOD AND KINDRED PRODUCTS, EXCEPT MEAT PRODUCTS APPAREL AND TEXTILE MILL PRODUCTS LUMBER, WOOD AND PAPER PRODUCTS PRINTING AND PUBLISHING STONE, CLAY, GLASS, AND CONCRETE PRODUCTS PRIMARY METAL INDUST., FABRICATED METAL PRODUCTS ELECTRICAL MACHINERY, EQUIPMENT AND SUPPLIES TRANSPORTATION EQUIPMENT	4 35 5 6 7 9	58,113 401,247 20,104 61,612 45,656 17,000	5,288 74,049 14,199 4,462 35,494 15,592	363.53 4,802.71 976.18 291.34 2,352.93 1,065.52
3900 MFG-	MISCELLANEOUS MANUFACTURING TOT. MANUFACTURING	48 117	442,430	103,911 257,145	6,934.28 17,071.89
4100 4200 4500	LOCAL AND HIGHWAY PASSENGER TRANSPORTATION Motor Freight Trans., Warehousing, Trans. Services Air Transportation	10	151,000	7,691	490.19
48 10 4830 4900 4920 TCU-	TELEPHONE AND TELEGRAPH COMMUNICATIONS RADIO AND TELEVISION BROADCASTING ELECTRIC WATER AND SANITARY SERVICE UTILITIES GAS UTILITIES TOT. TRANSPORTATION, COMMUNICATIONS AND UTILITIES	85 3 9 5 116	955,970 117,551 1,893,310 565,338 3,741,779	949,611 117,506 1,705,848 509,554 3,348,819	62,368.90 7,433.24 111,791.93 33,638.82 219,742.58
5010 5040 5070 5080	MOTOR VEHICLES AND AUTOMOTIVE EQUIPMENT GROCERIES AND RELATED PRODUCTS Hardware, plumbing and heating equip. And supplies Machinery, equipment and supplies	6 4	75,873 151,565	521 27,662	35.06 1,901.76
5090 5092 WHSL	MISCELLANEOUS WHOLESALERS Petroleum and Petroleum Products Tot. Wholesale trade	72 87	460,011 693,161	144,400 178,259	9,716.00 12,043.11
5200 5251	BUILDING MATERIALS HARDWARE STORES	12	891,258	364,108	24,750.67



#### TAXATION AND REVENUE DEPARTMENT STATE OF NEW MEXICO COMBINED REVENUE SYSTEM ANALYSIS OF GROSS RECEIPTS TAX BY STANDARD INDUSTRIAL CLASSIFICATION

RUN DATE: 03/11/99 RUN NUMBER: 340.00

\* MONTHLY \*

\* EDITED \*

# BUSINESS ACTIVITY REPORTED IN FEBRUARY, 1999

LOCATION : 20-000 TAOS COUNTY

SIC CODE		NO. TAX Returns	TOTAL REPORTED GROSS RECEIPTS	TAXABLE GROSS RECEIPTS	REPORTED TAX DUE
5300	GENERAL MERCHANDISE, EXCEPT DEPARTMENT STORES	22	154,101	108,940	7,270,15
5310	DEPARTMENT STORES	5	207,690	191,012	13, 130.83
5400	RETAIL FOOD STORES	25	3,888,633	3,465,358	238, 112.33
5510	MOTOR VEHICLE DEALERS				
5540	GASOLINE SERVICE STATIONS	12		194,715	12 , 557 . 72
5599	GASOLINE SERVICE STATIONS MISCELLANEOUS VEHICLE AND AUTO ACCESSORY DEALERS	8		221,768	15,209.12
5600	APPAREL AND ACCESSORY STORES	24	277,965	265,973	17,929.55
5700	FURNITURE, HOME FURNISHINGS AND APPLIANCE STORES	9	137,580 991,281 959,161	112,666	7,694.76
5800	EATING AND DRINKING PLACES	37 11	991,281	977,714 959,161	65,418.39
5813 5920	LIQUOR DISPENSERS - BY THE DRINK	11	959,161	959,161	65,549.93
5990	PACKAGE LIQUOR STORES MISCELLANEOUS RETAILERS	343	6 046 482	4 205 269	292,607.57
RETL	TOT. RETAIL TRADE	513	14 296 233	4,305,369 11,313,448	770,009.21
REIL	TOT. RETATE TRADE	515	14,230,233	11, 515, 446	770,003.21
6000	BANKS				
6100	CREDIT AGENCIES, EXCEPT BANKS AND S-AND-L ASSOC.	8	19.334	19,334	1,322.45
6200	SECUTY. AND COMDTY. BROKERS, DELRS., EXCGS., SERV.	4	19,334 1,086	351	24.15
6300	INSURANCE AGENTS, CARRIERS, BROKERS AND SERVICES		, -		
6510	REAL EST. OPER-LESR-AGT., ETC., AND TITLE ABSTRACT	33	488,210	442,855	29,531.91
FIRE	TOT. FINANCE, INSURANCE AND REAL ESTATE	50	828,575	586, 124	39,374.92
7000	HOTELS, MOTELS, TRAILER PARKS AND OTHER LODGING	97	1,766,261	1,721,507	117,926.53
7200	PERSONAL SERVICES	74	673,584	400,815	26,414.63
7300	MISCELLANEOUS BUSINESS SERVICES	71	396,422	286,627	19,358.03
7500	PERSONAL SERVICES MISCELLANEOUS BUSINESS SERVICES Automobile Rental, Repair and other services Miscellaneous Repair Services	39 11	396,422 396,583 164,437	286,627 385,091 145,067	25,629.46
7600 7800	MISCELLANEOUS REPAIR SERVICES MOTION PICTURE THEATERS AND PRODUCTION	11	104,437	145,067	9 , 904 . 90
7900	AMUSEMENT AND RECREATION SERVICES	8	2,370,907	2,235,521	153,691,26
8010	PHYSICIANS, DENTISTS AND OTHERS	28	610,096	622,020	42 400 02
8060	HOSPITALS AND OTHER HEALTH SERVICES	36	1,021,474	1,018,912	69,919.91
8100	LEGAL SERVICES	39	312 033	310 893	21,335.68
8200	EDUCATIONAL SERVICES	5	1,021,474 312,033 60,993	23,005	1,466.50
8600	NONPROFIT MEMBERSHIP ORGANIZATIONS	•			,,
8900	MISCELLANEOUS SERVICES	259	2,641,058	1,492,079	100.099.37
8910	ENGINEERING AND ARCHITECTURAL SERVICES	8	83 694	75.262	5,113.55
SERV	TOT. SERVICES	679	10,525,455	8,745,570	595, 136.45
9999	NONCLASSIFIABLE ESTABLISHMENTS - (SERVICES)	5	46,051	29.923	2.017.15
	(SENTOLE LOUGELOUNDID (SENTOLD)		40,001	20,023	2,017.10
TOT-	TOTAL FOR ALL INDUSTRIES IN THIS LOCATION	1,804	36, 177, 706	28, 128, 769	1,895,253,36
1013	TOTAL FOR ALL INDUSTRIES IN THIS LOCATION	1,004	30,177,700	20,120,709	1,033,233.30
TEL		63	000 440	220 111	10 007 00
TEL-	INTERSTATE TELECOMMUNICATIONS	63	289,116	289,111	12,287.20

PAGE 73

PAGE 74 RUN DATE: 03/11/99 RUN NUMBER: 340.00

\* MONTHLY \* \* EDITED \*

# BUSINESS ACTIVITY REPORTED IN FEBRUARY, 1999

LOCATION : 22-000	TORRANCE	COUNTY
-------------------	----------	--------

SIC CODE		NO. TAX RETURNS	TOTAL REPORTED GROSS RECEIPTS	TAXABLE GROSS RECEIPTS	REPORTED TAX DUE
0100 0700 0800 AGRI	AGRICULTURAL PRODUCTION Agricultural Services Forestry and Fisheries Tot. Agriculture				
1400 MINE	NONMETALLIC MINERALS, EXCEPT FUELS AND POTASH Tot. Mining				
1500 1610 1620 1700 CONS	GENERAL BUILDING CONTRACTORS HIGHWAY CONTRACTORS Non-Building Heavy Contractors, Except Highway Special Trade Contractors Tot. Contract Construction	34 4 10 58 106	675,477 1,276,735 1,497,163 879,305 4,328,679	249,820 1,254,735 1,468,704 577,713 3,550,972	14,985.68 72,637.73 83,583.90 35,645.99 206,853.30
2010 3200 3600 3700 3900 MFG-	MEAT PACKING AND OTHER MEAT PRODUCTS STONE, CLAY, GLASS, AND CONCRETE PRODUCTS ELECTRICAL MACHINERY,EQUIPMENT AND SUPPLIES TRANSPORTATION EQUIPMENT MISCELLANEOUS MANUFACTURING TOT. MANUFACTURING	8 16 33	3,439 277,973 789,772	3,083 9,640 466,587	190.30 553.55 27,301.31
4100 4200 4810 4900 TCU-	LOCAL AND HIGHWAY PASSENGER TRANSPORTATION Motor Freight Trans., Warehousing, Trans. Services Telephone and telegraph communications Electric Water and Sanitary Service Utilities Tot. Transportation, communications and Utilities	5 8 75 10 96	164,238 90,747 335,974 734,339 1,325,298	164,238 45,891 329,332 664,331 1,203,792	9,340.94 2,797.18 19,362.19 39,149.84 70,650.15
5010 5040 5080 5090 5092 WHSL	MOTOR VEHICLES AND AUTOMOTIVE EQUIPMENT GROCERIES AND RELATED PRODUCTS MACHINERY, EQUIPMENT AND SUPPLIES MISCELLANEOUS WHOLESALERS PETROLEUM AND PETROLEUM PRODUCTS TOT. WHOLESALE TRADE	6 22 33	1,078 56,131 241,073	1,055 20,192 120,797	64.66 1,176.59 7,463.04
5251 5300 5310	HARDWARE STORES GENERAL MERCHANDISE, EXCEPT DEPARTMENT STORES DEPARTMENT STORES	13 6	241,572 20,480	125, 963 17, 736	7,805.99 1,013.21
5400 5510 5540 5599 5600 5700 5800	RETAIL FOOD STORES MOTOR VEHICLE DEALERS GASOLINE SERVICE STATIONS MISCELLANEOUS VEHICLE AND AUTO ACCESSORY DEALERS APPAREL AND ACCESSORY STORES FURNITURE, HOME FURNISHINGS AND APPLIANCE STORES EATING AND DRINKING PLACES	6 3 3 3 12	20,480 716,504 68,289 744 316 348,649	670,635 55,919 744 316 348,274	40,787.48 3,494.93 45.72 19.09 21,722.55

di ti



#### TAXATION AND REVENUE DEPARTMENT STATE OF NEW MEXICO COMBINED REVENUE SYSTEM ANALYSIS OF GROSS RECEIPTS TAX BY STANDARD INDUSTRIAL CLASSIFICATION

PAGE 75 RUN DATE: 03/11/99

\* MONTHLY \* \* EDITED \*

BUSINESS ACTIVITY REPORTED IN FEBRUARY, 1999

# LOCATION : 22-000 TORRANCE COUNTY

SIC CODE		ND. TAX RETURNS	TOTAL REPORTED GROSS RECEIPTS	TAXABLE GROSS RECEIPTS	REPORTED TAX DUE
5813	LIQUOR DISPENSERS - BY THE DRINK	3	120,654	117,904	6,917.02
5910 5990 RETL	DRUG AND PROPRIETARY STORES Miscellaneous retailers Tot. Retail trade	125 179	777,343 2,593,290	435,642 1,913,185	26,238.40 116,749.12
6000 6100	BANKS CREDIT AGENCIES, EXCEPT BANKS AND S-AND-L ASSOC.	6	66 , 950	59 , 365	3,700.36
6300 6510 6550	INSURANCE AGENTS, CARRIERS, BROKERS AND SERVICES REAL EST. OPER-LESR-AGT., ETC., AND TITLE ABSTRACT REAL ESTATE SUBDIVIDERS AND DEVELOPERS	19	32,807	25,558	1,521.20
FIRE	TOT. FINANCE, INSURANCE AND REAL ESTATE	30	113,811	98,318	6,021.10
7000	HOTELS, MOTELS, TRAILER PARKS AND OTHER LODGING	9	120,052	120,052	7,500.01
7200	PERSONAL SERVICES	12	48,695	48,695	3,004.21
7300	MISCELLANEOUS BUSINESS SERVICES	37	132,719	118,039	6,972.13
7500	AUTOMOBILE RENTAL, REPAIR AND OTHER SERVICES	10	65,262	59,973	3,671.86
7600 7900	MISCELLANEOUS REPAIR SERVICES Amusement and recreation services	6	12,394	12,394	751.73
8010 8060	PHYSICIANS, DENTISTS AND OTHERS Hospitals and other health services	6	39,485	39,485	2 , 266 . 53
8900	MISCELLANEOUS SERVICES	102	329,225	221,254	13,070.69
8910	ENGINEERING AND ARCHITECTURAL SERVICES	5	37,795	37,795	2,252.87
SERV	TOT. SERVICES	191	792, 153	664,211	39,872.47
9999	NONCLASSIFIABLE ESTABLISHMENTS - (SERVICES)	9	235, 124	199,746	11,804.45
тот-	TOTAL FOR ALL INDUSTRIES IN THIS LOCATION	686	10,444,638	8 , 220 , 429	486,881.73
TEL-	INTERSTATE TELECOMMUNICATIONS	59	56,879	56,877	2,417.25

PAGE 76 RUN DATE: 03/11/99 RUN NUMBER: 340.00

\* MONTHLY \*

\* EDITED \*

# BUSINESS ACTIVITY REPORTED IN FEBRUARY, 1999

LOCATION : 18-000 UNION COUNTY

SIC CODE		NO. TAX Returns	TOTAL REPORTED GROSS RECEIPTS	TAXABLE GROSS RECEIPTS	REPORTED TAX DUE
0700 Agri	AGRICULTURAL SERVICES Tot. Agriculture				
1400 MINE	NONMETALLIC MINERALS, EXCEPT FUELS AND POTASH Tot. Mining				
1500 1610 1700	GENERAL BUILDING CONTRACTORS Highway contractors Special trade contractors	15	142,547	137, 102	8,410.90
CONS	TOT. CONTRACT CONSTRUCTION	27	320,512	278,846	16,534.66
2010 2700 3200 3400 3600	MEAT PACKING AND OTHER MEAT PRODUCTS PRINTING AND PUBLISHING STONE, CLAY, GLASS, AND CONCRETE PRODUCTS PRIMARY METAL INDUST., FABRICATED METAL PRODUCTS ELECTRICAL MACHINERY, EQUIPMENT AND SUPPLIES	4	9,871	2,385	125.65
3700 3900 MFG-	TRANSPORTATION EQUIPMENT Miscellaneous manufacturing Tot. Manufacturing	11	112,507	56,069	3,274.06
4100 4200 4810	LOCAL AND HIGHWAY PASSENGER TRANSPORTATION Motor Freight Trans., Warehousing, Trans. Services Telephone and Telegraph communications	5 4 39	29,231 4,058 125,878	29,231 4,058 108,661	1,736.70 225.33 6,296.18
4830 4900 4920	RADIO AND TELEVISION BROADCASTING Electric water and sanitary service utilities GAS utilities	6	1 , 350 , 669	1,316,381	70,077.36
TCU-	TOT. TRANSPORTATION, COMMUNICATIONS AND UTILITIES	58	1,645,870	1,589,306	86,122.05
5090 5092 WHSL	MISCELLANEOUS WHOLESALERS Petroleum and Petroleum Products Tot. Wholesale trade	9 3 12	38,626 21,248 59,874	2,031 16,177 18,209	120.13 872.27 992.40
5200 5252 5300	BUILDING MATERIALS FARM EQUIPMENT DEALERS GENERAL MERCHANDISE, EXCEPT DEPARTMENT STORES	11	88,556	88,050	E 410 00
5310 5400	DEPARTMENT STORES RETAIL FOOD STORES	5	-	-	5,419.29
5400 5540 5600 5700	GASOLINE SERVICE STATIONS APPAREL AND ACCESSORY STORES FURNITURE, HOME FURNISHINGS AND APPLIANCE STORES	5 7 7	100,399 112,022 25,574	100,035 63,758 25,574	6,189.67 3,925.82 1,578.24
5800	EATING AND DRINKING PLACES	9	153,471	153,068	9,267.28
5910 5920	DRUG AND PROPRIETARY STORES PACKAGE LIQUOR STORES	3	100,774	68,418	4,233.37
5990	MISCELLANEOUS RETAILERS	46	208,039	116,612	6,387.91



## TAXATION AND REVENUE DEPARTMENT STATE OF NEW MEXICO COMBINED REVENUE SYSTEM ANALYSIS OF GROSS RECEIPTS TAX BY STANDARD INDUSTRIAL CLASSIFICATION

PAGE 77 RUN DATE: 03/11/99 RUN NUMBER: 340.00

\* MONTHLY \* \* EDITED \*

# BUSINESS ACTIVITY REPORTED IN FEBRUARY, 1999

LOCATION : 18-000 UNION COUNTY

SIC CODE		NO. TAX RETURNS	TOTAL REPORTED GROSS RECEIPTS	TAXABLE GROSS RECEIPTS	REPORTED TAX DUE
RETL	TOT. RETAIL TRADE	96	859 , 459	685,171	41,310.14
6000 6510 FIRE	BANKS REAL EST. OPER-LESR-AGT., ETC., AND TITLE ABSTRACT TOT. FINANCE, INSURANCE AND REAL ESTATE	4	63,547	39,803	2,458.62
7000 7200 7300 7500	HOTELS, MOTELS, TRAILER PARKS AND OTHER LODGING PERSONAL SERVICES MISCELLANEOUS BUSINESS SERVICES AUTOMBLE DENTAL DEPATE AND OTHER SERVICES	5 3 21	8,461 2,400 143,697	8 , 46 1 2 , 400 133 , 342	521.88 148.47 8,210.41
7600 7900	AUTOMOBILE RENTAL, REPAIR AND OTHER SERVICES MISCELLANEOUS REPAIR SERVICES AMUSEMENT AND RECREATION SERVICES	6	48,836	45,716	2 , 468 . 62
8010 8060 8100	PHYSICIANS, DENTISTS AND OTHERS Hospitals and other health services Legal services	4	381,740	303 , 535	18,781.22
8900 8910	MISCELLANEOUS SERVICES Engineering and architectural services	48	226,670	226,670	13,160.03
SERV	TOT. SERVICES	95	1,024,330	932,050	56 , 356 . 90
9396 GOVT	LOCAL GOVERNMENT - SPECIAL DISTRICTS AND OTHER Tot. Government				
9999	NONCLASSIFIABLE ESTABLISHMENTS - (SERVICES)				
TOT-	TOTAL FOR ALL INDUSTRIES IN THIS LOCATION	308	4,125,996	3,638,242	209, 102.04
TEL-	INTERSTATE TELECOMMUNICATIONS	26	92,273	92,273	3,924.75

#### TAXATION AND REVENUE DEPARTMENT STATE OF NEW MEXICO COMBINED REVENUE SYSTEM ANALYSIS OF GROSS RECEIPTS TAX BY STANDARD INDUSTRIAL CLASSIFICATION

PAGE 78 RUN DATE: 03/11/99 RUN NUMBER: 340.00

\* MONTHLY \*

\* EDITED \*

# BUSINESS ACTIVITY REPORTED IN FEBRUARY, 1999

LOCATION : 14-000 VALENCIA COUNTY

0100         AGRICULTURAL PRODUCTION 0700         AGRICULTURAL SERVICES AGRI         TOT. AGRICULTURAL SERVICES AGRI         0         179,296         51,658         3,196.28           1400         NUMMETALLIC MINERALS, EXCEPT FUELS AND POTASH         3         89,777         65,738         4,143.73           1500         GENERAL BUILDING CONTRACTORS         81         3,599,695         2,584,511         158,379.10           1510         HIGNAY CONTRACTORS         81         3,599,695         2,584,511         158,378.10           1520         NON-BUILDING HEAVY CONTRACTORS         81         3,599,695         2,584,511         158,378.10           1520         NON-BUILDING HEAVY CONTRACTORS         141         2,805,458         1,488,265         92,037.80           2010         MEAT PACKING AND OTHER MEAT PRODUCTS         3         4,425         205         17.81           2000         PETINTING AND FUBLIPHONDUCTS         3         1,425         205         17.81           2000         PETINTING AND RELATED INDUSTRIES         5         169,709         132,115         8,265.53           2000         PETINTING AND ACCESSORIES         11         16,424         15,484         985.98           3000         RECHTRIOLEUM RETRING AND ACCESSORIES         12	SIC CODE		NO. TAX RETURNS	TOTAL REPORTED GROSS RECEIPTS	TAXABLE GROSS RECEIPTS	REPORTED TAX DUE
MINE       TOT. MINING       3       69,777       65,738       4,143.73         1500       GENERAL BUILDING CONTRACTORS       81       3,599,695       2,584,511       158,379.10         1610       HIGHAY CONTRACTORS       141       2,805,458       1,488,265       92,037.80         1700       SPECIAL TRADE CONTRACTORS       227       6,464,450       4,117,318       253,006.66         2010       MEAT PACKING AND OTHER MEAT PRODUCTS       3       4,435       285       17.81         2000       APPAREL AND TRUL PRODUCTS       3       4,435       285       17.81         2000       PAPREL AND CONCRET PRODUCTS       3       4,435       285       17.81         2000       PAPREL AND CONCRET PRODUCTS       3       4,435       285       17.81         2000       PAPREL AND CONCRET PRODUCTS       3       28,250       2,875       187.11         2000       PETROLEUM REFINING AND RELATED INDUSTRIES       3       228,250       2,875       187.11         3000       PRIMARY METAL INDUST, FABRICATED METAL PRODUCTS       3       228,250       2,875       187.11         3000       RECETRING COMPONENTS AND ACCELSCONTES       3       228,250       2,875       187.11	0700	AGRICULTURAL SERVICES	9	179,296	51,658	3, 196.28
1610       HIGHMAY CONTRACTORS       141       2.805.458       1.488.265       92.037.80         1700       SPECIAL TRADE CONTRACTORS, EXCEPT HIGHWAY       141       2.805.458       1.488.265       92.037.80         1700       SPECIAL TRADE CONTRACTORS, EXCEPT HIGHWAY       141       2.805.458       1.488.265       92.037.80         2010       MEAT PACKING AND OTHER MEAT PRODUCTS       227       6.464.450       4.117.318       253.006.66         2000       MEAT PACKING AND TEXTILE MILL PRODUCTS       3       4.435       285       17.81         2000       PERNLEUMBER, WOD AND PAPER PRODUCTS       3       4.435       285       17.81         2000       PERNLEUMBER, MOD AND FARCTED NEADUCTS       3       228.250       2.875       187.11         3000       PRIMARY METIL INDUST, FABRICATED METAL PRODUCTS       3       228.250       2.875       187.11         3600       ELECTRICAL MACHINERY, EQUIPMENT AND AUPPLIES       11       16.424       15.484       985.98         3700       TRANSPORTATION       74       5.651.709       665.800       41.628.34         4000       RALLANEUUS MANUFACTURING       75       1.241.501       1.232.478       74.5651.70       665.800       41.628.34         4000 <t< td=""><td></td><td></td><td></td><td></td><td></td><td></td></t<>						
1700       SPECIAL TRADE CONTRACTORS       141       2.805,458       1.488,265       92,037.80         CONS       TOT. CONTRACT CONSTRUCTION       227       6,464,450       4,117,318       253,006.66         2010       MEAT PACKING AND OTHER MEAT PRODUCTS       230       APPAREL AND TEXTILE MILL PRODUCTS       3       4,435       285       17.81         2000       LUMBER, WODD AND PUBLISHING       5       189,709       132,115       8,265.53         2000       PETROLEUM REFAINED AND CONCETE PRODUCTS       3       228,250       2,875       167.11         3000       PRIMARY METAL INDUST., FABRICATED METAL PRODUCTS       3       228,250       2,875       167.11         3600       ACHINERY, EXCEPT ELECTRICAL       METAL PRODUCTS       3       228,250       2,875       167.11         3600       DECTRICAL MACHINERY, FOULPMENT AND SUPPLIES       11       16,424       15,484       985.98         3700       TRANSPORTATION EQUIPMENT       74       5,651,709       665,800       41,628.34         4000       RAILROAD TRANSPORTATION       74       5,651,709       665,800       41,628.34         4000       RAILROAD TRANSPORTATION       4       944,436       841,223       51,033.38         4200	1610	HIGHWAY CONTRACTORS	81	3 , 599 , 695	2,584,511	158,379.10
2300       APPAREL AND TEXTILE MILL PRODUCTS       3       4,435       285       17.81         2400       LUMBER, WODD AND PAPER PRODUCTS       3       4,435       285       17.81         2000       PETROLEUM REFINING AND RELATED INDUSTRIES       5       169,709       132,115       8,265.53         2000       STOME, CLAY, GLASS, AND CONCRTE PRODUCTS       3       228,250       2,875       167.11         3000       PRIMARY METAL INDUST., FABRICATED METAL PRODUCTS       3       228,250       2,875       167.11         3000       RACHINERY, EQUIPMENT AND SUPPLIES       11       16,424       15,484       985.98         3000       TRANSPORTATION EQUIPMENT AND SUPPLIES       11       16,424       15,484       985.98         3700       TRANSPORTATION EQUIPMENT       41       421,193       155,259       9,446.39         4000       RAILROAD TRANSPORTATION       74       5,651,709       665,800       41,628.34         4000       RAILROAD TRANSPORTATION       75       1,241,501       1,232,478       74,592.76         4100       LOCAL AND HIGHWAY PASSENGER TRANSPORTATION       420       MOTOR FREIGHT TRANS, WAREHOUSING, TRANS. SERVICES       23       176,080       48,503       3,033.38         4200	1700	SPECIAL TRADE CONTRACTORS				
2700         PRINTING AND PUBLISHING         5         169,709         132,115         8,265.53           2900         PETROLEUM REFINING AND RELATED INDUSTRIES         5         169,709         132,115         8,265.53           3000         STONE, CLAY, GLASS, AND CONCRETE PRODUCTS         3         228,250         2,875         167.11           3600         MACHINERY, EXCEPT ELECTRICAL         3         228,250         2,875         167.11           3600         ELECTRICAL MACHINERY, EQUIPMENT AND SUPPLIES         11         16,424         15,484         985.98           3700         TRANSPORTATION EQUIPMENT         AD CCESSORIES         11         16,424         15,484         985.98           3700         TRANSPORTATION EQUIPMENT         41         421,193         155,259         9,446.39           3000         MISCELLANEOUS MANUFACTURING         74         5,651,709         665,800         41,628.34           4000         RAILROAD TRANSPORTATION         74         5,651,709         665,800         41,628.34           4000         RAILROAD TRANS, MAREHOUSING, TRANS. SERVICES         23         176,080         48,503         3,033.38           4810         TELEPHONE AND TELEGRAPH COMMUNICATIONS         75         1,241,501         1,232,478 <td>2300</td> <td>APPAREL AND TEXTILE MILL PRODUCTS</td> <td>2</td> <td>4 405</td> <td>0.95</td> <td>47.04</td>	2300	APPAREL AND TEXTILE MILL PRODUCTS	2	4 405	0.95	47.04
3400       PRIMARY METAL INDUST. FABRICATED METAL PRODUCTS       3       228,250       2,875       167.11         3500       MACHINERY, EXCEPT ELECTRICAL       985.98       11       16,424       15,484       985.98         3670       ELECTRICAL MACHINERY, EQUIPMENT AND SUPPLIES       11       16,424       15,484       985.98         3700       TRANSPORTATION EQUIPMENT       300       MISCELLANEOUS MANUFACTURING       41       421,193       155,259       9,446.39         4000       RAILROAD TRANSPORTATION       74       5,651,709       665,800       41,626.34         4000       RAILROAD TRANSPORTATION       74       5,651,709       665,800       41,628.34         4000       RAILROAD TRANSPORTATION       75       1,241,501       1,232,478       74,592.76         4200       MOTOR FREIGHT TRANS., WAREHOUSING, TRANS. SERVICES       23       176,080       48,503       3,033.38         4810       TELEPHONE AND TELEGRAPH COMMUNICATIONS       75       1,241,501       1,232,478       74,592.76         4200       MOTOR FREIGHT TRANS., WAREHOUSING, TRANS. SERVICE       8       2,069,489       1,766,557       106,160.08         4200       GAS UTILITIES       8       3,033       3,897,064       235,320.04 <tr< td=""><td>2700 2900</td><td>PRINTING AND PUBLISHING Petroleum Refining and Related Industries</td><td></td><td></td><td></td><td></td></tr<>	2700 2900	PRINTING AND PUBLISHING Petroleum Refining and Related Industries				
3870       ELECTRONIC COMPONENTS AND ACCESSORIES         3700       TRANSPORTATION EQUIPMENT         3900       MISCELLANEOUS MANUFACTURING       41       421,193       155,259       9,446.39         MFG-       TOT. MANUFACTURING       74       5,651,709       665,800       41,626.34         4000       RAILROAD TRANSPORTATION       74       5,651,709       665,800       41,626.34         4000       LOCAL AND HIGHWAY PASSENGER TRANSPORTATION       75       1,241,501       1,232,478       74,592.76         4200       MOTOR FREIGHT TRANS., WAREHOUSING, TRANS. SERVICES       23       176,080       48,503       3,033.38         4810       TELEPHONE AND TELEGRAPH COMMUNICATIONS       75       1,241,501       1,232,478       74,592.76         4900       ELECTRIC WATER AND SANITARY SERVICE UTILITIES       8       2,069,489       1,766,557       106,146.08         4920       GAS UTILITIES       14       4,440,304       3,897,064       235,320.04         5010       MOTOR VEHICLES AND AUTOMOTIVE EQUIPMENT       3       3,287       3,241       206.62         5020       DRUGS, CHEMICALS AND ALLIED PRODUCTS       3       1,598       1,598       101.89         5040       GROCERIES AND RELATED PRODUCTS       9 <td>3400</td> <td>PRIMARY METAL INDUST., FABRICATED METAL PRODUCTS</td> <td>-</td> <td>228 , 250</td> <td>2,875</td> <td>167.11</td>	3400	PRIMARY METAL INDUST., FABRICATED METAL PRODUCTS	-	228 , 250	2,875	167.11
3900       MISCELLANEOUS MANUFACTURING       41       421,193       155,259       9,446.39         MFG-       TOT.       MANUFACTURING       74       5,651,709       665,800       41,626.34         4000       RAILROAD TRANSPORTATION       74       5,651,709       665,800       41,626.34         4000       LOCAL AND HIGHWAY PASSENGER TRANSPORTATION       75       1,241,501       1,232,478       74,592.76         4200       MOTOR FREIGHT TRANS., WAREHOUSING, TRANS. SERVICES       23       176,080       48,503       3,033.38         4810       TELEPHONE AND TELEGRAPH COMMUNICATIONS       75       1,241,501       1,232,478       74,592.76         4900       ELECTRIC WATER AND SANITARY SERVICE UTILITIES       8       2,069,489       1,766,557       106,146.08         4920       GAS UTILITIES       4       944,436       841,223       51,038.55         TCU-       TOT. TRANSPORTATION, COMMUNICATIONS AND UTILITIES       114       4,440,304       3,897,064       235,320.04         5010       MOTOR VEHICLES AND ALLIED PRODUCTS       3       1,598       1,598       101.89         5020       DRUGS, CHEMICALS AND ALLIED PRODUCTS       9       437,757       131,616       7,676.78         5070       HARDWARE, PLU	3670	ELECTRONIC COMPONENTS AND ACCESSORIES	11	16,424	15,484	985.98
4100       LOCAL AND HIGHWAY PASSENGER TRANSPORTATION         4200       MOTOR FREIGHT TRANS., WAREHOUSING, TRANS. SERVICES       23       176,080       48,503       3,033.38         4810       TELEPHONE AND TELEGRAPH COMMUNICATIONS       75       1,241,501       1,232,478       74,592.76         4900       ELECTRIC WATER AND SANITARY SERVICE UTILITIES       8       2,069,489       1,766,557       106,146.08         4920       GAS UTILITIES       4       944,436       841,223       51,038.55         TCU-       TOT. TRANSPORTATION, COMMUNICATIONS AND UTILITIES       114       4,440,304       3,897,064       235,320.04         5010       MOTOR VEHICLES AND AUTOMOTIVE EQUIPMENT       3       3,287       3,241       206.62         5020       DRUGS, CHEMICALS AND ALLIED PRODUCTS       3       1,598       1,598       101.89         5040       GROCERIES AND RELATED PRODUCTS       9       437,757       131,616       7,676.78         5070       HARDWARE, PLUMBING AND HEATING EQUIP. AND SUPPLIES       7       12,148       0       0.00         5080       MACHINERY, EQUIPMENT AND SUPPLIES       10       15,352       8,306       529.48         5090       MISCELLANEOUS WHOLESALERS       79       1,603,057       372,947	3900	MISCELLANEOUS MANUFACTURING				
4810       TELEPHONE AND TELEGRAPH COMMUNICATIONS       75       1,241,501       1,232,478       74,592.76         4900       ELECTRIC WATER AND SANITARY SERVICE UTILITIES       8       2,069,489       1,766,557       106,146.08         4920       GAS UTILITIES       4       944,436       841,223       51,038.55         TCU-       TOT.       TRANSPORTATION, COMMUNICATIONS AND UTILITIES       114       4,440,304       3,897,064       235,320.04         5010       MOTOR VEHICLES AND AUTOMOTIVE EQUIPMENT       3       3,287       3,241       206.62         5020       DRUGS, CHEMICALS AND ALLIED PRODUCTS       3       1,598       1,598       101.89         5040       GROCERIES AND RELATED PRODUCTS       9       437,757       131,616       7,676.78         5070       HARDWARE, PLUMBING AND HEATING EQUIP. AND SUPPLIES       7       12,148       0       0.00         5080       MACHINEY, EQUIPMENT AND SUPPLIES       10       15,352       8,306       529.48         5090       MISCELLANEOUS WHOLESALERS       79       1,603,057       372,947       23,495.25         5092       PETROLEUM AND PETROLEUM PRODUCTS       4       136,661       48,176       3,071.21	4100	LOCAL AND HIGHWAY PASSENGER TRANSPORTATION				
4900       ELECTRIC WATER AND SANITARY SERVICE UTILITIES       8       2,069,489       1,766,557       106,146.08         4920       GAS UTILITIES       4       944,436       841,223       51,038.55         TCU-       TOT. TRANSPORTATION, COMMUNICATIONS AND UTILITIES       114       4,440,304       3,897,064       235,320.04         5010       MOTOR VEHICLES AND AUTOMOTIVE EQUIPMENT       3       3,287       3,241       206.62         5020       DRUGS, CHEMICALS AND ALLIED PRODUCTS       3       1,598       1,598       101.89         5040       GROCERIES AND RELATED PRODUCTS       9       437,757       131,616       7,676.78         5070       HARDWARE, PLUMBING AND HEATING EQUIP. AND SUPPLIES       7       12,148       0       0.00         5080       MACHINERY, EQUIPMENT AND SUPPLIES       10       15,352       8,306       529.48         5090       MISCELLANEOUS WHOLESALERS       79       1,603,057       372,947       23,495.25         5092       PETROLEUM AND PETROLEUM PRODUCTS       4       136,661       48,176       3,071.21						
4920       GAS UTILITIES       4       944,436       841,223       51,038.55         TCU-       TOT. TRANSPORTATION, COMMUNICATIONS AND UTILITIES       114       4,440,304       3,897,064       235,320.04         5010       MOTOR VEHICLES AND AUTOMOTIVE EQUIPMENT       3       3,287       3,241       206.62         5020       DRUGS, CHEMICALS AND ALLIED PRODUCTS       3       1,598       1,598       101.89         5040       GROCERIES AND RELATED PRODUCTS       9       437,757       131,616       7,676.78         5070       HARDWARE, PLUMBING AND HEATING EQUIP. AND SUPPLIES       7       12,148       0       0.00         5080       MACHINERY, EQUIPMENT AND SUPPLIES       10       15,352       8,306       529.48         5090       MISCELLANEOUS WHOLESALERS       79       1,603,057       372,947       23,495.25         5092       PETROLEUM AND PETROLEUM PRODUCTS       4       136,661       48,176       3,071.21						
TCU-       TOT. TRANSPORTATION, COMMUNICATIONS AND UTILITIES       114       4,440,304       3,897,064       235,320.04         5010       MOTOR VEHICLES AND AUTOMOTIVE EQUIPMENT       3       3,287       3,241       206.62         5020       DRUGS, CHEMICALS AND ALLIED PRODUCTS       3       1,598       1,598       101.89         5040       GROCERIES AND RELATED PRODUCTS       9       437,757       131,616       7,676.78         5070       HARDWARE, PLUMBING AND HEATING EQUIP. AND SUPPLIES       7       12,148       0       0.00         5080       MACHINERY, EQUIPMENT AND SUPPLIES       10       15,352       8,306       529.48         5090       MISCELLANEOUS WHOLESALERS       79       1,603,057       372,947       23,495.25         5092       PETROLEUM AND PETROLUM PRODUCTS       4       136,661       48,176       3,071.21						
5020         DRUGS, CHEMICALS AND ALLIED PRODUCTS         3         1,598         1,598         101.89           5040         GROCERIES AND RELATED PRODUCTS         9         437,757         131,616         7,676.78           5070         HARDWARE, PLUMBING AND HEATING EQUIP. AND SUPPLIES         7         12,148         0         0.00           5080         MACHINERY, EQUIPMENT AND SUPPLIES         10         15,352         8,306         529.48           5090         MISCELLANEOUS WHOLESALERS         79         1,603,057         372,947         23,495.25           5092         PETROLEUM AND PETROLEUM PRODUCTS         4         136,661         48,176         3,071.21			114		3,897,064	
5020         DRUGS, CHEMICALS AND ALLIED PRODUCTS         3         1,598         1,598         101.89           5040         GROCERIES AND RELATED PRODUCTS         9         437,757         131,616         7,676.78           5070         HARDWARE, PLUMBING AND HEATING EQUIP. AND SUPPLIES         7         12,148         0         0.00           5080         MACHINERY, EQUIPMENT AND SUPPLIES         10         15,352         8,306         529.48           5090         MISCELLANEOUS WHOLESALERS         79         1,603,057         372,947         23,495.25           5092         PETROLEUM AND PETROLEUM PRODUCTS         4         136,661         48,176         3,071.21	5010	MOTOR VEHICLES AND AUTOMOTIVE EQUIPMENT	3	3,287	3,241	206.62
5080         MACHINERY, EQUIPMENT AND SUPPLIES         10         15,352         8,306         529.48           5090         MISCELLANEOUS WHOLESALERS         79         1,603,057         372,947         23,495.25           5092         PETROLEUM AND PETROLEUM PRODUCTS         4         136,661         48,176         3,071.21			3	1,598	1,598	101.89
5080         MACHINERY, EQUIPMENT AND SUPPLIES         10         15,352         8,306         529.48           5090         MISCELLANEOUS WHOLESALERS         79         1,603,057         372,947         23,495.25           5092         PETROLEUM AND PETROLEUM PRODUCTS         4         136,661         48,176         3,071.21			9	437,757	131,616	7,676.78
5092 PETROLEUM AND PETROLEUM PRODUCTS 4 136,661 48,176 3,071,21			7		0	0.00
5092 PETROLEUM AND PETROLEUM PRODUCTS 4 136,661 48,176 3,071,21					8,300 373 947	528.48 22 405 25
					48 176	23,485.25
				2,209,861		

PAGE 79 RUN DATE: 03/11/99 RUN NUMBER: 340.00

- \* MONTHLY \*
- \* EDITED \*

# BUSINESS ACTIVITY REPORTED IN FEBRUARY, 1999

# LOCATION : 14-000 VALENCIA COUNTY

SIC CODE		NO. TAX Returns	TOTAL REPORTED GROSS RECEIPTS	TAXABLE GROSS RECEIPTS	REPORTED TAX DUE
5200 5300 5310	BUILDING MATERIALS GENERAL MERCHANDISE, EXCEPT DEPARTMENT STORES DEPARTMENT STORES RETAIL FOOD STORES MOTOR VEHICLE DEALERS GASOLINE SERVICE STATIONS MOBILE HOME DEALERS MISCELLANEOUS VEHICLE AND AUTO ACCESSORY DEALERS APPAREL AND ACCESSORY STORES FURNITURE, HOME FURNISHINGS AND APPLIANCE STORES EATING AND DRINKING PLACES LIQUOR DISPENSERS - BY THE DRINK DRUG AND PROPRIETARY STORES MISCELLANEOUS RETAILERS TOT. RETAIL TRADE	4 16	638,245 468,406	327,301 322,944	20,865.43 20,429.83
5400	RETAIL FOOD STORES	21	5,865,838	5, 131, 070	8,227.69 325,612.12
5510 5540	GASOLINE SERVICE STATIONS	3	71,053 129,432	60,864 126,845	3,880.05 8,032.90
5592 5599	MOBILE HOME DEALERS MISCELLANEOUS VEHICLE AND AUTO ACCESSORY DEALERS	6 8	489,508 381,920	390,110 275,297	24,738.92 17,503.74
5600 5700	APPAREL AND ACCESSORY STORES	9	117,654	117,654	7,499.55
5800	EATING AND DRINKING PLACES	30	1,125,468	1,092,025	1,617.96 69,316.82
5813 5910	LIQUOR DISPENSERS - BY THE DRINK DRUG AND PROPRIETARY STORES	10	272,711	267,737	69,316.82 17,068.27 33,177.14
5990	MISCELLANEOUS RETAILERS	251	9,376,060	6,779,302	428,428.11
RETL	APPAREL AND ACCESSORY STORES FURNITURE, HOME FURNISHINGS AND APPLIANCE STORES EATING AND DRINKING PLACES LIQUOR DISPENSERS - BY THE DRINK DRUG AND PROPRIETARY STORES MISCELLANEOUS RETAILERS TOT. RETAIL TRADE	374	20,314,125	15,568,525	986,398.53
6000 6100	BANKS CREDIT AGENCIES, EXCEPT BANKS AND S-AND-L ASSOC.	13	260,353	206,795	13, 102.87
6200	SECUTY. AND COMDTY. BROKERS, DELRS., EXCGS., SERV.	3	15,631	15,631	987.86
6300 6510	SECUTY. AND COMDTY. BROKERS, DELRS., EXCGS., SERV. INSURANCE AGENTS, CARRIERS, BROKERS AND SERVICES REAL EST. OPER-LESR-AGT., ETC., AND TITLE ABSTRACT DEAL ESTATE SUBDIVIDERS AND DEVELOPERS	4 56	15,631 27,304 592,165	15,631 27,304 368,991	1,740.63 22,204.71
6550 6700					
FIRE	HOLDING AND OTHER INVESTMENT COMPANIES TOT. FINANCE, INSURANCE AND REAL ESTATE	84	598,426 1,511,992	267 , 836 904 , 67 1	17,074.57 56,243.02
7000	HOTELS, MOTELS, TRAILER PARKS AND OTHER LODGING PERSONAL SERVICES		85,429	63,268 303,604 337,592 630,760 173,517 7,519 327,210 597,883 214,653 1,829 1,284,811 97,711 4,040,357	4,033.31
7200 7300	PERSONAL SERVICES MISCELLANEOUS BUSINESS SERVICES	98 93	339,723 449,446	303,604 337 592	18,643.01 21,007.95
7500	MISCELLANEOUS BUSINESS SERVICES AUTOMOBILE RENTAL, REPAIR AND OTHER SERVICES MISCELLANEOUS REPAIR SERVICES AMUSEMENT AND RECREATION SERVICES PHYSICIANS, DENTISTS AND OTHERS HOSPITALS AND OTHER HEALTH SERVICES LEGAL SERVICES EDUCATIONAL SERVICES	55	671,659	630,760	39,527.88
7600 7900	MISCELLANEOUS REPAIR SERVICES AMUSEMENT AND RECREATION SERVICES	22 12	271,886 7 546	173,517	10,616.90 466.50
8010	PHYSICIANS, DENTISTS AND OTHERS	31	331,205	327,210	20,240.85
8060 8100	HOSPITALS AND OTHER HEALTH SERVICES	13	664,261	597,883	37,905.76 13,341.53
8200	EDUCATIONAL SERVICES	5	113,837	1.829	13,341.53
8900	MISCELLANEOUS SERVICES	240	1,768,412	1,284,811	78,479.45
8910 SERV	ENGINEERING AND ARCHITECTURAL SERVICES Tot. Services	12 612	137,952 5,056,059	97,711 4 040 357	6,054.90 250,433.79
			0,000,000	4,040,001	200,400.70
9999	NONCLASSIFIABLE ESTABLISHMENTS - (SERVICES)	3	9,255	639	36.34
TOT-	TOTAL FOR ALL INDUSTRIES IN THIS LOCATION	1,615	45 , 906 , 828	29,877,653	1,865,485.96
TEL-	INTERSTATE TELECOMMUNICATIONS	62	239,443	239,438	10, 176.11

#### TAXATION AND REVENUE DEPARTMENT STATE OF NEW MEXICO COMBINED REVENUE SYSTEM \* MONTHLY \* ANALYSIS OF GROSS RECEIPTS TAX BY STANDARD INDUSTRIAL CLASSIFICATION

\* EDITED \*

,

-

# BUSINESS ACTIVITY REPORTED IN FEBRUARY, 1999

# LOCATION : 77-000 R & D SERVICES

SIC CODE		NO. TAX RETURNS	TOTAL REPORTED GROSS RECEIPTS	TAXABLE GROSS RECEIPTS	REPORTED TAX DUE
3400 3900 MFG-	PRIMARY METAL INDUST., FABRICATED METAL PRODUCTS MISCELLANEOUS MANUFACTURING TOT. MANUFACTURING	6	334,344	61,712	3,085.60
5090 WHSL	MISCELLANEOUS WHOLESALERS Tot. Wholesale trade				
5300 5990 RETL	GENERAL MERCHANDISE, EXCEPT DEPARTMENT STORES MISCELLANEOUS RETAILERS TOT. RETAIL TRADE	5	29,415	28,965	1,448.26
6300 FIRE	INSURANCE AGENTS, CARRIERS, BROKERS AND SERVICES Tot. Finance, insurance and real estate				
7300 7391	MISCELLANEOUS BUSINESS SERVICES COMMERCIAL RESEARCH AND DEVELOPMENT LABORATORIES	7	849,156	88,114	4,405.69
7600 8900 8910	MISCELLANEOUS REPAIR SERVICES MISCELLANEOUS SERVICES ENGINEERING AND ARCHITECTURAL SERVICES	15	664,614	550, 526	27,526.32
SERV	TOT. SERVICES	27	1,714,423	839,292	41,964.61
тот-	TOTAL FOR ALL INDUSTRIES IN THIS LOCATION	44	4,348,434	960,070	48,003.50
			, , , , , , , , , , , , , , , , , , , ,	2	.=,

\* MONTHLY \* \* EDITED \*

# BUSINESS ACTIVITY REPORTED IN FEBRUARY, 1999

LOCATION : 88-000 OUT-OF-STATE

SIC CODE		NO. TAX RETURNS	TOTAL REPORTED Gross receipts	TAXABLE GROSS RECEIPTS	REPORTED TAX DUE
0700	AGRICULTURAL SERVICES	4	83,944	26.464	1,323.22
AGRI	TOT. AGRICULTURE	4	83,944	26 , 464 26 , 464	1,323.22
1310	CRUDE PETROL., NATURAL GAS, NATURAL GAS LIQUIDS				
1381	OIL AND GAS WELL DRILLING	3	12,486	6,986	349.30
1389 1474	OIL AND GAS FIELD SERVICES, EXCEPT DRILLING Potash	23	3,764,669	379,573	18,978.67
MINE	TOT. MINING	30	14,875,119	1,550,685	77,534.26
1500	GENERAL BUILDING CONTRACTORS	19	1,843,209	1,451,083	72,554.16
1610	HIGHWAY CONTRACTORS		1,040,200	1,401,000	72,004.10
1620	NON-BUILDING HEAVY CONTRACTORS, EXCEPT HIGHWAY				
1700	SPECIAL TRADE CONTRACTORS	77	3,573,856	2,737,309	136,865.43
CONS	TOT. CONTRACT CONSTRUCTION	102	5,742,852	4,231,667	211,583.35
2000 2300	FOOD AND KINDRED PRODUCTS, EXCEPT MEAT PRODUCTS Apparel and textile mill products	4	178,473	3,944	197.20
2400	LUMBER, WOOD AND PAPER PRODUCTS	3	99,967	99,967	4,998.36
2700	PRINTING AND PUBLISHING	3 25 16 5 10 18 8 10 6	1,587,521	954,473	47,723.66
2800	CHEMICALS AND ALLIED PRODUCTS	16	614,532	207.034	10,351.73
2900	PETROLEUM REFINING AND RELATED INDUSTRIES	5	676,930	443,881	22, 194.07
3200	STONE, CLAY, GLASS, AND CONCRETE PRODUCTS	10	504,249	221,746	11,087.30
3400	PRIMARY METAL INDUST., FABRICATED METAL PRODUCTS	18	4,332,822	3, 132, 467	156,623.35
3500	MACHINERY, EXCEPT ELECTRICAL	8	3,384,454	42,001	2,100.04
3600	ELECTRICAL MACHINERY, EQUIPMENT AND SUPPLIES	10	1,613,267	607,408	30,370.40
3670		6	346,792	99,967 954,473 207,034 443,881 221,746 3,132,467 42,001 607,408 201,338	10,066.90
3700 3800	TRANSPORTATION EQUIPMENT PROF., SCIENTIF., OPTIC., OTHER PRECIS. INSTRUMTS.	10			
3900	MISCELLANEOUS MANUFACTURING	153	12 453 041	2 185 519	109,275.95
MFG-	TOT. MANUFACTURING	272	28 358 578	197,557 2,185,519 8,780,727	439,036.37
			20,000,010	0,100,121	400,000101
4000	RAILROAD TRANSPORTATION				
4100	LOCAL AND HIGHWAY PASSENGER TRANSPORTATION	8 25	228,519	224,254	11,212.70
4200		25	24,855,682	388,518	19,425.90
4500				700.000	~ ~ ~ ~ ~
4810 4830	TELEPHONE AND TELEGRAPH COMMUNICATIONS	22	849,088	768,238	38,411.91
4830	RADIO AND TELEVISION BROADCASTING Electric water and sanitary service utilities	6	3,638,199	797,305	39,865.23
4900	GAS UTILITIES	5	2,077,157	433 409	21,670.44
TCU-	TOT. TRANSPORTATION, COMMUNICATIONS AND UTILITIES	71	32,643,954	797,305 433,409 3,404,147	170,207.35
5010	MOTOR VEHICLES AND AUTOMOTIVE EQUIPMENT	32	4,925,979	2,148,179	107,408.96
5020	DRUGS, CHEMICALS AND ALLIED PRODUCTS	47	10,812,209 16,155,270	1,008,132	50,406.62
5040	GROCERIES AND RELATED PRODUCTS	36	16,155,270	808,679	40,433.96

\* MONTHLY \* \* EDITED \*

# BUSINESS ACTIVITY REPORTED IN FEBRUARY, 1999

# LOCATION : 88-000 OUT-OF-STATE

SIC CODE		NO. TAX RETURNS	TOTAL REPORTED Gross receipts	TAXABLE GROSS RECEIPTS	REPORTED TAX DUE
5060	FLECTRICAL COODS AND HOUSEHOLD ADDLIANCES	21	12,324,628	1 2E0 E4E	62,977.27
5070	ELECTRICAL GOODS AND HOUSEHOLD APPLIANCES Hardware, plumbing and heating equip. And supplies	21		1,209,040	02,8//.2/ 7 400 EE
5080	MACHINERY, EQUIPMENT AND SUPPLIES	21	2,947,960	146,0/1	7,433.55
	MACHINERY, EQUIPMENT AND SUPPLIES	/0	9,250,098	4,885,095	244,304.83
5090	MISCELLANEOUS WHOLESALERS	458	172,815,219	8,896,898	444,844.95
5092	PETROLEUM AND PETROLEUM PRODUCTS	27	26,789,202	96,834-	4,841.69-
WHSL	HARDWARE, PLUMBING AND HEATING EQUIP. AND SUPPLIES MACHINERY, EQUIPMENT AND SUPPLIES MISCELLANEOUS WHOLESALERS PETROLEUM AND PETROLEUM PRODUCTS TOT. WHOLESALE TRADE BUILDING MATERIALS HARDWARE STORES FARM EQUIPMENT DEALERS CENERAL MERCHANDISE EXCEPT DEPARTMENT STORES	718	9,250,098 172,815,219 26,789,202 256,020,563		
5200	BUILDING MATERIALS	24	1,679,906	156,877 107,617 1,618 340,064 2,190,908 13,140	7,843.84
5251	HARDWARE STORES	9	291,036	107.617	5,380.85
5252	FARM EQUIPMENT DEALERS	7	36,239	1.618	80.92
5300	GENERAL MERCHANDISE, EXCEPT DEPARTMENT STORES	10	359,617	340,064	17.003.20
5310	DEPARTMENT STORES	4	2.205.599	2,190,908	109,545.39
5400	RETAIL FOOD STORES	5	18 301	13 140	656.98
5510	MOTOR VEHICLE DEALERS	-	10,001	10,140	000.00
5540	GASOLINE SERVICE STATIONS	6	4,875,395		
5592	MOBILE HOME DEALERS				
5599	MUDILL HUML DEALERS MISCELLANEOUS VEHICLE AND AUTO ACCESSORY DEALERS	45	2 081 591	202 004	10 110 57
	MISCELLANEOUS VEHICLE AND AUTO ACCESSORY DEALERS	15	2,061,581	202,991	10, 149.57
5600	APPAREL AND ACCESSORY STORES	9	300,502	107,545	5,377.24
5700	FURNITURE, HOME FURNISHINGS AND APPLIANCE STORES	19	607,402	517,578	25,878.91
5800	EATING AND DRINKING PLACES	11	168 , 302	168 , 292	8,414.61
5910	DRUG AND PROPRIETARY STORES	9	4,473,290	1,549,131	77 , 456 . 56
5990	MISCELLANEOUS RETAILERS	754	65,489,519	25,543,180	1,277,159.19
RETL	FURNITURE, HOME FURNISHINGS AND APPLIANCE STORES EATING AND DRINKING PLACES DRUG AND PROPRIETARY STORES MISCELLANEOUS RETAILERS TOT. RETAIL TRADE	885	82,637,989	202,991 107,545 517,578 168,292 1,549,131 25,543,180 31,050,264	1,552,513.46
6000	BANKS CREDIT AGENCIES, EXCEPT BANKS AND S-AND-L ASSOC. SAVINGS AND LOAN ASSOCIATIONS				
6100	CREDIT AGENCIES, EXCEPT BANKS AND S-AND-L ASSOC.	14	4,477,018	3,397,378	169,868.91
6120	SAVINGS AND LOAN ASSOCIATIONS	3	4,477,018 2,070	3,397,378 139	6.95
6200	SECUTY. AND COMDTY. BROKERS, DELRS., EXCGS., SERV.				
6300	SECUTY. AND COMDTY. BROKERS, DELRS., EXCGS., SERV. INSURANCE AGENTS, CARRIERS, BROKERS AND SERVICES REAL EST. OPER-LESR-AGT., ETC., AND TITLE ABSTRACT	5	15,477	15.477	773.83
6510	REAL EST. OPER-LESR-AGT., ETC., AND TITLE ABSTRACT	24	2.655.921	1.892.192	94,609.60
6550	REAL ESTATE SUBDIVIDERS AND DEVELOPERS		_,	.,,	- ,,
6700	HOLDING AND OTHER INVESTMENT COMPANIES	8	382,248	166 838-	8,341.92-
FIRE	TOT. FINANCE, INSURANCE AND REAL ESTATE	60	8,019,807	166 , 838 - 5 , 625 , 42 1	281,271.05
7000	HOTELS, MOTELS, TRAILER PARKS AND OTHER LODGING PERSONAL SERVICES	13	438 947	438 947	21,947.34
7200	PERSONAL SERVICES	17	730, 347	430,347	21,547.34
7300	FLAJUNAL JERVICES Micceli Aneone Business Sedvices	193	202,030		8,064.35
7500	MISCELLANEUUS DUSINESS SERVICES	193	10,328,739	10,318,177	515,908.88
	AUTOMOBILE RENTAL, REPAIR AND UTHER SERVICES	44	2,444,142	2,134,396	106,719.83
7600	MISCELLANEOUS BUSINESS SERVICES AUTOMOBILE RENTAL, REPAIR AND OTHER SERVICES MISCELLANEOUS REPAIR SERVICES MOTION PICTURE THEATERS AND PRODUCTION	35	2,877,235	438,947 161,287 10,318,177 2,134,396 911,509	45,575.44
7800					
7900	AMUSEMENT AND RECREATION SERVICES	6	141,739	141,739	7,086.96
8010	PHYSICIANS, DENTISTS AND OTHERS			-	-
8060	HOSPITALS AND OTHER HEALTH SERVICES	4	160,289	156,590	7,829.50
8100	HOSPITALS AND OTHER HEALTH SERVICES LEGAL SERVICES	5	128,271	104,258	5,212.92
		-	,		-,-,-,-

PAGE 83 RUN DATE: 03/11/99 RUN NUMBER: 340.00

\* MONTHLY \*

\* EDITED \*

# BUSINESS ACTIVITY REPORTED IN FEBRUARY, 1999

LOCATION : 88-000 OUT-OF-STATE

SIC CODE		NO. TAX RETURNS	TOTAL REPORTED Gross receipts	TAXABLE GROSS RECEIPTS	REPORTED Tax due
8200 8600	EDUCATIONAL SERVICES NONPROFIT MEMBERSHIP ORGANIZATIONS	7	76,120	55,785	2,789.27
8900 8910 SERV	MISCELLANEOUS SERVICES Engineering and architectural services Tot. Services	541 25 895	118,619,223 2,037,757 143,802,232	16,220,757 1,962,494 32,865,532	811,037.98 98,124.71 1,643,276.82
9282 9300 9393 GOVT	STATE GOVERNMENT - EDUCATIONAL INSTITUTIONS LOCAL GOVERNMENT - COUNTIES LOCAL GOVERNMENT - MUNICIPALITIES TOT. GOVERNMENT	3	30,715	30,715	1,535.75
9999	NONCLASSIFIABLE ESTABLISHMENTS - (SERVICES)	4	76,299	25,254	1,262.68
тот-	TOTAL FOR ALL INDUSTRIES IN THIS LOCATION	3,044	572 , 292 , 05 1	106 , 650 , 242	5,332,512.76
TEL-	INTERSTATE TELECOMMUNICATIONS	16	1,045,002	1,045,002	44,628.84

#### STATE OF NEW MEXICU COMBINED REVENUE SYSTEM ANALYSIS OF GROSS RECEIPTS TAX BY STANDARD INDUSTRIAL CLASSIFICATION

RUN DATE: 03/11/99 RUN NUMBER: 340.00

\* MONTHLY \* \* EDITED \*

LOCATION	:	44-000	LEASED	VEHICLES	
----------	---	--------	--------	----------	--

SIC CODE		NO. TAX RETURNS	TOTAL REPORTED GROSS RECEIPTS	TAXABLE GROSS RECEIPTS	REPORTED TAX DUE
4 100 4500 TCU-	LOCAL AND HIGHWAY PASSENGER TRANSPORTATION AIR TRANSPORTATION TOT. TRANSPORTATION, COMMUNICATIONS AND UTILITIES				
5510 5990 RETL	MOTOR VEHICLE DEALERS MISCELLANEOUS RETAILERS TOT. RETAIL TRADE	6 6 12	16,105 91,312 107,417	16,105 91,312 107,417	805.27 4,565.59 5,370.86
6100 FIRE	CREDIT AGENCIES, EXCEPT BANKS AND S-AND-L ASSOC. Tot. Finance, insurance and real estate				
7500 8900 SERV	AUTOMOBILE RENTAL, REPAIR AND OTHER SERVICES MISCELLANEOUS SERVICES TOT. SERVICES	19 18 37	6,497,031 1,419,474 7,916,506	6,478,446 1,419,425 7,897,870	323,922.28 70,971.23 394,893.51
TOT -	TOTAL FOR ALL INDUSTRIES IN THIS LOCATION	52	8,073,668	8,055,033	402,751.63

#### TAXATION AND REVENUE DEPARTMENT STATE OF NEW MEXICO COMBINED REVENUE SYSTEM ANALYSIS OF GROSS RECEIPTS TAX BY STANDARD INDUSTRIAL CLASSIFICATION

PAGE 85 RUN DATE: 03/11/99 RUN NUMBER: 340.00

\* MONTHLY \* \* EDITED \*

# BUSINESS ACTIVITY REPORTED IN FEBRUARY, 1999

# LOCATION : 55-000 GOVERNMENTAL GRS

SIC CODE		NO. TAX RETURNS	TOTAL REPORTED GROSS RECEIPTS	TAXABLE GROSS RECEIPTS	REPORTED TAX DUE
1620 1700 CONS	NON-BUILDING HEAVY CONTRACTORS, EXCEPT HIGHWAY Special trade contractors Tot. Contract construction	5	133,795	64,888	3,244.40
3800 MFG-	PROF., SCIENTIF., OPTIC., OTHER PRECIS. INSTRUMTS. Tot. Manufacturing				
4100 4500 4900 TCU-	LOCAL AND HIGHWAY PASSENGER TRANSPORTATION Air transportation Electric water and sanitary service utilities Tot. transportation, communications and utilities	40	1,952,544	1,875,635	95,537.38
5090 WHSL	MISCELLANEOUS WHOLESALERS TOT. WHOLESALE TRADE				
5510 5990 RETL	MOTOR VEHICLE DEALERS Miscellaneous Retailers Tot. Retail trade	7	241,114	227,136	12,358.09
7300 7500 8100	MISCELLANEOUS BUSINESS SERVICES Automobile Rental, Repair and other services Legal Services	18	344,546	344,546	344,546.00
8200	EDUCATIONAL SERVICES	3	66,618	66,618	3,330,92
8900	MISCELLANEOUS SERVICES	13	592,423	592,423	101,259.23
8910 SERV	ENGINEERING AND ARCHITECTURAL SERVICES TOT. SERVICES	38	1,038,265	1,005,266	449,220.10
9100 9200	FEDERAL GOVERNMENT - ALL OTHER STATE GOVT EXCLUDE EDUCATION AND INSTITUTIONS		.,,	.,,	,
9282	STATE GOVERNMENT - EDUCATIONAL INSTITUTIONS	12	4,837,633	4,087,616	204,380.82
9300	LOCAL GOVERNMENT - COUNTIES	13	1,497,950	1,257,221	62,861.05
9393	LOCAL GOVERNMENT - MUNICIPALITIES	48	18 , 908 , 500	18,595,673	929,783.66
9395 GOVT	LOCAL GOVERNMENT - SCHOOL DISTRICTS TOT. GOVERNMENT	85	26,393,689	24,718,711	1,235,935.62
9999	NONCLASSIFIABLE ESTABLISHMENTS - (SERVICES)	6	518,535	518,535	25,926.75
тот-	TOTAL FOR ALL INDUSTRIES IN THIS LOCATION	184	30,400,813	28,412,346	1,822,331.06

\* MONTHLY \* \* EDITED \*

# BUSINESS ACTIVITY REPORTED IN FEBRUARY, 1999

SIC CODE		NO. TAX RETURNS	TOTAL REPORTED Gross receipts	TAXABLE GROSS RECEIPTS	REPORTED TAX DUE
0100 0700	AGRICULTURAL PRODUCTION Agricultural services Forestry and fisheries Tot. Agriculture	18	729,965	630,202	36 , 630 . 48
0800 AGR I	FORESTRY AND FISHERIES Tot. Agriculture	27	857,131	686,107	39,879.99
1094 1310	URANIUM CRUDE PETROL., NATURAL GAS, NATURAL GAS LIQUIDS				
1381 1389	OIL AND GAS WELL DRILLING OIL AND GAS FIELD SERVICES, EXCEPT DRILLING TOT, MINING	3	28,582	24,582	1,428.82
MINE			145, 199	107,019	6,220.46
1500	GENERAL BUILDING CONTRACTORS Highway contractors Non-Building Heavy contractors, except Highway Special Trade contractors Tot. Contract construction	540	62,640,677	46,858,259 8,989,739 465,845 12,802,295 69,116,138	2,723,636.41 522.528.59
1610	HIGHWAY CUNIKACIUKS	17	077 025	0,309,739 AR5 845	27,077.23
1620 1700	SPECIAL TRADE CONTRACTORS	752	42.632.394	12.802.295	744, 131.68
CONS	TOT. CONTRACT CONSTRUCTION	1,322	10,772,575 977,925 42,632,394 117,023,572	69,116,138	4,017,373.91
2000	FOOD AND KINDRED PRODUCTS, EXCEPT MEAT PRODUCTS MEAT PACKING AND OTHER MEAT PRODUCTS APPAREL AND TEXTILE MILL PRODUCTS LUMBER, WOOD AND PAPER PRODUCTS PRINTING AND PUBLISHING CHEMICALS AND ALLIED PRODUCTS PETROLEUM REFINING AND RELATED INDUSTRIES STONE, CLAY, GLASS, AND CONCRETE PRODUCTS PRIMARY METAL INDUST., FABRICATED METAL PRODUCTS MACHINERY, EXCEPT ELECTRICAL ELECTRICAL MACHINERY, EQUIPMENT AND SUPPLIES ELECTRONIC COMPONENTS AND ACCESSORIES TRANSPORTATION FOULTMENT	10	5,415,516 277,675 1,149,668	519,996 5,311 57,364	30,224.74
2010	MEAT PACKING AND OTHER MEAT PRODUCTS	4	277,675	5,311	308.70 3,334.25
2300 2400	APPAREL AND TEXTILE MILL PRODUCTS	12	1,149,668 4,268,554 14,438,916 52,277	177 901	10.340.49
2700	DETNTING AND DUBITSHING	84	14.438.916	11.361.431	660,379.40
2800	CHEMICALS AND ALLIED PRODUCTS	4	52,277	177,901 11,361,431 30,573	1,777.04
2900	PETROLEUM REFINING AND RELATED INDUSTRIES				
3200	STONE, CLAY, GLASS, AND CONCRETE PRODUCTS	16	3,250,726	81,600	4,743.00
3400	PRIMARY METAL INDUST., FABRICATED METAL PRODUCTS	28	5,055,499	806,678	46,888.13 7,054.90
3500 3600	MACHINERY, EXCEPT ELECTRICAL	10	2,325,070	999 818	58,114.40
3670	FLECTRONIC COMPONENTS AND ACCESSORIES	12	3,250,726 5,065,499 2,325,676 2,206,078 2,990,753	81,600 806,678 121,375 999,818 1,241,116	72,139.88
3700	TRANSPORTATION EQUIPMENT		_,,.		
3800	PROF., SCIENTIF., OPTIC., OTHER PRECIS. INSTRUMTS.	13	16, 180, 142	1,040,957 3,368,269 20,654,472	60 , 505 . 66
3900	MISCELLANEOUS MANUFACTURING	413	38,247,803	3,368,269	195,769.62
MFG-	TOT. MANUFACTURING	655			
4100	LOCAL AND HIGHWAY PASSENGER TRANSPORTATION	23	1,131,089	937,791 1,009,747 121,814 19,471,417 1,562,324	54,430.26
4200	MOTOR FREIGHT TRANS., WAREHOUSING, TRANS. SERVICES	70	3,776,600	1,009,747	58,691.55
4500	AIR TRANSPORTATION	13	164,272	121,814	7,080.48
4810	TELEPHONE AND TELEGRAPH COMMUNICATIONS	13 68 16	20,150,571	18,4/1,41/	1,131,714.36 90,810.10
4830 4900	RADIO AND TELEVISION BROADCASTING Electric water and sanitary service utilities	10	5, 150, 422	1,302,324	30,810.10
4920	GAS UTILITIES				
TCU-	TOT. TRANSPORTATION, COMMUNICATIONS AND UTILITIES	197	76,383,571	52,600,596	3 , 057 , 269 . 05
5010	MOTOR VEHICLES AND AUTOMOTIVE EQUIPMENT	52	8,138,612	1,341,994	78,003.42

1



# TAXATION AND REVENUE DEPARTMENT STATE OF NEW MEXICO COMBINED REVENUE SYSTEM

\* MONTHLY \* \* EDITED \*

ANALYSIS OF GROSS RECEIPTS TAX BY STANDARD INDUSTRIAL CLASSIFICATION

# BUSINESS ACTIVITY REPORTED IN FEBRUARY, 1999

LOCATION : 02-100 ALBUQUERQUE

SIC CODE		NO. TAX RETURNS	TOTAL REPORTED Gross receipts	TAXABLE GROSS RECEIPTS	REPORTED Tax due
5020	DRUGS, CHEMICALS AND ALLIED PRODUCTS GROCERIES AND RELATED PRODUCTS ELECTRICAL GOODS AND HOUSEHOLD APPLIANCES HARDWARE, PLUMBING AND HEATING EQUIP. AND SUPPLIES MACHINERY, EQUIPMENT AND SUPPLIES MISCELLANEOUS WHOLESALERS PETROLEUM AND PETROLEUM PRODUCTS TOT. WHOLESALE TRADE BUILDING MATERIALS	14	2,114,808	557,667 1,188,181 1,484,995 1,725,046 8,636,073 17,883,274 1,305,281 34,122,510	32,414.37
5040 5060	GRUCERIES AND RELATED PRUDUCTS	43	17, 182, 634	1,188,181	69,062.99
5070	ELECTRICAL GUUDS AND HUSEHULD APPLIANCES	34	10,413,540	1,484,995	86,315.33
5080	MACHINERY FOULDMENT AND SUPPLIES	74	16 223 908	8 536 073	E01 971 74
5090	MISCELLANFOUS WHOLESALERS	569	94 049 639	17 883 274	1 039 422 58
5092	PETROLEUM AND PETROLEUM PRODUCTS	6	1,723,632	1.305 281	75 869 46
WHSL	TOT. WHOLESALE TRADE	831	162, 124, 297	34, 122, 510	1,983,328.20
0200		20	8,039,312	4,366,160 521,508	
5251 5252	HARDWARE STORES FARM EQUIPMENT DEALERS GENERAL MERCHANDISE, EXCEPT DEPARTMENT STORES DEPARTMENT STORES RETAIL FOOD STORES MOTOR VEHICLE DEALERS GASOLINE SERVICE STATIONS MOBILE HOME DEALERS MISCELLANEOUS VEHICLE AND AUTO ACCESSORY DEALERS APPAREL AND ACCESSORY STORES FURNITURE HOME FURNISHINGS AND APPLIANCE STORES	14	1,214,776	521,508	30,312.65
5300	GENERAL MERCHANDISE, EXCEPT DEPARTMENT STORES	67	6,950,763	5,207,829	302,705.08
5310	DEPARTMENT STORES	12	20, 492, 303	5,207,829 19,126,685 49,663,939 5,486,328 965,175 3,398,931 5,049,421 11,780,116 10,619,340 30,060,877 4,217,106 7,304,837	1,111,738.57
5400	RETAIL FOOD STORES	76	55,018,259	49,663,939	2,886,715.78
5510	MOTOR VEHICLE DEALERS	57	11,355,594	5,486,328	318,892.81
5540	GASOLINE SERVICE STATIONS	31	1,323,618	965,175	56,100.80
5592	MOBILE HOME DEALERS	21	3,938,956	3,398,931	197,562.87
5599	MISCELLANEOUS VEHICLE AND AUTO ACCESSORY DEALERS	71	6,670,297	5,049,421	293,497.59
5600 5700	APPAKEL AND AUCESSURT STURES	160	12,074,142	11,780,116	684,715.75
5800	FURNITURE, HUME FURNISHINGS AND APPLIANCE STURES	105	12,330,779	10,619,340	617,249.14
5813	I TOUDD DISDENSEDS - BY THE DDINK	405	4 247 702	4 217 106	1,747,109.37
5910	DRUG AND PROPRIETARY STORES	11	13 092 068	7 304 837	424 593 66
5920	PACKAGE LIQUOR STORES		10,002,000	7,004,007	424,000.00
5990	MISCELLANEOUS RETAILERS	1.620	224.389.539	161.669.259	9 396 427 96
RETL	APPAREL AND ACCESSORY STORES FURNITURE, HOME FURNISHINGS AND APPLIANCE STORES EATING AND DRINKING PLACES LIQUOR DISPENSERS - BY THE DRINK DRUG AND PROPRIETARY STORES PACKAGE LIQUOR STORES MISCELLANEOUS RETAILERS TOT. RETAIL TRADE	2,698	412,294,364	161,669,259 319,940,797	18,595,827.81
6000	BANKS CREDIT AGENCIES, EXCEPT BANKS AND S-AND-L ASSOC. SAVINGS AND LOAN ASSOCIATIONS SECUTY. AND COMDTY. BROKERS, DELRS., EXCGS., SERV. INSURANCE AGENTS, CARRIERS, BROKERS AND SERVICES REAL EST. OPER-LESR-AGT., ETC., AND TITLE ABSTRACT REAL ESTATE SUBDIVIDERS AND DEVELOPERS HOLDING AND OTHER INVESTMENT COMPANIES TOT. FINANCE, INSURANCE AND REAL ESTATE	11	5,149,766	2,636,386	153,239.95
6100	CREDIT AGENCIES, EXCEPT BANKS AND S-AND-L ASSOC.	22	2,168,662	1,213,556	70,537.95
6120 6200	SAVINGS AND LUAN ASSUCIATIONS	5	55,993	13,661	794.06
6300	SECULT. AND CUMULT. DRUKERS, DELKS., EACGS., SERV.	23	2,210,012	2,191,248	127,366.37
6510	DEAL FOT ODED-LEOD-AGT FTC AND TITLE ADSTDACT	220	19 320 090	7 761 299	75,156.89 451,105.50
6550	REAL EST. OF CREESE AGE., LIC., AND TITLE ADSTRACT	23	7 069 861	1 378 457	80,122.80
6700	HOLDING AND OTHER INVESTMENT COMPANIES	35	2 843 234	452 836	26,321.09
FIRE	TOT. FINANCE, INSURANCE AND REAL ESTATE	506	40,715,689	16,940,556	984,644.61
7000	HOTELS, MOTELS, TRAILER PARKS AND OTHER LODGING PERSONAL SERVICES MISCELLANEOUS BUSINESS SERVICES COMMERCIAL RESEARCH AND DEVELOPMENT LABORATORIES AUTOMOBILE RENTAL, REPAIR AND OTHER SERVICES MISCELLANEOUS REPAIR SERVICES	135	12,857,168	10,208,673 9,057,554 48,328,668 1,472,643 13,330,200 1,387,582	593,379.11
7200	PERSONAL SERVICES	995	9,765,906	9,057,554	526,460.97
7300	MISCELLANEOUS BUSINESS SERVICES	1,504	91,774,720	48,328,668	2,809,304.82
7391	CUMMERCIAL RESEARCH AND DEVELOPMENT LABORATORIES	17	3,815,050	1,472,643	85,597.36
7500	AUTUMUBILE KENTAL, KEPAIK AND UTMEK SERVICES	290	15,015,403	13,330,200	774,753.74
7600	MISCELLANEUUS KEPAIK SEKVICES	161	3,478,790	1,387,582	80,653.20

PAGE 87 RUN DATE: 03/11/99 RUN NUMBER: 340.00

\* MONTHLY \* \* EDITED \*

# BUSINESS ACTIVITY REPORTED IN FEBRUARY, 1999

LOCATION : 02-100 ALBUQUERQUE

SIC CODE		NO. TAX RETURNS	TOTAL REPORTED Gross receipts	TAXABLE GROSS RECEIPTS	REPORTED TAX DUE
7800 7900 8010 8060 8100 8200 8600 8900 8900 8910 SERV	MOTION PICTURE THEATERS AND PRODUCTION AMUSEMENT AND RECREATION SERVICES PHYSICIANS, DENTISTS AND OTHERS HOSPITALS AND OTHER HEALTH SERVICES LEGAL SERVICES EDUCATIONAL SERVICES NONPROFIT MEMBERSHIP ORGANIZATIONS MISCELLANEOUS SERVICES ENGINEERING AND ARCHITECTURAL SERVICES TOT. SERVICES	22 68 568 149 557 88 38 2,249 187 7,028	1,970,346 2,845,408 21,889,050 18,681,158 19,765,885 2,344,859 1,016,982 78,562,025 20,384,863 304,167,612	1,798,583 1,615,369 20,935,828 17,067,790 18,883,668 2,218,025 694,981 46,395,097 9,211,717 202,606,376	104,542.61 93,837.12 1,216,864.83 992,065.30 1,097,573.47 128,909.62 40,395.76 2,696,366.54 535,403.90 11,776,108.35
9200 9300 GOVT	STATE GOVT EXCLUDE EDUCATION AND INSTITUTIONS LOCAL GOVERNMENT - COUNTIES TOT. GOVERNMENT	5	21, 108	18,511	1,075.94
9999	NONCLASSIFIABLE ESTABLISHMENTS - (SERVICES)	40	2,563,330	1,064,006	61,845.36
TOT-	TOTAL FOR ALL INDUSTRIES IN THIS LOCATION	13,316	1,213,591,433	717,857,088	41,724,100.05
TEL-	INTERSTATE TELECOMMUNICATIONS	30	4,427,252	4,427,220	188,156.87



### TAXATION AND REVENUE DEPARTMENT STATE OF NEW MEXICO COMBINED REVENUE SYSTEM ANALYSIS OF GROSS RECEIPTS TAX BY STANDARD INDUSTRIAL CLASSIFICATION

PAGE 89 RUN DATE: 03/11/99 RUN NUMBER: 340.00

\* MONTHLY \* \* EDITED \*

#### BUSINESS ACTIVITY REPORTED IN FEBRUARY, 1999

LOCATION	:	02-200	LOS	RANCHOS	DE	ALB

SIC CODE		NO. TAX RETURNS	TOTAL REPORTED Gross receipts	TAXABLE GROSS RECEIPTS	REPORTED TAX DUE
0700 AGRI	AGRICULTURAL SERVICES TOT. AGRICULTURE				
1500 1610 1700	GENERAL BUILDING CONTRACTORS Highway contractors Special trade contractors	21	935,705	880,290	51,717.07
CONS	TOT. CONTRACT CONSTRUCTION	37	1 , 409 , 957	1,059,048	62,219.10
2000 2400 2700 2900 3400 3600 3900	FOOD AND KINDRED PRODUCTS, EXCEPT MEAT PRODUCTS LUMBER, WOOD AND PAPER PRODUCTS PRINTING AND PUBLISHING PETROLEUM REFINING AND RELATED INDUSTRIES PRIMARY METAL INDUST., FABRICATED METAL PRODUCTS ELECTRICAL MACHINERY, EQUIPMENT AND SUPPLIES MISCELLANEOUS MANUFACTURING	9	66.955	20,641	1,212.69
MFG-	TOT. MANUFACTURING	16	272,732	158,953	9,338.46
48 10 4900 4920	TELEPHONE AND TELEGRAPH COMMUNICATIONS Electric water and sanitary service utilities GAS utilities	8	88,864	88,511	5,200.00
TCU-	TOT. TRANSPORTATION, COMMUNICATIONS AND UTILITIES	12	320,648	318,391	18,705.48
5010 5090 WHSL	MOTOR VEHICLES AND AUTOMOTIVE EQUIPMENT MISCELLANEOUS WHOLESALERS TOT. WHOLESALE TRADE				
5251 5300 5310 55400 5540 5599 5600 5700	HARDWARE STORES GENERAL MERCHANDISE, EXCEPT DEPARTMENT STORES DEPARTMENT STORES RETAIL FOOD STORES GASOLINE SERVICE STATIONS MISCELLANEOUS VEHICLE AND AUTO ACCESSORY DEALERS APPAREL AND ACCESSORY STORES FURNITURE, HOME FURNISHINGS AND APPLIANCE STORES	3	105,857	48 , 740	2,863.50
5800	EATING AND DRINKING PLACES	13	569,030	515,687	30,296.58
5813 5910	LIQUOR DISPENSERS - BY THE DRINK Drug and proprietary stores	3	146,583	29,647	1,741.75
5990 RETL	MISCELLANEOUS RETAILERS Tot. Retail trade	25 53	542,809 1,554,936	517,305 1,396,535	30,391.66 82,046.41
6510	REAL EST. OPER-LESR-AGT. ETC., AND TITLE ABSTRACT				

REAL EST. OPER-LESR-AGT., ETC., AND TITLE ABSTRACT REAL ESTATE SUBDIVIDERS AND DEVELOPERS 6510

6550

6700 HOLDING AND OTHER INVESTMENT COMPANIES

PAGE 90 RUN DATE: 03/11/99 RUN NUMBER: 340.00

\* MONTHLY \* \* EDITED \*

BUSINESS ACTIVITY REPORTED IN FEBRUARY, 1999

LOCATION : 02-200 LOS RANCHOS DE ALB

SIC CODE		NO. TAX RETURNS	TOTAL REPORTED GROSS RECEIPTS	TAXABLE GROSS RECEIPTS	REPORTED TAX DUE
FIRE	TOT. FINANCE, INSURANCE AND REAL ESTATE	11	269,100	228 , 290	13,412.04
7000 7200 7300 7500 7600 8010 8060 8100	HOTELS, MOTELS, TRAILER PARKS AND OTHER LODGING PERSONAL SERVICES MISCELLANEOUS BUSINESS SERVICES AUTOMOBILE RENTAL, REPAIR AND OTHER SERVICES MISCELLANEOUS REPAIR SERVICES PHYSICIANS, DENTISTS AND OTHERS HOSPITALS AND OTHER HEALTH SERVICES LEGAL SERVICES	6 21 13 4	69,660 87,753 134,645 65,226	17 , 164 87 , 753 33 , 398 20 , 540	1,008.40 5,155.52 1,962.15 1,206.73
8600 8900	NONPROFIT MEMBERSHIP ORGANIZATIONS MISCELLANEOUS SERVICES	0 32	5,474- 501,028	5,474- 325,169	321.59- 19,103.70
8910 SERV	ENGINEERING AND ARCHITECTURAL SERVICES Tot. Services	83	964,935	589,266	34,619.41
тот-	TOTAL FOR ALL INDUSTRIES IN THIS LOCATION	218	4,894,088	3,823,968	224,658.16
TEL-	INTERSTATE TELECOMMUNICATIONS	11	23,585	23,585	1,002.38



# TAXATION AND REVENUE DEPARTMENT STATE OF NEW MEXICO COMBINED REVENUE SYSTEM

PAGE 91 RUN DATE: 03/11/99 RUN NUMBER: 340.00

\* MONTHLY \* \* EDITED \*

ANALYSIS OF GROSS RECEIPTS TAX BY STANDARD INDUSTRIAL CLASSIFICATION

BUSINESS ACTIVITY REPORTED IN FEBRUARY, 1999

LOCATION : 02-318 TIJERAS

SIC CODE		NO. TAX RETURNS	TOTAL REPORTED Gross receipts	TAXABLE GROSS RECEIPTS	REPORTED TAX DUE
1500 1610 1620	GENERAL BUILDING CONTRACTORS Highway contractors Non-Building Heavy contractors, except Highway	16	311,875	275,111	15,818.92
1700 CONS	SPECIAL TRADE CONTRACTORS Tot. Contract Construction	32 52	347,327 790,696	170,746 577,351	9,817.90 33,197.72
2400 2700 3400 3600	LUMBER, WOOD AND PAPER PRODUCTS PRINTING AND PUBLISHING PRIMARY METAL INDUST., FABRICATED METAL PRODUCTS ELECTRICAL MACHINERY, EQUIPMENT AND SUPPLIES				
3900 MFG-	MISCELLANEOUS MANUFACTURING Tot. Manufacturing	10 17	106,233 185,513	4,911 72,753	282.37 4,183.30
4810 4900 4920	TELEPHONE AND TELEGRAPH COMMUNICATIONS Electric water and sanitary service utilities GAS utilities	24	50,760	50,760	2,918.72
TCU-	TOT. TRANSPORTATION, COMMUNICATIONS AND UTILITIES	27	169,753	167,726	9,644.26
5020 5070 5080	DRUGS, CHEMICALS AND ALLIED PRODUCTS Hardware, plumbing and heating equip. And supplies Machinery, equipment and supplies				
5090 Whsl	MISCELLANÈOUS WHOLESALERS Tot. Wholesale trade	6 10	25,010 30, <b>54</b> 0	20,829 26,248	1,197.67 1,509.24
5300 5310 5600 5700 5813	GENERAL MERCHANDISE, EXCEPT DEPARTMENT STORES DEPARTMENT STORES APPAREL AND ACCESSORY STORES FURNITURE, HOME FURNISHINGS AND APPLIANCE STORES	4	10,275	10,275	590.84
5990	LIQUOR DISPENSERS - BY THE DRINK MISCELLANEOUS RETAILERS	39	18,008	45,120	2.590.52
RETL	TOT. RETAIL TRADE	48	34,225	61,337	3,522.97
6000 6510 6550 6700	BANKS REAL EST. OPER-LESR-AGT., ETC., AND TITLE ABSTRACT REAL ESTATE SUBDIVIDERS AND DEVELOPERS HOLDING AND OTHER INVESTMENT COMPANIES	5	13,879	13,879	798.07
FIRE	TOT. FINANCE, INSURANCE AND REAL ESTATE	8	55,270	38, 190	2,195.90
7200 7300 7500 7600	PERSONAL SERVICES MISCELLANEOUS BUSINESS SERVICES Automobile Rental, Repair and other services Miscellaneous Repair Services	22	414,661	394 , 476	22,682.35

\* MONTHLY \* \* EDITED \*

BUSINESS ACTIVITY REPORTED IN FEBRUARY, 1999

•

LOCATION : 02-318	TIJERAS	
SIC		

SIC CODE		NO. TAX RETURNS	TOTAL REPORTED Gross receipts	TAXABLE GROSS RECEIPTS	REPORTED TAX DUE
8010 8060 8100 8900 8910 SERV	PHYSICIANS, DENTISTS AND OTHERS HOSPITALS AND OTHER HEALTH SERVICES Legal Services Miscellaneous Services Engineering and Architectural Services Tot. Services	6 49 86	218,870 406,413 1,075,436	19,410 113,295 557,673	1,116.08 6,514.51 32,066.21
TOT-	TOTAL FOR ALL INDUSTRIES IN THIS LOCATION	248	2,341,433	1,501,277	86,319.60
TEL-	INTERSTATE TELECOMMUNICATIONS	16	22,272	22,272	946.55

# TAXATION AND REVENUE DEPARTMENT STATE OF NEW MEXICO COMBINED REVENUE SYSTEM ANALYSIS OF GROSS RECEIPTS TAX BY STANDARD INDUSTRIAL CLASSIFICATION

PAGE 93 RUN DATE: 03/11/99 RUN NUMBER: 340.00

\* MONTHLY \* \* EDITED \*

LOCAT	ION : 02-417 CORRALES				
SIC CODE		NO. TAX RETURNS	TOTAL REPORTED GROSS RECEIPTS	TAXABLE GROSS RECEIPTS	REPORTED TAX DUE
0100 0700 AGRI	AGRICULTURAL PRODUCTION Agricultural services Tot. Agriculture				
1500 1610 1700 CONS	GENERAL BUILDING CONTRACTORS Highway contractors Special trade contractors Tot. Contract construction	14 25	39 , 840 14 1 , 547	32, 421 130, 951	1,985.76 8,020.72
3200 3400 3600 3900 MFG-	STONE, CLAY, GLASS, AND CONCRETE PRODUCTS PRIMARY METAL INDUST., FABRICATED METAL PRODUCTS Electrical Machinery,equipment and supplies Miscellaneous Manufacturing Tot. Manufacturing	6 10	17,662 38,116	2,912 16,796	178.35 1,028.72
48 10 4920 TCU-	TELEPHONE AND TELEGRAPH COMMUNICATIONS GAS UTILITIES TOT. TRANSPORTATION, COMMUNICATIONS AND UTILITIES	17	45,395	43,865	2,686.19
5070 5080 5090 WHSL	HARDWARE, PLUMBING AND HEATING EQUIP. AND SUPPLIES Machinery, equipment and supplies Miscellaneous Wholesalers Tot. Wholesale trade	15 18	386 , 369 386 , 612	12,888 13,068	789.36 800.42
5200 5300 5310 5700 5800 5990 RETL	BUILDING MATERIALS GENERAL MERCHANDISE, EXCEPT DEPARTMENT STORES DEPARTMENT STORES FURNITURE, HOME FURNISHINGS AND APPLIANCE STORES EATING AND DRINKING PLACES MISCELLANEOUS RETAILERS TOT. RETAIL TRADE	31 37	75,106 121,033	52,699 98,625	3,226.39 6,039,41
6000 6510 6550 FIRE	BANKS REAL EST. OPER-LESR-AGT., ETC., AND TITLE ABSTRACT REAL ESTATE SUBDIVIDERS AND DEVELOPERS TOT. FINANCE, INSURANCE AND REAL ESTATE				-,
7300 7500	MISCELLANEOUS BUSINESS SERVICES Automobile Rental, Repair and other services	9	28,878	26,706	1,635.73
7600 7800 8100 8200	MISCELLANEOUS REPAIR SERVICES MOTION PICTURE THEATERS AND PRODUCTION LEGAL SERVICES EDUCATIONAL SERVICES	4	12,963	11,544	707.09

# COMBINED REVENUE SYSTEM ANALYSIS OF GROSS RECEIPTS TAX BY STANDARD INDUSTRIAL CLASSIFICATION

RUN NUMBER: 340.00

\* MONTHLY \* \* EDITED \*

LOCAT	ION : 02-417	CORRALES				
SIC CODE			NO. TAX RETURNS	TOTAL REPORTED GROSS RECEIPTS	TAXABLE GROSS RECEIPTS	REPORTED TAX DUE
8900 8910	MISCELLANEOUS SER		23	919,144	99,124	6,071.35
SERV		43	1,040,376	207 , 569	12,713.61	
тот-	TOTAL FOR ALL IND	USTRIES IN THIS LOCATION	155	2,031,789	769,584	47,135.08
TEL-	INTERSTATE TELECO	MMUNICATIONS	9	15,099	15,099	641.69



#### TAXATION AND REVENUE DEPARTMENT STATE OF NEW MEXICO COMBINED REVENUE SYSTEM ANALYSIS OF GROSS RECEIPTS TAX BY STANDARD INDUSTRIAL CLASSIFICATION

PAGE 95 RUN DATE: 03/11/99 RUN NUMBER: 340.00

\* MONTHLY \* \* EDITED \*

LOCAT	ION : 02-555 STATE FAIRGROUNDS				
SIC CODE		NO. TAX RETURNS	TOTAL REPORTED GROSS RECEIPTS	TAXABLE GROSS RECEIPTS	REPORTED TAX DUE
0100 AGRI	AGRICULTURAL PRODUCTION TOT. AGRICULTURE				
2400 3200 3900 MFG-	LUMBER, WOOD AND PAPER PRODUCTS STONE, CLAY, GLASS, AND CONCRETE PRODUCTS MISCELLANEOUS MANUFACTURING TOT. MANUFACTURING	14	37,602	25,855	1,389.73
5070 5090 Whsl	HARDWARE, PLUMBING AND HEATING EQUIP. AND SUPPLIES MISCELLANEOUS WHOLESALERS TOT. WHOLESALE TRADE	8	26,233	25,028	1,345.27
5251 5400 5600 5800 5990 RETL	HARDWARE STORES RETAIL FOOD STORES APPAREL AND ACCESSORY STORES EATING AND DRINKING PLACES MISCELLANEOUS RETAILERS TOT. RETAIL TRADE	3 36 43	24,965 170,241 208,577	24,965 170,241 208,577	1,341.90 9,150.48 11,211.03
6510 FIRE	REAL EST. OPER-LESR-AGT., ETC., AND TITLE ABSTRACT Tot. Finance, insurance and real estate				
7200 7300 8900 8910 SERV	PERSONAL SERVICES MISCELLANEOUS BUSINESS SERVICES MISCELLANEOUS SERVICES ENGINEERING AND ARCHITECTURAL SERVICES TOT. SERVICES	5	7,889 184,939	7,889 184,939	424.05 9,940.48
9200 GDVT	STATE GOVT EXCLUDE EDUCATION AND INSTITUTIONS TOT. GOVERNMENT	21 21	41,233 41,233	41,163 41,163	2,212.55 2,212.55
TOT-	TOTAL FOR ALL INDUSTRIES IN THIS LOCATION	100	500,492	487,470	26,201.57
TEL-	INTERSTATE TELECOMMUNICATIONS	2	776,724	776,724	33,010.77

### TAXATION AND REVENUE DEPARTMENT STATE OF NEW MEXICO COMBINED REVENUE SYSTEM ANALYSIS OF GROSS RECEIPTS TAX BY STANDARD INDUSTRIAL CLASSIFICATION

PAGE 96 RUN DATE: 03/11/99 RUN NUMBER: 340.00

\* MONTHLY \* \* EDITED \*

# BUSINESS ACTIVITY REPORTED IN FEBRUARY, 1999

# LOCATION : 02-647 RIO RANCHO (BERN)

SIC CODE		NO. TAX RETURNS	TOTAL REPORTED Gross receipts	TAXABLE GROSS RECEIPTS	REPORTED TAX DUE
1500 1610 1700 CONS	GENERAL BUILDING CONTRACTORS Highway contractors Special trade contractors Tot. contract construction	32 57	201,388 791,709	53,272 228,324	3,296.22 14,127.59
2000 2400 3600	FOOD AND KINDRED PRODUCTS, EXCEPT MEAT PRODUCTS Lumber, wood and paper products Electrical machinery,equipment and supplies				
3900 MFG-	MISCELLANEOUS MANUFACTURING Tot. Manufacturing	3 7	4,455 45,418	163 37,411	10.12 2,314.84
48 10 4900 4920	TELEPHONE AND TELEGRAPH COMMUNICATIONS Electric water and sanitary service utilities GAS utilities	4	10,340	10,340	639.78
TCU-	TOT. TRANSPORTATION, COMMUNICATIONS AND UTILITIES	7	22,411	21,812	1,349.61
5020 5040 5060 5080	DRUGS, CHEMICALS AND ALLIED PRODUCTS GROCERIES AND RELATED PRODUCTS ELECTRICAL GOODS AND HOUSEHOLD APPLIANCES MACHINERY, EQUIPMENT AND SUPPLIES				
5090 5092	MISCELLANEOUS WHOLESALERS PETROLEUM AND PETROLEUM PRODUCTS	11	4,216	3,904	241.57
WHSL	TOT. WHOLESALE TRADE	17	166,566	88,044	5,447.74
5300 5510 5540 5700	GENERAL MERCHANDISE, EXCEPT DEPARTMENT STORES MOTOR VEHICLE DEALERS GASOLINE SERVICE STATIONS FURNITURE, HOME FURNISHINGS AND APPLIANCE STORES	3	3,548	3,478	215.19
5800 5813	EATING AND DRINKING PLACES LIQUOR DISPENSERS - BY THE DRINK	3	78 , 260	78 , 260	4,842.32
5990 RETL	MISCELLANEOUS RETAILERS TOT. RETAIL TRADE	39 49	2,061,979 2,796,263	1,658,555 2,223,612	102,619.07 137,581.98
6000 6200 6300	BANKS SECUTY. AND COMDTY. BROKERS, DELRS., EXCGS., SERV. INSURANCE AGENTS, CARRIERS, BROKERS AND SERVICES				
6510 FIRE	REAL EST. OPER-LÉSR-AGT., ÉTC., AND TITLE ABSTRACT Tot. Finance, insurance and real estate	6 10	567,894 607,458	231,926 253,454	14,350.42 15,682.49
7000 7200 7300	HOTELS, MOTELS, TRAILER PARKS AND OTHER LODGING Personal services Miscellaneous business services	3 6 31	247,115 17,666 323,119	247,115 17,666 265,434	15,290.25 1,093.10 16,423.72

\* MONTHLY \* \* EDITED \*

# BUSINESS ACTIVITY REPORTED IN FEBRUARY, 1999

#### LOCATION : 02-647 RIO RANCHO (BERN)

SIC CODE		NO. TAX RETURNS	TOTAL REPORTED Gross receipts	TAXABLE GROSS RECEIPTS	REPORTED TAX DUE
7500 7600 8010 8200	AUTOMOBILE RENTAL, REPAIR AND OTHER SERVICES Miscellaneous Repair Services Physicians, dentists and others Educational Services	3 3	5,646 192,561	882 192,561	54.58 11,914.69
8900 8910	MISCELLANEOUS SERVICES ENGINEERING AND ARCHITECTURAL SERVICES	44	616,300	277,405	17,164.48
SERV	TOT. SERVICES	95	1,650,025	1,239,456	76,691.37
тот-	TOTAL FOR ALL INDUSTRIES IN THIS LOCATION	242	6,079,850	4,092,113	253,195.62
TEL-	INTERSTATE TELECOMMUNICATIONS	6	10, 193	10, 193	433.21

#### TAXATION AND REVENUE DEPARTMENT STATE OF NEW MEXICO COMBINED REVENUE SYSTEM ANALYSIS OF GROSS RECEIPTS TAX BY STANDARD INDUSTRIAL CLASSIFICATION

PAGE 98 RUN DATE: 03/11/99 RUN NUMBER: 340.00

\* MONTHLY \* \* EDITED \*

# BUSINESS ACTIVITY REPORTED IN FEBRUARY, 1999

1 A

LOCAT	ION : 02-002 RMDR BERNALILLO CNTY				
SIC CODE		NO. TAX RETURNS	TOTAL REPORTED GROSS RECEIPTS	TAXABLE GROSS RECEIPTS	REPORTED TAX DUE
0100 0700 AGRI	AGRICULTURAL PRODUCTION Agricultural services Tot. Agriculture	4 6 10	503,740 210,807 714,546	20,001 114,034 134,034	1,075.03 6,129.30 7,204.33
1000 1389 MINE	METAL MINING, EXCEPT COPPER, URANIUM, MOLYBDENUM OIL AND GAS FIELD SERVICES, EXCEPT DRILLING TOT. MINING				
1500 1610 1620 1700 CONS	GENERAL BUILDING CONTRACTORS HIGHWAY CONTRACTORS Non-Building Heavy Contractors, Except Highway Special Trade Contractors Tot. Contract Construction	122 4 13 100 239	8,988,918 715,775 1,212,181 3,081,962 13,998,836	6,775,626 619,489 4,898 1,682,179 9,082,193	364,189.93 33,297.53 263.29 90,417.16 488,167.91
2000 2400 2700 2900	FOOD AND KINDRED PRODUCTS, EXCEPT MEAT PRODUCTS LUMBER, WOOD AND PAPER PRODUCTS PRINTING AND PUBLISHING PETROLEUM REFINING AND RELATED INDUSTRIES	5 9 4	120,446 1,166,681 33,080	79,666 2,916- 10,136	4,282.02 156.73- 544.78
3200 3400 3500 3600 3800	STONE, CLAY, GLASS, AND CONCRETE PRODUCTS PRIMARY METAL INDUST., FABRICATED METAL PRODUCTS MACHINERY, EXCEPT ELECTRICAL ELECTRICAL MACHINERY,EQUIPMENT AND SUPPLIES PROF., SCIENTIF., OPTIC., OTHER PRECIS. INSTRUMTS.	4 5	381,713 202,807	21,027 24,466	1,130.23 1,315.05
3900 MFG-	MISCELLANEOUS MANUFACTURING Tot. Manufacturing	59 92	3,385,128 5,657,845	309,190 775,953	16,618.95 41,707.43
4100 4200 4500	LOCAL AND HIGHWAY PASSENGER TRANSPORTATION MOTOR FREIGHT TRANS., WAREHOUSING, TRANS. SERVICES AIR TRANSPORTATION	3 13	481,373 8,221,431	481,373 653,572	25,873.81 34,643.92
4810 4900 4920	TELEPHONE AND TELEGRAPH COMMUNICATIONS Electric water and sanitary service utilities GAS utilities	22 9	2,604,098 6,324,302	2,546,066 4,181,913	136,851.07 224,777.82
TCU-	TOT. TRANSPORTATION, COMMUNICATIONS AND UTILITIES	50	19, 594, 057	9,521,377	511,288.43
5010 5020 5040 5070	MOTOR VEHICLES AND AUTOMOTIVE EQUIPMENT DRUGS, CHEMICALS AND ALLIED PRODUCTS GROCERIES AND RELATED PRODUCTS HARDWARE, PLUMBING AND HEATING EQUIP. AND SUPPLIES	6 3 4	197,394 56,872 267,318	73,886 20,268 816	3,971.36 1,089.40 43.86
5070 5080 5090 5092	MARUMARE, PLUMBING AND HEATING EQUIP. AND SUPPLIES MACHINERY, EQUIPMENT AND SUPPLIES MISCELLANEOUS WHOLESALERS PETROLEUM AND PETROLEUM PRODUCTS	9 56	252,314 12,005,172	108,907 1,564,424	5,853.75 84,087.78
WHSL	TOT. WHOLESALE TRADE	82	17,037,803	2,540,407	136,546.89
5200	BUILDING MATERIALS	7	894 , 553	200,858	10,796.10

#### TAXATION AND REVENUE DEPARTMENT STATE OF NEW MEXICO COMBINED REVENUE SYSTEM ANALYSIS OF GROSS RECEIPTS TAX BY STANDARD INDUSTRIAL CLASSIFICATION

\* MONTHLY \* \* EDITED \*

# BUSINESS ACTIVITY REPORTED IN FEBRUARY, 1999

# LOCATION : 02-002 RMDR BERNALILLO CNTY

SIC CODE		NO. TAX RETURNS	TOTAL REPORTED GROSS RECEIPTS	TAXABLE GROSS RECEIPTS	REPORTED TAX DUE
5251 5300 5310	HARDWARE STORES GENERAL MERCHANDISE, EXCEPT DEPARTMENT STORES DEPARTMENT STORES	12	561,080	349,613	18,791.68
5400 5510 5540	RETAIL FOOD STORES MOTOR VEHICLE DEALERS GASOLINE SERVICE STATIONS	16 4	4,741,559 171,054	4,007,237 75,867	215,389.01 4,077.86
5592 5599 5600	MOBILE HOME DEALERS MISCELLANEOUS VEHICLE AND AUTO ACCESSORY DEALERS APPAREL AND ACCESSORY STORES	16	1,201,016	768,134	41,287.21
5700 5800 5813	FURNITURE, HOME FURNISHINGS AND APPLIANCE STORES EATING AND DRINKING PLACES LIQUOR DISPENSERS - BY THE DRINK	9 31 5	350,786 2,136,175 572,603	326, 366 2, 099, 039 568, 336	17,542.19 112,823.36 30,548.06
5910 5920	DRUG AND PROPRIETARY STORES Package Liquor Stores	3	1,341,345	985,015	52,944.56
5990 RETL	MISCELLANEOUS RETAILERS Tot. Retail trade	134 246	14,461,175 26,930,754	11,211,147 21,063,620	602,598.20 1,132,168.61
6000 6200 6510	BANKS SECUTY. AND COMDTY. BROKERS, DELRS., EXCGS., SERV. REAL EST. OPER-LESR-AGT., ETC., AND TITLE ABSTRACT	24	983,695-	1,082,685-	58, 194, 30-
6550 FIRE	REAL ESTATE SUBDIVIDERS AND DEVELOPERS TOT. FINANCE, INSURANCE AND REAL ESTATE	5	1,239,799 274,839	16,645 1,049,567-	894.66 56,414.23-
7000 7200	HOTELS, MOTELS, TRAILER PARKS AND OTHER LODGING PERSONAL SERVICES	36 53	315,042 409,177	130,203 383,794	6,998.47 20,628.95
7300 7391 7500	MISCELLANEOUS BUSINESS SERVICES Commercial Research and Development Laboratories Automobile Rental, Repair and other services	126 8 42	6,666,976 94,700,692 1,212,918	4 , 4 16 , 292 78 , 908 , 127 779 , 674	237,375.71 4,241,311.82 41,907.48
7600 7800 7900	MISCELLANEOUS REPAIR SERVICES MOTION PICTURE THEATERS AND PRODUCTION AMUSEMENT AND RECREATION SERVICES	29 6	369,917 315,467	230,116 296,889	12,368.78 15,957.81
8010 8060 8100	PHYSICIANS, DENTISTS AND OTHERS Hospitals and other health services Legal services	6 8 5 10	193,610 121,405 73,729	168, 112 104, 893 72, 979	9,036.01 5,638.00 3,922.60
8200 8600 8900	EDUCATIONAL SERVICES Nonprofit membership organizations				
8910 SERV	MISCELLANEOUS SERVICES Engineering and architectural services Tot. Services	166 17 511	6,057,868 483,167 111,104,710	4,783,921 415,362 90,701,369	257,135.79 22,325.68 4,875,198.68

9999 NONCLASSIFIABLE ESTABLISHMENTS - (SERVICES)

\* MONTHLY \* \* EDITED \*

# BUSINESS ACTIVITY REPORTED IN FEBRUARY, 1999

LOCATION : 02-002 RMDR BERNALILLO CNTY

SIC CODE		NO. TAX RETURNS	TOTAL REPORTED Gross receipts	TAXABLE GROSS RECEIPTS	REPORTED Tax due
TOT-	TOTAL FOR ALL INDUSTRIES IN THIS LOCATION	1,268	195, 586, 570	133,028,987	7,149,821.63
TEL-	INTERSTATE TELECOMMUNICATIONS	31	870,774	870,770	37,007.72

SERV

TOT-

TEL-

TOT. SERVICES

TOTAL FOR ALL INDUSTRIES IN THIS LOCATION

INTERSTATE TELECOMMUNICATIONS

#### TAXATION AND REVENUE DEPARTMENT STATE OF NEW MEXICO COMBINED REVENUE SYSTEM NALYSIS OF GROSS RECEIPTS TAX BY STANDARD INDUSTRIAL CLASSIFICATION

14

54

6

32,341

270,222

224

32,078

220,956

224

PAGE 101 RUN DATE: 03/11/99 RUN NUMBER: 340.00

REPORTED

2,875.40

3,974.75

1,547.31 59.31 6,355.04

> 437.19 373.14

1,944.72

13,394.68

9.52

	COMBI MONTHLY * ANALYSIS OF GROSS RECEIPTS T EDITED *	TEM	IAL CLASSIFICATION		
	BUSINESS ACTIVIT	Y REPORTED IN	FEBRUARY, 1999		
LOCAT	ION : 28-130 RESERVE				
SIC CODE		NO. TAX Returns	TOTAL REPORTED GROSS RECEIPTS	TAXABLE GROSS RECEIPTS	
1700 CONS	SPECIAL TRADE CONTRACTORS Tot. Contract Construction				
3600 MFG-	ELECTRICAL MACHINERY,EQUIPMENT AND SUPPLIES Tot. Manufacturing				
48 10 4830 4900 TCU-	TELEPHONE AND TELEGRAPH COMMUNICATIONS Radio and television broadcasting Electric Water and Sanitary Service Utilities Tot. Transportation, communications and Utilities	10	53,609	47 , 429	
5070 5090 WHSL	HARDWARE, PLUMBING AND HEATING EQUIP. AND SUPPLIE Miscellaneous Wholesalers Tot. Wholesale Trade	S			
5300 5540 5599 5600	GENERAL MERCHANDISE, EXCEPT DEPARTMENT STORES GASOLINE SERVICE STATIONS MISCELLANEOUS VEHICLE AND AUTO ACCESSORY DEALERS APPAREL AND ACCESSORY STORES	4	80, 179	65,563	
5800	EATING AND DRINKING PLACES	5	25,523	25,523	
5990 RETL	MISCELLANEOUS RETAILERS Tot. Retail trade	11 23	1,136 124,626	992 104 , 839	
6510 FIRE	REAL EST. OPER-LESR-AGT., ETC., AND TITLE ABSTRAC Tot. Finance, insurance and real estate	т			
7000 7200	HOTELS, MOTELS, TRAILER PARKS AND OTHER LODGING Personal services				
7300	MISCELLANEOUS BUSINESS SERVICES	3	7,211	7,211	
7500 8900	AUTOMOBILE RENTAL, REPAIR AND OTHER SERVICES Miscellaneous services	6	6,418	6,155	
8910 SEDV	ENGINEERING AND ARCHITECTURAL SERVICES			~~~~~	

#### TAXATION AND REVENUE DEPARTMENT STATE OF NEW MEXICO COMBINED REVENUE SYSTEM ANALYSIS OF GROSS RECEIPTS TAX BY STANDARD INDUSTRIAL CLASSIFICATION

PAGE 102 RUN DATE: 03/11/99 RUN NUMBER: 340.00

\* MONTHLY \* \* EDITED \*

## BUSINESS ACTIVITY REPORTED IN FEBRUARY, 1999

#### LOCATION : 28-028 RMDR CATRON CNTY

SIC CODE		NO. TAX RETURNS	TOTAL REPORTED GROSS RECEIPTS	TAXABLE GROSS RECEIPTS	REPORTED TAX DUE
0700 AGRI	AGRICULTURAL SERVICES Tot. Agriculture				
1500 1620 1700 CONS	GENERAL BUILDING CONTRACTORS Non-Building Heavy Contractors, Except Highway Special Trade Contractors Tot. Contract Construction	7 11	82,534 127,248	76,595 121,309	3,925.50 6,217.08
2700 2800 3600 MFG-	PRINTING AND PUBLISHING CHEMICALS AND ALLIED PRODUCTS ELECTRICAL MACHINERY,EQUIPMENT AND SUPPLIES TOT. MANUFACTURING	5	7,784	7,596	389.28
4200 4810 4830	MOTOR FREIGHT TRANS., WAREHOUSING, TRANS. SERVICES Telephone and telegraph communications Radio and television broadcasting	16	102 , 385	63,177	3,237.82
4900 TCU-	ELECTRIC WATER AND SANITARY SERVICE UTILITIES TOT. TRANSPORTATION, COMMUNICATIONS AND UTILITIES	3 22	142,638 252,542	125,354 190,524	6,424.39 9,764.35
5090 WHSL	MISCELLANEOUS WHOLESALERS Tot. Wholesale trade				
5300 5400 5600	GENERAL MERCHANDISE, EXCEPT DEPARTMENT STORES RETAIL FOOD STORES APPAREL AND ACCESSORY STORES	4	6,620	6,620	339.29
5800 5813 5990	EATING AND DRINKING PLACES LIQUOR DISPENSERS - BY THE DRINK MISCELLANEOUS_RETAILERS	3 16	12,028 50,389	12,028 36,365	616.45 1,863.71
RETL 6100	TOT. RETAIL TRADE CREDIT AGENCIES, EXCEPT BANKS AND S-AND-L ASSOC.	28	105,715	91,501	4,689.42
6510 6550 FIRE	REAL EST. OPER-LESR-AGT., ETC., AND TITLE ABSTRACT REAL ESTATE SUBDIVIDERS AND DEVELOPERS TOT. FINANCE, INSURANCE AND REAL ESTATE	7	149 , 964	149,964	7,685.64
7000 7200	HOTELS, MOTELS, TRAILER PARKS AND OTHER LODGING Personal Services	3	17,481	17,481	895.90
7300 7500 7600	MISCELLANEOUS BUSINESS SERVICES Automobile Rental, Repair and other services Miscellaneous Repair Services	6 3	2,639 8,164	2,639 8,164	135.24 418.43
7900 8900 8910	AMUSEMENT AND RECREATION SERVICES MISCELLANEOUS SERVICES Engineering and architectural services	14	121,355	116,225	5,956.54



#### TAXATION AND REVENUE DEPARTMENT STATE OF NEW MEXICO COMBINED REVENUE SYSTEM ANALYSIS OF GROSS RECEIPTS TAX BY STANDARD INDUSTRIAL CLASSIFICATION

\_

PAGE 103 RUN DATE: 03/11/99 RUN NUMBER: 340.00

\* MONTHLY \* \* EDITED \*

LOCATION	28-028	PMOD	CATRON	CNTY	
LUCATION	20-020	RMUR	CAIRUN	CRIT	

SIC CODE		NO. TAX RETURNS	TOTAL REPORTED Gross receipts	TAXABLE GROSS RECEIPTS	REPORTED TAX DUE
SERV	TOT. SERVICES	31	248,325	242,670	12,436.83
9999	NONCLASSIFIABLE ESTABLISHMENTS - (SERVICES)				
TOT-	TOTAL FOR ALL INDUSTRIES IN THIS LOCATION	110	906,810	808,812	41,451.64
TEL-	INTERSTATE TELECOMMUNICATIONS	8	931	931	39.58

\* MONTHLY \* \* EDITED \*

# BUSINESS ACTIVITY REPORTED IN FEBRUARY, 1999

LOCATION : 04-101 ROSWELL

SIC CODE		NO. TAX RETURNS	TOTAL REPORTED Gross receipts	TAXABLE GROSS RECEIPTS	REPORTED TAX DUE
0100 0700 AGRI	AGRICULTURAL PRODUCTION Agricultural services Tot. Agriculture	3 3 6	993,569 48,280 1,041,849	8,873 38,307 47,180	576.74 2,489.93 3,066.67
1381 1389 MINE	OIL AND GAS WELL DRILLING OIL AND GAS FIELD SERVICES, EXCEPT DRILLING Tot. Mining	5	251,269	251,269	16,332.46
1500 1610 1620	GENERAL BUILDING CONTRACTORS Highway contractors Non-Building Heavy contractors, except Highway	69	1,831,620	1,588,511	103,247.89
1700 CONS	SPECIAL TRADE CONTRACTORS TOT. CONTRACT CONSTRUCTION	48 120	997,124 3,296,327	694,306 2,413,055	45,129.90 156,843.26
2000 2400 2700 3200 3600	FOOD AND KINDRED PRODUCTS, EXCEPT MEAT PRODUCTS LUMBER, WOOD AND PAPER PRODUCTS PRINTING AND PUBLISHING STONE, CLAY, GLASS, AND CONCRETE PRODUCTS ELECTRICAL MACHINERY,EQUIPMENT AND SUPPLIES	3 5	12,519 49,105		705.90 215.11
3700 3900 MFG-	TRANSPORTATION EQUIPMENT Miscellaneous manufacturing Tot. Manufacturing	29 43	1,284,245 1,664,404	278,885 525,902	18,127.52 34,183.66
4100 4200 4810 4830 4900 4920 TCU-	LOCAL AND HIGHWAY PASSENGER TRANSPORTATION MOTOR FREIGHT TRANS., WAREHOUSING, TRANS. SERVICES TELEPHONE AND TELEGRAPH COMMUNICATIONS RADIO AND TELEVISION BROADCASTING ELECTRIC WATER AND SANITARY SERVICE UTILITIES GAS UTILITIES TOT. TRANSPORTATION, COMMUNICATIONS AND UTILITIES	16 29 5	196,143 1,182,571 98,211 4,026,726	34,428 1,106,444 74,156 3,478,895	2,225.81 71,918.89 4,820.15 225,881.05
5010 5020 5040	MOTOR VEHICLES AND AUTOMOTIVE EQUIPMENT DRUGS, CHEMICALS AND ALLIED PRODUCTS GROCERIES AND RELATED PRODUCTS	4	178,758 594,192	75,609	4,914.57 10,744.02
5060 5070 5080 5090 5092 WHSL	ELECTRICAL GOODS AND HOUSEHOLD APPLIANCES HARDWARE, PLUMBING AND HEATING EQUIP. AND SUPPLIES MACHINERY, EQUIPMENT AND SUPPLIES MISCELLANEOUS WHOLESALERS PETROLEUM AND PETROLEUM PRODUCTS TOT. WHOLESALE TRADE	7 9 48 6 85	337,030 147,786 1,876,435 288,604 3,873,407	29,908 69,852 620,249 176,754	1,944.04 4,540.39 40,316.21 11,489.00 85,939.82
5200 5251	BUILDING MATERIALS HARDWARE STORES	4	491,502	349,554	22,721.05

5252 FARM EQUIPMENT DEALERS



#### TAXATION AND REVENUE DEPARTMENT STATE OF NEW MEXICO COMBINED REVENUE SYSTEM ANALYSIS OF GROSS RECEIPTS TAX BY STANDARD INDUSTRIAL CLASSIFICATION

PAGE 105 RUN DATE: 03/11/99 RUN NUMBER: 340.00

\* MONTHLY \* \* EDITED \*

# BUSINESS ACTIVITY REPORTED IN FEBRUARY, 1999

LOCATION : 04-101 ROSWELL

SIC CODE		NO. TAX RETURNS	TOTAL REPORTED Gross receipts	TAXABLE GROSS RECEIPTS	REPORTED TAX DUE
5300	GENERAL MERCHANDISE, EXCEPT DEPARTMENT STORES	6	354,009	318,441 1,624,924 4,642,097 200,931 11,955	20,698,66
5310	DEPARTMENT STORES	5	1,898,556	1 604 004	105,620.04
5400	RETAIL FOOD STORES	16	5 250 064	1,024,324	105,620.04
5510	MOTOR VEHICLE DEALERS	9	5,259,964	4,642,097	301,735.47
5540	GASOLINE SERVICE STATIONS	3	5,259,964 203,720 149,432	200,931	13,060.50
5592		3	149,432	11,955	777.11
5592	MOBILE HOME DEALERS	-			
5600	MISCELLANEOUS VEHICLE AND AUTO ACCESSORY DEALERS	7	322,675	144,592	9,398.49
	APPAREL AND ACCESSORY STORES	19	354,666	354,405	23,036.37
5700	FURNITURE, HOME FURNISHINGS AND APPLIANCE STORES	14	466 , 219	412,733	26,827.63
5800	APPAREL AND ACCESSORY STORES FURNITURE, HOME FURNISHINGS AND APPLIANCE STORES EATING AND DRINKING PLACES	41	1,916,337	144,592 354,405 412,733 1,867,302	121,374.65
5910	DRUG AND PRUPRIETART STURES				
5920	PACKAGE LIQUOR STORES	7	351,821	346,693	22,535.04
5990	MISCELLANEOUS RETAILERS	209	8,577,256	7,572,078	492 184 50
RETL	TOT. RETAIL TRADE	346	22,385,698	346,693 7,572,078 19,071,023	1.239.615.11
			. ,	, , , , , , , , , , , , , , , , , , , ,	,,
6000	BANKS	6	259,653	240,513	15,633,34
6100	CREDIT AGENCIES, EXCEPT BANKS AND S-AND-L ASSOC.		,	· · · · · ·	
6120	SAVINGS AND LOAN ASSOCIATIONS		326.647	85 825	5,578.61
6200	SECUTY, AND COMDTY, BROKERS, DELRS, EXCGS, SERV.	8	157 756	157,756	10 254 16
6300	SECUTY. AND COMDTY. BROKERS, DELRS., EXCGS., SERV. INSURANCE AGENTS, CARRIERS, BROKERS AND SERVICES	7	326,647 157,756 107,117	38,629	2 510 90
6510	REAL EST. OPER-LESR-AGT., ETC., AND TITLE ABSTRACT	16	86,146	85,825 157,756 38,629 70,021	10,254.16 2,510.90 4,551.38
6550	REAL ESTATE SUBDIVIDERS AND DEVELOPERS	10	30, 140	70,021	4,001.00
6700	HOLDING AND OTHER INVESTMENT COMPANYES				
FIRE	TOT ETNANCE THEIDANCE AND DEAL ECTATE	45	050 000	507 054	00 000 54
FIRE	TOT. FINANCE, INSURANCE AND REAL ESTATE	40	958 , 930	597,854	
7000	HOTELS MOTELS TRATLER PARKS AND OTHER LODGING	9	462 620	392,457 297,882 1,020,857 611,450 102,941	25,509,72
7200	HOTELS, MOTELS, TRAILER PARKS AND OTHER LODGING Personal Services	46	402,020	332,437	23,309.72
7300			309,239	297,002	19,353.55
7500	MIJULIANEUUJ DUJINEJJ JERVICEJ	/3	1,114,447	1,020,857	66,355.75
7600	MISCELLANEOUS BUSINESS SERVICES Automobile Rental, Repair and other services Miscellaneous Repair Services	51	691,955	611,450 102,941	39,744.24
	MISCELLANEOUS BUSINESS SERVICES AUTOMOBILE RENTAL, REPAIR AND OTHER SERVICES MISCELLANEOUS REPAIR SERVICES MOTION PICTURE THEATERS AND PRODUCTION AMUSEMENT AND RECREATION SERVICES PHYSICIANS, DENTISTS AND OTHERS HOSPITALS AND OTHER HEALTH SERVICES LEGAL SERVICES EDUCATIONAL SERVICES NONPROFIT MEMBERSHIP ORGANIZATIONS MISCELLANEOUS SERVICES	23	129,135	102,941	6,691.18
7800	MOTION PICTURE THEATERS AND PRODUCTION	4.			
7900	AMUSEMENT AND RECREATION SERVICES	13	198,648	183,544 1,692,037 1,187,429 797,002 53,235	11,930.34
8010	PHYSICIANS, DENTISTS AND OTHERS	46	1,763,339	1,692,037	109,982.46
8060	HOSPITALS AND OTHER HEALTH SERVICES	13	1,214,177	1,187,429	77,182.88
8100	LEGAL SERVICES	27	797,091	797,002	51,795.53
8200	EDUCATIONAL SERVICES	7	53,235	53,235	3,460.28
8600	NONPROFIT MEMBERSHIP ORGANIZATIONS				
8900	MISCELLANEOUS SERVICES	302	2,680,407	2,117,514	137.635.14
8910	ENGINEERING AND ARCHITECTURAL SERVICES	10	1,390,082	180,678	11,744.05
SERV	TOT. SERVICES	630	2,680,407 1,390,082 10,955,653	2,117,514 180,678 8,773,461	570,253.41
	-		, ,	-,,,	,
9999	NONCLASSIFIABLE ESTABLISHMENTS - (SERVICES)	4	61,679	31,742	2,063.22
				-	

# TAXATION AND REVENUE DEPARTMENT STATE OF NEW MEXICO COMBINED REVENUE SYSTEM ANALYSIS OF GROSS RECEIPTS TAX BY STANDARD INDUSTRIAL CLASSIFICATION

PAGE 106 RUN DATE: 03/11/99 RUN NUMBER: 340.00

\* MONTHLY \* \* EDITED \*

LOCATION : 04-101 ROSWELL				
SIC CODE	NO. TAX RETURNS	TOTAL REPORTED GROSS RECEIPTS	TAXABLE GROSS RECEIPTS	REPORTED TAX DUE
TOT- TOTAL FOR ALL INDUSTRIES IN THIS LOCATION	1,339	48,515,941	36,512,532	2,373,039.17
TEL- INTERSTATE TELECOMMUNICATIONS	18	304,143	304, 136	12,925.79

#### TAXATION AND REVENUE DEPARTMENT STATE OF NEW MEXICO COMBINED REVENUE SYSTEM ANALYSIS OF GROSS RECEIPTS TAX BY STANDARD INDUSTRIAL CLASSIFICATION

PAGE 107 RUN DATE: 03/11/99 RUN NUMBER: 340.00

\* MONTHLY \*

\* EDITED \*

LOCATI	ION : 04-201 DEXTER				
SIC CODE		NO. TAX RETURNS	TOTAL REPORTED GROSS RECEIPTS	TAXABLE GROSS RECEIPTS	REPORTED TAX DUE
0700 AGRI	AGRICULTURAL SERVICES TOT. AGRICULTURE				
1500 1610 1700 CONS	GENERAL BUILDING CONTRACTORS HIGHWAY CONTRACTORS SPECIAL TRADE CONTRACTORS TOT. CONTRACT CONSTRUCTION	6 12	54,884 133,206	33,635 111,957	2,123.19 7,067.26
3600 MFG-	ELECTRICAL MACHINERY,EQUIPMENT AND SUPPLIES Tot. Manufacturing				
4100 4200 4810 4900 4920	LOCAL AND HIGHWAY PASSENGER TRANSPORTATION MOTOR FREIGHT TRANS., WAREHOUSING, TRANS. SERVICES TELEPHONE AND TELEGRAPH COMMUNICATIONS ELECTRIC WATER AND SANITARY SERVICE UTILITIES GAS UTILITIES	4 12	2,191,691 3,141	2,440 3,141	142.99 198.25
TCU- 5040	TOT. TRANSPORTATION, COMMUNICATIONS AND UTILITIES	21	2,324,412	103,156	6,500.74
5080 5090 WHSL	MACHINERY, EQUIPMENT AND SUPPLIES Miscellaneous Wholesalers Tot. Wholesale Trade	5	108,883	108 , 463	6,846.71
5300	GENERAL MERCHANDISE, EXCEPT DEPARTMENT STORES	3	7,810	7,810	493.03
5310 5400 5600	DEPARTMENT STORES RETAIL FOOD STORES APPAREL AND ACCESSORY STORES	3	126 , 506	117,267	7,402.51
5800 5990 RETL	EATING AND DRINKING PLACES Miscellaneous Retailers Tot. Retail Trade	12 21	148,116 293,952	101,934 238,532	6,434.58 15,057.30
6000 6200 6510	BANKS SECUTY. AND COMDTY. BROKERS, DELRS., EXCGS., SERV. REAL EST. OPER-LESR-AGT., ETC., AND TITLE ABSTRACT				
FIRE	TOT. FINANCE, INSURANCE AND REAL ESTATE	3	5,495	5,488	346.43
7200 7300 7500 7600	PERSONAL SERVICES MISCELLANEOUS BUSINESS SERVICES Automobile Rental, Repair and other services Miscellaneous Repair Services	5 5	5,521 26,854	5,133 26,056	324.01 1,644.77
8010 8900 SERV	PHYSICIANS, DENTISTS AND OTHERS Miscellaneous services Tot. services	16 31	90,412 139,638	82,689 126,146	5,219.73 7,962.99

# COMBINED REVENUE SYSTEM ANALYSIS OF GROSS RECEIPTS TAX BY STANDARD INDUSTRIAL CLASSIFICATION

RUN DATE: 03/11/99 RUN NUMBER: 340.00

\* MONTHLY \* \* EDITED \*

LOCATION : 04-201 DEXTER				
SIC CODE	NO. TAX Returns	TOTAL REPORTED GROSS RECEIPTS	TAXABLE GROSS RECEIPTS	REPORTED TAX DUE
TOT- TOTAL FOR ALL INDUSTRIES IN THIS LOCATION	96	3,115,444	714,086	45,065.71
TEL- INTERSTATE TELECOMMUNICATIONS	6	7,358	7,358	312.71



### TAXATION AND REVENUE DEPARTMENT STATE OF NEW MEXICO COMBINED REVENUE SYSTEM ANALYSIS OF GROSS RECEIPTS TAX BY STANDARD INDUSTRIAL CLASSIFICATION

PAGE 109 RUN DATE: 03/11/99 RUN NUMBER: 340.00

\* MONTHLY \* \* EDITED \*

LOCAT	ION : 04-300 HAGERMAN				
SIC CODE		NO. TAX RETURNS	TOTAL REPORTED Gross receipts	TAXABLE GROSS RECEIPTS	REPORTED TAX DUE
0700 AGRI	AGRICULTURAL SERVICES TOT. AGRICULTURE				
1700 CONS	SPECIAL TRADE CONTRACTORS TOT. CONTRACT CONSTRUCTION				
3600 MFG-	ELECTRICAL MACHINERY,EQUIPMENT AND SUPPLIES Tot. Manufacturing				
4 100 4200 48 10 4900 4920	LOCAL AND HIGHWAY PASSENGER TRANSPORTATION MOTOR FREIGHT TRANS., WAREHOUSING, TRANS. SERVICES TELEPHONE AND TELEGRAPH COMMUNICATIONS ELECTRIC WATER AND SANITARY SERVICE UTILITIES GAS UTILITIES	10	2,621	2,621	170.34
TCU-	TOT. TRANSPORTATION, COMMUNICATIONS AND UTILITIES GROCERIES AND RELATED PRODUCTS	15	79,178	67,933	4,415.65
5070 5090 WHSL	HARDWARE, PLUMBING AND HEATING EQUIP. AND SUPPLIES MISCELLANEOUS WHOLESALERS TOT. WHOLESALE TRADE	7	6,103	5,282	343.34
5300 5310 5400 5990 RETL	GENERAL MERCHANDISE, EXCEPT DEPARTMENT STORES DEPARTMENT STORES RETAIL FOOD STORES MISCELLANEOUS RETAILERS TOT. RETAIL TRADE	8 7 18	180 , 7 13 106 , 949 291 , 234	180,713 95,566 279,851	11,746.37 6,211.76 18,190.28
7200 7300 8900 SERV	PERSONAL SERVICES MISCELLANEOUS BUSINESS SERVICES MISCELLANEOUS SERVICES TOT. SERVICES	21 28	56,658 82,142	51,308 74,085	3,335.00 4,815.51
тот-	TOTAL FOR ALL INDUSTRIES IN THIS LOCATION	71	467, 129	434,884	28,267.45
TEL-	INTERSTATE TELECOMMUNICATIONS	5	2,423	2,423	102.97

## TAXATION AND REVENUE DEPARTMENT STATE OF NEW MEXICO COMBINED REVENUE SYSTEM ANALYSIS OF GROSS RECEIPTS TAX BY STANDARD INDUSTRIAL CLASSIFICATION

PAGE 110 RUN DATE: 03/11/99 RUN NUMBER: 340.00

\* MONTHLY \* \* EDITED \*

## BUSINESS ACTIVITY REPORTED IN FEBRUARY, 1999

## LOCATION : 04-400 LAKE ARTHUR

SIC CODE		NO. TAX RETURNS	TOTAL REPORTED GROSS RECEIPTS	TAXABLE GROSS RECEIPTS	REPORTED TAX DUE
4200 4810 4900	MOTOR FREIGHT TRANS., WAREHOUSING, TRANS. SERVICES TELEPHONE AND TELEGRAPH COMMUNICATIONS ELECTRIC WATER AND SANITARY SERVICE UTILITIES	7	2,317	2,317	134.69
4920 TCU-	GAS UTILITIES Tot. Transportation, communications and utilities	11	23,479	19,206	1,116.33
5020 5040 5090 WHSL	DRUGS, CHEMICALS AND ALLIED PRODUCTS GROCERIES AND RELATED PRODUCTS MISCELLANEOUS WHOLESALERS TOT. WHOLESALE TRADE				
5990 RETL	MISCELLANEOUS RETAILERS Tot. Retail trade	5 5	9,646 9,646	4,990 4,990	289.70 289.70
6100 FIRE	CREDIT AGENCIES, EXCEPT BANKS AND S-AND-L ASSOC. Tot. Finance, insurance and real estate				
7300 8900 SERV	MISCELLANEOUS BUSINESS SERVICES MISCELLANEOUS SERVICES TOT. SERVICES	3 5 8	3,333 7,666 11,000	2,867 7,666 10,532	166.62 445.57 612.19
тот-	TOTAL FOR ALL INDUSTRIES IN THIS LOCATION	28	63,432	37,856	2 , 200 . 05
TEL-	INTERSTATE TELECOMMUNICATIONS	8	984	984	41.83



### TAXATION AND REVENUE DEPARTMENT STATE OF NEW MEXICO COMBINED REVENUE SYSTEM ANALYSIS OF GROSS RECEIPTS TAX BY STANDARD INDUSTRIAL CLASSIFICATION

PAGE 111 RUN DATE: 03/11/99 RUN NUMBER: 340.00

\* MONTHLY \* \* EDITED \*

LOCATION : 04-004 RMDR CHAVES C	LOCATION	:	04-004	RMDR	CHAVES	CNTY	
---------------------------------	----------	---	--------	------	--------	------	--

SIC CODE		NO. TAX RETURNS	TOTAL REPORTED GROSS RECEIPTS	TAXABLE GROSS RECEIPTS	REPORTED TAX DUE
0100 0700 AGRI	AGRICULTURAL PRODUCTION AGRICULTURAL SERVICES TOT. AGRICULTURE	7	169 , 553	128, 147	7,608.72
1381 1389 Mine	OIL AND GAS WELL DRILLING OIL AND GAS FIELD SERVICES, EXCEPT DRILLING TOT. MINING	9	400 , 307	400,307	23,768.24
1500 1610 1620	GENERAL BUILDING CONTRACTORS HIGHWAY CONTRACTORS NON-BUILDING HEAVY CONTRACTORS EXCEPT HICHWAY	16	1 , 099 , 254	1,062,477	63,084.61
1700 CONS	NON-BUILDING HEAVY CONTRACTORS, EXCEPT HIGHWAY Special trade contractors Tot. Contract construction	9 32	187,373 3,752,538	153,517 3,554,659	9,115.09 211,057.91
2400 3200 3400 3900	LUMBER, WOOD AND PAPER PRODUCTS STONE, CLAY, GLASS, AND CONCRETE PRODUCTS PRIMARY METAL INDUST., FABRICATED METAL PRODUCTS MISCELLANEOUS MANUFACTURING	6	9,189	9, 189	545.56
MFG-	TOT. MANUFACTURING	11	292,761	124,608	7,398.61
4500 4810 4900 4920	AIR TRANSPORTATION AIR TRANSPORTATION TELEPHONE AND TELEGRAPH COMMUNICATIONS ELECTRIC WATER AND SANITARY SERVICE UTILITIES GAS UTILITIES	18 7	175,103 946,722	174,927 896,216	10,386.30 53,212.80
TCU-	TOT. TRANSPORTATION, COMMUNICATIONS AND UTILITIES	28	1,313,513	1,230,210	73,043.70
5010 5080 5090 5092	MOTOR VEHICLES AND AUTOMOTIVE EQUIPMENT MACHINERY, EQUIPMENT AND SUPPLIES MISCELLANEOUS WHOLESALERS PETROLEUM AND PETROLEUM PRODUCTS	3	15,989	15,989	949.33
WHSL	TOT. WHOLESALE TRADE	. 7	77,738	54,563	3,239.70
5252 5300 5400 5510 5540	FARM EQUIPMENT DEALERS GENERAL MERCHANDISE, EXCEPT DEPARTMENT STORES RETAIL FOOD STORES Motor vehicle dealers Gasoline Service Stations	4	195,808	176,259	10,465.41
5700 5800 5813 5920	FURNITURE, HOME FURNISHINGS AND APPLIANCE STORES Eating and drinking places Liquor dispensers - by the drink Package liquor stores	3	62,398	62 , 398	3,704.89
5990 RETL	MISCELLANEOUS RETAILERS TOT. RETAIL TRADE	35 52	798,953 1,386,807	7 12 , 902 1 , 208 , 325	42,328.54 71,744.30

PAGE 112 RUN DATE: 03/11/99 RUN NUMBER: 340.00

\* MONTHLY \* \* EDITED \*

# BUSINESS ACTIVITY REPORTED IN FEBRUARY, 1999

LOCATION : 04-004 RMDR CHAVES CNTY

SIC CODE		NO. TAX RETURNS	TOTAL REPORTED Gross receipts	TAXABLE GROSS RECEIPTS	REPORTED TAX DUE
6510 FIRE	REAL EST. OPER-LESR-AGT., ETC., AND TITLE ABSTRACT Tot. Finance, insurance and real estate	3 3	41,674 41,674	17,124 17,124	1,016.74 1,016.74
7000 7200	HOTELS, MOTELS, TRAILER PARKS AND OTHER LODGING PERSONAL SERVICES	5	26,917	8,943	531.01
7300	MISCELLANEOUS BUSINESS SERVICES	12	97,322	80,694	4,791.23
7500	AUTOMOBILE RENTAL, REPAIR AND OTHER SERVICES	9	90,034	61,846	3,672.10
7600 7900 8010 8100 8200	MISCELLANEOUS REPAIR SERVICES Amusement and recreation services Physicians, dentists and others Legal services Educational services	4	63,571	56,316	3,343.75
8900 8910	MISCELLANEOUS SERVICES Engineering and architectural services	70	520,048	309 , 240	18,361.16
SERV	TOT. SERVICES	107	850, 135	561,280	33,326.01
TOT-	TOTAL FOR ALL INDUSTRIES IN THIS LOCATION	256	8,285,026	7,279,223	432 , 203 . 93
TEL-	INTERSTATE TELECOMMUNICATIONS	10	90,193	90, 192	3,833.17

, H





PAGE 113 RUN DATE: 03/11/99 RUN NUMBER: 340.00

\* MONTHLY \* \* EDITED \*

LOCATI	ON : 33-131 MILAN (C.)				
SIC CODE		NO. TAX RETURNS	TOTAL REPORTED GROSS RECEIPTS	TAXABLE GROSS RECEIPTS	REPORTED TAX DUE
0700 AGRI	AGRICULTURAL SERVICES TOT. AGRICULTURE				
1500 1610 1700 CONS	GENERAL BUILDING CONTRACTORS HIGHWAY CONTRACTORS SPECIAL TRADE CONTRACTORS TOT. CONTRACT CONSTRUCTION				
2800 3600 3900 MFG-	CHEMICALS AND ALLIED PRODUCTS Electrical Machinery, equipment and supplies Miscellaneous Manufacturing Tot. Manufacturing	3 6	80,092 81,333	22,034 23,054	1,501.07 1,570.56
48 10 4900	TELEPHONE AND TELEGRAPH COMMUNICATIONS ELECTRIC WATER AND SANITARY SERVICE UTILITIES	13	51,071	49,796	3,392.38
4920 TCU-	GAS UTILITIES TOT. TRANSPORTATION, COMMUNICATIONS AND UTILITIES	16	257, 384	227 , 623	15,506.78
5070 5090 5092	HARDWARE, PLUMBING AND HEATING EQUIP. AND SUPPLIES MISCELLANEOUS WHOLESALERS PETROLEUM AND PETROLEUM PRODUCTS	4	93,696	5,765	392.72
WHSL	TOT. WHOLESALE TRADE	7	231,610	48,129	3,278.76
5300 5400 5540 5599 5600	GENERAL MERCHANDISE, EXCEPT DEPARTMENT STORES RETAIL FOOD STORES GASOLINE SERVICE STATIONS MISCELLANEOUS VEHICLE AND AUTO ACCESSORY DEALERS APPAREL AND ACCESSORY STORES	6 4	974,965 177,930	810,409 162,087	55,209.13 11,042.14
5700 5800	FURNITURE, HOME FURNISHINGS AND APPLIANCE STORES EATING AND DRINKING PLACES	3	1,539,991	497,589	33,898.22
5990 RETL	MISCELLANEOUS RETAILERS Tot. Retail trade	16 34	24,738 2,757,764	24 , 203 1 , 524 , 360	1,647.94 103,846.11
6100 FIRE	CREDIT AGENCIES, EXCEPT BANKS AND S-AND-L ASSOC. Tot. Finance, insurance and real estate				
7000 7200	HOTELS, MOTELS, TRAILER PARKS AND OTHER LODGING Personal Services				
7300 7500 7900	MISCELLANEOUS BUSINESS SERVICES Automobile Rental, Repair and other services Amusement and recreation services	5 8	5,103 40,892	3,735 35,373	254.45 2,409.78
8060 8900	HOSPITALS AND OTHER HEALTH SERVICES MISCELLANEOUS SERVICES	13	93,781	55,321	3,679.82

#### TAXATION AND REVENUE DEPARTMENT STATE OF NEW MEXICO COMBINED REVENUE SYSTEM ANALYSIS OF GROSS RECEIPTS TAX BY STANDARD INDUSTRIAL CLASSIFICATION

PAGE 114 RUN DATE: 03/11/99 RUN NUMBER: 340.00

\* MONTHLY \* \* EDITED \*

# BUSINESS ACTIVITY REPORTED IN FEBRUARY, 1999

LOCATION : 33-131 MILAN (C.)

SIC CODE		NO. TAX RETURNS	TOTAL REPORTED Gross receipts	TAXABLE GROSS RECEIPTS	REPORTED Tax due
SERV	TOT. SERVICES	30	157 , 689	109,701	7,384.42
TOT-	TOTAL FOR ALL INDUSTRIES IN THIS LOCATION	99	3,634,612	2,074,374	141,226.88
TEL-	INTERSTATE TELECOMMUNICATIONS	11	10,771	10,771	457.78

PAGE 115 RUN DATE: 03/11/99 RUN NUMBER: 340.00

\* MONTHLY \*

\* EDITED \*

# BUSINESS ACTIVITY REPORTED IN FEBRUARY, 1999

# LOCATION : 33-156 GRANTS GOLF COURSE

STATE OF NEW MEXICO COMBINED REVENUE SYSTEM ANALYSIS OF GROSS RECEIPTS TAX BY STANDARD INDUSTRIAL CLASSIFICATION RUN DATE: 03/11/99 RUN NUMBER: 340.00

> REPORTED TAX DUE

> > 16,541.72

11,861.02 33,201.37

1,318.34 3,316.52

18,039.12

63,431.82

25,792.68

187,360.35

0.00 905.98 1,659.29 27,905.36 66,825.51 6,169.74 4,432.11 7,533.59 250.04 33,611.10 6,356.24

\* MONTHLY \*

.

\* EDITED \*

		EDROART, TOOO	
ION : 33-227 GRANTS (C.)			
	NO. TAX RETURNS	TOTAL REPORTED GROSS RECEIPTS	
OIL AND GAS WELL DRILLING Tot. Mining			
GENERAL BUILDING CONTRACTORS Highway contractors	11	263,570	242,814
NON-BUILDING HEAVY CONTRACTORS, EXCEPT HIGHWAY SPECIAL TRADE CONTRACTORS TOT. CONTRACT CONSTRUCTION		988 , 990 1 , 327 , 548	174 , 107 487 , 359
STONE, CLAY, GLASS, AND CONCRETE PRODUCTS ELECTRICAL MACHINERY,EQUIPMENT AND SUPPLIES			
TRANSPORTATION EQUIPMENT Miscellaneous Manufacturing Tot. Manufacturing			19,352 48,683
LOCAL AND HIGHWAY PASSENGER TRANSPORTATION MOTOR FREIGHT TRANS., WAREHOUSING, TRANS. SERVICES			
ELECTRIC WATER AND SANITARY SERVICE UTILITIES		270,645	264,794
TOT. TRANSPORTATION, COMMUNICATIONS AND UTILITIES MOTOR VEHICLES AND AUTOMOTIVE EQUIPMENT	29	1,174,618	931,473
DRUGS, CHEMICALS AND ALLIED PRODUCTS GROCERIES AND RELATED PRODUCTS HARDWARE, PLUMBING AND HEATING EQUIP, AND SUPPLIES	3	0	o
MACHINERY, EQUIPMENT AND SUPPLIES			
TOT. WHOLESALE TRADE	26	368,858	24,360
GENERAL MERCHANDISE, EXCEPT DEPARTMENT STORES RETAIL FOOD STORES	8 4	414,646 1,076,010	409,620 980,925
MOTOR VEHICLE DEALERS	3	238,531	90,565
MISCELLANEOUS VEHICLE AND AUTO ACCESSORY DEALERS	3		
APPAREL AND ACCESSORY STORES FURNITURE, HOME FURNISHINGS AND APPLIANCE STORES	5	110,585	110,585 3,670
EATING AND DRINKING PLACES	13	494,397	493,374
	6	93, 303	93,303
MISCELLANEOUS RETAILERS	54	427,828	378,611
TOT. RETAIL TRADE	103	3,362,894	2,750,247
	OIL AND GAS WELL DRILLING TOT. MINING GENERAL BUILDING CONTRACTORS HIGHWAY CONTRACTORS NON-BUILDING HEAVY CONTRACTORS, EXCEPT HIGHWAY SPECIAL TRADE CONTRACTORS TOT. CONTRACT CONSTRUCTION STONE, CLAY, GLASS, AND CONCRETE PRODUCTS ELECTRICAL MACHINERY, EQUIPMENT AND SUPPLIES TRANSPORTATION EQUIPMENT MISCELLANEOUS MANUFACTURING TOT. MANUFACTURING LOCAL AND HIGHWAY PASSENGER TRANSPORTATION MOTOR FREIGHT TRANS., WAREHOUSING, TRANS. SERVICES TELEPHONE AND TELEGRAPH COMMUNICATIONS ELECTRIC WATER AND SANITARY SERVICE UTILITIES GAS UTILITIES TOT. TRANSPORTATION, COMMUNICATIONS AND UTILITIES MOTOR VEHICLES AND AUTOMOTIVE EQUIPMENT DRUGS, CHEMICALS AND ALLIED PRODUCTS GROCERIES AND RELATED PRODUCTS HARDWARE, PLUMBING AND HEATING EQUIP. AND SUPPLIES MACHINERY, EQUIPMENT AND SUPPLIES MISCELLANEOUS WHOLESALERS TOT. WHOLESALE TRADE GENERAL MERCHANDISE, EXCEPT DEPARTMENT STORES RETAIL FOOD STORES MOTOR VEHICLE DEALERS GASOLINE SERVICE STATIONS MISCELLANEOUS VEHICLE AND AUTO ACCESSORY DEALERS APPAREL AND ACCESSORY STORES FURNITURE, HOME FURNISHINGS AND APPLIANCE STORES EATING AND DRINKING PLACES LIQUOR DISPENSERS - BY THE DRINK DRUG AND PROPRIETARY STORES MISCELLANEOUS RETAILERS	NO. TAX         OIL AND GAS WELL DRILLING         TOT. MINING         GENERAL BUILDING CONTRACTORS       11         HIGHWAY CONTRACTORS       11         NON-BUILDING HEAVY CONTRACTORS, EXCEPT HIGHWAY       28         TOT. CONTRACT CONSTRUCTORS       28         TOT. CONTRACT CONSTRUCTION       44         STONE, CLAY, GLASS, AND CONCRETE PRODUCTS       28         ELECTRICAL MACHINERY, EQUIPMENT AND SUPPLIES       8         TOT. MANUFACTURING       8         TOT. MANUFACTURING       12         LOCAL AND HIGHWAY PASSENGER TRANSPORTATION       12         LOCAL AND HIGHWAY PASSENGER TRANSPORTATION       22         ELECTRIC WATER AND SANITARY SERVICE UTILITIES       23         MOTOR FREIGHT TRANS., WAREHOUSING, TRANS. SERVICES       22         ELECTRIC WATER AND SANITARY SERVICE UTILITIES       23         MOTOR VEHICLES AND AUTOMOTIVE EQUIPMENT       24         DRUGS, CHEMICALS AND ALLIED PRODUCTS       3         ROCERIES AND RELATED PRODUCTS       3         MACHINERY, EQUIPMENT AND SUPPLIES       3         MISCELLANEOUS WHOLESALERS       17         TOT. WHOLESALE TRADE       26         GENERAL MERCHANDISE, EXCEPT DEPARTMENT STORES       3         MACHINERY, EQUIPMENT AND AUTO ACCESSORY DEA	NO. TAX RETURNSTOTAL REPORTED GROSS RECEIPTSOIL AND GAS WELL DRILLING TOT. MININGGENERAL BUILDING CONTRACTORSII263,570HIGHWAY CONTRACTORSNON-BUILDING HEAVY CONTRACTORS, EXCEPT HIGHWAY SPECIAL TRADE CONTRACTORS, EXCEPT HIGHWAY SPECIAL TRADE CONTRACTORS, EXCEPT HIGHWAY SPECIAL TRADE CONTRACTORS26988,990TOT. CONTRACT CONSTRUCTION441,327,548STONE, CLAY, GLASS, AND CONCRETE PRODUCTS ELECTRICAL MACHINERY, EQUIPMENT AND SUPPLIES TRANSPORTATION EQUIPMENT MISCELLANEOUS MANUFACTURING107. MANUFACTURING8115.823TOT. MANUFACTURING12516,391LOCAL AND HIGHWAY PASSENGER TRANSPORTATION MOTOR FRIGHT TRANS., WAREHOUSING, TRANS. SERVICES TELEPHONE AND TELEGRAPH COMMUNICATIONS AND TELEGRAPH COMMUNICATIONS SERVICE UTILITIES GAS UTILITIES TOT. TRANSPORTATION, COMMUNICATIONS AND UTILITIES GAS UTILITIES TOT. TRANSPORTATION, COMMUNICATIONS AND UTILITIES GAS, CHEMICALS AND ALLIED PRODUCTS GROCERIES AND AUTODOTIVE EQUIPMENT DRUGS, CHEMICALS AND ALLIED PRODUCTS GROCERIES AND ALLIED PRODUCTS GROCERIES AND ALLIED PRODUCTS GROCERIES AND ALLIED PRODUCTS GROCERIES AND ALLED PRODUCTS GROCERIES AND ALLIED PRODUCTS GROCERIES AND ALLIED RODUCTS GROCERIES AND ALLIED PRODUCTS GROCERIES AND ALLARED SAUFING AND HEALTNG SEENTICE TRADE30MACHINERY, EQUIPMENT AND SUPPLIES MISCELLANEOUS VEHICLE MAD AUTO ACCESSORY DEALERS GASE, SISS3224,917MISCELLANEOUS VEH







### TAXATION AND REVENUE DEPARTMENT STATE OF NEW MEXICO COMBINED REVENUE SYSTEM ANALYSIS OF GROSS RECEIPTS TAX BY STANDARD INDUSTRIAL CLASSIFICATION

PAGE 117 RUN DATE: 03/11/99 RUN NUMBER: 340.00

\* MONTHLY \* \* EDITED \*

# BUSINESS ACTIVITY REPORTED IN FEBRUARY, 1999

LOCATION : 33-227 GRANTS (C.)

SIC CODE		NO. TAX RETURNS	TOTAL REPORTED Gross receipts	TAXABLE GROSS RECEIPTS	REPORTED TAX DUE
6000 6120 6300 6510 FIRE	BANKS SAVINGS AND LOAN ASSOCIATIONS Insurance Agents, Carriers, Brokers and Services Real EST. Oper-Lesr-Agt., ETC., and Title Abstract Tot. Finance, Insurance and Real Estate	6 10	146,738 183,397	53,430 90,089	3,639.92 6,137.32
7000 7200 7500 7500 7600 8010 8010 8050 8100 8900 SERV	HOTELS, MOTELS, TRAILER PARKS AND OTHER LODGING PERSONAL SERVICES MISCELLANEOUS BUSINESS SERVICES AUTOMOBILE RENTAL, REPAIR AND OTHER SERVICES MISCELLANEOUS REPAIR SERVICES AMUSEMENT AND RECREATION SERVICES PHYSICIANS, DENTISTS AND OTHERS HOSPITALS AND OTHER HEALTH SERVICES LEGAL SERVICES MISCELLANEOUS SERVICES TOT. SERVICES	10 12 25 17 6 3 13 4 4 50 144	355,036 56,682 351,481 94,571 26,035 14,772 256,995 122,814 36,324 250,924 1,565,635	214,956 55,007 207,302 85,115 25,626 14,666 187,146 122,814 36,324 233,547 1,182,503	14,643.90 3,747.34 14,122.46 5,798.44 1,745.80 999.14 12,749.33 8,366.68 2,467.56 15,910.38 80,558.03
9999	NONCLASSIFIABLE ESTABLISHMENTS - (SERVICES)				
тот-	TOTAL FOR ALL INDUSTRIES IN THIS LOCATION	373	8 , 593 , 002	5,608,375	382,037.21
TEL-	INTERSTATE TELECOMMUNICATIONS	16	61,308	61,307	2,605.54

PAGE 118 RUN DATE: 03/11/99 RUN NUMBER: 340.00

\* MONTHLY \* \* EDITED \*

# BUSINESS ACTIVITY REPORTED IN FEBRUARY, 1999

## LOCATION : 33-033 RMDR CIBOLA CNTY

SIC CODE		NO. TAX RETURNS	TOTAL REPORTED GROSS RECEIPTS	TAXABLE GROSS RECEIPTS	REPORTED TAX DUE
1500 1610 1620	GENERAL BUILDING CONTRACTORS HIGHWAY CONTRACTORS NON-BUILDING HEAVY CONTRACTORS, EXCEPT HIGHWAY	17	1,079,135	1,031,932	64,495.77
1700	SPECIAL TRADE CONTRACTORS	13	46,577	4,389	274.32
CONS	TOT. CONTRACT CONSTRUCTION	37	2,224,160	1,935,942	120,996.37
2800 3500 3600	CHEMICALS AND ALLIED PRODUCTS Machinery, Except Electrical Electrical Machinery,Equipment and Supplies				
3900	MISCELLANEOUS MANUFACTURING	7	179,978	100,774	6,298,35
MFG-	TOT. MANUFACTURING	12	190,545	102,545	6,409.05
4810 4900 4920	TELEPHONE AND TELEGRAPH COMMUNICATIONS ELECTRIC WATER AND SANITARY SERVICE UTILITIES GAS UTILITIES	23	195,606	191,987	11,999.19
TCU-	TOT. TRANSPORTATION, COMMUNICATIONS AND UTILITIES	27	830,025	548,149	34 , 259 . 32
5040 5080	GROCERIES AND RELATED PRODUCTS MACHINERY, EQUIPMENT AND SUPPLIES			,	
5090 5092	MISCELLANEOUS WHOLESALERS Petroleum and Petroleum Products	4	6,575	2,312	144.51
WHSL	TOT. WHOLESALE TRADE	8	165,524	153,234	9,577.12
5300 5310	GENERAL MERCHANDISE, EXCEPT DEPARTMENT STORES Department stores	4	108 , 250	12,771	798.18
5400 5600 5700	RETAIL FOOD STORES Apparel and accessory stores Furniture, home furnishings and appliance stores	6	167,784	164,973	10,310.83
5800 5813 5920	EATING AND DRINKING PLACES LIQUOR DISPENSERS - BY THE DRINK	6	27,961	26,358	1,647.39
5920	PACKAGE LIQUOR STORES MISCELLANEOUS RETAILERS	22	100,709	86,697	5,417,42
RETL	TOT. RETAIL TRADE	45	429,801	315,897	19,742.40
6000 6100 6510 FIRE	BANKS CREDIT AGENCIES, EXCEPT BANKS AND S-AND-L ASSOC. REAL EST. OPER-LESR-AGT., ETC., AND TITLE ABSTRACT TOT. FINANCE, INSURANCE AND REAL ESTATE				
7200	PERSONAL SERVICES				
7300 7500	MISCELLANEOUS BUSINESS SERVICES Automobile Rental, Repair and other services	11 4	42,131 35,269	36 , 980 35 , 269	2,311.29 2,204.32

\* MONTHLY \*

\* EDITED \*

# BUSINESS ACTIVITY REPORTED IN FEBRUARY, 1999

#### LOCATION : 33-033 RMDR CIBOLA CNTY

SIC CODE		NO. TAX RETURNS	TOTAL REPORTED GROSS RECEIPTS	TAXABLE GROSS RECEIPTS	REPORTED TAX DUE
7600 7900 8010 8900 SERV	MISCELLANEOUS REPAIR SERVICES Amusement and recreation services Physicians, dentists and others Miscellaneous services Tot. services	3 28 51	11,811 90,173 225,624	11,811 85,155 210,513	738.19 5,310.65 13,145.53
9999	NONCLASSIFIABLE ESTABLISHMENTS - (SERVICES)				
тот-	TOTAL FOR ALL INDUSTRIES IN THIS LOCATION	186	4, 101, 139	3,299,836	206,227.06
TEL-	INTERSTATE TELECOMMUNICATIONS	13	39,057	39,056	1,659.89

PAGE 120 RUN DATE: 03/11/99 RUN NUMBER: 340.00

\* MONTHLY \* \* EDITED \*

LOCATION	:	09-102	RATON
	-		

SIC CODE		NO. TAX RETURNS	TOTAL REPORTED GROSS RECEIPTS	TAXABLE GROSS RECEIPTS	REPORTED TAX DUE
0700 AGRI	AGRICULTURAL SERVICES Tot. Agriculture				
1381 Mine	OIL AND GAS WELL DRILLING Tot. Mining				
1500 1610 1700 CONS	GENERAL BUILDING CONTRACTORS Highway contractors Special trade contractors Tot. contract construction	17 35	157 , 079 807 , 980	56,078 435,849	3,890.43 30,237.00
2700 3400 3600 3700	PRINTING AND PUBLISHING PRIMARY METAL INDUST., FABRICATED METAL PRODUCTS ELECTRICAL MACHINERY,EQUIPMENT AND SUPPLIES TRANSPORTATION EQUIPMENT	5	363 , 972	13,411	930.35
3900 MFG-	MISCELLANEOUS MANUFACTURING Tot. Manufacturing	10	470,043	82,048	5,692.05
4 100 4200 4500	LOCAL AND HIGHWAY PASSENGER TRANSPORTATION MOTOR FREIGHT TRANS., WAREHOUSING, TRANS. SERVICES AIR TRANSPORTATION	4	12,856	12,856	891.90
4810 4900	TELEPHONE AND TELEGRAPH COMMUNICATIONS ELECTRIC WATER AND SANITARY SERVICE UTILITIES	25	178,911	178,911	12,411.94
4920 TCU-	GAS UTILITIES Tot. TRANSPORTATION, COMMUNICATIONS AND UTILITIES	4 36	453,050 688,931	200,490 410,689	13,908.97 28,491.53
5010 5040	MOTOR VEHICLES AND AUTOMOTIVE EQUIPMENT Groceries and related products				
5080	MACHINERY, EQUIPMENT AND SUPPLIES	3	2.371	1,828	126.84
5090 5092	MISCELLANÉOUS WHOLESALERS Petroleum and Petroleum Products	14	80,018	8,666	601.19
WHSL	TOT. WHOLESALE TRADE	21	453,496	91,980	6,381.09
5200	BUILDING MATERIALS	3	534,881	101,916	7.070.40
5251	HARDWARE STORES	š	101,642	73,310	5,085.90
5300	GENERAL MERCHANDISE, EXCEPT DEPARTMENT STORES	4	78,800	78,800	5,466.76
5310	DEPARTMENT STORES	3	476,975	471,670	32,722.10
5400	RETAIL FOOD STORES	7	1, 196, 027	1,013,014	70,277.81
5540	GASOLINE SERVICE STATIONS	6	80,311	66,692	4,626.75
5599	MISCELLANEOUS VEHICLE AND AUTO ACCESSORY DEALERS	-		,	.,
5600	APPAREL AND ACCESSORY STORES	4	54,762	54,762	3,799.12
5700	FURNITURE, HOME FURNISHINGS AND APPLIANCE STORES	-	_ · <b>,</b> · <b>· ·</b>	,	-,
5800	EATING AND DRINKING PLACES	12	436,481	431,103	29.907.78
5813	LIQUOR DISPENSERS - BY THE DRINK	5	46,272	46,272	3,210.13

\* MONTHLY \* \* EDITED \*

# BUSINESS ACTIVITY REPORTED IN FEBRUARY, 1999

LOCATION : 09-102 RATON

SIC CODE		NO. TAX RETURNS	TOTAL REPORTED Gross receipts	TAXABLE GROSS RECEIPTS	REPORTED TAX DUE
5910 5990 RETL	DRUG AND PROPRIETARY STORES MISCELLANEOUS RETAILERS TOT. RETAIL TRADE	66 116	531,523 3,841,515	220,374 2,634,686	15,290.55 182,783.44
6000 6100 6200 6510 FIRE	BANKS CREDIT AGENCIES, EXCEPT BANKS AND S-AND-L ASSOC. SECUTY. AND COMDTY. BROKERS, DELRS., EXCGS., SERV. REAL EST. OPER-LESR-AGT., ETC., AND TITLE ABSTRACT TOT. FINANCE, INSURANCE AND REAL ESTATE	12 17	291,843 419,716	24,540 100,486	1,702.44 6,971.18
7000 7200 7391 7500 7600 8010 8050 8100 8900 SERV	HOTELS, MOTELS, TRAILER PARKS AND OTHER LODGING PERSONAL SERVICES MISCELLANEOUS BUSINESS SERVICES COMMERCIAL RESEARCH AND DEVELOPMENT LABORATORIES AUTOMOBILE RENTAL, REPAIR AND OTHER SERVICES MISCELLANEOUS REPAIR SERVICES PHYSICIANS, DENTISTS AND OTHERS HOSPITALS AND OTHER HEALTH SERVICES LEGAL SERVICES MISCELLANEOUS SERVICES TOT. SERVICES	20 52 22 0 9 9 8 5 5 53 183	396,514 513,513 240,321 7,274- 115,408 12,119 190,560 272,122 76,178 143,041 1,952,501	303,002 513,068 207,551 7,274- 107,271 11,411 181,209 271,855 76,178 137,851 1,802,121	21,020.79 35,563.73 14,398.84 504.65- 7,441.92 791.61 12,571.39 18,859.94 5,284.84 9,563.39 124,991.80
9999	NONCLASSIFIABLE ESTABLISHMENTS - (SERVICES)				
TOT-	TOTAL FOR ALL INDUSTRIES IN THIS LOCATION	422	8,675,115	5,593,806	388,042.03
TEL-	INTERSTATE TELECOMMUNICATIONS	14	58,701	58,700	2,494.75

		STA	AND REVENUE DEF TE OF NEW MEXIC NED REVENUE SYS AX BY STANDARD	CO STEM	CATION	PAGE 122 RUN DATE: 03/11/99 RUN NUMBER: 340.00
		BUSINESS ACTIVITY	Y REPORTED IN	FEBRUARY, 1999		
LOCATI	ON : 09-202 MAXWEL	L				
SIC CODE			NO. TAX RETURNS	TOTAL REPORTED GROSS RECEIPTS	TAXABLE GROSS RECEIPTS	REPORTED TAX DUE
1500 1700 CONS	GENERAL BUILDING CONTRAC SPECIAL TRADE CONTRACTOR TOT. CONTRACT CONSTRUCTI	S				
4100 4810 4900 4920 TCU-	LOCAL AND HIGHWAY PASSEN TELEPHONE AND TELEGRAPH Electric Water and Sanit Gas Utilities Tot. Transportation, Com	COMMUNICATIONS				
5300 5990 Retl	GENERAL MERCHANDISE, EXC MISCELLANEOUS RETAILERS TOT. RETAIL TRADE	EPT DEPARTMENT STORES	8	14,625	14,570	764.89
7200 7300 8900 SERV	PERSONAL SERVICES MISCELLANEOUS BUSINESS S MISCELLANEOUS SERVICES TOT. SERVICES	ERVICES	6 12	4,993 11,195	4,993 11,195	262 . 13 587 . 74
тот-	TOTAL FOR ALL INDUSTRIES	IN THIS LOCATION	29	58,077	50,087	2,629.53

4

295-

295-

12.55-

TEL- INTERSTATE TELECOMMUNICATIONS

REPORT	NO.	080

\* MONTHLY \* \* EDITED \*

BUSINESS ACTIVITY REPORTED IN FEBRUARY, 1999

## LOCATION : 09-301 SPRINGER

SIC CODE		NO. TAX RETURNS	TOTAL REPORTED Gross receipts	TAXABLE GROSS RECEIPTS	REPORTED TAX DUE
1500 1700 CONS	GENERAL BUILDING CONTRACTORS SPECIAL TRADE CONTRACTORS TOT. CONTRACT CONSTRUCTION	7	177,708	177,217	10,965.31
2700 3600 MFG-	PRINTING AND PUBLISHING ELECTRICAL MACHINERY,EQUIPMENT AND SUPPLIES TOT. MANUFACTURING	5	5,575	3,827	236.80
4200 4810 4900 TCU-	MOTOR FREIGHT TRANS., WAREHOUSING, TRANS. SERVICES TELEPHONE AND TELEGRAPH COMMUNICATIONS ELECTRIC WATER AND SANITARY SERVICE UTILITIES TOT. TRANSPORTATION, COMMUNICATIONS AND UTILITIES	18	169 , 322	124,136	7,680.91
5090 Whsl	MISCELLANEOUS WHOLESALERS Tot. Wholesale trade				
5300 5400 5540 5599 5800 5920	GENERAL MERCHANDISE, EXCEPT DEPARTMENT STORES RETAIL FOOD STORES GASOLINE SERVICE STATIONS MISCELLANEOUS VEHICLE AND AUTO ACCESSORY DEALERS EATING AND DRINKING PLACES PACKAGE LIQUOR STORES	3	4,680	4,680	289.59
5990 RETL	MISCELLANEOUS RETAILERS TOT. RETAIL TRADE	15 24	32,527 138,262	26,871 128,143	1,662.61 7,928.85
6000 6510 FIRE	BANKS REAL EST. OPER-LESR-AGT., ETC., AND TITLE ABSTRACT TOT. FINANCE, INSURANCE AND REAL ESTATE				
7000 7200 7300 7500	HOTELS, MOTELS, TRAILER PARKS AND OTHER LODGING Personal Services Miscellaneous Business Services Automobile Rental, Repair and Other Services	7 6	13,838 8,833	13,838 7,306	856.24 452.08
8010 8900 SERV	PHYSICIANS, DENTIŠTS AND OTHERS Miscellaneous services Tot. services	3 10 30	12,780 49,903 94,313	12,425 49,685 91,111	768.81 3,074.25 5,637.52
TOT-	TOTAL FOR ALL INDUSTRIES IN THIS LOCATION	89	610,509	533,001	32,979.44
TEL-	INTERSTATE TELECOMMUNICATIONS	12	12,594	12,594	535.23

REPORT NO. 080	STATE	D REVENUE DEP OF NEW MEXIC D REVENUE SYS	0		PAGE 124 RUN DATE: 03/11/99 RUN NUMBER: 340.00
* MONTHLY * * Edited *	ANALYSIS OF GROSS RECEIPTS TAX			CATION	NON NOMBER: 040.00
	BUSINESS ACTIVITY	REPORTED IN	FEBRUARY, 1999		.4
LOCATION : 09-401	CIMARRON				
SIC CODE		NO. TAX RETURNS	TOTAL REPORTED GROSS RECEIPTS	TAXABLE GROSS RECEIPTS	REPORTED TAX DUE
		7 12	14,814 271,834	11,923 202,493	737.74 12,529.29
3600 ELECTRICAL MA MFG- TOT. MANUFACTI	CHINERY,EQUIPMENT AND SUPPLIES URING				
4810 TELEPHONE AND 4900 ELECTRIC WATE	HWAY PASSENGER TRANSPORTATION TELEGRAPH COMMUNICATIONS R AND SANITARY SERVICE UTILITIES FATION, COMMUNICATIONS AND UTILITIES	14	158 , 297	158 , 297	9,794.60
5090 MISCELLANEOUS WHSL TOT. WHOLESALI					
5310 DEPARTMENT STO	CCESSORY STORES Inking places Retailers	6 12	180,372 207,753	144,688 172,069	8,952.59 10,646.79
	JBDIVIDERS AND DEVELOPERS INSURANCE AND REAL ESTATE				
7200 PERSONÁL ŠERVI 7300 miscellaneous 7500 automobile rei	S, TRAILER PARKS AND OTHER LODGING ICES Business services NTAL, Repair and other services Repair services	8	10, 127	9,288	574.68
8900 MISCELLANEOUS		8	4,429	4,429	274.05
SERV TOT. SERVICES		22	24,710	23,871	1,477.03
9999 NONCLASSIFIAB	E ESTABLISHMENTS - (SERVICES)				
TOT- TOTAL FOR ALL	INDUSTRIES IN THIS LOCATION	67	697,798	575,290	35,596.09
TEL- INTERSTATE TEL	ECOMMUNICATIONS	12	7,590-	7,590-	322.60-

### TAXATION AND REVENUE DEPARTMENT STATE OF NEW MEXICO COMBINED REVENUE SYSTEM ANALYSIS OF GROSS RECEIPTS TAX BY STANDARD INDUSTRIAL CLASSIFICATION

PAGE 125 RUN DATE: 03/11/99

\* MONTHLY \* \* EDITED \*

BUSINESS ACTIVITY REPORTED IN FEBRUARY, 1999

# LOCATION : 09-509 EAGLE NEST

SIC CODE		NO. TAX RETURNS	TOTAL REPORTED Gross receipts	TAXABLE GROSS RECEIPTS	REPORTED TAX DUE
1500 1610 1700 CONS	GENERAL BUILDING CONTRACTORS Highway contractors Special trade contractors Tot. Contract construction	3 8	17 , 454 539 , 314	655 2 13 , 649	40.54 13,219.51
3600 MFG-	ELECTRICAL MACHINERY,EQUIPMENT AND SUPPLIES Tot. Manufacturing				
48 10 4900 TCU-	TELEPHONE AND TELEGRAPH COMMUNICATIONS ELECTRIC WATER AND SANITARY SERVICE UTILITIES TOT. TRANSPORTATION, COMMUNICATIONS AND UTILITIES	12	39,467	38,755	2,397.96
5090 WHSL	MISCELLANEOUS WHOLESALERS Tot. Wholesale trade				
5300 5600 5700 5800 5990 RETL	GENERAL MERCHANDISE, EXCEPT DEPARTMENT STORES APPAREL AND ACCESSORY STORES FURNITURE, HOME FURNISHINGS AND APPLIANCE STORES EATING AND DRINKING PLACES MISCELLANEOUS RETAILERS TOT. RETAIL TRADE	12 18	16 , 954 29 , 792	15,883 28,148	982.80 1,741.66
6510 FIRE	REAL EST. OPER-LESR-AGT., ETC., AND TITLE ABSTRACT Tot. Finance, insurance and real estate	3 3	2,042 2,042	1,742 1,742	107.78 107.78
7000 7200 7300 8900 SERV	HOTELS, MOTELS, TRAILER PARKS AND OTHER LODGING PERSONAL SERVICES MISCELLANEOUS BUSINESS SERVICES MISCELLANEOUS SERVICES TOT. SERVICES	7 14	3,815 37,759	3,815 37,454	236.03 2,317.48
9393 GOVT	LOCAL GOVERNMENT - MUNICIPALITIES Tot. Government				
тот-	TOTAL FOR ALL INDUSTRIES IN THIS LOCATION	58	652,423	323,797	20,034.96
TEL-	INTERSTATE TELECOMMUNICATIONS	8	1,529	1,529	64.97

\* MONTHLY \* \* EDITED \*

BUSINESS ACTIVITY REPORTED IN FEBRUARY, 1999

LOCATION : 09-600 ANGEL FIRE

SIC CODE		NO. TAX RETURNS	TOTAL REPORTED GROSS RECEIPTS	TAXABLE GROSS RECEIPTS	REPORTED TAX DUE
0700 AGRI	AGRICULTURAL SERVICES Tot. Agriculture				
1500 1700 CONS	GENERAL BUILDING CONTRACTORS SPECIAL TRADE CONTRACTORS TOT. CONTRACT CONSTRUCTION	16 22 38	1,004,179 642,778 1,646,957	953,614 525,058 1,478,672	59,004.89 32,487.96 91,492.85
3600 3900 MFG-	ELECTRICAL MACHINERY,EQUIPMENT AND SUPPLIES MISCELLANEOUS MANUFACTURING TOT. MANUFACTURING				
48 10 4900 TCU-	TELEPHONE AND TELEGRAPH COMMUNICATIONS ELECTRIC WATER AND SANITARY SERVICE UTILITIES TOT. TRANSPORTATION, COMMUNICATIONS AND UTILITIES	20	419,953	419,239	25,940.41
5070 5080 5090 WHSL	HARDWARE, PLUMBING AND HEATING EQUIP. AND SUPPLIES MACHINERY, EQUIPMENT AND SUPPLIES MISCELLANEOUS WHOLESALERS TOT. WHOLESALE TRADE	8	33,996	33 , 465	2,070.66
5200 5300 5310 5400 5600 5700 5800 5990 RETL	BUILDING MATERIALS GENERAL MERCHANDISE, EXCEPT DEPARTMENT STORES DEPARTMENT STORES RETAIL FOOD STORES APPAREL AND ACCESSORY STORES FURNITURE, HOME FURNISHINGS AND APPLIANCE STORES EATING AND DRINKING PLACES MISCELLANEOUS RETAILERS TOT. RETAIL TRADE	21 29	216,197 761,058	211,685 449,834	13,098.01 27,833.48
6000 6100 6200 6510 6550 FIRE	BANKS CREDIT AGENCIES, EXCEPT BANKS AND S-AND-L ASSOC. SECUTY. AND COMDTY. BROKERS, DELRS., EXCGS., SERV. REAL EST. OPER-LESR-AGT., ETC., AND TITLE ABSTRACT REAL ESTATE SUBDIVIDERS AND DEVELOPERS TOT. FINANCE, INSURANCE AND REAL ESTATE	3 11 18	2,067 37,753- 4.001-	2,067 39,643- 11,978-	127.91 2,452.90- 741.15-
7000 7200 7300 7500 7500 8010	HOTELS, MOTELS, TRAILER PARKS AND OTHER LODGING PERSONAL SERVICES MISCELLANEOUS BUSINESS SERVICES AUTOMOBILE RENTAL, REPAIR AND OTHER SERVICES AMUSEMENT AND RECREATION SERVICES PHYSICIANS, DENTISTS AND OTHERS	5 3 8	1,929,148 10,037 112,044	1,927,931 10,037 110,505	119,290.72 621.06 6,837.51

PAGE 127 RUN DATE: 03/11/99 RUN NUMBER: 340.00

\* MONTHLY \* \* EDITED \*

BUSINESS ACTIVITY REPORTED IN FEBRUARY, 1999

LOCATION : 09-600 ANGEL FIRE

SIC CODE		NO. TAX RETURNS	TOTAL REPORTED GROSS RECEIPTS	TAXABLE GROSS RECEIPTS	REPORTED TAX DUE
8060 8100 8200 8900 8910 SERV	HOSPITALS AND OTHER HEALTH SERVICES LEGAL SERVICES EDUCATIONAL SERVICES MISCELLANEOUS SERVICES ENGINEERING AND ARCHITECTURAL SERVICES TOT. SERVICES	28 4 55	159,988 44,317 2,472,308	149,916 42,840 2,457,933	9,276.02 2,650.73 152,084.60
TOT-	TOTAL FOR ALL INDUSTRIES IN THIS LOCATION	172	5,342,269	4,839,163	299,423.20
TEL-	INTERSTATE TELECOMMUNICATIONS	14	27,768	27,768	1, 180. 13

#### TAXATION AND REVENUE DEPARTMENT STATE OF NEW MEXICO COMBINED REVENUE SYSTEM ANALYSIS OF GROSS RECEIPTS TAX BY STANDARD INDUSTRIAL CLASSIFICATION

PAGE 128 RUN DATE: 03/11/99 RUN NUMBER: 340.00

\* MONTHLY \*

\* EDITED \*

## BUSINESS ACTIVITY REPORTED IN FEBRUARY, 1999

LOCATION : 09-009 RMDR COLFAX CNTY

SIC CODE		NO. TAX RETURNS	TOTAL REPORTED GROSS RECEIPTS	TAXABLE GROSS RECEIPTS	REPORTED TAX DUE
0100 0800 AGRI	AGRICULTURAL PRODUCTION Forestry and fisheries Tot. Agriculture	9	80,094	30,662	1,724.73
1500 1610	GENERAL BUILDING CONTRACTORS Highway contractors	17	436,789	428 , 089	24,079.98
1620 1700 CONS	NON-BUILDING HEAVY CONTRACTORS, EXCEPT HIGHWAY Special trade contractors Tot. Contract construction	11 33	260,963 717,331	226,224 666,965	12,725.08 37,516.77
3200 3600 MFG-	STONE, CLAY, GLASS, AND CONCRETE PRODUCTS Electrical Machinery,Equipment and Supplies Tot. Manufacturing				
4100 4200 4810 4900 4920	LOCAL AND HIGHWAY PASSENGER TRANSPORTATION MOTOR FREIGHT TRANS., WAREHOUSING, TRANS. SERVICES TELEPHONE AND TELEGRAPH COMMUNICATIONS ELECTRIC WATER AND SANITARY SERVICE UTILITIES GAS UTILITIES	3 16	61,955 113,468	24,058 113,443	1,353.24 6,381.18
TCU-	TOT. TRANSPORTATION, COMMUNICATIONS AND UTILITIES	22	292 , 28 1	271,389	15,265.63
5090 Whsl	MISCELLANEOUS WHOLESALERS Tot. Wholesale trade	3 3	24,170 24,170	23,607 23,607	1,327.87 1,327.87
5200 5300 5599 5600 5800 5990 RETL	BUILDING MATERIALS GENERAL MERCHANDISE, EXCEPT DEPARTMENT STORES DEPARTMENT STORES MISCELLANEOUS VEHICLE AND AUTO ACCESSORY DEALERS APPAREL AND ACCESSORY STORES EATING AND DRINKING PLACES MISCELLANEOUS RETAILERS TOT. RETAIL TRADE	18 25	286,982 458,238	209,998 330,183	11,776.37 18,536.80
6700 FIRE	HOLDING AND OTHER INVESTMENT COMPANIES TOT. FINANCE, INSURANCE AND REAL ESTATE				
7000 7200 7300 7500	HOTELS, MOTELS, TRAILER PARKS AND OTHER LODGING Personal Services Miscellaneous Business Services Automobile Rental, Repair and other Services	5 4 16	12,212 32,882 29,852	12,032 32,882 21,969	676.78 1,849.60 1,219.06
7600 7900 8060	MISCELLANEOUS REPAIR SERVICES Amusement and recreation services Hospitals and other health services	4	9,913	9,279	521.91



#### TAXATION AND REVENUE DEPARTMENT STATE OF NEW MEXICO COMBINED REVENUE SYSTEM ANALYSIS OF GROSS RECEIPTS TAX BY STANDARD INDUSTRIAL CLASSIFICATION

PAGE 129 RUN DATE: 03/11/99 RUN NUMBER: 340.00

\* MONTHLY \* \* EDITED \*

LOCA	TION : 09-009 RMDR COLFAX CNTY				
SIC CODE		NO. TAX RETURNS	TOTAL REPORTED GROSS RECEIPTS	TAXABLE GROSS RECEIPTS	REPORTED TAX DUE
8900		21	126,457	107,957	6,072.58
8910 ENGINEERING AND ARCHITECTURAL SERVICES SERV TOT. SERVICES		54	245,218	218,022	12,247.01
TOT-	TOTAL FOR ALL INDUSTRIES IN THIS LOCATION	150	1,853,377	1,559,828	87,687.66
TEL-	INTERSTATE TELECOMMUNICATIONS	10	32,179	32,179	1,367.59

PAGE 130 RUN DATE: 03/11/99 RUN NUMBER: 340.00

\* MONTHLY \* \* EDITED \*

			-		
LOCAT	ION : 05-103 CLOVIS				
SIC CODE		NO. TAX RETURNS	TOTAL REPORTED GROSS RECEIPTS	TAXABLE GROSS RECEIPTS	REPORTED TAX DUE
0100 0700 AGRI	AGRICULTURAL PRODUCTION Agricultural services Tot. Agriculture	5	187,901	74,984	4,639.62
1400 MINE	NONMETALLIC MINERALS, EXCEPT FUELS AND POTASH Tot. Mining				
1500 1610 1620 1700 CONS	GENERAL BUILDING CONTRACTORS HIGHWAY CONTRACTORS Non-Building Heavy Contractors, Except Highway Special Trade Contractors Tot. Contract Construction	53 88	1,070,778 3,149,086	483,349 2,136,881	29,907.22 132,219.51
2000 2300 2400 3200 3500 3500 3600 3700 3800 3900 MFG-	FOOD AND KINDRED PRODUCTS, EXCEPT MEAT PRODUCTS APPAREL AND TEXTILE MILL PRODUCTS LUMBER, WOOD AND PAPER PRODUCTS PRINTING AND PUBLISHING STONE, CLAY, GLASS, AND CONCRETE PRODUCTS MACHINERY, EXCEPT ELECTRICAL ELECTRICAL MACHINERY, EQUIPMENT AND SUPPLIES TRANSPORTATION EQUIPMENT PROF., SCIENTIF., OPTIC., OTHER PRECIS. INSTRUMTS. MISCELLANEOUS MANUFACTURING TOT. MANUFACTURING	18 29	2,030,746 2,165,824	28,588 61,356	1,768.92 3,796.41
4000 4100 4200 4810 4830	RAILROAD TRANSPORTATION LOCAL AND HIGHWAY PASSENGER TRANSPORTATION MOTOR FREIGHT TRANS., WAREHOUSING, TRANS. SERVICES TELEPHONE AND TELEGRAPH COMMUNICATIONS RADIO AND TELEVISION BROADCASTING	4 34 32	50,572 41,452 755,187	3,729 20,921 755,116	230.74 1,276.10 46,722.79
4900 4920 TCU-	ELECTRIC WATER AND SANITARY SERVICE UTILITIES GAS UTILITIES TOT. TRANSPORTATION, COMMUNICATIONS AND UTILITIES	3 78	1,610,375 3,438,374	1,441,265 3,119,409	89,178.25 192,995.10
5010 5020 5040 5060	MOTOR VEHICLES AND AUTOMOTIVE EQUIPMENT DRUGS, CHEMICALS AND ALLIED PRODUCTS GROCERIES AND RELATED PRODUCTS ELECTRICAL GOODS AND HOUSEHOLD APPLIANCES	3	31,328	6,575	406.81
5070 5080 5090	HARDWARE, PLUMBING AND HEATING EQUIP. AND SUPPLIES MACHINERY, EQUIPMENT AND SUPPLIES MISCELLANEOUS WHOLESALERS	6 40	115,712 1,019,061	66 , 155 159 , 099	4,093.33 9,844.24
5092 WHSL	PETROLEUM AND PETROLEUM PRODUCTS TOT. WHOLESALE TRADE	57	1,863,495	564 , 58 1	34 , 933 . 48



#### TAXATION AND REVENUE DEPARTMENT STATE OF NEW MEXICO COMBINED REVENUE SYSTEM ANALYSIS OF GROSS RECEIPTS TAX BY STANDARD INDUSTRIAL CLASSIFICATION

PAGE 131 RUN DATE: 03/11/99 RUN NUMBER: 340.00

\* MONTHLY \* \* EDITED \*

BUSINESS ACTIVITY REPORTED IN FEBRUARY, 1999

SIC         NO. TAX         TOTAL REPORTED GROSS RECEIPTS         TAX DUE GROSS RECEIPTS         TAX DUE GROSS RECEIPTS           5200         BUILDING MATERIALS         3         64,430         34,414         2,123.36           5201         HARDWARE STORES         1         420.512         288.929         17,877.49           5300         GERARL MERCHANDISE, EXCEPT DEPARTMENT STORES         4         1,515.738         1,381,380         86.031.61           5310         DEFARTMENT STORES         4         1,515.738         1,381,380         86.031.61           5510         MOTOR VEHICLE AND AUTO ACCESSORY DEALERS         6         420.512         285.9171         3,0895.11           5520         MDEL HOME DEALERS         12         351.774         350.143         21,665.11           5500         FURNTURE, HOME FURNISHINGS AND APPLIANCE STORES         3         337.589         322.980         19,893.03           5510         DRUG ATOR RY STORES         4         826.571         504.244         31,200.07           5510         DRUG AND PROPRIETARY STORES         261         17,481.721         151.95,119         940.193.07           5510         DRUG AND PROPRIETARY STORES         250.76         25.573         6.500.058         402.186.11	LOCATI	ON : 05-103 CLOVIS				
12251       HARDWARE STORES       10       420, 512       288, 829       17, 877, 49         5300       GENERAL MERCHAIDISE, EXCEPT DEPARTMENT STORES       4       1, 515, 739       1, 381, 380       86, 091, 61         5400       RETAIL FOOD STORES       20       4, 222, 256       3, 534, 488       218, 889, 44         5510       DEPARTMENT STORES       20       4, 222, 256       3, 534, 488       218, 889, 44         5540       ARSOLINE SERVICE STATIONS       3       175, 559       175, 559       10, 850, 31         5580       MUSCELLAWEOUS VEHICLE AND AUTO ACCESSORY DEALERS       8       161, 785       174, 350, 143       21, 666, 11         5600       PAREL AND ACCESSORY STORES       12       351, 774       350, 143       21, 666, 11         5700       FURNITURE, HOME FURNISHINGS AND APPLIANCE STORES       9       387, 569       322, 958       19, 983, 03         5810       DRUG AND PROPRIETARY STORES       4       826, 761       504, 244       31, 200, 07         5920       MISCELLAWEOUR SRTAILERS       149       7, 055, 455       6, 500, 058       402, 186, 17         5920       MISCELLAWED RAGENS, SAND S-AND-L ASSOC.       7       155, 780       149, 652       9, 259, 73         61000       CERDITI						
5300         GENERAL MERCHANDISE, EXCEPT DEPARTMENT STORES         10         420,512         288,929         17,877.49           5310         DEPARTMENT STORES         20         4,222,256         3,534,488         218,698.44           5510         METAIL FOOD STORES         6         400,025         253,380         15,677.86           5542         MOBILE HOME DEALERS         6         175,359         175,359         175,359         10,850.31           5562         MOBILE HOME DEALERS         3         175,359         175,359         10,850.31           5560         APPAREL AND ACCESSORY DEALERS         8         161,796         59,714         3,685.11           5600         FURTAL REN DERKER - BY THE DRINK         24         1,827,656         12,2765         5,721.08           5813         LOUOR DISPERSE - BY THE DRINK         24         1,265.15         500,058         402,186.17           5920         PACKARE LIQUOR STORES         4         326,571         504,244         31,200.07           5920         MISCELLANEOUS RETAILERS         BANKS         7         155,780         149,652         9,259.73           6100         CREDIT AGEMATICES, EXCEPT BANKS AND S-AND-L ASSOC.         7         155,780         149,652         9,259			3	64,430	34,414	2,129.36
5400       RETAIL FOOD STORES       20       4.222,256       3,534,488       218,686.44         5510       MOTR VENICLE DEALERS       6       480,025       253,380       15,877.86         5592       MBSILE HOME DEALERS       3       175,359       175,359       10,850.31         5592       MISCELLANEOUS VENICLE AND AUTO ACCESSORY DEALERS       8       161,796       59,719       3,855.11         5500       APPAREL AND ACCESSORY STORES       12       351,774       350,143       21,665.11         5500       FURNITURE, HOME FURNISHINGS AND APPLIANCE STORES       9       387,559       322,958       19,983.03         55010       DRUG AND PROPRIETARY STORES       24       1,560,681       1,547,170       95,731.17         5910       DRUG AND PROPRIETARY STORES       4       82,765       82,765       5,121.08         5900       MISCELLANEOUS RETAILERS       149       7,055,455       6,500,058       402,186.17         5910       DRUG AND PROPRIETARY STORES       261       17,481,721       15,195,119       940,193.05         6000       BAMKS       CARDIT AGENCIES, EXCEPT BANKS AND S-AND-L ASSOC.       7       155,780       149,652       9,259.73         6100       CREDIT AGENCIES, CARRIERS, BROKERS AND SERVIC	5300	GENERAL MERCHANDISE, EXCEPT DEPARTMENT STORES	10	420,512	288,929	
5540         GRSOLINE SERVICE STATIONS         3         175,359         175,359         10,850.31           5592         MDBILE HOME DEALERS         3         161,766         59,719         3,865.11           5592         MDBILE HOME CEALERS         12         351,774         350,143         21,665.11           5500         APAREL AND ACCESSORY STORES         12         351,774         350,143         21,665.11           5700         FURNITURE, HOME FURNISHIMES AND APPLIANCE STORES         9         387,569         322,958         19,983.03           5810         DRUK MD DISPENSERS - BY THE DRINK         4         82,765         82,765         5,721.10           5810         DRUG AND PORPIETARY STORES         4         826,571         504,244         31,200.07           5820         MISCELLANDOUS RETAILERS         149         7,055,455         6,500,058         402,188.17           5820         MISCELLANDOUS RETAILERS         149         7,055,455         6,5078         2,925,73           6100         CREDIT AGENCIES, EXCEPT BANKS AND S-AND-L ASSOC.         7         155,780         149,652         9,259,73           6100         CREDIT AGENCIES, DERS., DERS., FEXCES, SERV.         4         48,933         42,756         2,6078         1,				4,222,256	3,534,488	218.696.44
5592         MOBILE HOME DEALERS         3         175,359         175,359         175,359         10,850.31           5599         MISCELLANEOUS VEHICLE AND AUTO ACCESSORY DEALERS         8         161,796         59,719         3,685.11           5600         APPAREL AND ACCESSORY STORES         12         351,774         350,143         21,665.11           5700         FURNTURE, HOME FURNISHINGS AND APPLIANCE STORES         9         387,569         322,958         19,983.03           5800         EATING AND DRINKING PLACES         24         1,560,681         1.547,170         95,731.17           5910         DRUG AND PROPRIETARY STORES         4         826,571         504,244         31,200.07           5920         PACKAGE LLQUER STRES         149         7.055,455         6,500,058         402,186.17           7         RETL         TOT. RETAILERS         7         155,780         149,652         9,259.73           6100         CREDIT AGENCIES, EXCEPT BANKS AND S-AND-L ASSOC.         7         155,780         149,652         9,259.73           6100         CREDIT AGENCIES, EXCEPT BANKS AND S-AND-L ASSOC.         7         155,780         149,652         9,259.73           6100         CREDIT AGENCIES, EXCEPT BANKS AND S-AND-L ASSOC.         7	5510	MOTOR VEHICLE DEALERS		460,025		15,677.86
5800       EATLING AND DRINKING PLACES       24       1,560,681       1,547,170       95,731.17         5813       LIQUOR DISPENSERS - BY THE DRINK       4       32,765       52,765       5121.08         5910       DRUG AND PROPRIETARY STORES       4       826,571       504,244       31,200.07         5920       PACKAGE LIQUOR STORES       149       7,055,455       6,500,058       402,186.17         8200       BANKS       261       17,481,721       15,195,119       940,193.05         6000       BANKS       7       155,780       149,652       9,259.73         6100       CREDIT AGENCIES, EXCEPT BANKS AND S-AND-L ASSOC.       7       155,780       149,652       9,259.73         6100       CREDIT AGENCIES, EXCEPT BANKS AND SERVICES       3       25,078       25,078       1,551.68         6200       SECUTY. AND COMDY NERKERS, DELRS., EXCGS., SERV.       4       48,933       42,756       2,645.50         6310       REAL EST. OPER-LEST, BROKERS AND SERVICES       3       25,078       15,516.88       1,551.68         6700       HOLDING AND OTHER INVESTMENT COMPANIES       7       19       126,284       119,591       7,389.68         6700       HOLDING AND OTHER NAND CHAL ESTATE       37		NODILE HOME DEALEDS	3	175,359	175,359	10,850.31
5800       EATLING AND DRINKING PLACES       24       1,560,681       1,547,170       95,731.17         5813       LIQUOR DISPENSERS - BY THE DRINK       4       32,765       52,765       5121.08         5910       DRUG AND PROPRIETARY STORES       4       826,571       504,244       31,200.07         5920       PACKAGE LIQUOR STORES       149       7,055,455       6,500,058       402,186.17         8200       BANKS       261       17,481,721       15,195,119       940,193.05         6000       BANKS       7       155,780       149,652       9,259.73         6100       CREDIT AGENCIES, EXCEPT BANKS AND S-AND-L ASSOC.       7       155,780       149,652       9,259.73         6100       CREDIT AGENCIES, EXCEPT BANKS AND SERVICES       3       25,078       25,078       1,551.68         6200       SECUTY. AND COMDY NERKERS, DELRS., EXCGS., SERV.       4       48,933       42,756       2,645.50         6310       REAL EST. OPER-LEST, BROKERS AND SERVICES       3       25,078       15,516.88       1,551.68         6700       HOLDING AND OTHER INVESTMENT COMPANIES       7       19       126,284       119,591       7,389.68         6700       HOLDING AND OTHER NAND CHAL ESTATE       37		MISCELLANEOUS VEHICLE AND AUTO ACCESSORY DEALERS	8	161,796	59,719	3 695 11
5800       EATLING AND DRINKING PLACES       24       1,560,681       1,547,170       95,731.17         5813       LIQUOR DISPENSERS - BY THE DRINK       4       32,765       52,765       5121.08         5910       DRUG AND PROPRIETARY STORES       4       826,571       504,244       31,200.07         5920       PACKAGE LIQUOR STORES       149       7,055,455       6,500,058       402,186.17         8200       BANKS       261       17,481,721       15,195,119       940,193.05         6000       BANKS       7       155,780       149,652       9,259.73         6100       CREDIT AGENCIES, EXCEPT BANKS AND S-AND-L ASSOC.       7       155,780       149,652       9,259.73         6100       CREDIT AGENCIES, EXCEPT BANKS AND SERVICES       3       25,078       25,078       1,551.68         6200       SECUTY. AND COMDY NERKERS, DELRS., EXCGS., SERV.       4       48,933       42,756       2,645.50         6310       REAL EST. OPER-LEST, BROKERS AND SERVICES       3       25,078       15,516.88       1,551.68         6700       HOLDING AND OTHER INVESTMENT COMPANIES       7       19       126,284       119,591       7,389.68         6700       HOLDING AND OTHER NAND CHAL ESTATE       37		APPAREL AND ACCESSORY STORES	12	351,774	350,143	21,665.11
Spito         DRUG AND PROPRIETARY STORES         4         826,571         504,244         31,200.07           Spito         PACKAGE LIQUOR STORES         149         7,055,455         6,500,058         402,186.17           RTL         TOT. RETAILERS         149         7,055,455         6,500,058         402,186.17           RTL         TOT. RETAIL TRADE         261         17,481,721         15,195,119         940,193.05           6000         BANKS         7         155,780         149,652         9,259.73           6100         CREDIT AGENCIES, EXCEPT BANKS AND S-AND-L ASSOC.         7         155,780         149,652         9,259.73           6100         SAVINGS AND COMDTY. BROKERS, DELRS., EXCGS., SERV. 4         48,933         42,756         2,645.50           8200 SECUTY. AND COMDTY. BROKERS, DELRS., EXCGS.         SERVICES         3         25,078         1,551.68           6510         REAL EST. OPER-LESR-AGT., ETC., AND TITLE ABSTRACT         19         126,284         119,591         7,399.68           6100         HOTELS, MOTELS, TRAILER PARKS AND OTHER LODGING         11         342,151         298,975         18,499.04           7000         HOTELS, MOTELS, TRAILER PARKS AND OTHER LODGING         11         342,151         248,975         18,499.04<		FURNITURE, HUME FURNISHINGS AND APPLIANCE STURES	24	387,559	322,958	19,983.03
Systo         PACKAGE LIQUUR STORES         149         7,055,455         6,500,058         402,186.17           RETL         TOT. RETAIL TRADE         261         17,481,721         15,195,119         940,193.05           6000         BANKS         7         155,780         149,652         9,259.73           6100         CREDIT AGENCIES, EXCEPT BANKS AND S-AND-L ASSOC.         7         155,780         149,652         9,259.73           6200         SCUITY. AND COMDTY. BROKERS, DELRS., EXCGS., SERV.         4         48,933         42,756         2,645.50           6300         INSURANCE AGENTS, CARRIERS, BROKERS AND SERVICES         3         25,078         25,078         155,168           6510         REAL EST. OPER-LESR-AGT., ETC., AND TITLE ABSTRACT         19         126,284         119,591         7,399.68           6700         HODLDING AND OTHER INVESTMENT COMPANIES         96         312,018         247,758         15,235.18           FIRE         TOT. FINANCE, INSURANCE AND OTHER LODGING         11         342,151         298,975         18,499.04           7000         HOTELS, MOTELS, TRAILER PARKS AND OTHER LODGING         11         342,151         298,975         18,499.04           7000         HOTELS, MOTELS, TRAILER PARKS AND OTHER SERVICES         52		LIQUOR DISPENSERS - BY THE DRINK	4	82,765	82.765	5,121,08
S990       MISCELLANEOUS RÉTAILERS       149       7,055,455       6,500,058       402,186.17         RETL       TOT. RETAIL TRADE       261       17,481,721       15,195,119       940,193.05         6000       BANKS       7       155,780       149,652       9,259.73         6100       CREDIT AGENCIES, EXCEPT BANKS AND S-AND-L ASSOC.       7       155,780       149,652       9,259.73         6120       SAVINGS AND LOAN ASSOCIATIONS       7       155,780       149,652       9,259.73         6200       SECUTY, AND COMDTY. BROKERS, DELRS., EXCGS., SERV.       4       48,933       42,756       2,645.50         6300       INSURANCE AGENTS, CARRIERS, BROKERS AND SERVICES       3       25,078       25,078       1,551.68         6510       REAL EST. OPER-LÉSR-AGT., ÉTC., AND TITLE ABSTRACT       19       126,284       119,591       7,399.68         6700       HOLDING AND OTHER INVESTMENT COMPANIES       96       312,018       247,758       18,499.04         7200       PERSONAL SERVICES       96       312,018       247,758       15,235.19         7300       MISCELLANEOUS BUSINESS SERVICES       39       800,727       649,171       40,167.48         7600       MUTOMOBILE RENTAL, REPAIR AND OTHER SERVICES	5910	DRUG AND PROPRIETARY STORES		826,571	504,244	31,200.07
6000         BANKS         7         155,780         149,652         9,259.73           6100         CREDIT AGENCIES, EXCEPT BANKS AND S-AND-L ASSOC.         4         48,933         42,756         2,645.50           6100         SECUTY. AND COMOTY. BROKERS, DELRS., EXCGS., SERV.         4         48,933         42,756         2,645.50           6300         INSURANCE AGENTS, CARRIERS, BROKERS AND SERVICES         3         25,078         25,078         1,551.68           6700         HOLDING AND OTHER INVESTMENT COMPANIES         19         126,284         119,591         7,399.68           6700         HOTELS, MOTELS, TRAILER PARKS AND OTHER LODGING         11         342,151         298,975         18,499.04           7200         PERSONAL SERVICES         96         312,018         247,758         15,235.19           7300         MISCELLANEOUS BUSINESS SERVICES         52         1,539,571         1,503,036         92,941.54           7800         MISCELLANEOUS REPAIR AND OTHER SERVICES         52         1,539,571         1,503,036         92,941.54           7800         MISCELLANEOUS REPAIR SERVICES         52         1,539,571         1,503,036         92,941.54           7800         MISCELLANEOUS REPAIR SERVICES         52         1,539,571 <t< td=""><td>5990</td><td></td><td></td><td>7,055,455</td><td>6,500,058</td><td>402,186.17</td></t<>	5990			7,055,455	6,500,058	402,186.17
6100       CREDIT AGENCIES, EXCEPT BANKS AND S-AND-L ASSOC.         8120       SAVINGS AND LOAN ASSOCIATIONS         6200       SECUITY. AND COMDTY. BROKERS, DELRS., EXCGS., SERV.       4       48,933       42,756       2,645.50         6300       INSURANCE AGENTS, CARRIERS, BROKERS AND SERVICES       3       25,078       25,078       1,551.68         6510       REAL EST. OPER-LESR-AGT., ETC., AND TITLE ABSTRACT       19       126,284       119,591       7,399.68         6700       HOLDING AND OTHER INVESTMENT COMPANIES       7       516,884       488,637       30,234.39         7000       HOTELS, MOTELS, TRAILER PARKS AND OTHER LODGING       11       342,151       298,975       18,499.04         7200       PERSONAL SERVICES       96       312,018       247,758       15,235.19         7300       MISCELLANEOUS BUSINESS SERVICES       52       1,539,571       1,503.036       92,941.93         7300       MISCELLANEOUS REPAIR SERVICES       39       800,727       649,171       40,167.48         7800       MISCELLANEOUS REPAIR SERVICES       8       99,419       98,407       6,088.90         7800       MOTION PICTURE THEATERS AND PRODUCTION       7900       AMUSEMENT AND OTHER SERVICES       14       790,110       792,021	RETL	TOT. RETAIL TRADE	261	17,481,721	15, 195, 119	940, 193.05
6200       SECUTY. AND COMDTY. BROKERS, DELRS., EXCGS., SERV.       4       48,933       42,756       2,645.50         6300       INSURANCE AGENTS, CARRIERS, BROKERS AND SERVICES       3       25,078       25,078       1,551.68         6510       REAL EST. OPER-LESR-AGT., ETC., AND TITLE ABSTRACT       19       126,284       119,591       7,399.68         6700       HOLDING AND OTHER INVESTMENT COMPANIES       37       516,884       488,637       30,234.39         7000       HOTELS, MOTELS, TRAILER PARKS AND OTHER LODGING       11       342,151       298,975       18,499.04         7200       PERSONAL SERVICES       96       312,018       247,758       15,235.19         7300       MISCELLANEOUS BUSINESS SERVICES       52       1,539,571       1,503,036       92,941.57         7500       AUTOMOBILE RENTAL, REPARE AND OTHER SERVICES       39       800,727       649,171       40,167.48         7800       MOTION PICTURE THEATERS AND PRODUCTION       7900       AMUSEMENT AND RECREATION SERVICES       8       99,419       98,407       6,088.90         8010       PHYSICIANS, DENTISTS AND OTHERS       25       556,732       514,004       31,804.03       806.90         8000       HOSPITALS AND OTHER HEALTH SERVICES       14       790,110 <td>6100</td> <td>CREDIT AGENCIES, EXCEPT BANKS AND S-AND-L ASSOC. Savings and Loan Associations</td> <td></td> <td></td> <td></td> <td>·</td>	6100	CREDIT AGENCIES, EXCEPT BANKS AND S-AND-L ASSOC. Savings and Loan Associations				·
0510       REAL EST. UPER-LESK-AGIT, ETC., AND THEE ADSTRACT       19       128,284       119,391       7,399.68         0700       HOLDING AND OTHER INVESTMENT COMPANIES       37       516,884       488,637       30,234.39         7000       HOTELS, MOTELS, TRAILER PARKS AND OTHER LODGING       11       342,151       298,975       18,499.04         7200       PERSONAL SERVICES       96       312,018       247,758       15,235.19         7300       MISCELLANEOUS BUSINESS SERVICES       52       1,539,571       1,503,036       92,941.57         7500       AUTOMOBILE RENTAL, REPAIR AND OTHER SERVICES       39       800,727       649,171       40,167.48         7600       MISCELLANEOUS REPAIR SERVICES       14       288,694       135,122       8,360.66         7800       MISCELLANEOUS REPAIR SERVICES       8       99,419       98,407       6,088.90         7900       AMUSEMENT AND RECREATION SERVICES       8       99,419       98,407       6,088.90         7900       AMUSEMENT AND RECREATION SERVICES       14       790,110       792,021       48,988.52         8010       PHYSICIANS, DENTISTS AND OTHER SERVICES       14       790,110       792,021       48,985.52         8100       LEGAL SERVICES <t< td=""><td></td><td>SECUTY, AND COMDTY, BROKERS, DELRS, EXCGS, SERV.</td><td>4</td><td>48,933</td><td>42,756</td><td>2,645.50</td></t<>		SECUTY, AND COMDTY, BROKERS, DELRS, EXCGS, SERV.	4	48,933	42,756	2,645.50
0510       REAL EST. UPER-LESK-AGIT, ETC., AND PANIES       13       128,284       119,331       7,339.68         6700       HOLDING AND OTHER INVESTMENT COMPANIES       37       516,884       488,637       30,234.39         7000       HOTELS, MOTELS, TRAILER PARKS AND OTHER LODGING       11       342,151       298,975       18,499.04         7200       PERSONAL SERVICES       96       312,018       247,758       15,235.19         7300       MISCELLANEOUS BUSINESS SERVICES       52       1,539,571       1,503,036       92,941.57         7500       AUTOMOBILE RENTAL, REPAIR AND OTHER SERVICES       39       800,727       649,171       40,167.48         7600       MISCELLANEOUS REPAIR SERVICES       14       288,694       135,122       8,360.66         7800       MISCELLANEOUS REPAIR SERVICES       8       99,419       98,407       6,088.90         7900       AMUSEMENT AND RECREATION SERVICES       8       99,419       98,407       6,088.90         7900       PHYSICIANS, DENTISTS AND OTHERS       25       556,732       514,004       31,804.03         7900       AMUSEMENT AND RECREATION SERVICES       14       790,110       792,021       48,988.52         8100       LEGAL SERVICES       11		INSURANCE AGENTS, CARRIERS, BROKERS AND SERVICES	3	25,078	25,078	1,551.68
7000       HOTELS, MOTELS, TRAILER PARKS AND OTHER LODGING       11       342,151       298,975       18,499.04         7200       PERSONAL SERVICES       96       312,018       247,758       15,235.19         7300       MISCELLANEOUS BUSINESS SERVICES       52       1,539,571       1,503,036       92,941.57         7500       AUTOMOBILE RENTAL, REPAIR AND OTHER SERVICES       39       800,727       649,171       40,167.48         7600       MISCELLANEOUS REPAIR SERVICES       14       288,694       135,122       8,360.66         7800       MOTION PICTURE THEATERS AND PRODUCTION       8       99,419       98,407       6,088.90         7900       AMUSEMENT AND RECREATION SERVICES       8       99,419       98,407       6,088.90         8010       PHYSICIANS, DENTISTS AND OTHERS       25       556,732       514,004       31,804.03         8060       HOSPITALS AND OTHER HEALTH SERVICES       14       790,110       792,021       48,988.52         8100       LEGAL SERVICES       11       148,260       148,195       9,169.56         8200       EDUCATIONAL SERVICES       4       13,842       13,842       856.49         8900       MISCELLANEOUS SERVICES       141       1,131,236       75	6700	HOLDING AND OTHER INVESTMENT COMPANIES	19			
7800       MULTION PICTORE THEATERS AND PRODUCTION         7900       AMUSEMENT AND RECREATION SERVICES       8       99,419       98,407       6,088.90         8010       PHYSICIANS, DENTISTS AND OTHERS       25       556,732       514,004       31,804.03         8060       HOSPITALS AND OTHER HEALTH SERVICES       14       790,110       792,021       48,988.52         8100       LEGAL SERVICES       11       148,260       148,195       9,169.56         8200       EDUCATIONAL SERVICES       4       13,842       13,842       856.49         8600       NONPROFIT MEMBERSHIP ORGANIZATIONS       141       1,131,236       756,992       46,838.49         8910       ENGINEERING AND ARCHITECTURAL SERVICES       141       1,131,236       756,992       46,838.49	FIRE	TOT. FINANCE, INSURANCE AND REAL ESTATE	37	•		•
7800       MULTION PICTORE THEATERS AND PRODUCTION         7900       AMUSEMENT AND RECREATION SERVICES       8       99,419       98,407       6,088.90         8010       PHYSICIANS, DENTISTS AND OTHERS       25       556,732       514,004       31,804.03         8060       HOSPITALS AND OTHER HEALTH SERVICES       14       790,110       792,021       48,988.52         8100       LEGAL SERVICES       11       148,260       148,195       9,169.56         8200       EDUCATIONAL SERVICES       4       13,842       13,842       856.49         8600       NONPROFIT MEMBERSHIP ORGANIZATIONS       141       1,131,236       756,992       46,838.49         8910       ENGINEERING AND ARCHITECTURAL SERVICES       141       1,131,236       756,992       46,838.49		HOTELS, MOTELS, TRAILER PARKS AND OTHER LODGING	11	342,151	298,975	18,499.04
7800       MULTION PICTORE THEATERS AND PRODUCTION         7900       AMUSEMENT AND RECREATION SERVICES       8       99,419       98,407       6,088.90         8010       PHYSICIANS, DENTISTS AND OTHERS       25       556,732       514,004       31,804.03         8060       HOSPITALS AND OTHER HEALTH SERVICES       14       790,110       792,021       48,988.52         8100       LEGAL SERVICES       11       148,260       148,195       9,169.56         8200       EDUCATIONAL SERVICES       4       13,842       13,842       856.49         8600       NONPROFIT MEMBERSHIP ORGANIZATIONS       141       1,131,236       756,992       46,838.49         8910       ENGINEERING AND ARCHITECTURAL SERVICES       141       1,131,236       756,992       46,838.49				312,018	247,758	15,235.19
7800       MULTION PICTORE THEATERS AND PRODUCTION         7900       AMUSEMENT AND RECREATION SERVICES       8       99,419       98,407       6,088.90         8010       PHYSICIANS, DENTISTS AND OTHERS       25       556,732       514,004       31,804.03         8060       HOSPITALS AND OTHER HEALTH SERVICES       14       790,110       792,021       48,988.52         8100       LEGAL SERVICES       11       148,260       148,195       9,169.56         8200       EDUCATIONAL SERVICES       4       13,842       13,842       856.49         8600       NONPROFIT MEMBERSHIP ORGANIZATIONS       141       1,131,236       756,992       46,838.49         8910       ENGINEERING AND ARCHITECTURAL SERVICES       141       1,131,236       756,992       46,838.49		MISCELLANEOUS BUSINESS SERVICES	52	1,539,571	1,503,036	92,941.57
7800       MULTION PICTORE THEATERS AND PRODUCTION         7900       AMUSEMENT AND RECREATION SERVICES       8       99,419       98,407       6,088.90         8010       PHYSICIANS, DENTISTS AND OTHERS       25       556,732       514,004       31,804.03         8060       HOSPITALS AND OTHER HEALTH SERVICES       14       790,110       792,021       48,988.52         8100       LEGAL SERVICES       11       148,260       148,195       9,169.56         8200       EDUCATIONAL SERVICES       4       13,842       13,842       856.49         8600       NONPROFIT MEMBERSHIP ORGANIZATIONS       141       1,131,236       756,992       46,838.49         8910       ENGINEERING AND ARCHITECTURAL SERVICES       141       1,131,236       756,992       46,838.49		AUTOMODILE RENTAL, REPAIR AND UTHER SERVICES MISCELLANEOUS DEPAIR SERVICES	39	288 694	135 122	40,107.48
8060         HOSPITALS AND OTHER HEALTH SERVICES         14         790,110         792,021         48,988.52           8100         LEGAL SERVICES         11         148,260         148,195         9,169.56           8200         EDUCATIONAL SERVICES         4         13,842         13,842         856.49           8600         NONPROFIT MEMBERSHIP ORGANIZATIONS         141         1,131,236         756,992         46,838.49           8910         ENGINEERING AND ARCHITECTURAL SERVICES         141         1,131,236         756,992         46,838.49		MOTION PICTURE THEATERS AND PRODUCTION				
8060         HOSPITALS AND OTHER HEALTH SERVICES         14         790,110         792,021         48,988.52           8100         LEGAL SERVICES         11         148,260         148,195         9,169.56           8200         EDUCATIONAL SERVICES         4         13,842         13,842         856.49           8600         NONPROFIT MEMBERSHIP ORGANIZATIONS         141         1,131,236         756,992         46,838.49           8910         ENGINEERING AND ARCHITECTURAL SERVICES         141         1,131,236         756,992         46,838.49				99,419	98 , 407	6,088.90
8600 NONPROFIT MEMBERSHIP ORGANIZATIONS 8900 MISCELLANEOUS SERVICES 46,838.49 8910 ENGINEERING AND ARCHITECTURAL SERVICES		PHYSICIANS, DENTISTS AND OTHERS		556,732	514,004	31,804.03
8600 NONPROFIT MEMBERSHIP ORGANIZATIONS 8900 MISCELLANEOUS SERVICES 46,838.49 8910 ENGINEERING AND ARCHITECTURAL SERVICES		HOSPITALS AND OTHER MEALTH SERVICES		790,110	792,021	48,988.52
8600 NONPROFIT MEMBERSHIP ORGANIZATIONS 8900 MISCELLANEOUS SERVICES 46,838.49 8910 ENGINEERING AND ARCHITECTURAL SERVICES				13 842	13 842	5, 105.50 856 49
8900 MISCELLANEOUS SERVICES 141 1,131,236 756,992 46,838.49 8910 ENGINEERING AND ARCHITECTURAL SERVICES			-	10,042	10,042	000.40
SERV TOT. SERVICES 420 6,378,915 5,513,002 340,945.19		MISCELLANEOUS SERVICES	141	1,131,236	756 , 992	46,838.49
			420	6,378,915	5,513,002	340,945.19

9393 LOCAL GOVERNMENT - MUNICIPALITIES

#### TAXATION AND REVENUE DEPARTMENT STATE OF NEW MEXICO COMBINED REVENUE SYSTEM ANALYSIS OF GROSS RECEIPTS TAX BY STANDARD INDUSTRIAL CLASSIFICATION

PAGE 132 RUN DATE: 03/11/99 RUN NUMBER: 340.00

\* MONTHLY \* \* EDITED \*

LOCAT	ION : 05-103 CLOVIS				
SIC CODE		NO. TAX RETURNS	TOTAL REPORTED GROSS RECEIPTS	TAXABLE GROSS RECEIPTS	REPORTED TAX DUE
GOVT	TOT. GOVERNMENT				
9999	NONCLASSIFIABLE ESTABLISHMENTS - (SERVICES)				
TOT-	TOTAL FOR ALL INDUSTRIES IN THIS LOCATION	98 1	35,516,940	27,455,610	1,698,620.82
TEL-	INTERSTATE TELECOMMUNICATIONS	18	304,695	304 , 692	12,949.42

#### TAXATION AND REVENUE DEPARTMENT STATE OF NEW MEXICO COMBINED REVENUE SYSTEM ANALYSIS OF GROSS RECEIPTS TAX BY STANDARD INDUSTRIAL CLASSIFICATION

PAGE 133 RUN DATE: 03/11/99 RUN NUMBER: 340.00

\* MONTHLY \* \* EDITED \*

	LOCATION	:	05-154	CLOVIS	AIRPORT
--	----------	---	--------	--------	---------

SIC CODE		NO. TAX RETURNS	TOTAL REPORTED Gross receipts	TAXABLE GROSS RECEIPTS	REPORTED TAX DUE
1700 CONS	SPECIAL TRADE CONTRACTORS Tot. Contract Construction				
4500 48 10 TCU-	AIR TRANSPORTATION TELEPHONE AND TELEGRAPH COMMUNICATIONS TOT. TRANSPORTATION, COMMUNICATIONS AND UTILITIES				
5070 WHSL	HARDWARE, PLUMBING AND HEATING EQUIP. AND SUPPLIES TOT. WHOLESALE TRADE	3 3	8,877 8,877	0 0	0.00
5990 RETL	MISCELLANEOUS RETAILERS Tot. Retail trade				
7600 8900 8910 SERV	MISCELLANEOUS REPAIR SERVICES Miscellaneous services Engineering and architectural services Tot. Services	4	36,976	33, 328	1,791.37
тот-	TOTAL FOR ALL INDUSTRIES IN THIS LOCATION	12	106,977	94,437	5,076.00

REPORT NO	). 080		STATE COMBINED	) REVENUE DEF OF NEW MEXIC ) REVENUE SYS	CO Stem		PAGE 134 RUN DATE: 03/11/99 RUN NUMBER: 340.00
* M * E	IONTHLY * DITED *	ANALYSIS OF GROSS	RECEIPTS TAX	BY STANDARD	INDUSTRIAL CLA	SSIFICATION	
		BUSIN	ESS ACTIVITY F	EPORTED IN	FEBRUARY, 1999		
LOCATI	ON : 05-203	GRADY					
SIC CODE				NO. TAX RETURNS	TOTAL REPORT GROSS RECEIP		REPORTED TAX DUE
0700 Agri	AGRICULTURAL SERVIC Tot. Agriculture	ES					
1700 CONS	SPECIAL TRADE CONTR Tot. Contract Const						
4100 4810 4900 TCU-	LOCAL AND HIGHWAY P Telephone and teleg Electric water and Tot. Transportation	RAPH COMMUNICATIONS SANITARY SERVICE UT	ILITIES	6	18,2	27 18, 151	1,032.33
5090 Whsl	MISCELLANEOUS WHOLE Tot. Wholesale Trad						
5300 5400 5990 RETL	GENERAL MERCHANDISE RETAIL FOOD STORES MISCELLANEOUS RETAI TOT. RETAIL TRADE		STORES	3 7	2,4	75 75 70 2,470	4.28 140.48
6300 Fire	INSURANCE AGENTS, C Tot. Finance, insur	ARRIERS, BROKERS AN ANCE AND REAL ESTAT	D SERVICES E				
7300 7500 7900 8900 SERV	MISCELLANEOUS BUSIN AUTOMOBILE RENTAL, AMUSEMENT AND RECRE MISCELLANEOUS SERVI TOT. SERVICES	REPAIR AND OTHER SE Ation services	RVICES	4 8	2,2 13,5		
тот-	TOTAL FOR ALL INDUS	TRIES IN THIS LOCAT	ION	26	93,6	26 35,749	2,033.22
TEL-	INTERSTATE TELECOMM	UNICATIONS		4	1	99- 199 <sup>.</sup>	- 8.46-



### TAXATION AND REVENUE DEPARTMENT STATE OF NEW MEXICO COMBINED REVENUE SYSTEM ANALYSIS OF GROSS RECEIPTS TAX BY STANDARD INDUSTRIAL CLASSIFICATION

PAGE 135 RUN DATE: 03/11/99 RUN NUMBER: 340.00

-

\* MONTHLY \* \* EDITED \*

LOCATI	CON : 05-302 TEXICO				
SIC CODE		NO. TAX RETURNS	TOTAL REPORTED GROSS RECEIPTS	TAXABLE GROSS RECEIPTS	REPORTED TAX DUE
3600 MFG-	ELECTRICAL MACHINERY,EQUIPMENT AND SUPPLIES Tot. Manufacturing				
4100 4200 4810	LOCAL AND HIGHWAY PASSENGER TRANSPORTATION MOTOR FREIGHT TRANS., WAREHOUSING, TRANS. SERVICES TELEPHONE AND TELEGRAPH COMMUNICATIONS	11	1,650	1,650	100.02
4830 4900	RADIO AND TELEVISION BROADCASTING Electric water and sanitary service utilities	3	36,513	31,609	1,916.27
4920 TCU-	GAS UTILITIES Tot. Transportation, communications and utilities	19	100,712	92,011	5,578.18
5040 5090 5092	GROCERIES AND RELATED PRODUCTS Miscellaneous Wholesalers Petroleum and Petroleum Products				
WHSL	TOT. WHOLESALE TRADE	5	3,768	2,968	179.94
5300 5400 5540 5600	GENERAL MERCHANDISE, EXCEPT DEPARTMENT STORES RETAIL FOOD STORES GASOLINE SERVICE STATIONS APPAREL AND ACCESSORY STORES	3	22,554	22,554	1,367.35
5800 5990 RETL	EATING AND DRINKING PLACES MISCELLANEOUS RETAILERS TOT. RETAIL TRADE	9 19	33,568 285,834	24,276 275,022	1,471.51 16,672.96
6000 6300 FIRE	BANKS Insurance Agents, Carriers, Brokers and Services Tot. Finance, Insurance and Real Estate				
7000 7300 7500 7600	HOTELS, MOTELS, TRAILER PARKS AND OTHER LODGING MISCELLANEOUS BUSINESS SERVICES Automobile Rental, Repair and other services Miscellaneous Repair Services	4	6,166	5,652	342.63
8900 SERV	MISCELLANEOUS SERVICES MISCELLANEOUS SERVICES TOT. SERVICES	7 16	4,897 25,742	4,897 24,919	296.86 1,510.73
TOT-	TOTAL FOR ALL INDUSTRIES IN THIS LOCATION	62	425,464	404,288	24, 509. 76
TEL-	INTERSTATE TELECOMMUNICATIONS	6	8,704	8,704	369,91

REPORT	NO.	080
--------	-----	-----

PAGE 136 RUN DATE: 03/11/99 RUN NUMBER: 340.00

1

\* MONTHLY \* \* EDITED \*

BUSINESS ACTIVITY REPORTED IN FEBRUARY, 1999

# LOCATION : 05-402 MELROSE

SIC CODE		NO. TAX Returns	TOTAL REPORTED GROSS RECEIPTS	TAXABLE GROSS RECEIPTS	REPORTED TAX DUE
1500 1700 CONS	GENERAL BUILDING CONTRACTORS Special trade contractors Tot. Contract construction	5	117,073	117,073	6,878.04
3600 3900 MFG-	ELECTRICAL MACHINERY,EQUIPMENT AND SUPPLIES Miscellaneous manufacturing Tot. Manufacturing	3	711	630	37.02
4000 4100 4200 4810 4900 4920 TCU-	RAILROAD TRANSPORTATION LOCAL AND HIGHWAY PASSENGER TRANSPORTATION MOTOR FREIGHT TRANS., WAREHOUSING, TRANS. SERVICES TELEPHONE AND TELEGRAPH COMMUNICATIONS ELECTRIC WATER AND SANITARY SERVICE UTILITIES GAS UTILITIES TOT. TRANSPORTATION, COMMUNICATIONS AND UTILITIES	4 8 17	169,468 654 254,477	1,400 654 78,422	82.26 38.46 4.607.30
5090 WHSL	MISCELLANEOUS WHOLESALERS TOT. WHOLESALE TRADE	3	267,072 267,072	10,820 10,820	635.65 635.65
5300 5400 5700 5800	GENERAL MERCHANDISE, EXCEPT DEPARTMENT STORES Retail food stores Furniture, home furnishings and appliance stores Eating and drinking places	3	51,350	51,350	3,016.83
5990 Retl	MISCELLANEOUS RETAILERS Tot. Retail trade	13 19	3,202 61,508	2,103 60,409	123.48 3,548.92
7200 7300 7600 8060	PERSONAL SERVICES MISCELLANEOUS BUSINESS SERVICES MISCELLANEOUS REPAIR SERVICES HOSPITALS AND OTHER HEALTH SERVICES	8	74,800	73,877	4,340.26
8900 SERV	MISCELLANEOUS SERVICES TOT. SERVICES	5 16	9,928 88,083	3,450 80,681	202.66 4,740.02
тот-	TOTAL FOR ALL INDUSTRIES IN THIS LOCATION	63	788,924	348,034	20,446.95
TEL-	INTERSTATE TELECOMMUNICATIONS	3	1,246	1,246	52.97

#### TAXATION AND REVENUE DEPARTMENT STATE OF NEW MEXICO Combined Revenue System Analysis of Gross Receipts TAX by Standard Industrial Classification

\* MONTHLY \* \* EDITED \*

# BUSINESS ACTIVITY REPORTED IN FEBRUARY, 1999

LOCATION : 05-005 RMDR CURRY CNTY

SIC CODE		NO. TAX Returns	TOTAL REPORTED GROSS RECEIPTS	TAXABLE GROSS RECEIPTS	REPORTED TAX DUE
0700 AGRI	AGRICULTURAL SERVICES TOT. AGRICULTURE	4 4	95,993 95,993	23,057 23,057	1,239.33 1,239.33
1500 1610	GENERAL BUILDING CONTRACTORS HIGHWAY CONTRACTORS	14	1,059,688	882,812	47,451.14
1700 CONS	SPECIAL TRADE CONTRACTORS TOT. CONTRACT CONSTRUCTION	26	2,271,017	1,949,772	104,800.22
2400 3500 3600	LUMBER, WOOD AND PAPER PRODUCTS Machinery, Except Electrical Electrical Machinery, Equipment and Supplies				
3900	MISCELLANEOUS MANUFACTURING	6	10,221	6,477	348.15
MFG-	TOT. MANUFACTURING	10	22,331	9,759	524.56
4810 4830	TELEPHONE AND TELEGRAPH COMMUNICATIONS RADIO AND TELEVISION BROADCASTING	18	572,864	559,047	30,048.74
4900 4920	ELECTRIC WATER AND SANITARY SERVICE UTILITIES GAS UTILITIES	5	561,592	332,681	17,881.58
TCU-	TOT. TRANSPORTATION, COMMUNICATIONS AND UTILITIES	27	1,388,850	1,027,270	55,215.75
5040 5070 5080	GROCERIES AND RELATED PRODUCTS Hardware, plumbing and heating equip. And supplies Machinery, equipment and supplies				
5090 5092	MISCELLANEOUS WHOLESALERS PETROLEUM AND PETROLEUM PRODUCTS	9	170, 152	22,688	1,219.45
WHSL	TOT. WHOLESALE TRADE	15	321,103	142,366	7,652.18
5252 5300 5310	FARM EQUIPMENT DEALERS GENERAL MERCHANDISE, EXCEPT DEPARTMENT STORES DEPARTMENT STORES	5	81,587	67,046	3,603.75
5400 5600 5700	RETAIL FOOD STORES APPAREL AND ACCESSORY STORES FURNITURE, HOME FURNISHINGS AND APPLIANCE STORES	4	48,817	48,817	2,623.90
5800 5813	EATING AND DRINKING PLACES LIQUOR DISPENSERS - BY THE DRINK				
5990	MISCELLANEOUS RETAILERS	26	161,995	125,877	6.765.84
RETL	TOT. RETAIL TRADE	42	412,981	362,233	19,469.97
6510	REAL EST. OPER-LESR-AGT., ETC., AND TITLE ABSTRACT	5	88.538	68.754	3,695.51
FIRE	TOT. FINANCE, INSURANCE AND REAL ESTATE	5	88,538	68,754	3,695.51
7200	PERSONAL SERVICES	10	69,866	69,865	3,750,13
7300	MISCELLANEOUS BUSINESS SERVICES	12	2,774,151	588,181	31,614.71

# COMBINED REVENUE SYSTEM ANALYSIS OF GROSS RECEIPTS TAX BY STANDARD INDUSTRIAL CLASSIFICATION

# RUN NUMBER: 340.00

Y \*

\* MONTHLY \* \* EDITED \*

LOCATI	ION : 05-005 RMDR CURRY CNTY				
SIC CODE		NO. TAX RETURNS	TOTAL REPORTED GROSS RECEIPTS	TAXABLE GROSS RECEIPTS	REPORTED TAX DUE
7500 7600 8060 8200	AUTOMOBILE RENTAL, REPAIR AND OTHER SERVICES MISCELLANEOUS REPAIR SERVICES HOSPITALS AND OTHER HEALTH SERVICES EDUCATIONAL SERVICES	5 3	119,278 9,282	193 , 883 9 , 266	10,421.19 498.05
8900	MISCELLANEOUS SERVICES	27	371,230	119,485	6,422.35
SERV	910 ENGINEERING AND ARCHITECTURAL SERVICES ERV TOT. SERVICES	60	3,381,389	1,018,262	54,726.49
TOT-	TOTAL FOR ALL INDUSTRIES IN THIS LOCATION	189	7 , 982 , 203	4,601,473	247,324.01
TEL-	INTERSTATE TELECOMMUNICATIONS	13	72,071	72,071	3,063.00



#### TAXATION AND REVENUE DEPARTMENT STATE OF NEW MEXICO COMBINED REVENUE SYSTEM ANALYSIS OF GROSS RECEIPTS TAX BY STANDARD INDUSTRIAL CLASSIFICATION

PAGE 139 RUN DATE: 03/11/99 RUN NUMBER: 340.00

\* MONTHLY \* \* EDITED \*

LOCATI	ION : 27-104 FORT SUMNER				
SIC CODE		NO. TAX RETURNS	TOTAL REPORTED GROSS RECEIPTS	TAXABLE GROSS RECEIPTS	REPORTED TAX DUE
1500 1610 1700 CONS	GENERAL BUILDING CONTRACTORS HIGHWAY CONTRACTORS SPECIAL TRADE CONTRACTORS TOT. CONTRACT CONSTRUCTION	3 7	17, 190 298, 665	17, 190 60, 227	1,063.62 3,726.51
3500 MFG-	MACHINERY, EXCEPT ELECTRICAL Tot. Manufacturing				
4000 4100 4200 4810 4900 4920 TCU-	RAILROAD TRANSPORTATION LOCAL AND HIGHWAY PASSENGER TRANSPORTATION MOTOR FREIGHT TRANS., WAREHOUSING, TRANS. SERVICES TELEPHONE AND TELEGRAPH COMMUNICATIONS ELECTRIC WATER AND SANITARY SERVICE UTILITIES GAS UTILITIES TOT. TRANSPORTATION, COMMUNICATIONS AND UTILITIES	6 7 18	43,744 44,490 224,194	1,081 43,320 166,692	66.86 2,680.42 10,314.06
5010 5040 5070 5080 5090 WHSL	MOTOR VEHICLES AND AUTOMOTIVE EQUIPMENT GROCERIES AND RELATED PRODUCTS Hardware, plumbing and heating equip. And supplies Machinery, equipment and supplies Miscellaneous wholesalers Tot. Wholesale trade	4 9	1, 298 50, 845	918 977	56.82 60.48
5200 5300 5400 5540 5600 5700	BUILDING MATERIALS GENERAL MERCHANDISE, EXCEPT DEPARTMENT STORES RETAIL FOOD STORES GASOLINE SERVICE STATIONS APPAREL AND ACCESSORY STORES FURNITURE, HOME FURNISHINGS AND APPLIANCE STORES	3 3	3,817 143,929	3,817 122,657	236.17 7,589.40
5800 5813 5910	EATING AND DRINKING PLACES LIQUOR DISPENSERS - BY THE DRINK DRUG AND PROPRIETARY STORES	3	3,424	3,424	211.83
5990 RETL	MISCELLANEOUS RETAILERS TOT. RETAIL TRADE	13 31	180,266 575,261	35 , 622 345 , 939	2,203.73 21,404.56
6000 6510 FIRE	BANKS REAL EST. OPER-LESR-AGT., ETC., AND TITLE ABSTRACT Tot. Finance, insurance and real estate				
7000 7200 7300	HOTELS, MOTELS, TRAILER PARKS AND OTHER LODGING Personal services Miscellaneous business services	3 4	5,234 18,245	5,234 15,839	323.85 980.04

PAGE 140 RUN DATE: 03/11/99 RUN NUMBER: 340.00

- \* MONTHLY \*
- \* EDITED \*

LOCATION	:	27-104	FORT	SUMNER
----------	---	--------	------	--------

SIC CODE		NO. TAX RETURNS	TOTAL REPORTED GROSS RECEIPTS	TAXABLE GROSS RECEIPTS	REPORTED TAX DUE
7500 7900 8010 8060 8100 8600 8900 SERV	AUTOMOBILE RENTAL, REPAIR AND OTHER SERVICES AMUSEMENT AND RECREATION SERVICES PHYSICIANS, DENTISTS AND OTHERS HOSPITALS AND OTHER HEALTH SERVICES LEGAL SERVICES NONPROFIT MEMBERSHIP ORGANIZATIONS MISCELLANEOUS SERVICES TOT. SERVICES	11 27	16,310 187,264	16,224 184,772	1,003.84 11,432.73
9 100 GOVT	FEDERAL GOVERNMENT - ALL OTHER Tot. Government				
TOT-	TOTAL FOR ALL INDUSTRIES IN THIS LOCATION	97	1,362,803	776,851	48,067.23
TEL-	INTERSTATE TELECOMMUNICATIONS	5	796	796	33.81



#### TAXATION AND REVENUE DEPARTMENT STATE OF NEW MEXICO COMBINED REVENUE SYSTEM ANALYSIS OF GROSS RECEIPTS TAX BY STANDARD INDUSTRIAL CLASSIFICATION

PAGE 141 RUN DATE: 03/11/99 RUN NUMBER: 340.00

\* MONTHLY \* \* EDITED \*

LOCAT	ION : 27-027 RMDR DE BACA CNTY				
SIC CODE		NO. TAX RETURNS	TOTAL REPORTED GROSS RECEIPTS	TAXABLE GROSS RECEIPTS	REPORTED TAX DUE
0100 AGRI	AGRICULTURAL PRODUCTION Tot. Agriculture				
1400 MINE	NONMETALLIC MINERALS, EXCEPT FUELS AND POTASH Tot. Mining				
1500 1610 1620 1700 CONS	GENERAL BUILDING CONTRACTORS Highway Contractors Non-Building Heavy Contractors, Except Highway Special Trade Contractors Tot. Contract Construction				
4200 4810 4900 4920	MOTOR FREIGHT TRANS., WAREHOUSING, TRANS. SERVICES TELEPHONE AND TELEGRAPH COMMUNICATIONS ELECTRIC WATER AND SANITARY SERVICE UTILITIES GAS UTILITIES	8	29,252	29,252	1,645.44
TCU-	TOT. TRANSPORTATION, COMMUNICATIONS AND UTILITIES	13	84,433	83,936	4,721.40
5090 Whsl	MISCELLANEOUS WHOLESALERS Tot. Wholesale trade				
5300 5310	GENERAL MERCHANDISE, EXCEPT DEPARTMENT STORES DEPARTMENT STORES				
5813 5990 RETL	LIQUOR DISPENSERS - BY THE DRINK Miscellaneous retailers Tot. Retail Trade	3 7	7,122 14,463	6,235 13,576	350.74 763.66
7300 7500	MISCELLANEOUS BUSINESS SERVICES AUTOMOBILE RENTAL, REPAIR AND OTHER SERVICES	3	21,274	19,329	1,087.26
7600 8900	MISCELLANEOUS REPAIR SERVICES MISCELLANEOUS SERVICES Engineering and architectural services Tot. Services	6	108,957	108,957	6,128.85
8910 SERV		13	132,527	130,582	7,345.28
TOT-	TOTAL FOR ALL INDUSTRIES IN THIS LOCATION	44	923,976	617,957	34,760.10
TEL-	INTERSTATE TELECOMMUNICATIONS	4	·		
ICL."	THIERDIALE LELECOMMUNICATIONS	4	1,187-	1,187-	50.45-

\* MONTHLY \* \* EDITED \*

# BUSINESS ACTIVITY REPORTED IN FEBRUARY, 1999

LOCATION : 07-105 LAS CRUCES

SIC CODE		NO. TAX RETURNS	TOTAL REPORTED GROSS RECEIPTS	TAXABLE GROSS RECEIPTS	REPORTED TAX DUE
0100 0700 AGRI	AGRICULTURAL PRODUCTION Agricultural services Tot. Agriculture	5 4 9	361,945 100,327 462,272	9,749 99,889 109,638	621.48 6,367.94 6,989.42
1381 MINE	OIL AND GAS WELL DRILLING TOT. MINING				
1500 1610 1620	GENERAL BUILDING CONTRACTORS Highway contractors Non-Building Heavy contractors, except Highway	145	6,842,624	5,098,579	325,034.47
1700	SPECIAL TRADE CONTRACTORS	117	2,696,044	1,096,712	69,915,44
CONS	TOT. CONTRACT CONSTRUCTION	267			
CONS	TUT. CUNTRACT CONSTRUCTION	267	10,558,462	6,866,847	437,761.61
2000 2300	FOOD AND KINDRED PRODUCTS, EXCEPT MEAT PRODUCTS Apparel and textile mill products	10	2,312,910	458,040	29,200.04
2400	LUMBER, WOOD AND PAPER PRODUCTS	8	543,047	52.768	3.363.99
2700	PRINTING AND PUBLISHING	10	249,066	122,716	7,823.17
2800	CHEMICALS AND ALLIED PRODUCTS		2.0,000	,,,	7,020.17
2900	PETROLEUM REFINING AND RELATED INDUSTRIES				
3200	STONE, CLAY, GLASS, AND CONCRETE PRODUCTS	7	67,199	36,310	2,314.76
3400		3			
	PRIMARY METAL INDUST., FABRICATED METAL PRODUCTS		93,833	17,733	1,130.47
3500	MACHINERY, EXCEPT ELECTRICAL	3	270,684	3,384	215.73
3600	ELECTRICAL MACHINERY, EQUIPMENT AND SUPPLIES				
3670	ELECTRONIC COMPONENTS AND ACCESSORIES				
3700	TRANSPORTATION EQUIPMENT				
3900	MISCELLANEOUS MANUFACTURING	44	495,435	244, 159	15,565.17
MFG-	TOT. MANUFACTURING	94	4,229,439	997,754	63,606.85
					-
4100	LOCAL AND HIGHWAY PASSENGER TRANSPORTATION				
4200	MOTOR FREIGHT TRANS., WAREHOUSING, TRANS. SERVICES	26	247,311	132,497	8,430.17
4500	AIR TRANSPORTATION	3	588,917	10,400	662.99
4810	TELEPHONE AND TELEGRAPH COMMUNICATIONS	37	2,038,359	2,035,548	129,766.19
4830	RADIO AND TELEVISION BROADCASTING	5	241,121	186,502	11,889.50
4900	ELECTRIC WATER AND SANITARY SERVICE UTILITIES	8	3,901,415	3,441,369	219,387.31
4920	GAS UTILITIES	0	0,001,410	0,441,000	210,007.01
TCU-	TOT. TRANSPORTATION, COMMUNICATIONS AND UTILITIES	82	7,213,750	5,962,097	380,057.51
5010 5020	MOTOR VEHICLES AND AUTOMOTIVE EQUIPMENT Drugs, chemicals and allied products	6	182,334	62,988	4,015.48
5040	GROCERIES AND RELATED PRODUCTS	11	269,010	81,404	5,189.49
5060	ELECTRICAL GOODS AND HOUSEHOLD APPLIANCES				-,
5070	HARDWARE, PLUMBING AND HEATING EQUIP. AND SUPPLIES	6	448,421	85,425	5.445.85
5080	MACHINERY, EQUIPMENT AND SUPPLIES	10	520, 143	200, 151	12,759.64
5090	MISCELLANEOUS WHOLESALERS	68	1, 176, 302	304,781	19,429.76
5050		00	1,170,002	004,701	13,723.70

#### TAXATION AND REVENUE DEPARTMENT STATE OF NEW MEXICO

COMBINED REVENUE SYSTEM

## ANALYSIS OF GROSS RECEIPTS TAX BY STANDARD INDUSTRIAL CLASSIFICATION

\* MONTHLY \* \* EDITED \*

# BUSINESS ACTIVITY REPORTED IN FEBRUARY, 1999

LOCATION : 07-105 LAS CRUCES

SIC CODE		NO. TAX RETURNS	TOTAL REPORTED GROSS RECEIPTS	TAXABLE GROSS RECEIPTS	REPORTED TAX DUE
5092	PETROLEUM AND PETROLEUM PRODUCTS	5	607,765	489.164	31,184.19
WHSL	TOT. WHOLESALE TRADE	111	3 846 254	489,164 1,406,440	89,660.54
5200	BUILDING MATERIALS HARDWARE STORES GENERAL MERCHANDISE, EXCEPT DEPARTMENT STORES DEPARTMENT STORES	7	2,207,095	740,872	47,230.62
5251	HARDWARE STORES	5	818,940	720,651	45,941.52
5300	GENERAL MERCHANDISE, EXCEPT DEPARTMENT STORES DEPARTMENT STORES RETAIL FOOD STORES MOTOR VEHICLE DEALERS GASOLINE SERVICE STATIONS MOBILE HOME DEALERS MISCELLANEOUS VEHICLE AND AUTO ACCESSORY DEALERS APPAREL AND ACCESSORY STORES EUDNICHTURE HOME EUDNICHTURGS AND ADDI TANCE STORES	20	1,027,553	922,943	58,837.62
5310 5400	DETAIL FOOD STORES	20	4,970,902	4,390,723	293,041.09
5510	NOTOR VEHICLE DEALERS	29	A 707 051	9,530,937 870 699	607,597.26 55,507.03
5540	CASOLINE SERVICE STATIONS	9	1 588 893	320,039	20,402.45
5592	MORTLE HOME DEALERS	a a	1 404 853	885 371	56,442.41
5599	MISCELLANFOUS VEHICLE AND AUTO ACCESSORY DEALERS	18	1 570 237	995,842	63,484.90
5600	APPAREL AND ACCESSORY STORES	40	1,175,493	1, 123, 156	71,601,16
5700	FURNITURE, HOME FURNISHINGS AND APPLIANCE STORES	18	920,339	706,269	45,024.65
5800	EATING AND DRINKING PLACES	77	3.041.116	3,010,495	191,919.10
5813	LIQUOR DISPENSERS - BY THE DRINK	10	328,849	328,849	20,964.12
5910	DRUG AND PROPRIETARY STORES	5	2,968,039	1,076,934	68,654.52
5920	PACKAGE LIQUOR STORES	16	1,661,135	1,607,041	102,448.88
5990	MISCELLANEOUS RETAILERS	374	24,017,606	18,202,682	1,159,995.82
RETL	APPAREL AND ACCESSORY STORES FURNITURE, HOME FURNISHINGS AND APPLIANCE STORES EATING AND DRINKING PLACES LIQUOR DISPENSERS - BY THE DRINK DRUG AND PROPRIETARY STORES PACKAGE LIQUOR STORES MISCELLANEOUS RETAILERS TOT. RETAIL TRADE	657	63,623,882	740,872 720,651 922,943 4,596,723 9,530,937 870,699 320,039 885,371 995,842 1,123,156 706,269 3,010,495 328,849 1,076,934 1,607,041 18,202,682 45,639,502	2,909,093.15
6000	BANKS	7	574,025	377,639	24,074.50
6100	CREDIT AGENCIES, EXCEPT BANKS AND S-AND-L ASSOC.	4	7,050	7,050	449.44
6120	SAVINGS AND LOAN ASSOCIATIONS	5	163,719	36,747	2 , 342 . 59
6200	SECUTY. AND COMDTY. BROKERS, DELRS., EXCGS., SERV.	14	395,275	395,275	25,198.79
6300	INSURANCE AGENTS, CARRIERS, BROKERS AND SERVICES	7	113,849	107,998	6,884.88
6510 6550	BANKS CREDIT AGENCIES, EXCEPT BANKS AND S-AND-L ASSOC. SAVINGS AND LOAN ASSOCIATIONS SECUTY. AND COMDTY. BROKERS, DELRS., EXCGS., SERV. INSURANCE AGENTS, CARRIERS, BROKERS AND SERVICES REAL EST. OPER-LESR-AGT., ETC., AND TITLE ABSTRACT REAL ESTATE SUBDIVIDERS AND DEVELOPERS	64	1,534,168	566,392	36,107.52
6700	HOLDING AND OTHER INVESTMENT COMPANIES Tot. Finance, insurance and real estate		0 000 000		
FIRE	TOT. FINANCE, INSURANCE AND REAL ESTATE	106	2,967,797		
7000	HOTELS, MOTELS, TRAILER PARKS AND OTHER LODGING	53	2,862,987	1,602,048	102,130.61
7200	PERSONAL SERVICES	163	2,862,987 1,552,512 6,099,576	1,602,048 1,333,750 4,059,024	85,026.55
7300	MISCELLANEOUS BUSINESS SERVICES	231	6,099,576	4,059,024	258,610.32
7391	COMMERCIAL RESEARCH AND DEVELOPMENT LABORATORIES				
7500	AUTOMOBILE RENTAL, REPAIR AND OTHER SERVICES	89	1,438,384	1 , 157 , 096 220 , 838	73,764.92
7600	MISCELLANEOUS REPAIR SERVICES	40	257,936	220,838	14,078.40
7800	MOTION PICTURE THEATERS AND PRODUCTION				
7900	AMUSEMENT AND RECREATION SERVICES		170,594	116,329	7,415.96
8010	PHYSICIANS, DENTISTS AND OTHERS	111	4,888,414	4,204,472	268,035.09
8060	HUSPITALS AND UTHER HEALTH SERVICES	45	3,942,762	2,911,008	185,580.57
8100	LEGAL SERVICES	41	645,103 100 715	044,340	41,114.89
8200	HOTELS, MOTELS, TRAILER PARKS AND OTHER LODGING PERSONAL SERVICES MISCELLANEOUS BUSINESS SERVICES COMMERCIAL RESEARCH AND DEVELOPMENT LABORATORIES AUTOMOBILE RENTAL, REPAIR AND OTHER SERVICES MISCELLANEOUS REPAIR SERVICES MOTION PICTURE THEATERS AND PRODUCTION AMUSEMENT AND RECREATION SERVICES PHYSICIANS, DENTISTS AND OTHERS HOSPITALS AND OTHER HEALTH SERVICES LEGAL SERVICES EDUCATIONAL SERVICES NONPROFIT MEMBERSHIP ORGANIZATIONS	23	100,715	116,329 4,204,472 2,911,068 644,940 96,310 8,594	6,139.78 547.90
8600	NUNPRUFII MEMBERSHIP URGANIZAIIUNS	5	0,394	0,084	547.90

\* MONTHLY \* \* EDITED \*

### BUSINESS ACTIVITY REPORTED IN FEBRUARY, 1999

LOCATION : 07-105 LAS CRUCES

SIC CODE		NO. TAX RETURNS	TOTAL REPORTED Gross receipts	TAXABLE GROSS RECEIPTS	REPORTED Tax due
8900 8910 SERV	MISCELLANEOUS SERVICES Engineering and architectural services Tot. Services	333 35 1, 185	4,968,666 1,162,515 29,027,697	3,056,188 1,001,485 20,815,819	194,832.12 63,844.68 1,326,856.12
9393 Govt	LOCAL GOVERNMENT - MUNICIPALITIES Tot. Government				
9999	NONCLASSIFIABLE ESTABLISHMENTS - (SERVICES)	4	63,427	56,223	3,584.23
тот-	TOTAL FOR ALL INDUSTRIES IN THIS LOCATION	2,518	123,249,934	84,729,633	5,400,910.61
TEL-	INTERSTATE TELECOMMUNICATIONS	24	665,258	665,248	28,273.01

#### TAXATION AND REVENUE DEPARTMENT STATE OF NEW MEXICO COMBINED REVENUE SYSTEM ANALYSIS OF GROSS RECEIPTS TAX BY STANDARD INDUSTRIAL CLASSIFICATION

PAGE 145 RUN DATE: 03/11/99 RUN NUMBER: 340.00

\* MONTHLY \*

\* EDITED \*

LOCATI	ON : 07-204 HATCH				
SIC CODE		NO. TAX Returns	TOTAL REPORTED GROSS RECEIPTS	TAXABLE GROSS RECEIPTS	REPORTED TAX DUE
1500 1620 1700 CONS	GENERAL BUILDING CONTRACTORS Non-Building Heavy Contractors, Except Highway Special Trade Contractors Tot. Contract Construction	9	53,213	51,959	3,312.39
2000 3600 3700 3900 MFG-	FOOD AND KINDRED PRODUCTS, EXCEPT MEAT PRODUCTS Electrical Machinery,Equipment and Supplies Transportation Equipment Miscellaneous Manufacturing Tot. Manufacturing	4 7	67,694 895,740	37, 443 39, 434	2,386.96 2,513.91
4200 4810 4900 TCU-	MOTOR FREIGHT TRANS., WAREHOUSING, TRANS. SERVICES TELEPHONE AND TELEGRAPH COMMUNICATIONS ELECTRIC WATER AND SANITARY SERVICE UTILITIES TOT. TRANSPORTATION, COMMUNICATIONS AND UTILITIES	3 16 3 22	6,377 33,860 100,333 140,571	6,377 33,860 88,783 129,020	406.53 2,158.57 5,659.91 8,225.01
5040 5090 WHSL	GROCERIES AND RELATED PRODUCTS MISCELLANEOUS WHOLESALERS Tot. Wholesale trade				
5300 5310 5400 5599 5600	GENERAL MERCHANDISE, EXCEPT DEPARTMENT STORES DEPARTMENT STORES RETAIL FOOD STORES MISCELLANEOUS VEHICLE AND AUTO ACCESSORY DEALERS APPAREL AND ACCESSORY STORES	4	406,618 29.046	344,010 29.046	21,930.63 1,851.68
5800 5990 RETL	EATING AND DRINKING PLACES Miscellaneous Retailers Tot. Retail Trade	4 18 36	46,378 30,065 576,358	46, 378 13, 920 495, 381	2,956.60 874.28 31,567.46
6000 FIRE	BANKS Tot. Finance, insurance and real estate				
7000 7200	HOTELS, MOTELS, TRAILER PARKS AND OTHER LODGING PERSONAL SERVICES	3	9,324	0	0.00
7300 7500 7900 8060 8200	MISCELLANEOUS BUSINESS SERVICES AUTOMOBILE RENTAL, REPAIR AND OTHER SERVICES AMUSEMENT AND RECREATION SERVICES HOSPITALS AND OTHER HEALTH SERVICES EDUCATIONAL SERVICES	6 4	5,060 27,094	5,060 27,094	322.59 1,727.22
8200 8900 SERV	MISCELLANEOUS SERVICES TOT. SERVICES	15 34	76,856 129,751	58,871 102,442	3,753.04 6,530.69

REPORT NO. 080 * Monthly * * Edited *	ST	AND REVENUE DEP/ ATE OF NEW MEXICO BINED REVENUE SYST TAX BY STANDARD 1	D TEM	CATION	PAGE 146 RUN DATE: 03/11/99 RUN NUMBER: 340.00
	BUSINESS ACTIVI	TY REPORTED IN	FEBRUARY, 1999		
LOCATION : 07-204	НАТСН				
SIC CODE		NO. TAX Returns	TOTAL REPORTED GROSS RECEIPTS	TAXABLE GROSS RECEIPTS	REPORTED TAX DUE
TOT- TOTAL FOR ALL I	NDUSTRIES IN THIS LOCATION	115	1,808,638	828,991	52,835.06
TEL- INTERSTATE TELE	COMMUNICATIONS	10	12,739	12,739	541.40

#### TAXATION AND REVENUE DEPARTMENT STATE OF NEW MEXICO COMBINED REVENUE SYSTEM ANALYSIS OF GROSS RECEIPTS TAX BY STANDARD INDUSTRIAL CLASSIFICATION

PAGE 147 RUN DATE: 03/11/99 RUN NUMBER: 340.00

\* MONTHLY \* \* EDITED \*

SIC CODE		NO. TAX RETURNS	TOTAL REPORTED GROSS RECEIPTS	TAXABLE GROSS RECEIPTS	REPORTED TAX DUE
0100 AGRI	AGRICULTURAL PRODUCTION TOT. AGRICULTURE				
1500 1700	GENERAL BUILDING CONTRACTORS SPECIAL TRADE CONTRACTORS	6	000 455	005 100	
CONS 2300	TOT. CONTRACT CONSTRUCTION Apparel and textile mill products	0	208,455	205,139	13,077.59
2700 3400 3600 3900	PRINTING AND PUBLISHING PRIMARY METAL INDUST., FABRICATED METAL PRODUCTS ELECTRICAL MACHINERY EQUIPMENT AND SUPPLIES	5	31,486	30, 183	1,924.15
3900 MFG-	MISCELLANEOUS MANUFACTURING TOT. MANUFACTURING	10	59 , 352	47,961	3,057.55
4200 4810 4900	MOTOR FREIGHT TRANS., WAREHOUSING, TRANS. SERVICES Telephone and telegraph communications Electric water and sanitary service utilities	9 3	32,207 109,083	32,207 94,260	2,053.19 6,009.06
4920 TCU-	GAS UTILITIES TOT. TRANSPORTATION, COMMUNICATIONS AND UTILITIES	15	310,501	171,691	10,945.29
5080 5090	MACHINERY, EQUIPMENT AND SUPPLIES MISCELLANEOUS WHOLESALERS				
WHSL	TOT. WHOLESALE TRADE	8	34,883	34,883	2,223.78
5300 5310 5400	GENERAL MERCHANDISE, EXCEPT DEPARTMENT STORES DEPARTMENT STORES RETAIL FOOD STORES	3	2,433	2,433	155.11
5600 5800 5813 5910	APPAREL AND ACCESSORY STORES EATING AND DRINKING PLACES LIQUOR DISPENSERS - BY THE DRINK DRUG AND PROPRIETARY STORES				
5990 RETL	MISCELLANEOUS RETAILERS Tot. Retail trade	21 33	173,324 310,231	153,990 282,387	9,816.46 18,001.80
6000 6200 FIRE	BANKS SECUTY. AND COMDTY. BROKERS, DELRS., EXCGS., SERV. TOT. FINANCE, INSURANCE AND REAL ESTATE				
7000 7200	HOTELS, MOTELS, TRAILER PARKS AND OTHER LODGING Personal Services				
7300 7500 8100	MISCELLANEOUS BUSINESS SERVICES Automobile Rental, Repair and other services Legal Services	4 3	35,489 12,590	2,539 12,590	161.87 802.59

REPORT NO. 080 * Monthly * * Edited *	TA) Analysis of gross rece	(ATION AND REVENUE DEF STATE OF NEW MEXIC COMBINED REVENUE SYS EIPTS TAX BY STANDARD	CO STEM	CATION	PAGE 148 RUN DATE: 03/11/99 RUN NUMBER: 340.00
	BUSINESS A	ACTIVITY REPORTED IN	FEBRUARY, 1999		
LOCATION : 07-303	LA MESILLA				•
SIC CODE		NO. TAX Returns	TOTAL REPORTED GROSS RECEIPTS	TAXABLE GROSS RECEIPTS	REPORTED TAX DUE
8900 MISCELLANEOUS SERV TOT. SERVICES	SERVICES	11 22	135,250 243,894	59,382 85,299	3,785.62 5,437.77
TOT- TOTAL FOR ALL	INDUSTRIES IN THIS LOCATION	98	1, 184, 380	829,393	52,873.41
TEL- INTERSTATE TEL	ECOMMUNICATIONS	10	10,983	10,983	466.79

### TAXATION AND REVENUE DEPARTMENT STATE OF NEW MEXICO COMBINED REVENUE SYSTEM ANALYSIS OF GROSS RECEIPTS TAX BY STANDARD INDUSTRIAL CLASSIFICATION

\* MONTHLY \* \* EDITED \* PAGE 149 RUN DATE: 03/11/99 RUN NUMBER: 340.00

	LOCATION	: 07-4	16	SUNLAND	PARK
--	----------	--------	----	---------	------

SIC CODE		NO. TAX RETURNS	TOTAL REPORTED GROSS RECEIPTS	TAXABLE GROSS RECEIPTS	REPORTED TAX DUE
0700 AGRI	AGRICULTURAL SERVICES Tot. Agriculture				
1500 1700 CONS	GENERAL BUILDING CONTRACTORS SPECIAL TRADE CONTRACTORS TOT. CONTRACT CONSTRUCTION	6 8 14	878,236 72,671 950,907	823,140 69,608 892,748	52,475.16 4,437.51 56,912.67
2000 3200 3600 3900 MFG-	FOOD AND KINDRED PRODUCTS, EXCEPT MEAT PRODUCTS STONE, CLAY, GLASS, AND CONCRETE PRODUCTS ELECTRICAL MACHINERY,EQUIPMENT AND SUPPLIES MISCELLANEOUS MANUFACTURING TOT. MANUFACTURING				
4200 4810 4830	MOTOR FREIGHT TRANS., WAREHOUSING, TRANS. SERVICES TELEPHONE AND TELEGRAPH COMMUNICATIONS RADIO AND TELEVISION BROADCASTING	8	101,686	101,686	6,482.48
4900 4920	ELECTRIC WATER AND SANITARY SERVICE UTILITIES GAS UTILITIES	4	845,501	816,889	52,076.65
TCU-	TOT. TRANSPORTATION, COMMUNICATIONS AND UTILITIES	16	1,191,248	1,019,603	64,999.71
5040 5060 5090 WHSL	GROCERIES AND RELATED PRODUCTS Electrical goods and household appliances Miscellaneous Wholesalers Tot. Wholesale trade	_	100.000		
		5	102,973	16,459	1,049.28
5300 5400 5540 5599	GENERAL MERCHANDISE, EXCEPT DEPARTMENT STORES RETAIL FOOD STORES GASOLINE SERVICE STATIONS MISCELLANEOUS VEHICLE AND AUTO ACCESSORY DEALERS	8	114,206	113,831	7,256.73
5800 5813	EATING AND DRINKING PLACES LIQUOR DISPENSERS - BY THE DRINK	5	410,845	405,948	25,879.17
5990 RETL	MISCELLANEOUS RETAILERS TOT. RETAIL TRADE	17 34	57,022	54,802	3,493.32
6000	BANKS	34	723,535	677,400	43,183.97
6200	SECUTY. AND COMDTY. BROKERS, DELRS., EXCGS., SERV.				
6510 6550	REAL EST. OPER-LESR-AGT., ETC., AND TITLE ABSTRACT REAL ESTATE SUBDIVIDERS AND DEVELOPERS	5	38,793	29,540	1,883.17
FIRE	TOT. FINANCE, INSURANCE AND REAL ESTATE	9	205,751	41,453	2,642.62
7000	HOTELS, MOTELS, TRAILER PARKS AND OTHER LODGING				
7200 7300	PERSONAL SERVICES MISCELLANEOUS BUSINESS SERVICES	3	13,174 24,932	13,174 12,452	839.81 793.81
		-	, <b></b>	12, 402	/33.81

#### STATE OF NEW MEXICO COMBINED REVENUE SYSTEM ANALYSIS OF GROSS RECEIPTS TAX BY STANDARD INDUSTRIAL CLASSIFICATION

\* MONTHLY \*

\* EDITED \*

LOCAT	ION : 07-416 SUNLAND PARK				
SIC CODE		NO. TAX RETURNS	TOTAL REPORTED GROSS RECEIPTS	TAXABLE GROSS RECEIPTS	REPORTED TAX DUE
7500 7600 7900 8010	AUTOMOBILE RENTAL, REPAIR AND OTHER SERVICES MISCELLANEOUS REPAIR SERVICES AMUSEMENT AND RECREATION SERVICES PHYSICIANS, DENTISTS AND OTHERS	4	31,954	31,954	2,037.06
8900 8910	MISCELLANEOUS SERVICES ENGINEERING AND ARCHITECTURAL SERVICES	12	102 , 009	100,846	6,428.91
SERV	TOT. SERVICES	34	301,214	258 , 355	16,470.08
9999	NONCLASSIFIABLE ESTABLISHMENTS - (SERVICES)				
TOT-	TOTAL FOR ALL INDUSTRIES IN THIS LOCATION	119	3,715,726	2,948,678	187,977.88
TEL-	INTERSTATE TELECOMMUNICATIONS	10	22,820	22,815	969.63





PAGE 151 RUN DATE: 03/11/99 RUN NUMBER: 340.00

\* MONTHLY \* \* EDITED \*

REPORT NO. 080

SIC CODE

# BUSINESS ACTIVITY REPORTED IN FEBRUARY, 1999

TAXATION AND REVENUE DEPARTMENT

STATE OF NEW MEXICO COMBINED REVENUE SYSTEM ANALYSIS OF GROSS RECEIPTS TAX BY STANDARD INDUSTRIAL CLASSIFICATION

### LOCATION : 07-506 SPACEPORT CITY

NO. TAX	TOTAL REPORTED	TAXABLE	REPORTED
RETURNS	GROSS RECEIPTS	GROSS RECEIPTS	TAX DUE

#### TAXATION AND REVENUE DEPARTMENT STATE OF NEW MEXICO Combined Revenue System Analysis of Gross Receipts TAX by Standard Industrial Classification

\* MONTHLY \* \* EDITED \*

### BUSINESS ACTIVITY REPORTED IN FEBRUARY, 1999

#### LOCATION : 07-007 RMDR DONA ANA CNTY

SIC CODE		NO. TAX Returns	TOTAL REPORTED GROSS RECEIPTS	TAXABLE GROSS RECEIPTS	REPORTED TAX DUE
0100 0700 AGRI	AGRICULTURAL PRODUCTION Agricultural services Tot. Agriculture	7 9 16	682,661 513,946 1,196,606	6,347 17,917 24,264	368.91 1,041.42 1,410.33
1000 1381 1400 MINE	METAL MINING, EXCEPT COPPER, URANIUM, MOLYBDENUM OIL AND GAS WELL DRILLING Nonmetallic Minerals, except fuels and potash Tot. Mining				
1500 1610 1620 1700 CONS	GENERAL BUILDING CONTRACTORS Highway contractors Non-Building Heavy contractors, except Highway Special Trade contractors Tot. Contract construction	64 4 63 137	4,739,268 505,203 178,006 2,422,273 7,844,749	4,317,418 505,203 137,490 1,789,835 6,749,946	250,949.89 29,364.92 7,991.62 104,034.21 392,340.64
2300 2400 2800 3200 3500 3600 3670 3900 MFG-	APPAREL AND TEXTILE MILL PRODUCTS LUMBER, WOOD AND PAPER PRODUCTS CHEMICALS AND ALLIED PRODUCTS STONE, CLAY, GLASS, AND CONCRETE PRODUCTS PRIMARY METAL INDUST., FABRICATED METAL PRODUCTS MACHINERY, EXCEPT ELECTRICAL ELECTRICAL MACHINERY, EQUIPMENT AND SUPPLIES ELECTRONIC COMPONENTS AND ACCESSORIES MISCELLANEOUS MANUFACTURING TOT. MANUFACTURING	3 12 25	176 , 378 209 , 235 562 , 98 1	49,752 24,795 74,101	2,891.85 1,441.21 4,307.14
4100 4200 4500 4810 4830 4900 4920 TCU-	LOCAL AND HIGHWAY PASSENGER TRANSPORTATION MOTOR FREIGHT TRANS., WAREHOUSING, TRANS. SERVICES AIR TRANSPORTATION TELEPHONE AND TELEGRAPH COMMUNICATIONS RADIO AND TELEVISION BROADCASTING ELECTRIC WATER AND SANITARY SERVICE UTILITIES GAS UTILITIES TOT. TRANSPORTATION, COMMUNICATIONS AND UTILITIES	5 27 4 17 57	1,268,935 1,105,624 62,255 3,732,946 7,303,551	21,618 1,105,620 61,851 2,629,942 4,832,852	1,256.57 64,264.16 3,595.06 152,865.38 280,909.56
5010 5020 5040 5060 5080 5090 5092 WHSL	MOTOR VEHICLES AND AUTOMOTIVE EQUIPMENT DRUGS, CHEMICALS AND ALLIED PRODUCTS GROCERIES AND RELATED PRODUCTS ELECTRICAL GOODS AND HOUSEHOLD APPLIANCES MACHINERY, EQUIPMENT AND SUPPLIES MISCELLANEOUS WHOLESALERS PETROLEUM AND PETROLEUM PRODUCTS TOT. WHOLESALE TRADE	4 35 6 51	433,959 154,689 287,770 1,070,186	232,892 69,744 262,316 676,857	13,536.85 4,053.90 15,247.11 39,342.33



#### TAXATION AND REVENUE DEPARTMENT STATE OF NEW MEXICO Combined Revenue System ANALYSIS OF GROSS RECEIPTS TAX BY STANDARD INDUSTRIAL CLASSIFICATION

PAGE 153 RUN DATE: 03/11/99 RUN NUMBER: 340.00

\* MONTHLY \* \* EDITED \*

BUSINESS ACTIVITY REPORTED IN FEBRUARY, 1999

#### LOCATION : 07-007 RMDR DONA ANA CNTY

SIC CODE		NO. TAX RETURNS	TOTAL REPORTED GROSS RECEIPTS	TAXABLE GROSS RECEIPTS	REPORTED TAX DUE
5200 5251 5252	BUILDING MATERIALS HARDWARE STORES FADM FOULTMENT DEALEDS	3	55,733	44,650	2,595.26
5300	FARM EQUIPMENT DEALERS General Merchandise, except department stores	6	129, 109	95 , 206	5,533.85
5310 5400 5510 5540	DEPARTMENT STORES RETAIL FOOD STORES MOTOR VEHICLE DEALERS GASOLINE SERVICE STATIONS	11	243,086	207,313	12,050.08
5592 5599 5600 5700	MOBILE HOME DEALERS MISCELLANEOUS VEHICLE AND AUTO ACCESSORY DEALERS Apparel and accessory stores Furniture, home furnishings and appliance stores	5	31,678	17,951	1,043.38
5800	EATING AND DRINKING PLACES	7	35,459	31,230	1,815.24
5813	LIQUOR DISPENSERS - BY THE DRINK	6	300,795	300,795	17,483.71
5920 5990 RETL	PACKAGE LIQUOR STORES MISCELLANEOUS RETAILERS TOT. RETAIL TRADE	120 169	1,096,437 2,091,297	710,885 1,574,525	41,300.40 91,499.52
6000 6200 6510	BANKS SECUTY. AND COMDTY. BROKERS, DELRS., EXCGS., SERV. REAL ESTOPER-LESR-AGT., ETC., AND TITLE ABSTRACT	11	553,376	37,452	2,176.89
6550 F I R E	REAL ESTATE SUBDIVIDERS AND DEVELOPERS Tot. Finance, insurance and real estate	16	783,914	265,536	15,434.31
7000	HOTELS, MOTELS, TRAILER PARKS AND OTHER LODGING	6	139, 177	30,447	1,769.73
7200	PERSONAL SERVICES	26	261,505	260, 104	15, 118.56
7300 7391	MISCELLANEOUS BUSINESS SERVICES Commercial research and development laboratories	81	1 , 450 , 629	1,400,374	81,396.72
7500	AUTOMOBILE RENTAL, REPAIR AND OTHER SERVICES	49	332,782	298,512	17.351.00
7600	MISCELLANEOUS REPAIR SERVICES	20	128,351	114,085	6,631.18
7900	AMUSEMENT AND RECREATION SERVICES				•
8010	PHYSICIANS, DENTISTS AND OTHERS	5	72,013	30,804	1,790.52
8060 8100	HOSPITALS AND OTHER HEALTH SERVICES Legal services				
8200	EDUCATIONAL SERVICES				
8600	NONPROFIT MEMBERSHIP ORGANIZATIONS				
8900	MISCELLANEOUS SERVICES	115	4,749,459	4,094,970	238,020.14
8910	ENGINEERING AND ARCHITECTURAL SERVICES	3	24,675	24,675	1,434.23
SERV	TOT. SERVICES	316	11,729,634	10,799,471	627,719.30
9100	FEDERAL GOVERNMENT - ALL OTHER				

GOVT TOT. GOVERNMENT

\* EDITED \*

#### BUSINESS ACTIVITY REPORTED IN FEBRUARY, 1999

LOCATION : 07-007 RMDR DONA ANA CNTY

SIC CODE		NO. TAX RETURNS	TOTAL REPORTED GROSS RECEIPTS	TAXABLE GROSS RECEIPTS	REPORTED TAX DUE
TOT-	TOTAL FOR ALL INDUSTRIES IN THIS LOCATION	791	32,898,234	25,018,539	1,454,182.92
TEL-	INTERSTATE TELECOMMUNICATIONS	21	326 , 230	326,216	13,864.20

#### TAXATION AND REVENUE DEPARTMENT STATE OF NEW MEXICO COMBINED REVENUE SYSTEM ANALYSIS OF GROSS RECEIPTS TAX BY STANDARD INDUSTRIAL CLASSIFICATION

PAGE 155 RUN DATE: 03/11/99 RUN NUMBER: 340.00

- \* MONTHLY \*
- \* EDITED \*

### BUSINESS ACTIVITY REPORTED IN FEBRUARY, 1999

LOCATION : 03-106 CARLSBAD

SIC CODE		NO. TAX RETURNS	TOTAL REPORTED Gross receipts	TAXABLE GROSS RECEIPTS	REPORTED TAX DUE
0100 0700 AGRI	AGRICULTURAL PRODUCTION AGRICULTURAL SERVICES TOT. AGRICULTURE				
1000 1389 MINE	METAL MINING, EXCEPT COPPER, URANIUM, MOLYBDENUM OIL AND GAS FIELD SERVICES, EXCEPT DRILLING Tot. Mining	10	620,959	474,845	29,381.01
1500 1610 1700 CONS	GENERAL BUILDING CONTRACTORS Highway contractors Special trade contractors Tot. Contract construction	48 86	546,615 1,615,607	309 , 480 1 , 302 , 772	19,149.08 80,609.04
2400 2800 2900 3200	LUMBER, WOOD AND PAPER PRODUCTS CHEMICALS AND ALLIED PRODUCTS PETROLEUM REFINING AND RELATED INDUSTRIES STONE, CLAY, GLASS, AND CONCRETE PRODUCTS				
3500 3600 3700 3800	MACHINERY, EXCEPT ELECTRICAL ELECTRICAL MACHINERY,EQUIPMENT AND SUPPLIES TRANSPORTATION EQUIPMENT PROF., SCIENTIF., OPTIC., OTHER PRECIS. INSTRUMTS.	3	18,401	18 , 07 1	1,118.16
3900 MFG-	MISCELLANEOUS MANUFACTURING Tot. Manufacturing	8 19	17,794 227,927	17,469 158,070	1,080.93 9,780.58
4100 4200 4810 4830 4900	LOCAL AND HIGHWAY PASSENGER TRANSPORTATION MOTOR FREIGHT TRANS., WAREHOUSING, TRANS. SERVICES TELEPHONE AND TELEGRAPH COMMUNICATIONS RADIO AND TELEVISION BROADCASTING ELECTRIC WATER AND SANITARY SERVICE UTILITIES	3 5 24 3	60,531 176,658 638,939 77,945	60,531 176,658 590,042 59,504	3,745.33 10,930.73 36,508.80 3,681.81
4920 TCU-	GAS UTILITIES TOT. TRANSPORTATION, COMMUNICATIONS AND UTILITIES	38	2,395,727	2,166,632	134,060.32
5010 5020 5040 5060 5070 5080 5090 5092 WHSL	MOTOR VEHICLES AND AUTOMOTIVE EQUIPMENT DRUGS, CHEMICALS AND ALLIED PRODUCTS GROCERIES AND RELATED PRODUCTS ELECTRICAL GOODS AND HOUSEHOLD APPLIANCES HARDWARE, PLUMBING AND HEATING EQUIP. AND SUPPLIES MACHINERY, EQUIPMENT AND SUPPLIES MISCELLANEOUS WHOLESALERS PETROLEUM AND PETROLEUM PRODUCTS TOT. WHOLESALE TRADE	3 3 7 38 4 58	30,833 467,111 498,122 500,552 452,933 1,953,614	7,903 334,743 425,595 158,717 355,987 1,285,949	488.99 20,712.25 26,333.66 9,820.62 22,026.70 79,568.05
5200 5251	BUILDING MATERIALS HARDWARE STORES	3	507,508	375,149	23,212.37

### BUSINESS ACTIVITY REPORTED IN FEBRUARY, 1999

#### LOCATION : 03-106 CARLSBAD

SIC CODE		NO. TAX Returns	TOTAL REPORTED GROSS RECEIPTS	TAXABLE GROSS RECEIPTS	REPORTED TAX DUE
5300 5310 5400 5510 5592	GENERAL MERCHANDISE, EXCEPT DEPARTMENT STORES DEPARTMENT STORES RETAIL FOOD STORES MOTOR VEHICLE DEALERS MOBILE HOME DEALERS	5 7 9 7	76,519 946,470 3,815,923 164,881	76,519 882,602 3,170,853 95,902	4,734.61 54,610.98 196,196.52 5,933.90
5599 5600 5700 5800 5813 5910	MISCELLANEOUS VEHICLE AND AUTO ACCESSORY DEALERS APPAREL AND ACCESSORY STORES FURNITURE, HOME FURNISHINGS AND APPLIANCE STORES EATING AND DRINKING PLACES LIQUOR DISPENSERS - BY THE DRINK DRUG AND PROPRIETARY STORES	7 4 19 5	213,474 69,790 639,199 118,505	211,956 69,790 628,366 118,505	13,114.76 4,318.25 38,880.17 7,332.51
5920 5990 RETL	PACKAGE LIQUOR STORES MISCELLANEOUS RETAILERS TOT. RETAIL TRADE	131 204	6,190,777 13,870,590	5,640,243 12,156,638	348,988.47 752,190.42
6000 6100 6120	BANKS CREDIT AGENCIES, EXCEPT BANKS AND S-AND-L ASSOC. Savings and loan associations	6	366,029	307,574	19,031.14
6200 6300 6510	SECUTY. AND COMDTY. BROKERS, DELRS., EXCGS., SERV. INSURANCE AGENTS, CARRIERS, BROKERS AND SERVICES REAL EST. OPER-LESR-AGT., ETC., AND TITLE ABSTRACT	7 15	58,018 199,941	58,018 130,126	3,589.88 8,051.52
6700 FIRE	HOLDING AND OTHER INVESTMENT COMPANIES Tot. Finance, insurance and real estate	33	726,656	530,777	32,841.79
7000 7200 7300 7391	HOTELS, MOTELS, TRAILER PARKS AND OTHER LODGING Personal Services Miscellaneous Business Services Commercial Research and Development Laboratories	6 49 34	394,811 262,711 652,830	93,254 260,646 591,617	5,770.08 16,127.48 36,606.32
7500 7600 7800 7900	AUTOMOBILE RENTAL, REPAIR AND DEVELOPMENT LABORATORIES AUTOMOBILE RENTAL, REPAIR AND OTHER SERVICES MISCELLANEOUS REPAIR SERVICES MOTION PICTURE THEATERS AND PRODUCTION AMUSEMENT AND RECREATION SERVICES	20 12	1 , 269 , 385 268 , 633	332,855 212,211	20,595.38 13,130.57
8010 8050 8100 8200	HOSEICIANS, DENTISTS AND OTHERS HOSPITALS AND OTHER HEALTH SERVICES LEGAL SERVICES EDUCATIONAL SERVICES	26 13 21	507,145 5,610,922 381,854	494,427 1,292,157 381,854	30,592.68 79,952.18 23,627.21
8900 8910	MISCELLANEOUS SERVICES ENGINEERING AND ARCHITECTURAL SERVICES	179	1,645,109	1,085,624	67,173.06
SERV	TOT. SERVICES	366	11,858,802	5,609,994	347,118.43

9999 NONCLASSIFIABLE ESTABLISHMENTS - (SERVICES)



#### TAXATION AND REVENUE DEPARTMENT STATE OF NEW MEXICO COMBINED REVENUE SYSTEM ANALYSIS OF GROSS RECEIPTS TAX BY STANDARD INDUSTRIAL CLASSIFICATION

PAGE 157 RUN DATE: 03/11/99 RUN NUMBER: 340.00

\* MONTHLY \* \* EDITED \*

LOCATI	CON : 03-106 CARLSBAD				
SIC CODE		NO. TAX RETURNS	TOTAL REPORTED GROSS RECEIPTS	TAXABLE GROSS RECEIPTS	REPORTED TAX DUE
TOT-	TOTAL FOR ALL INDUSTRIES IN THIS LOCATION	819	33,678,113	23,690,428	1 , 465 , 843 . 69
TEL-	INTERSTATE TELECOMMUNICATIONS	12	72,254	72,254	3,070.80

#### TAXATION AND REVENUE DEPARTMENT STATE OF NEW MEXICO COMBINED REVENUE SYSTEM ANALYSIS OF GROSS RECEIPTS TAX BY STANDARD INDUSTRIAL CLASSIFICATION

PAGE 158 RUN DATE: 03/11/99 RUN NUMBER: 340.00

REPORTED

TAX DUE

\* MONTHLY \* \* EDITED \*

### BUSINESS ACTIVITY REPORTED IN FEBRUARY, 1999

NO. TAX

RETURNS

TOTAL REPORTED

GROSS RECEIPTS

TAXABLE

GROSS RECEIPTS

LOCATION	:	03-205	ARTESIA	
SIC CODE				

0700 AGRI	AGRICULTURAL SERVICES Tot. Agriculture				
1310 1381 1389 1400 MINE	CRUDE PETROL., NATURAL GAS, NATURAL GAS LIQUIDS OIL AND GAS WELL DRILLING OIL AND GAS FIELD SERVICES, EXCEPT DRILLING Nonmetallic Minerals, Except fuels and Potash Tot. Mining				
1500 1610	GENERAL BUILDING CONTRACTORS HIGHWAY CONTRACTORS	25	1,044,725	1,017,047	62,929.83
1620 1700 CONS	NON-BUILDING HEAVY CONTRACTORS, EXCEPT HIGHWAY Special trade contractors Tot. Contract construction	24 52	1,079,360 2,202,521	908 , 956 2 , 004 , 439	56,241.64 124,024.68
2400 2700 2800 2900 3500 3600	LUMBER, WOOD AND PAPER PRODUCTS PRINTING AND PUBLISHING CHEMICALS AND ALLIED PRODUCTS PETROLEUM REFINING AND RELATED INDUSTRIES MACHINERY, EXCEPT ELECTRICAL ELECTRICAL MACHINERY,EQUIPMENT AND SUPPLIES	3	20,787	20,473	1,266.77
3700 3900 MFG-	TRANSPORTATION EQUIPMENT Miscellaneous manufacturing Tot. Manufacturing	6 16	356,749 3,303,587	278,346 411,480	17,222.64 25,460.33
4100 4200 4810 4830 4900 4920 TCU-	LOCAL AND HIGHWAY PASSENGER TRANSPORTATION MOTOR FREIGHT TRANS., WAREHOUSING, TRANS. SERVICES TELEPHONE AND TELEGRAPH COMMUNICATIONS RADIO AND TELEVISION BROADCASTING ELECTRIC WATER AND SANITARY SERVICE UTILITIES GAS UTILITIES TOT. TRANSPORTATION, COMMUNICATIONS AND UTILITIES	9 24 39	191,059 295,281	100,315 295,278 1,506,615	6,206.99 18,270.31 93,221.81
5010 5020 5040 5070 5080 5090 5092 WHSL	MOTOR VEHICLES AND AUTOMOTIVE EQUIPMENT DRUGS, CHEMICALS AND ALLIED PRODUCTS GROCERIES AND RELATED PRODUCTS HARDWARE, PLUMBING AND HEATING EQUIP. AND SUPPLIES MACHINERY, EQUIPMENT AND SUPPLIES MISCELLANEOUS WHOLESALERS PETROLEUM AND PETROLEUM PRODUCTS TOT. WHOLESALE TRADE	7 18 3 35	539,255 148,944 282,349 1,172,062	521,009 66,667 210,046 961,561	32,237.43 4,125.01 12,996.58 59,496.56
5200 5300	BUILDING MATERIALS General Merchandise, except department stores	5	183,973	138,817	8,589.30

\* MONTHLY \* \* EDITED \*

# BUSINESS ACTIVITY REPORTED IN FEBRUARY, 1999

#### LOCATION : 03-205 ARTESIA

SIC CODE		NO. TAX RETURNS	TOTAL REPORTED Gross receipts	TAXABLE GROSS RECEIPTS	REPORTED TAX DUE
5310 5400 5510 5600 5700	DEPARTMENT STORES RETAIL FOOD STORES MOTOR VEHICLE DEALERS APPAREL AND ACCESSORY STORES FURNITURE, HOME FURNISHINGS AND APPLIANCE STORES	3 8 3 11 3	920,912 1,220,964 206,513 177,079 32,662	822,574 1,084,666 152,140 177,079 32,662	50,896.77 67,113.73 9,413.65 10,956.77 2,021.00
5800 5813 5910 5920	EATING AND DRINKING PLACES Liquor dispensers - by the drink Drug and proprietary stores Package liquor stores	11	464,899	371, 275	22,972.66
5990 RETL	MISCELLANEOUS RETAILERS Tot. Retail trade	79 128	1,477,442 5,024,256	1,211,290 4,165,021	74,948.36 257,710.49
6000 6100	BANKS Credit Agencies, except banks and S-And-L Assoc.	4	182,768	86,421	5,347.32
6200	SECUTY. AND COMDTY. BROKERS, DELRS., EXCGS., SERV.	3	77,021	8 906	551.04
6510	REAL EST. OPER-LESR-AGT., ETC., AND TITLE ABSTRACT	7	82,967	8,906 82,617	5,111.92
6700	HOLDING AND OTHER INVESTMENT COMPANIES	•	01,007	01,017	5,111.02
FIRE	TOT. FINANCE, INSURANCE AND REAL ESTATE	17	359,717	194,904	12,059.72
7000	HOTELS, MOTELS, TRAILER PARKS AND OTHER LODGING				
7200	PERSONAL SERVICES	52	212,070	212,070	13, 104.43
7300	MISCELLANEOUS BUSINESS SERVICES	19	347,809	189 919	11,751.23
7500	AUTOMOBILE RENTAL, REPAIR AND OTHER SERVICES	10	86,994	79,994 76,573	4,949.65
7600	MISCELLANEOUS REPAIR SERVICES		83,285	76,573	4,737.95
7800	MOTION PICTURE THEATERS AND PRODUCTION	•	00,200	70,010	4,707.00
7900	AMUSEMENT AND RECREATION SERVICES				
8010	PHYSICIANS, DENTISTS AND OTHERS	5	83,362	81,179	5,022.95
8060	HOSPITALS AND OTHER HEALTH SERVICES				
8 100	LEGAL SERVICES				
8200	EDUCATIONAL SERVICES				
8900	MISCELLANEOUS SERVICES	90	619,324	566,498	35,052.04
8910	ENGINEERING AND ARCHITECTURAL SERVICES	105	1 0 10 100		
SERV	TOT. SERVICES	195	1,618,166	1,391,455	86,078.89
9999	NONCLASSIFIABLE ESTABLISHMENTS - (SERVICES)				
TOT-	TOTAL FOR ALL INDUSTRIES IN THIS LOCATION	495	16,220,274	11,462,277	709,210.85
TEL-	INTERSTATE TELECOMMUNICATIONS	16	99,217	99,213	4 , 2 16 . 56

PAGE 160 RUN DATE: 03/11/99 RUN NUMBER: 340.00

\* MONTHLY \* \* EDITED \*

LOCAT	ION : 03-304 HOPE				
SIC CODE		NO. TAX RETURNS	TOTAL REPORTED GROSS RECEIPTS	TAXABLE GROSS RECEIPTS	REPORTED TAX DUE
48 10 4900	TELEPHONE AND TELEGRAPH COMMUNICATIONS ELECTRIC WATER AND SANITARY SERVICE UTILITIES		4 700		
TCU-	TOT. TRANSPORTATION, COMMUNICATIONS AND UTILITIES	4	4,763	4,416	264.95
5300 5990	GENERAL MERCHANDISE, EXCEPT DEPARTMENT STORES MISCELLANEOUS RETAILERS	_			
RETL	TOT. RETAIL TRADE	5	490	485	29.08
7300 7500	MISCELLANEOUS BUSINESS SERVICES Automobile Rental, repair and other services				
8900 SERV	MISCELLANEOUS SERVICES Tot. Services	6	4,223	2,675	160.49
тот-	TOTAL FOR ALL INDUSTRIES IN THIS LOCATION	15	9,476	7,575	454.52
		_			
TEL-	INTERSTATE TELECOMMUNICATIONS	5	170	170	7.22

#### TAXATION AND REVENUE DEPARTMENT STATE OF NEW MEXICO COMBINED REVENUE SYSTEM ANALYSIS OF GROSS RECEIPTS TAX BY STANDARD INDUSTRIAL CLASSIFICATION

\* MONTHLY \* \* EDITED \*

### BUSINESS ACTIVITY REPORTED IN FEBRUARY, 1999

LOCATI	ION : 03-403 LOVING				
SIC CODE		NO. TAX RETURNS	TOTAL REPORTED GROSS RECEIPTS	TAXABLE GROSS RECEIPTS	REPORTED TAX DUE
3600 MFG-	ELECTRICAL MACHINERY, EQUIPMENT AND SUPPLIES Tot. Manufacturing				
4100 4200 4810 4900 4920 TCU-	LOCAL AND HIGHWAY PASSENGER TRANSPORTATION MOTOR FREIGHT TRANS., WAREHOUSING, TRANS. SERVICES TELEPHONE AND TELEGRAPH COMMUNICATIONS ELECTRIC WATER AND SANITARY SERVICE UTILITIES GAS UTILITIES TOT. TRANSPORTATION, COMMUNICATIONS AND UTILITIES	8	8 , 038 92 , 152	7,285	450.76 3.341.62
5090 WHSL	MISCELLANEOUS WHOLESALERS TOT. WHOLESALE TRADE		,	- ,,	0,011.02
5300 5400 5990 Retl	GENERAL MERCHANDISE, EXCEPT DEPARTMENT STORES RETAIL FOOD STORES MISCELLANEOUS RETAILERS TOT. RETAIL TRADE	3 7	636 96,611	636 96,611	39.34 5,977.81
6300 FIRE	INSURANCE AGENTS, CARRIERS, BROKERS AND SERVICES Tot. Finance, insurance and real estate				
7200 7300 7600	PERSONAL SERVICES Miscellaneous business services Miscellaneous repair services	4	4,563	3,770	233.29
8900 SERV	MISCELLANEOUS SERVICES Tot. Services	7 15	4,949 33,555	4,949 31,492	306.23 1,948.58
9999	NONCLASSIFIABLE ESTABLISHMENTS - (SERVICES)				
TOT-	TOTAL FOR ALL INDUSTRIES IN THIS LOCATION	39	226,866	186,619	11,547.07
TEL-	INTERSTATE TELECOMMUNICATIONS	10	1,921	1,921	81.66

PAGE 161 RUN DATE: 03/11/99

#### STATE OF NEW MEXICO COMBINED REVENUE SYSTEM ANALYSIS OF GROSS RECEIPTS TAX BY STANDARD INDUSTRIAL CLASSIFICATION

RUN DATE: 03/11/99 RUN NUMBER: 340.00

\* MONTHLY \*

\* EDITED \*

### BUSINESS ACTIVITY REPORTED IN FEBRUARY, 1999

LOCAT	ION : 03-003 RMDR EDDY CNTY				
SIC CODE		NO. TAX Returns	TOTAL REPORTED GROSS RECEIPTS	TAXABLE GROSS RECEIPTS	REPORTED TAX DUE
0100 0700 AGRI	AGRICULTURAL PRODUCTION Agricultural services Tot. Agriculture				
1310 1381 1389 1400 1474	CRUDE PETROL., NATURAL GAS, NATURAL GAS LIQUIDS OIL AND GAS WELL DRILLING OIL AND GAS FIELD SERVICES, EXCEPT DRILLING NONMETALLIC MINERALS, EXCEPT FUELS AND POTASH POTASH	7 24	1,622,453 2,272,417	1,597,093 2,228,976	89,836.46 125,379.92
MINE	TOT. MINING	35	3,960,703	3,891,901	218,919.47
1500 1610 1620 1700 CONS	GENERAL BUILDING CONTRACTORS HIGHWAY CONTRACTORS Non-Building Heavy Contractors, Except Highway Special Trade Contractors Tot. Contract Construction	9 3 4 21 37	9,846,176 26,269 197,022 1,154,465 11,223,933	9,845,226 305 197,022 883,670 10,926,224	553,793.98 17.16 11,082.49 49,706.46 614,600.09
2300 2900 3400 3600 3900	APPAREL AND TEXTILE MILL PRODUCTS PETROLEUM REFINING AND RELATED INDUSTRIES PRIMARY METAL INDUST., FABRICATED METAL PRODUCTS ELECTRICAL MACHINERY,EQUIPMENT AND SUPPLIES MISCELLANEOUS MANUFACTURING	3	120,580	119,891	6,743.88
MFG-	TOT. MANUFACTURING	10	132 , 395	130,521	7,341.80
4200 4500	MOTOR FREIGHT TRANS., WAREHOUSING, TRANS. SERVICES AIR TRANSPORTATION	9	946, 582	906, 369	50,259.60
4810 4900 4920	TELEPHONE AND TELEGRAPH COMMUNICATIONS ELECTRIC WATER AND SANITARY SERVICE UTILITIES GAS UTILITIES	22 4	229,827 4,360,798	221,237 3,300,712	12,444.60 185,665.03
TCU-	TOT. TRANSPORTATION, COMMUNICATIONS AND UTILITIES	38	5,716,322	4,529,140	254,040.51
5020 5040	DRUGS, CHEMICALS AND ALLIED PRODUCTS GROCERIES AND RELATED PRODUCTS				
5080 5090 5092 WHSL	MACHINERY, EQUIPMENT AND SUPPLIES MISCELLANEOUS WHOLESALERS Petroleum and Petroleum products Tot. Wholesale trade	3 9 8 24	101,595 137,429 2,834,800 3,123,034	101, 221 115, 708 262, 178 528, 307	5,693.70 6,508.61 14,747.54 29,717.30
5200 5252 5300 5310 5400	BUILDING MATERIALS FARM EQUIPMENT DEALERS GENERAL MERCHANDISE, EXCEPT DEPARTMENT STORES DEPARTMENT STORES RETAIL FOOD STORES				

5400 RETAIL FOOD STORES

5510 MOTOR VEHICLE DEALERS

#### TAXATION AND REVENUE DEPARTMENT STATE OF NEW MEXICO COMBINED REVENUE SYSTEM ANALYSIS OF GROSS RECEIPTS TAX BY STANDARD INDUSTRIAL CLASSIFICATION

PAGE 163 RUN DATE: 03/11/99 RUN NUMBER: 340.00

\* MONTHLY \*

\* EDITED \*

SIC CODE		NO. TAX RETURNS	TOTAL REPORTED GROSS RECEIPTS	TAXABLE GROSS RECEIPTS	REPORTED Tax due
5592 5599 5700 5800 5813 5920 5990 RETL	MOBILE HOME DEALERS MISCELLANEOUS VEHICLE AND AUTO ACCESSORY DEALERS FURNITURE, HOME FURNISHINGS AND APPLIANCE STORES EATING AND DRINKING PLACES LIQUOR DISPENSERS - BY THE DRINK PACKAGE LIQUOR STORES MISCELLANEOUS RETAILERS TOT. RETAIL TRADE	4 1 56	1,022,991 1,441,528	721, 127 1, 114, 934	40,563.41 62,715.09
6510 FIRE	REAL EST. OPER-LESR-AGT., ETC., AND TITLE ABSTRACT Tot. Finance, insurance and real estate				
7000 7200 7300 7500 7600 7900 8200	HOTELS, MOTELS, TRAILER PARKS AND OTHER LODGING PERSONAL SERVICES MISCELLANEOUS BUSINESS SERVICES AUTOMOBILE RENTAL, REPAIR AND OTHER SERVICES MISCELLANEOUS REPAIR SERVICES AMUSEMENT AND RECRATION SERVICES EDUCATIONAL SERVICES	4 7 8 10	32,480 20,873 99,246 161,992	23,764 20,108 80,316 144,557	1,336.71 1,131.07 4,517.77 8,131.37
8600 8900 8910 SERV	NONPROFIT MEMBERSHIP ORGANIZATIONS MISCELLANEOUS SERVICES Engineering and architectural services Tot. Services	76 3 112	1,513,382 60,236 1,921,315	1,372,515 60,236 1,728,882	77,184.71 3,388.29 97,230.41
TOT-	TOTAL FOR ALL INDUSTRIES IN THIS LOCATION	316	27,536,413	22,860,818	1,285,178.23
TEL-	INTERSTATE TELECOMMUNICATIONS	13	36,228	36,228	1,539.69

#### TAXATION AND REVENUE DEPARTMENT STATE OF NEW MEXICO COMBINED REVENUE SYSTEM ANALYSIS OF GROSS RECEIPTS TAX BY STANDARD INDUSTRIAL CLASSIFICATION

PAGE 164 RUN DATE: 03/11/99 RUN NUMBER: 340.00

\* MONTHLY \*

\* EDITED \*

# BUSINESS ACTIVITY REPORTED IN FEBRUARY, 1999

LOCATION : 08-107 SILVER CITY

SIC CODE		NO. TAX RETURNS	TOTAL REPORTED GROSS RECEIPTS	TAXABLE GROSS RECEIPTS	REPORTED TAX DUE
0100 AGRI	AGRICULTURAL PRODUCTION TOT. AGRICULTURE				
1500 1610 1620	GENERAL BUILDING CONTRACTORS Highway contractors Non-Building Heavy contractors, except Highway				
1700 CONS	SPECIAL TRADE CONTRACTORS Tot. Contract construction	30 44	781,871 1,362,947	213,106 760,695	13,585.54 48,494.33
2700 2800 3200 3500	PRINTING AND PUBLISHING CHEMICALS AND ALLIED PRODUCTS STONE, CLAY, GLASS, AND CONCRETE PRODUCTS MACHINERY, EXCEPT ELECTRICAL	4	35,063	16,695	1,064.30
3600 3700	ELECTRICAL MACHINERY, EQUIPMENT AND SUPPLIES TRANSPORTATION EQUIPMENT	3	6,220	3,584	228.51
3900 MFG-	MISCELLANEOUS MANUFACTURING Tot, Manufacturing	4 15	35,852 96,616	21,080 58,552	1,343.82 3,732.69
4200 4810 4830 4900	MOTOR FREIGHT TRANS., WAREHOUSING, TRANS. SERVICES TELEPHONE AND TELEGRAPH COMMUNICATIONS Radio and television broadcasting Electric water and sanitary service utilities	4 28	5,557 307,201	5,557 307,200	354.23 19,584.00
4920 TCU-	GAS UTILITIES TOT. TRANSPORTATION, COMMUNICATIONS AND UTILITIES	37	1,300,059	1,176,334	74,991.29
5010 5020 5060 5070 5080	MOTOR VEHICLES AND AUTOMOTIVE EQUIPMENT DRUGS, CHEMICALS AND ALLIED PRODUCTS ELECTRICAL GOODS AND HOUSEHOLD APPLIANCES HARDWARE, PLUMBING AND HEATING EQUIP. AND SUPPLIES				
5090 5092	MACHINERY, EQUIPMENT AND SUPPLIES Miscellaneous Wholesalers Petroleum and Petroleum Products	22	383,386	33,060	2,107.60
WHSL	TOT. WHOLESALE TRADE	32	625,784	135,304	8,625.63
5200 5300 5310 5400 5510 5540	BUILDING MATERIALS GENERAL MERCHANDISE, EXCEPT DEPARTMENT STORES DEPARTMENT STORES RETAIL FOOD STORES MOTOR VEHICLE DEALERS GASOLINE SERVICE STATIONS	3 10 3 7 6	717,474 61,390 224,855 3,559,748 303,448	423,767 61,330 203,565 2,960,346 157,071	27,015.16 3,909.77 12,977.26 188,722.08 10,013.31
5592 5599 5600	MOBILE HOME DEALERS MISCELLANEOUS VEHICLE AND AUTO ACCESSORY DEALERS APPAREL AND ACCESSORY STORES	7 8	953, 593 121, 207	710,375 119,406	45,286.40 7,612.12

\* MONTHLY \* \* EDITED \*

### BUSINESS ACTIVITY REPORTED IN FEBRUARY, 1999

#### LOCATION : 08-107 SILVER CITY

SIC CODE		NO. TAX RETURNS	TOTAL REPORTED Gross receipts	TAXABLE GROSS RECEIPTS	REPORTED TAX DUE
5700 5800 5813	FURNITURE, HOME FURNISHINGS AND APPLIANCE STORES Eating and Drinking Places Liquor Dispensers - by the Drink	6 15 5	125,132 238,399 116,206	123,749 237,418 116,206	7,889.01 15,135.37 7,408.13
5910 5920	DRUG AND PROPRIETARY STORES Package Liquor Stores	3	267,802	23,660	1,508.35
5990 RETL	MISCELLANEOUS RETAILERS Tot. Retail trade	114 192	5,421,093 12,320,269	4,820,341 10,163,045	307,171.31 647,768.66
6000 6100	BANKS CREDIT AGENCIES, EXCEPT BANKS AND S-AND-L ASSOC.				
6200 6300	SECUTY. AND COMDTY. BROKERS, DELRS., EXCGS., SERV. INSURANCE AGENTS, CARRIERS, BROKERS AND SERVICES	3	54,338	54,338	3,464.04
6510 6550 6700	REAL EST. OPER-LÉSR-AGT., ÉTC., AND TITLE ABSTRACT Real estate subdividers and developers Holding and other investment companies	9	122,466	92, 108	5,871.89
FIRE	TOT. FINANCE, INSURANCE AND REAL ESTATE	17	217,401	180,587	11,512.40
7000 7200	HOTELS, MOTELS, TRAILER PARKS AND OTHER LODGING Personal services	28	108,072	104,749	6,677.77
7300	MISCELLANEOUS BUSINESS SERVICES	43 15	334,342	302,484	19,283.37
7500 7600	AUTOMOBILE RENTAL, REPAIR AND OTHER SERVICES Miscellaneous Repair Services	10	149,686 133,727	107 , 502 1 1 1 , 250	6,853.27 7,092.21
7900	AMUSEMENT AND RECREATION SERVICES		-	-	,
8010	PHYSICIANS, DENTISTS AND OTHERS	17	888,693	8 15 , 396	51,981.51
8060 8100	HOSPITALS AND OTHER HEALTH SERVICES Legal services	10 8	357,898 45,377	355,386 45,377	22,655.86 2,892.75
8200	EDUCATIONAL SERVICES	4	11,876	11,474	731.45
8600	NONPROFIT MEMBERSHIP ORGANIZATIONS		,	,	,,,,,,
8900	MISCELLANEOUS SERVICES	67	622,211	308 , 452	19,663.86
8910	ENGINEERING AND ARCHITECTURAL SERVICES	3	232,300	208,831	13,312.99
SERV	TOT. SERVICES	210	2,914,340	2,377,765	151,582.59
9282 GOVT	STATE GOVERNMENT - EDUCATIONAL INSTITUTIONS TOT. GOVERNMENT				
9999	NONCLASSIFIABLE ESTABLISHMENTS - (SERVICES)				
TOT-	TOTAL FOR ALL INDUSTRIES IN THIS LOCATION	550	19,056,023	14,852,958	946,750.69
TEL-	INTERSTATE TELECOMMUNICATIONS	18	116,288	116,287	4,942.18

# STATE OF NEW MEATCU COMBINED REVENUE SYSTEM ANALYSIS OF GROSS RECEIPTS TAX BY STANDARD INDUSTRIAL CLASSIFICATION

\* MONTHLY \* \* EDITED \*

# BUSINESS ACTIVITY REPORTED IN FEBRUARY, 1999

RUN DATE: 03/11/99 RUN NUMBER: 340.00

LOCAT	ION : 08-206 BAYARD				
SIC CODE		NO. TAX RETURNS	TOTAL REPORTED GROSS RECEIPTS	TAXABLE GROSS RECEIPTS	REPORTED TAX DUE
1500 1700 CONS	GENERAL BUILDING CONTRACTORS SPECIAL TRADE CONTRACTORS TOT. CONTRACT CONSTRUCTION	6 5 11	240, 147 134, 278 374, 425	224,238 4,883 229,120	14,295.15 311.27 14,606.42
2800 3600 3900 MFG-	CHEMICALS AND ALLIED PRODUCTS ELECTRICAL MACHINERY,EQUIPMENT AND SUPPLIES MISCELLANEOUS MANUFACTURING TOT. MANUFACTURING				
4200 4810 4830	MOTOR FREIGHT TRANS., WAREHOUSING, TRANS. SERVICES TELEPHONE AND TELEGRAPH COMMUNICATIONS RADIO AND TELEVISION BROADCASTING	17	47,560	47 , 560	3,031.93
4900 4920 TCU-	ELECTRIC WATER AND SANITARY SERVICE UTILITIES GAS UTILITIES TOT TRANSPORTATION COMMUNICATIONS AND UTILITIES	4	109,177	90,966	5,799.06
5090	TOT. TRANSPORTATION, COMMUNICATIONS AND UTILITIES MISCELLANEOUS WHOLESALERS	24	234, 175 173, 068	213,200	13,591.49
5092 WHSL	PETROLEUM AND PETROLEUM PRODUCTS Tot. Wholesale trade	3 7	330,855 503,923	135,531 171,184 306,715	8,640.09 10,912.99 19,553.08
5252 5300 5400 5600	FARM EQUIPMENT DEALERS GENERAL MERCHANDISE, EXCEPT DEPARTMENT STORES RETAIL FOOD STORES APPAREL AND ACCESSORY STORES	3 3	8,662 171,125	8,662 169,585	552.20 10,811.02
5800 5813	EATING AND DRINKING PLACES LIQUOR DISPENSERS - BY THE DRINK	3	44,532	44,532	2,838.91
5990 RETL	MISCELLANEOUS RETAILERS Tot. Retail trade	17 30	242,711 557,251	233,733 495,727	14,890.13 31,592.30
6000 FIRE	BANKS Tot. Finance, insurance and real estate				
7000 7200	HOTELS, MOTELS, TRAILER PARKS AND OTHER LODGING Personal Services	3	5,142	5,142	007.00
7300 8010	MISCELLANEOUS BUSINESS SERVICES Physicians, dentists and others	7	5,600	5,401	327.82 344.31
8900 8910	MISCELLANEOUS SERVICES Engineering and architectural services	12	8 , 986	8,986	572.88
SERV	TOT. SERVICES	26	58,229	50,282	3,205.49



#### TAXATION AND REVENUE DEPARTMENT STATE OF NEW MEXICO COMBINED REVENUE SYSTEM ANALYSIS OF GROSS RECEIPTS TAX BY STANDARD INDUSTRIAL CLASSIFICATION

PAGE 167 RUN DATE: 03/11/99 RUN NUMBER: 340.00

\* MONTHLY \* \* EDITED \*

LOCATION	:	08-206	BAYARD

SIC CODE		NO. TAX Returns	TOTAL REPORTED GROSS RECEIPTS	TAXABLE GROSS RECEIPTS	REPORTED TAX DUE
TOT-	TOTAL FOR ALL INDUSTRIES IN THIS LOCATION	103	1,744,728	1,299,499	82,832.77
TEL-	INTERSTATE TELECOMMUNICATIONS	12	16,824	16,823	714.96

REPORT NO	. 080	
-----------	-------	--

\* MONTHLY \*

\* EDITED \*

# BUSINESS ACTIVITY REPORTED IN FEBRUARY, 1999

### LOCATION : 08-305 SANTA CLARA

SIC CODE		NO. TAX Returns	TOTAL REPORTED GROSS RECEIPTS	TAXABLE GROSS RECEIPTS	REPORTED TAX DUE
1500 1700 CONS	GENERAL BUILDING CONTRACTORS SPECIAL TRADE CONTRACTORS TOT. CONTRACT CONSTRUCTION				
2800 3600 MFG-	CHEMICALS AND ALLIED PRODUCTS ELECTRICAL MACHINERY,EQUIPMENT AND SUPPLIES TOT. MANUFACTURING				
4200 4810 4900	MOTOR FREIGHT TRANS., WAREHOUSING, TRANS. SERVICES TELEPHONE AND TELEGRAPH COMMUNICATIONS ELECTRIC WATER AND SANITARY SERVICE UTILITIES GAS UTILITIES	9	22,420	17,261	1,100.40
4920 TCU-	TOT. TRANSPORTATION, COMMUNICATIONS AND UTILITIES	12	103,431	81,161	5,173.98
5300 5990 RETL	GENERAL MERCHANDISE, EXCEPT DEPARTMENT STORES MISCELLANEOUS RETAILERS TOT. RETAIL TRADE	5	4 , 559	1,937	122.73
7000 7200 7500 7500 7600 7900 8010 8900 SERV	HOTELS, MOTELS, TRAILER PARKS AND OTHER LODGING PERSONAL SERVICES MISCELLANEOUS BUSINESS SERVICES AUTOMOBILE RENTAL, REPAIR AND OTHER SERVICES MISCELLANEOUS REPAIR SERVICES AMUSEMENT AND RECREATION SERVICES PHYSICIANS, DENTISTS AND OTHERS MISCELLANEOUS SERVICES TOT. SERVICES	7 15	5,959 30,104	5,959 23,914	379.86 1,524.54
			,	20,014	1,024.04
тот-	TOTAL FOR ALL INDUSTRIES IN THIS LOCATION	39	147,378	115,094	7,336.52
TEL-	INTERSTATE TELECOMMUNICATIONS	6	2,858	2,858	121.46

#### TAXATION AND REVENUE DEPARTMENT STATE OF NEW MEXICO COMBINED REVENUE SYSTEM ANALYSIS OF GROSS RECEIPTS TAX BY STANDARD INDUSTRIAL CLASSIFICATION

\* MONTHLY \* \* EDITED \*

# BUSINESS ACTIVITY REPORTED IN FEBRUARY, 1999

SIC CODE		NO. TAX Returns	TOTAL REPORTED GROSS RECEIPTS	TAXABLE GROSS RECEIPTS	REPORTED TAX DUE
1020 MINE	COPPER TOT. MINING				
1500 1700 CONS	GENERAL BUILDING CONTRACTORS Special trade contractors Tot. Contract construction	7	181,418	181,383	11,563.20
2800 3600 MFG-	CHEMICALS AND ALLIED PRODUCTS Electrical Machinery,Equipment and supplies Tot. Manufacturing				,
4000 4810 4900 4920	RAILROAD TRANSPORTATION Telephone and telegraph communications Electric water and sanitary service utilities GAS utilities	7	11,001	11,001	701.30
TCU-	TOT. TRANSPORTATION, COMMUNICATIONS AND UTILITIES	10	431, 182	130,019	8,288.74
5080 5090 WHSL	MACHINERY, EQUIPMENT AND SUPPLIES MISCELLANEOUS WHOLESALERS TOT. WHOLESALE TRADE	5	19,353	19,353	1,233.77
5300 5400 5700	GENERAL MERCHANDISE, EXCEPT DEPARTMENT STORES RETAIL FOOD STORES FURNITURE, HOME FURNISHINGS AND APPLIANCE STORES				.,
5813 5990 RETL	LIQUOR DISPENSERS - BY THE DRINK MISCELLANEOUS RETAILERS TOT. RETAIL TRADE	8 15	7,514 81,304	7,514 80,626	478.15 5,139.03
7300 8900 SERV	MISCELLANEOUS BUSINESS SERVICES Miscellaneous services Tot. services	4 7 11	757 1,623 2,380	757 1,623 2,380	48.25 103.44 151.69
TOT-	TOTAL FOR ALL INDUSTRIES IN THIS LOCATION	52	905, 544	428 , 866	27 , 339 . 32
TEL-	INTERSTATE TELECOMMUNICATIONS	9	6,438	6,438	273.62

PAGE 169 RUN DATE: 03/11/99 RUN NUMBER: 340.00

### COMBINED REVENUE SYSTEM ANALYSIS OF GROSS RECEIPTS TAX BY STANDARD INDUSTRIAL CLASSIFICATION

\* MONTHLY \* \* EDITED \*

LOCATION	:	800-80	RMDR	GRANT	CNTY

SIC CODE		NO. TAX RETURNS	TOTAL REPORTED GROSS RECEIPTS	TAXABLE GROSS RECEIPTS	REPORTED TAX DUE
0100 0700 AGRI	AGRICULTURAL PRODUCTION AGRICULTURAL SERVICES TOT. AGRICULTURE				
1094 MINE	URANIUM TOT. MINING				
1500 1610 1620	GENERAL BUILDING CONTRACTORS HIGHWAY CONTRACTORS NON-BUILDING HEAVY CONTRACTORS, EXCEPT HIGHWAY	18	689,424	601,121	34,940.18
1700 CONS	SPECIAL TRADE CONTRACTORS TOT. CONTRACT CONSTRUCTION	17 38	523,098 2,747,307	269,945 2,405,852	15,690.57 139,840.15
2400 2800 3400 3600	LUMBER, WOOD AND PAPER PRODUCTS CHEMICALS AND ALLIED PRODUCTS PRIMARY METAL INDUST., FABRICATED METAL PRODUCTS ELECTRICAL MACHINERY,EQUIPMENT AND SUPPLIES				
3900 MFG-	MISCELLANEOUS MANUFACTURING Tot. Manufacturing	5 11	16,895 678,689	14,804 672,869	860.45 39,110.51
4100 4200 4500	LOCAL AND HIGHWAY PASSENGER TRANSPORTATION MOTOR FREIGHT TRANS., WAREHOUSING, TRANS. SERVICES AIR TRANSPORTATION	4	43,560	43,560	2,531.91
4810 4900 4920	TELEPHONE AND TELEGRAPH COMMUNICATIONS Electric water and sanitary service utilities GAS utilities	19 7	296,466 4,182,526	256,965 4,106,853	14,936.01 238,710.82
TCU-	TOT. TRANSPORTATION, COMMUNICATIONS AND UTILITIES	33	4,625,127	4,468,808	259,749.37
5090 5092 WHSL	MISCELLANEOUS WHOLESALERS Petroleum and Petroleum Products Tot. Wholesale trade	17	178,827	167,425	9,731.59
5200 5300 5310	BUILDING MATERIALS General Merchandise, except department stores Department stores	7	24,777	21,967	1,276.81
5400 5540 5600	RETAIL FOOD STORES GASOLINE SERVICE STATIONS APPAREL AND ACCESSORY STORES	6	87,698	35,210	2,046.59
5700 5800 5813 5990 RETL	FURNITURE, HOME FURNISHINGS AND APPLIANCE STORES EATING AND DRINKING PLACES LIQUOR DISPENSERS - BY THE DRINK MISCELLANEOUS RETAILERS TOT. RETAIL TRADE	9 5 59 91	122,499 21,893 825,484 1,102,214	116,904 16,767 679,846 890,556	6,795.04 974.59 39,506.65 51,754.18



PAGE 171 RUN DATE: 03/11/99 RUN NUMBER: 340.00

\* MONTHLY \* \* EDITED \*

LOCATION :	800-80	RMDR	GRANT	CNTY	
------------	--------	------	-------	------	--

SIC CODE		NO. TAX RETURNS	TOTAL REPORTED GROSS RECEIPTS	TAXABLE GROSS RECEIPTS	REPORTED TAX DUE
6510 FIRE	REAL EST. OPER-LESR-AGT., ETC., AND TITLE ABSTRACT Tot. Finance, insurance and real estate				
7000 7200 7300	HOTELS, MOTELS, TRAILER PARKS AND OTHER LODGING Personal services Miscellaneous business services	4 22	11,148 1,673,847	11,148 1,317,820	647.98 76,598.28
7391 7500 7600 7800	COMMERCIAL RESEARCH AND DEVELOPMENT LABORATORIES AUTOMOBILE RENTAL, REPAIR AND OTHER SERVICES MISCELLANEOUS REPAIR SERVICES MOTION PICTURE THEATERS AND PRODUCTION	8 3	65,760 6,342	57,262 5,034	3,328.37 292.61
7900 8010 8200	AMUSEMENT AND RECREATION SERVICES PHYSICIANS, DENTISTS AND OTHERS EDUCATIONAL SERVICES	5	2,644	2,153	125.14
8900 8910	MISCELLANEOUS SERVICES Engineering and Architectural Services	34	206,450	167,979	9,763.83
SERV	TOT. SERVICES	84	2,031,211	1,618,500	94,075.32
9999	NONCLASSIFIABLE ESTABLISHMENTS - (SERVICES)	3	4 , 009	3,849	223.74
тот-	TOTAL FOR ALL INDUSTRIES IN THIS LOCATION	282	11,486,726	10,260,515	596,383.01
TEL-	INTERSTATE TELECOMMUNICATIONS	12	74,622	74,620	3,171.35

#### TAXATION AND REVENUE DEPARTMENT STATE OF NEW MEXICO COMBINED REVENUE SYSTEM ANALYSIS OF GROSS RECEIPTS TAX BY STANDARD INDUSTRIAL CLASSIFICATION

PAGE 172 RUN DATE: 03/11/99 RUN NUMBER: 340.00

\* MONTHLY \* \* EDITED \*

#### BUSINESS ACTIVITY REPORTED IN FEBRUARY, 1999

LOCATION : 24-108 SANTA ROSA

SIC CODE		NO. TAX RETURNS	TOTAL REPORTED GROSS RECEIPTS	TAXABLE GROSS RECEIPTS	REPORTED TAX DUE
1389 Mine	OIL AND GAS FIELD SERVICES, EXCEPT DRILLING Tot. Mining				
1500 1700 CONS	GENERAL BUILDING CONTRACTORS Special trade contractors Tot. Contract construction	10 9 19	1,718,403 243,047 1,961,450	1,708,326 79,105 1,787,431	104,634.96 4,845.18 109,480.14
2700 3600 MFG-	PRINTING AND PUBLISHING Electrical Machinery,equipment and supplies Tot. Manufacturing				
4100 4200 4810 4830 4900	LOCAL AND HIGHWAY PASSENGER TRANSPORTATION MOTOR FREIGHT TRANS., WAREHOUSING, TRANS. SERVICES TELEPHONE AND TELEGRAPH COMMUNICATIONS RADIO AND TELEVISION BROADCASTING ELECTRIC WATER AND SANITARY SERVICE UTILITIES	16	95,447	92,574	5,670.19
TCU- 5040	TOT. TRANSPORTATION, COMMUNICATIONS AND UTILITIES GROCERIES AND RELATED PRODUCTS	21	224,842	218,715	13,384.14
5080 5090 5092 WHSL	MACHINERY, EQUIPMENT AND SUPPLIES MISCELLANEOUS WHOLESALERS PETROLEUM AND PETROLEUM PRODUCTS TOT. WHOLESALE TRADE	4 8	3,280 48,471	3,280 44,854	200.87 2,747.33
5300 5400	GENERAL MERCHANDISE, EXCEPT DEPARTMENT STORES RETAIL FOOD STORES	4	301,744	276, 188	16,916,50
5540 5599 5600	GASOLINE SERVICE STATIONS MISCELLANEOUS VEHICLE AND AUTO ACCESSORY DEALERS APPAREL AND ACCESSORY STORES	7 3	109,802 13,172	11,657 13,116	714.02
5800 5813 5990 RETL	EATING AND DRINKING PLACES Liquor dispensers - by the drink Miscellaneous retailers Tot. Retail trade	9 5 25 58	201,853 54,904 1,052,953 1,761,574	201,772 54,904 479,004 1,048,429	12,358.52 3,362.87 29,338.85 64,218.12
6000 6300 6510 FIRE	BANKS Insurance Agents, Carriers, Brokers and Services Real Est. Oper-lesr-Agt., Etc., and Title Abstract Tot. Finance, Insurance and Real Estate	5	17,972	14,614	895.13
7000 7200 7300 7500	HOTELS, MOTELS, TRAILER PARKS AND OTHER LODGING Personal Services Miscellaneous Business Services Automobile Rental, Repair and other Services	12 3 5	223,977 8,230 41,334	223,977 6,205 37,157	13,718.61 380.09 2,275.90

PAGE 173 RUN DATE: 03/11/99 RUN NUMBER: 340.00

\* MONTHLY \* \* EDITED \*

LOCATION	:	24-108	SANTA	ROSA

SIC CODE		NO. TAX Returns	TOTAL REPORTED Gross receipts	TAXABLE GROSS RECEIPTS	REPORTED TAX DUE
7600 7900 8010 8600 8900 SERV	MISCELLANEOUS REPAIR SERVICES AMUSEMENT AND RECREATION SERVICES PHYSICIANS, DENTISTS AND OTHERS NONPROFIT MEMBERSHIP ORGANIZATIONS MISCELLANEOUS SERVICES TOT. SERVICES	27 54	72,010 387,595	67, 503 372, 506	4,134.59 22,816.05
9999	NONCLASSIFIABLE ESTABLISHMENTS - (SERVICES)				
TOT-	TOTAL FOR ALL INDUSTRIES IN THIS LOCATION	171	4,481,743	3,557,144	217,862.75
TEL-	INTERSTATE TELECOMMUNICATIONS	8	5,777	5,777	245.51

REPORT N	0. C	8	0
----------	------	---	---

\* MONTHLY \* \* EDITED \*

### BUSINESS ACTIVITY REPORTED IN FEBRUARY, 1999

PAGE 174 RUN DATE: 03/11/99 RUN NUMBER: 340.00

1

LOCAT	LOCATION: 24-207 VAUGHN							
SIC CODE		NO. TAX RETURNS	TOTAL REPORTED GROSS RECEIPTS	TAXABLE GROSS RECEIPTS	REPORTED TAX DUE			
1500 1610 1700 CONS 3600 MFG-	GENERAL BUILDING CONTRACTORS HIGHWAY CONTRACTORS SPECIAL TRADE CONTRACTORS TOT. CONTRACT CONSTRUCTION ELECTRICAL MACHINERY,EQUIPMENT AND SUPPLIES TOT. MANUFACTURING	<b>4</b> 7	56 , 323 250 , 554	291 192,222	17.63 11,653.44			
4200 4810 4900 4920 TCU-	MOTOR FREIGHT TRANS., WAREHOUSING, TRANS. SERVICES TELEPHONE AND TELEGRAPH COMMUNICATIONS ELECTRIC WATER AND SANITARY SERVICE UTILITIES GAS UTILITIES TOT. TRANSPORTATION, COMMUNICATIONS AND UTILITIES	5	19,740 68,416	19,295 65,505	1,169.75 3,971.26			
5090 WHSL	MISCELLANEOUS WHOLESALERS TOT. WHOLESALE TRADE		,		-,			
5300 5400 5540 5599 5800 5920	GENERAL MERCHANDISE, EXCEPT DEPARTMENT STORES RETAIL FOOD STORES GASOLINE SERVICE STATIONS MISCELLANEOUS VEHICLE AND AUTO ACCESSORY DEALERS EATING AND DRINKING PLACES PACKAGE LIQUOR STORES	4	148,468	144,902	8,784.71			
5990 RETL	MISCELLANEOUS RETAILERS TOT. RETAIL TRADE	4 15	49,753 219,902	44,433 210,737	2,693.74 12,775.91			
6000 FIRE	BANKS Tot. Finance, insurance and real estate							
7000 7200 7300 7500 8900 SERV	HOTELS, MOTELS, TRAILER PARKS AND OTHER LODGING PERSONAL SERVICES MISCELLANEOUS BUSINESS SERVICES AUTOMOBILE RENTAL, REPAIR AND OTHER SERVICES MISCELLANEOUS SERVICES TOT. SERVICES	4 3 3 5 18	80,399 978 5,860 13,245 3,139 103,620	80,399 978 4,804 13,245 3,139 102,564	4,874.18 59.26 291.23 802.96 190.31 6,217.94			
тот-	TOTAL FOR ALL INDUSTRIES IN THIS LOCATION	52	664,198	574,046	34,801.56			
TEL-	INTERSTATE TELECOMMUNICATIONS	3	518	518	22.03			

#### TAXATION AND REVENUE DEPARTMENT STATE OF NEW MEXICO COMBINED REVENUE SYSTEM ANALYSIS OF GROSS RECEIPTS TAX BY STANDARD INDUSTRIAL CLASSIFICATION

\* MONTHLY \* \* EDITED \*

# BUSINESS ACTIVITY REPORTED IN FEBRUARY, 1999

#### LOCATION : 24-024 RMDR GUADALUPE CNTY

SIC CODE		NO. TAX Returns	TOTAL REPORTED GROSS RECEIPTS	TAXABLE GROSS RECEIPTS	REPORTED TAX DUE
1500 1610 1620 1700 CONS	GENERAL BUILDING CONTRACTORS HIGHWAY CONTRACTORS Non-Building Heavy Contractors, Except Highway Special Trade Contractors Tot. Contract Construction	3 6	43 , 230 94 , 04 1	6,870 42,681	369.26 2,294.11
48 10 4900 TCU-	TELEPHONE AND TELEGRAPH COMMUNICATIONS Electric water and sanitary service utilities Tot. Transportation, communications and utilities	9 3 12	37,204 72,046 109,251	36,595 67,859 104,454	1,966.98 3,647.39 5,614.37
5080 5090 Whsl	MACHINERY, EQUIPMENT AND SUPPLIES Miscellaneous Wholesalers Tot. Wholesale trade	4	1,764	1,553	83.49
5300 5400 5540 5813 5990 RETL	GENERAL MERCHANDISE, EXCEPT DEPARTMENT STORES RETAIL FOOD STORES GASOLINE SERVICE STATIONS LIQUOR DISPENSERS - BY THE DRINK MISCELLANEOUS RETAILERS TOT. RETAIL TRADE	3 6 12	13,098 2,619 28,649	13,098 2,619 25,420	704.05 140.77 1.366.35
7300 8060 8900 SERV	MISCELLANEOUS BUSINESS SERVICES Hospitals and other health services Miscellaneous services Tot. Services	5	13,625 21,810	13,625 21,226	732.34 1,140.88
TOT-	TOTAL FOR ALL INDUSTRIES IN THIS LOCATION	44	255,515	195,334	10,499.20
TEL-	INTERSTATE TELECOMMUNICATIONS	5	652	652	27.73

REPORT	NO.	080
--------	-----	-----

PAGE 176 RUN DATE: 03/11/99 RUN NUMBER: 340.00

\* MONTHLY \* \* EDITED \*

# BUSINESS ACTIVITY REPORTED IN FEBRUARY, 1999

# LOCATION : 31-109

ROY

SIC CODE		NO. TAX RETURNS	TOTAL REPORTED Gross receipts	TAXABLE GROSS RECEIPTS	REPORTED TAX DUE
3600 MFG- 4100 4810 TCU-	ELECTRICAL MACHINERY,EQUIPMENT AND SUPPLIES TOT. MANUFACTURING LOCAL AND HIGHWAY PASSENGER TRANSPORTATION TELEPHONE AND TELEGRAPH COMMUNICATIONS TOT. TRANSPORTATION, COMMUNICATIONS AND UTILITIES	7	23,497	23, 147	1,403.29
5300 5310 5400 5600	GENERAL MERCHANDISE, EXCEPT DEPARTMENT STORES DEPARTMENT STORES RETAIL FOOD STORES APPAREL AND ACCESSORY STORES	3	8 , 536 343 , 326	6,356 295,589	385.32 17,920.08
5800 5813 5920 5990 RETL	EATING AND DRINKING PLACES LIQUOR DISPENSERS - BY THE DRINK PACKAGE LIQUOR STORES MISCELLANEOUS RETAILERS TOT. RETAIL TRADE	8 22	34 , 205 396 , 0 12	34,023 344,884	2,062.54 20,908.48
6000 FIRE	BANKS Tot. Finance, insurance and real estate				
7300 8900 SERV	MISCELLANEOUS BUSINESS SERVICES Miscellaneous services Tot. services				
тот-	TOTAL FOR ALL INDUSTRIES IN THIS LOCATION	37	426, 37 1	374,625	22,711.54
TEL-	INTERSTATE TELECOMMUNICATIONS	4	596	596	25.32

REPORT	NO	080
NEF ON I		~~~~

\* MONTHLY \* \* EDITED \*

LOCATION	:	31-208	MOSQUERO
----------	---	--------	----------

SIC CODE		NO. TAX RETURNS	TOTAL REPORTED Gross receipts	TAXABLE GROSS RECEIPTS	REPORTED TAX DUE
1700 CONS	SPECIAL TRADE CONTRACTORS TOT. CONTRACT CONSTRUCTION				
48 10 TCU-	TELEPHONE AND TELEGRAPH COMMUNICATIONS TOT. TRANSPORTATION, COMMUNICATIONS AND UTILITIES	3 3	5,862 5,862	5,712 5,712	310.59 310.59
5813 5990 RETL	LIQUOR DISPENSERS - BY THE DRINK MISCELLANEOUS RETAILERS TOT. RETAIL TRADE				
65 10 F I RE	REAL EST. OPER-LESR-AGT., ETC., AND TITLE ABSTRACT Tot. Finance, insurance and real estate				
7300 7500 8100	MISCELLANEOUS BUSINESS SERVICES Automobile Rental, Repair and other services Legal Services				
8900 SERV	MISCELLANEOUS SERVICES Tot. Services	6	1,760	1,729	94.04
тот-	TOTAL FOR ALL INDUSTRIES IN THIS LOCATION	13	40,379	40, 198	2,185.77
TEL-	INTERSTATE TELECOMMUNICATIONS	3	39	39	1.65

#### TAXATION AND REVENUE DEPARTMENT STATE OF NEW MEXICO COMBINED REVENUE SYSTEM ANALYSIS OF GROSS RECEIPTS TAX BY STANDARD INDUSTRIAL CLASSIFICATION

PAGE 178 RUN DATE: 03/11/99 RUN NUMBER: 340.00

\* MONTHLY \* \* EDITED \*

L	OCATI	ON : 31-031 RMDR HARDING CNTY				
	IC ODE		NO. TAX RETURNS	TOTAL REPORTED GROSS RECEIPTS	TAXABLE GROSS RECEIPTS	REPORTED TAX DUE
	700 GR I	AGRICULTURAL SERVICES TOT. AGRICULTURE				
1	500 700 ONS	GENERAL BUILDING CONTRACTORS Special trade contractors Tot. Contract construction				
30	900 600 FG-	PETROLEUM REFINING AND RELATED INDUSTRIES Electrical Machinery,equipment and supplies Tot. Manufacturing	3	10,017	10,017	525.88
4	100 810	LOCAL AND HIGHWAY PASSENGER TRANSPORTATION Telephone and telegraph communications Electric water and sanitary service utilities	5	13, 120	12,872	675.80
	900 CU-	TOT. TRANSPORTATION, COMMUNICATIONS AND UTILITIES	9	50,846	50,474	2,649.89
50	070 090 HSL	HARDWARE, PLUMBING AND HEATING EQUIP. AND SUPPLIES MISCELLANEOUS WHOLESALERS TOT. WHOLESALE TRADE	4	51,859	2,820	148.05
5	600 990 ETL	APPAREL AND ACCESSORY STORES Miscellaneous retailers Tot. Retail Trade				
	510 IRE	REAL EST. OPER-LESR-AGT., ETC., AND TITLE ABSTRACT Tot. Finance, insurance and real estate				
89	300 900 ERV	MISCELLANEOUS BUSINESS SERVICES MISCELLANEOUS SERVICES Tot. Services	3 3 6	1,088 1,878 2,966	965 1,878 2,843	50.68 98.58 149.26
T	OT-	TOTAL FOR ALL INDUSTRIES IN THIS LOCATION	28	169 , 557	120,023	6,301.21
т	EL-	INTERSTATE TELECOMMUNICATIONS	3	206	206	8.75

TAXATION AND REVENUE DEPARTMENT STATE OF NEW MEXICO COMBINED REVENUE SYSTEM ANALYSIS OF GROSS RECEIPTS TAX BY STANDARD INDUSTRIAL CLASSIFICATION PAGE 179 RUN DATE: 03/11/99 RUN NUMBER: 340.00

\* MONTHLY \*

\* EDITED \*

LUCATION : 23-110 LURDSBURG	LOCATION	:	23-110	LORDSBURG
-----------------------------	----------	---	--------	-----------

SIC CODE		NO. TAX RETURNS	TOTAL REPORTED GROSS RECEIPTS	TAXABLE GROSS RECEIPTS	REPORTED TAX DUE
1500 1700 CONS	GENERAL BUILDING CONTRACTORS Special trade contractors Tot. Contract construction	7 3 10	100,769 256,690 357,459	100,769 256,690 357,459	6,235.09 15,882.67 22,117.76
2000 2700 2800 3600 3700 3900	FOOD AND KINDRED PRODUCTS, EXCEPT MEAT PRODUCTS PRINTING AND PUBLISHING CHEMICALS AND ALLIED PRODUCTS ELECTRICAL MACHINERY,EQUIPMENT AND SUPPLIES TRANSPORTATION EQUIPMENT MISCELLANEOUS MANUFACTURING	4	6,261	3,714	229.79
MFG- 4 100 4200 48 10 48 30	TOT. MANUFACTURING LOCAL AND HIGHWAY PASSENGER TRANSPORTATION MOTOR FREIGHT TRANS., WAREHOUSING, TRANS. SERVICES TELEPHONE AND TELEGRAPH COMMUNICATIONS RADIO AND TELEVISION BROADCASTING	10 12	12 , 373 122 , 552	9,174 79,429	567.64 4,914.69
4900 4920 TCU-	ELECTRIC WATER AND SANITARY SERVICE UTILITIES GAS UTILITIES TOT. TRANSPORTATION, COMMUNICATIONS AND UTILITIES	18	282,271	210,986	13,049.82
5080 5090 WHSL	MACHINERY, EQUIPMENT AND SUPPLIES Miscellaneous Wholesalers Tot. Wholesale trade	3 5 8	1,112 3,578 4,691	1,044 3,578 4,622	64.58 221.42 286.00
5200 5300 5400 5510 5540 5599	BUILDING MATERIALS GENERAL MERCHANDISE, EXCEPT DEPARTMENT STORES RETAIL FOOD STORES MOTOR VEHICLE DEALERS GASOLINE SERVICE STATIONS MISCELLANEOUS VEHICLE AND AUTO ACCESSORY DEALERS	3 4	52,458 6,623	43,998 6,623	2,722.38 409.80
5600 5800 5813 5910 5990	APPAREL AND ACCESSORY STORES Eating and drinking places Liquor dispensers - by the drink Drug and proprietary stores Miscellaneous retailers	5 29	142,467 74,587	142,467 42,610	8,815.16
RETL 6000 6100	TOT. RETAIL TRADE Banks Credit Agencies, except banks and S-and-L Assoc.	50	1,753,938	738,747	45,696.30
6510 FIRE	REAL EST. OPER-LESR-AGT., ETC., AND TITLE ABSTRACT TOT. FINANCE, INSURANCE AND REAL ESTATE	4	44,771	40,761	2,522.08



- \* MONTHLY \*
- \* EDITED \*

# BUSINESS ACTIVITY REPORTED IN FEBRUARY, 1999

#### LOCATION : 23-110 LORDSBURG

SIC CODE		NO. TAX RETURNS	TOTAL REPORTED Gross Receipts	TAXABLE GROSS RECEIPTS	REPORTED TAX DUE
7000 7200 7300 7500 7600 7900 8010 8060 8200	HOTELS, MOTELS, TRAILER PARKS AND OTHER LODGING PERSONAL SERVICES MISCELLANEOUS BUSINESS SERVICES AUTOMOBILE RENTAL, REPAIR AND OTHER SERVICES MISCELLANEOUS REPAIR SERVICES AMUSEMENT AND RECREATION SERVICES PHYSICIANS, DENTISTS AND OTHERS HOSPITALS AND OTHER HEALTH SERVICES EDUCATIONAL SERVICES	7 3 7	100,809 3,879 12,979	100,809 3,879 12,979	6,237.12 239.98 803.08
8900 8910	MISCELLANEOUS SERVICES Engineering and architectural services	18	561	561	34.70
SERV	TOT. SERVICES	44	207,310	203,635	12 , 599 . 44
TOT-	TOTAL FOR ALL INDUSTRIES IN THIS LOCATION	144	2,662,812	1,565,383	96,839.04
TEL-	INTERSTATE TELECOMMUNICATIONS	7	4,480	4,480	190.42

REPORT NO. ( * Mont * Edit	THLY * ANALYSIS OF	TAXATION AND REVENUE DEPARTMENT STATE OF NEW MEXICO COMBINED REVENUE SYSTEM ANALYSIS OF GROSS RECEIPTS TAX BY STANDARD INDUSTRIAL CLASSIFICATION			
		BUSINESS ACTIVITY REPORTED IN	FEBRUARY, 1999		
LOCATION	: 23-209 VIRDEN				
SIC CODE		NO. TAX RETURNS	TOTAL REPORTED GROSS RECEIPTS	TAXABLE GROSS RECEIPTS	REPORTED TAX DUE
	PECIAL TRADE CONTRACTORS DT. CONTRACT CONSTRUCTION				
4900 EL	AILROAD TRANSPORTATION Lectric water and sanitary serv DT. Transportation, communicati				
	ISCELLANEOUS RETAILERS DT. RETAIL TRADE	3 3	1,717 1,717	1,631 1,631	89.70 89.70
	ISCELLANEOUS SERVICES DT. SERVICES				
тот- то	DTAL FOR ALL INDUSTRIES IN THIS	LOCATION 9	78,428	78,341	4 , 308 . 77

2.60

TEL- INTERSTATE TELECOMMUNICATIONS 2 61 61

PAGE 182 RUN DATE: 03/11/99 RUN NUMBER: 340.00

\* MONTHLY \* \* EDITED \*

LOCAT	ION : 23-023 RMDR HIDALGO CNTY				
SIC CODE		NO. TAX RETURNS	TOTAL REPORTED GROSS RECEIPTS	TAXABLE GROSS RECEIPTS	REPORTED TAX DUE
1094 Mine	URANIUM TOT. MINING				
1500 1700 CONS	GENERAL BUILDING CONTRACTORS Special trade contractors Tot. Contract construction	8	4,539,799	4,111,125	220,972.96
2800 3900 MFG-	CHEMICALS AND ALLIED PRODUCTS MISCELLANEOUS MANUFACTURING TOT. MANUFACTURING				
4100 4810 4830 4900	LOCAL AND HIGHWAY PASSENGER TRANSPORTATION Telephone and telegraph communications Radio and television broadcasting Electric water and sanitary service utilities	4 12	19,109 15,943	19,109 14,324	1,027.10 769.91
4920 TCU-	GAS UTILITIES Tot. Transportation, communications and utilities	21	1,179,696	1, 162, 687	62,494.40
5080 5090 5092	MACHINERY, EQUIPMENT AND SUPPLIES Miscellaneous Wholesalers Petroleum and Petroleum Products	8	629,019	58,680	3,154.08
WHSL	TOT. WHOLESALE TRADE	12	1,597,527	76,768	4,126.27
5252 5300 5310 5400	FARM EQUIPMENT DEALERS GENERAL MERCHANDISE, EXCEPT DEPARTMENT STORES DEPARTMENT STORES RETAIL FOOD STORES	3	176,985	153, 304	8,240.08
5600 5800	APPAREL AND ACCESSORY STORES EATING AND DRINKING PLACES	3	6,958	6,958	374.02
5920 5990 Retl	PACKAGE LIQUOR STORES MISCELLANEOUS RETAILERS TOT. RETAIL TRADE	27 38	73,234 287,931	71,085 258,555	3,820.76 13,897.32
6510 FIRE	REAL EST. OPER-LESR-AGT., ETC., AND TITLE ABSTRACT Tot. Finance, insurance and real estate				
7000 7200 7300 7500	HOTELS, MOTELS, TRAILER PARKS AND OTHER LODGING PERSONAL SERVICES MISCELLANEOUS BUSINESS SERVICES AUTOMOBILE RENTAL, REPAIR AND OTHER SERVICES	10 4	17,583 1,277	17,583 1,277	945.10 68.63
8010 8900 SERV	PHYSICIANS, DENTIŠTS AND OTHERS Miscellaneous services Tot. services	10 29	1,342,770 1,511,426	96,370 262,507	5,179.90 14,109.79



#### TAXATION AND REVENUE DEPARTMENT STATE OF NEW MEXICO Combined Revenue System Analysis of Gross Receipts TAX by Standard Industrial Classification

PAGE 183 RUN DATE: 03/11/99 RUN NUMBER: 340.00

\* MONTHLY \* \* EDITED \*

# BUSINESS ACTIVITY REPORTED IN FEBRUARY, 1999

LOCAT	ION : 23-023 RMDR HIDALGO CNTY				
SIC CODE		NO. TAX Returns	TOTAL REPORTED GROSS RECEIPTS	TAXABLE GROSS RECEIPTS	REPORTED TAX DUE
9999	NONCLASSIFIABLE ESTABLISHMENTS - (SERVICES)				
TOT-	TOTAL FOR ALL INDUSTRIES IN THIS LOCATION	113	9,230,585	5,883,014	316,211.99
TEL-	INTERSTATE TELECOMMUNICATIONS	5	2,546	2,546	108.20

BUSINESS ACTIVITY REPORTED IN FEBRUARY, 1999

- \* MONTHLY \* \* EDITED \*

LOCATION : 06-111

HOBBS

LUCATI					
SIC CODE		NO. TAX RETURNS	TOTAL REPORTED GROSS RECEIPTS	TAXABLE GROSS RECEIPTS	REPORTED TAX DUE
1389 Mine	OIL AND GAS FIELD SERVICES, EXCEPT DRILLING Tot. Mining	34 34	2,738,301 2,738,301	2,550,804 2,550,804	153,048.27 153,048.27
1500 1610 1620	GENERAL BUILDING CONTRACTORS Highway contractors Non-building heavy contractors, except highway	29	1,951,786	1,931,734	115,904.07
1700 CONS	SPECIAL TRADE CONTRACTORS TOT. CONTRACT CONSTRUCTION	60 92	1,298,937 3,540,922	547,777 2,767,147	32 , 866 . 60 166 , 028 . 8 1
2300 2400 2700 2800 3200 3200 3500 3500 3600 3670 3700	APPAREL AND TEXTILE MILL PRODUCTS LUMBER, WOOD AND PAPER PRODUCTS PRINTING AND PUBLISHING CHEMICALS AND ALLIED PRODUCTS PETROLEUM REFINING AND RELATED INDUSTRIES STONE, CLAY, GLASS, AND CONCRETE PRODUCTS PRIMARY METAL INDUST., FABRICATED METAL PRODUCTS MACHINERY, EXCEPT ELECTRICAL ELECTRICAL MACHINERY, EQUIPMENT AND SUPPLIES ELECTRONIC COMPONENTS AND ACCESSORIES TRANSPORTATION EQUIPMENT	18	216 726	120.959	7 957 54
3900 MFG-	MISCELLANEOUS MANUFACTURING Tot. Manufacturing	18 35	316,726 779,996	120, 959 479, 330	7,257.54 28,759.85
4100 4200 4810 4830 4900	TELEPHONE AND TELEGRAPH COMMUNICATIONS RADIO AND TELEVISION BROADCASTING ELECTRIC WATER AND SANITARY SERVICE UTILITIES	4 10 25 3	274,381 984,726 701,784 71,985	138,751 970,978 650,669 61,416	8,325.08 58,251.69 39,040.15 3,684.99
4920 TCU-	GAS UTILITIES Tot. Transportation, communications and utilities	45	4,305,122	3 , 844 , 650	
5010 5020 5040 5060 5070 5080 5090 5092 WHSL	MOTOR VEHICLES AND AUTOMOTIVE EQUIPMENT DRUGS, CHEMICALS AND ALLIED PRODUCTS GROCERIES AND RELATED PRODUCTS ELECTRICAL GOODS AND HOUSEHOLD APPLIANCES HARDWARE, PLUMBING AND HEATING EQUIP. AND SUPPLIES MACHINERY, EQUIPMENT AND SUPPLIES MISCELLANEOUS WHOLESALERS PETROLEUM AND PETROLEUM PRODUCTS TOT. WHOLESALE TRADE	3 7 3 4 20 51 6 97	13,480 601,747 183,683 336,900 66,716 647,595 1,943,831 269,962 4,063,914	2,620 225,264 3,913 25,377 40,099 522,995 927,040 70,864 1,818,172	157.17 13,515.85 234.77 1,522.62 2,405.94 31,379.73 55,622.39 4,251.87 109,090.34
5200 5300	BUILDING MATERIALS General Merchandise, except department stores		81,613		



#### TAXATION AND REVENUE DEPARTMENT STATE OF NEW MEXICO COMBINED REVENUE SYSTEM ANALYSIS OF GROSS RECEIPTS TAX BY STANDARD INDUSTRIAL CLASSIFICATION

PAGE 185 RUN DATE: 03/11/99 RUN NUMBER: 340.00

\* MONTHLY \* \* EDITED \*

# BUSINESS ACTIVITY REPORTED IN FEBRUARY, 1999

LOCATION : 06-111 HOBBS

SIC CODE		NO. TAX RETURNS	TOTAL REPORTED GROSS RECEIPTS	TAXABLE GROSS RECEIPTS	REPORTED TAX DUE
5310	DEPARTMENT STORES	4	1,069,197	1.005.187	60,311.23
5400	RETAIL FOOD STORES	16	3,212,898	2,590,337	155,420.24
5510	MOTOR VEHICLE DEALERS	.4	368,777	1,005,187 2,590,337 316,892 42,356	19,013.51
5540	GASOLINE SERVICE STATIONS	5	51,615	42,356	2,541.38
5592	MOBILE HOME DEALERS				
5599	MISCELLANEOUS VEHICLE AND AUTO ACCESSORY DEALERS	10	1,028,177	566,861 458,071 238,927 1,297,448 57,974	34,011.66
5600	APPAREL AND ACCESSORY STORES	16	460,359	458,071	27,484.28
5700	FURNITURE, HOME FURNISHINGS AND APPLIANCE STORES	6	286,826	238,927	14,335.63
5800	EATING AND DRINKING PLACES	37	1,313,550	1,297,448	77,846.88
5813	LIQUOR DISPENSERS - BY THE DRINK	6	57,974	57,974	3,478.43
5910	DRUG AND PROPRIETARY STORES				
5920	PACKAGE LIQUOR STORES	6	968,972 6,493,932 16,529,419	855,607	
5990	MISCELLANEOUS RETAILERS	161	6,493,932	5,489,795 13,733,565	329,387.69
RETL	TOT. RETAIL TRADE	280	16,529,419	13,733,565	824,013.91
~~~~	BANKO	-	104 007	100 440	7 700 44
6000	BANKS	5	194,807	128,440	7,706.41
6100	CREDIT AGENCIES, EXCEPT BANKS AND S-AND-L ASSOC.				
6120 6200	SAVINGS AND LOAN ASSOCIATIONS SECUTY. AND COMDTY. BROKERS, DELRS., EXCGS., SERV.	4	45,534	45,534	2,732.05
6300	INSURANCE AGENTS, CARRIERS, BROKERS AND SERVICES	-	45,534	45,554	2,732.05
6510	REAL EST. OPER-LESR-AGT., ETC., AND TITLE ABSTRACT	22	192,567	151 719	9.102.73
FIRE	TOT. FINANCE, INSURANCE AND REAL ESTATE	35	480,257	151,712 353,278	21,196.69
TINE	TOT. THANCE, INSURANCE AND REAL LITATE		480,237	000,270	21,130.03
7000	HOTELS, MOTELS, TRAILER PARKS AND OTHER LODGING	13	519,304	126,475	7,588.49
7200	PERSONAL SERVICES	58	166,531	160,019	9,601,12
7300	MISCELLANEOUS BUSINESS SERVICES	29	166,531 2,914,121	160,019 1,921,545	115,292.70
7391	COMMERCIAL RESEARCH AND DEVELOPMENT LABORATORIES		_,,	.,	,
7500	AUTOMOBILE RENTAL, REPAIR AND OTHER SERVICES	58	652,293	573,543	34,412.61
7600	MISCELLANEOUS REPAIR SERVICES	41	400,035	352,628	21, 157.73
7800	MOTION PICTURE THEATERS AND PRODUCTION				-
7900	AMUSEMENT AND RECREATION SERVICES	5	44,594	44,320 758 448	2,659.21
8010	PHYSICIANS, DENTISTS AND OTHERS	23			45,506.89
8060	HOSPITALS AND OTHER HEALTH SERVICES	10	6,337,907 204,711	1,760,879 203,261	105,652.76
8100	LEGAL SERVICES	9	204,711	203,261	12,195.65
8200	EDUCATIONAL SERVICES	5	19,652	19,652	1,179.13
8600	NONPROFIT MEMBERSHIP ORGANIZATIONS				
8900	MISCELLANEOUS SERVICES	235	4,073,841	3,579,813	214,788.81
8910	ENGINEERING AND ARCHITECTURAL SERVICES	4	53,404	53,404	3,204.26
SERV	TOT. SERVICES	495	16,332,213	9,678,001	580,680.16
9999	NONCLASSIFIABLE ESTABLISHMENTS - (SERVICES)	3	25,733	21,914	1,314.86
		-	,,	,,	.,=

REPORT N	NO. (	080	)
----------	-------	-----	---

1

\* MONTHLY \* \* EDITED \*

LOCATION : 06-111 HOBBS				
SIC CODE	NO. TAX Returns	TOTAL REPORTED GROSS RECEIPTS	TAXABLE GROSS RECEIPTS	REPORTED TAX DUE
TOT- TOTAL FOR ALL INDUSTRIES IN THIS LOCATION	1,116	48,795,876	35,246,863	2,114,804.95
TEL- INTERSTATE TELECOMMUNICATIONS	12	78,205	78,205	3,323.73



#### TAXATION AND REVENUE DEPARTMENT STATE OF NEW MEXICO COMBINED REVENUE SYSTEM ANALYSIS OF GROSS RECEIPTS TAX BY STANDARD INDUSTRIAL CLASSIFICATION

PAGE 187 RUN DATE: 03/11/99

\* MONTHLY \*

\* EDITED \*

# BUSINESS ACTIVITY REPORTED IN FEBRUARY, 1999

# LOCATION : 06-157 HOBBS INDUSTRIAL PK

SIC	NO. TAX TOTAL REPORTE		REPORTED
CODE	Returns gross receipt		TAX DUE
CODE	RETURNS GROSS RECEIPT	S GROSS RECEIPTS	TAX

#### TAXATION AND REVENUE DEPARTMENT STATE OF NEW MEXICO Combined Revenue System Analysis of Gross Receipts TAX by Standard Industrial Classification

PAGE 188 RUN DATE: 03/11/99 RUN NUMBER: 340.00

\* MONTHLY \*

\* EDITED \*

#### BUSINESS ACTIVITY REPORTED IN FEBRUARY, 1999

LOCATION : 06-158 LOVINGTON INDUSTR PK

SIC	NO. TAX	TOTAL REPORTED	TAXABLE	REPORTED
CODE	RETURNS	Gross receipts	GROSS RECEIPTS	TAX DUE
CODE	RETURNS	GROSS RECEIPTS	GROSS RECEIPTS	TAX DUE

- 1700 SPECIAL TRADE CONTRACTORS CONS TOT. CONTRACT CONSTRUCTION
- 2900 PETROLEUM REFINING AND RELATED INDUSTRIES MFG- TOT. MANUFACTURING
- 4900 ELECTRIC WATER AND SANITARY SERVICE UTILITIES TCU- TOT. TRANSPORTATION, COMMUNICATIONS AND UTILITIES
- 5990 MISCELLANEOUS RETAILERS
- RETL TOT. RETAIL TRADE
- 8900 MISCELLANEOUS SERVICES SERV TOT. SERVICES

TOT- TOT	AL FOR ALL INDUST	RIES IN THIS LOCATION	6	363,582	314,506	16,511.58
----------	-------------------	-----------------------	---	---------	---------	-----------



#### TAXATION AND REVENUE DEPARTMENT STATE OF NEW MEXICO COMBINED REVENUE SYSTEM ANALYSIS OF GROSS RECEIPTS TAX BY STANDARD INDUSTRIAL CLASSIFICATION

PAGE 189 RUN DATE: 03/11/99 RUN NUMBER: 340.00

\* MONTHLY \* \* EDITED \*

LOCATI	ION : 08-210 EUNICE				
SIC CODE		NO. TAX RETURNS	TOTAL REPORTED GROSS RECEIPTS	TAXABLE GROSS RECEIPTS	REPORTED TAX DUE
0100 AGRI	AGRICULTURAL PRODUCTION TOT. AGRICULTURE				
1381 1389 MINE	OIL AND GAS WELL DRILLING OIL AND GAS FIELD SERVICES, EXCEPT DRILLING TOT. MINING	13	752,255	735,912	45,534.54
1500 1620 1700 CONS	GENERAL BUILDING CONTRACTORS Non-Building Heavy Contractors, Except Highway Special Trade Contractors Tot. Contract Construction	8	52,966	39,648	2,453.20
2800 3200 3600 MFG-	CHEMICALS AND ALLIED PRODUCTS STONE, CLAY, GLASS, AND CONCRETE PRODUCTS ELECTRICAL MACHINERY,EQUIPMENT AND SUPPLIES TOT. MANUFACTURING			,	-,
4200 4810 4900 4920	MOTOR FREIGHT TRANS., WAREHOUSING, TRANS. SERVICES TELEPHONE AND TELEGRAPH COMMUNICATIONS ELECTRIC WATER AND SANITARY SERVICE UTILITIES GAS UTILITIES	9	43,935	41,956	2,596.05
TCU-	TOT. TRANSPORTATION, COMMUNICATIONS AND UTILITIES	14	215,073	191,844	11,870.35
5040 5080 5090 5092 WHSL	GROCERIES AND RELATED PRODUCTS MACHINERY, EQUIPMENT AND SUPPLIES MISCELLANEOUS WHOLESALERS PETROLEUM AND PETROLEUM PRODUCTS TOT. WHOLESALE TRADE	7 11	4,766 87,302	349 23,017	21.57 1.424.14
5300	GENERAL MERCHANDISE, EXCEPT DEPARTMENT STORES		07,002	23,017	1,424.14
5400 5540 5599	RETAIL FOOD STORES GASOLINE SERVICE STATIONS MISCELLANEOUS VEHICLE AND AUTO ACCESSORY DEALERS	3	161,115	155,346	9,612.01
5800	EATING AND DRINKING PLACES	4	76,260	76,002	4,702.61
5990 RETL	MISCELLANEOUS RETAILERS Tot. Retail trade	14 26	70,995 412,262	69,435 378,358	4,296.28 23,410.88
6000 6510	BANKS REAL EST. OPER-LESR-AGT., ETC., AND TITLE ABSTRACT				
FIRE	TOT. FINANCE, INSURANCE AND REAL ESTATE	5	15,372	14,992	927.67
7200 7300 7500	PERSONAL SERVICES Miscellaneous business services Automobile Rental, repair and other services	5 5	95,105 23,674	94,990 23,674	5,877.49 1,464.80

#### TAXATION AND REVENUE DEPARTMENT STATE OF NEW MEXICO COMBINED REVENUE SYSTEM ANALYSIS OF GROSS RECEIPTS TAX BY STANDARD INDUSTRIAL CLASSIFICATION

PAGE 190 RUN DATE: 03/11/99 RUN NUMBER: 340.00

\* MONTHLY \*

\* EDITED \*

# BUSINESS ACTIVITY REPORTED IN FEBRUARY, 1999

LOCATION : 06-210 EUNICE

SIC CODE		NO. TAX RETURNS	TOTAL REPORTED Gross receipts	TAXABLE GROSS RECEIPTS	REPORTED TAX DUE
7600 8060 8900 SERV	MISCELLANEOUS REPAIR SERVICES Hospitals and other health services Miscellaneous services Tot. Services	22 37	39,386 185,285	36,358 172,640	2,249.63 10,682.10
TOT-	TOTAL FOR ALL INDUSTRIES IN THIS LOCATION	120	1,789,516	1,584,145	98,018.97
TEL-	INTERSTATE TELECOMMUNICATIONS	7	6,410	6,410	272.43



TAXATION AND REVENUE DEPARTMENT STATE OF NEW MEXICO Combined Revenue System Analysis of gross receipts tax by standard industrial classification PAGE 191 RUN DATE: 03/11/99 RUN NUMBER: 340.00

\* MONTHLY \* \* EDITED \*

# SIS OF GROSS RECEIPTS TAX BY STANDARD INDUSTRIAL CLASSIF

LOCATI	ON : 06-306 JAL				
SIC CODE		NO. TAX RETURNS	TOTAL REPORTED GROSS RECEIPTS	TAXABLE GROSS RECEIPTS	REPORTED TAX DUE
1389 Mine	OIL AND GAS FIELD SERVICES, EXCEPT DRILLING Tot. Mining				
1500 1700 CONS	GENERAL BUILDING CONTRACTORS Special trade contractors Tot. Contract construction	6	25,954	22,743	1,407.21
2700 2800 3600 MFG-	PRINTING AND PUBLISHING CHEMICALS AND ALLIED PRODUCTS ELECTRICAL MACHINERY,EQUIPMENT AND SUPPLIES TOT. MANUFACTURING				
4810 4900	TELEPHONE AND TELEGRAPH COMMUNICATIONS ELECTRIC WATER AND SANITARY SERVICE UTILITIES	13	34 , 049	32,695	2,022.98
4920 TCU-	GAS UTILITIES TOT. TRANSPORTATION, COMMUNICATIONS AND UTILITIES	18	183,412	139,345	8,621.94
5020 5080 5090 WHSL	DRUGS, CHEMICALS AND ALLIED PRODUCTS Machinery, equipment and supplies Miscellaneous wholesalers Tot. Wholesale trade	47	1,656 18,910	535 17,789	33.10 1,100.67
5300 5400 5540 5599	GENERAL MERCHANDISE, EXCEPT DEPARTMENT STORES Retail food stores Gasoline Service Stations Miscellaneous vehicle and auto accessory dealers	3 4	3,265 251,667	3,265 245,605	202.03 15,196.83
5813 5990 RETL	LIQUOR DISPENSERS - BY THE DRINK MISCELLANEOUS RETAILERS TOT. RETAIL TRADE	14 26	8,375 337,285	6,451 314,743	399.18 19,474.71
6000 6300 6510	BANKS INSURANCE AGENTS, CARRIERS, BROKERS AND SERVICES REAL EST. OPER-LESR-AGT., ETC., AND TITLE ABSTRACT	-			
FIRE	TOT. FINANCE, INSURANCE AND REAL ESTATE	6	17,297	16,428	1,016.51
7200 7300	PERSONAL SERVICES MISCELLANEOUS BUSINESS SERVICES	5 6	8,176 4,269	8,176 4,267	505.89 264.01
7500 7600 7900 8010	AUTOMOBILE RENTAL, REPAIR AND OTHER SERVICES MISCELLANEOUS REPAIR SERVICES Amusement and recreation services Physicians, dentists and others	4	21,956	17,947	1,110.45
8060 8900	HOSPITALS AND OTHER HEALTH SERVICES MISCELLANEOUS SERVICES	12	51,379	11,478	710.21

#### TAXATION AND REVENUE DEPARTMENT STATE OF NEW MEXICO COMBINED REVENUE SYSTEM ANALYSIS OF GROSS RECEIPTS TAX BY STANDARD INDUSTRIAL CLASSIFICATION

PAGE 192 RUN DATE: 03/11/99 RUN NUMBER: 340.00

\* MONTHLY \* \* EDITED \*

LOCATION : 06-306 JAL				
SIC CODE	NO. TAX RETURNS	TOTAL REPORTED GROSS RECEIPTS	TAXABLE GROSS RECEIPTS	REPORTED TAX DUE
SERV TOT. SERVICES	31	107 , 853	60,900	3,768.17
TOT- TOTAL FOR ALL INDUSTRIES IN THIS LOCATION	98	807,012	688,247	42,585.30
TEL- INTERSTATE TELECOMMUNICATIONS	9	998-	998-	42.43-

\* MONTHLY \* \* EDITED \*

LOCATION	:	06-405	LOVINGTON
----------	---	--------	-----------

SIC CODE		NO. TAX RETURNS	TOTAL REPORTED Gross receipts	TAXABLE GROSS RECEIPTS	REPORTED TAX DUE
0700 AGRI	AGRICULTURAL SERVICES Tot. Agriculture				
1381 1389 Mine	OIL AND GAS WELL DRILLING OIL AND GAS FIELD SERVICES, EXCEPT DRILLING Tot. Mining	19	297,895	278,827	17 , 078 . 15
1500 1610 1700	GENERAL BUILDING CONTRACTORS Highway contractors Special trade contractors	15	140,629	66,965	4,101.62
CONS	TOT. CONTRACT CONSTRUCTION	25	318,381	225,824	13,831.73
2000 2700 3200 3600 3700 3900 MFG-	FOOD AND KINDRED PRODUCTS, EXCEPT MEAT PRODUCTS PRINTING AND PUBLISHING STONE, CLAY, GLASS, AND CONCRETE PRODUCTS ELECTRICAL MACHINERY,EQUIPMENT AND SUPPLIES TRANSPORTATION EQUIPMENT MISCELLANEOUS MANUFACTURING TOT. MANUFACTURING				
4200 4810	MOTOR FREIGHT TRANS., WAREHOUSING, TRANS. SERVICES	4	262,569	150	7.50
4830 4900 4920	TELEPHONE AND TELEGRÁPH COMMUNICATIONS RADIO AND TELEVISION BROADCASTING ELECTRIC WATER AND SANITARY SERVICE UTILITIES GAS UTILITIES	18 4	165,778 91,223	152,803 83,195	9,359.20 5,095.71
TCU-	TOT. TRANSPORTATION, COMMUNICATIONS AND UTILITIES	30	1,010,716	670,466	41,064.37
5020 5040	DRUGS, CHEMICALS AND ALLIED PRODUCTS GROCERIES AND RELATED PRODUCTS				
5080 5090	MACHINERY, EQUIPMENT AND SUPPLIES MISCELLANEOUS WHOLESALERS	7 18	294,874 43,038	275,717 11,082	16,887.67
5092 WHSL	PETROLEUM AND PETROLEUM PRODUCTS Tot. Wholesale trade				678.79
		30	569,114	486,434	29,794.10
5200 5300 5310	BUILDING MATERIALS GENERAL MERCHANDISE, EXCEPT DEPARTMENT STORES DEPARTMENT STORES	4	151,675	149,229	9,140.27
5400 5540 5592 5599	RETAIL FOOD STORES GASOLINE SERVICE STATIONS MOBILE HOME DEALERS MISCELLANEOUS VEHICLE AND AUTO ACCESSORY DEALERS	6	1,372,463	1,250,438	76,589.35
5600 5700	APPAREL AND ACCESSORY STORES	4	63,371	63,371	3,881.46
5800	FURNITURE, HOME FÜRNISHINGS AND APPLIANCE STORES EATING AND DRINKING PLACES	13	244,236	239,961	14,697.64

#### TAXATION AND REVENUE DEPARTMENT STATE OF NEW MEXICO COMBINED REVENUE SYSTEM ANALYSIS OF GROSS RECEIPTS TAX BY STANDARD INDUSTRIAL CLASSIFICATION

\* MONTHLY \* \* EDITED \*

# BUSINESS ACTIVITY REPORTED IN FEBRUARY, 1999

LOCATION : 06-405 LOVINGTON

SIC CODE		NO. TAX RETURNS	TOTAL REPORTED Gross receipts	TAXABLE GROSS RECEIPTS	REPORTED TAX DUE
5920 5990 Retl	PACKAGE LIQUOR STORES Miscellaneous retailers Tot. Retail trade	43 79	254,311 2,366,221	172,651 2,120,349	10,574.90 129,871.40
6000 6100 6200 6510 FIRE	BANKS CREDIT AGENCIES, EXCEPT BANKS AND S-AND-L ASSOC. Secuty. And Comdty. Brokers, Delrs., Excgs., Serv. Real Est. Oper-lesr-Agt., Etc., and Title Abstract Tot. Finance, Insurance and Real Estate	6 11	37,661 79,180	34,636 73,686	2,121.48 4,513.27
7000 7200 7300 7500 7600	HOTELS, MOTELS, TRAILER PARKS AND OTHER LODGING Personal Services Miscellaneous Business Services Automobile Rental, Repair and other Services Miscellaneous Repair Services	4 14 15 7	10,917 62,337 36,641 105,697	10,917 52,750 34,100 76,033	668.64 3,230.94 2,088.65 4,657.02
8010 8060 8100 8200	PHYSICIANS, DENTISTS AND OTHERS Hospitals and other health services Legal Services Educational Services	6 15	81,740 94,996	81,510 94,996	4,992.45 5,818.49
8600 8900 SERV	NONPROFIT MEMBERSHIP ORGANIZATIONS MISCELLANEOUS SERVICES TOT. SERVICES	4 49 117	8,874 565,778 1,034,703	8,874 454,167 864,380	543.56 27,817.70 52,943.24
тот-	TOTAL FOR ALL INDUSTRIES IN THIS LOCATION	323	6 , 463 , 993	4,812,545	294,766.75
TEL-	INTERSTATE TELECOMMUNICATIONS	10	40,932	40,932	1,739.61

PAGE 194 RUN DATE: 03/11/99 RUN NUMBER: 340.00

PAGE 195 RUN DATE: 03/11/99 RUN NUMBER: 340.00

\* MONTHLY \* \* EDITED \*

LOCATION	:	06-500	TATUM
----------	---	--------	-------

SIC CODE		NO. TAX RETURNS	TOTAL REPORTED Gross receipts	TAXABLE GROSS RECEIPTS	REPORTED TAX DUE
0700 AGRI	AGRICULTURAL SERVICES Tot. Agriculture				
1389 Mine	OIL AND GAS FIELD SERVICES, EXCEPT DRILLING Tot. Mining	6 6	197,311 197,311	195,677 195,677	11,618.33 11,618.33
1610 1700 CONS	HIGHWAY CONTRACTORS SPECIAL TRADE CONTRACTORS TOT. CONTRACT CONSTRUCTION				
3400 3900 MFG-	PRIMARY METAL INDUST., FABRICATED METAL PRODUCTS MISCELLANEOUS MANUFACTURING TOT. MANUFACTURING	3	15,630	11,318	672.04
4200 4810 4900 4920	MOTOR FREIGHT TRANS., WAREHOUSING, TRANS. SERVICES TELEPHONE AND TELEGRAPH COMMUNICATIONS ELECTRIC WATER AND SANITARY SERVICE UTILITIES GAS UTILITIES	3	2,559	2,559	151.96
TCU-	TOT. TRANSPORTATION, COMMUNICATIONS AND UTILITIES	8	227 , 247 , 089 -	227,259,163-	13,493,512.82-
5080 5090 WHSL	MACHINERY, EQUIPMENT AND SUPPLIES MISCELLANEOUS WHOLESALERS TOT. WHOLESALE TRADE	4	16,225	9,858	585.29
5251 5300 5400 5800	HARDWARE STORES GENERAL MERCHANDISE, EXCEPT DEPARTMENT STORES RETAIL FOOD STORES EATING AND DRINKING PLACES	3	124,203	123,111	7,309.71
5990 RETL	MISCELLANEOUS RETAILERS Tot. Retail trade	5 13	788 188,076	788 184 , 207	46.81 10,937.28
6100 FIRE	CREDIT AGENCIES, EXCEPT BANKS AND S-AND-L ASSOC. Tot. Finance, insurance and real estate				
7000 7300 8900 SERV	HOTELS, MOTELS, TRAILER PARKS AND OTHER LODGING MISCELLANEOUS BUSINESS SERVICES MISCELLANEOUS SERVICES TOT. SERVICES	9 15	74,683 105,504	74,683 105,491	4,434.33 6,263.55
TOT-	TOTAL FOR ALL INDUSTRIES IN THIS LOCATION	54	226,715,555-	226,747,459-	13,463,130.35-
TEL-	INTERSTATE TELECOMMUNICATIONS	6	3,598	3,598	152.91

#### TAXATION AND REVENUE DEPARTMENT STATE OF NEW MEXICO COMBINED REVENUE SYSTEM ANALYSIS OF GROSS RECEIPTS TAX BY STANDARD INDUSTRIAL CLASSIFICATION

PAGE 196 RUN DATE: 03/11/99 RUN NUMBER: 340.00

- \* MONTHLY \*
- \* EDITED \*

# BUSINESS ACTIVITY REPORTED IN FEBRUARY, 1999

LOCATION : 06-006 RMDR LEA CNTY

SIC CODE		NO. TAX RETURNS	TOTAL REPORTED GROSS RECEIPTS	TAXABLE GROSS RECEIPTS	REPORTED TAX DUE
0100 AGRI	AGRICULTURAL PRODUCTION Tot. Agriculture				
1310 1381 1389 Mine	CRUDE PETROL., NATURAL GAS, NATURAL GAS LIQUIDS OIL AND GAS WELL DRILLING OIL AND GAS FIELD SERVICES, EXCEPT DRILLING TOT. MINING	45 48	2,042,349 2,255,640	1,918,531 2,129,196	100,722.93 111,782.84
1500 1610	GENERAL BUILDING CONTRACTORS HIGHWAY CONTRACTORS	7	384,119	384,119	20, 166.25
1620 1700 CONS	NON-BUILDING HEAVY CONTRACTORS, EXCEPT HIGHWAY Special trade contractors Tot. Contract construction	27 38	684,038 1,710,576	650,714 1,294,774	34,162.49 67,975.64
2800 2900 3500 3600	CHEMICALS AND ALLIED PRODUCTS PETROLEUM REFINING AND RELATED INDUSTRIES MACHINERY, EXCEPT ELECTRICAL ELECTRICAL MACHINERY,EQUIPMENT AND SUPPLIES	3	184,635	174,631	9, 168. 13
3900 MFG-	MISCELLANEOUS MANUFACTURING Tot. Manufacturing	9	454 , 678	181,224	9,514.26
4100 4200 4500 4600	LOCAL AND HIGHWAY PASSENGER TRANSPORTATION MOTOR FREIGHT TRANS., WAREHOUSING, TRANS. SERVICES AIR TRANSPORTATION PIPELINE TRANSPORTATION	8 4	1,026,651 40,835	831,781 15,486	43,668.49 813.00
4800 4810 4900 4920 TCU-	TELEPHONE AND TELEGRAPH COMMUNICATIONS ELECTRIC WATER AND SANITARY SERVICE UTILITIES GAS UTILITIES TOT. TRANSPORTATION, COMMUNICATIONS AND UTILITIES	18 7 3 44	195,893 5,503,634 865,312 7,685,055	187,585 5,404,630 479,936 6,972,147	9,848.23 283,743.07 25,196.62 366,037.73
5020 5040	DRUGS, CHEMICALS AND ALLIED PRODUCTS GROCERIES AND RELATED PRODUCTS		,,000,000	0,012,147	000,007.70
5080 5090 5092 WHSL	MACHINERY, EQUIPMENT AND SUPPLIES MISCELLANEOUS WHOLESALERS Petroleum and Petroleum products Tot. Wholesale trade	9 6 19	216,538 239,199 712,425	213,404 238,495 705,453	11,203.72 12,520.98 37,036.30
5252 5300 5310	FARM EQUIPMENT DEALERS General Merchandise, except department stores Department stores				
5400 5540 5599	RETAIL FOOD STORES GASOLINE SERVICE STATIONS MISCELLANEOUS VEHICLE AND AUTO ACCESSORY DEALERS	4	296,733	294,317	15,451.64

5600 APPAREL AND ACCESSORY STORES



#### TAXATION AND REVENUE DEPARTMENT STATE OF NEW MEXICO COMBINED REVENUE SYSTEM ANALYSIS OF GROSS RECEIPTS TAX BY STANDARD INDUSTRIAL CLASSIFICATION

PAGE 197 RUN DATE: 03/11/99 RUN NUMBER: 340.00

\* MONTHLY \* \* EDITED \*

LOCATION	:	06-006	RMDR	LEA	CNTY	
					<b>U</b>	

SIC CODE		NO. TAX RETURNS	TOTAL REPORTED GROSS RECEIPTS	TAXABLE GROSS RECEIPTS	REPORTED TAX DUE
5813 5990 RETL	LIQUOR DISPENSERS - BY THE DRINK Miscellaneous retailers Tot. Retail trade	3 48 62	72,480 561,684 963,411	70, 415 489, 236 874, 330	3,696.76 25,684.90 45,902.34
6100 6510 FIRE	CREDIT AGENCIES, EXCEPT BANKS AND S-AND-L ASSOC. Real est. Oper-lesr-Agt., etc., and title abstract Tot. Finance, insurance and real estate				
7200 7300 7500 7600 8010	PERSONAL SERVICES MISCELLANEOUS BUSINESS SERVICES AUTOMOBILE RENTAL, REPAIR AND OTHER SERVICES MISCELLANEOUS REPAIR SERVICES PHYSICIANS, DENTISTS AND OTHERS EDUCATIONAL SERVICES	3 6 4 7	3,005 574,841 17,177 14,955	3,005 298,828 15,859 14,510	157.77 15,688.49 832.59 761.79
8200 8900 8910	EDUCATIONAL SERVICES MISCELLANEOUS SERVICES Engineering and architectural services	71	1,188,444	1,046,607	54,946.89
SERV	TOT. SERVICES	95	1,874,435	1,454,822	76,378.25
TOT-	TOTAL FOR ALL INDUSTRIES IN THIS LOCATION	321	15,724,880	13,645,101	716,367.91
TEL-	INTERSTATE TELECOMMUNICATIONS	6	26,632	26,632	1,131.86

REPORT NO. 08	80	0	NO.	)RT	REPO
---------------	----	---	-----	-----	------

PAGE 198 RUN DATE: 03/11/99 RUN NUMBER: 340.00

1

\* MONTHLY \* \* EDITED \*

BUSINESS ACTIVITY REPORTED IN FEBRUARY, 1999

# LOCATION : 26-112 RUIDOSO

SIC CODE		NO. TAX RETURNS	TOTAL REPORTED GROSS RECEIPTS	TAXABLE GROSS RECEIPTS	REPORTED TAX DUE
1000 MINE	METAL MINING, EXCEPT COPPER, URANIUM, MOLYBDENUM Tot. Mining				
1500 1610 1620	GENERAL BUILDING CONTRACTORS Highway contractors Non-Building Heavy contractors, except Highway	47	815,775	673,976	46,757.12
1700	SPECIAL TRADE CONTRACTORS	36	482,679	77,690	5,389.76
CONS	TOT. CONTRACT CONSTRUCTION	86	1,859,192	1,232,404	85,498.02
2300 2400 2700 3200 3600	APPAREL AND TEXTILE MILL PRODUCTS LUMBER, WOOD AND PAPER PRODUCTS PRINTING AND PUBLISHING STONE, CLAY, GLASS, AND CONCRETE PRODUCTS ELECTRICAL MACHINERY,EQUIPMENT AND SUPPLIES	4	20,346	3,989	276.73
3700	TRANSPORTATION EQUIPMENT				
3900	MISCELLANEOUS MANUFACTURING	10	38,659	14.716	1,020.92
MFG-	TOT. MANUFACTURING	20	178,535	102,401	7,104.08
4100 4200 4810 4830 4900 4920	LOCAL AND HIGHWAY PASSENGER TRANSPORTATION MOTOR FREIGHT TRANS., WAREHOUSING, TRANS. SERVICES TELEPHONE AND TELEGRAPH COMMUNICATIONS RADIO AND TELEVISION BROADCASTING ELECTRIC WATER AND SANITARY SERVICE UTILITIES GAS UTILITIES	5 27 3	7,291 335,744 213,273	7,248 289,953 210,707	502.83 20,115.48 14,617.82
TCU-	TOT. TRANSPORTATION, COMMUNICATIONS AND UTILITIES	39	1,667,123	1,534,240	106,437.90
5010 5020 5040	MOTOR VEHICLES AND AUTOMOTIVE EQUIPMENT DRUGS, CHEMICALS AND ALLIED PRODUCTS CROCEDIES AND RELATED PRODUCTS	3	7 292	83	E 77
5040	GROCERIES AND RELATED PRODUCTS MACHINERY, EQUIPMENT AND SUPPLIES	3	7,292 8,587	8,587	5.77 595.73
5090	MISCELLANEOUS WHOLESALERS	14	22,886	10,061	698.02
5092	PETROLEUM AND PETROLEUM PRODUCTS	• •		,	000.01
WHSL	TOT. WHOLESALE TRADE	23	44,408	21,952	1,522.97
5200	BUILDING MATERIALS				
5300	GENERAL MERCHANDISE, EXCEPT DEPARTMENT STORES	11	41,286	39,587	2,746.35
5310	DEPARTMENT STORES	3	85,232	73,732	5,115.19
5400	RETAIL FOOD STORES	4	1,272,393	1,215,656	84,336.13
5540	GASOLINE SERVICE STATIONS		140 647	02 277	8 470 04
5599 5600	MISCELLANEOUS VEHICLE AND AUTO ACCESSORY DEALERS Apparel and accessory stores	4 10	142,517 122,998	93,377 118,865	6,478.04 8,246,22
5700	FURNITURE, HOME FURNISHINGS AND APPLIANCE STORES	6	1 18 , 643	107,302	8,248.22 7,444.04
5800	EATING AND DRINKING PLACES	29	903,889	897,144	62,239.33
3000		10	000,000		02,200.00



#### TAXATION AND REVENUE DEPARTMENT STATE OF NEW MEXICO COMBINED REVENUE SYSTEM ANALYSIS OF GROSS RECEIPTS TAX BY STANDARD INDUSTRIAL CLASSIFICATION

PAGE 199 RUN DATE: 03/11/99 RUN NUMBER: 340.00

-----

\* MONTHLY \* \* EDITED \*

LOCATION	:	26-112	RUIDOSO
----------	---	--------	---------

SIC CODE		NO. TAX RETURNS	TOTAL REPORTED Gross receipts	TAXABLE GROSS RECEIPTS	REPORTED TAX DUE
58 13 59 10 5920 5990 RETL	LIQUOR DISPENSERS - BY THE DRINK Drug and proprietary stores Package Liquor stores Miscellaneous retailers Tot. Retail trade	5 108 185	240,087 1,351,741 5,434,192	238,210 1,097,090 4,349,825	16,525.81 76,110.67 301,769.15
6000 6120 6200 6300 6510 6550 FIRE	BANKS SAVINGS AND LOAN ASSOCIATIONS SECUTY. AND COMDTY. BROKERS, DELRS., EXCGS., SERV. INSURANCE AGENTS, CARRIERS, BROKERS AND SERVICES REAL EST. OPER-LESR-AGT., ETC., AND TITLE ABSTRACT REAL ESTATE SUBDIVIDERS AND DEVELOPERS TOT. FINANCE, INSURANCE AND REAL ESTATE	3 5 4 33 50	53,963 215,281 131,258 321,137 1,107,790	14,654 51,652 75,254 195,135 443,341	1,016.61 3,583.37 5,220.74 13,537.50 30,756.77
7000 7200 7300 7500 7600 7900 8010	HOTELS, MOTELS, TRAILER PARKS AND OTHER LODGING PERSONAL SERVICES MISCELLANEOUS BUSINESS SERVICES Automobile Rental, Repair and other services Miscellaneous Repair Services Amusement and Recreation Services Physicians, Dentists and others	29 30 34 14 6 22	369,270 131,117 260,603 288,496 84,709 319,751	342,277 126,820 218,231 286,843 53,239 304,587	23,745.47 8,798.13 15,119.04 19,899.77 3,693.47 21,130.73
8060 8100 8200 8600 8900 SERV	HOSPITALS AND OTHER HEALTH SERVICES LEGAL SERVICES EDUCATIONAL SERVICES NONPROFIT MEMBERSHIP ORGANIZATIONS MISCELLANEOUS SERVICES TOT. SERVICES	9 9 4 96 259	319,889 45,070 33,802 465,325 2,355,485	319,043 45,070 33,802 314,944 2,082,310	22, 133.60 3, 126.77 2, 344.99 21, 849.25 144, 439.58
9 100 GOVT	FEDERAL GOVERNMENT - ALL OTHER Tot. Government				
TOT-	TOTAL FOR ALL INDUSTRIES IN THIS LOCATION	666	12,694,221	9 , 809 , 468	680,511.32
TEL-	INTERSTATE TELECOMMUNICATIONS	10	21,827	21,827	927.65

#### TAXATION AND REVENUE DEPARTMENT STATE OF NEW MEXICO COMBINED REVENUE SYSTEM ANALYSIS OF GROSS RECEIPTS TAX BY STANDARD INDUSTRIAL CLASSIFICATION

\* MONTHLY \* \* EDITED \*

SIC CODE		NO. TAX Returns	TOTAL REPORTED GROSS RECEIPTS	TAXABLE GROSS RECEIPTS	REPORTED TAX DUE
1381 MINE	OIL AND GAS WELL DRILLING Tot. Mining				
1500 1700 CONS	GENERAL BUILDING CONTRACTORS Special trade contractors Tot. Contract construction	7	123,800	120,927	7,180.06
3600 3900 MFG-	ELECTRICAL MACHINERY,EQUIPMENT AND SUPPLIES Miscellaneous manufacturing Tot. Manufacturing	3	25 , 329	10,865	645.10
4200 4810 4830	MOTOR FREIGHT TRANS., WAREHOUSING, TRANS. SERVICES Telephone and telegraph communications Radio and television broadcasting	14	38,624	35,790	2,125.02
4900 TCU-	ELECTRIC WATER AND SANITARY SERVICE UTILITIES TOT. TRANSPORTATION, COMMUNICATIONS AND UTILITIES	19	119,993	107,515	6,383.71
5040 5090 5092 WHSL	GROCERIES AND RELATED PRODUCTS MISCELLANEOUS WHOLESALERS Petroleum and Petroleum products Tot. Wholesale trade	5	94,315	80,711	4,792.20
5300 5310 5600 5700	GENERAL MERCHANDISE, EXCEPT DEPARTMENT STORES Department stores Apparel and accessory stores Furniture, home furnishings and appliance stores	4	22,441	22,009	1,306.80
5800 5990 RETL	EATING AND DRINKING PLACES MISCELLANEOUS RETAILERS TOT. RETAIL TRADE	4 19 32	10,547 316,832 355,453	10,547 218,685 256,874	626.21 12,984.41 15,251.90
65 10 FIRE	REAL EST. OPER-LESR-AGT., ETC., AND TITLE ABSTRACT Tot. Finance, insurance and real estate				
7000 7300 7600 8010 8100	HOTELS, MOTELS, TRAILER PARKS AND OTHER LODGING MISCELLANEOUS BUSINESS SERVICES MISCELLANEOUS REPAIR SERVICES PHYSICIANS, DENTISTS AND OTHERS LEGAL SERVICES	5 3	1,718 8,821	1,703 2,597	101.09 154.19
8200 8900 SERV	EDUCATIONAL SERVICES MISCELLANEOUS SERVICES TOT. SERVICES	17 30	22,689 46,417	18,811 35,635	1,116.88 2,115.80



#### TAXATION AND REVENUE DEPARTMENT STATE OF NEW MEXICO COMBINED REVENUE SYSTEM ANALYSIS OF GROSS RECEIPTS TAX BY STANDARD INDUSTRIAL CLASSIFICATION

PAGE 201 RUN DATE: 03/11/99 RUN NUMBER: 340.00

\* MONTHLY \* \* EDITED \*

LOCAT	ION : 26-211 CAPITAN				
SIC CODE		NO. TAX RETURNS	TOTAL REPORTED Gross Receipts	TAXABLE GROSS RECEIPTS	REPORTED TAX DUE
TOT-	TOTAL FOR ALL INDUSTRIES IN THIS LOCATION	99	769,816	614,965	36,513.54
TEL-	INTERSTATE TELECOMMUNICATIONS	8	2,436-	2,436-	103.52-

\* MONTHLY \* \* EDITED \*

# BUSINESS ACTIVITY REPORTED IN FEBRUARY, 1999

### LOCATION : 26-307 CARRIZOZO

SIC CODE		NO. TAX RETURNS	TOTAL REPORTED Gross receipts	TAXABLE GROSS RECEIPTS	REPORTED TAX DUE
1500 1610 CONS	GENERAL BUILDING CONTRACTORS Highway contractors Tot. Contract construction	4	46,731	400	23.50
3600 3900 MFG-	ELECTRICAL MACHINERY,EQUIPMENT AND SUPPLIES Miscellaneous manufacturing Tot. Manufacturing	6	9,422	1,807	106.14
4810 4830 4900	TELEPHONE AND TELEGRAPH COMMUNICATIONS Radio and television broadcasting Electric water and sanitary service utilities	15	5,352	5,352	314.43
TCU- 5040 5090	TOT. TRANSPORTATION, COMMUNICATIONS AND UTILITIES GROCERIES AND RELATED PRODUCTS MISCELLANEOUS WHOLESALERS	19	83,536	71,498	4,200.53
WHSL 5300 5400	TOT. WHOLESALE TRADE General Merchandise, except department stores Retail food stores	3	456 78 , 179	249 77 , 54 1	14.60 4.555.53
5540 5700 5800 5813	GASOLINE SERVICE STATIONS FURNITURE, HOME FURNISHINGS AND APPLIANCE STORES EATING AND DRINKING PLACES LIQUOR DISPENSERS - BY THE DRINK		,		.,
5990 RETL	MISCELLANEOUS RETAILERS TOT. RETAIL TRADE	12 20	53,496 183,019	50,773 142,013	2,981.85 8,342.20
6000 6510 FIRE	BANKS REAL EST. OPER-LESR-AGT., ETC., AND TITLE ABSTRACT TOT. FINANCE, INSURANCE AND REAL ESTATE	3	12,844	12,013	705.78
7200 7300 7500 7600	PERSONAL SERVICES Miscellaneous business services Automobile Rental, Repair and other services Miscellaneous Repair Services	4 4	1,635 1,314	1,635 824	96.04 48.39
8200 8900 SERV	EDUCATIONAL SERVICES Miscellaneous services Tot. Services	13 25	84,072 96,956	84,072 95,790	4,939.20 5,627.63
9393 GOVT	LOCAL GOVERNMENT - MUNICIPALITIES Tot. Government	4 4	19,729 19,729	19,729 19,729	1,159.10 1,159.10

#### TAXATION AND REVENUE DEPARTMENT STATE OF NEW MEXICO COMBINED REVENUE SYSTEM ANALYSIS OF GROSS RECEIPTS TAX BY STANDARD INDUSTRIAL CLASSIFICATION

\* MONTHLY \* \* EDITED \*

# BUSINESS ACTIVITY REPORTED IN FEBRUARY, 1999

LOCATION : 26-307 CARRIZOZO

SIC CODE		ND. TAX RETURNS	TOTAL REPORTED Gross receipts	TAXABLE GROSS RECEIPTS	REPORTED TAX DUE
TOT-	TOTAL FOR ALL INDUSTRIES IN THIS LOCATION	84	452,693	343,498	20,179.48
TEL-	INTERSTATE TELECOMMUNICATIONS	13	8,578	8,578	364.56

DED	ODT	NO	080
REP	URI	NO.	000

PAGE 204 RUN DATE: 03/11/99 RUN NUMBER: 340.00

\* MONTHLY \* \* EDITED \*

LOCATI	ON : 26-406 CORONA				
SIC CODE		NO. TAX RETURNS	TOTAL REPORTED GROSS RECEIPTS	TAXABLE GROSS RECEIPTS	REPORTED TAX DUE
3600 MFG-	ELECTRICAL MACHINERY,EQUIPMENT AND SUPPLIES Tot. Manufacturing				
4100 4810 4900	LOCAL AND HIGHWAY PASSENGER TRANSPORTATION Telephone and telegraph communications Electric water and sanitary service utilities	8	9,424	9,085	528.05
TCU-	TOT. TRANSPORTATION, COMMUNICATIONS AND UTILITIES	11	34,015	26,968	1,567.52
5300 5800 5990 RETL	GENERAL MERCHANDISE, EXCEPT DEPARTMENT STORES Eating and drinking places Miscellaneous retailers Tot. Retail trade	7 10	25,502 29,873	22,332 26,704	1,298.07 1,552.18
7200 7300 8010 8900 SERV	PERSONAL SERVICES MISCELLANEOUS BUSINESS SERVICES PHYSICIANS, DENTISTS AND OTHERS MISCELLANEOUS SERVICES TOT. SERVICES				
тот-	TOTAL FOR ALL INDUSTRIES IN THIS LOCATION	30	69,877	59,535	3,460.50
TEL-	INTERSTATE TELECOMMUNICATIONS	4	500	500	21.25



#### TAXATION AND REVENUE DEPARTMENT STATE OF NEW MEXICO COMBINED REVENUE SYSTEM ANALYSIS OF GROSS RECEIPTS TAX BY STANDARD INDUSTRIAL CLASSIFICATION

PAGE 205 03/11/99 RUN DATE: RUN NUMBER: 340.00

\* MONTHLY \* \* EDITED \*

#### BUSINESS ACTIVITY REPORTED IN FEBRUARY, 1999

LOCATI	ON : 26-501 RUIDOSO DOWNS				
SIC CODE		NO. TAX Returns	TOTAL REPORTED GROSS RECEIPTS	TAXABLE GROSS RECEIPTS	REPORTED TAX DUE
0700 Agri	AGRICULTURAL SERVICES TOT. AGRICULTURE				
1500 1700 CONS	GENERAL BUILDING CONTRACTORS SPECIAL TRADE CONTRACTORS TOT. CONTRACT CONSTRUCTION	6 6 12	113,868 29,410 143,278	112,568 20,349 132,917	6,683.73 1,208.21 7,891.94
2400 3600 3900	LUMBER, WOOD AND PAPER PRODUCTS Electrical Machinery, equipment and supplies Miscellaneous Manufacturing			0.007	404.07
MFG-	TOT. MANUFACTURING	11	69,296	2 , 207	131.07
4810 4830 4900	TELEPHONE AND TELEGRAPH COMMUNICATIONS Radio and television broadcasting Electric water and sanitary service utilities GAS utilities	17	65,728	59,638	3,541.02
4920 TCU-	TOT. TRANSPORTATION, COMMUNICATIONS AND UTILITIES	20	255,838	245,538	14,578.82
5040 5060 5080	GROCERIES AND RELATED PRODUCTS Electrical Goods and Household Appliances Machinery, Equipment and Supplies				
5090	MISCELLANEOUS WHOLESALERS	13	281,420	2,082	123.62
5092 WHSL	PETROLEUM AND PETROLEUM PRODUCTS Tot. Wholesale trade	18	399,623	86,448	5,132.88
5200 5300 5310 5510	BUILDING MATERIALS General Merchandise, except department stores Department stores Motor vehicle dealers	4	102 , 437	75,708	4,495.14
5600 5700 5800	APPAREL AND ACCESSORY STORES FURNITURE, HOME FURNISHINGS AND APPLIANCE STORES EATING AND DRINKING PLACES				
5990 RETL	MISCELLANEOUS RETAILERS TOT. RETAIL TRADE	22 34	3,618,866 4,028,489	3,274,125 3,485,784	194,401.16 206,968.46
6000 6100 6510 FIRE	BANKS CREDIT AGENCIES, EXCEPT BANKS AND S-AND-L ASSOC. REAL EST. OPER-LESR-AGT., ETC., AND TITLE ABSTRACT TOT. FINANCE, INSURANCE AND REAL ESTATE				
7000 7200 7300	HOTELS, MOTELS, TRAILER PARKS AND OTHER LODGING PERSONAL SERVICES MISCELLANEOUS BUSINESS SERVICES	8 6 8	77,043 16,392 11,960	75,054 16,392 6,285	4,456.33 973.25 373.19

\* MONTHLY \*

\* EDITED \*

# BUSINESS ACTIVITY REPORTED IN FEBRUARY, 1999

LOCATION : 26-501 RUIDOSO DOWNS

SIC CODE		NO. TAX RETURNS	TOTAL REPORTED Gross receipts	TAXABLE GROSS RECEIPTS	REPORTED TAX DUE
7500 7900 8010	AUTOMOBILE RENTAL, REPAIR AND OTHER SERVICES Amusement and recreation services Physicians. Dentists and others	0	1,427-	1,427-	84.73-
8900	MISCELLANEOUS SERVICES	17	100,844	82,719	4,911.46
8910 SERV	ENGINEERING AND ARCHITECTURAL SERVICES TOT. SERVICES	43	288,593	262,805	15,604.03
TOT-	TOTAL FOR ALL INDUSTRIES IN THIS LOCATION	142	5,200,949	4,230,843	251,206.33
TEL-	INTERSTATE TELECOMMUNICATIONS	7	4,645	4,645	197.40

#### TAXATION AND REVENUE DEPARTMENT STATE OF NEW MEXICO COMBINED REVENUE SYSTEM ANALYSIS OF GROSS RECEIPTS TAX BY STANDARD INDUSTRIAL CLASSIFICATION

PAGE 207 RUN DATE: 03/11/99 RUN NUMBER: 340.00

\* MONTHLY \*

\* EDITED \*

# BUSINESS ACTIVITY REPORTED IN FEBRUARY, 1999

LOCATION	:	26-026	RMDR	LINCOLN	CNTY
----------	---	--------	------	---------	------

SIC CODE		NO. TAX RETURNS	TOTAL REPORTED Gross receipts	TAXABLE GROSS RECEIPTS	REPORTED TAX DUE
0100 0700 AGRI	AGRICULTURAL PRODUCTION AGRICULTURAL SERVICES TOT. AGRICULTURE	5	12 , 339	6,739	345.35
1500 1610 1620	GENERAL BUILDING CONTRACTORS Highway contractors Non-Building Heavy contractors, except Highway	34	864,094	791,028	40,540.19
1700 CONS	SPECIAL TRADE CONTRACTORS TOT. CONTRACT CONSTRUCTION	23 63	407 , 988 1 , 450 <i>,</i> 420	330, 458 1, 294, 239	16,935.96 66,329.75
2400 3200 3600	LUMBER, WOOD AND PAPER PRODUCTS STONE, CLAY, GLASS, AND CONCRETE PRODUCTS ELECTRICAL MACHINERY,EQUIPMENT AND SUPPLIES				
3900 MFG-	MISCELLANEOUS MANUFACTURING TOT. MANUFACTURING	3 7	26,937 134,642	25,022 59,159	1,282.36 3,031.92
4100 4200	LOCAL AND HIGHWAY PASSENGER TRANSPORTATION MOTOR FREIGHT TRANS., WAREHOUSING, TRANS. SERVICES	4	41,675	41,675	2,135.86
4810 4830	TELEPHONE AND TELEGRAPH COMMUNICATIONS RADIO AND TELEVISION BROADCASTING	19	131,824	119,706	6,134.92
4900 4920	ELECTRIC WATER AND SANITARY SERVICE UTILITIES GAS UTILITIES	4	686 , 0 <b>66</b>	620, <b>66</b> 6	31,809.15
TCU-	TOT. TRANSPORTATION, COMMUNICATIONS AND UTILITIES	32	1,051,039	939,773	48,163.38
5020 5040 5080	DRUGS, CHEMICALS AND ALLIED PRODUCTS GROCERIES AND RELATED PRODUCTS MACHINERY, EQUIPMENT AND SUPPLIES				
5090 5092	MISCELLANÉOUS WHOLESALERS PETROLEUM AND PETROLEUM PRODUCTS	8	81,833	67,185	3,443.25
WHSL	TOT. WHOLESALE TRADE	12	88,988	71,424	3,660.50
5300 5310 5400 5540 5600	GENERAL MERCHANDISE, EXCEPT DEPARTMENT STORES DEPARTMENT STORES RETAIL FOOD STORES GASOLINE SERVICE STATIONS APPAREL AND ACCESSORY STORES	3	15,894	15,894	814.57
5700 5800 5813 5990 RETL	FURNITURE, HOME FURNISHINGS AND APPLIANCE STORES EATING AND DRINKING PLACES LIQUOR DISPENSERS - BY THE DRINK MISCELLANEOUS RETAILERS TOT. RETAIL TRADE	4 47 63	1,888,473 297,078 2,279,542	1,277,319 213,913 1,584,939	65,462.61 10,962.98 81,228.11
6300	INSURANCE AGENTS CARRIERS RECKERS AND SERVICES				

6300 INSURANCE AGENTS, CARRIERS, BROKERS AND SERVICES

#### TAXATION AND REVENUE DEPARTMENT STATE OF NEW MEXICO COMBINED REVENUE SYSTEM ANALYSIS OF GROSS RECEIPTS TAX BY STANDARD INDUSTRIAL CLASSIFICATION

\* MONTHLY \* \* EDITED \*

# BUSINESS ACTIVITY REPORTED IN FEBRUARY, 1999

LOCATION : 26-026 RMDR LINCOLN CNTY

SIC CODE		NO. TAX RETURNS	TOTAL REPORTED Gross receipts	TAXABLE GROSS RECEIPTS	REPORTED TAX DUE
6510 6550	REAL EST. OPER-LESR-AGT., ETC., AND TITLE ABSTRACT REAL ESTATE SUBDIVIDERS AND DEVELOPERS	10	91,821	85,346	4,374.01
FIRE	TOT. FINANCE, INSURANCE AND REAL ESTATE	13	103,597	97,123	4,977.54
7000 7200 7300	HOTELS, MOTELS, TRAILER PARKS AND OTHER LODGING PERSONAL SERVICES MISCELLANEOUS BUSINESS SERVICES	54	41,822 6,168 17,193	8,535 6,168 17,047	437.41 316.12 873.67
7500 7600 8010	AUTOMOBILE RENTAL, REPAIR AND OTHER SERVICES MISCELLANEOUS REPAIR SERVICES PHYSICIANS, DENTISTS AND OTHERS	9 3 3	37,734 8,550	33,850 4,424	1,734.81 226.74
8200 8600 8900	EDUCATIONAL SERVICES NONPROFIT MEMBERSHIP ORGANIZATIONS MISCELLANEOUS SERVICES	49	454,535	372, 132	19,071.76
8910 SERV	ENGINEERING AND ARCHITECTURAL SERVICES TOT. SERVICES	3 80	37,977 768,485	6,146 588,473	314.97 30,159.26
TOT-	TOTAL FOR ALL INDUSTRIES IN THIS LOCATION	275	5,889,052	4,641,870	237,895.81
TEL-	INTERSTATE TELECOMMUNICATIONS	10	4,653	4 , 653	197.74



#### TAXATION AND REVENUE DEPARTMENT STATE OF NEW MEXICO COMBINED REVENUE SYSTEM ANALYSIS OF GROSS RECEIPTS TAX BY STANDARD INDUSTRIAL CLASSIFICATION

PAGE 209 RUN DATE: 03/11/99 RUN NUMBER: 340.00

\* MONTHLY \* \* EDITED \*

#### BUSINESS ACTIVITY REPORTED IN FEBRUARY, 1999

LOCATION	:	32-032	LOS ALAMOS
	-		

SIC CODE		NO. TAX RETURNS	TOTAL REPORTED GROSS RECEIPTS	TAXABLE GROSS RECEIPTS	REPORTED TAX DUE
0700 AGRI	AGRICULTURAL SERVICES TOT. AGRICULTURE				
1500 1610 1620	GENERAL BUILDING CONTRACTORS HIGHWAY CONTRACTORS	34	1,679,111	1,175,925	71,290.45
1700	NON-BUILDING HEAVY CONTRACTORS, EXCEPT HIGHWAY Special trade contractors	47	1,586,386	676,216	40,994.89
CONS	TOT. CONTRACT CONSTRUCTION	85	3,422,138	1,964,743	119,111.80
2400 2700 2800 3200 3500	LUMBER, WOOD AND PAPER PRODUCTS PRINTING AND PUBLISHING CHEMICALS AND ALLIED PRODUCTS STONE, CLAY, GLASS, AND CONCRETE PRODUCTS MACHINERY, EXCEPT ELECTRICAL				
3600	ELECTRICAL MACHINERY, EQUIPMENT AND SUPPLIES	3	2,545	2,545	154.29
3670 3800	ELECTRONIC COMPONENTS AND ACCESSORIES PROF., SCIENTIF., OPTIC., OTHER PRECIS. INSTRUMTS.	5	0	0	0.00
3900	MISCELLANEOUS MANUFACTURING	13	1,686,530	3,999	242.41
MFG-	TOT. MANUFACTURING	31	2,336,737	316,271	19,173.95
4200 4500	MOTOR FREIGHT TRANS., WAREHOUSING, TRANS. SERVICES AIR TRANSPORTATION	3	16,194	1,003	60.83
4810	TELEPHONE AND TELEGRAPH COMMUNICATIONS	36	761,534	760,656	46,114.78
4830 4900 4920	RADIO AND TELEVISION BROADCASTING Electric water and sanitary service utilities GAS utilities	3	211,253	193,209	11,713.29
TCU-	TOT. TRANSPORTATION, COMMUNICATIONS AND UTILITIES	45	1,131,845	967,134	58,632.48
5010 5020 5040	MOTOR VEHICLES AND AUTOMOTIVE EQUIPMENT Drugs, chemicals and allied products groceries and related products				
5060	ELECTRICAL GOODS AND HOUSEHOLD APPLIANCES	4	596,642	16,266	986.16
5070	HARDWARE, PLUMBING AND HEATING EQUIP. AND SUPPLIES	3	397, 132	41, 110	2,492.27
5080	MACHINERY, EQUIPMENT AND SUPPLIES	5	11,836	2,604	157.84
5090	MISCELLANEOUS WHOLESALERS	24	946,339	190,991	11,578.84
5092 WHSL	PETROLEUM AND PETROLEUM PRODUCTS Tot. Wholesale trade	42	2,080,354	356,868	21,635.12
5300	GENERAL MERCHANDISE, EXCEPT DEPARTMENT STORES	6	228,874	76,215	4,620.55
5310 5400 5540	DEPARTMENT STORES RETAIL FOOD STORES GASOLINE SERVICE STATIONS MISCELLANEOUS VEHICLE AND AUTO ACCESSORY DEALERS	5	2,949,215	2,639,312	160,008.28

5599 MISCELLANEOUS VEHICLE AND AUTO ACCESSORY DEALERS

#### TAXATION AND REVENUE DEPARTMENT STATE OF NEW MEXICO COMBINED REVENUE SYSTEM ANALYSIS OF GROSS RECEIPTS TAX BY STANDARD INDUSTRIAL CLASSIFICATION

PAGE 210 RUN DATE: 03/11/99 RUN NUMBER: 340.00

shi

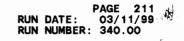
- \* MONTHLY \*
- \* EDITED \*

LOCATION	:	32-032	LOS	ALAMOS

SIC CODE		NO. TAX RETURNS	TOTAL REPORTED GROSS RECEIPTS	TAXABLE GROSS RECEIPTS	REPORTED TAX DUE
5600	APPAREL AND ACCESSORY STORES	3	62,885	62,885	3,812.38
5700 5800 5813 5920	FURNITURE, HOME FURNISHINGS AND APPLIANCE STORES Eating and drinking places Liquor dispensers - by the drink Package Liquor Stores	9	233, 191	233, 191	14,137.24
5990	MISCELLANEOUS RETAILERS	85	1,412,024	475,732	28,841.25
RETL	TOT. RETAIL TRADE	118	5,387,118	3,906,282	236,818.40
6000 6100 6200 6300 6510 6550 FIRE	BANKS CREDIT AGENCIES, EXCEPT BANKS AND S-AND-L ASSOC. SECUTY. AND COMDTY. BROKERS, DELRS., EXCGS., SERV. INSURANCE AGENTS, CARRIERS, BROKERS AND SERVICES REAL EST. OPER-LESR-AGT., ETC., AND TITLE ABSTRACT REAL ESTATE SUBDIVIDERS AND DEVELOPERS TOT. FINANCE, INSURANCE AND REAL ESTATE				
7000	HOTELS, MOTELS, TRAILER PARKS AND OTHER LODGING	4	129,151	129, 151	7,829.79
7200	PERSONAL SERVICES	48	147,417	125,362	7,580.81
7300	MISCELLANEOUS BUSINESS SERVICES	64	7,552,329	5,663,701	343,361.88
7391 7500	COMMERCIAL RESEARCH AND DEVELOPMENT LABORATORIES Automobile Rental, Repair and other services	9	193,896	184,883	44 400 07
7600	MISCELLANEOUS REPAIR SERVICES	<b>7</b>	117,777	25,772	11,182.87 1,562.39
7800	MOTION PICTURE THEATERS AND PRODUCTION	,	,	25,772	1,502.55
8010	PHYSICIANS, DENTISTS AND OTHERS	30	926,265	873.002	52.925.79
8060	HOSPITALS AND OTHER HEALTH SERVICES	12	246, 129	243,699	14.774.29
8 100	LEGAL SERVICES	7	74,273	73,908	4,480.69
8200	EDUCATIONAL SERVICES	9	94,474	94, 190	5,707.91
8600	NONPROFIT MEMBERSHIP ORGANIZATIONS	3	29,403	876	53.13
8900	MISCELLANEOUS SERVICES	146	23,475,902	9,854,073	597,395.28
8910	ENGINEERING AND ARCHITECTURAL SERVICES	17	4,970,978	4,103,372	248,725.97
SERV	TOT. SERVICES	360	38,377,926	21,618,951	1,310,552.69
9300 GOVT	LOCAL GOVERNMENT - COUNTIES TOT. GOVERNMENT				
тот-	TOTAL FOR ALL INDUSTRIES IN THIS LOCATION	713	56 , 742 , 366	30,620,992	1 , 856 , 298 . 59
TEL-	INTERSTATE TELECOMMUNICATIONS	17	413,106	413,103	17,556.88



#### TAXATION AND REVENUE DEPARTMENT STATE OF NEW MEXICO COMBINED REVENUE SYSTEM ANALYSIS OF GROSS RECEIPTS TAX BY STANDARD INDUSTRIAL CLASSIFICATION



\* MONTHLY \* \* EDITED \*

LOCATI	ION : 19-113 DEMING				
SIC CODE		NO. TAX RETURNS	TOTAL REPORTED Gross receipts	TAXABLE GROSS RECEIPTS	REPORTED TAX DUE
0700 Agri	AGRICULTURAL SERVICES TOT. AGRICULTURE				
1500 1620 1700 CONS	GENERAL BUILDING CONTRACTORS Non-Building Heavy Contractors, except Highway Special Trade Contractors Tot. Contract Construction	20 41	147,101 510,544	51,753 386,270	3,266.93 24,383.33
2000 2700 2800 3600 3700 3900	FOOD AND KINDRED PRODUCTS, EXCEPT MEAT PRODUCTS PRINTING AND PUBLISHING CHEMICALS AND ALLIED PRODUCTS ELECTRICAL MACHINERY, EQUIPMENT AND SUPPLIES TRANSPORTATION EQUIPMENT MISCELLANEOUS MANUFACTURING	3	130,839	99,922	6,307.60
MFG- 4100 4200 4810 4830 4900	TOT. MANUFACTURING LOCAL AND HIGHWAY PASSENGER TRANSPORTATION MOTOR FREIGHT TRANS., WAREHOUSING, TRANS. SERVICES TELEPHONE AND TELEGRAPH COMMUNICATIONS RADIO AND TELEVISION BROADCASTING ELECTRIC WATER AND SANITARY SERVICE UTILITIES	10 6 27	543,393 112,247 544,761	1 12 , 725 3 , 059 544 , 759	7,115.74 193.09 34,387.96
4920 TCU-	GAS UTILITIES TOT. TRANSPORTATION, COMMUNICATIONS AND UTILITIES	40	1,265,706	1,071,355	67,560.79
5010 5040 5080 5090 5092 WHSL	MOTOR VEHICLES AND AUTOMOTIVE EQUIPMENT GROCERIES AND RELATED PRODUCTS MACHINERY, EQUIPMENT AND SUPPLIES MISCELLANEOUS WHOLESALERS PETROLEUM AND PETROLEUM PRODUCTS TOT. WHOLESALE TRADE	3 4 16 27	61,500 893 50,580 187,051	56,724 878 38,835 135,891	3,580.70 55.43 2,451.48 8,578.11
5200 5251 5300 5310 5400 5510 5540 5599	BUILDING MATERIALS HARDWARE STORES GENERAL MERCHANDISE, EXCEPT DEPARTMENT STORES DEPARTMENT STORES RETAIL FOOD STORES MOTOR VEHICLE DEALERS GASOLINE SERVICE STATIONS MISCELLANEOUS VEHICLE AND AUTO ACCESSORY DEALERS	6 3 5 4 3	1,674,983 1,183,728 1,044,693 134,115 44,685	1,570,271 1,053,881 867,204 102,829 44,685	99,123.37 66,526.25 54,742.22 6,491.11 2,820.74
5600 5700 5800 5813	APPAREL AND ACCESSORY STORES FURNITURE, HOME FURNISHINGS AND APPLIANCE STORES EATING AND DRINKING PLACES LIQUOR DISPENSERS - BY THE DRINK	3 7 7 5	107,134 188,511 104,883 69,662	107 , 134 169 , 800 104 , 883 69 , 662	6,762.86 10,718.64 6,620.76 4,397.39

\* MONTHLY \* \* EDITED \*

# BUSINESS ACTIVITY REPORTED IN FEBRUARY, 1999

# LOCATION : 19-113 DEMING

SIC CODE		NO. TAX RETURNS	TOTAL REPORTED Gross receipts	TAXABLE GROSS RECEIPTS	REPORTED TAX DUE
5910 5990 RETL	DRUG AND PROPRIETARY STORES MISCELLANEOUS RETAILERS TOT. RETAIL TRADE	80 128	632,972 5,916,476	577,245 5,238,224	36,395.02 330,619.26
6000 6100 6200 6300	BANKS CREDIT AGENCIES, EXCEPT BANKS AND S-AND-L ASSOC. SECUTY. AND COMDTY. BROKERS, DELRS., EXCGS., SERV. INSURANCE AGENTS, CARRIERS, BROKERS AND SERVICES	4	6,164 21,252	4,689 21,252	296.00 1,341.51
6510 FIRE	REAL EST. OPER-LÉSR-AGT., ÉTC., AND TITLÉ ABSTRÀCT Tot. Finance, insurance and real estate	7 19	50,913 147,080	22 , 288 1 16 , 565	1,406.90 7,358.20
7000 7200 7500 7500 7600 8080 8080 8100 8200 8900 8900 8910 SERV	HOTELS, MOTELS, TRAILER PARKS AND OTHER LODGING PERSONAL SERVICES MISCELLANEOUS BUSINESS SERVICES AUTOMOBILE RENTAL, REPAIR AND OTHER SERVICES MISCELLANEOUS REPAIR SERVICES AMUSEMENT AND RECREATION SERVICES PHYSICIANS, DENTISTS AND OTHERS HOSPITALS AND OTHER HEALTH SERVICES LEGAL SERVICES EDUCATIONAL SERVICES MISCELLANEOUS SERVICES ENGINEERING AND ARCHITECTURAL SERVICES TOT. SERVICES	14 14 21 9 7 9 10 3 57 3 152	318,063 95,226 118,125 65,909 74,808 286,970 1,378,359 33,905 162,625 55,900 2,599,775	165,394 90,741 111,563 65,119 72,434 137,038 796,990 33,905 103,384 54,656 1,641,111	10,440.50 5,728.03 7,042.39 4,110.63 4,572.37 8,650.54 50,310.01 2,140.26 6,526.12 3,450.14 103,595.07
9393 Govt	LOCAL GOVERNMENT - MUNICIPALITIES Tot. Government				
тот-	TOTAL FOR ALL INDUSTRIES IN THIS LOCATION	420	11,563,661	9,067,065	572,246.34
TEL-	INTERSTATE TELECOMMUNICATIONS	17	87,852	87,851	3,733.65

#### TAXATION AND REVENUE DEPARTMENT STATE OF NEW MEXICO COMBINED REVENUE SYSTEM ANALYSIS OF GROSS RECEIPTS TAX BY STANDARD INDUSTRIAL CLASSIFICATION

PAGE 213 RUN DATE: 03/11/99 RUN NUMBER: 340.00

\* MONTHLY \* \* EDITED \*

LOCATION	:	19-155	DEMING	INDUSTRIAL	PK
----------	---	--------	--------	------------	----

SIC CODE		NO. TAX RETURNS	TOTAL REPORTED GROSS RECEIPTS	TAXABLE GROSS RECEIPTS	REPORTED TAX DUE
2000 2400 3600 MFG-	LÜMBER, WOOD AND PAPER PRÓDUCTS Electrical Machinery,Equipment and Supplies	4	4,652,774	74,471	4,235.52
4810 4900 TCU-	ELECTRIC WATER AND SANITARY SERVICE UTILITIES				
5040 WHSL					
7300 SERV					
тот-	TOTAL FOR ALL INDUSTRIES IN THIS LOCATION	8	5,665,920	321,111	18,263.16

#### TAXATION AND REVENUE DEPARTMENT STATE OF NEW MEXICO COMBINED REVENUE SYSTEM ANALYSIS OF GROSS RECEIPTS TAX BY STANDARD INDUSTRIAL CLASSIFICATION

PAGE 214 RUN DATE: 03/11/99 RUN NUMBER: 340.00

\* MONTHLY \*

\* EDITED \*

# BUSINESS ACTIVITY REPORTED IN FEBRUARY, 1999

# LOCATION : 19-212 COLUMBUS

SIC CODE		NO. TAX RETURNS	TOTAL REPORTED GROSS RECEIPTS	TAXABLE GROSS RECEIPTS	REPORTED TAX DUE
1000 MINE	METAL MINING, EXCEPT COPPER, URANIUM, MOLYBDENUM Tot. Mining				
1500 1700 CONS	GENERAL BUILDING CONTRACTORS Special trade contractors Tot. Contract construction	3	88,187	88,187	5,621.94
2800 3900 MFG-	CHEMICALS AND ALLIED PRODUCTS MISCELLANEOUS MANUFACTURING Tot. Manufacturing	3	6,316	6,316	402.65
48 10 4900 TCU-	TELEPHONE AND TELEGRAPH COMMUNICATIONS Electric water and sanitary service utilities Tot. Transportation, communications and utilities	5	33,724	28,240	1,800.27
5090 Whsl	MISCELLANEOUS WHOLESALERS Tot. Wholesale trade				
5300 5600 5800 5990 RETL	GENERAL MERCHANDISE, EXCEPT DEPARTMENT STORES APPAREL AND ACCESSORY STORES EATING AND DRINKING PLACES MISCELLANEOUS RETAILERS TOT. RETAIL TRADE	0 6 9	16,217- 31,979 20,151	16,217- 31,979 20,151	1,033.83- 2,038.52 1,284.46
6000 FIRE	BANKS TOT. FINANCE, INSURANCE AND REAL ESTATE				
7200 7300 7500 8900 SERV	PERSONAL SERVICES MISCELLANEOUS BUSINESS SERVICES Automobile Rental, Repair and other services Miscellaneous services Tot. Services	7 4 14	22,815 29,740 53,025	22,815 17,577 40,862	1,454.46 1,120.52 2,604.94
9999	NONCLASSIFIABLE ESTABLISHMENTS - (SERVICES)				
TOT-	TOTAL FOR ALL INDUSTRIES IN THIS LOCATION	39	230,836	184,467	11,759.62
TEL-	INTERSTATE TELECOMMUNICATIONS	4	2,416	2,416	102.69

\* MONTHLY \* \* EDITED \*

SIC CODE		NO. TAX RETURNS	TOTAL REPORTED GROSS RECEIPTS	TAXABLE GROSS RECEIPTS	REPORTED TAX DUE
0100 0700 AGRI	AGRICULTURAL PRODUCTION AGRICULTURAL SERVICES TOT. AGRICULTURE				
1500 1700 CONS	GENERAL BUILDING CONTRACTORS SPECIAL TRADE CONTRACTORS TOT. CONTRACT CONSTRUCTION	14 9 23	238,437 69,427 307,864	146,584 60,221 206,805	8,336.94 3,425.06 11,762.00
3500 3900 MFG-	MACHINERY, EXCEPT ELECTRICAL MISCELLANEOUS MANUFACTURING TOT. MANUFACTURING	3	10,960	4,565	259.62
4200 4810 4900 4920 TCU-	MOTOR FREIGHT TRANS., WAREHOUSING, TRANS. SERVICES TELEPHONE AND TELEGRAPH COMMUNICATIONS ELECTRIC WATER AND SANITARY SERVICE UTILITIES GAS UTILITIES TOT. TRANSPORTATION, COMMUNICATIONS AND UTILITIES	18 6 27	116,147 252,940 466,583	115,359 231,227 411,085	6,561.07 13,150.95 23,380.40
5080 5090 WHSL	MACHINERY, EQUIPMENT AND SUPPLIES MISCELLANEOUS WHOLESALERS TOT. WHOLESALE TRADE	5	311, 126	208,344	11,849.56
5300 5540 5599 5600 5813 5990 RETL	GENERAL MERCHANDISE, EXCEPT DEPARTMENT STORES GASOLINE SERVICE STATIONS MISCELLANEOUS VEHICLE AND AUTO ACCESSORY DEALERS APPAREL AND ACCESSORY STORES LIQUOR DISPENSERS - BY THE DRINK MISCELLANEOUS RETAILERS TOT. RETAIL TRADE	15 20	159 , 624 210 , 026	151,696 197,232	8,627.64 11,217.52
6510 FIRE	REAL EST. OPER-LESR-AGT., ETC., AND TITLE ABSTRACT TOT. FINANCE, INSURANCE AND REAL ESTATE				
7000 7200 7300 7500	HOTELS, MOTELS, TRAILER PARKS AND OTHER LODGING Personal Services Miscellaneous Business Services Automobile Rental, Repair and other Services	7	40,232	97, 109	5,523.09
7600 8900 SERV	MISCELLANEOUS REPAIR SERVICES Miscellaneous services Tot. Services	4 21 37	14,964 281,066 340,109	14,964 127,228 243,148	851.08 7,236.07 13,829.03

\* MONTHLY \* \* EDITED \*

BUSINESS ACTIVITY REPORTED IN FEBRUARY, 1999

LOCATION : 19-019 RMDR LUNA CNTY

SIC CODE		NO. TAX RETURNS	TOTAL REPORTED Gross receipts	TAXABLE GROSS RECEIPTS	REPORTED TAX DUE
TOT-	TOTAL FOR ALL INDUSTRIES IN THIS LOCATION	120	1,695,001	1,319,512	75,047.05
TEL-	INTERSTATE TELECOMMUNICATIONS	10	36,495	36,494	1,550.96

#### TAXATION AND REVENUE DEPARTMENT STATE OF NEW MEXICO COMBINED REVENUE SYSTEM ANALYSIS OF GROSS RECEIPTS TAX BY STANDARD INDUSTRIAL CLASSIFICATION

PAGE 217 RUN DATE: 03/11/99 RUN NUMBER: 340.00

\* MONTHLY \* \* EDITED \*

BUSINESS ACTIVITY REPORTED IN FEBRUARY, 1999

# LOCATION : 13-114 GALLUP

SIC CODE		NO. TAX Returns	TOTAL REPORTED GROSS RECEIPTS	TAXABLE GROSS RECEIPTS	REPORTED TAX DUE
1381 MINE	OIL AND GAS WELL DRILLING TOT. MINING				
1500 1610	GENERAL BUILDING CONTRACTORS HIGHWAY CONTRACTORS	30	1,394,787	1,251,183	77,416.97
1620	NON-BUILDING HEAVY CONTRACTORS, EXCEPT HIGHWAY				
1700	SPECIAL TRADE CONTRACTORS	34	807,850	609,047	37,684.85
CONS	TOT. CONTRACT CONSTRUCTION	67	2 , 266 , 954	1,872,281	115,847.41
2000	FOOD AND KINDRED PRODUCTS, EXCEPT MEAT PRODUCTS				
2300	APPAREL AND TEXTILE MILL PRODUCTS				
2700	PRINTING AND PUBLISHING	5	340,066	169,467	10,485,79
2800	CHEMICALS AND ALLIED PRODUCTS		•		
2900	PETROLEUM REFINING AND RELATED INDUSTRIES				
3200	STONE, CLAY, GLASS, AND CONCRETE PRODUCTS	4	182,631	46,874	2,900.32
3600	ELECTRICAL MACHINERY, EQUIPMENT AND SUPPLIES	·	,	,	2,000102
3700	TRANSPORTATION EQUIPMENT				
3900	MISCELLANEOUS MANUFACTURING	25	1,143,791	39,876	2.467.32
MFG-	TOT. MANUFACTURING	45	2,821,977	551,324	34, 113, 16
			2,021,077	501,024	34, 113.10
4100	LOCAL AND HIGHWAY PASSENGER TRANSPORTATION				
4200	MOTOR FREIGHT TRANS., WAREHOUSING, TRANS. SERVICES	9	46,075	25,702	1,590.33
4500	AIR TRANSPORTATION	•	40,010	20,702	1,000.00
4810	TELEPHONE AND TELEGRAPH COMMUNICATIONS	29	657,343	648,956	40, 154, 13
4830	RADIO AND TELEVISION BROADCASTING	4	151,465	128,353	7,941.87
4920	GAS UTILITIES	-	131,403	120,303	7,341.87
TCU-	TOT. TRANSPORTATION, COMMUNICATIONS AND UTILITIES	47	1,642,603	1,394,465	86,187.55
5010	MOTOR VEHICLES AND AUTOMOTIVE EQUIPMENT	5	7 12 , 897	210,573	13,029.20
5020	DRUGS, CHEMICALS AND ALLIED PRODUCTS				
5040	GROCERIES AND RELATED PRODUCTS				
5060	ELECTRICAL GOODS AND HOUSEHOLD APPLIANCES	4	174,119	114,238	7.068.51
5070	HARDWARE, PLUMBING AND HEATING EQUIP. AND SUPPLIES	5	19,020	0	0.00
5080	MACHINERY, EQUIPMENT AND SUPPLIES	5	23,435	5,187	320.93
5090	MISCELLANÉOUS WHOLESALERS	50	3,737,413	224, 106	13,866.56
5092	PETROLEUM AND PETROLEUM PRODUCTS		-,,		,
WHSL	TOT. WHOLESALE TRADE	75	5,123,285	564,882	34,952.07
5200	BUILDING MATERIALS				
5251	HARDWARE STORES				
5300	GENERAL MERCHANDISE, EXCEPT DEPARTMENT STORES	8	272,973	266,460	16,487,20
5310	DEPARTMENT STORES	° 4	1,584,053		
5400	RETAIL FOOD STORES	21		1,549,874	95,898.44
5400	RETAIL FOOD STURES	21	6,342,944	5,530,985	342,229.74

\* MONTHLY \* \* EDITED \*

#### EDITED +

# BUSINESS ACTIVITY REPORTED IN FEBRUARY, 1999

# LOCATION : 13-114 GALLUP

SIC CODE	·	NO. TAX RETURNS	TOTAL REPORTED Gross receipts	TAXABLE GROSS RECEIPTS	REPORTED TAX DUE
5510 5540 5592	MOTOR VEHICLE DEALERS GASOLINE SERVICE STATIONS MOBILE HOME DEALERS	3 11	1,029,242 562,275	878,667 228,777	54,367.52 14,155.56
5599 5600 5700	MISCELLANEOUS VEHICLE AND AUTO ACCESSORY DEALERS APPAREL AND ACCESSORY STORES FURNITURE, HOME FURNISHINGS AND APPLIANCE STORES	8 13 6	569,826 875,310	521,396 874,413	32,261.36 54,104.32
5800 5813 5910	EATING AND DRINKING PLACES LIQUOR DISPENSERS - BY THE DRINK DRUG AND PROPRIETARY STORES	35 8	364,309 1,681,881 427,198	335,343 1,665,396 426,382	20,749.35 103,046.36 26,382.42
5990 RETL	MISCELLANEOUS RETAILERS TOT. RETAIL TRADE	170 293	13,951,775 29,541,597	8,367,488 21,744,643	517,736.07 1,345,447.57
6000 6100 6120	BANKS CREDIT AGENCIES, EXCEPT BANKS AND S-AND-L ASSOC. Savings and loan associations	5	127,077	103,946	6,431.65
6200	SECUTY. AND COMDTY. BROKERS, DELRS., EXCGS., SERV.	_			
6300 6510	INSURANCE AGENTS, CARRIERS, BROKERS AND SERVICES	7 18	31,344 624,378	17,565 103,449	1,086.85
6700	REAL EST. OPER-LESR-AGT., ETC., AND TITLE ABSTRACT HOLDING AND OTHER INVESTMENT COMPANIES	10	624,378	103,449	6,400.93
FIRE	TOT. FINANCE, INSURANCE AND REAL ESTATE	34	845,098	240,866	14,903.57
7000	HOTELS, MOTELS, TRAILER PARKS AND OTHER LODGING	23	521,818	509,653	31,534,79
7200	PERSONAL SERVICES	41	586 895	558 025	34 527 81
7300	MISCELLANEOUS BUSINESS SERVICES	40	566,452 302,921 145,925	461,148 281,283 129,691	28,533.56
7500	AUTOMOBILE RENTAL, REPAIR AND OTHER SERVICES	15	302,921	281,283	17,404.37
7600	MISCELLANEOUS REPAIR SERVICES	19	145,925	129,691	8,024.62
7800	MISCELLANEOUS BUSINESS SERVICES AUTOMOBILE RENTAL, REPAIR AND OTHER SERVICES MISCELLANEOUS REPAIR SERVICES MOTION PICTURE THEATERS AND PRODUCTION AMUSEMENT AND RECREATION SERVICES PHYSICIANS, DENTISTS AND OTHERS HOSPITALS AND OTHER HEALTH SERVICES LEGAL SERVICES NONPROFIT MEMBERSHIP ORGANIZATIONS MISCELLANEOUS SERVICES ENGINEERING AND ACHTECTURAL SERVICES	-			
7900 8010	AMUSEMENT AND RECREATION SERVICES	6	133,149	57,550	3,560.88
8060	MOSDITALS AND OTHER HEALTH SERVICES	17 5	528, 152	525,352	32,506.17
8100	I FGAL SERVICES	12	152 020	039,885	39,592.90
8600	NONPROFIT MEMBERSHIP ORGANIZATIONS	3	14 060	14 060	9, 169.92 869.94
8900	MISCELLANEOUS SERVICES	106	3.007.635	57,550 525,352 639,885 148,201 14,060 383,919	23,753.95
8910	ENGINEERING AND ARCHITECTURAL SERVICES		-,,		20,700.00
SERV	TOT. SERVICES	290	6,769,687	3,872,841	239,631.04
9393 GOVT	LOCAL GOVERNMENT - MUNICIPALITIES Tot. Government				
9999	NONCLASSIFIABLE ESTABLISHMENTS - (SERVICES)				
TOT-	TOTAL FOR ALL INDUSTRIES IN THIS LOCATION	856	50,453,484	31, 118, 948	1,925,386.82
TEL-	INTERSTATE TELECOMMUNICATIONS	18	176,480	176,479	7,500.35



#### TAXATION AND REVENUE DEPARTMENT STATE OF NEW MEXICO COMBINED REVENUE SYSTEM ANALYSIS OF GROSS RECEIPTS TAX BY STANDARD INDUSTRIAL CLASSIFICATION

PAGE 219 RUN DATE: 03/11/99 RUN NUMBER: 340.00

\* MONTHLY \* \* EDITED \*

LOCAT	ON : 13-013 RMDR MCKINLEY CNTY				
SIC CODE		NO. TAX RETURNS	TOTAL REPORTED GROSS RECEIPTS	TAXABLE GROSS RECEIPTS	REPORTED TAX DUE
1200 1389 MINE	COAL OIL AND GAS FIELD SERVICES, EXCEPT DRILLING TOT. MINING				
1500 1610 1620	GENERAL BUILDING CONTRACTORS Highway contractors Non-Building Heavy contractors, except Highway	16	245, 195	244 , 495	13,752.83
1700 CONS	SPECIAL TRADE CONTRACTORS TOT. CONTRACT CONSTRUCTION	16 36	305,120 600,971	183,215 455,582	10,305.82 25,626.51
2300 2400 2900 3200	APPAREL AND TEXTILE MILL PRODUCTS Lumber, wood and paper products Petroleum Refining and Related Industries Stone, Clay, Glass, and concrete products	3	1,374,405	855,327	48,112.13
3600 3900 MFG-	ELECTRICAL MACHINERY EQUIPMENT AND SUPPLIES MISCELLANEOUS MANUFACTURING TOT. MANUFACTURING	11 20	345,462 1,752,975	27,610 909,264	1,553.05 51,146.11
4100 4200 4810 4830	LOCAL AND HIGHWAY PASSENGER TRANSPORTATION MOTOR FREIGHT TRANS., WAREHOUSING, TRANS. SERVICES TELEPHONE AND TELEGRAPH COMMUNICATIONS RADIO AND TELEVISION BROADCASTING	3 27	159, 103 526, 452	16 , 569 455 , 566	932.01 25,625.59
4900 4920 TCU-	ELECTRIC WATER AND SANITARY SERVICE UTILITIES GAS UTILITIES Tot. Transportation, communications and utilities	8 41	1,782,121 2,621,359	1,481,934 2,041,996	83,358.77 114,862.27
5040 5070 5080	GROCERIES AND RELATED PRODUCTS Hardware, plumbing and heating equip. And supplies Machinery, equipment and supplies				
5090 5092 WHSL	MISCIELLANEOUS WHOLESALERS PETROLEUM AND PETROLEUM PRODUCTS TOT. WHOLESALE TRADE	17 3 23	149,610 2,333,767 2,483,729	17,002 2,146,709 2,163,909	956 . 38 120 , 752 . 40 12 1 , 7 19 . 88
5300 5310	GENERAL MERCHANDISE, EXCEPT DEPARTMENT STORES Department stores	10	717,388	288,236	16,213.26
5400 5540 5599 5600	RETAIL FOOD STORES GASOLINE SERVICE STATIONS MISCELLANEOUS VEHICLE AND AUTO ACCESSORY DEALERS APPAREL AND ACCESSORY STORES	8 3	944 , 08 1 465 , 397	785,500 398,522	44,184.35 22,416.84
5700 5800 5813 5920	FURNITURE, HOME FURNISHINGS AND APPLIANCE STORES EATING AND DRINKING PLACES LIQUOR DISPENSERS - BY THE DRINK PACKAGE LIQUOR STORES	4	49,005	49 , 005	2,756.53

#### TAXATION AND REVENUE DEPARTMENT STATE OF NEW MEXICO COMBINED REVENUE SYSTEM ANALYSIS OF GROSS RECEIPTS TAX BY STANDARD INDUSTRIAL CLASSIFICATION

PAGE 220 RUN DATE: 03/11/99 RUN NUMBER: 340.00

\* MONTHLY \* \* EDITED \*

# BUSINESS ACTIVITY REPORTED IN FEBRUARY, 1999

#### LOCATION : 13-013 RMDR MCKINLEY CNTY

SIC CODE		NO. TAX RETURNS	TOTAL REPORTED Gross receipts	TAXABLE GROSS RECEIPTS	REPORTED Tax due
5990 RETL	MISCELLANEOUS RETAILERS Tot. Retail trade	71 104	19 , 406 , 44 1 22 , 555 , 580	19,078,835 21,529,235	1,073,179.23 1,211,014.28
6000 6510 FIRE	BANKS Real est. Oper-lesr-agt., etc., and title abstract Tot. Finance, insurance and real estate	6	25,097	23,989	1,349.37
7000 7200 7300	HOTELS, MOTELS, TRAILER PARKS AND OTHER LODGING Personal services Miscellaneous business services	4 3 12	88,633 173,009 80,698	0 164,578 80,698	0.00 9,257.52 4,539.27
7500 7600 7900 8200	AUTOMOBILE RENTAL, REPAIR AND OTHER SERVICES Miscellaneous Repair Services Amusement and Recreation Services Educational Services	10	114,870	110,007	6,187.88
8900 8910 SERV	MISCELLANEOUS SERVICES Engineering and architectural services Tot. Services	30 65	470,607 955,561	124,349 507.375	6,994.62 28,539.84
9393 GOVT	LOCAL GOVERNMENT - MUNICIPALITIES TOT. GOVERNMENT				20,000.04
тот-	TOTAL FOR ALL INDUSTRIES IN THIS LOCATION	299	33,541,431	28,232,162	1,588,053.90
TEL-	INTERSTATE TELECOMMUNICATIONS	17	98,679	98,679	4,193.86

#### TAXATION AND REVENUE DEPARTMENT STATE OF NEW MEXICO COMBINED REVENUE SYSTEM ANALYSIS OF GROSS RECEIPTS TAX BY STANDARD INDUSTRIAL CLASSIFICATION

PAGE 221 RUN DATE: 03/11/99 RUN NUMBER: 340.00

\* MONTHLY \* \* EDITED \*

LUCATION : 30-115 WAGON MOUNT	LOCATION	: 30-	115	WAGON	MOUND
-------------------------------	----------	-------	-----	-------	-------

SIC CODE		NO. TAX RETURNS	TOTAL REPORTED GROSS RECEIPTS	TAXABLE GROSS RECEIPTS	REPORTED TAX DUE
1700 CONS	SPECIAL TRADE CONTRACTORS TOT. CONTRACT CONSTRUCTION				
3900 MFG-	MISCELLANEOUS MANUFACTURING Tot. Manufacturing				
48 10 TCU-	TELEPHONE AND TELEGRAPH COMMUNICATIONS TOT. TRANSPORTATION, COMMUNICATIONS AND UTILITIES	7 7	19,660 19,660	12,666 12,666	775.82 775.82
5090 WHSL	MISCELLANEOUS WHOLESALERS Tot. Wholesale trade				
5300 5800 5990 RETL	GENERAL MERCHANDISE, EXCEPT DEPARTMENT STORES Eating and drinking places Miscellaneous retailers Tot. Retail trade	5	9,249	9,109	557.95
6000 FIRE	BANKS TOT. FINANCE, INSURANCE AND REAL ESTATE				
7300 8900 SERV	MISCELLANEOUS BUSINESS SERVICES MISCELLANEOUS SERVICES TOT. SERVICES	7	3,876	3,758	230.21
TOT-	TOTAL FOR ALL INDUSTRIES IN THIS LOCATION	24	56,055	42,384	2,596.05
TEL-	INTERSTATE TELECOMMUNICATIONS	5	525	525	22.30

# COMBINED REVENUE SYSTEM ANALYSIS OF GROSS RECEIPTS TAX BY STANDARD INDUSTRIAL CLASSIFICATION

\* MONTHLY \* \* EDITED \*

# BUSINESS ACTIVITY REPORTED IN FEBRUARY, 1999

LOCAT	ION : 30-030 RMDR MORA CNTY				
SIC CODE		NO. TAX RETURNS	TOTAL REPORTED GROSS RECEIPTS	TAXABLE GROSS RECEIPTS	REPORTED TAX DUE
0100 0700 AGRI	AGRICULTURAL PRODUCTION Agricultural services Tot. Agriculture				
1500 1610	GENERAL BUILDING CONTRACTORS HIGHWAY CONTRACTORS	10	162,025	129,341	7,275.44
1700 CONS	SPECIAL TRADE CONTRACTORS Tot. Contract Construction	17	209,158	176,474	9,926.68
2300 2400 3600 3900 MFG-	APPAREL AND TEXTILE MILL PRODUCTS Lumber, wood and paper products Electrical Machinery,equipment and supplies Miscellaneous Manufacturing Tot. Manufacturing	5 8	13,373 18,348	1,802 6,093	101.38 342.73
4 100 4200 48 10 4900 TCU-	LOCAL AND HIGHWAY PASSENGER TRANSPORTATION MOTOR FREIGHT TRANS., WAREHOUSING, TRANS. SERVICES TELEPHONE AND TELEGRAPH COMMUNICATIONS ELECTRIC WATER AND SANITARY SERVICE UTILITIES TOT. TRANSPORTATION, COMMUNICATIONS AND UTILITIES	13 5 21	89,773 146,478 241,101	71,862 124,981 201,693	4,042.22 7,030.20 11,345.25
5040 5070 5090 WHSL	GROCERIES AND RELATED PRODUCTS Hardware, plumbing and heating equip. And supplies Miscellaneous Wholesalers Tot. Wholesale trade	6 10	23,717 93,710	23,347 23,347	1,313.26 1,313.26
5300 5310	GENERAL MERCHANDISE, EXCEPT DEPARTMENT STORES DEPARTMENT STORES	3	6,451	6,451	362.88
5400 5540 5599 5600	RETAIL FOOD STORES GASOLINE SERVICE STATIONS MISCELLANEOUS VEHICLE AND AUTO ACCESSORY DEALERS APPAREL AND ACCESSORY STORES	5	276,267	233, 588	13,139.34
5800 5990 RETL	EATING AND DRINKING PLACES Miscellaneous retailers Tot. Retail trade	23 38	82,224 392,681	63,628 324,260	3,578.30 18,238.83
6510 6550 6700 FIRE	REAL EST. OPER-LESR-AGT., ETC., AND TITLE ABSTRACT REAL ESTATE SUBDIVIDERS AND DEVELOPERS Holding and other investment companies Tot. Finance, insurance and real estate	3	179,100	179,100	10,074.38
7000 7200	HOTELS, MOTELS, TRAILER PARKS AND OTHER LODGING PERSONAL SERVICES				

7200 PERSONAL SERVICES



#### TAXATION AND REVENUE DEPARTMENT STATE OF NEW MEXICO Combined Revenue System Analysis of Gross Receipts TAX by Standard Industrial Classification

PAGE 223 RUN DATE: 03/11/99 RUN NUMBER: 340.00

\* MONTHLY \* \* EDITED \*

TSIS OF GROSS RECEIPTS TAX BY STANDARD INDUSTRIAL CLASSIFIC

# BUSINESS ACTIVITY REPORTED IN FEBRUARY, 1999

LOCATION : 30-030 RMDR MORA CNTY

SIC CODE		NO. TAX RETURNS	TOTAL REPORTED GROSS RECEIPTS	TAXABLE GROSS RECEIPTS	REPORTED TAX DUE
7300 7500 7600	MISCELLANEOUS BUSINESS SERVICES Automobile Rental, Repair and other services Miscellaneous Repair Services	5 8	8,037 19,540	7,876 18,342	443.02 1,031.72
7900 8900 SERV	AMUSEMENT AND RECREATION SERVICES MISCELLANEOUS SERVICES Tot. Services	9 11 37	33,385 36,545 103,368	33,385 36,545 102,008	1,877.91 2,055.66 5,737.95
9999	NONCLASSIFIABLE ESTABLISHMENTS - (SERVICES)				
тот-	TOTAL FOR ALL INDUSTRIES IN THIS LOCATION	137	1,252,083	1,021,432	57,454.80
TEL-	INTERSTATE TELECOMMUNICATIONS	9	2 , 169	2,169	92.17

PAGE 224 RUN DATE: 03/11/99 RUN NUMBER: 340.00

\* MONTHLY \* \* EDITED \*

# BUSINESS ACTIVITY REPORTED IN FEBRUARY, 1999

# LOCATION : 15-116 ALAMOGORDO

SIC CODE		NO. TAX RETURNS	TOTAL REPORTED GROSS RECEIPTS	TAXABLE GROSS RECEIPTS	REPORTED TAX DUE
1500 1610 1620	GENERAL BUILDING CONTRACTORS Highway contractors Non-Building Heavy contractors, except Highway	60	3 , 508 , 709	3,232,171	199,990.59
1700	SPECIAL TRADE CONTRACTORS	49	1,399,769	276,660	17,118.33
CONS	TOT. CONTRACT CONSTRUCTION	113	5,278,183	3,759,737	
00113	TOT. CONTRACT CONSTRUCTION	115	5,276,165	3,139,131	232,633.74
2000 2010	FOOD AND KINDRED PRODUCTS, EXCEPT MEAT PRODUCTS Meat packing and other meat products				
2400	LUMBER, WOOD AND PAPER PRODUCTS	3	79,583	22,686	1,403.69
2700	PRINTING AND PUBLISHING	5	43,055	30,801	1,905,81
2800	CHEMICALS AND ALLIED PRODUCTS				•
3200	STONE, CLAY, GLASS, AND CONCRETE PRODUCTS				
3400	PRIMARY METAL INDUST., FABRICATED METAL PRODUCTS				
3600	ELECTRICAL MACHINERY, EQUIPMENT AND SUPPLIES	3	27,875	4,833	299.06
3700	TRANSPORTATION EQUIPMENT				
3900	MISCELLANEOUS MANUFACTURING	11	78,892	34,088	2,109.21
MFG-	TOT. MANUFACTURING	29	3,578,354	144,557	8,944.45
					•
4200	MOTOR FREIGHT TRANS., WAREHOUSING, TRANS. SERVICES	13	231,684	23,804	1,472.86
4600	PIPELINE TRANSPORTATION				
4810	TELEPHONE AND TELEGRAPH COMMUNICATIONS	28	689,413	684,596	42,359.36
4830	RADIO AND TELEVISION BROADCASTING	5	770,381	770,336	47,664.51
4900	ELECTRIC WATER AND SANITARY SERVICE UTILITIES				
4920	GAS UTILITIES				
TCU-	TOT. TRANSPORTATION, COMMUNICATIONS AND UTILITIES	50	3,116,050	2,237,573	138,449.82
5010	MOTOR VEHICLES AND AUTOMOTIVE EQUIPMENT				
5040	GROCERIES AND RELATED PRODUCTS	6	218,158	77,886	4,819.20
5060	ELECTRICAL GOODS AND HOUSEHOLD APPLIANCES	3	1,671,578	128,690	7,962.71
5070	HARDWARE, PLUMBING AND HEATING EQUIP. AND SUPPLIES				
5080	MACHINERY, EQUIPMENT AND SUPPLIES	5	35,128	34,608	2,141.39
5090	MISCELLANEOUS WHOLESALERS	35	941,995	309,916	19,176.05
5092	PETROLEUM AND PETROLEUM PRODUCTS				
WHSL	TOT. WHOLESALE TRADE	53	3,038,904	696,714	43,109.17
_					
5200	BUILDING MATERIALS	4	847,749	369,525	22,864.39
5251	HARDWARE STORES				
5300	GENERAL MERCHANDISE, EXCEPT DEPARTMENT STORES	7	218,367	216,434	13,391.83
5310	DEPARTMENT STORES	5	1,335,697	1,230,893	76, 161.48
5400	RETAIL FOOD STORES	12	3,964,692	3,494,938	216,249.25
5510	MOTOR VEHICLE DEALERS	3	208,414	177,010	10,952.51
5540	GASOLINE SERVICE STATIONS	3	420,561	146,033	9,035.77

\* MONTHLY \* \* EDITED \*

# BUSINESS ACTIVITY REPORTED IN FEBRUARY, 1999

# LOCATION : 15-116 ALAMOGORDO

SIC CODE		NO. TAX RETURNS	TOTAL REPORTED GROSS RECEIPTS	TAXABLE GROSS RECEIPTS	REPORTED TAX DUE
5599	MISCELLANEOUS VEHICLE AND AUTO ACCESSORY DEALERS	7	407,842	292,626	18.106.27
5600	APPAREL AND ACCESSORY STORES	22	307,919	300,416	18,588.23
5700	FURNITURE, HOME FURNISHINGS AND APPLIANCE STORES	6	183,834	145, 141	8,980.62
5800	EATING AND DRINKING PLACES	33	1,040,233	958,763	59,323.46
5813	LIQUOR DISPENSERS - BY THE DRINK	3	74,024	74,024	4,580.22
5910	DRUG AND PROPRIETARY STORES	U	14,024	74,024	4,000.22
5990	MISCELLANEOUS RETAILERS	141	6,863,097	6,337,525	392,092.49
RETL	TOT. RETAIL TRADE	249	16,632,547	14,237,079	880,877.41
REIL	IUI. RETAIL TRADE	243	10,032,347	14,207,073	880,877.41
6000	BANKS	6	1,261,944	214,500	13,272.19
6100	CREDIT AGENCIES, EXCEPT BANKS AND S-AND-L ASSOC.				
6120	SAVINGS AND LOAN ASSOCIATIONS	4	115,955	34,043 53,051	2,106.40
6200	SECUTY. AND COMDTY. BROKERS, DELRS., EXCGS., SERV.	4	53,051	53,051	3,282.53
6300	INSURANCE AGENTS, CARRIERS, BROKERS AND SERVICES				-
6510	REAL EST. OPER-LESR-AGT., ETC., AND TITLE ABSTRACT	13	211,594	202,720	12.543.31
6550	REAL ESTATE SUBDIVIDERS AND DEVELOPERS		,,	,	
6700	HOLDING AND OTHER INVESTMENT COMPANIES				
FIRE	TOT. FINANCE, INSURANCE AND REAL ESTATE	34	1,749,848	575,309	35,597.29
		•••	.,,		
7000	HOTELS, MOTELS, TRAILER PARKS AND OTHER LODGING	15	281,719	199,938	12.371.19
7200	PERSONAL SERVICES	81	410,366	390,805	24.181.08
7300	MISCELLANEOUS BUSINESS SERVICES	78	447,055	390 865	24 184 72
7391	COMMERCIAL RESEARCH AND DEVELOPMENT LABORATORIES	, e	5,029	10,837- 158,851 110,976	670.51-
7500	AUTOMOBILE RENTAL, REPAIR AND OTHER SERVICES	23	176,750	158,851	9,828.90
7600	MISCELLANEOUS REPAIR SERVICES	10	160,784	110,976	6,866.67
7800	MOTION PICTURE THEATERS AND PRODUCTION		100,704	110,070	0,000.07
7900	AMUSEMENT AND RECREATION SERVICES				
8010	PHYSICIANS. DENTISTS AND OTHERS	36	756,004	726,518	44,953.28
8060	HOSPITALS AND OTHER HEALTH SERVICES	25	773,582	729,984	45, 167.79
8100	LEGAL SERVICES	17	146,869	132,788	8,216.25
8200	EDUCATIONAL SERVICES		140,000	102,700	0,210.20
8600	NONPROFIT MEMBERSHIP ORGANIZATIONS	4	74,518	70,036	4,333.51
8900	MISCELLANEOUS SERVICES	103	1,439,732	1,091,731	67,550.85
	ENGINEERING AND ARCHITECTURAL SERVICES	3	87.055	86,945	5,379.74
8910		406		4, 171, 952	
SERV	TOT. SERVICES	406	4,852,814	4,1/1,952	250, 139.55
	· · · · · · · · · · · · · · · · · · ·				
9999	NONCLASSIFIABLE ESTABLISHMENTS - (SERVICES)	4	53,856	53,856	3,332.33
TOT-	TOTAL FOR ALL INDUSTRIES IN THIS LOCATION	938	38,300,556	25,876,778	1,601,083.76
			,		
TEL-	INTERSTATE TELECOMMUNICATIONS	17	297,396	297 , 392	12,639.14

\* MONTHLY \* \* EDITED \*

# BUSINESS ACTIVITY REPORTED IN FEBRUARY, 1999

# LOCATION : 15-153 SNOW CANYON

TOTAL REPORTED	TAXABLE	REPORTED
GROSS RECEIPTS	GROSS RECEIPTS	TAX DUE

PAGE 227 RUN DATE: 03/11/99 RUN NUMBER: 340.00

\* MONTHLY \* \* EDITED \*

# BUSINESS ACTIVITY REPORTED IN FEBRUARY, 1999

LOCATION	:	15-213	CLOUDCROFT

SIC CODE		NO. TAX RETURNS	TOTAL REPORTED GROSS RECEIPTS	TAXABLE GROSS RECEIPTS	REPORTED TAX DUE
0700 AGRI	AGRICULTURAL SERVICES TOT. AGRICULTURE				
1500 1700 CONS	GENERAL BUILDING CONTRACTORS Special trade contractors Tot. Contract construction	8 5 13	117,358 21,716 139,074	101,981 9,888 111,869	6,310.07 611.85 6,921.92
3600 MFG-	ELECTRICAL MACHINERY,EQUIPMENT AND SUPPLIES Tot. Manufacturing				
48 10 48 30 49 00 TCU-	TELEPHONE AND TELEGRAPH COMMUNICATIONS Radio and television broadcasting Electric water and sanitary service utilities Tot. Transportation, communications and utilities	16	107,305	95, 132	5,886.31
5040 5070 5090 WHSL	GROCERIES AND RELATED PRODUCTS Hardware, plumbing and heating equip. And supplies Miscellaneous wholesalers Tot. Wholesale trade	5 8	1,353 3,453	1,353 3,453	83.73 213.65
5300 5310	GENERAL MERCHANDISE, EXCEPT DEPARTMENT STORES Department stores	3	5,357	5,357	331.44
5400 5600 5800	RETAIL FOOD STORES APPAREL AND ACCESSORY STORES EATING AND DRINKING PLACES	3	85,422	85,346	5,280.81
5990 RETL	MISCELLANEOUS RETAILERS TOT. RETAIL TRADE	29 39	160,116 263,598	152,449 255,856	9,432.73 15,831.01
6000 6510 FIRE	BANKS REAL EST. OPER-LESR-AGT., ETC., AND TITLE ABSTRACT TOT. FINANCE, INSURANCE AND REAL ESTATE	5	12 , 559	12,559	777.07
7000 7200	HOTELS, MOTELS, TRAILER PARKS AND OTHER LODGING Personal Services	3	7,224	7,188	444.75
7300 7500 8200	MISCELLANEOUS BUSINESS SERVICES Automobile Rental, Repair and other services Educational services	6 4	2,932 16,411	2,932 15,501	181.39 959.12
8900 SERV	MISCELLANEOUS SERVICES Tot. Services	19 35	52,696 88,868	52,117 87,343	3,224.76 5,404.36

9999 NONCLASSIFIABLE ESTABLISHMENTS - (SERVICES)

\* MONTHLY \* \* EDITED \*

# BUSINESS ACTIVITY REPORTED IN FEBRUARY, 1999

LOCATION : 15-213 CLOUDCROFT

SIC CODE		NO. TAX Returns	TOTAL REPORTED GROSS RECEIPTS	TAXABLE GROSS RECEIPTS	REPORTED TAX DUE
TOT-	TOTAL FOR ALL INDUSTRIES IN THIS LOCATION	120	660,435	568 , 903	35,200.86
TEL-	INTERSTATE TELECOMMUNICATIONS	12	12,319	12,319	523.59

PAGE 229 RUN DATE: 03/11/99 RUN NUMBER: 340.00

\* MONTHLY \* \* EDITED \*

# BUSINESS ACTIVITY REPORTED IN FEBRUARY, 1999

# LOCATION : 15-308 TULAROSA

SIC CODE		NO. TAX RETURNS	TOTAL REPORTED GROSS RECEIPTS	TAXABLE GROSS RECEIPTS	REPORTED TAX DUE
1500 1700 CONS	GENERAL BUILDING CONTRACTORS SPECIAL TRADE CONTRACTORS TOT. CONTRACT CONSTRUCTION	4 3 7	30,258- 1,857 28,401-	38 , 6 16- 1 , 857 36 , 759-	2,389.33- 114.91 2,274.42-
3200 3600 MFG-	STONE, CLAY, GLASS, AND CONCRETE PRODUCTS ELECTRICAL MACHINERY,EQUIPMENT AND SUPPLIES TOT. MANUFACTURING	з	3 , 352	2,934	181.55
4200 4810 4830 4900	MOTOR FREIGHT TRANS., WAREHOUSING, TRANS. SERVICES TELEPHONE AND TELEGRAPH COMMUNICATIONS RADIO AND TELEVISION BROADCASTING ELECTRIC WATER AND SANITARY SERVICE UTILITIES	14 3	4,704 70,010	4,704 70,010	291.10 4,331.83
4920 TCU-	GAS UTILITIES TOT. TRANSPORTATION, COMMUNICATIONS AND UTILITIES	22	256,676	187,096	11,576.57
5040 5090 WHSL	GROCERIES AND RELATED PRODUCTS Miscellaneous Wholesalers Tot. Wholesale Trade	3 8 11	1,150 2,745 3,894	27 2,561 2,587	1.64 158.45 160.09
5300 5310 5400 5540 5592 5700	GENERAL MERCHANDISE, EXCEPT DEPARTMENT STORES DEPARTMENT STORES RETAIL FOOD STORES GASOLINE SERVICE STATIONS MOBILE HOME DEALERS FURNITURE, HOME FURNISHINGS AND APPLIANCE STORES	3	3,070	3,070	189.95
5910 5920 5990 RETL	DRUG AND PROPRIETARY STORES PACKAGE LIQUOR STORES MISCELLANEOUS RETAILERS TOT. RETAIL TRADE	22 34	115,118 651,724	73,112 464,242	4,523.79 28,724.95
6000 6200 6510 FIRE	BANKS Secuty. And Comdty. Brokers, Delrs., Excgs., Serv. Real Est. Oper-lesr-Agt., Etc., and title Abstract Tot. Finance, Insurance and Real Estate	4 7	194 5,370	194 4 , 708	12.00 291.33
7000 7200 7300 7500	HOTELS, MOTELS, TRAILER PARKS AND OTHER LODGING PERSONAL SERVICES MISCELLANEOUS BUSINESS SERVICES AUTOMOBILE RENTAL, REPAIR AND OTHER SERVICES	4 6	7,249 4,672	7,249 4,672	448.56 289.08
7600 7900 8100	MISCELLANEOUS REPAIR SERVICES Amusement and recreation services Legal services				

#### TAXATION AND REVENUE DEPARTMENT STATE OF NEW MEXICO COMBINED REVENUE SYSTEM ANALYSIS OF GROSS RECEIPTS TAX BY STANDARD INDUSTRIAL CLASSIFICATION

\* MONTHLY \* \* EDITED \*

LOCAT	ION : 15-308 TULAROSA				
SIC CODE		NO. TAX RETURNS	TOTAL REPORTED GROSS RECEIPTS	TAXABLE GROSS RECEIPTS	REPORTED TAX DUE
8900 SERV	MISCELLANEOUS SERVICES Tot. Services	26 41	87,521 128,763	79,569 119,420	4,923.34 7,389.15
TOT -	TOTAL FOR ALL INDUSTRIES IN THIS LOCATION	125	1,021,378	744 , 229	46 , 049 . 22
TEL-	INTERSTATE TELECOMMUNICATIONS	12	18,438	18,438	783.61



#### TAXATION AND REVENUE DEPARTMENT STATE OF NEW MEXICO COMBINED REVENUE SYSTEM ANALYSIS OF GROSS RECEIPTS TAX BY STANDARD INDUSTRIAL CLASSIFICATION

PAGE 231 RUN DATE: 03/11/99 RUN NUMBER: 340.00

\* MONTHLY \* \* EDITED \*

#### BUSINESS ACTIVITY REPORTED IN FEBRUARY, 1999

LOCATION	15-015	RMDR	OTFRO	CNTY
LOCALION			DILKU	

SIC CODE		NO. TAX RETURNS	TOTAL REPORTED Gross receipts	TAXABLE GROSS RECEIPTS	REPORTED TAX DUE
0100 0700	AGRICULTURAL PRODUCTION AGRICULTURAL SERVICES	5	229 , 353	552	31.06
0800 AGRI	FORESTRY AND FISHERIES TOT. AGRICULTURE	9	249,508	20,708	1,164.83
1500 1610	GENERAL BUILDING CONTRACTORS Highway contractors				
1700 CONS	SPECIAL TRADE CONTRACTORS Tot. Contract Construction	35 70	1,093,263 5,254,387	802,971 4,929,163	45,167.10 277,265.38
2400 2800 3200	LUMBER, WOOD AND PAPER PRODUCTS Chemicals and allied products Stone, Clay, Glass, and concrete products				
3600 3900	ELECTRICAL MACHINERY, EQUIPMENT AND SUPPLIES MISCELLANEOUS MANUFACTURING	5	252 100	4 606	250 00
MFG-	TOT. MANUFACTURING	11	353, 190 407, 063	4,606 10,658	259.09 599.53
4100	LOCAL AND HIGHWAY PASSENGER TRANSPORTATION	_			
4200 4500	MOTOR FREIGHT TRANS., WAREHOUSING, TRANS. SERVICES AIR TRANSPORTATION	3	52,689	4,824	271.34
4810	TELEPHONE AND TELEGRAPH COMMUNICATIONS	25	328,390	326,540	18,367.84
4830 4900	RADIO AND TELEVISION BROADCASTING Electric water and sanitary service utilities	4 11	18,587 1,270,815	18,184 658,825	1,022.83 37,058.91
4920	GAS UTILITIES		1,2/0,015	050, 825	37,030.91
TCU-	TOT. TRANSPORTATION, COMMUNICATIONS AND UTILITIES	46	1,888,484	1,092,648	61,461.45
5020	DRUGS, CHEMICALS AND ALLIED PRODUCTS				
5040	GROCERIES AND RELATED PRODUCTS	5	56,243	6,777	381.23
5080 5090	MACHINERY, EQUIPMENT AND SUPPLIES MISCELLANEOUS WHOLESALERS	11	113,057	106,537	5,992.71
5092	PETROLEUM AND PETROLEUM PRODUCTS			•	·
WHSL	TOT. WHOLESALE TRADE	20	327,088	259 , 469	14,595.12
5200	BUILDING MATERIALS				
5300 5310	GENERAL MERCHANDISE, EXCEPT DEPARTMENT STORES DEPARTMENT STORES	7	37,640	35,154	1,977.43
5400	RETAIL FOOD STORES	4	57,315	27, 151	1,527.26
5510	MOTOR VEHICLE DEALERS	_	000 010	44 070	·
5540 5592	GASOLINE SERVICE STATIONS MOBILE HOME DEALERS	5	266 , 942	41,076	2,310.50
5599	MISCELLANEOUS VEHICLE AND AUTO ACCESSORY DEALERS				

5599 MISCELLANEOUS VEHICLE AND AUTO ACCESSORY DEALERS

5600 APPAREL AND ACCESSORY STORES

5700 FURNITURE, HOME FURNISHINGS AND APPLIANCE STORES

\* MONTHLY \* \* EDITED \*

BUSINESS ACTIVITY REPORTED IN FEBRUARY, 1999

LOCATION : 15-015 RMDR OTERO CNTY

SIC CODE		NO. TAX RETURNS	TOTAL REPORTED GROSS RECEIPTS	TAXABLE GROSS RECEIPTS	REPORTED TAX DUE
5800 5813 5920	EATING AND DRINKING PLACES LIQUOR DISPENSERS - BY THE DRINK PACKAGE LIQUOR STORES	10 3	174,682 33,833	167,486 33,833	9,421.11 1,903.13
5990 RETL	MISCELLANEOUS RETAILERS TOT. RETAIL TRADE	63 102	713,406 1,319,022	477,589 804,728	26,863.68 45,265.26
6000 6510 6550	BANKS REAL EST. OPER-LESR-AGT., ETC., AND TITLE ABSTRACT REAL ESTATE SUBDIVIDERS AND DEVELOPERS				
FIRE	TOT. FINANCE, INSURANCE AND REAL ESTATE	11	115,624	113,271	6,371.48
7000 7200 7300	HOTELS, MOTELS, TRAILER PARKS AND OTHER LODGING Personal Services Miscellaneous Business Services	5 16 24	5,160 81,223 138,566	5,160 81,223 137,997	290.25 4,568.77 7,762.35
7391 7500 7600 7900	COMMERCIAL RESEARCH AND DEVELOPMENT LABORATORIES Automobile Rental, Repair and other services Miscellaneous Repair Services Amusement and Recreation Services	12 6	228,720 14,230	227,231 14,100	12,781.76 793.13
8010 8060 8100	HOSPITALS AND OTHER HEALTH SERVICES LEGAL SERVICES	3 4	58,119 33,364	57,117 33,364	3,212.82 1,876.73
8200 8600 8900	EDUCATIONAL SERVICES Nonprofit membership organizations Miscellaneous services	3 90	11,326 2,865,277	11,244 2,619,497	632.49 147,346.77
8910 SERV	ENGINEERING AND ARCHITECTURAL SERVICES Tot. Services	6 175	430,563 3,906,642	326,007 3,549,199	18,337.88 199,642.53
тот-	TOTAL FOR ALL INDUSTRIES IN THIS LOCATION	444	13,467,818	10,779,843	606 , 365 . 58
TEL-	INTERSTATE TELECOMMUNICATIONS	19	140, 148	140, 148	5,956.33



#### TAXATION AND REVENUE DEPARTMENT STATE OF NEW MEXICO COMBINED REVENUE SYSTEM ANALYSIS OF GROSS RECEIPTS TAX BY STANDARD INDUSTRIAL CLASSIFICATION

PAGE 233 RUN DATE: 03/11/99 RUN NUMBER: 340.00

\* MONTHLY \* \* EDITED \*

# BUSINESS ACTIVITY REPORTED IN FEBRUARY, 1999

LOCATION : 10-117 TUCUMCARI

SIC CODE		NO. TAX RETURNS	TOTAL REPORTED GROSS RECEIPTS	TAXABLE GROSS RECEIPTS	REPORTED TAX DUE
1500 1620 1700 CONS	GENERAL BUILDING CONTRACTORS Non-Building Heavy Contractors, Except Highway Special Trade Contractors Tot. Contract Construction	15 24	175,606 319,374	134,807 271,011	8,678.21 17,446.32
2000 3600 3700 3900 MFG-	FOOD AND KINDRED PRODUCTS, EXCEPT MEAT PRODUCTS ELECTRICAL MACHINERY,EQUIPMENT AND SUPPLIES TRANSPORTATION EQUIPMENT MISCELLANEOUS MANUFACTURING TOT. MANUFACTURING	6 10	221,011 505,297	3,056 15,096	196.72 971.81
4100 4200 4810 4830 4900 4920 TCU-	LOCAL AND HIGHWAY PASSENGER TRANSPORTATION MOTOR FREIGHT TRANS., WAREHOUSING, TRANS. SERVICES TELEPHONE AND TELEGRAPH COMMUNICATIONS RADIO AND TELEVISION BROADCASTING ELECTRIC WATER AND SANITARY SERVICE UTILITIES GAS UTILITIES TOT TRANSPORTATION. COMMUNICATIONS AND UTILITIES	7 26 3	48,438 163,208 89,815	11,669 163,207 77,600	743.31 10,506.42 4,995.50
5070 5080 5090 5092	TOT. TRANSPORTATION, COMMUNICATIONS AND UTILITIES HARDWARE, PLUMBING AND HEATING EQUIP. AND SUPPLIES MACHINERY, EQUIPMENT AND SUPPLIES MISCELLANEOUS WHOLESALERS PETROLEUM AND PETROLEUM PRODUCTS	40 5 11	748,049 0 1,561	608,379 0 843	39,134.91 0.00 54.31
WHSL 5200 5252 5300	TOT. WHOLESALE TRADE BUILDING MATERIALS FARM EQUIPMENT DEALERS GENERAL MERCHANDISE, EXCEPT DEPARTMENT STORES	21	315,184 210,174	305 , 394 188 , 658	19,659.75
5310 5400 5510 5540 5599	DEPARTMENT STORES RETAIL FOOD STORES MOTOR VEHICLE DEALERS GASOLINE SERVICE STATIONS MISCELLANEOUS VEHICLE AND AUTO ACCESSORY DEALERS	15 3 6 4	1,203,438 92,593 202,249 91,592	1, 100, 8 13 63, 903 154, 306 42, 543	70,864.84 4,113.73 9,933.46 2,738.71
5600 5700 5800 5813 5910	APPAREL AND ACCESSORY STORES FURNITURE, HOME FURNISHINGS AND APPLIANCE STORES EATING AND DRINKING PLACES LIQUOR DISPENSERS - BY THE DRINK DRUG AND PROPRIETARY STORES	4 13 3	17,415 503,376 29,273	17,415 501,338 29,273	1,121.12 32,273.63 1,884.46
5990 RETL	MISCELLANEOUS RETAILERS Tot. Retail trade	41 102	207,305 3,098,254	85,821 2,625,356	5,522.17 169,004.71

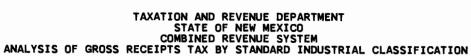
\* MONTHLY \* \* EDITED \*

# BUSINESS ACTIVITY REPORTED IN FEBRUARY, 1999

#### LOCATION : 10-117 TUCUMCARI

SIC CODE		NO. TAX RETURNS	TOTAL REPORTED GROSS RECEIPTS	TAXABLE GROSS RECEIPTS	REPORTED TAX DUE
6120 6200 6300 6510 FIRE	SAVINGS AND LOAN ASSOCIATIONS SECUTY. AND COMDTY. BROKERS, DELRS., EXCGS., SERV. Insurance Agents, Carriers, Brokers and Services Real EST. OPER-LESR-AGT., ETC., AND TITLE ABSTRACT TOT. FINANCE, INSURANCE AND REAL ESTATE				
7000 7200 7300 7500 7600 7800	HOTELS, MOTELS, TRAILER PARKS AND OTHER LODGING PERSONAL SERVICES MISCELLANEOUS BUSINESS SERVICES AUTOMOBILE RENTAL, REPAIR AND OTHER SERVICES MISCELLANEOUS REPAIR SERVICES MOTION PICTURE THEATERS AND PRODUCTION	22 13 14 10 5	294,216 76,404 107,804 76,678 60,438	283,719 76,344 91,059 62,271 57,594	18,264.42 4,914.62 5,861.92 4,008.67 3,707.61
7900 8010 8060 8100	AMUSEMENT AND RECREATION SERVICES PHYSICIANS, DENTISTS AND OTHERS HOSPITALS AND OTHER HEALTH SERVICES LEGAL SERVICES	15	203,750 17,222	194, 448 17, 222	12,517.59 1,108.69
8600 8900 8910 SERV	NONPROFIT MEMBERSHIP ORGANIZATIONS MISCELLANEOUS SERVICES ENGINEERING AND ARCHITECTURAL SERVICES TOT. SERVICES	60 152	311,120 1,399,385	300,756 1,310,491	19,361.12 84,362.81
9999	NONCLASSIFIABLE ESTABLISHMENTS - (SERVICES)		.,,	.,,	04,002.01
тот-	TOTAL FOR ALL INDUSTRIES IN THIS LOCATION	359	6,501,134	5,205,052	335,043.16
TEL-	INTERSTATE TELECOMMUNICATIONS	14	53,877	53,877	2,289.76





PAGE 235 RUN DATE: 03/11/99 RUN NUMBER: 340.00

\* MONTHLY \* \* EDITED \*

# BUSINESS ACTIVITY REPORTED IN FEBRUARY, 1999

# LOCATION : 10-165 TUCUMCARI AIRPORT

REPORTED TAXABLE REPORT RECEIPTS GROSS RECEIPTS TAX DU	

REPORT NO		TAXATION AND REVENUE DE State of New Mexi Combined Revenue Sy Receipts Tax by Standard	CO STEM	ICATION	PAGE 236 RUN DATE: 03/11/99 RUN NUMBER: 340.00
* E	DITED *				تې.
	BUSINE	ESS ACTIVITY REPORTED IN	FEBRUARY, 1999		- <sup>-</sup> 4 <sup>7</sup>
LOCATI	ION : 10-214 SAN JON				
SIC CODE		NO. TAX Returns	TOTAL REPORTED GROSS RECEIPTS	TAXABLE GROSS RECEIPTS	REPORTED TAX DUE
1500 1700 CONS	GENERAL BUILDING CONTRACTORS SPECIAL TRADE CONTRACTORS TOT. CONTRACT CONSTRUCTION				
4200 4810 4830	MOTOR FREIGHT TRANS., WAREHOUSING, TRAN TELEPHONE AND TELEGRAPH COMMUNICATIONS RADIO AND TELEVISION BROADCASTING	8	8,240	7,867	506.40
4900 TCU-	ELECTRIC WATER AND SANITARY SERVICE UT Tot. Transportation, communications and		26,464	25,940	1,669.86
5020 5090 5092 WHSL	DRUGS, CHEMICALS AND ALLIED PRODUCTS MISCELLANEOUS WHOLESALERS PETROLEUM AND PETROLEUM PRODUCTS TOT. WHOLESALE TRADE	3	274	274	17.64
5540 5990 Retl	GASOLINE SERVICE STATIONS Miscellaneous retailers Tot. Retail trade	11	486 , 69 1	158,682	10,214.98
6200 FIRE	SECUTY. AND COMDTY. BROKERS, DELRS., E) Tot. Finance, insurance and real estate				
7000 7200	HOTELS, MOTELS, TRAILER PARKS AND OTHER PERSONAL SERVICES	RLODGING			
7300	MISCELLANEOUS BUSINESS SERVICES MISCELLANEOUS SERVICES	3	3,779 104	3,388 104	218.11 6.70
8910 SERV	ENGINEERING AND ARCHITECTURAL SERVICES TOT. SERVICES	12	10,368	9,977	642.27
TOT-	TOTAL FOR ALL INDUSTRIES IN THIS LOCATI	ION 41	587,992	243,366	15,666.51
TEL-	INTERSTATE TELECOMMUNICATIONS	5	371-	371-	15.76-

PAGE 237 RUN DATE: 03/11/99

\* MONTHLY \* \* EDITED \*

LOCATI	ION : 10-309 LOGAN				
SIC CODE		NO. TAX RETURNS	TOTAL REPORTED GROSS RECEIPTS	TAXABLE GROSS RECEIPTS	REPORTED TAX DUE
1700 CONS	SPECIAL TRADE CONTRACTORS Tot. Contract construction				
3600 3900 MFG-	ELECTRICAL MACHINERY,EQUIPMENT AND SUPPLIES Miscellaneous manufacturing Tot. Manufacturing				
48 10 48 30 4900	TELEPHONE AND TELEGRAPH COMMUNICATIONS Radio and television broadcasting Electric water and sanitary service utilities	9	35,672	34,484	2,219.90
4920 TCU-	GAS UTILITIES TOT. TRANSPORTATION, COMMUNICATIONS AND UTILITIES	12	120,885	118,119	7,603.92
5090 Whsl	MISCELLANEOUS WHOLESALERS Tot. Wholesale trade				
5251 5300 5310	HARDWARE STORES General Merchandise, except department stores Department stores				
5400 5540 5599	RETAIL FOOD STORES GASOLINE SERVICE STATIONS MISCELLANEOUS VEHICLE AND AUTO ACCESSORY DEALERS	3	98,504	97,692	6,288.91
5700 5800 5813	FURNITURE, HOME FURNISHINGS AND APPLIANCE STORES EATING AND DRINKING PLACES LIQUOR DISPENSERS - BY THE DRINK				
5990 RETL	MISCELLANEOUS RETAILERS TOT. RETAIL TRADE	10 26	11,001 168,248	11,001 159,502	707.88 10,267.58
6000 FIRE	BANKS TOT. FINANCE, INSURANCE AND REAL ESTATE				
7000 7200	HOTELS, MOTELS, TRAILER PARKS AND OTHER LODGING Personal Services	3	9,006	9 , 006	579.80
7300 7600	MISCELLANEOUS BUSINESS SERVICES Miscellaneous Repair Services	3	14,937	9,786	629.96
8600 8900 SERV	NONPROFIT MEMBERSHIP ORGANIZATIONS MISCELLANEOUS SERVICES TOT. SERVICES	12 22	51,308 93,445	46,953 83,698	3,022.62 5,388.02

#### TAXATION AND REVENUE DEPARTMENT STATE OF NEW MEXICO Combined Revenue System Analysis of Gross Receipts TAX by Standard Industrial Classification

\* MONTHLY \* \* EDITED \*

LOCATI	ON : 10-309 LOGAN				
SIC CODE		NO. TAX Returns	TOTAL REPORTED GROSS RECEIPTS	TAXABLE GROSS RECEIPTS	REPORTED TAX DUE
TOT-	TOTAL FOR ALL INDUSTRIES IN THIS LOCATION	66	400,816	372,129	23,955.48
TEL-	INTERSTATE TELECOMMUNICATIONS	5	944	944	40.11



#### TAXATION AND REVENUE DEPARTMENT STATE OF NEW MEXICO COMBINED REVENUE SYSTEM ANALYSIS OF GROSS RECEIPTS TAX BY STANDARD INDUSTRIAL CLASSIFICATION

PAGE 239 RUN DATE: 03/11/99 RUN NUMBER: 340.00

\* MONTHLY \* \* EDITED \*

LOCATION : 10-407	HOUSE
-------------------	-------

SIC CODE		NO. TAX RETURNS	TOTAL REPORTED Gross receipts	TAXABLE GROSS RECEIPTS	REPORTED TAX DUE
4100 4810	LOCAL AND HIGHWAY PASSENGER TRANSPORTATION TELEPHONE AND TELEGRAPH COMMUNICATIONS				
4900 TCU-	ELECTRIC WATER AND SANITARY SERVICE UTILITIES TOT. TRANSPORTATION, COMMUNICATIONS AND UTILITIES	6	9,427	9,356	602.28
5300 5990 RETL	GENERAL MERCHANDISE, EXCEPT DEPARTMENT STORES Miscellaneous retailers Tot. Retail Trade	6	543	543	34.95
7300 8900 SERV	MISCELLANEOUS BUSINESS SERVICES Miscellaneous services Tot. Services	4	1,284	1,263	81.32
TOT -	TOTAL FOR ALL INDUSTRIES IN THIS LOCATION	16	11,253	11, 162	718.55
TEL-	INTERSTATE TELECOMMUNICATIONS	4	7,612-	7,612-	323.50-

#### TAXATION AND REVENUE DEPARTMENT STATE OF NEW MEXICO COMBINED REVENUE SYSTEM ANALYSIS OF GROSS RECEIPTS TAX BY STANDARD INDUSTRIAL CLASSIFICATION

PAGE 240 RUN DATE: 03/11/99 RUN NUMBER: 340.00

\* MONTHLY \* \* EDITED \*

# BUSINESS ACTIVITY REPORTED IN FEBRUARY, 1999

LOCATION : 10-010 RMDR QUAY CNTY

SIC CODE		NO. TAX Returns	TOTAL REPORTED GROSS RECEIPTS	TAXABLE GROSS RECEIPTS	REPORTED TAX DUE
0100 AGRI	AGRICULTURAL PRODUCTION Tot. Agriculture				
1500 1610 1700	GENERAL BUILDING CONTRACTORS Highway contractors Special trade contractors				
CONS	TOT. CONTRACT CONSTRUCTION	4	150,795	150,771	8,480.86
4810 4900 4920	TELEPHONE AND TELEGRAPH COMMUNICATIONS ELECTRIC WATER AND SANITARY SERVICE UTILITIES GAS UTILITIES	16	77,847	71,084	3,998.46
TCU-	TOT. TRANSPORTATION, COMMUNICATIONS AND UTILITIES	21	204, 177	191,709	10,783.67
5020 5090 5092	DRUGS, CHEMICALS AND ALLIED PRODUCTS Miscellaneous Wholesalers Petroleum and Petroleum Products				
WHSL	TOT. WHOLESALE TRADE	3	48,126	44,511	2,503.73
5300 5310 5540 5813	GENERAL MERCHANDISE, EXCEPT DEPARTMENT STORES Department stores Gasoline Service Stations Liquor Dispensers - by the Drink				
5990	MISCELLANEOUS RETAILERS	22	135,430	38,507	2,165.12
RETL	TOT. RETAIL TRADE	26	175,262	50,831	2,858.33
7300 7500 7600 8200	MISCELLANEOUS BUSINESS SERVICES Automobile Rental, Repair and other services Miscellaneous Repair Services Educational Services	5	10,675	9,698	545.52
8900	MISCELLANEOUS SERVICES	3	2,604	2,604	146.47
8910 SERV	ENGINEERING AND ARCHITECTURAL SERVICES TOT. SERVICES	13	89,359	83,480	4,695.73
9999	NONCLASSIFIABLE ESTABLISHMENTS - (SERVICES)				
TOT-	TOTAL FOR ALL INDUSTRIES IN THIS LOCATION	70	731,622	521,392	29,327.38
TEL-	INTERSTATE TELECOMMUNICATIONS	9	8,752	8,750	371.87

#### TAXATION AND REVENUE DEPARTMENT STATE OF NEW MEXICO COMBINED REVENUE SYSTEM ANALYSIS OF GROSS RECEIPTS TAX BY STANDARD INDUSTRIAL CLASSIFICATION

PAGE 241 RUN DATE: 03/11/99 RUN NUMBER: 340.00

\* MONTHLY \* \* EDITED \*

			-			
LOCATI	ON : 17-118 CHAMA					
SIC CODE		NO. TAX RETURNS	TOTAL REPORTED GROSS RECEIPTS	TAXABLE GROSS RECEIPTS	REPORTED TAX DUE	
0100 AGRI	AGRICULTURAL PRODUCTION TOT. AGRICULTURE					
1500 1700 CONS	GENERAL BUILDING CONTRACTORS Special trade contractors Tot. Contract construction	6	76,566	72,486	4,485.05	
2400 3600 3900 MFG-	LUMBER, WOOD AND PAPER PRODUCTS ELECTRICAL MACHINERY,EQUIPMENT AND SUPPLIES MISCELLANEOUS MANUFACTURING TOT. MANUFACTURING	5	19,932	10,983	679.60	
4000 4100 4810 4900 4920	RAILROAD TRANSPORTATION LOCAL AND HIGHWAY PASSENGER TRANSPORTATION TELEPHONE AND TELEGRAPH COMMUNICATIONS ELECTRIC WATER AND SANITARY SERVICE UTILITIES	13	41,259	37,449	2,317.14	
4920 TCU-	GAS UTILITIES TOT. TRANSPORTATION, COMMUNICATIONS AND UTILITIES	18	318,143	299,738	18,546.29	
5090 5092 WHSL	MISCELLANEOUS WHOLESALERS Petroleum and Petroleum products Tot. Wholesale trade	5	39,268	37,021	2,290.70	
5300 5400 5540 5599 5600 5800 5990 RETL	GENERAL MERCHANDISE, EXCEPT DEPARTMENT STORES RETAIL FOOD STORES GASOLINE SERVICE STATIONS MISCELLANEOUS VEHICLE AND AUTO ACCESSORY DEALERS APPAREL AND ACCESSORY STORES EATING AND DRINKING PLACES MISCELLANEOUS RETAILERS TOT. RETAIL TRADE	9 19 36	125,519 112,232 525,557	125,519 71,982 441,668	7,766.47 4,453.77	
6300 FIRE	INSURANCE AGENTS, CARRIERS, BROKERS AND SERVICES Tot. Finance, insurance and real estate	30	525,557	441,000	27,328.12	
7000 7200 7300 7500 7600	HOTELS, MOTELS, TRAILER PARKS AND OTHER LODGING Personal Services Miscellaneous Business Services Automobile Rental, Repair and Other Services Miscellaneous Repair Services Duysclane Dentists And Others	7 6 4	9,604 6,337 11,442	9,604 6,337 2,042	594.22 392.11 126.36	
8010 8900 SERV	PHYSICIANS, DENTISTS AND OTHERS Miscellaneous services Tot. services	20 41	49,618 96,110	48,669 73,761	3,011.42 4,563.97	

# COMBINED REVENUE SYSTEM ANALYSIS OF GROSS RECEIPTS TAX BY STANDARD INDUSTRIAL CLASSIFICATION

RUN NUMBER: 340.00

\* MONTHLY \* \* EDITED \*

LOCATI	ON : 17-118 CHAMA				
SIC CODE		NO. TAX RETURNS	TOTAL REPORTED GROSS RECEIPTS	TAXABLE GROSS RECEIPTS	REPORTED TAX DUE
9999	NONCLASSIFIABLE ESTABLISHMENTS - (SERVICES)				
TOT-	TOTAL FOR ALL INDUSTRIES IN THIS LOCATION	115	1,203,711	972,409	60,158.22
TEL-	INTERSTATE TELECOMMUNICATIONS	7	1,740	1,740	73.95

\* MONTHLY \* \* EDITED \*

# BUSINESS ACTIVITY REPORTED IN FEBRUARY, 1999

#### LOCATION : 17-215 ESPANOLA (R.A.)

SIC Code		NO. TAX RETURNS	TOTAL REPORTED Gross receipts	TAXABLE GROSS RECEIPTS	REPORTED TAX DUE
1500 1610 1620	GENERAL BUILDING CONTRACTORS Highway contractors Non-Building Heavy contractors, except Highway	12	407,089	346,538	21,442.02
1700 CONS	SPECIAL TRADE CONTRACTORS TOT. CONTRACT CONSTRUCTION	31 46	663,776 1,081,454	197 , 527 544 , 064	12,221.92 33,663.94
2300 2700 3200 3600	APPAREL AND TEXTILE MILL PRODUCTS PRINTING AND PUBLISHING STONE, CLAY, GLASS, AND CONCRETE PRODUCTS ELECTRICAL MACHINERY,EQUIPMENT AND SUPPLIES	3 0	119,789 2,688-	62,654 2,688-	3,876.71 166.29-
3700 3900 MFG-	TRANSPORTATION EQUIPMENT MISCELLANEOUS MANUFACTURING TOT. MANUFACTURING	3 10	18,483 142,025	207 66 , 245	12.80 4,098.94
4100 4200 4810 4830	LOCAL AND HIGHWAY PASSENGER TRANSPORTATION MOTOR FREIGHT TRANS., WAREHOUSING, TRANS. SERVICES TELEPHONE AND TELEGRAPH COMMUNICATIONS RADIO AND TELEVISION BROADCASTING	6 13	22,713 380,363	<b>5,597</b> 333,777	346.32 20,652.49
4900 4920 TCU-	ELECTRIC WATER AND SANITARY SERVICE UTILITIES GAS UTILITIES TOT. TRANSPORTATION, COMMUNICATIONS AND UTILITIES	3 26	382,326 987,735	287,286 796,826	17,775.82 49,303.62
5010 5020 5040 5080 5090	MOTOR VEHICLES AND AUTOMOTIVE EQUIPMENT DRUGS, CHEMICALS AND ALLIED PRODUCTS GROCERIES AND RELATED PRODUCTS MACHINERY, EQUIPMENT AND SUPPLIES MISCELLANEOUS WHOLESALERS	18	993,827	26,331	1,629.23
5092 WHSL	PETROLEUM AND PETROLEUM PRODUCTS TOT. WHOLESALE TRADE	25	1,248,731	219,972	13,610.79
5200 5300 5310	BUILDING MATERIALS General Merchandise, except department stores Department stores	6	199,004	197,478	12,218.95
5400 5540 5592	RETAIL FOOD STORES GASOLINE SERVICE STATIONS MOBILE HOME DEALERS	5 3	2 , 569 , 800 112 , 252	2,251,057 112,252	139,284.12 6,945.59
5599 5600 5700	MISCELLANEOUS VEHICLE AND AUTO ACCESSORY DEALERS Apparel and accessory stores Furniture, home furnishings and appliance stores	3	65,731	65,731	4,067.12
5800 5813 5910	EATING AND DRINKING PLACES LIQUOR DISPENSERS - BY THE DRINK DRUG AND PROPRIETARY STORES	8	282,483 1,086,495	282,395 635,664	17,473.19 39,331.70
00.0		Ŭ	1,000,400	000,004	00,001.70

#### TAXATION AND REVENUE DEPARTMENT STATE OF NEW MEXICO COMBINED REVENUE SYSTEM ANALYSIS OF GROSS RECEIPTS TAX BY STANDARD INDUSTRIAL CLASSIFICATION

PAGE 244 RUN DATE: 03/11/99 RUN NUMBER: 340.00

\* MONTHLY \* \* EDITED \*

# BUSINESS ACTIVITY REPORTED IN FEBRUARY, 1999

LOCATION : 17-215 ESPANOLA (R.A.)

SIC CODE		NO. TAX RETURNS	TOTAL REPORTED Gross receipts	TAXABLE GROSS RECEIPTS	REPORTED Tax due
5920 5990 RETL	PACKAGE LIQUOR STORES MISCELLANEOUS RETAILERS TOT. RETAIL TRADE	45 83	1,660,001 6,583,086	1,582,898 5,470,071	97,941.87 338,460.67
6000 6300 6510 6700 FIRE	BANKS INSURANCE AGENTS, CARRIERS, BROKERS AND SERVICES REAL EST. OPER-LESR-AGT., ETC., AND TITLE ABSTRACT HOLDING AND OTHER INVESTMENT COMPANIES TOT. FINANCE, INSURANCE AND REAL ESTATE	8 13	195, 443 529, 365	193,743 499,654	11,987.83 30,916.10
7000 7200 7300 7500 7600	HOTELS, MOTELS, TRAILER PARKS AND OTHER LODGING PERSONAL SERVICES MISCELLANEOUS BUSINESS SERVICES AUTOMOBILE RENTAL, REPAIR AND OTHER SERVICES MISCELLANEOUS REPAIR SERVICES	15 14 10	65,244 200,093 28,454	65,147 196,754 28,158	4,030.96 12,174.14 1,742.24
7800 7900 8010 8060 8100 8900 SERV	MOTION PICTURE THEATERS AND PRODUCTION AMUSEMENT AND RECREATION SERVICES PHYSICIANS, DENTISTS AND OTHERS HOSPITALS AND OTHER HEALTH SERVICES LEGAL SERVICES MISCELLANEOUS SERVICES TOT. SERVICES	4 22 14 8 60 153	25,299 337,685 396,631 121,474 773,203 1,954,617	25,299 326,129 379,143 118,008 579,800 1,724,972	1,565.36 20,179.19 23,459.48 7,301.75 35,875.13 106,732.61
TOT- TEL-	TOTAL FOR ALL INDUSTRIES IN THIS LOCATION	356	12,527,013 6,673	9,321,805	576,786.67 283.59

	STATE	ND REVENUE DEF E OF NEW MEXI( ED REVENUE SYS ( BY STANDARD	CO STEM	ATION	PAGE 245 RUN DATE: 03/11/99 RUN NUMBER: 340.00
	BUSINESS ACTIVITY	REPORTED IN	FEBRUARY, 1999		
LOCATI	ON : 17-901 SANTA CLARA TAXEXEMP				
SIC CODE		NO. TAX RETURNS	TOTAL REPORTED GROSS RECEIPTS	TAXABLE GROSS RECEIPTS	REPORTED TAX DUE
1610 CONS	HIGHWAY CONTRACTORS TOT. CONTRACT CONSTRUCTION				
4810 4900 TCU-	TELEPHONE AND TELEGRAPH COMMUNICATIONS ELECTRIC WATER AND SANITARY SERVICE UTILITIES TOT. TRANSPORTATION, COMMUNICATIONS AND UTILITIES	4	18,223	18,223	1,025.04
8900 SERV	MISCELLANEOUS SERVICES Tot. Services				
тот-	TOTAL FOR ALL INDUSTRIES IN THIS LOCATION	7	32,917	32,917	1,851.58
TEL-	INTERSTATE TELECOMMUNICATIONS	1	801-	801-	34.04-

REPOR	TNO	080
REFUR	1 140.	000

PAGE 246 RUN DATE: 03/11/99 RUN NUMBER: 340.00

\* MONTHLY \* \* EDITED \*

# BUSINESS ACTIVITY REPORTED IN FEBRUARY, 1999

### LOCATION : 17-902 SANTA CLARA TAXABLE

SIC	NO. TAX	TOTAL REPORTED	TAXABLE	REPORTED
CODE	RETURNS	GROSS RECEIPTS	GROSS RECEIPTS	TAX DUE

#### 1500 GENERAL BUILDING CONTRACTORS CONS TOT. CONTRACT CONSTRUCTION

5310 DEPARTMENT STORES

RETL TOT. RETAIL TRADE

TOT-	TOTAL FOR ALL INDUSTRIES IN THIS LOCATION	2	7,144	210	11.81
------	-------------------------------------------	---	-------	-----	-------

PAGE 247 RUN DATE: 03/11/99 RUN NUMBER: 340.00

\* MONTHLY \* \* EDITED \*

# BUSINESS ACTIVITY REPORTED IN FEBRUARY, 1999

# LOCATION : 17-931 SANTA CLARA-IN ESPL

SIC	NO. TAX	TOTAL REPORTED	TAXABLE	REPORTED
CODE	RETURNS	Gross receipts	GROSS RECEIPTS	TAX DUE

REPORT NO. C	)8(	0
--------------	-----	---

#### TAXATION AND REVENUE DEPARTMENT STATE OF NEW MEXICO Combined Revenue System Analysis of Gross Receipts TAX by Standard Industrial Classification

PAGE 248 RUN DATE: 03/11/99 RUN NUMBER: 340.00

1

\* MONTHLY \* \* EDITED \*

# BUSINESS ACTIVITY REPORTED IN FEBRUARY, 1999

#### LOCATION : 17-941 SANTA CLARA-OUT ESPL

SIC	NO. TAX	TOTAL REPORTED	TAXABLE	REPORTED
CODE	RETURNS	GROSS RECEIPTS	GROSS RECEIPTS	TAX DUE

#### TAXATION AND REVENUE DEPARTMENT STATE OF NEW MEXICO COMBINED REVENUE SYSTEM ANALYSIS OF GROSS RECEIPTS TAX BY STANDARD INDUSTRIAL CLASSIFICATION

PAGE 249 RUN DATE: 03/11/99

\* MONTHLY \*

\* EDITED \*

# BUSINESS ACTIVITY REPORTED IN FEBRUARY, 1999

#### LOCATION : 17-017 RMDR RIO ARRIBA CNTY

SIC CODE		NO. TAX RETURNS	TOTAL REPORTED GROSS RECEIPTS	TAXABLE GROSS RECEIPTS	REPORTED TAX DUE
0100 0800 AGRI	AGRICULTURAL PRODUCTION Forestry and fisheries Tot. Agriculture	10	55,652	20,336	1,143.89
1389 Mine	OIL AND GAS FIELD SERVICES, EXCEPT DRILLING Tot. Mining	11 11	2 , 538 , 305 2 , 538 , 305	2 , 538 , 305 2 , 538 , 305	142,779.66 142,779.66
1500 1610 1620 1700 CONS	GENERAL BUILDING CONTRACTORS Highway contractors Non-Building Heavy contractors, except Highway Special Trade contractors Tot. Contract construction	48 3 53 109		890,270 5,586 577,925 772,055 2,245,836	50,047.13 314.21 32,508.28 43,428.13 126,297.75
2000 2300 2400 3200 3400 3600 3900	FOOD AND KINDRED PRODUCTS, EXCEPT MEAT PRODUCTS APPAREL AND TEXTILE MILL PRODUCTS LUMBER, WOOD AND PAPER PRODUCTS STONE, CLAY, GLASS, AND CONCRETE PRODUCTS PRIMARY METAL INDUST., FABRICATED METAL PRODUCTS ELECTRICAL MACHINERY,EQUIPMENT AND SUPPLIES MISCELLANEOUS MANUFACTURING	7 5 11	52,186 31,218 117,673	8,505 7,925 4,135	478.38 445.80 232.62
MFG-	TOT. MANUFACTURING	30	214,463	31,323	1,761.90
4100 4200	LOCAL AND HIGHWAY PASSENGER TRANSPORTATION MOTOR FREIGHT TRANS., WAREHOUSING, TRANS. SERVICES	3 6	38,835 9,798	38,835 2,863	2,184.50 161.04
4600 4810 4900	PIPELINE TRANSPORTATION TELEPHONE AND TELEGRAPH COMMUNICATIONS ELECTRIC WATER AND SANITARY SERVICE UTILITIES	21 9	540,484 1,375,659	517,162 1,100,743	29,090.40 61,916.80
4920 TCU-	GAS UTILITIES Tot. Transportation, communications and utilities	42	2,452,959	2,002,514	112,641.43
5020 5070 5080 5090 WHSL	DRUGS, CHEMICALS AND ALLIED PRODUCTS HARDWARE, PLUMBING AND HEATING EQUIP. AND SUPPLIES MACHINERY, EQUIPMENT AND SUPPLIES MISCELLANEOUS WHOLESALERS TOT. WHOLESALE TRADE	25 29	229 , 896 238 , 409	57,626 62,181	3,241.49 3,497.72
5200 5300	BUILDING MATERIALS General Merchandise, except department stores Department stores	13	186,402	180,265	10,139.94
5310 5400 5540 5599 5600	DEPARTMENT STORES RETAIL FOOD STORES GASOLINE SERVICE STATIONS MISCELLANEOUS VEHICLE AND AUTO ACCESSORY DEALERS APPAREL AND ACCESSORY STORES	5	27,785	6,648	373.94

5700 FURNITURE, HOME FURNISHINGS AND APPLIANCE STORES

# COMBINED REVENUE SYSTEM ANALYSIS OF GROSS RECEIPTS TAX BY STANDARD INDUSTRIAL CLASSIFICATION

# \* MONTHLY \* \* EDITED \*

# BUSINESS ACTIVITY REPORTED IN FEBRUARY, 1999

LOCATION : 17-017 RMDR RIO ARRIBA CNTY

SIC CODE		NO. TAX RETURNS	TOTAL REPORTED Gross receipts	TAXABLE GROSS RECEIPTS	REPORTED TAX DUE
5800 5813	EATING AND DRINKING PLACES LIQUOR DISPENSERS - BY THE DRINK	9 7	27,437 48,211	16,119 48,211	906.69 2,711.90
5920 5990 RETL	PACKAGE LIQUOR STORES MISCELLANEOUS RETAILERS TOT. RETAIL TRADE	71 115	308 , 435 635 , 116	208 , 298 494 , 58 1	11,707.72 27,811.16
6000 6100 6200	BANKS CREDIT AGENCIES, EXCEPT BANKS AND S-AND-L ASSOC. SECUTY. AND COMDTY. BROKERS, DELRS., EXCGS., SERV.				
6510	REAL EST. OPER-LESR-AGT., ETC., AND TITLE ABSTRACT	9	50,042	44 , 02 1	2,476.20
6700 FIRE	HOLDING AND OTHER INVESTMENT COMPANIES Tot. Finance, insurance and real estate	13	62,021	49,658	2,793.26
7000 7200 7500 7500 7800 7800 7800 8010 8050 8100 8500 8900 8910	HOTELS, MOTELS, TRAILER PARKS AND OTHER LODGING PERSONAL SERVICES MISCELLANEOUS BUSINESS SERVICES AUTOMOBILE RENTAL, REPAIR AND OTHER SERVICES MISCELLANEOUS REPAIR SERVICES MOTION PICTURE THEATERS AND PRODUCTION AMUSEMENT AND RECREATION SERVICES PHYSICIANS, DENTISTS AND OTHERS HOSPITALS AND OTHER HEALTH SERVICES LEGAL SERVICES NONPROFIT MEMBERSHIP ORGANIZATIONS MISCELLANEOUS SERVICES ENGINEERING AND ARCHITECTURAL SERVICES	7 10 17 5 3 86 6	31,083 27,610 1,271,383 20,429 5,780 1,070,746 138,272	15,773 27,610 1,108,995 19,736 5,422 960,354 133,088	887.25 1,553.04 62,380.98 1,110.15 304.96 54,019.97 7,486.23
SERV 9300	TOT. SERVICES LOCAL GOVERNMENT - COUNTIES	143	3,044,378	2,738,663	154,049.83
9393 GOVT	LOCAL GOVERNMENT - MUNICIPALITIES Tot. Government	3	239 , 454	238,539	13,417.83
9999	NONCLASSIFIABLE ESTABLISHMENTS - (SERVICES)	4	312,700	288,146	16,208.22
тот-	TOTAL FOR ALL INDUSTRIES IN THIS LOCATION	509	12,352,896	10,710,082	602,402.65
TEL-	INTERSTATE TELECOMMUNICATIONS	14	13,689	13,689	581.78



#### TAXATION AND REVENUE DEPARTMENT STATE OF NEW MEXICO COMBINED REVENUE SYSTEM ANALYSIS OF GROSS RECEIPTS TAX BY STANDARD INDUSTRIAL CLASSIFICATION

PAGE 251 RUN DATE: 03/11/99 RUN NUMBER: 340.00

\* MONTHLY \* \* EDITED \*

LOCAT	ION : 11-119 PORTALES				
SIC CODE		NO. TAX RETURNS	TOTAL REPORTED GROSS RECEIPTS	TAXABLE GROSS RECEIPTS	REPORTED TAX DUE
1500 1620 1700 CONS	GENERAL BUILDING CONTRACTORS Non-Building Heavy Contractors, Except Highway Special Trade Contractors Tot. Contract Construction	22 43	346,547 619,762	157 , 415 315 , 755	9,740.09 19,537.31
2000 2800 3200 3600 3700 3900	FOOD AND KINDRED PRODUCTS, EXCEPT MEAT PRODUCTS CHEMICALS AND ALLIED PRODUCTS STONE, CLAY, GLASS, AND CONCRETE PRODUCTS ELECTRICAL MACHINERY, EQUIPMENT AND SUPPLIES TRANSPORTATION EQUIPMENT MISCELLANEOUS MANUFACTURING	_			
MFG-	MISCELLANEOUS MANUFACTURING Tot. Manufacturing	5 11	34,344 2,770,035	5,838 15,506	360.77 958.96
4000 4100 4200 4810 4830 4900	RAILROAD TRANSPORTATION LOCAL AND HIGHWAY PASSENGER TRANSPORTATION MOTOR FREIGHT TRANS., WAREHOUSING, TRANS. SERVICES TELEPHONE AND TELEGRAPH COMMUNICATIONS RADIO AND TELEVISION BROADCASTING ELECTRIC WATER AND SANITARY SERVICE UTILITIES	12 23 3	40,220 241,343 628,950	4,610 240,561 510,571	268.88 14,884.71 31,591.56
4920 TCU-	GAS UTILITIES Tot. Transportation, communications and utilities	43	1,299,270	1,099,136	67,992.64
5010 5020 5040	MOTOR VEHICLES AND AUTOMOTIVE EQUIPMENT DRUGS, CHEMICALS AND ALLIED PRODUCTS GROCERIES AND RELATED PRODUCTS		· / · / _ · · ·	.,,	.,
5070 5080	HARDWARE, PLUMBING AND HEATING EQUIP. AND SUPPLIES	4	9,668-	9,668-	598.21-
5090 5092	MACHINERY, EQUIPMENT AND SUPPLIES Miscellaneous Wholesalers Petroleum and Petroleum Products	3 21	6,737 38,403	5,339 28,654	330.34 1,772.99
WHSL	TOT. WHOLESALE TRADE	35	68,015	54 , 055	3,344.64
5200 5252 5300	BUILDING MATERIALS Farm Equipment Dealers General Merchandise, except department stores	5	110 013	118,000	7 000 50
5310	DEPARTMENT STORES	-	118,913	118,020	7,302.50
5400 5510 5540 5599	RETAIL FOOD STORES Motor vehicle dealers Gasoline service stations Miscellaneous vehicle and auto accessory dealers	6	1 , 4 16 , 362	1,221,755	75,596.06
5600	APPAREL AND ACCESSORY STORES	3	93,897	93,897	5,809.87
5700 5800	FURNITURE, HOME FURNISHINGS AND APPLIANCE STORES EATING AND DRINKING PLACES	4 10	162,287 502,742	161,773 499,985	10,009.70 30,936.55
		10	502,742	433,303	30, 930. 55

#### TAXATION AND REVENUE DEPARTMENT STATE OF NEW MEXICO COMBINED REVENUE SYSTEM ANALYSIS OF GROSS RECEIPTS TAX BY STANDARD INDUSTRIAL CLASSIFICATION

PAGE 252 RUN DATE: 03/11/99 RUN NUMBER: 340.00

- \* MONTHLY \*
- \* EDITED \*

# BUSINESS ACTIVITY REPORTED IN FEBRUARY, 1999

LOCATION : 11-119 PORTALES

SIC CODE		NO. TAX RETURNS	TOTAL REPORTED GROSS RECEIPTS	TAXABLE GROSS RECEIPTS	REPORTED TAX DUE
58 13 59 10 5920 5990 RETL	LIQUOR DISPENSERS - BY THE DRINK DRUG AND PROPRIETARY STORES PACKAGE LIQUOR STORES MISCELLANEOUS RETAILERS TOT. RETAIL TRADE	70 113	2,188,472 5,489,141	2,000,512 4,648,715	123, 775.06 287, 632.55
6000 6100 6120	BANKS CREDIT AGENCIES, EXCEPT BANKS AND S-AND-L ASSOC. SAVINGS AND LOAN ASSOCIATIONS	3	104,847	92 , 549	5,726.49
6200 6300	SECUTY. AND COMDTY. BROKERS, DELRS., EXCGS., SERV. Insurance agents, carriers, brokers and services	3	85,886	11,721	725.25
6510	REAL EST. OPER-LESR-AGT., ETC., AND TITLE ABSTRACT	5	7,571	4,871	301.37
FIRE	TOT. FINANCE, INSURANCE AND REAL ESTATE	16	206,771	117,609	7,277.05
7000	HOTELS, MOTELS, TRAILER PARKS AND OTHER LODGING				
7200 7300	PERSONAL SERVICES MISCELLANEOUS BUSINESS SERVICES	24 21	75,193	54,874	3,395.34
7500	AUTOMOBILE RENTAL, REPAIR AND OTHER SERVICES	10	166,185 46,012	119,343 41,235	7,384.36
7600	MISCELLANEOUS REPAIR SERVICES	10	94,719	92,608	2,551.40 5,730.12
7800	MOTION PICTURE THEATERS AND PRODUCTION	'	34,713	52,008	5,730.12
7900	AMUSEMENT AND RECREATION SERVICES	3	3,749	3,749	231.99
8010	PHYSICIANS, DENTISTS AND OTHERS	3 7	176,232	149,896	9.274.80
8060	HOSPITALS AND OTHER HEALTH SERVICES	3	20,945	20,945	1,296.00
8100	LEGAL SERVICES			,	,
8600	NONPROFIT MEMBERSHIP ORGANIZATIONS				
8900	MISCELLANEOUS SERVICES	59	296,118	219,110	13,557.45
SERV	TOT. SERVICES	140	914,326	736,933	45,597.76
тот-	TOTAL FOR ALL INDUSTRIES IN THIS LOCATION	401	11,367,321	6,987,707	432,340.91
			,	-,,	,
TEL-	INTERSTATE TELECOMMUNICATIONS	17	67,424	67,421	2,865.40

-

REPORT NO. 080

TAXATION AND REVENUE DEPARTMENT STATE OF NEW MEXICO COMBINED REVENUE SYSTEM ANALYSIS OF GROSS RECEIPTS TAX BY STANDARD INDUSTRIAL CLASSIFICATION

----

PAGE 253 RUN DATE: 03/11/99 RUN NUMBER: 340.00

\* MONTHLY \* \* EDITED \*

LOCAT	ION : 11-216 ELIDA				
SIC CODE		NO. TAX RETURNS	TOTAL REPORTED GROSS RECEIPTS	TAXABLE GROSS RECEIPTS	REPORTED TAX DUE
1700 CONS	SPECIAL TRADE CONTRACTORS TOT. CONTRACT CONSTRUCTION				
4100 4810 4900	LOCAL AND HIGHWAY PASSENGER TRANSPORTATION TELEPHONE AND TELEGRAPH COMMUNICATIONS ELECTRIC WATER AND SANITARY SERVICE UTILITIES	4	67-	67-	4.08-
TCU- 5090 WHSL	TOT. TRANSPORTATION, COMMUNICATIONS AND UTILITIES MISCELLANEOUS WHOLESALERS TOT. WHOLESALE TRADE	9	16,560	14,571	883.39
5300 5310 5400 5800 5990 RETL	GENERAL MERCHANDISE, EXCEPT DEPARTMENT STORES Department stores Retail food stores Eating and drinking places Miscellaneous Retailers Tot. Retail trade	3 9	68,851 114,162	2, 197 47, 508	133.20 2,880.19
6510 FIRE	REAL EST. OPER-LESR-AGT., ETC., AND TITLE ABSTRACT Tot. Finance, insurance and real estate				
7200 7300 7600	PERSONAL SERVICES Miscellaneous Business Services Miscellaneous Repair Services	3	7,156	5,840	354.03
8900 SERV	MISCELLANEOUS SERVICES Tot. Services	7	14,530	13,214	801.12
TOT-	TOTAL FOR ALL INDUSTRIES IN THIS LOCATION	30	147, 161	76,022	4 , 608 . 84
TEL-	INTERSTATE TELECOMMUNICATIONS	3	322	322	13.71

	IONTHLY * ANALYSIS OF GROSS RECEI		CO STEM INDUSTRIAL CLASSIF	ICATION	PAGE 254 RUN DATE: 03/11/99 RUN NUMBER: 340.00
1 00171		TIVITY REPORTED IN	FEBRUART, 1999		
	ON : 11-310 DORA				
SIC CODE		NO. TAX RETURNS	TOTAL REPORTED Gross receipts	TAXABLE GROSS RECEIPTS	REPORTED TAX DUE
1700 CONS 4100 4810 4900 TCU- 5080 WHSL 5540	SPECIAL TRADE CONTRACTORS TOT. CONTRACT CONSTRUCTION LOCAL AND HIGHWAY PASSENGER TRANSPORTATION TELEPHONE AND TELEGRAPH COMMUNICATIONS ELECTRIC WATER AND SANITARY SERVICE UTILITIE TOT. TRANSPORTATION, COMMUNICATIONS AND UTIL MACHINERY, EQUIPMENT AND SUPPLIES TOT. WHOLESALE TRADE GASOLINE SERVICE STATIONS		25,774	22,485	1,236.69
5700 5990 Retl	FURNITURE, HOME FURNISHINGS AND APPLIANCE ST MISCELLANEOUS RETAILERS TOT. RETAIL TRADE	ORES 5	5,380	5,189	285.40
7300 8900 SERV	MISCELLANEOUS BUSINESS SERVICES MISCELLANEOUS SERVICES TOT. SERVICES	4	939	883	48.54
TOT-	TOTAL FOR ALL INDUSTRIES IN THIS LOCATION	21	36,854	33,241	1,828.25
TEL-	INTERSTATE TELECOMMUNICATIONS	3	673-	673-	28.60-





PAGE 255 RUN DATE: 03/11/99 RUN NUMBER: 340.00

\* MONTHLY \* \* EDITED \*

# BUSINESS ACTIVITY REPORTED IN FEBRUARY, 1999

# LOCATION : 11-408

SIC	NO. TAX	TOTAL REPORTED	TAXABLE	REPORTED
CODE	RETURNS	GROSS RECEIPTS	GROSS RECEIPTS	TAX DUE

8

з

15

2

#### TELEPHONE AND TELEGRAPH COMMUNICATIONS 4810

4900 ELECTRIC WATER AND SANITARY SERVICE UTILITIES TOT. TRANSPORTATION, COMMUNICATIONS AND UTILITIES TCU-

CAUSEY

- PETROLEUM AND PETROLEUM PRODUCTS 5092
- WHSL TOT. WHOLESALE TRADE
- HARDWARE STORES 5251
- 5300 GENERAL MERCHANDISE, EXCEPT DEPARTMENT STORES
- MISCELLANEOUS RETAILERS 5990
- RETL TOT. RETAIL TRADE

#### 7300 MISCELLANEOUS BUSINESS SERVICES MISCELLANEOUS SERVICES 8900

- SERV TOT. SERVICES

- TOT-TOTAL FOR ALL INDUSTRIES IN THIS LOCATION
- INTERSTATE TELECOMMUNICATIONS TEL-

700

4.814

25.125

379

700

4,742

24.830

379

1,303.58

16.10

248.96

36.71

PAGE 256 RUN DATE: 03/11/99 RUN NUMBER: 340.00

\* MONTHLY \* \* EDITED \*

BUSINESS ACTIVITY REPORTED IN FEBRUARY, 1999

# LOCATION : 11-502 FLOYD

SIC CODE		NO. TAX RETURNS	TOTAL REPORTED GROSS RECEIPTS	TAXABLE GROSS RECEIPTS	REPORTED TAX DUE
4100 4810 4900	LOCAL AND HIGHWAY PASSENGER TRANSPORTATION TELEPHONE AND TELEGRAPH COMMUNICATIONS ELECTRIC WATER AND SANITARY SERVICE UTILITIES	5	1,358-	1,358-	71.30-
4920 TCU-	GAS UTILITIES TOT. TRANSPORTATION, COMMUNICATIONS AND UTILITIES	8	19,856	14,356	753.67
5020 WHSL	DRUGS, CHEMICALS AND ALLIED PRODUCTS Tot. Wholesale trade				
5990 RETL	MISCELLANEOUS RETAILERS Tot. Retail trade	6 6	94 94	94 94	4.89 4.89
6510 FIRE	REAL EST. OPER-LESR-AGT., ETC., AND TITLE ABSTRACT Tot. Finance, insurance and real estate				
7300 8900 SERV	MISCELLANEOUS BUSINESS SERVICES MISCELLANEOUS SERVICES Tot. Services	4	1,401	1,000	52.48
тот-	TOTAL FOR ALL INDUSTRIES IN THIS LOCATION	21	24, 128	18,226	956.85
TEL-	INTERSTATE TELECOMMUNICATIONS	4	364	364	15.47

#### TAXATION AND REVENUE DEPARTMENT STATE OF NEW MEXICO COMBINED REVENUE SYSTEM ANALYSIS OF GROSS RECEIPTS TAX BY STANDARD INDUSTRIAL CLASSIFICATION

\* MONTHLY \* \* EDITED \*

# BUSINESS ACTIVITY REPORTED IN FEBRUARY, 1999

# LOCATION : 11-011 RMDR ROOSEVELT CNTY

SIC CODE		NO. TAX RETURNS	TOTAL REPORTED GROSS RECEIPTS	TAXABLE GROSS RECEIPTS	REPORTED TAX DUE
1389 Mine	OIL AND GAS FIELD SERVICES, EXCEPT DRILLING Tot. Mining				
1500 1610 1700	GENERAL BUILDING CONTRACTORS Highway contractors Special trade contractors	5	583,239	534,075	28,038.94
CONS	TOT. CONTRACT CONSTRUCTION	10	590,942	540,076	28,354.00
2000 2400 MFG-	FOOD AND KINDRED PRODUCTS, EXCEPT MEAT PRODUCTS Lumber, wood and paper products Tot. Manufacturing				
4000 4200	RAILROAD TRANSPORTATION Motor Freight Trans., Warehousing, Trans. Services	5	347,398	24, 127	1.266.65
4810 4900	TELEPHONE AND TELEGRAPH COMMUNICATIONS ELECTRIC WATER AND SANITARY SERVICE UTILITIES	17	57,942	57,903	3,039.93
4920 TCU-	GAS UTILITIES TOT. TRANSPORTATION, COMMUNICATIONS AND UTILITIES	3 29	49,485 933,837	45,064 581,193	2,365.85 30,512.67
5090 Whsl	MISCELLANEOUS WHOLESALERS Tot. WHOLESALE TRADE	6 6	24,093 24,093	18,716 18,716	982.60 982.60
5252 5300 5310 5510 5540 5600	FARM EQUIPMENT DEALERS GENERAL MERCHANDISE, EXCEPT DEPARTMENT STORES DEPARTMENT STORES MOTOR VEHICLE DEALERS GASOLINE SERVICE STATIONS APPAREL AND ACCESSORY STORES	3	4,397	4,397	230.82
5700 5990	FURNITURE, HOME FURNISHINGS AND APPLIANCE STORES	14	7.003	7.003	367.47
RETL	TOT. RETAIL TRADE	23	15,753	15,753	826.83
6510 FIRE	REAL EST. OPER-LESR-AGT., ETC., AND TITLE ABSTRACT Tot. Finance, insurance and real estate	3 3	5,844 5,844	927 927	48.66 48.66
7200 7300 7600 8900 SERV	PERSONAL SERVICES MISCELLANEOUS BUSINESS SERVICES MISCELLANEOUS REPAIR SERVICES MISCELLANEOUS SERVICES TOT. SERVICES	3 11 18	26 , 850 62 , 948 95 , 359	26,094 30,753 61,923	1,369.95 1,614.55 3,250.98

#### TAXATION AND REVENUE DEPARTMENT STATE OF NEW MEXICO Combined Revenue System Analysis of Gross Receipts TAX by Standard Industrial Classification

\* MONTHLY \* \* EDITED \*

# BUSINESS ACTIVITY REPORTED IN FEBRUARY, 1999

# LOCATION : 11-011 RMDR ROOSEVELT CNTY

SIC CODE		NO. TAX RETURNS	TOTAL REPORTED GROSS RECEIPTS	TAXABLE GROSS RECEIPTS	REPORTED TAX DUE
TOT-	TOTAL FOR ALL INDUSTRIES IN THIS LOCATION	94	2,706,812	1,247,302	65,483.20
TEL-	INTERSTATE TELECOMMUNICATIONS	10	12,250	12,250	520.61



## TAXATION AND REVENUE DEPARTMENT STATE OF NEW MEXICO COMBINED REVENUE SYSTEM ANALYSIS OF GROSS RECEIPTS TAX BY STANDARD INDUSTRIAL CLASSIFICATION

PAGE 259 RUN DATE: 03/11/99 RUN NUMBER: 340.00

-----

\* MONTHLY \* \* EDITED \*

LOCATI	CON : 29-120 BERNALILLO				
SIC CODE		NO. TAX RETURNS	TOTAL REPORTED Gross receipts	TAXABLE GROSS RECEIPTS	REPORTED TAX DUE
0100 0800 AGRI	AGRICULTURAL PRODUCTION FORESTRY AND FISHERIES TOT. AGRICULTURE				
1094 MINE	URANIUM TOT. MINING				
1500 1610	GENERAL BUILDING CONTRACTORS HIGHWAY CONTRACTORS	10	259,367	258,695	15,845.08
1620 1700 CONS	NON-BUILDING HEAVY CONTRACTORS, EXCEPT HIGHWAY Special trade contractors Tot. Contract construction	16 29	366,624 716,402	168,032 505,129	10,291.94 30,939.14
2400 2700 2900 3200 3400 3600	LUMBER, WOOD AND PAPER PRODUCTS PRINTING AND PUBLISHING PETROLEUM REFINING AND RELATED INDUSTRIES STONE, CLAY, GLASS, AND CONCRETE PRODUCTS PRIMARY METAL INDUST., FABRICATED METAL PRODUCTS ELECTRICAL MACHINERY,EQUIPMENT AND SUPPLIES				
3900 MFG-	MISCELLANEOUS MANUFACTURING TOT. MANUFACTURING	10 18	743,367 2,309,505	3,257 266,120	199.50 16,299.86
4200 4810 4900 4920	MOTOR FREIGHT TRANS., WAREHOUSING, TRANS. SERVICES TELEPHONE AND TELEGRAPH COMMUNICATIONS ELECTRIC WATER AND SANITARY SERVICE UTILITIES GAS UTILITIES	21	185,200	180,667	11,065.86
TCU-	TOT. TRANSPORTATION, COMMUNICATIONS AND UTILITIES	27	680,092	550,605	33,724.56
5020 5040	DRUGS, CHEMICALS AND ALLIED PRODUCTS GROCERIES AND RELATED PRODUCTS				
5070 5080	HARDWARE, PLUMBING AND HEATING EQUIP. AND SUPPLIES MACHINERY, EQUIPMENT AND SUPPLIES	5	544	407	24.93
5090 WHSL	MISCELLANEOUS WHOLESALERS Tot. WHOLESALE TRADE	11 21	67,417 76,782	4,576 8,904	280.28 545.38
5300 5310	GENERAL MERCHANDISE, EXCEPT DEPARTMENT STORES Department stores	5	129,788	92,985	5,695.31
5400 5540 5599 5600	RETAIL FOOD STORES GASOLINE SERVICE STATIONS MISCELLANEOUS VEHICLE AND AUTO ACCESSORY DEALERS APPAREL AND ACCESSORY STORES	4 4	114,187 157,510	106,599 140,110	6,529.18 8,581.71
5800 5813 5910	EATING AND DRINKING PLACES LIQUOR DISPENSERS - BY THE DRINK DRUG AND PROPRIETARY STORES	6 4	454,325 105,260	454, 158 102, 222	27,817.17 6,261.09

\* MONTHLY \* \* EDITED \*

# BUSINESS ACTIVITY REPORTED IN FEBRUARY, 1999

LOCATION : 29-120 BERNALILLO

SIC CODE		NO. TAX RETURNS	TOTAL REPORTED Gross receipts	TAXABLE GROSS RECEIPTS	REPORTED Tax due
5990 RETL	MISCELLANEOUS RETAILERS Tot. Retail trade	46 74	3 19 , 524 1 , 475 , 365	277,157 1,219,664	16,975.63 74,704.20
6000 6100 6200 6300 6510 6550	BANKS CREDIT AGENCIES, EXCEPT BANKS AND S-AND-L ASSOC. SECUTY. AND COMDTY. BROKERS, DELRS., EXCGS., SERV. INSURANCE AGENTS, CARRIERS, BROKERS AND SERVICES REAL EST. OPER-LESR-AGT., ETC., AND TITLE ABSTRACT REAL ESTATE SUBDIVIDERS AND DEVELOPERS	5	95,389	95,371	5,841.45
FIRE	TOT. FINANCE, INSURANCE AND REAL ESTATE	12	183,729	174,839	10,708.91
7000 7200 7391 7500 7600 7900 8010 8100 8200 8600 8900 SERV	HOTELS, MOTELS, TRAILER PARKS AND OTHER LODGING PERSONAL SERVICES MISCELLANEOUS BUSINESS SERVICES COMMERCIAL RESEARCH AND DEVELOPMENT LABORATORIES AUTOMOBILE RENTAL, REPAIR AND OTHER SERVICES MISCELLANEOUS REPAIR SERVICES AMUSEMENT AND RECREATION SERVICES PHYSICIANS, DENTISTS AND OTHERS LEGAL SERVICES EDUCATIONAL SERVICES NONPOFIT MEMBERSHIP ORGANIZATIONS MISCELLANEOUS SERVICES TOT. SERVICES	11 13 5 44 83	83,059 50,743 29,346 133,660 373,052	83,059 45,875 28,850 82,713 298,135	5,087.39 2,797.59 1,767.06 5,066.20 18,260.79
тот-	TOTAL FOR ALL INDUSTRIES IN THIS LOCATION	268	5,827,404	3,028,277	185,481.76
TEL-	INTERSTATE TELECOMMUNICATIONS	18	27,722	27,720	1,178.11

. th



#### TAXATION AND REVENUE DEPARTMENT STATE OF NEW MEXICO COMBINED REVENUE SYSTEM ANALYSIS OF GROSS RECEIPTS TAX BY STANDARD INDUSTRIAL CLASSIFICATION

# PAGE 261 RUN DATE: 03/11/99

\* MONTHLY \* \* EDITED \*

LOCATION	20-217	IEME7	SPRINGS
LUCATION	23-21/	UCMEL	SPRINGS

SIC CODE		NO. TAX RETURNS	TOTAL REPORTED Gross receipts	TAXABLE GROSS RECEIPTS	REPORTED TAX DUE
1500 1700 CONS	GENERAL BUILDING CONTRACTORS Special trade contractors Tot. Contract construction	12	51,371	48,623	3,008.56
3600 MFG-	ELECTRICAL MACHINERY, EQUIPMENT AND SUPPLIES Tot. Manufacturing				
48 10 4900 TCU-	TELEPHONE AND TELEGRAPH COMMUNICATIONS ELECTRIC WATER AND SANITARY SERVICE UTILITIES TOT. TRANSPORTATION, COMMUNICATIONS AND UTILITIES	16 3 19	26,450 25,644 52,094	25,749 19,952 45,702	1,593.23 1,234.56 2,827.79
5090 WHSL	MISCELLANEOUS WHOLESALERS Tot. Wholesale trade	3 3	706 , 308 706 , 308	621 621	38.44 38.44
5300 5400 5600 5700 5800 5990 Retl	GENERAL MERCHANDISE, EXCEPT DEPARTMENT STORES RETAIL FOOD STORES APPAREL AND ACCESSORY STORES FURNITURE, HOME FURNISHINGS AND APPLIANCE STORES EATING AND DRINKING PLACES MISCELLANEOUS RETAILERS TOT. RETAIL TRADE	3 14 21	829 42,074 50,648	829 42,041 50,615	51.31 2,600.98 3,131.50
6510 FIRE	REAL EST. OPER-LESR-AGT., ETC., AND TITLE ABSTRACT Tot. Finance, insurance and real estate				
7200 7300 7500	PERSONAL SERVICES MISCELLANEOUS BUSINESS SERVICES Automobile Rental, Repair and other services	4	19,217	1,217	75.29
8600 8900 SERV	NONPROFIT MEMBERSHIP ORGANIZATIONS MISCELLANEOUS SERVICES TOT. SERVICES	7 14	5,178 26,376	5,178 8,376	320.38 518.25
TOT-	TOTAL FOR ALL INDUSTRIES IN THIS LOCATION	72	905,965	173,007	10,704.55
TEL-	INTERSTATE TELECOMMUNICATIONS	6	3,393	3,393	144.19

#### TAXATION AND REVENUE DEPARTMENT STATE OF NEW MEXICO COMBINED REVENUE SYSTEM ANALYSIS OF GROSS RECEIPTS TAX BY STANDARD INDUSTRIAL CLASSIFICATION

\* MONTHLY \* \* EDITED \*

BUSINESS ACTIVITY REPORTED IN FEBRUARY, 1999

#### CUBA LOCATION : 29-311

SIC CODE		NO. TAX RETURNS	TOTAL REPORTED Gross receipts	TAXABLE GROSS RECEIPTS	REPORTED TAX DUE
1500 1700 CONS	GENERAL BUILDING CONTRACTORS Special trade contractors Tot. Contract construction	8	7 , 058	7,058	427.88
2900 3600 MFG-	PETROLEUM REFINING AND RELATED INDUSTRIES Electrical Machinery,equipment and supplies Tot. Manufacturing				
4200 4810 4900	MOTOR FREIGHT TRANS., WAREHOUSING, TRANS. SERVICES TELEPHONE AND TELEGRAPH COMMUNICATIONS ELECTRIC WATER AND SANITARY SERVICE UTILITIES	4 15	8,801 44,189	8 , 80 1 39 , 349	533.55 2,385.55
4920 TCU-	GAS UTILITIES Tot. Transportation, communications and utilities	22	137,642	109,620	6,645.75
5040 5090 WHSL	GROCERIES AND RELATED PRODUCTS MISCELLANEOUS WHOLESALERS TOT. WHOLESALE TRADE	4	86,902	56	3.40
5200 5251 5300 5400 5540 5599	BUILDING MATERIALS HARDWARE STORES GENERAL MERCHANDISE, EXCEPT DEPARTMENT STORES RETAIL FOOD STORES GASOLINE SERVICE STATIONS MISCELLANEOUS VEHICLE AND AUTO ACCESSORY DEALERS	5 5	177,591 58,224	111,872 52,379	6,782.24 3,175.48
5600 5800 5990 RETL	APPAREL AND ACCESSORY STORES Eating and Drinking places Miscellaneous Retailers Tot. Retail trade	8 16 40	26,019 90,228 518,126	26,019 70,260 416,822	1,577.42 4,258.92 25,269.29
6000 FIRE	BANKS Tot. Finance, insurance and real estate				
7000 7200 7300	HOTELS, MOTELS, TRAILER PARKS AND OTHER LODGING Personal Services Miscellaneous business services				
7500 8010	AUTOMOBILE RENTAL, REPAIR AND OTHER SERVICES PHYSICIANS, DENTISTS AND OTHERS	6	59 , 299	52,797	3,200.83
8900 SERV	MISCELLANEOUS SERVICES TOT. SERVICES	12 23	51,031 152,576	28,003 123,047	1,697.70 7,459.73
9393	LOCAL GOVERNMENT - MUNICIPALITIES				

LOCAL GOVERNMENT TOT. GOVERNMENT 9393 MUNICIPALITIES

GOVT

#### TAXATION AND REVENUE DEPARTMENT STATE OF NEW MEXICO COMBINED REVENUE SYSTEM ANALYSIS OF GROSS RECEIPTS TAX BY STANDARD INDUSTRIAL CLASSIFICATION

\* MONTHLY \* \* EDITED \*

LOCAT	CON : 29-311 CUBA				
SIC CODE		NO. TAX Returns	TOTAL REPORTED GROSS RECEIPTS	TAXABLE GROSS RECEIPTS	REPORTED TAX DUE
TOT-	TOTAL FOR ALL INDUSTRIES IN THIS LOCATION	102	942,958	695,403	42,158.26
TEL-	INTERSTATE TELECOMMUNICATIONS	7	1,972	1,972	83.82

REPORT NO	STA COMBI	AND REVENUE DE TE OF NEW MEXI NED REVENUE SY	CO STEM		PAGE 264 RUN DATE: 03/11/99 RUN NUMBER: 340.00
	MONTHLY * ANALYSIS OF GROSS RECEIPTS T EDITED *	AX BY STANDARD	INDUSTRIAL CLASSIF	ICATION	
	BUSINESS ACTIVIT	Y REPORTED IN	FEBRUARY, 1999		
LOCAT	ION : 29-409 SAN YSIDRO				
SIC CODE		NO. TAX Returns	TOTAL REPORTED GROSS RECEIPTS	TAXABLE GROSS RECEIPTS	REPORTED TAX DUE
1500 1620 1700 CONS	GENERAL BUILDING CONTRACTORS Non-Building Heavy Contractors, Except Highway Special Trade Contractors Tot. Contract Construction				
2900 MFG-	PETROLEUM REFINING AND RELATED INDUSTRIES Tot. Manufacturing				
4810 4900 TCU-	TELEPHONE AND TELEGRAPH COMMUNICATIONS Electric water and sanitary service utilities Tot. Transportation, communications and utilities	12	27, 190	24,484	1,467.85
5080 5090 Whsl	MACHINERY, EQUIPMENT AND SUPPLIES Miscellaneous Wholesalers Tot. Wholesale trade	4	20,372	8,886	533.16
5300 5540 5990 Retl	GENERAL MERCHANDISE, EXCEPT DEPARTMENT STORES GASOLINE SERVICE STATIONS MISCELLANEOUS RETAILERS TOT. RETAIL TRADE	9 13	48,237 172,208	24,297 125,802	1,457.70 7,548.02
7300 8900 SERV	MISCELLANEOUS BUSINESS SERVICES MISCELLANEOUS SERVICES Tot. Services	6	15,425	15,425	925.52
тот-	TOTAL FOR ALL INDUSTRIES IN THIS LOCATION	41	363 , 563	293,122	17,587.23
TEL-	INTERSTATE TELECOMMUNICATIONS	5	221	221	9.41

PAGE 265 RUN DATE: 03/11/99 RUN NUMBER: 340.00

\* MONTHLY \* \* EDITED \*

LOCATION	:	29-504	CORRALES
----------	---	--------	----------

SIC CODE		NO. TAX RETURNS	TOTAL REPORTED GROSS RECEIPTS	TAXABLE GROSS RECEIPTS	REPORTED TAX DUE
0700 AGRI	AGRICULTURAL SERVICES Tot. Agriculture				
1094 MINE	URANIUM Tot. Mining				
1500 1700 CONS	GENERAL BUILDING CONTRACTORS SPECIAL TRADE CONTRACTORS TOT. CONTRACT CONSTRUCTION	17 25 42	129,724 516,566 646,290	112,763 445,359 558,122	6,906.75 27,278.24 34,184.99
2700 3200 3400 3600	PRINTING AND PUBLISHING STONE, CLAY, GLASS, AND CONCRETE PRODUCTS PRIMARY METAL INDUST., FABRICATED METAL PRODUCTS ELECTRICAL MACHINERY,EQUIPMENT AND SUPPLIES				
3900 MFG-	MISCELLANEOUS MANUFACTURING Tot. Manufacturing	6 12	81,687 110,079	9,320 24,437	570.87 1,496.74
4100 4810 4900 4920	LOCAL AND HIGHWAY PASSENGER TRANSPORTATION TELEPHONE AND TELEGRAPH COMMUNICATIONS ELECTRIC WATER AND SANITARY SERVICE UTILITIES GAS UTILITIES	10	175,605	175 , 604	10,755.73
TCU-	TOT. TRANSPORTATION, COMMUNICATIONS AND UTILITIES	13	577,705	543,689	33, 300.99
5080 5090 WHSL	MACHINERY, EQUIPMENT AND SUPPLIES MISCELLANEOUS WHOLESALERS TOT. WHOLESALE TRADE	15	181,730	8,201	502.30
5300	GENERAL MERCHANDISE, EXCEPT DEPARTMENT STORES	3	6,222	6,222	381.07
5310 5600 5800	DEPARTMENT STORES APPAREL AND ACCESSORY STORES EATING AND DRINKING PLACES	3	12,344	12,344	756.06
5813 5990	LIQUOR DISPENSERS - BY THE DRINK MISCELLANEOUS RETAILERS	3 42	13,550 532,512	13,550 494,212	829.93 30,267.46
RETL	TOT. RETAIL TRADE	54	643,226	604,926	37,048.67
6000 6510 FIRE	BANKS REAL EST. OPER-LESR-AGT., ETC., AND TITLE ABSTRACT TOT. FINANCE, INSURANCE AND REAL ESTATE				
7000 7200 7300	HOTELS, MOTELS, TRAILER PARKS AND OTHER LODGING Personal Services Miscellaneous Business Services	9 34	25,511 224,297	25,511 121,037	1,562.51 7,413.49
7500 7600	AUTOMOBILE RENTAL, REPAIR AND OTHER SERVICES Miscellaneous repair services	3	26,781	6,330	387.71

\* MONTHLY \*

\* EDITED \*

LOCATION : 29-504 CORRALES	
----------------------------	--

SIC CODE		NO. TAX RETURNS	TOTAL REPORTED Gross receipts	TAXABLE GROSS RECEIPTS	REPORTED Tax due
7800 8010 8060 8100 8200	MOTION PICTURE THEATERS AND PRODUCTION PHYSICIANS, DENTISTS AND OTHERS Hospitals and other health services Legal services Educational services	6 3	15,865 31,732	15,865 31,732	971.70 1,943.55
8600 8900	NONPROFIT MEMBERSHIP ORGANIZATIONS MISCELLANEOUS SERVICES ENCINEERING AND ADDUITECTURAL SERVICES	33	271,820	124,100	7,601.12
8910 ENGINEERING AND ARCHITECTURAL SER SERV TOT. SERVICES		99	726,798	372 , 376	22,807.97
тот-	TOTAL FOR ALL INDUSTRIES IN THIS LOCATION	243	3,214,143	2,332,158	142,841.64
TEL-	INTERSTATE TELECOMMUNICATIONS	12	36,925	36,925	1 , 569 . 29



#### TAXATION AND REVENUE DEPARTMENT STATE OF NEW MEXICO COMBINED REVENUE SYSTEM ANALYSIS OF GROSS RECEIPTS TAX BY STANDARD INDUSTRIAL CLASSIFICATION

PAGE 267 RUN DATE: 03/11/99 RUN NUMBER: 340.00

\* MONTHLY \* \* EDITED \*

# BUSINESS ACTIVITY REPORTED IN FEBRUARY, 1999

LOCATION : 29-524 RIO RANCHO

SIC CODE		NO. TAX Returns	TOTAL REPORTED GROSS RECEIPTS	TAXABLE GROSS RECEIPTS	REPORTED TAX DUE
1094 MINE	URANIUM Tot. Mining				
1500 1610	GENERAL BUILDING CONTRACTORS HIGHWAY CONTRACTORS	48	2,255,913	1,640,025	101,476.54
1620 1700	NON-BUILDING HEAVY CONTRACTORS, EXCEPT HIGHWAY Special trade contractors	65	2,668,221	311,727	19,288.11
CONS	TOT. CONTRACT CONSTRUCTION	118	5,392,385	2,396,626	148,291.21
2700 2900 3200	PRINTING AND PUBLISHING PETROLEUM REFINING AND RELATED INDUSTRIES STONE, CLAY, GLASS, AND CONCRETE PRODUCTS	4	197, 195	143,919	8,905.02
3400	PRIMARY METAL INDUST., FABRICATED METAL PRODUCTS	4	275, 106	105,372	6,519,89
3500	MACHINERY, EXCEPT ELECTRICAL	Ĝ	280,639	6,912	427.69
3600 3670 3800	ELECTRICAL MACHINERY, EQUIPMENT AND SUPPLIES ELECTRONIC COMPONENTS AND ACCESSORIES PROF., SCIENTIF., OPTIC., OTHER PRECIS. INSTRUMTS.	3	22,371	22,264	1,377.60
3900	MISCELLANEOUS MANUFACTURING	23	858,286	228,304	14,126,28
MFG-	TOT. MANUFACTURING	46	3,713,078	817,977	50,612.32
4100 4200 4810 4830 4900 4920 TCU-	LOCAL AND HIGHWAY PASSENGER TRANSPORTATION MOTOR FREIGHT TRANS., WAREHOUSING, TRANS. SERVICES TELEPHONE AND TELEGRAPH COMMUNICATIONS RADIO AND TELEVISION BROADCASTING ELECTRIC WATER AND SANITARY SERVICE UTILITIES GAS UTILITIES TOT. TRANSPORTATION, COMMUNICATIONS AND UTILITIES				
5010 5020 5040	MOTOR VEHICLES AND AUTOMOTIVE EQUIPMENT Drugs, Chemicals and Allied Products Groceries and Related Products	3	162 , 880	89,146	5,515.90
5060	ELECTRICAL GOODS AND HOUSEHOLD APPLIANCES	3	712,546	257	15.88
5070	HARDWARE, PLUMBING AND HEATING EQUIP. AND SUPPLIES	7	219,710	20,454	1,265.57
5080	MACHINERY, EQUIPMENT AND SUPPLIES	5	61,934	51,557	3, 190.09
5090	MISCELLANEOUS WHOLESALERS	30	737,002	331,499	20,511.49
5092 WHSL	PETROLEUM AND PETROLEUM PRODUCTS Tot. Wholesale trade	52	1,991,367	589,383	36,468.10
5200 5251	BUILDING MATERIALS HARDWARE STORES				
5300	GENERAL MERCHANDISE, EXCEPT DEPARTMENT STORES	6	91,580	88,372	5,468.05
5310 5400	DEPARTMENT STORES RETAIL FOOD STORES	11	4 , 640 , 050	4,337,816	268 , 402 . 36

\* MONTHLY \* \* EDITED \*

# BUSINESS ACTIVITY REPORTED IN FEBRUARY, 1999

### LOCATION : 29-524 RIO RANCHO

SIC CODE		NO. TAX RETURNS	TOTAL REPORTED GROSS RECEIPTS	TAXABLE GROSS RECEIPTS	REPORTED Tax due
5540 5599 5600	GASOLINE SERVICE STATIONS Miscellaneous vehicle and auto accessory dealers Apparel and accessory stores	3	162,545	141,862	8,777.71
5700 5800	FURNITURE, HOME FURNISHINGS AND APPLIANCE STORES Eating and Drinking Places	16	851,729	848,093	52,475,79
5813	LIQUOR DISPENSERS - BY THE DRINK	3	180, 123	180, 123	11,145.09
5910	DRUG AND PROPRIETARY STORES	-	,	,	,
5920 5990	PACKAGE LIQUOR STORES	117	2,925,721	2 705 895	107 400 AE
RETL	MISCELLANEOUS RETAILERS Tot. Retail trade	168	17,427,973	2,705,895 10,322,581	167,422.05 638.704.52
6000	BANKS	6	124,557	100,373	6,210.59
6100 6200	CREDIT AGENCIES, EXCEPT BANKS AND S-AND-L ASSOC. SECUTY. AND COMDTY. BROKERS, DELRS., EXCGS., SERV.	3	26.554	26,554	1,643.01
6300	INSURANCE AGENTS, CARRIERS, BROKERS AND SERVICES	3	76,275	8,504	526.19
6510	REAL EST. OPER-LESR-AGT., ETC., AND TITLE ABSTRACT	28	356, 559	300, 203	18,575.10
6550	REAL ESTATE SUBDIVIDERS AND DEVELOPERS	3	21.002	21.000	4 040 00
6700 FIRE	HOLDING AND OTHER INVESTMENT COMPANIES TOT. FINANCE, INSURANCE AND REAL ESTATE	46	31,002 2,716,150	31,002 2,366,139	1,918.26 146,404.89
			2,710,100	2,000,100	140,404.00
7000	HOTELS, MOTELS, TRAILER PARKS AND OTHER LODGING		077 700		
7200 7300	PERSONAL SERVICES Miscellaneous business services	58 75	357,780 2,633,733	354,394 1,817,655	21,928.15
7500	AUTOMOBILE RENTAL, REPAIR AND OTHER SERVICES	22	480, 105	448,955	112,467.42 27,779.09
7600	MISCELLANEOUS REPAIR SERVICES	-9	52,404	19,400	1,200.36
7900	AMUSEMENT AND RECREATION SERVICES		,		,
8010	PHYSICIANS, DENTISTS AND OTHERS	29	513,388	513,275	31,758.89
8060	HOSPITALS AND OTHER HEALTH SERVICES	14	545,044	494,515	30,598.12
8 100 8600	LEGAL SERVICES Nonprofit membership organizations	10 3	72,945 9,997	72,945 192-	4,513.49 11.87-
8900	MISCELLANEOUS SERVICES	140	2,515,819	1,393,541	86.225.37
8910	ENGINEERING AND ARCHITECTURAL SERVICES	8	343, 185	311,845	19,295.42
SERV	TOT. SERVICES	373	7,602,983	5,504,915	340,616.71
тот-	TOTAL FOR ALL INDUSTRIES IN THIS LOCATION	829	46,837,933	29,085,104	1,799,635.78
TEL-	INTERSTATE TELECOMMUNICATIONS	11	212,579	212,578	9 , 034 . 56

#### TAXATION AND REVENUE DEPARTMENT STATE OF NEW MEXICO COMBINED REVENUE SYSTEM ANALYSIS OF GROSS RECEIPTS TAX BY STANDARD INDUSTRIAL CLASSIFICATION

PAGE 269 RUN DATE: 03/11/99 RUN NUMBER: 340.00

\* MONTHLY \*

\* EDITED \*

# BUSINESS ACTIVITY REPORTED IN FEBRUARY, 1999

### LOCATION : 29-029 RMDR SANDOVAL CNTY

SIC CODE		NO. TAX RETURNS	TOTAL REPORTED GROSS RECEIPTS	TAXABLE GROSS RECEIPTS	REPORTED TAX DUE
0100 AGRI	AGRICULTURAL PRODUCTION TOT. AGRICULTURE				
1094 1389 Mine	URANIUM OIL AND GAS FIELD SERVICES, EXCEPT DRILLING TOT. MINING	5	96,934	94,954	5,341.19
1500 1610 1620 1700 CONS	GENERAL BUILDING CONTRACTORS Highway contractors Non-Building Heavy contractors, except Highway Special Trade contractors Tot. Contract construction	33 4 4 57 98	3,114,361 146,997 172,383 1,207,527 4,641,268	2,744,126 146,664 172,383 763,756 3,826,929	154,357.12 8,249.83 9,696.56 42,961.28 215,264.79
2400 2700 3200 3500 3500 3600 3670 3800 3900 MFG-	LUMBER, WOOD AND PAPER PRODUCTS PRINTING AND PUBLISHING STONE, CLAY, GLASS, AND CONCRETE PRODUCTS PRIMARY METAL INDUST., FABRICATED METAL PRODUCTS MACHINERY, EXCEPT ELECTRICAL ELECTRICAL MACHINERY, EQUIPMENT AND SUPPLIES ELECTRONIC COMPONENTS AND ACCESSORIES PROF., SCIENTIF., OPTIC., OTHER PRECIS. INSTRUMTS. MISCELLANEOUS MANUFACTURING TOT. MANUFACTURING	0 5 13 28	13,017- 553,483 416,746 1,021,467	7,536- 513,936 60,164 584,394	423.90- 28,908.91 3,384.23 32,872.17
4100 4200 4810 4830 4900 4920 TCU-	LOCAL AND HIGHWAY PASSENGER TRANSPORTATION MOTOR FREIGHT TRANS., WAREHOUSING, TRANS. SERVICES TELEPHONE AND TELEGRAPH COMMUNICATIONS RADIO AND TELEVISION BROADCASTING ELECTRIC WATER AND SANITARY SERVICE UTILITIES GAS UTILITIES TOT. TRANSPORTATION, COMMUNICATIONS AND UTILITIES	19 8 31	420,934 824,796 1,538,339	412,117 674,360 1,269,253	23,181.62 37,932.77 71,395.49
5020 5040 5080 5090 5092 WHSL	DRUGS, CHEMICALS AND ALLIED PRODUCTS GROCERIES AND RELATED PRODUCTS MACHINERY, EQUIPMENT AND SUPPLIES MISCELLANEOUS WHOLESALERS PETROLEUM AND PETROLEUM PRODUCTS TOT. WHOLESALE TRADE	22 29	332 , 607 525 , 802	43, 158 57, 252	2,427.63 3,220.46
5300 5310 5400 5540 5600	GENERAL MERCHANDISE, EXCEPT DEPARTMENT STORES DEPARTMENT STORES RETAIL FOOD STORES GASOLINE SERVICE STATIONS APPAREL AND ACCESSORY STORES	5 6 4	11,458 90,240 21,280	9,544 75,131 20,495	536.84 4,226.13 1,152.84

#### TAXATION AND REVENUE DEPARTMENT STATE OF NEW MEXICO COMBINED REVENUE SYSTEM ANALYSIS OF GROSS RECEIPTS TAX BY STANDARD INDUSTRIAL CLASSIFICATION

PAGE 270 RUN DATE: 03/11/99 RUN NUMBER: 340.00

\* MONTHLY \*

\* EDITED \*

# BUSINESS ACTIVITY REPORTED IN FEBRUARY, 1999

LOCATION : 29-029 RMDR SANDOVAL CNTY

SIC CODE		NO. TAX RETURNS	TOTAL REPORTED GROSS RECEIPTS	TAXABLE GROSS RECEIPTS	REPORTED TAX DUE
5700 5800 5813 5920	FURNITURE, HOME FURNISHINGS AND APPLIANCE STORES Eating and Drinking Places Liquor Dispensers - by the Drink Package Liquor Stores	5	78,217	78,217	4,399.69
5990 RETL	MISCELLANEOUS RETAILERS Tot. Retail trade	62 87	13,225,043 13,434,487	1,009,446 1,201,084	56,779.46 67,559.08
6000	BANKS			a 4 <b>a</b> a	
6200 6510 6550	SECUTY. AND COMDTY. BROKERS, DELRS., EXCGS., SERV. REAL EST. OPER-LESR-AGT., ETC., AND TITLE ABSTRACT REAL ESTATE SUBDIVIDERS AND DEVELOPERS	4 7	3,198 111,402	3, 198 83, 144	179.89 4,676.88
FIRE	TOT. FINANCE, INSURANCE AND REAL ESTATE	15	140,216	111,829	6,290.39
7000 7200	HOTELS, MOTELS, TRAILER PARKS AND OTHER LODGING Personal Services	3	9 , 058	7,078	398.13
7300	7300MISCELLANEOUS BUSINESS SERVICES7500AUTOMOBILE RENTAL, REPAIR AND OTHER SERVICES7600MISCELLANEOUS REPAIR SERVICES8010PHYSICIANS, DENTISTS AND OTHERS8060HOSPITALS AND OTHER HEALTH SERVICES8100LEGAL SERVICES	50	647 , 366	484,292	27,241.39
		5	6,159	6,159	346.43
8900	EDUCATIONAL SERVICES MISCELLANEOUS SERVICES	60	604,958	490,943	27,615.53
8910 SERV	ENGINEERING AND ARCHITECTURAL SERVICES Tot. Services	6 132	236,508 1,568,123	228,508 1,236,292	12,853.59 69,541.36
9999	NONCLASSIFIABLE ESTABLISHMENTS - (SERVICES)				
TOT-	TOTAL FOR ALL INDUSTRIES IN THIS LOCATION	428	22,981,539	8 , 385 , 069	471,658.27
TEL-	INTERSTATE TELECOMMUNICATIONS	12	63,687	63,685	2,706.62



#### TAXATION AND REVENUE DEPARTMENT STATE OF NEW MEXICO COMBINED REVENUE SYSTEM ANALYSIS OF GROSS RECEIPTS TAX BY STANDARD INDUSTRIAL CLASSIFICATION

PAGE 271 RUN DATE: 03/11/99 RUN NUMBER: 340.00

\* MONTHLY \* \* EDITED \*

LOCATION	16-121	FARMINGTON
FOCULTON	10 12 1	

SIC CODE		NO. TAX RETURNS	TOTAL REPORTED GROSS RECEIPTS	TAXABLE GROSS RECEIPTS	REPORTED TAX DUE
0100 0700 AGRI	AGRICULTURAL PRODUCTION Agricultural services Tot. Agriculture				
1381 1389 Mine	OIL AND GAS WELL DRILLING OIL AND GAS FIELD SERVICES, EXCEPT DRILLING Tot. Mining	3 36 39	27,235 5,743,545 5,770,780	27,235 5,566,959 5,594,194	1,617.08 330,538.22 332,155.30
1500 1620 1700 CONS	GENERAL BUILDING CONTRACTORS Non-Building Heavy Contractors, except Highway Special Trade Contractors Tot. Contract Construction	52 3 75 130	2,358,013 87,933 2,713,392 5,159,338	1,908,509 57,698 1,466,308 3,432,515	113,317.72 3,425.84 87,062.06 203,805.62
2000 2300 2400 2700	FOOD AND KINDRED PRODUCTS, EXCEPT MEAT PRODUCTS Apparel and textile mill products Lumber, wood and paper products Printing and publishing	4	601,058	480,749	28,544.50
2800 2900 3200	CHEMICALS AND ALLIED PRODUCTS PETROLEUM REFINING AND RELATED INDUSTRIES STONE, CLAY, GLASS, AND CONCRETE PRODUCTS	3	1,111,980	1,087,119	64,547.69
3400 3500 3600 3670	PRIMARY METAL INDUST., FABRICATED METAL PRODUCTS Machinery, except electrical Electrical Machinery,equipment and supplies Electronic components and accessories	5 5 3	75,309 185,510 70,193	38,759 93,828 65,628	2,301.31 5,571.05 3,896.68
3700 3900 MFG-	TRANSPORTATION EQUIPMENT Miscellaneous Manufacturing Tot. Manufacturing	19 50	245,290 2,564,985	66,679 1,964,174	3,959.07 116,622.84
4100 4200 4810 4830 4900 4920	LOCAL AND HIGHWAY PASSENGER TRANSPORTATION MOTOR FREIGHT TRANS., WAREHOUSING, TRANS. SERVICES TELEPHONE AND TELEGRAPH COMMUNICATIONS RADIO AND TELEVISION BROADCASTING ELECTRIC WATER AND SANITARY SERVICE UTILITIES GAS UTILITIES	27 39 5	471,005 2,094,430 298,376	122,722 2,086,415 175,269	7,286.63 123,880.72 10,406.58
TCU-	TOT. TRANSPORTATION, COMMUNICATIONS AND UTILITIES	74	4,253,465	3,628,436	215,438.25
5010 5020 5040 5060 5070 5080 5090 5092	MOTOR VEHICLES AND AUTOMOTIVE EQUIPMENT DRUGS, CHEMICALS AND ALLIED PRODUCTS GROCERIES AND RELATED PRODUCTS ELECTRICAL GOODS AND HOUSEHOLD APPLIANCES HARDWARE, PLUMBING AND HEATING EQUIP. AND SUPPLIES MACHINERY, EQUIPMENT AND SUPPLIES MISCELLANEOUS WHOLESALERS PETROLEUM AND PETROLEUM PRODUCTS	6 7 16 7 18 66	485,132 415,750 1,481,639 509,340 3,367,113 2,051,009	223,385 47,826 630,027 268,606 2,304,484 981,996	13,263.51 2,839.68 37,407.86 15,948.48 136,828.76 58,306.02

# TAXATION AND REVENUE DEPARTMENT ANALYSIS OF GROSS RECEIPTS TAX BY STANDARD INDUSTRIAL CLASSIFICATION

- \* MONTHLY \* \* EDITED \*

# BUSINESS ACTIVITY REPORTED IN FEBRUARY, 1999

LOCATION : 16-121 FARMINGTON

SIC CODE		NO. TAX RETURNS	TOTAL REPORTED GROSS RECEIPTS	TAXABLE GROSS RECEIPTS	REPORTED TAX DUE
WHSL	TOT. WHOLESALE TRADE	126	8,592,851	4,737,219	281,272.40
5200 5251	BUILDING MATERIALS Hardware stores General Merchandise, except department stores	84	1,619,569 118,270	651,476 74,820 486,388 3,589,349 6,506,530 749,667 488,093 916,399 1,458,514 903,600 931,814 2,281,228 495,176 1,033,471 17,552,778 38,119,303	38,681.40 4,442.43
5300 5310	GENERAL MERCHANDISE, EXCEPT DEPARTMENT STORES Department stores	13 5	609,418 3,776,123	486,388 3,589,349	28,879.25 213,117.60
5400 5510	RETAIL FOOD STORES Motor vehicle dealers	14	7,385,720 1,242,665	6,506,530 749,667	386,325.21 44,511.47
5540 5592	GASOLINE SERVICE STATIONS MOBILE HOME DEALERS	4 9	532,497 2,069,951 1,820,001	488,093 916,399	28,980.55 54,411.21 86 500 26
5599 5600	MISCELLANEOUS VEHICLE AND ADIU ACCESSORT DEALERS APPAREL AND ACCESSORY STORES	23	912,421	903,600	53,651.27 55 326 50
5700 5800 5813	EATING AND DRINKING PLACES	44	2,391,705 498,742	2,281,228	135,447.89
5910 5990	DRUG AND PROPRIETARY STORES	, 5 260	1,713,854	1,033,471	61,362.33 1.042.186.73
RETL	GENERAL MERCHANDISE, EXCEPT DEPARTMENT STORES DEPARTMENT STORES MOTOR VEHICLE DEALERS GASOLINE SERVICE STATIONS MOBILE HOME DEALERS MISCELLANEOUS VEHICLE AND AUTO ACCESSORY DEALERS APPAREL AND ACCESSORY STORES FURNITURE, HOME FURNISHINGS AND APPLIANCE STORES EATING AND DRINKING PLACES LIQUOR DISPENSERS - BY THE DRINK DRUG AND PROPRIETARY STORES MISCELLANEOUS RETAILERS TOT. RETAIL TRADE BANKS	433	45,879,789	38, 119, 303	2,263,324.21
6000 6100	BANKS CREDIT AGENCIES, EXCEPT BANKS AND S-AND-L ASSOC. SECUTY. AND COMDTY. BROKERS, DELRS., EXCGS., SERV.	4 3	343,875 19,722 178,974	307,485 10,641 178,974	18,256.90 631.79
6200 6300	INSURANCE AGENTS CARRIERS, BROKERS AND SERVICES				
6510 6550	REAL EST. OPER-LÉSR-AGT., ÉTC., AND TITLE ABSTRACT REAL ESTATE SUBDIVIDERS AND DEVELOPERS	32			
6700 FIRE	REAL ESTATE SUBDIVIDERS AND DEVELOPERS Holding and other investment companies Tot. Finance, insurance and real estate	3 54	1,319,339	341,641 1,139,468	20,284.94 67,655.90
7000	HOTELS, MOTELS, TRAILER PARKS AND OTHER LODGING	16 118	946,400 772,183 3,525,389	748 , 276 743 , 673 2 , 660 , 535	44,428.91 44,155.57
7300 7391	MISCELLANEOUS BUSINESS SERVICES COMMERCIAL RESEARCH AND DEVELOPMENT LABORATORIES	100	3,525,389		
7500 7600	AUTOMOBILE RENTAL, REPAIR AND OTHER SERVICES MISCELLANEOUS REPAIR SERVICES	42 51	3,589,345 1,927,735	1,078,173 1,219,377	64,016.51 72,400.52
7800 7900	MOTION PICTURE THEATERS AND PRODUCTION Amusement and recreation services	22	172,931	172,060	10,216.11
8010 8060	PHYSICIANS, DENTISTS AND OTHERS Hospitals and other health services	59 19	2,250,935 2,880,418	172,060 2,166,503 2,112,244 457,162 42,629	128,636.16 125,414.47
8100 8200	HOTELS, MOTELS, TRAILER PARKS AND OTHER LODGING PERSONAL SERVICES MISCELLANEOUS BUSINESS SERVICES COMMERCIAL RESEARCH AND DEVELOPMENT LABORATORIES AUTOMOBILE RENTAL, REPAIR AND OTHER SERVICES MISCELLANEOUS REPAIR SERVICES MOTION PICTURE THEATERS AND PRODUCTION AMUSEMENT AND RECREATION SERVICES PHYSICIANS, DENTISTS AND OTHERS HOSPITALS AND OTHER HEALTH SERVICES LEGAL SERVICES EDUCATIONAL SERVICES NONPROFIT MEMBERSHIP ORGANIZATIONS MISCELLANEOUS SERVICES ENGINEERING AND ARCHITECTURAL SERVICES TOT. SERVICES	32 5	458,367 42,629	457, 162 42,629	27,143.97 2,531.09
8600 8900 8910	NUNPRUFII MEMBERSHIP URGANIZATIUNS MISCELLANEOUS SERVICES ENGINEEDING AND ADCHITECTURAL SERVICES	186 18	2,888,300	2 , 197 , 98 1 46 1 , 30 1 14 , 46 7 , 920	130,505.13 27,389.78
SERV	TOT. SERVICES	672	20,479,089	14,467,920	859,032.79

REPORT N	10.C	080
----------	------	-----

\* MONTHLY \* \* EDITED \*

SIC CODE		NO. TAX RETURNS	TOTAL REPORTED Gross receipts	TAXABLE GROSS RECEIPTS	REPORTED TAX DUE
9393 GOVT	LOCAL GOVERNMENT - MUNICIPALITIES Tot. Government				
9999	NONCLASSIFIABLE ESTABLISHMENTS - (SERVICES)				
тот-	TOTAL FOR ALL INDUSTRIES IN THIS LOCATION	1,589	96,317,985	75,029,191	4,454,848.68
TEL-	INTERSTATE TELECOMMUNICATIONS	19	372 , 593	372,579	15,834.62

#### TAXATION AND REVENUE DEPARTMENT STATE OF NEW MEXICO COMBINED REVENUE SYSTEM ANALYSIS OF GROSS RECEIPTS TAX BY STANDARD INDUSTRIAL CLASSIFICATION

PAGE 274 RUN DATE: 03/11/99 RUN NUMBER: 340.00

REPORTED

2,433.54 7,520.35

2,360.33

16,907.69

30.93-

82.64

TAX DUE

\* MONTHLY \* \* EDITED \*

### BUSINESS ACTIVITY REPORTED IN FEBRUARY, 1999

NO. TAX

RETURNS

18

33

TOTAL REPORTED

GROSS RECEIPTS

247,816

367,666

TAXABLE

GROSS RECEIPTS

39,731

38,536

276,044

505-

1,349

122,781

LOCAT	ION: 16-218 AZTEC	
SIC CODE		
1389 MINE	OIL AND GAS FIELD SERVICES, EXCEPT DRILLING Tot. Mining	
1500	GENERAL BUILDING CONTRACTORS	
1610	HIGHWAY CONTRACTORS	
1620	NON-BUILDING HEAVY CONTRACTORS, EXCEPT HIGHW	AY
1700	SPECIAL TRADE CONTRACTORS	
CONS	TOT. CONTRACT CONSTRUCTION	
2000	FOOD AND KINDRED PRODUCTS, EXCEPT MEAT PRODU	CTS

2900 3400 3600 3700	PETROLEUM REFINING AND RELATED INDUSTRIES PRIMARY METAL INDUST., FABRICATED METAL PRODUCTS ELECTRICAL MACHINERY, EQUIPMENT AND SUPPLIES TRANSPORTATION EQUIPMENT			
MFG-	TOT. MANUFACTURING	7	61,948	
48 10 4900 4920 TCU-	TELEPHONE AND TELEGRAPH COMMUNICATIONS Electric water and sanitary service utilities GAS utilities Tot. Transportation, communications and utilities	26	304 , 467	
5010 5020 5040 5060 5070	MOTOR VEHICLES AND AUTOMOTIVE EQUIPMENT DRUGS, CHEMICALS AND ALLIED PRODUCTS GROCERIES AND RELATED PRODUCTS ELECTRICAL GOODS AND HOUSEHOLD APPLIANCES HARDWARE, PLUMBING AND HEATING EQUIP. AND SUPPLIES	0	FOF	
5080	MACHINERY. EQUIPMENT AND SUPPLIES	Ŭ	505-	
5090	MISCELLANEOUS WHOLESALERS	11	3,889	
5092	PETROLEUM AND PETROLEUM PRODUCTS	3	1,920,412	
WHSL	TOT. WHOLESALE TRADE	19	2,037,813	4

5092 WHSL	PETROLEUM AND PETROLEUM PRODUCTS TOT. WHOLESALE TRADE	3 19	1,920,412 2,037,813	785, 157 870, 392	48,090.86 53,311.51
5200 5300 5310	BUILDING MATERIALS GENERAL MERCHANDISE, EXCEPT DEPARTMENT STORES DEPARTMENT STORES	5	38,100	38 , 068	2,331.64
5400 5540 5599 5600	RETAIL FOOD STORES GASOLINE SERVICE STATIONS MISCELLANEOUS VEHICLE AND AUTO ACCESSORY DEALERS APPAREL AND ACCESSORY STORES	4	1,361,672	1,327,895	81,333.59
5700 5800 5813 5910	FURNITURE, HOME FURNISHINGS AND APPLIANCE STORES EATING AND DRINKING PLACES LIQUOR DISPENSERS - BY THE DRINK DRUG AND PROPRIETARY STORES	8 4	167,956 42,470	167,551 42,470	10,262.52 2,601.26
5990	MISCELLANEOUS RETAILERS	48	207,778	157 , 800	9,662.61

PAGE 275 RUN DATE: 03/11/99 RUN NUMBER: 340.00

\* MONTHLY \* \* EDITED \*

LOCATION : 16-218	AZTEC
-------------------	-------

SIC CODE		NO. TAX RETURNS	TOTAL REPORTED GROSS RECEIPTS	TAXABLE GROSS RECEIPTS	REPORTED TAX DUE
RETL	TOT. RETAIL TRADE	77	2,241,219	2,048,179	125,448.30
6000 6200 6300 6510 FIRE	BANKS SECUTY. AND COMDTY. BROKERS, DELRS., EXCGS., SERV. INSURANCE AGENTS, CARRIERS, BROKERS AND SERVICES REAL EST. OPER-LESR-AGT., ETC., AND TITLE ABSTRACT TOT. FINANCE, INSURANCE AND REAL ESTATE	12 17	134,385 271,665	54,533 68,594	3,340.14 4,201.40
7000 7200 7300 7500 7600 7900	HOTELS, MOTELS, TRAILER PARKS AND OTHER LODGING Personal Services Miscellaneous Business Services Automobile Rental, Repair and other Services Miscellaneous Repair Services Amusement and Recreation Services	5 18 12 12 4	69,660 76,205 50,106 314,525 17,827	39,178 76,205 40,081 264,450 1,338	2,399.65 4,667.52 2,454.97 16,197.57 81.98
8010 8060 8100 8600	HOSENEIT AND RECEIPTION SERVICES PHYSICIANS, DENTISTS AND OTHERS HOSPITALS AND OTHER HEALTH SERVICES LEGAL SERVICES NONPROFIT MEMBERSHIP ORGANIZATIONS	6 3	1 15 , 450 38 , 456	96,714 38,456	5,923.75 2,355.42
8900	MISCELLANEOUS SERVICES	41 4	503,519	365,627	22,394.67
8910 SERV	ENGINEERING AND ARCHITECTURAL SERVICES TOT. SERVICES	108	2,769 1,200,373	1,769 931,359	108.35 57,045.74
9393 GOVT	LOCAL GOVERNMENT - MUNICIPALITIES Tot. Government				
TOT-	TOTAL FOR ALL INDUSTRIES IN THIS LOCATION	290	6,808,617	4,609,283	282,315.97
TEL-	INTERSTATE TELECOMMUNICATIONS	19	112,411	112,411	4,777.48

PAGE 276 RUN DATE: 03/11/99 RUN NUMBER: 340.00

\* MONTHLY \* \* EDITED \*

SIC CODE		NO. TAX RETURNS	TOTAL REPORTED GROSS RECEIPTS	TAXABLE GROSS RECEIPTS	REPORTED TAX DUE
1389 Mine	OIL AND GAS FIELD SERVICES, EXCEPT DRILLING Tot. Mining				
1500 1620 1700 CONS	GENERAL BUILDING CONTRACTORS Non-Building Heavy Contractors, Except Highway Special Trade Contractors Tot. Contract Construction	6 12	29,098 189,094	22,018 47,964	1,348.24 2,916.99
2000 2900 3600 3900 MFG-	FOOD AND KINDRED PRODUCTS, EXCEPT MEAT PRODUCTS PETROLEUM REFINING AND RELATED INDUSTRIES ELECTRICAL MACHINERY,EQUIPMENT AND SUPPLIES MISCELLANEOUS MANUFACTURING TOT. MANUFACTURING	7 11	42 , 095 64 , 007	26,253 41,664	1,578.21 2,522.17
4200 4810 4920 TCU-	MOTOR FREIGHT TRANS., WAREHOUSING, TRANS. SERVICES Telephone and telegraph communications GAS utilities Tot. Transportation, communications and utilities	9 12	105,949 307,133	105,949	6,489.02 13,914.22
5020 5080 5090 5092 WHSL	DRUGS, CHEMICALS AND ALLIED PRODUCTS MACHINERY, EQUIPMENT AND SUPPLIES MISCELLANEOUS WHOLESALERS PETROLEUM AND PETROLEUM PRODUCTS TOT. WHOLESALE TRADE	12 17	52,896 179,557	5,087	309.11 8.067.10
5200 5300 5310 5400 5540	BUILDING MATERIALS GENERAL MERCHANDISE, EXCEPT DEPARTMENT STORES DEPARTMENT STORES RETAIL FOOD STORES GASOLINE SERVICE STATIONS	6 3	173,294 893,472	172,929 828,517	10,589.31 50,746.67
5592 5599 5600 5700 5800 5910 5990	MOBILE HOME DEALERS MISCELLANEOUS VEHICLE AND AUTO ACCESSORY DEALERS APPAREL AND ACCESSORY STORES FURNITURE, HOME FURNISHINGS AND APPLIANCE STORES EATING AND DRINKING PLACES DRUG AND PROPRIETARY STORES MISCELLANEOUS RETAILERS	9 42	226,226 317,104	226, 226 184, 092	13,701.91 11,102.50
RETL 6000 6300 6510 FIRE	TOT. RETAIL TRADE BANKS Insurance Agents, Carriers, Brokers and Services Real EST. Oper-Lesr-Agt., ETC., and Title Abstract Tot. Finance, Insurance and Real Estate	69 5	2,176,985 39,639	1,851,222 32,015	1 13 , 056 . 84 1 , 956 . 68

\_

### TAXATION AND REVENUE DEPARTMENT STATE OF NEW MEXICO COMBINED REVENUE SYSTEM ANALYSIS OF GROSS RECEIPTS TAX BY STANDARD INDUSTRIAL CLASSIFICATION

-

PAGE 277 RUN DATE: 03/11/99 RUN NUMBER: 340.00

\* MONTHLY \* \* EDITED \*

# BUSINESS ACTIVITY REPORTED IN FEBRUARY, 1999

LOCATION : 16-312 BLOOMFIELD

SIC CODE		NO. TAX RETURNS	TOTAL REPORTED GROSS RECEIPTS	TAXABLE GROSS RECEIPTS	REPORTED TAX DUE
7000 7200 7500 7500 7600 7900 8010 8060 8600 8900 8910	HOTELS, MOTELS, TRAILER PARKS AND OTHER LODGING PERSONAL SERVICES MISCELLANEOUS BUSINESS SERVICES AUTOMOBILE RENTAL, REPAIR AND OTHER SERVICES MISCELLANEOUS REPAIR SERVICES AMUSEMENT AND RECREATION SERVICES PHYSICIANS, DENTISTS AND OTHERS HOSPITALS AND OTHER HEALTH SERVICES NONPROFIT MEMBERSHIP ORGANIZATIONS MISCELLANEOUS SERVICES ENGINEERING AND ARCHITECTURAL SERVICES	8 14 5 13 5 3 22	19,497 111,815 98,672 211,728 7,618 55,808 370,533	19,482 106,628 48,007 50,777 7,618 55,714 366,060	1,188.62 6,507.38 2,938.82 3,070.38 464.54 3,381.98 22,351.73
SERV 9393 GOVT	TOT. SERVICES LOCAL GOVERNMENT - MUNICIPALITIES TOT. GOVERNMENT	75	1, 177, 399	951,222	57,742.30
9999	NONCLASSIFIABLE ESTABLISHMENTS - (SERVICES)				
тот-	TOTAL FOR ALL INDUSTRIES IN THIS LOCATION	206	4,370,629	3,471,475	211,717.56
TEL-	INTERSTATE TELECOMMUNICATIONS	15	36,082	36,081	1,533.43

#### TAXATION AND REVENUE DEPARTMENT STATE OF NEW MEXICO COMBINED REVENUE SYSTEM ANALYSIS OF GROSS RECEIPTS TAX BY STANDARD INDUSTRIAL CLASSIFICATION

PAGE 278 RUN DATE: 03/11/99 RUN NUMBER: 340.00

\* MONTHLY \*

\* EDITED \*

# BUSINESS ACTIVITY REPORTED IN FEBRUARY, 1999

### LOCATION : 16-016 RMDR SAN JUAN CNTY

SIC CODE		NO. TAX RETURNS	TOTAL REPORTED GROSS RECEIPTS	TAXABLE GROSS RECEIPTS	REPORTED TAX DUE
0100	AGRICULTURAL PRODUCTION				
0700	AGRICULTURAL SERVICES				
AGRI	TOT. AGRICULTURE	5	127,775	69,558	3,912.66
1200	COAL	4	28,666,982	28,666,982	1,612,517.71
1381	OIL AND GAS WELL DRILLING				
1389	OIL AND GAS FIELD SERVICES, EXCEPT DRILLING	41	7,057,844	6,462,995	363,543.49
1400 MINE	NONMETALLIC MINERALS, EXCEPT FUELS AND POTASH Tot. Mining	49	36,237,774	35,634,422	2,004,436.26
1500	GENERAL BUILDING CONTRACTORS	31	1,572,646	1,306,727	73,503.40
1610	HIGHWAY CONTRACTORS				
1620 1700	NON-BUILDING HEAVY CONTRACTORS, EXCEPT HIGHWAY Special trade contractors	70	5,152,252	4,282,184	240,872.88
CONS	TOT. CONTRACT CONSTRUCTION	113	8,048,800	6,853,941	385,534.20
CUNS	TUT. CUNTRACT CUNSTRUCTION	115	8,048,800	0,855,541	365, 554. 20
2000	FOOD AND KINDRED PRODUCTS, EXCEPT MEAT PRODUCTS				
2400	LUMBER, WOOD AND PAPER PRODUCTS				
2800	CHEMICALS AND ALLIED PRODUCTS				
2900	PETROLEUM REFINING AND RELATED INDUSTRIES	10	844,596	695,374	39,114.81
3200	STONE, CLAY, GLASS, AND CONCRETE PRODUCTS				
3400	PRIMARY METAL INDUST., FABRICATED METAL PRODUCTS	4	68,477	39,687	2 , 232 . 37
3600	ELECTRICAL MACHINERY, EQUIPMENT AND SUPPLIES				
3670	ELECTRONIC COMPONENTS AND ACCESSORIES				
3900	MISCELLANEOUS MANUFACTURING	10	115,846	72,625	4,085.17
MFG-	TOT. MANUFACTURING	30	1, 185, 259	886,971	49,892.10
4100	LOCAL AND HIGHWAY PASSENGER TRANSPORTATION				
4200	MOTOR FREIGHT TRANS., WAREHOUSING, TRANS. SERVICES	23	1,536,701	605 , 59 1	33,998.63
4500	AIR TRANSPORTATION				
4810	TELEPHONE AND TELEGRAPH COMMUNICATIONS	24	745,048	709,709	39,921.13
4900	ELECTRIC WATER AND SANITARY SERVICE UTILITIES	. 11	766 , 228	721,643	40,592.39
4920	GAS UTILITIES				
TCU-	TOT. TRANSPORTATION, COMMUNICATIONS AND UTILITIES	62	3,775,211	2,651,777	149 , 096 . 59
5020	DRUGS, CHEMICALS AND ALLIED PRODUCTS				
5040	GROCERIES AND RELATED PRODUCTS				
5060	ELECTRICAL GOODS AND HOUSEHOLD APPLIANCES				
5080	MACHINERY, EQUIPMENT AND SUPPLIES	4	205,472	68,055	3,828.08
5090	MISCELLANEOUS WHOLESALERS	19	59, 133, 135	424,301	23,866.95
5092	PETROLEUM AND PETROLEUM PRODUCTS	.5	16,039,058	137, 101	7,711.91
WHSL	TOT. WHOLESALE TRADE	34	75,662,075	774,931	43,589.85
AUST	IVI. HIVLEREL INAVE		10,001,070	,	40,000100
5200	BUILDING MATERIALS	3	69,582	14,493	815.22



### TAXATION AND REVENUE DEPARTMENT STATE OF NEW MEXICO COMBINED REVENUE SYSTEM ANALYSIS OF GROSS RECEIPTS TAX BY STANDARD INDUSTRIAL CLASSIFICATION

PAGE 279 RUN DATE: 03/11/99 RUN NUMBER: 340.00

\* MONTHLY \* \* EDITED \*

# BUSINESS ACTIVITY REPORTED IN FEBRUARY, 1999

LOCATION : 16-016 RMDR SAN JUAN CNTY

SIC CODE		NO. TAX RETURNS	TOTAL REPORTED GROSS RECEIPTS	TAXABLE GROSS RECEIPTS	REPORTED TAX DUE
5252	FARM EQUIPMENT DEALERS	3	227,429	62,067	3,491.29
5300 5310	GENERAL MERCHANDISE, EXCEPT DEPARTMENT STORES DEPARTMENT STORES	13	476,775	361,024	20,307.58
5400	RETAIL FOOD STORES	14	1,373,432	164,004	9,225.24
5510	MOTOR VEHICLE DEALERS	3	4,288	4 288	241 17
5540 5592	GASOLINE SERVICE STATIONS Mobile Home dealers	6	1,053,754	900,810	50,670.56
5599 5600	MISCELLANEOUS VEHICLE AND AUTO ACCESSORY DEALERS Apparel and accessory stores	14	139, 196	97,572	5,488.43
5700	FURNITURE, HOME FURNISHINGS AND APPLIANCE STORES	3	18,445	11,450	644.09
5800	EATING AND DRINKING PLACES	7	202,594	11,450 148,442	8,349.83
5813	LIQUOR DISPENSERS - BY THE DRINK				
5990	MISCELLANEOUS RETAILERS	82	2,000,522	1,582,050	88,988.54
RETL	TOT. RETAIL TRADE	156	5,947,308	3,725,959	209,583.45
6000 6100 6510 6550 FIRE	BANKS CREDIT AGENCIES, EXCEPT BANKS AND S-AND-L ASSOC. Real EST. Oper-lesr-agt., etc., and title abstract Real Estate Subdividers and Developers Tot. Finance, insurance and Real Estate	7	40,508 166,946	40,058 48,849	2,253.27 2,747.79
	TOT . TINNOL, INSURANCE AND REAL ESTATE		100, 340	40,049	2,747.79
7000 7200 7300 7500 7600	HOTELS, MOTELS, TRAILER PARKS AND OTHER LODGING Personal Services Miscellaneous Business Services Automobile Rental, Repair and other Services Miscellaneous Repair Services	4 32 70 19 36	75,899 174,417 3,700,383 212,422	5,104 102,821 2,181,920 182,987 170,222 13,608 12,909 23,937	287.09 5,783.68 122,733.00 10,293.04
7900	AMUSEMENT AND RECREATION SERVICES	30	487,681 32,256	170,222	9,575.01
8010	PHYSICIANS, DENTISTS AND OTHERS	9	16,566	13,000	765.47 726.12
8060	HOSPITALS AND OTHER HEALTH SERVICES	3	196,504	23 937	1,346.44
8100 8200 8600	LEGAL SERVICES EDUCATIONAL SERVICES NONPROFIT MEMBERSHIP ORGANIZATIONS	Ū		20,007	1,540.44
8900	MISCELLANEOUS SERVICES	93	7,556,804	5,789,468	325,657.58
8910	ENGINEERING AND ARCHITECTURAL SERVICES	9	503,068	484,847	27,272.63
SERV	TOT. SERVICES	283	12,992,935	8,995,348	505,988.38
9282 9393	STATE GOVERNMENT - EDUCATIONAL INSTITUTIONS				
GOVT	TOT. GOVERNMENT	3	2,936,882	2,592,181	145,810.20
9999	NONCLASSIFIABLE ESTABLISHMENTS - (SERVICES)	3	23,290	11,715	658.97
TOT-	TOTAL FOR ALL INDUSTRIES IN THIS LOCATION	749	147 , 104 , 256	62,245,652	3,501,250.45
TEL-	INTERSTATE TELECOMMUNICATIONS	20	205,332	205,325	8,726.33

\* MONTHLY \*

\* EDITED \*

# BUSINESS ACTIVITY REPORTED IN FEBRUARY, 1999

LOCATION	:	12-122	LAS	VEGAS	CITY	
----------	---	--------	-----	-------	------	--

SIC CODE		NO. TAX RETURNS	TOTAL REPORTED GROSS RECEIPTS	TAXABLE GROSS RECEIPTS	REPORTED TAX DUE
0700 AGRI	AGRICULTURAL SERVICES Tot. Agriculture				
1500 1620 1700 CONS	GENERAL BUILDING CONTRACTORS Non-Building Heavy Contractors, Except Highway Special Trade Contractors Tot. Contract Construction	31 45	669 , 084 833 , 866	319,636 318,148	20,376.78 20,281.91
2000 2400 2700 2800	FOOD AND KINDRED PRODUCTS, EXCEPT MEAT PRODUCTS LUMBER, WOOD AND PAPER PRODUCTS PRINTING AND PUBLISHING CHEMICALS AND ALLIED PRODUCTS	6	209 , 932	175,015	11, 157. 17
3600 3700 3800 3900	ELECTRICAL MACHINERY, EQUIPMENT AND SUPPLIES TRANSPORTATION EQUIPMENT PROF., SCIENTIF., OPTIC., OTHER PRECIS. INSTRUMTS. MISCELLANEOUS MANUFACTURING	3 8	11,161 18,373	8,801	561.06
MFG-	TOT. MANUFACTURING	22	702,504	213,480	526.68 13,609.34
4100 4200 4810 4830 4900 TCU-	LOCAL AND HIGHWAY PASSENGER TRANSPORTATION MOTOR FREIGHT TRANS., WAREHOUSING, TRANS. SERVICES TELEPHONE AND TELEGRAPH COMMUNICATIONS RADIO AND TELEVISION BROADCASTING ELECTRIC WATER AND SANITARY SERVICE UTILITIES TOT. TRANSPORTATION, COMMUNICATIONS AND UTILITIES	4 3 24 5 3 39	14,339 1,148 398,084 186,465 1,161,650 1,761,686	9,001 1,148 393,392 182,956 864,721 1,451,219	573.84 73.18 25,078.74 11,663.47 55,125.94 92,515.17
5010 5020 5040 5070 5080 5090 5092 WHSL	MOTOR VEHICLES AND AUTOMOTIVE EQUIPMENT DRUGS, CHEMICALS AND ALLIED PRODUCTS GROCERIES AND RELATED PRODUCTS HARDWARE, PLUMBING AND HEATING EQUIP. AND SUPPLIES MACHINERY, EQUIPMENT AND SUPPLIES MISCELLANEOUS WHOLESALERS PETROLEUM AND PETROLEUM PRODUCTS TOT. WHOLESALE TRADE	4 5 3 23 39	112,422 0 3,995 991,665 1,125,237	196 O 3,758 49,716 56,214	12.48 0.00 239.60 3,169.42 3,583.65
5200 5251 5300 5310 5400 5510 5540 5540	BUILDING MATERIALS HARDWARE STORES GENERAL MERCHANDISE, EXCEPT DEPARTMENT STORES DEPARTMENT STORES RETAIL FOOD STORES MOTOR VEHICLE DEALERS GASOLINE SERVICE STATIONS MOBILE HOME DEALERS MOSILE LANEOUS VEHICLE AND AUTO ACCESSORY DEALERS	3 8 4 15 3 3	535,806 95,631 125,696 1,928,368 141,623 30,188	320,887 94,581 119,611 1,448,299 51,369 30,188	20,456.53 6,029.52 7,625.22 92,329.05 3,274.76 1,924.50

5599 MISCELLANEOUS VEHICLE AND AUTO ACCESSORY DEALERS

#### TAXATION AND REVENUE DEPARTMENT STATE OF NEW MEXICO Combined Revenue System Analysis of Gross Receipts TAX by Standard Industrial Classification

\* MONTHLY \* \* EDITED \*

# BUSINESS ACTIVITY REPORTED IN FEBRUARY, 1999

### LOCATION : 12-122 LAS VEGAS CITY

SIC CODE		NO. TAX RETURNS	TOTAL REPORTED GROSS RECEIPTS	TAXABLE GROSS RECEIPTS	REPORTED TAX DUE
5600 5700 5800 5813 5910 5920	APPAREL AND ACCESSORY STORES FURNITURE, HOME FURNISHINGS AND APPLIANCE STORES EATING AND DRINKING PLACES LIQUOR DISPENSERS - BY THE DRINK DRUG AND PROPRIETARY STORES PACKAGE LIQUOR STORES	4 7 38 9 4	87,941 224,163 749,233 246,725 849,323	87,941 219,413 676,804 246,725 480,306	5,606.21 13,987.62 43,146.28 15,728.70 30,619.53
5990 RETL	MISCELLANEOUS RETAILERS Tot. Retail trade	72 177	3,724,722 9,569,713	3,437,549 7,602,489	219,142.00 484,656.97
6000 6200 6300 6510 6700 FIRE	BANKS SECUTY. AND COMDTY. BROKERS, DELRS., EXCGS., SERV. INSURANCE AGENTS, CARRIERS, BROKERS AND SERVICES REAL EST. OPER-LESR-AGT., ETC., AND TITLE ABSTRACT HOLDING AND OTHER INVESTMENT COMPANIES TOT. FINANCE, INSURANCE AND REAL ESTATE				
7000	HOTELS, MOTELS, TRAILER PARKS AND OTHER LODGING PERSONAL SERVICES	18 38	233,908 233,693	228,663 233,693	14,577.31 14,897.99
7200 7300	MISCELLANEOUS BUSINESS SERVICES	27	305,384	260,414	16,601.39
7391 7500	COMMERCIAL RESEARCH AND DEVELOPMENT LABORATORIES AUTOMOBILE RENTAL, REPAIR AND OTHER SERVICES	47	1,203,705	153,207	9,766.92
7600 7900	MISCELLANEOUS REPAIR SERVICES Amusement and recreation services	6	37,895	37,895	2,415.79
8010	PHYSICIANS, DENTISTS AND OTHERS	57	674,722	648,100	41,316.41
8060	HOSPITALS AND OTHER HEALTH SERVICES	13	419,988	370,594	23,625.36
8100 8200	LEGAL SERVICES Educational services	7	76,008	75,608	4,820.00
8600	NONPROFIT MEMBERSHIP ORGANIZATIONS				
8900	MISCELLANEOUS SERVICES	96	652 , 720	261,660	16,680.86
8910	ENGINEERING AND ARCHITECTURAL SERVICES	4	89,784	41,878	2,669.72
SERV	TOT. SERVICES	318	4,002,939	2,370,920	151,146.21
TOT-	TOTAL FOR ALL INDUSTRIES IN THIS LOCATION	662	18,411,943	12,375,427	788,931.78
TEL-	INTERSTATE TELECOMMUNICATIONS	17	69,725	69,723	2,963.24

\* MONTHLY \* \* EDITED \*

# BUSINESS ACTIVITY REPORTED IN FEBRUARY, 1999

# LOCATION : 12-219 LAS VEGAS TOWN

SIC	NO. TAX	TOTAL REPORTED	TAXABLE	REPORTED
Code	RETURNS	GROSS RECEIPTS	GROSS RECEIPTS	TAX DUE



#### TAXATION AND REVENUE DEPARTMENT STATE OF NEW MEXICO COMBINED REVENUE SYSTEM ANALYSIS OF GROSS RECEIPTS TAX BY STANDARD INDUSTRIAL CLASSIFICATION

PAGE 283 RUN DATE: 03/11/99 RUN NUMBER: 340.00

\* MONTHLY \* \* EDITED \*

			LOROANT, 1000		
LOCATI	ION : 12-313 PECOS				
SIC CODE		ND. TAX RETURNS	TOTAL REPORTED GROSS RECEIPTS	TAXABLE GROSS RECEIPTS	REPORTED TAX DUE
1500 1700 CONS	GENERAL BUILDING CONTRACTORS SPECIAL TRADE CONTRACTORS TOT. CONTRACT CONSTRUCTION	3 6 9	81,062 141,797 222,860	81,062 29,984 111,046	5,067.88 1,873.99 6,941.87
2700 3600 MFG-	PRINTING AND PUBLISHING ELECTRICAL MACHINERY,EQUIPMENT AND SUPPLIES TOT. MANUFACTURING				
48 10 4900 TCU-	TELEPHONE AND TELEGRAPH COMMUNICATIONS ELECTRIC WATER AND SANITARY SERVICE UTILITIES TOT. TRANSPORTATION, COMMUNICATIONS AND UTILITIES	15	72,867	57 , 069	3,566.80
5070 5080 5090 WHSL	HARDWARE, PLUMBING AND HEATING EQUIP. AND SUPPLIES Machinery, Equipment and Supplies Miscellaneous Wholesalers Tot. Wholesale Trade	3	0 627	0 27	0.00
5200 5300 5310 5800 5813 5990 RETL	BUILDING MATERIALS GENERAL MERCHANDISE, EXCEPT DEPARTMENT STORES DEPARTMENT STORES EATING AND DRINKING PLACES LIQUOR DISPENSERS - BY THE DRINK MISCELLANEOUS RETAILERS TOT. RETAIL TRADE	14 20	627 121,847 157,124	27 1 15 , 325 149 , 445	1.67 7,205.92 9,338.44
6510 FIRE	REAL EST. OPER-LESR-AGT., ETC., AND TITLE ABSTRACT Tot. Finance, insurance and real estate				
7000 7200 7300 7500 8010	HOTELS, MOTELS, TRAILER PARKS AND OTHER LODGING Personal Services Miscellaneous Business Services Automobile Rental, Repair and other Services Physicians, dentists and others	4	3,673	946	59.15
8900 SERV	MISCELLANEOUS SERVICES Tot. Services	11 19	37,098 69,136	20,670 32,278	1,291.87 2,017.40
9999	NONCLASSIFIABLE ESTABLISHMENTS - (SERVICES)				
TOT-	TOTAL FOR ALL INDUSTRIES IN THIS LOCATION	74	559,089	352,517	22,031.99
TEL-	INTERSTATE TELECOMMUNICATIONS	8	4,639	4,639	197.16

REPORT	NO	080
REPURI	NU.	000

\* MONTHLY \* \* EDITED \*

LOCATION	:	12-418	MOSQUERO
----------	---	--------	----------

SIC	NO. TAX	TOTAL REPORTED	TAXABLE	REPORTED
CODE	RETURNS	GROSS RECEIPTS	GROSS RECEIPTS	TAX DUE

- 4810 TELEPHONE AND TELEGRAPH COMMUNICATIONS TCU- TOT. TRANSPORTATION. COMMUNICATIONS AND UTILITIES
- 6510
   REAL EST. OPER-LESR-AGT., ETC., AND TITLE ABSTRACT

   FIRE
   TOT. FINANCE, INSURANCE AND REAL ESTATE

   7300
   MISCELLANEOUS BUSINESS SERVICES
- 8100 LEGAL SERVICES 8900 MISCELLANEOUS SERVICES
- SERV TOT. SERVICES

TOT-	TOTAL FOR ALL INDUSTRIES IN THIS LOCATION	7	2,246	2,125	122.19
TEL-	INTERSTATE TELECOMMUNICATIONS	3	309-	309-	13.13-

#### TAXATION AND REVENUE DEPARTMENT STATE OF NEW MEXICO COMBINED REVENUE SYSTEM ANALYSIS OF GROSS RECEIPTS TAX BY STANDARD INDUSTRIAL CLASSIFICATION

\* MONTHLY \* \* EDITED \*

# BUSINESS ACTIVITY REPORTED IN FEBRUARY, 1999

# LOCATION : 12-012 RMDR SAN MIGUEL CNTY

SIC CODE		NO. TAX RETURNS	TOTAL REPORTED Gross receipts	TAXABLE GROSS RECEIPTS	REPORTED TAX DUE
0100 AGRI	AGRICULTURAL PRODUCTION Tot. Agriculture				
1500 1610 1620	GENERAL BUILDING CONTRACTORS Highway contractors Non-Building Heavy contractors, except Highway	10	391,461	388 , 08 1	22,557.24
1700	SPECIAL TRADE CONTRACTORS	13	198,333	196,573	11.425.82
CONS	TOT. CONTRACT CONSTRUCTION	27	736,993	709,570	41,243.77
2000 2400 3600 3900	FOOD AND KINDRED PRODUCTS, EXCEPT MEAT PRODUCTS LUMBER, WOOD AND PAPER PRODUCTS ELECTRICAL MACHINERY, EQUIPMENT AND SUPPLIES				
MFG-	MISCELLANEOUS MANUFACTURING	8	31,443	6,400	372.01
Mr G-	TOT. MANUFACTURING	13	41,438	12,617	733.37
4100 4200 4810 4900	LOCAL AND HIGHWAY PASSENGER TRANSPORTATION MOTOR FREIGHT TRANS., WAREHOUSING, TRANS. SERVICES TELEPHONE AND TELEGRAPH COMMUNICATIONS ELECTRIC WATER AND SANITARY SERVICE UTILITIES	19 5	208,750 484,856	205,017 386,255	11,916.58 22,451.06
TCU-	TOT. TRANSPORTATION, COMMUNICATIONS AND UTILITIES	30	731,012	628,877	36,553.45
5040 5080 5090 WHSL	GROCERIES AND RELATED PRODUCTS Machinery, Equipment and Supplies Miscellaneous Wholesalers Tot. Wholesale Trade	8	38,777	32, 136	1.867.92
				,	.,
5300 5400 5540 5600	GENERAL MERCHANDISE, EXCEPT DEPARTMENT STORES RETAIL FOOD STORES GASOLINE SERVICE STATIONS APPAREL AND ACCESSORY STORES	4 4	14,048 17,759	14,048 16,102	816.53 935.96
5700	FURNITURE, HOME FURNISHINGS AND APPLIANCE STORES				
5813	LIQUOR DISPENSERS - BY THE DRINK	12	41,595	39,963	2,322.88
5990	MISCELLANEOUS RETAILERS	29	80,082	71,724	4,168.25
RETL	TOT. RETAIL TRADE	53	193,453	181,807	10,566.85
6000 6510 6550	BANKS REAL EST. OPER-LESR-AGT., ETC., AND TITLE ABSTRACT REAL ESTATE SUBDIVIDERS AND DEVELOPERS	10	114,984	96,749	5,623.57
FIRE	TOT. FINANCE, INSURANCE AND REAL ESTATE	14	120,053	101,804	5,917.37
7000 7300 7500	HOTELS, MOTELS, TRAILER PARKS AND OTHER LODGING MISCELLANEOUS BUSINESS SERVICES AUTOMOBILE RENTAL, REPAIR AND OTHER SERVICES	12	84,355	32,492	1,888.58

#### TAXATION AND REVENUE DEPARTMENT STATE OF NEW MEXICO COMBINED REVENUE SYSTEM ANALYSIS OF GROSS RECEIPTS TAX BY STANDARD INDUSTRIAL CLASSIFICATION

PAGE 286 RUN DATE: 03/11/99 RUN NUMBER: 340.00

the second

\* MONTHLY \*

\* EDITED \*

# BUSINESS ACTIVITY REPORTED IN FEBRUARY, 1999

LOCATION : 12-012 RMDR SAN MIGUEL CNTY

SIC CODE		NO. TAX RETURNS	TOTAL REPORTED Gross receipts	TAXABLE GROSS RECEIPTS	REPORTED Tax due
8910 ENGINEE	MISCELLANEOUS SERVICES	30	111,610	97,815	5,685.53
	ENGINEERING AND ARCHITECTURAL SERVICES Tot. Services	49	251,373	181,060	10,524.12
9999	NONCLASSIFIABLE ESTABLISHMENTS - (SERVICES)				
тот-	TOTAL FOR ALL INDUSTRIES IN THIS LOCATION	198	2,124,876	1,855,895	107,873.25
TEL-	INTERSTATE TELECOMMUNICATIONS	13	26 , 42 1	26,421	1,122.91

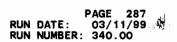


# TAXATION AND REVENUE DEPARTMENT State of New Mexico Combined Revenue System

\* MONTHLY \* \* EDITED \* ANALYSIS OF GROSS RECEIPTS TAX BY STANDARD INDUSTRIAL CLASSIFICATION

LOCATION	01-123	SANTA	FF
LUCATION	01-123	SANIA	r 6

SIC CODE		NO. TAX RETURNS	TOTAL REPORTED GROSS RECEIPTS	TAXABLE GROSS RECEIPTS	REPORTED Tax due
0100	AGRICULTURAL PRODUCTION				
0700	AGRICULTURAL SERVICES				
AGRI	TOT. AGRICULTURE	19	342,929	286,549	18,086.69
				200,010	,
1500	GENERAL BUILDING CONTRACTORS	188	7,518,300	5,446,508	342,859.05
1610	HIGHWAY CONTRACTORS	5	1,247,380	1, 152, 903	72, 102.22
1620	NON-BUILDING HEAVY CONTRACTORS, EXCEPT HIGHWAY	12	1,301,428	1,046,461	66,053.36
1700	SPECIAL TRADE CONTRACTORS	249	8 228 203	3,442,219	217,361.94
CONS	TOT. CONTRACT CONSTRUCTION	454	18,295,311	3,442,219 11,088,091	698,376.57
2000	FOOD AND KINDRED PRODUCTS, EXCEPT MEAT PRODUCTS	6 17 23			
2300	APPAREL AND TEXTILE MILL PRODUCTS	6	188,485	94,957	5,990.72
2400	LUMBER, WOOD AND PAPER PRODUCTS	17	781,331	94,957 358,802 1,075,180	22,640.70
2700	PRINTING AND PUBLISHING	23	1,682,247	1,075,180	67,813.08
2900	PETROLEUM REFINING AND RELATED INDUSTRIES				
3200	STONE, CLAY, GLASS, AND CONCRETE PRODUCTS	10	422,456 1,005,120 173,786	95,072 86,282 144,591	5,942.42
3400	PRIMARY METAL INDUST., FABRICATED METAL PRODUCTS	5	1,005,120	86,282	5,444.01
3600	ELECTRICAL MACHINERY, EQUIPMENT AND SUPPLIES	5	173,786	144,591	9,125.08
3700	TRANSPORTATION EQUIPMENT				
3800	PROF., SCIENTIF., OPTIC., OTHER PRECIS. INSTRUMTS.	4	41,296	31,414	1,965.17
3900	MISCELLANEOUS MANUFACTURING	120	2,940,594	635 837	39 8/4 45
MFG-	TOT. MANUFACTURING	195	9,000,843	2,997,249	188,787.28
4000	RAILROAD TRANSPORTATION				
4100	LOCAL AND HIGHWAY PASSENGER TRANSPORTATION	4	29,345	19,800	1,249.89
4200	MOTOR FREIGHT TRANS., WAREHOUSING, TRANS. SERVICES	14	144,504	78,458	4,940.65
4810	TELEPHONE AND TELEGRAPH COMMUNICATIONS	49	5,690,569	5,656,165	356,995.35
4830	RADIO AND TELEVISION BROADCASTING	5	657,522	649,322	40,966.98
4900	ELECTRIC WATER AND SANITARY SERVICE UTILITIES				
4920	GAS UTILITIES				
TCU-	TOT. TRANSPORTATION, COMMUNICATIONS AND UTILITIES	75	14,220,236	13,218,941	834,362.15
5010	MOTOR VEHICLES AND AUTOMOTIVE EQUIPMENT	5	419,387-	7,203-	422.68-
5020	DRUGS, CHEMICALS AND ALLIED PRODUCTS				
5040	GROCERIES AND RELATED PRODUCTS	9	1,313,647	266,916	16,849.05
5060	ELECTRICAL GOODS AND HOUSEHOLD APPLIANCES	4	1,369,361	288,074	18,118.82
5070	HARDWARE, PLUMBING AND HEATING EQUIP. AND SUPPLIES	9	1,359,690	268 , 362	16,940.52
5080	MACHINERY, EQUIPMENT AND SUPPLIES	11	1,842,814 13,625,072	268,362 1,698,018 985,399	107 , 187 . 39
5090	MISCELLANEOUS WHOLESALERS	161	13,625,072	985,399	62,163.71
5092	PETROLEUM AND PETROLEUM PRODUCTS				
WHSL	TOT. WHOLESALE TRADE	202	19,584,884	3,812,976	240,620.80
5200	BUILDING MATERIALS	5	2,554,282	1,534,006	96,819.12



\* MONTHLY \* \* EDITED \*

# BUSINESS ACTIVITY REPORTED IN FEBRUARY, 1999

### LOCATION : 01-123 SANTA FE

SIC CODE	NO. TAX RETURNS	TOTAL REPORTED Gross Receipts	TAXABLE GROSS RECEIPTS	REPORTED TAX DUE
5251 HARDWARE STORES	6	737 380	436,939 715,367 3,827,426 21,502,948 983,926 44,703	27,581.76
5300 GENERAL MERCHANDISE, EXCEPT DEPARTMENT STORES	17	757 104	715 367	45,016.79
5310 DEPARTMENT STORES	6	4.058.167	3 827 426	241,593.97
5400 RETAIL FOOD STORES	31	22, 320, 368	21,502,948	1,355,536.96
5510 MOTOR VEHICLE DEALERS	10	1,595,592	983,926	62,024.35
5540 GASOLINE SERVICE STATIONS	7	76.357	44.703	2,829.19
5592 MOBILE HOME DEALERS				
5599 MISCELLANEOUS VEHICLE AND AUTO ACCESSORY DEALERS 5800 APPAREL AND ACCESSORY STORES	13	1,283,816	1,012,193 2,415,485 2,131,126 5,646,899 634,259 1,337,960	63,839,86
5600 APPAREL AND ACCESSORY STORES	58	2,840,737	2,415,485	152,406.99
5700 FURNITURE, HOME FURNISHINGS AND APPLIANCE STORES	27	2,606,063	2, 131, 126	134,479.00
5800 EATING AND DRINKING PLACES	91	5,837,852	5,646,899	355,435.95
5813 LIQUOR DISPENSERS - BY THE DRINK	6	635,805	634 , 259	39,796.76
5910 DRUG AND PROPRIETARY STORES	4	2 , 258 , 480	1,337,960	84,433.28
5920 PACKAGE LIQUOR STORES				
5990 MISCELLANEOUS RETAILERS	673	36,390,116	24,434,212 66,987,354	1,538,551.69
5000 APPAREL AND ACCESSURT STURES 5700 FURNITURE, HOME FURNISHINGS AND APPLIANCE STORES 5800 EATING AND DRINKING PLACES 5813 LIQUOR DISPENSERS - BY THE DRINK 5910 DRUG AND PROPRIETARY STORES 5920 PACKAGE LIQUOR STORES 5920 MISCELLANEOUS RETAILERS RETL TOT. RETAIL TRADE	957	84,285,288	66,987,354	4,221,170.90
6000 BANKS 6100 CREDIT AGENCIES, EXCEPT BANKS AND S-AND-L ASSOC.	8	552,413	481,249	30,251.50
6200 SECUTY. AND COMDTY. BROKERS, DELRS., EXCGS., SERV.	13	818.064	818.064	51, 583, 42
6300 INSURANCE AGENTS, CARRIERS, BROKERS AND SERVICES	9	159,037	109,857	6,913.09
6510 REAL EST. OPER-LESR-AGT., ETC., AND TITLE ABSTRACT	111	2,993,603	1.400.127	88,285,20
6550 REAL ESTATE SUBDIVIDERS AND DEVELOPERS	7	2,991,025	386,725	24.426.50
6700 HOLDING AND OTHER INVESTMENT COMPANIES	11	2,315,549	131,202	8,253,46
6120 SAVINGS AND LOAN ASSOCIATIONS 6200 SECUTY. AND COMDTY. BROKERS, DELRS., EXCGS., SERV. 6300 INSURANCE AGENTS, CARRIERS, BROKERS AND SERVICES 6510 REAL EST. OPER-LESR-AGT., ETC., AND TITLE ABSTRACT 6550 REAL ESTATE SUBDIVIDERS AND DEVELOPERS 6700 HOLDING AND OTHER INVESTMENT COMPANIES FIRE TOT. FINANCE, INSURANCE AND REAL ESTATE	166	10, 123, 218	3,387,530	213,519.95
7000 HOTELS, MOTELS, TRAILER PARKS AND OTHER LODGING 7200 PERSONAL SERVICES				
7200 PERSONAL SERVICES	290	2,425,546	1,882,190	118,286.69
7300 MISCELLANEOUS BUSINESS SERVICES	282	6,503,208 2,425,546 16,478,599	5,167,966 1,882,190 5,547,322	349,587.90
7391 COMMERCIAL RESEARCH AND DEVELOPMENT LABORATORIES	140	1 OFF 510	1 905 150	440 400 00
7500 AUTOMOBILE RENTAL, REPAIR AND OTHER SERVICES 7600 Miscellaneous Repair Services	140	1,800,012	1,805,152	113,438.02
7800 MOTION PICTURE THEATERS AND PRODUCTION	30	318,341	250,574	15,727.08
7900 AMUSEMENT AND RECREATION SERVICES	10	112 827	20,112	1,760.83
8010 PHYSICIANS, DENTISTS AND OTHERS	179	A 205 725	4 151 025	5,440.72 261,489.32
8060 HOSPITALS AND OTHER HEALTH SERVICES	52	3 803 520	3 281 664	206,557.25
8100 LEGAL SERVICES	113	4 125 111	3 998 623	252,162.07
8200 EDUCATIONAL SERVICES	31	254 952	217 310	13,645.21
8600 NONPROFIT MEMBERSHIP ORGANIZATIONS		207,002	1,805,152 250,574 28,112 86,490 4,151,935 3,281,664 3,998,623 217,310	10,040.21
8900 MISCELLANEOUS SERVICES	686	12,627,966	5,731,432	360,531,12
8910 ENGINEERING AND ARCHITECTURAL SERVICES	83	1,577,527	1,076,803	67,675.06
SERV TOT. SERVICES	2,001	55,785,479	5,731,432 1,076,803 33,569,669	2,112,956.70

PAGE 289 RUN DATE: 03/11/99 RUN NUMBER: 340.00

\* MONTHLY \* \* EDITED \*

# BUSINESS ACTIVITY REPORTED IN FEBRUARY, 1999

LOCATION : 01-123 SANTA FE

SIC CODE		NO. TAX RETURNS	TOTAL REPORTED Gross receipts	TAXABLE GROSS RECEIPTS	REPORTED TAX DUE
9200 9393 9396	STATE GOVT EXCLUDE EDUCATION AND INSTITUTIONS LOCAL GOVERNMENT - MUNICIPALITIES LOCAL GOVERNMENT - SPECIAL DISTRICTS AND OTHER		10.050	40.050	700 14
GOVT	TOT. GOVERNMENT	3	12,258	12,258	766.14
9999	NONCLASSIFIABLE ESTABLISHMENTS - (SERVICES)	13	281,795	14,317	903.77
тот-	TOTAL FOR ALL INDUSTRIES IN THIS LOCATION	4,085	211,932,239	135,374,935	8,529,550.95
TEL-	INTERSTATE TELECOMMUNICATIONS	24	984,571	984,565	41,844.01

### STATE OF NEW MEXICO COMBINED REVENUE SYSTEM ANALYSIS OF GROSS RECEIPTS TAX BY STANDARD INDUSTRIAL CLASSIFICATION

RUN DATE: 03/11/99 RUN NUMBER: 340.00

# \* MONTHLY \*

\* EDITED \*

# BUSINESS ACTIVITY REPORTED IN FEBRUARY, 1999

LOCATION : 01-161 SANTA FE AIRPORT

SIC CODE		NO. TAX Returns	TOTAL REPORTED GROSS RECEIPTS	TAXABLE GROSS RECEIPTS	REPORTED TAX DUE
1500 1700 CONS	GENERAL BUILDING CONTRACTORS Special trade contractors Tot. Contract construction	5	242,945	173,666	9,985.81
3600 3900 MFG-	ELECTRICAL MACHINERY,EQUIPMENT AND SUPPLIES Miscellaneous manufacturing Tot. Manufacturing	3	45,203	45 , 203	2,599.17
4200 4500 4810 TCU-	MOTOR FREIGHT TRANS., WAREHOUSING, TRANS. SERVICES AIR TRANSPORTATION TELEPHONE AND TELEGRAPH COMMUNICATIONS TOT. TRANSPORTATION, COMMUNICATIONS AND UTILITIES	5	91,570	37,378	2, 149.22
5070 5090 5092 WHSL	HARDWARE, PLUMBING AND HEATING EQUIP. AND SUPPLIES MISCELLANEOUS WHOLESALERS PETROLEUM AND PETROLEUM PRODUCTS TOT. WHOLESALE TRADE	5	16,748	4,930	283.45
5700 5800 5813 5990 RETL	FURNITURE, HOME FURNISHINGS AND APPLIANCE STORES Eating and drinking places Liquor dispensers - by the drink Miscellaneous retailers Tot. Retail trade	3 7	235, 458 486, 399	229,658 480,599	13, 205. 33 27, 634. 42
7300 7500 8900 SERV	MISCELLANEOUS BUSINESS SERVICES AUTOMOBILE RENTAL, REPAIR AND OTHER SERVICES MISCELLANEOUS SERVICES TOT. SERVICES	5 8	175,361 281,968	114,584 221,191	6,588.59 12,718.51
тот-	TOTAL FOR ALL INDUSTRIES IN THIS LOCATION	33	1,164,833	962 , 966	55,370.58
TEL-	INTERSTATE TELECOMMUNICATIONS	1	213	213	9.07



### TAXATION AND REVENUE DEPARTMENT STATE OF NEW MEXICO COMBINED REVENUE SYSTEM ANALYSIS OF GROSS RECEIPTS TAX BY STANDARD INDUSTRIAL CLASSIFICATION

PAGE 291 RUN DATE: 03/11/99 RUN NUMBER: 340.00

\* MONTHLY \* \* EDITED \*

# BUSINESS ACTIVITY REPORTED IN FEBRUARY, 1999

# LOCATION : 01-226 ESPANOLA (S.F.)

SIC CODE		NO. TAX RETURNS	TOTAL REPORTED GROSS RECEIPTS	TAXABLE GROSS RECEIPTS	REPORTED TAX DUE
1500 1610 1700	GENERAL BUILDING CONTRACTORS Highway contractors Special trade contractors	5	12,629	12 , 629	797.22
CONS	TOT. CONTRACT CONSTRUCTION	10	32,606	31,508	1,988.92
2400 3600 3900 MFG-	LUMBER, WOOD AND PAPER PRODUCTS Electrical Machinery,Equipment and Supplies Miscellaneous Manufacturing Tot. Manufacturing				
4100 4810 4830 4900 4920	LOCAL AND HIGHWAY PASSENGER TRANSPORTATION TELEPHONE AND TELEGRAPH COMMUNICATIONS Radio and television broadcasting Electric water and sanitary service utilities GAS UTILITIES	15	60,556	52,399	3,307.63
TCU-	TOT. TRANSPORTATION, COMMUNICATIONS AND UTILITIES	20	224,308	198 , 308	12,518.17
5010 5020 5040 5090	MOTOR VEHICLES AND AUTOMOTIVE EQUIPMENT DRUGS, CHEMICALS AND ALLIED PRODUCTS GROCERIES AND RELATED PRODUCTS MISCELLANEOUS_WHOLESALERS	10	162,105	65,129	4, 111.27
WHSL	TOT. WHOLESALE TRADE	13	163,250	66 , 009	4,166.83
5300 5400 5599 5800 5920	GENERAL MERCHANDISE, EXCEPT DEPARTMENT STORES RETAIL FOOD STORES MISCELLANEOUS VEHICLE AND AUTO ACCESSORY DEALERS EATING AND DRINKING PLACES	6 4	65,930 557,410	22,747 490,810	1,435.93 30,982.40
5990	PACKAGE LIQUOR STORES MISCELLANEOUS_RETAILERS	23	143,028	105,837	6,680.96
RETL	TOT. RETAIL TRADE	37	1,098,393	883,392	55,764.13
6000 6510 FIRE	BANKS REAL EST. OPER-LESR-AGT., ETC., AND TITLE ABSTRACT TOT. FINANCE, INSURANCE AND REAL ESTATE	4	54,670	6,208	391.89
7000 7200 7300	HOTELS, MOTELS, TRAILER PARKS AND OTHER LODGING Personal services Miscellaneous business services	10 10	62,322 129,769	46 , 956 129 , 533	2,964.07 8,176.77
7500 7600 8010	AUTOMOBILE RENTAL, REPAIR AND OTHER SERVICES MISCELLANEOUS REPAIR SERVICES PHYSICIANS. DENTISTS AND OTHERS		,/00	.20,000	0,

8010 PHYSICIANS, DENTISTS AND OTHERS 8060 HOSPITALS AND OTHER HEALTH SERVICES

### TAXATION AND REVENUE DEPARTMENT STATE OF NEW MEXICO COMBINED REVENUE SYSTEM ANALYSIS OF GROSS RECEIPTS TAX BY STANDARD INDUSTRIAL CLASSIFICATION

PAGE 292 RUN DATE: 03/11/99 RUN NUMBER: 340.00

\* MONTHLY \* \* EDITED \*

# BUSINESS ACTIVITY REPORTED IN FEBRUARY, 1999

LOCATION : 01-226 ESPANOLA (S.F.)

SIC CODE	·	NO. TAX RETURNS	TOTAL REPORTED Gross receipts	TAXABLE GROSS RECEIPTS	REPORTED Tax due
8200 8600 8900 SERV	EDUCATIONAL SERVICES NONPROFIT MEMBERSHIP ORGANIZATIONS MISCELLANEOUS SERVICES TOT. SERVICES	24 52	175,748 606,627	147,445 537,278	9,307.48 33,915.67
9999	NONCLASSIFIABLE ESTABLISHMENTS - (SERVICES)				
тот-	TOTAL FOR ALL INDUSTRIES IN THIS LOCATION	141	3,077,463	1,727,135	109,025.32
TEL-	INTERSTATE TELECOMMUNICATIONS	6	14,049	14,049	597.08



TAXATION AND REVENUE DEPARTMENT STATE OF NEW MEXICO COMBINED REVENUE SYSTEM ANALYSIS OF GROSS RECEIPTS TAX BY STANDARD INDUSTRIAL CLASSIFICATION

PAGE 293 RUN DATE: 03/11/99 RUN NUMBER: 340.00

\* MONTHLY \* \* EDITED \*

# BUSINESS ACTIVITY REPORTED IN FEBRUARY, 1999

### LOCATION : 01-901 SANTA CLARA TAXEXEMP

SIC	NO. TAX	TOTAL REPORTED	TAXABLE	REPORTED
CODE	RETURNS	GROSS RECEIPTS	GROSS RECEIPTS	TAX DUE

- 4920 GAS UTILITIES
- TCU- TOT. TRANSPORTATION, COMMUNICATIONS AND UTILITIES

#### 8900 MISCELLANEOUS SERVICES TOT. SERVICES SERV

TOT-	TOTAL FOR ALL INDUSTRIES IN THIS LOCATION	2	65,801	20.563	1,182.36

### TAXATION AND REVENUE DEPARTMENT STATE OF NEW MEXICO COMBINED REVENUE SYSTEM ANALYSIS OF GROSS RECEIPTS TAX BY STANDARD INDUSTRIAL CLASSIFICATION

\* MONTHLY \* \* EDITED \*

### BUSINESS ACTIVITY REPORTED IN FEBRUARY, 1999

### LOCATION : 01-902 SANTA CLARA TAXABLE

SIC	NO. TAX	TOTAL REPORTED	TAXABLE	REPORTED
CODE	RETURNS	GROSS RECEIPTS	GROSS RECEIPTS	TAX DUE

# 1500 GENERAL BUILDING CONTRACTORS

CONS TOT. CONTRACT CONSTRUCTION

# 5310 DEPARTMENT STORES

RETL TOT. RETAIL TRADE

TUI- IDIAL FOR ALL INDUSTRIES IN THIS LUCATION 2 3,176 3,176 182	TOT-	TOTAL FOR ALL INDUSTRIES IN THIS LOCATION	2	3,176	3,176	182.62
------------------------------------------------------------------	------	-------------------------------------------	---	-------	-------	--------



### TAXATION AND REVENUE DEPARTMENT STATE OF NEW MEXICO COMBINED REVENUE SYSTEM ANALYSIS OF GROSS RECEIPTS TAX BY STANDARD INDUSTRIAL CLASSIFICATION

PAGE 295 RUN DATE: 03/11/99 RUN NUMBER: 340.00

\* MONTHLY \* \* EDITED \*

# BUSINESS ACTIVITY REPORTED IN FEBRUARY, 1999

### LOCATION : 01-911 POJOAQUE PUEBLO

SIC	NO. TAX	TOTAL REPORTED	TAXABLE	REPORTED
CODE	RETURNS	GROSS RECEIPTS	GROSS RECEIPTS	TAX DUE

\* MONTHLY \* \* EDITED \*

# BUSINESS ACTIVITY REPORTED IN FEBRUARY, 1999

# LOCATION : 01-921 SANTA CLARA PUEBLO

SIC	NO. TAX	TOTAL REPORTED	TAXABLE	REPORTED
CODE	RETURNS	GROSS RECEIPTS	GROSS RECEIPTS	TAX DUE

### TAXATION AND REVENUE DEPARTMENT STATE OF NEW MEXICO COMBINED REVENUE SYSTEM ANALYSIS OF GROSS RECEIPTS TAX BY STANDARD INDUSTRIAL CLASSIFICATION

PAGE 297 RUN DATE: 03/11/99 RUN NUMBER: 340.00

\* MONTHLY \*

\* EDITED \*

# BUSINESS ACTIVITY REPORTED IN FEBRUARY, 1999

LOCATION : 01-001 RMDR SANTA FE CNTY

SIC CODE		NO. TAX Returns	TOTAL REPORTED GROSS RECEIPTS	TAXABLE GROSS RECEIPTS	REPORTED TAX DUE
0100 0700 AGRI	AGRICULTURAL PRODUCTION AGRICULTURAL SERVICES TOT. AGRICULTURE	10	200,286	179,040	10,294.79
1381 Mine	OIL AND GAS WELL DRILLING Tot. Mining				
1500 1610 1620 1700 CONS	GENERAL BUILDING CONTRACTORS HIGHWAY CONTRACTORS Non-Building Heavy Contractors, Except Highway Special Trade Contractors Tot. Contract Construction	152 4 7 119 282	8,868,738 296,801 223,531 3,577,097 12,966,167	8,216,157 246,905 77,647 2,469,488 11,010,197	472,428.97 14,197.05 4,464.71 141,995.53 633,086.26
2000 2300 2400 2700 3200 3400 3600 3670 3800 3900	FOOD AND KINDRED PRODUCTS, EXCEPT MEAT PRODUCTS APPAREL AND TEXTILE MILL PRODUCTS LUMBER, WOOD AND PAPER PRODUCTS PRINTING AND PUBLISHING STONE, CLAY, GLASS, AND CONCRETE PRODUCTS PRIMARY METAL INDUST., FABRICATED METAL PRODUCTS ELECTRICAL MACHINERY, EQUIPMENT AND SUPPLIES ELECTRONIC COMPONENTS AND ACCESSORIES PROF., SCIENTIF., OPTIC., OTHER PRECIS. INSTRUMTS. MISCELLANEOUS MANUFACTURING	10 12 3 3	61,629 235,688 43,593 8,386 942,672	4,804 34,159 40,801 2,945 294,322	276.24 1,964.17 2,346.07 169.34
MFG- 4100	TOT. MANUFACTURING LOCAL AND HIGHWAY PASSENGER TRANSPORTATION	97	1,476,745	426,841	24,543.36
4200 4500	MOTOR FREIGHT TRANS., WAREHOUSING, TRANS. SERVICES AIR TRANSPORTATION	5	18,899	9 , 360	538.19
4810 4830	TELEPHONE AND TELEGRAPH COMMUNICATIONS RADIO AND TELEVISION BROADCASTING	22	1,537,055	1,519,521	87,372.46
4900 4920	ELECTRIC WATER AND SANITARY SERVICE UTILITIES GAS UTILITIES	14	2,593,975	2,190,347	125,944.93
TCU-	TOT. TRANSPORTATION, COMMUNICATIONS AND UTILITIES	47	5,152,680	4,530,575	260, 508.08
5010 5020 5040 5060 5070 5080	MOTOR VEHICLES AND AUTOMOTIVE EQUIPMENT DRUGS, CHEMICALS AND ALLIED PRODUCTS GROCERIES AND RELATED PRODUCTS ELECTRICAL GOODS AND HOUSEHOLD APPLIANCES HARDWARE, PLUMBING AND HEATING EQUIP. AND SUPPLIES MACHINERY, EQUIPMENT AND SUPPLIES	10 3	324,272 2,017,784	144,830 87,274	8,327.74 5,018.27
5090	MISCELLANEOUS WHOLESALERS	51	684,336	108,748	6,253.04
5092 WHSL	PETROLEUM AND PETROLEUM PRODUCTS Tot. Wholesale trade	3 72	185,703 3,221,786	104,777 455,316	6,024.69 26,180.70

# COMBINED REVENUE SYSTEM ANALYSIS OF GROSS RECEIPTS TAX BY STANDARD INDUSTRIAL CLASSIFICATION

\* EDITED \*

# BUSINESS ACTIVITY REPORTED IN FEBRUARY, 1999

LOCATION : 01-001 RMDR SANTA FE CNTY

SIC CODE		NO. TAX RETURNS	TOTAL REPORTED GROSS RECEIPTS	TAXABLE GROSS RECEIPTS	REPORTED TAX DUE
5200 5300 5310 5400	BUILDING MATERIALS GENERAL MERCHANDISE, EXCEPT DEPARTMENT STORES DEPARTMENT STORES RETAIL FOOD STORES	9 4 14	1,725,477 215,995 498,627	1,671,243 99,855 402,286	96,096.47 5,741.65 23,131.45
5510 5540 5592	MOTOR VEHICLE DEALERS GASOLINE SERVICE STATIONS MOBILE HOME DEALERS				
5599 5600 5700	MISCELLANEOUS VEHICLE AND AUTO ACCESSORY DEALERS Apparel and accessory stores Furniture, home furnishings and appliance stores	13 20 7	181,991 782,615 788,556	137,106 741,831 167,810	7,883.58 42,655.27 9,649.07
5800 5813 5910	EATING AND DRINKING PLACES Liquor Dispensers - by the Drink Drug and Proprietary Stores	12	504,848	504,788	29,025.33
5920 5990 Retl	PACKAGE LIQUOR STORES Miscellaneous Retailers Tot. Retail Trade	172 265	2,411,634 7,499,190	1,556,874 5,596,195	89,520.32 321,781.29
6000 6100	BANKS CREDIT AGENCIES, EXCEPT BANKS AND S-AND-L ASSOC.	4	3,491	3,491	200.70
6200 6300	SECUTY. AND COMDTY. BROKERS, DELRS., EXCGS., SERV. Insurance Agents, carriers, brokers and services	3	5,556	201	11.56
6510 6550 6700	REAL EST. OPER-LÉSR-AGT., ÉTC., AND TITLE ABSTRACT Real estate subdividers and developers Holding and other investment companies	42 3	699,031 1,177,452	506 , 754 394 , 952	29,138.40 22,709.74
FIRE 7000	TOT. FINANCE, INSURANCE AND REAL ESTATE Hotels, motels, trailer parks and other lodging	57 9	2,150,174 417,693	931,354 266,267	53,552.89 15,310.36
7200 7300	PERSONAL SERVICES Miscellaneous business services	74 96	628,436 701,695	342,530 343,811	19,695.51 19,769.12
7500 7600 7800	AUTOMOBILE RENTAL, REPAIR AND OTHER SERVICES Miscellaneous Repair Services Motion Picture Theaters and Production	33 14 7	274,478 188,635 39,814	2 17 , 478 126 , 457 1 , 950	12,504.98 7,271.31 112.13
7900 8010 8060	AMUSEMENT AND RECREATION SERVICES Physicians, dentists and others Hospitals and other health services	5 13	1,356,364 254,607	1,355,400 113,611	77,935.51 6,532.63
8100 8200 8600	LEGAL SERVICES EDUCATIONAL SERVICES NONPROFIT MEMBERSHIP ORGANIZATIONS	9 11	104,640 59,991	103,982 51,807	5,978.97 2,978.88
8900 8910	MISCELLANEOUS SERVICES Engineering and architectural services	278 23	5,487,502 162,161	2,417,268 102,992	138,993.08 5,922.09
SERV	TOT. SERVICES	577	9,749,524	5,517,061	317,231.26

9999 NONCLASSIFIABLE ESTABLISHMENTS - (SERVICES)

-



### TAXATION AND REVENUE DEPARTMENT STATE OF NEW MEXICO COMBINED REVENUE SYSTEM ANALYSIS OF GROSS RECEIPTS TAX BY STANDARD INDUSTRIAL CLASSIFICATION

PAGE 299 RUN DATE: 03/11/99

\* MONTHLY \* \* EDITED \*

BUSINESS ACTIVITY REPORTED IN FEBRUARY, 1999

LOCATION : 01-001 RMDR SANTA FE CNTY

SIC CODE		NO. TAX RETURNS	TOTAL REPORTED GROSS RECEIPTS	TAXABLE GROSS RECEIPTS	REPORTED TAX DUE
TOT-	TOTAL FOR ALL INDUSTRIES IN THIS LOCATION	1,415	42,517,357	28,730,355	1,651,995.82
TEL-	INTERSTATE TELECOMMUNICATIONS	18	387,233	387,233	16,457.40

### TAXATION AND REVENUE DEPARTMENT STATE OF NEW MEXICO COMBINED REVENUE SYSTEM ANALYSIS OF GROSS RECEIPTS TAX BY STANDARD INDUSTRIAL CLASSIFICATION

\* MONTHLY \* \* EDITED \*

SIC CODE		NO. TAX RETURNS	TOTAL REPORTED GROSS RECEIPTS	TAXABLE GROSS RECEIPTS	REPORTED TAX DUE
1500	GENERAL BUILDING CONTRACTORS	22	270,591	250, 154	16,416.34
1700 CONS	SPECIAL TRADE CONTRACTORS Tot. Contract construction	6 28	49,030 319,622	46,603 296,757	3,058.34 19,474.68
2700 3200 3400 3600 3700 3900	PRINTING AND PUBLISHING STONE, CLAY, GLASS, AND CONCRETE PRODUCTS PRIMARY METAL INDUST., FABRICATED METAL PRODUCTS ELECTRICAL MACHINERY,EQUIPMENT AND SUPPLIES TRANSPORTATION EQUIPMENT MISCELLANEOUS MANUFACTURING				
MFG-	TOT. MANUFACTURING				
4200 4810 4830 4900	MOTOR FREIGHT TRANS., WAREHOUSING, TRANS. SERVICES TELEPHONE AND TELEGRAPH COMMUNICATIONS RADIO AND TELEVISION BROADCASTING ELECTRIC WATER AND SANITARY SERVICE UTILITIES	22	383,358	311,905	20,468.81
4920 TCU-	GAS UTILITIES TOT. TRANSPORTATION, COMMUNICATIONS AND UTILITIES	27	641,004	555,716	36,468.91
5020 5040 5070	DRUGS, CHEMICALS AND ALLIED PRODUCTS GROCERIES AND RELATED PRODUCTS HARDWARE, PLUMBING AND HEATING EQUIP. AND SUPPLIES				
5090 5092	MISCELLANEOUS WHOLESALERS PETROLEUM AND PETROLEUM PRODUCTS	10	9,897	4,372	286.89
WHSL	TOT. WHOLESALE TRADE	15	93,629	58,036	3,808.64
5200 5252	BUILDING MATERIALS Farm Equipment dealers				
5300 5310	GENERAL MERCHANDISE, EXCEPT DEPARTMENT STORES DEPARTMENT STORES	9	505,625	488,389	32,050.52
5400 5510 5540 5592	RETAIL FOOD STORES MOTOR VEHICLE DEALERS GASOLINE SERVICE STATIONS MOBILE HOME DEALERS	13	1,469,190	1 , 358 , 205	89,132.21
5599 5600 5700	MISCELLANEOUS VEHICLE AND AUTO ACCESSORY DEALERS APPAREL AND ACCESSORY STORES FURNITURE, HOME FURNISHINGS AND APPLIANCE STORES	5 6	165,074 27,107	86,899 15,516	5,702.75 1,018.22
5800 5813 5910	EATING AND DRINKING PLACES LIQUOR DISPENSERS - BY THE DRINK DRUG AND PROPRIETARY STORES	8 5	198 , 698 56 , 327	197,640 56,327	12,970.11 3,696.44
5990 RETL	MISCELLANEOUS RETAILERS TOT. RETAIL TRADE	51 106	369,894 3,374,005	357,249 2,847,931	23,375.12 186,826.14

PAGE 301 RUN DATE: 03/11/99 RUN NUMBER: 340.00

\* MONTHLY \* \* EDITED \*

# BUSINESS ACTIVITY REPORTED IN FEBRUARY, 1999

TORC LOCATION : 21-124

SIC CODE		NO. TAX RETURNS	TOTAL REPORTED Gross receipts	TAXABLE GROSS RECEIPTS	REPORTED TAX DUE
6000 6100	BANKS CREDIT AGENCIES, EXCEPT BANKS AND S-AND-L ASSOC.	3	4,011	4.011	263.23
6200 6300	SECUTY. AND COMDTY. BROKERS, DELRS., EXCGS., SERV. INSURANCE AGENTS, CARRIERS, BROKERS AND SERVICES	-			
6510 6550 6700	REAL EST. OPER-LESR-AGT., ETC., AND TITLE ABSTRACT REAL ESTATE SUBDIVIDERS AND DEVELOPERS HOLDING AND OTHER INVESTMENT COMPANIES	9	143,060	107,361	7,045.56
FIRE	TOT. FINANCE, INSURANCE AND REAL ESTATE	20	353,770	276,032	18,114.57
7000	HOTELS, MOTELS, TRAILER PARKS AND OTHER LODGING	19	134, 141	99,222	6,511.42
7200 7300	PERSONAL SERVICES MISCELLANEOUS BUSINESS SERVICES	20 29	92,640 84,219	91,474 76,844	6,002.99 5,042.89
7500	AUTOMOBILE RENTAL, REPAIR AND OTHER SERVICES	11	209,559	44,541	2,922.97
7600	MISCELLANEOUS REPAIR SERVICES	9	21,679	21,313	1,398.65
7800	MOTION PICTURE THEATERS AND PRODUCTION	•	2.,		.,
7900	AMUSEMENT AND RECREATION SERVICES				
8010	PHYSICIANS, DENTISTS AND OTHERS	10	74,206	66,701	4,377.25
8060	HOSPITALS AND OTHER HEALTH SERVICES	5	74,847	65,135	4,274.49
8100	LEGAL SERVICES	5	86,589	86,292	5,662.94
8200	EDUCATIONAL SERVICES			440.000	0 000 01
8900	MISCELLANEOUS SERVICES	41	147,418	143,038	9,386.91
8910 SERV	ENGINEERING AND ARCHITECTURAL SERVICES TOT. SERVICES	153	952,597	721,858	47,371.94
SERV	IUI. SERVICES	155	332,337	/21,000	47,371.34
9393 GOVT	LOCAL GOVERNMENT - MUNICIPALITIES Tot. Government				
TOT-	TOTAL FOR ALL INDUSTRIES IN THIS LOCATION	358	6,092,870	5,032,743	330 , 204 . 49
TEL-	INTERSTATE TELECOMMUNICATIONS	11	12,334	12,334	524.20

### COMBINED REVENUE SYSTEM ANALYSIS OF GROSS RECEIPTS TAX BY STANDARD INDUSTRIAL CLASSIFICATION

. . . . . . RUN NUMBER: 340.00

\* MONTHLY \*

\* EDITED \*

# BUSINESS ACTIVITY REPORTED IN FEBRUARY, 1999

LOCATION : 21-164 T OR C AIRPORT

SIC	NO. TAX	TOTAL REPORTED	TAXABLE	REPORTED
CODE	RETURNS	GROSS RECEIPTS	GROSS RECEIPTS	TAX DUE

- 1700 SPECIAL TRADE CONTRACTORS
- CONS TOT. CONTRACT CONSTRUCTION
- 4500 AIR TRANSPORTATION
- 4810 TELEPHONE AND TELEGRAPH COMMUNICATIONS
- TOT. TRANSPORTATION, COMMUNICATIONS AND UTILITIES TCU-

#### MISCELLANEOUS SERVICES 8900 TOT. SERVICES

SERV

TOT-	TOTAL FOR ALL INDUSTRIES IN THIS LOCATION	4	23,686	3,957	227.51
TEL-	INTERSTATE TELECOMMUNICATIONS	ο	983-	983-	41.76-

### TAXATION AND REVENUE DEPARTMENT STATE OF NEW MEXICO COMBINED REVENUE SYSTEM ANALYSIS OF GROSS RECEIPTS TAX BY STANDARD INDUSTRIAL CLASSIFICATION

PAGE 303 RUN DATE: 03/11/99 RUN NUMBER: 340.00

\* MONTHLY \* \* EDITED \*

# BUSINESS ACTIVITY REPORTED IN FEBRUARY, 1999

### LOCATION : 21-220 WILLIAMSBURG

SIC CODE		NO. TAX RETURNS	TOTAL REPORTED GROSS RECEIPTS	TAXABLE GROSS RECEIPTS	REPORTED TAX DUE
1700 CONS	SPECIAL TRADE CONTRACTORS TOT. CONTRACT CONSTRUCTION				
48 10 48 30	TELEPHONE AND TELEGRAPH COMMUNICATIONS RADIO AND TELEVISION BROADCASTING	3	3,969	3,969	258.01
4920 TCU-	GAS UTILITIES Tot. Transportation, communications and utilities	6	21,931	21,789	1,416.28
5040 5080 5090 WHSL	GROCERIES AND RELATED PRODUCTS Machinery, Equipment and Supplies Miscellaneous Wholesalers Tot. Wholesale Trade	3	25,027	5,384	349.95
5300 5600 5700 5813 5990 RETL	GENERAL MERCHANDISE, EXCEPT DEPARTMENT STORES APPAREL AND ACCESSORY STORES FURNITURE, HOME FURNISHINGS AND APPLIANCE STORES Liquor dispensers - by the drink Miscellaneous Retailers Tot. Retail trade	16 21	9,928 25,102	9,928 25,102	644.31 1,630.62
6510 FIRE	REAL EST. OPER-LESR-AGT., ETC., AND TITLE ABSTRACT Tot. Finance, insurance and real estate				
7000 7300 7600	HOTELS, MOTELS, TRAILER PARKS AND OTHER LODGING Miscellaneous business services Miscellaneous repair services	3	45,592	45 , 469	2 , 955 . 46
8900 SERV	MISCELLANEOUS SERVICES TOT. SERVICES	5 11	44,818 115,962	32,469 85,662	2,110.47 5,568.04
тот-	TOTAL FOR ALL INDUSTRIES IN THIS LOCATION	45	193,248	141,744	9,212.34
TEL-	INTERSTATE TELECOMMUNICATIONS	4	744	744	31.64

### TAXATION AND REVENUE DEPARTMENT STATE OF NEW MEXICO COMBINED REVENUE SYSTEM \* MONTHLY \* ANALYSIS OF GROSS RECEIPTS TAX BY STANDARD INDUSTRIAL CLASSIFICATION

PAGE 304 RUN DATE: 03/11/99 RUN NUMBER: 340.00

\* EDITED \*

BUSINESS ACTIVITY REPORTED IN FEBRUARY, 1999

#### LOCATION : 21-319 ELEPHANT BUTTE

SIC CODE		NO. TAX RETURNS	TOTAL REPORTED GROSS RECEIPTS	TAXABLE GROSS RECEIPTS	REPORTED TAX DUE
1500 1700 CONS	GENERAL BUILDING CONTRACTORS Special trade contractors Tot. Contract construction	6 5 11	54,649 12,510 67,159	49,016 6,710 55,726	2,757.16 377.43 3,134.59
3600 3900 MFG-	ELECTRICAL MACHINERY,EQUIPMENT AND SUPPLIES Miscellaneous Manufacturing Tot. Manufacturing				
4810 4830 4900 4920	TELEPHONE AND TELEGRAPH COMMUNICATIONS RADIO AND TELEVISION BROADCASTING ELECTRIC WATER AND SANITARY SERVICE UTILITIES GAS UTILITIES	3	12 , 395	12,395	697.23
TCU- 5070	TOT. TRANSPORTATION, COMMUNICATIONS AND UTILITIES HARDWARE, PLUMBING AND HEATING EQUIP. AND SUPPLIES	7	149,846	149,636	8,417.01
5090 WHSL	MISCELLANEOUS WHOLESALERS TOT. WHOLESALE TRADE				
5400 5700 5800 5813	RETAIL FOOD STORES FURNITURE, HOME FURNISHINGS AND APPLIANCE STORES EATING AND DRINKING PLACES LIQUOR DISPENSERS - BY THE DRINK				
5990 RETL	MISCELLANEOUS RETAILERS Tot. Retail trade	9 13	94,669 196,943	88,786 156,641	4,994.19 8,811.08
6000 6510 6550 FIRE	BANKS Real EST. OPER-LESR-AGT., ETC., AND TITLE ABSTRACT Real Estate Subdividers and Developers Tot. Finance, insurance and Real Estate	10	49,917	49,917	2,807.85
7000 7300	HOTELS, MOTELS, TRAILER PARKS AND OTHER LODGING MISCELLANEOUS BUSINESS SERVICES	5	5,307	5.040	
7500 7600	AUTOMOBILE RENTAL, REPAIR AND OTHER SERVICES Miscellaneous repair services	5	42,007	5,312 41,797	298.81 2,351.06
8600 8900 SERV	NONPROFIT MEMBERSHIP ORGANIZATIONS MISCELLANEOUS SERVICES TOT. SERVICES	6 21	21,210 101,663	16,725 80,959	940.79 4,553.96
тот-	TOTAL FOR ALL INDUSTRIES IN THIS LOCATION	68	575,425	493,741	27,772.95
TEL-	INTERSTATE TELECOMMUNICATIONS	2	358	358	15.23



### TAXATION AND REVENUE DEPARTMENT STATE OF NEW MEXICO COMBINED REVENUE SYSTEM ANALYSIS OF GROSS RECEIPTS TAX BY STANDARD INDUSTRIAL CLASSIFICATION

PAGE 305 RUN DATE: 03/11/99 RUN NUMBER: 340.00

\* MONTHLY \* \* EDITED \*

LOCATI	ON : 21-021 RMDR SIERRA CNTY				
SIC CODE		NO. TAX RETURNS	TOTAL REPORTED GROSS RECEIPTS	TAXABLE GROSS RECEIPTS	REPORTED TAX DUE
1000 MINE	METAL MINING, EXCEPT COPPER, URANIUM, MOLYBDENUM Tot. Mining				
1500 1620 1700	GENERAL BUILDING CONTRACTORS Non-Building Heavy Contractors, Except Highway Special Trade Contractors	13	95,236	91,212	5,244.66
CONS	TOT. CONTRACT CONSTRUCTION	22	120,391	106,740	6,137.58
3600 3900 MFG-	ELECTRICAL MACHINERY,EQUIPMENT AND SUPPLIES Miscellaneous manufacturing Tot. Manufacturing	8	8,942	8,311	477.87
4200 4810	MOTOR FREIGHT TRANS., WAREHOUSING, TRANS. SERVICES TELEPHONE AND TELEGRAPH COMMUNICATIONS	21	122,438	113,456	6,523.75
4830 4900	RADIO AND TELEVISION BROADCASTING ELECTRIC WATER AND SANITARY SERVICE UTILITIES	3	269,282	246,945	14,199.37
4920 TCU-	GAS UTILITIES TOT. TRANSPORTATION, COMMUNICATIONS AND UTILITIES	27	559,281	519,366	29 , 863 . 56
5020 5070	DRUGS, CHEMICALS AND ALLIED PRODUCTS Hardware, plumbing and heating equip. And supplies				
5090 5092	MISCELLANEOUS WHOLESALERS PETROLEUM AND PETROLEUM PRODUCTS	5	2,017	1,650	94.90
WHSL	TOT. WHOLESALE TRADE	9	22,116	21,747	1,250.48
5300 5310	GENERAL MERCHANDISE, EXCEPT DEPARTMENT STORES Department stores	6	28,716	28,519	1,639.87
5400 5540	RETAIL FOOD STORES GASOLINE SERVICE STATIONS	4	5,418	5,418	311.54
5599 5600 5700 5800 5813	MISCELLANEOUS VEHICLE AND AUTO ACCESSORY DEALERS APPAREL AND ACCESSORY STORES FURNITURE, HOME FURNISHINGS AND APPLIANCE STORES EATING AND DRINKING PLACES LIQUOR DISPENSERS - BY THE DRINK				
5990 RETL	MISCELLANEOUS RETAILERS TOT. RETAIL TRADE	25 43	39, <b>62</b> 0 130,811	26,329 110,323	1,509.77 6,339.42
6000 6510 FIRE	BANKS REAL EST. OPER-LESR-AGT., ETC., AND TITLE ABSTRACT TOT. FINANCE, INSURANCE AND REAL ESTATE				
7000 7200	HOTELS, MOTELS, TRAILER PARKS AND OTHER LODGING Personal services	6	13,446	5,931	341.02

\* MONTHLY \* \* EDITED \*

# BUSINESS ACTIVITY REPORTED IN FEBRUARY, 1999

LOCATION : 21-021 RMDR SIERRA CNTY

SIC CODE		NO. TAX Returns	TOTAL REPORTED GROSS RECEIPTS	TAXABLE GROSS RECEIPTS	REPORTED TAX DUE
7300 7500 7600 7900 8900 8910 SERV	MISCELLANEOUS BUSINESS SERVICES AUTOMOBILE RENTAL, REPAIR AND OTHER SERVICES MISCELLANEOUS REPAIR SERVICES AMUSEMENT AND RECREATION SERVICES MISCELLANEOUS SERVICES ENGINEERING AND ARCHITECTURAL SERVICES TOT. SERVICES	9 3 6 3 19 49	23,444 4,637 17,958 46,900 172,272 289,444	4,904 4,177 13,295 38,658 130,596 206,596	282.00 240.16 764.47 2,222.81 7,509.25 11,879.31
TOT-	TOTAL FOR ALL INDUSTRIES IN THIS LOCATION	161	1,138,076	973,777	55,988.09
TEL-	INTERSTATE TELECOMMUNICATIONS	9	2,547	2,545	108.17

\* MONTHLY \* \* EDITED \*

LOCATION : 25-12	5 SOCORRO
------------------	-----------

SIC CODE		NO. TAX RETURNS	TOTAL REPORTED GROSS RECEIPTS	TAXABLE GROSS RECEIPTS	REPORTED TAX DUE
1500 1700 CONS	GENERAL BUILDING CONTRACTORS SPECIAL TRADE CONTRACTORS TOT. CONTRACT CONSTRUCTION	11 25 36	531,358 1,075,028 1,606,385	522,808 913,074 1,435,882	31,368.46 54,784.45 86,152.91
2400 2700 2800 3200 3600 3700 3900 MFG-	LUMBER, WOOD AND PAPER PRODUCTS PRINTING AND PUBLISHING CHEMICALS AND ALLIED PRODUCTS STONE, CLAY, GLASS, AND CONCRETE PRODUCTS ELECTRICAL MACHINERY,EQUIPMENT AND SUPPLIES TRANSPORTATION EQUIPMENT MISCELLANEOUS MANUFACTURING TOT. MANUFACTURING				
4200 4500	MOTOR FREIGHT TRANS., WAREHOUSING, TRANS. SERVICES	4	5,106	5,106	306.39
4810 4830 4900	AIR TRANSPORTATION TELEPHONE AND TELEGRAPH COMMUNICATIONS RADIO AND TELEVISION BROADCASTING ELECTRIC WATER AND SANITARY SERVICE UTILITIES	25	215,269	214,400	12,863.98
TCU-	TOT. TRANSPORTATION, COMMUNICATIONS AND UTILITIES	34	779,516	588,177	35,290.64
5010 5020 5040 5070 5080 5090 WHSL	MOTOR VEHICLES AND AUTOMOTIVE EQUIPMENT DRUGS, CHEMICALS AND ALLIED PRODUCTS GROCERIES AND RELATED PRODUCTS HARDWARE, PLUMBING AND HEATING EQUIP. AND SUPPLIES MACHINERY, EQUIPMENT AND SUPPLIES MISCELLANEOUS WHOLESALERS TOT. WHOLESALE TRADE	23 29	199 , 7 10 203 , 146	126,981 129,510	7,618.85 7,770.56
5251	HARDWARE STORES	3	86,772	62,352	3,741.09
5300 5310	GENERAL MERCHANDISE, EXCEPT DEPARTMENT STORES DEPARTMENT STORES	9	584,417	453,665	27,219.86
5400 5510	RETAIL FOOD STORES Motor vehicle dealers	3	1,172,003	927,474	55 , 648 . 45
5540	GASOLINE SERVICE STATIONS	6	61,824	53,408	3,204.46
5599	MISCELLANEOUS VEHICLE AND AUTO ACCESSORY DEALERS	3	86,055	52, 108	3, 126, 47
5600 5700	APPAREL AND ACCESSORY STORES FURNITURE, HOME FURNISHINGS AND APPLIANCE STORES	7	27,260	27,260	1,635.62
5800	EATING AND DRINKING PLACES	13	330,425	329,807	19,788.44
5813 5910	LIQUOR DISPENSERS - BY THE DRINK DRUG AND PROPRIETARY STORES	4	65,847	65,847	3,950.84
5990	MISCELLANEOUS RETAILERS	59	338 , 67 1	210,864	12,651.02
RETL	TOT. RETAIL TRADE	113	3,041,925	2,355,934	141,355.20

PAGE 308 RUN DATE: 03/11/99 RUN NUMBER: 340.00

\* MONTHLY \* \* EDITED \*

# BUSINESS ACTIVITY REPORTED IN FEBRUARY, 1999

# LOCATION : 25-125 SOCORRO

SIC CODE		NO. TAX RETURNS	TOTAL REPORTED GROSS RECEIPTS	TAXABLE GROSS RECEIPTS	REPORTED TAX DUE
6000 6100 6200	BANKS CREDIT AGENCIES, EXCEPT BANKS AND S-AND-L ASSOC. SECUTY. AND COMDTY. BROKERS, DELRS., EXCGS., SERV.	3 3	56,560 2,731	52,622 1,704	3, 157.35 102.25
6300 6510 6550	INSURANCE AGENTS, CARRIERS, BROKERS AND SERVICES Real EST. OPER-LESR-AGT., ETC., AND TITLE ABSTRACT Real Estate Subdividers and Developers	9	120,269	87,204	5,232.23
FIRE	TOT. FINANCE, INSURANCE AND REAL ESTATE	19	249,499	144,075	8,644.51
7000	HOTELS, MOTELS, TRAILER PARKS AND OTHER LODGING	8	159,425	157,897	9,473.82
7200	PERSONAL SERVICES	12 19	36,955	36,955 180,821	2,217.29
7300	MISCELLANEOUS BUSINESS SERVICES	19	266,608	89,923	10,849.29 5,395.40
7500	AUTOMOBILE RENTAL, REPAIR AND OTHER SERVICES		102,745	09,323	5,395.40
7600 7800	MISCELLANEOUS REPAIR SERVICES MOTION PICTURE THEATERS AND PRODUCTION				
7900	AMUSEMENT AND RECREATION SERVICES				
8010	PHYSICIANS, DENTISTS AND OTHERS	15	347,715	342,922	20,575.32
8060	HOSPITALS AND OTHER HEALTH SERVICES	15	547,715	542,522	20, 575.52
8100	LEGAL SERVICES	3	25,005	25,005	1,500,27
8200	EDUCATIONAL SERVICES	3	7,706	7,706	462.33
8600	NONPROFIT MEMBERSHIP ORGANIZATIONS	•	.,	,,,,,,,,,,,,,,,,,,,,,,,,,,,,,,,,,,,,,,,	402:00
8900	MISCELLANEOUS SERVICES	64	364,943	342,492	20,549.52
8910	ENGINEERING AND ARCHITECTURAL SERVICES	4	41,729	41,729	2,503.76
SERV	TOT. SERVICES	146	1,362,934	1,235,541	74, 132.45
01.00			.,,	.,,_	.,
9393	LOCAL GOVERNMENT - MUNICIPALITIES				
GOVT	TOT. GOVERNMENT				
тот-	TOTAL FOR ALL INDUSTRIES IN THIS LOCATION	394	8,188,270	6,181,468	370,887.29
TEL-	INTERSTATE TELECOMMUNICATIONS	13	58,596	58,596	2,490.31

### TAXATION AND REVENUE DEPARTMENT STATE OF NEW MEXICO COMBINED REVENUE SYSTEM ANALYSIS OF GROSS RECEIPTS TAX BY STANDARD INDUSTRIAL CLASSIFICATION

PAGE 309 RUN DATE: 03/11/99 RUN NUMBER: 340.00

\* MONTHLY \* \* EDITED \*

SIC CODE		NO. TAX RETURNS	TOTAL REPORTED GROSS RECEIPTS	TAXABLE GROSS RECEIPTS	REPORTED TAX DUE
48 10 TCU-	TELEPHONE AND TELEGRAPH COMMUNICATIONS TOT. TRANSPORTATION, COMMUNICATIONS AND UTILITIES				
5070 Whsl	HARDWARE, PLUMBING AND HEATING EQUIP. AND SUPPLIES TOT. WHOLESALE TRADE	0 0	341- 341-	341- 341-	18.99- 18.99-
7500 8010 SERV	AUTOMOBILE RENTAL, REPAIR AND OTHER SERVICES Physicians, dentists and others Tot. Services				
тот-	TOTAL FOR ALL INDUSTRIES IN THIS LOCATION	3	3,751	3,751	208.67

# COMBINED REVENUE SYSTEM ANALYSIS OF GROSS RECEIPTS TAX BY STANDARD INDUSTRIAL CLASSIFICATION

\* MONTHLY \* \* EDITED \* RUN NUMBER: 340.00

1

			•		
LOCATI	ON : 25-221 MAGDALENA				-
SIC CODE		NO. TAX Returns	TOTAL REPORTED GROSS RECEIPTS	TAXABLE GROSS RECEIPTS	REPORTED TAX DUE
1500 1700 CONS	GENERAL BUILDING CONTRACTORS SPECIAL TRADE CONTRACTORS TOT. CONTRACT CONSTRUCTION	6	9,154	9,082	544.90
3600 3900 MFG-	ELECTRICAL MACHINERY,EQUIPMENT AND SUPPLIES Miscellaneous manufacturing Tot. Manufacturing				
48 10 4900 TCU -	TELEPHONE AND TELEGRAPH COMMUNICATIONS Electric water and sanitary service utilities Tot. Transportation, communications and utilities	13	73,938	53,428	3,205.67
5040 5090 5092 WHSL	GROCERIES AND RELATED PRODUCTS MISCELLANEOUS WHOLESALERS PETROLEUM AND PETROLEUM PRODUCTS TOT. WHOLESALE TRADE	5	9,353	5,071	304.25
5300 5400 5540 5600 5700 5800 5990 RETL	GENERAL MERCHANDISE, EXCEPT DEPARTMENT STORES RETAIL FOOD STORES GASOLINE SERVICE STATIONS APPAREL AND ACCESSORY STORES FURNITURE, HOME FURNISHINGS AND APPLIANCE STORES EATING AND DRINKING PLACES MISCELLANEOUS RETAILERS TOT. RETAIL TRADE	16 25	6,681 30,697	6,218 26,759	372.92 1,605.43
6000 F I R E	BANKS TOT. FINANCE, INSURANCE AND REAL ESTATE				
7000 7200 7300 7500 8900 SERV	HOTELS, MOTELS, TRAILER PARKS AND OTHER LODGING PERSONAL SERVICES MISCELLANEOUS BUSINESS SERVICES AUTOMOBILE RENTAL, REPAIR AND OTHER SERVICES MISCELLANEOUS SERVICES TOT. SERVICES	10 17	14,225 25,078	14,225 25,078	853.48 1,504.72
тот-	TOTAL FOR ALL INDUSTRIES IN THIS LOCATION	69	227,446	122,436	7,346.05
TEL-	INTERSTATE TELECOMMUNICATIONS	8	1,586	1,586	67.40

### TAXATION AND REVENUE DEPARTMENT STATE OF NEW MEXICO COMBINED REVENUE SYSTEM ANALYSIS OF GROSS RECEIPTS TAX BY STANDARD INDUSTRIAL CLASSIFICATION

\* MONTHLY \* \* EDITED \*

LOCATION : 25-025 RMDR SOCORRO CNTY

# BUSINESS ACTIVITY REPORTED IN FEBRUARY, 1999

LUCATI	UN . 25-025 RMDR SUCORRU GATT				
SIC CODE		NO. TAX RETURNS	TOTAL REPORTED GROSS RECEIPTS	TAXABLE GROSS RECEIPTS	REPORTED TAX DUE
0100 0700 AGRI	AGRICULTURAL PRODUCTION Agricultural services Tot. Agriculture				
1500 1620 1700 CONS	GENERAL BUILDING CONTRACTORS Non-Building Heavy Contractors, except Highway Special Trade Contractors Tot. Contract Construction	6 5 11 22	1,591,994 265,751 102,123 1,959,868	1,591,994 265,007 102,008 1,959,009	88,554.68 14,740.99 5,674.21 108,969.88
2400 3400 3600 3900	LUMBER, WOOD AND PAPER PRODUCTS PRIMARY METAL INDUST., FABRICATED METAL PRODUCTS ELECTRICAL MACHINERY,EQUIPMENT AND SUPPLIES MISCELLANEOUS MANUFACTURING	3	30,338	150	8.34
MFG-	TOT. MANUFACTURING	8	31,319	934	51.93
4100 4810 4900 TCU-	LOCAL AND HIGHWAY PASSENGER TRANSPORTATION TELEPHONE AND TELEGRAPH COMMUNICATIONS Electric water and sanitary service utilities TOT. TRANSPORTATION, COMMUNICATIONS AND UTILITIES	3 19 5 27	3,942 88,715 530,414 623,071	14,012- 85,578 393,088 464,653	779.43- 4,760.27 21,865.48 25,846.32
5010 5040 5090 WHSL	MOTOR VEHICLES AND AUTOMOTIVE EQUIPMENT GROCERIES AND RELATED PRODUCTS MISCELLANEOUS WHOLESALERS TOT. WHOLESALE TRADE	10	30,222	23,438	1,303.71
5300 5400 5540 5600 5700	GENERAL MERCHANDISE, EXCEPT DEPARTMENT STORES Retail food stores Gasoline Service Stations Apparel and Accessory Stores Furniture, home Furnishings and Appliance Stores	3	3,160	3, 160	175.77
5813 5920 5990 RETL	LIQUOR DISPENSERS - BY THE DRINK PACKAGE LIQUOR STORES MISCELLANEOUS RETAILERS TOT. RETAIL TRADE	13 30 52	57,380 76,458 210,652	57,380 55,075 189,045	3,191.78 3,063.33 10,515.42
7000 7200 7300 7600 8060	HOTELS, MOTELS, TRAILER PARKS AND OTHER LODGING Personal Services Miscellaneous Business Services Miscellaneous Repair Services Hospitals and other Health Services	5 7 3	14,558 74,152 35,224	14,558 74,152 32,420	809.77 4,124.72 1,803.38
8 100 8200	LEGAL SERVICES EDUCATIONAL SERVICES	8	118,133	37,949	2 , 065 . 35

PAGE 311 RUN DATE: 03/11/99 RUN NUMBER: 340.00

\* MONTHLY \* \* EDITED \*

# BUSINESS ACTIVITY REPORTED IN FEBRUARY, 1999

LOCATION : 25-025 RMDR SOCORRO CNTY

SIC CODE		NO. TAX Returns	TOTAL REPORTED Gross receipts	TAXABLE GROSS RECEIPTS	REPORTED TAX DUE
8900	MISCELLANEOUS SERVICES	21	179,519	126,696	7,047.45
8910 SERV	ENGINEERING AND ARCHITECTURAL SERVICES Tot. Services	49	428,546	292,735	16,237.82
9999	NONCLASSIFIABLE ESTABLISHMENTS - (SERVICES)				
тот-	TOTAL FOR ALL INDUSTRIES IN THIS LOCATION	171	3,304,314	2,939,125	163,443.08
TEL-	INTERSTATE TELECOMMUNICATIONS	12	18,372	18,371	780.78

\* MONTHLY \* \* EDITED \*

SIC CODE		NO. TAX RETURNS	TOTAL REPORTED GROSS RECEIPTS	TAXABLE GROSS RECEIPTS	REPORTED TAX DUE
1381 Mine	OIL AND GAS WELL DRILLING Tot. Mining	0	7,463- 7,463-	4,625- 4,625-	317.99- 317.99-
1500 1610 1620	GENERAL BUILDING CONTRACTORS Highway contractors Non-Building Heavy contractors, except Highway	37	1,301,641	938 , 094	64,510.94
1700 CONS	SPECIAL TRADE CONTRACTORS Tot. Contract Construction	28 68	531,545 1,872,261	262,294 1,233,573	18,032.72 84,825.13
2000 2300 2400 2700	FOOD AND KINDRED PRODUCTS, EXCEPT MEAT PRODUCTS Apparel and textile mill products Lumber, wood and paper products Printing and publishing	3 12 3	50,929 124,738 16,593	5,288 19,005 14,199	363.53 1,306.59 976.18
3200 3400 3600 3700	STONE, CLAY, GLASS, AND CONCRETE PRODUCTS PRIMARY METAL INDUST., FABRICATED METAL PRODUCTS ELECTRICAL MACHINERY, EQUIPMENT AND SUPPLIES TRANSPORTATION EQUIPMENT	3	46, 141	1,725	118.57
3900 MFG-	MISCELLANEOUS MANUFACTURING Tot. Manufacturing	22 48	113,351 384,663	63,916 129,815	4,394.25 8,924.82
4100 4200 4810 4830 4900 4920	LOCAL AND HIGHWAY PASSENGER TRANSPORTATION MOTOR FREIGHT TRANS., WAREHOUSING, TRANS. SERVICES TELEPHONE AND TELEGRAPH COMMUNICATIONS RADIO AND TELEVISION BROADCASTING ELECTRIC WATER AND SANITARY SERVICE UTILITIES GAS UTILITIES	3 31	831 335,287	831 333,528	57.14 22,929.50
TCU-	TOT. TRANSPORTATION, COMMUNICATIONS AND UTILITIES	39	1,030,976	955 , 8 19	65,712.01
5010 5040 5070 5080	MOTOR VEHICLES AND AUTOMOTIVE EQUIPMENT GROCERIES AND RELATED PRODUCTS Hardware, plumbing and heating equip. And supplies Machinery, equipment and supplies				
5090 5092	MISCELLANEOUS WHOLESALERS PETROLEUM AND PETROLEUM PRODUCTS	37	308 , 998	93,481	6,426.84
WHSL	TOT. WHOLESALE TRADE	44	535,161	125,300	8,614.42
5200 5251	BUILDING MATERIALS HARDWARE STORES	8	808,971	310,773	21,365.67
5300 5310	GENERAL MERCHANDISE, EXCEPT DEPARTMENT STORES DEPARTMENT STORES	9	77,899	32,931	2,264.04
5400 5510	RETAIL FOOD STORES Motor vehicle dealers	10	3,530,814	3,127,157	214,992.03
5540	GASOLINE SERVICE STATIONS	3	44,942	43,077	2,961.52

### TAXATION AND REVENUE DEPARTMENT STATE OF NEW MEXICO COMBINED REVENUE SYSTEM ANALYSIS OF GROSS RECEIPTS TAX BY STANDARD INDUSTRIAL CLASSIFICATION

PAGE 314 RUN DATE: 03/11/99 RUN NUMBER: 340.00

- \* MONTHLY \*
- \* EDITED \*

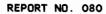
# BUSINESS ACTIVITY REPORTED IN FEBRUARY, 1999

LOCATION : 20-126 TAOS

SIC CODE		NO. TAX RETURNS	TOTAL REPORTED Gross receipts	TAXABLE GROSS RECEIPTS	REPORTED TAX DUE
5599 5600 5700 5800 5813 5990 RETL	MISCELLANEOUS VEHICLE AND AUTO ACCESSORY DEALERS APPAREL AND ACCESSORY STORES FURNITURE, HOME FURNISHINGS AND APPLIANCE STORES EATING AND DRINKING PLACES LIQUOR DISPENSERS - BY THE DRINK MISCELLANEOUS RETAILERS TOT. RETAIL TRADE	7 18 5 15 3 185 268	251,618 206,167 120,627 483,786 513,959 4,605,986 11,014,690	215,118 201,950 103,215 470,219 513,959 3,272,470 8,569,785	14,789.34 13,884.06 7,096.01 32,327.54 35,334.66 224,982.07 589,172.52
6000 6100 6200 6300 6510	BANKS CREDIT AGENCIES, EXCEPT BANKS AND S-AND-L ASSOC. SECUTY. AND COMDTY. BROKERS, DELRS., EXCGS., SERV. INSURANCE AGENTS, CARRIERS, BROKERS AND SERVICES REAL EST. OPER-LESR-AGT., ETC., AND TITLE ABSTRACT	3 5 10	248, 130 12, 738 143, 253	107,013 12,738 133,425	7,357.16 875.76 9,172.98
FIRE 7000 7200 7300 7500 7600	TOT. FINANCE, INSURANCE AND REAL ESTATE HOTELS, MOTELS, TRAILER PARKS AND OTHER LODGING PERSONAL SERVICES MISCELLANEOUS BUSINESS SERVICES AUTOMOBILE RENTAL, REPAIR AND OTHER SERVICES MISCELLANEOUS REPAIR SERVICES	21 23 34 29 12	472,299 1,032,846 109,847 285,606 221,763	267,007 1,008,616 106,233 218,500 213,133	18,356.76 69,342.36 7,303.56 15,021.87 14,652.86
7800 7900 8010 8060 8100 8200 8900	MOTION PICTURE THEATERS AND PRODUCTION AMUSEMENT AND RECREATION SERVICES PHYSICIANS, DENTISTS AND OTHERS HOSPITALS AND OTHER HEALTH SERVICES LEGAL SERVICES EDUCATIONAL SERVICES MISCELLANEOUS SERVICES	20 29 37 3 112	481,214 997,594 305,240 40,533 1,046,737	495,123 995,752 304,099 2,546 796,088	34,039.69 68,457.94 20,906.82 175.00 54,731.02
8910 SERV 9999	ENGINEERING AND ARCHITECTURAL SERVICES TOT. SERVICES Nonclassifiable establishments - (services)	5 309 4	72,857 4,664,403 38,930	64,465 4,255,867 22,802	4,432.01 292,590.77 1,567.64
TOT-	TOTAL FOR ALL INDUSTRIES IN THIS LOCATION	801	20,005,921	15,555,344	1,059,446.08
TEL-	INTERSTATE TELECOMMUNICATIONS	17	95,674	95,673	4,066.09







PAGE 315 RUN DATE: 03/11/99 RUN NUMBER: 340.00

\* MONTHLY \*

\* EDITED \*

### BUSINESS ACTIVITY REPORTED IN FEBRUARY, 1999

LOCATION : 20-160 QUESTA AIRPORT

	REPORTED TAXABLE RECEIPTS GROSS RECEIPTS	REPORTED TAX DUE
--	---------------------------------------------	---------------------

1700 SPECIAL TRADE CONTRACTORS CONS TOT. CONTRACT CONSTRUCTION

5090 MISCELLANEOUS WHOLESALERS WHSL TOT. WHOLESALE TRADE

TOT- TOTAL FOR ALL INDUSTRIES IN THIS LOCATION	2	1,348	1,348	85.09
------------------------------------------------	---	-------	-------	-------

REPORT NO. O	8	0
--------------	---	---

PAGE 316 RUN DATE: 03/11/99 RUN NUMBER: 340.00

REPORTED TAX DUE

0.15-

0.15-

838.99

838.99

\* MONTHLY \* \* EDITED \*

LOCAT	ION : 20-163 TAOS AIRPORT			
SIC CODE		NO. TAX RETURNS	TOTAL REPORTED GROSS RECEIPTS	TAXABLE GROSS RECEIPTS
1500 CONS	GENERAL BUILDING CONTRACTORS TOT. CONTRACT CONSTRUCTION			
2400 MFG-	LUMBER, WOOD AND PAPER PRODUCTS Tot. Manufacturing			
48 10 TCU-	TELEPHONE AND TELEGRAPH COMMUNICATIONS TOT. TRANSPORTATION, COMMUNICATIONS AND UTILITIES	0 0	2- 2-	2- 2-
5090 Whsl	MISCELLANEOUS WHOLESALERS TOT. WHOLESALE TRADE	4 4	67,766 67,766	13,291 13,291
7500 8900 SERV	AUTOMOBILE RENTAL, REPAIR AND OTHER SERVICES MISCELLANEOUS SERVICES TOT. SERVICES			

TOT-	TOTAL FOR ALL INDUSTRIES IN THIS LOCATION	9	234,843	125,972	7,951.96
------	-------------------------------------------	---	---------	---------	----------

PAGE 317 RUN DATE: 03/11/99 RUN NUMBER: 340.00

\* MONTHLY \* \* EDITED \*

LOCATION	:	20-222	QUESTA
----------	---	--------	--------

SIC		NO. TAX RETURNS	TOTAL REPORTED GROSS RECEIPTS	TAXABLE GROSS RECEIPTS	REPORTED TAX DUE
1500 1620 1700 CONS	GENERAL BUILDING CONTRACTORS NON-BUILDING HEAVY CONTRACTORS, EXCEPT HIGHWAY SPECIAL TRADE CONTRACTORS TOT. CONTRACT CONSTRUCTION	14 22	21,386 80,195	17,586 37,458	1,209.05 2,575.21
2400 3400 3600 3900 MFG-	LUMBER, WOOD AND PAPER PRODUCTS PRIMARY METAL INDUST., FABRICATED METAL PRODUCTS ELECTRICAL MACHINERY,EQUIPMENT AND SUPPLIES MISCELLANEOUS MANUFACTURING TOT. MANUFACTURING	6	43,977	18,349	1,261.50
4200 4810 4900 4920 TCU-	MOTOR FREIGHT TRANS., WAREHOUSING, TRANS. SERVICES Telephone and telegraph communications Electric water and sanitary service utilities GAS utilities	15	42, 148 270, 331	42,148	2,897.67
5040 5090 WHSL	TOT. TRANSPORTATION, COMMUNICATIONS AND UTILITIES GROCERIES AND RELATED PRODUCTS MISCELLANEOUS WHOLESALERS TOT. WHOLESALE TRADE	20	270,331	117,303	0,002.00
5300 5310	GENERAL MERCHANDISE, EXCEPT DEPARTMENT STORES Department stores	4	5,401	5,208	358.05
5400 5540 5600	RETAIL FOOD STORES Gasoline Service Stations Apparel and Accessory Stores	4	114,773	101,812	6,999.56
5700 5990 RETL	FURNITURE, HOME FURNISHINGS AND APPLIANCE STORES Miscellaneous retailers Tot. Retail trade	13 26	11,024 136,005	9,324 121,149	640 . 99 8 , 329 . 02
6000 FIRE	BANKS Tot. Finance, insurance and real estate				
7000 7300 7500	HOTELS, MOTELS, TRAILER PARKS AND OTHER LODGING MISCELLANEOUS BUSINESS SERVICES Automobile Rental, Repair and other services	8	70,814	57,019	3,920.09
8010 8900 SERV	PHYSICIANS, DENTISTS AND OTHERS Miscellaneous services Tot. services	18 32	19,680 119,792	16,043 89,932	1,102.91 6,182.84

### TAXATION AND REVENUE DEPARTMENT STATE OF NEW MEXICO COMBINED REVENUE SYSTEM ANALYSIS OF GROSS RECEIPTS TAX BY STANDARD INDUSTRIAL CLASSIFICATION

PAGE 318 RUN DATE: 03/11/99 RUN NUMBER: 340.00

\* MONTHLY \* \* EDITED \*

# BUSINESS ACTIVITY REPORTED IN FEBRUARY, 1999

LOCATION : 20-222 QUESTA

SIC CODE		NO. TAX Returns	TOTAL REPORTED Gross receipts	TAXABLE GROSS RECEIPTS	REPORTED TAX DUE
TOT-	TOTAL FOR ALL INDUSTRIES IN THIS LOCATION	110	663,348	395,787	27,210.40
TEL-	INTERSTATE TELECOMMUNICATIONS	12	9,760	9,760	414.79

PAGE 319 RUN DATE: 03/11/99 RUN NUMBER: 340.00

\* MONTHLY \* \* EDITED \*

LOCATION	•	20-317	RED	RIVER
LOCAL TON		20 317		

SIC CODE		NO. TAX RETURNS	TOTAL REPORTED GROSS RECEIPTS	TAXABLE GROSS RECEIPTS	REPORTED TAX DUE
1500 1610 1700 CONS	GENERAL BUILDING CONTRACTORS Highway contractors Special trade contractors Tot. Contract construction	7 15	18,522 160,522	9,539 148,811	655.80 10,230.74
3600 3900 MFG-	ELECTRICAL MACHINERY,EQUIPMENT AND SUPPLIES MISCELLANEOUS MANUFACTURING TOT. MANUFACTURING	5	911	834	57.37
4500 4810 4900 4920	AIR TRANSPORTATION TELEPHONE AND TELEGRAPH COMMUNICATIONS ELECTRIC WATER AND SANITARY SERVICE UTILITIES	13	44,097	44,097	3,031.66
TCU-	GAS UTILITIES TOT. TRANSPORTATION, COMMUNICATIONS AND UTILITIES	17	295,889	286,789	19,716.76
5010 5070 5090 WHSL	MOTOR VEHICLES AND AUTOMOTIVE EQUIPMENT HARDWARE, PLUMBING AND HEATING EQUIP. AND SUPPLIES MISCELLANEOUS WHOLESALERS	5	E 600	6 450	440 67
WISL 5251	TOT. WHOLESALE TRADE	5	6,638	6,453	443.67
5300 5400 5600	HARDWARE STORES GENERAL MERCHANDISE, EXCEPT DEPARTMENT STORES RETAIL FOOD STORES APPAREL AND ACCESSORY STORES	4 3	31,727 215,708	31,727 213,095	2,181.26 14,650.28
5800 5813	EATING AND DRINKING PLACES LIQUOR DISPENSERS - BY THE DRINK	3	87,984	87,984	6,048.92
5990 RETL	MISCELLANEOUS RETAILERS Tot. Retail trade	30 43	202 , 229 565 , 008	201,260 560,814	13,836.60 38,555.94
6100 6200 6510 FIRE	CREDIT AGENCIES, EXCEPT BANKS AND S-AND-L ASSOC. Secuty. And Comdty. Brokers, Delrs., Excgs., Serv. Real Est. Oper-Lesr-Agt., Etc., and Title Abstract Tot. Finance, Insurance and Real Estate	4 7	90 , 405 95 , 98 1	90, 405 95, 981	6,215.32 6,598.68
7000 7200 7300 7500 7900 8010	HOTELS, MOTELS, TRAILER PARKS AND OTHER LODGING PERSONAL SERVICES MISCELLANEOUS BUSINESS SERVICES AUTOMOBILE RENTAL, REPAIR AND OTHER SERVICES AMUSEMENT AND RECREATION SERVICES PHYSICIANS, DENTISTS AND OTHERS	42 4 4 3	258,343 35,385 4,494 8,085	258,343 33,216 4,493 7,639	17,761.09 2,283.62 308.92 525.18
8600 8900	NONPROFIT MEMBERSHIP ORGANIZATIONS MISCELLANEOUS SERVICES	21	111,902	111,902	7,693.21

# COMBINED REVENUE SYSTEM ANALYSIS OF GROSS RECEIPTS TAX BY STANDARD INDUSTRIAL CLASSIFICATION

RUN NUMBER: 340.00

\* MONTHLY \* \* EDITED \*

LOCAT	ION : 20-317 RED RIVER				
SIC CODE		NO. TAX RETURNS	TOTAL REPORTED GROSS RECEIPTS	TAXABLE GROSS RECEIPTS	REPORTED TAX DUE
SERV	TOT. SERVICES	77	443,493	440,877	30,310.31
TOT-	TOTAL FOR ALL INDUSTRIES IN THIS LOCATION	169	1,568,441	1,540,560	105,913.47
TEL-	INTERSTATE TELECOMMUNICATIONS	13	17,041	17,041	724.23



### TAXATION AND REVENUE DEPARTMENT STATE OF NEW MEXICO COMBINED REVENUE SYSTEM ANALYSIS OF GROSS RECEIPTS TAX BY STANDARD INDUSTRIAL CLASSIFICATION

PAGE 321 RUN DATE: 03/11/99 RUN NUMBER: 340.00

\* MONTHLY \* \* EDITED \*

LUCATION . 20 414 TAUS SKI VALLET	LOCATION	:	20-414	TAOS	SKI	VALLEY
-----------------------------------	----------	---	--------	------	-----	--------

SIC CODE		NO. TAX RETURNS	TOTAL REPORTED Gross receipts	TAXABLE GROSS RECEIPTS	REPORTED TAX DUE
1500 1700 CONS	GENERAL BUILDING CONTRACTORS Special trade contractors Tot. Contract construction	4	43,470	43,470	2,988.54
3600 3900 MFG-	ELECTRICAL MACHINERY,EQUIPMENT AND SUPPLIES Miscellaneous manufacturing Tot. Manufacturing				
48 10 4900 TCU-	TELEPHONE AND TELEGRAPH COMMUNICATIONS ELECTRIC WATER AND SANITARY SERVICE UTILITIES TOT. TRANSPORTATION, COMMUNICATIONS AND UTILITIES				
5010 5040 5090 WHSL	MOTOR VEHICLES AND AUTOMOTIVE EQUIPMENT Groceries and related products Miscellaneous Wholesalers Tot. Wholesale trade	4	451	245	16.86
5200 5300 5600 5800 5813 5990 RETL	BUILDING MATERIALS GENERAL MERCHANDISE, EXCEPT DEPARTMENT STORES APPAREL AND ACCESSORY STORES EATING AND DRINKING PLACES LIQUOR DISPENSERS - BY THE DRINK MISCELLANEOUS RETAILERS TOT. RETAIL TRADE	6 12	220, 307 676, 792	220, 307 676, 792	15,146.08 46,529.48
6200 6510 FIRE	SECUTY. AND COMDTY. BROKERS, DELRS., EXCGS., SERV. REAL EST. OPER-LESR-AGT., ETC., AND TITLE ABSTRACT TOT. FINANCE, INSURANCE AND REAL ESTATE	5	56 , 58 1	56, 581	3,889.93
7000 7200 7300 7600 7900 8010	HOTELS, MOTELS, TRAILER PARKS AND OTHER LODGING Personal Services Miscellaneous Business Services Miscellaneous Repair Services Amusement and Recreation Services Physicians Dentists and Others	9	324, 131	321,600	22,110.02
8900 SERV	PHYSICIANS, DENTISTS AND OTHERS Miscellaneous services Tot. Services	6 22	129,491 2,996,325	126,986 2,870,629	8,730.27 197,355.79
тот-	TOTAL FOR ALL INDUSTRIES IN THIS LOCATION	52	3,898,253	3,772,063	259, 329. 32
TEL-	INTERSTATE TELECOMMUNICATIONS	1	140	140	5.96

PAGE 322 RUN DATE: 03/11/99 RUN NUMBER: 340.00

\* MONTHLY \*

\* EDITED \*

LOCATION : 20-020 RMD	R TAOS	CNTY
-----------------------	--------	------

SIC CODE		NO. TAX RETURNS	TOTAL REPORTED GROSS RECEIPTS	TAXABLE GROSS RECEIPTS	REPORTED TAX DUE
0100 0700 AGRI	AGRICULTURAL PRODUCTION Agricultural services Tot. Agriculture	3	106,388	449	28.37
1000 MINE	METAL MINING, EXCEPT COPPER, URANIUM, MOLYBDENUM Tot. Mining				
1500 1610 1620 1700 CONS	GENERAL BUILDING CONTRACTORS HIGHWAY CONTRACTORS Non-Building Heavy Contractors, Except Highway Special Trade Contractors Tot. Contract Construction	61 3 9 48 121	1,526,020 64,043 28,070 823,466 2,441,599	1,409,768 63,703 10,841 432,166 1,916,478	88,991.61 4,021.23 684.36 27,280.48 120,977.68
2000 2300 2400 2700	FOOD AND KINDRED PRODUCTS, EXCEPT MEAT PRODUCTS Apparel and textile mill products Lumber, wood and paper products Printing and publishing	21	169 , 396	27,879	1,759.88
3200 3400 3600	STONE, CLAY, GLASS, AND CONCRETE PRODUCTS Primary metal indust., fabricated metal products Electrical machinery,equipment and supplies	3 5	15,471 19,725	2,737 15,523	172.77 979.89
3900 MFG-	MISCELLANEOUS MANUFACTURING TOT. MANUFACTURING	20 55	326,302 548,054	37,258 84,535	2,351.91 5,336.31
4100 4200 4810 4830	LOCAL AND HIGHWAY PASSENGER TRANSPORTATION MOTOR FREIGHT TRANS., WAREHOUSING, TRANS. SERVICES TELEPHONE AND TELEGRAPH COMMUNICATIONS RADIO AND TELEVISION BROADCASTING	4 24	19,673 523,045	6,860 518,446	433.05 32,726.78
4900 4920	ELECTRIC WATER AND SANITARY SERVICE UTILITIES GAS UTILITIES	4	1,097,119	975,135	61,555.39
TCU- 5040	TOT. TRANSPORTATION, COMMUNICATIONS AND UTILITIES GROCERIES AND RELATED PRODUCTS	37	2,020,209	1,864,557	117,700.07
5070 5090 WHSL	HARDWARE, PLUMBING AND HEATING EQUIP. AND SUPPLIES MISCELLANEOUS WHOLESALERS TOT. WHOLESALE TRADE	23 26	68,340 73,329	23, 105 23, 241	1,458.46 1,467.06
5200 5251	BUILDING MATERIALS HARDWARE STORES	3	79,038	50,085	3,161.63
5300 5310 5400	GENERAL MERCHANDISE, EXCEPT DEPARTMENT STORES Department stores Retail food stores	4	39,025 27,338	39 , 025 23 , 294	2,463.44 1,470.46
5540 5599	GASOLINE SERVICE STATIONS MISCELLANEOUS VEHICLE AND AUTO ACCESSORY DEALERS	7	203,072	147,365	9,302.43
5600	APPAREL AND ACCESSORY STORES	3	71,076	63,301	3,995.90



### TAXATION AND REVENUE DEPARTMENT STATE OF NEW MEXICO COMBINED REVENUE SYSTEM ANALYSIS OF GROSS RECEIPTS TAX BY STANDARD INDUSTRIAL CLASSIFICATION

PAGE 323 RUN DATE: 03/11/99

.

\* MONTHLY \* \* EDITED \*

BUSINESS ACTIVITY REPORTED IN FEBRUARY, 1999

LOCATION : 20-020 RMDR TAOS CNTY

SIC CODE		NO. TAX RETURNS	TOTAL REPORTED Gross receipts	TAXABLE GROSS RECEIPTS	REPORTED TAX DUE
5700 5800 5813 5920	FURNITURE, HOME FURNISHINGS AND APPLIANCE STORES Eating and Drinking Places Liquor Dispensers - by the Drink Package Liquor Stores	3 18 5	16,575 319,899 69,757	9,074 319,899 69,757	572.82 20,193.59 4,403.44
5990 RETL	MISCELLANEOUS RETAILERS TOT. RETAIL TRADE	109 164	1,006,917 1,903,738	602 , 009 1 , 384 , 907	38,001.83 87,422.25
6100 6510 FIRE	CREDIT AGENCIES, EXCEPT BANKS AND S-AND-L ASSOC. Real EST. Oper-lesr-agt., etc., and title abstract Tot. Finance, insurance and real estate	16	199,281	163,754	10,336,96
7000 7200	HOTELS, MOTELS, TRAILER PARKS AND OTHER LODGING PERSONAL SERVICES	15	80, 127	75,928	4,792.97
7300	MISCELLANEOUS BUSINESS SERVICES	35 32	469,904 92,056	202,918 61,795	12,809.18 3,900.81
7500	AUTOMOBILE RENTAL, REPAIR AND OTHER SERVICES	21	136,568	134, 153	8,468.41
7600	MISCELLANEOUS REPAIR SERVICES	7	12,567	12, 168	768.09
7900	AMUSEMENT AND RECREATION SERVICES	4 5	15, 105	139	8.78
8010	PHYSICIANS, DENTISTS AND OTHERS	5	61,795	60,792	3,837.47
8060 8100	HOSPITALS AND OTHER HEALTH SERVICES	7	23,880	23, 160	1,461.97
8200	LEGAL SERVICES EDUCATIONAL SERVICES				
8600	NONPROFIT MEMBERSHIP ORGANIZATIONS				
8900	MISCELLANEOUS SERVICES	101	1,321,874	429,686	27.123.95
8910	ENGINEERING AND ARCHITECTURAL SERVICES	3	10,837	10,797	681.54
SERV	TOT. SERVICES	236	2,273,898	1,060,720	66,958.00
9999	NONCLASSIFIABLE ESTABLISHMENTS - (SERVICES)				
тот-	TOTAL FOR ALL INDUSTRIES IN THIS LOCATION	661	9,805,551	6,737,696	425,317.04
TEL-	INTERSTATE TELECOMMUNICATIONS	20	166,501	166 , 497	7,076.13

#### TAXATION AND REVENUE DEPARTMENT STATE OF NEW MEXICO COMBINED REVENUE SYSTEM ANALYSIS OF GROSS RECEIPTS TAX BY STANDARD INDUSTRIAL CLASSIFICATION

PAGE 324 RUN DATE: 03/11/99 RUN NUMBER: 340.00

\* MONTHLY \* \* EDITED \*

# BUSINESS ACTIVITY REPORTED IN FEBRUARY, 1999

## LOCATION : 22-127 MOUNTAINAIR

SIC CODE		NO. TAX RETURNS	TOTAL REPORTED Gross receipts	TAXABLE GROSS RECEIPTS	REPORTED TAX DUE
1500 1700 CONS	GENERAL BUILDING CONTRACTORS Special trade contractors Tot. Contract construction	10	88,561	36,994	2,312.14
3600 3900 MFG-	ELECTRICAL MACHINERY,EQUIPMENT AND SUPPLIES Miscellaneous manufacturing Tot. Manufacturing	3	240,403	1,766	1 10 . 36
4200 4810 4900	MOTOR FREIGHT TRANS., WAREHOUSING, TRANS. SERVICES TELEPHONE AND TELEGRAPH COMMUNICATIONS ELECTRIC WATER AND SANITARY SERVICE UTILITIES	13	24,550	24,550	1,534.36
TCU- 5040 5080 WHSL	TOT. TRANSPORTATION, COMMUNICATIONS AND UTILITIES GROCERIES AND RELATED PRODUCTS MACHINERY, EQUIPMENT AND SUPPLIES TOT. WHOLESALE TRADE	19	134,556	121,662	7,603.86
5300 5310 5599 5790 5800 5813 5990 RETL	GENERAL MERCHANDISE, EXCEPT DEPARTMENT STORES DEPARTMENT STORES RETAIL FOOD STORES MISCELLANEOUS VEHICLE AND AUTO ACCESSORY DEALERS FURNITURE, HOME FURNISHINGS AND APPLIANCE STORES EATING AND DRINKING PLACES LIQUOR DISPENSERS - BY THE DRINK MISCELLANEOUS RETAILERS TOT. RETAIL TRADE	17 27	29,666 84,400	22,243 75,653	1,390.20 4,728.28
6000 6100 6510 FIRE	BANKS CREDIT AGENCIES, EXCEPT BANKS AND S-AND-L ASSOC. REAL EST. OPER-LESR-AGT., ETC., AND TITLE ABSTRACT TOT. FINANCE, INSURANCE AND REAL ESTATE	4	14,980	8,461	528.83
7000 7200 7300 7500 7600	HOTELS, MOTELS, TRAILER PARKS AND OTHER LODGING Personal Services Miscellaneous Business Services Automobile Rental, Repair and other Services Miscellaneous Repair Services	3 6	13,706 5,014	13,706 3,911	856.60 244.42
8010 8900 SERV	PHYSICIANS, DENTISTS AND OTHERS Miscellaneous services Tot. Services	12 26	44,994 73,672	10,702 38,277	668.87 2,392.31



## TAXATION AND REVENUE DEPARTMENT STATE OF NEW MEXICO Combined Revenue System Analysis of GROSS Receipts TAX by Standard Industrial Classification

PAGE 325 RUN DATE: 03/11/99 RUN NUMBER: 340.00

\_

\* MONTHLY \* \* EDITED \*

LOCAT	ION : 22-127 MOUNTAINAIR				
SIC CODE	· ·	NO. TAX Returns	TOTAL REPORTED GROSS RECEIPTS	TAXABLE GROSS RECEIPTS	REPORTED TAX DUE
9999	NONCLASSIFIABLE ESTABLISHMENTS - (SERVICES)				
TOT-	TOTAL FOR ALL INDUSTRIES IN THIS LOCATION	92	640,624	283,241	17 , 702 . 57
TEL-	INTERSTATE TELECOMMUNICATIONS	13	5,172	5,171	219.79

REPORT	NO.	080
--------	-----	-----

PAGE 326 RUN DATE: 03/11/99 RUN NUMBER: 340.00

\* MONTHLY \* \* EDITED \*

# BUSINESS ACTIVITY REPORTED IN FEBRUARY, 1999

## LOCATION : 22-159 MORIARTY AIRPORT

SIC	NO. TAX	TOTAL REPORTED	TAXABLE	REPORTED
CODE	RETURNS	GROSS RECEIPTS	GROSS RECEIPTS	TAX DUE

- 4810 TELEPHONE AND TELEGRAPH COMMUNICATIONS TCU- TOT. TRANSPORTATION, COMMUNICATIONS AND UTILITIES
- 5090 MISCELLANEOUS WHOLESALERS WHSL TOT. WHOLESALE TRADE
- 6510 REAL EST. OPER-LESR-AGT., ETC., AND TITLE ABSTRACT FIRE TOT. FINANCE, INSURANCE AND REAL ESTATE

TOT-	TOTAL FOR ALL INDUSTRIES IN THIS LOCATION	4	14,412	14,412	819.70
------	-------------------------------------------	---	--------	--------	--------

......

#### TAXATION AND REVENUE DEPARTMENT STATE OF NEW MEXICO COMBINED REVENUE SYSTEM ANALYSIS OF GROSS RECEIPTS TAX BY STANDARD INDUSTRIAL CLASSIFICATION

PAGE 327 RUN DATE: 03/11/99 RUN NUMBER: 340.00

\* MONTHLY \* \* EDITED \*

-- ---

......

LOCATI	ION : 22-223 MORIARTY				
SIC CODE		NO. TAX Returns	TOTAL REPORTED GROSS RECEIPTS	TAXABLE GROSS RECEIPTS	REPORTED TAX DUE
0100 AGRI	AGRICULTURAL PRODUCTION Tot. Agriculture				
1500 1610 1620	GENERAL BUILDING CONTRACTORS Highway contractors Non-Building Heavy contractors, except Highway	15	129,266	54,179	3,386.20
1700 CONS	SPECIAL TRADE CONTRACTORS Tot. Contract Construction	14 34	548,489 912,436	467,754 756,322	29,234.59 47,270.11
3200 3600 3700	STONE, CLAY, GLASS, AND CONCRETE PRODUCTS Electrical Machinery,equipment and supplies Transportation equipment				
3900 MFG-	MISCELLANEOUS MANUFACTURING Tot. Manufacturing	6 11	24,704- 128,467	157- 131,946	9.81- 8,246.61
4100 4200	LOCAL AND HIGHWAY PASSENGER TRANSPORTATION MOTOR FREIGHT TRANS., WAREHOUSING, TRANS. SERVICES				
48 10 4900	TELEPHONE AND TELEGRAPH COMMUNICATIONS ELECTRIC WATER AND SANITARY SERVICE UTILITIES	20	60,368	59,718	3,732.40
TCU-	TOT. TRANSPORTATION, COMMUNICATIONS AND UTILITIES	23	237 , 290	202,122	12,632.44
5040 5080	GROCERIES AND RELATED PRODUCTS MACHINERY, EQUIPMENT AND SUPPLIES				
5090 5092	MISCELLANÉOUS WHOLESALERS Petroleum and Petroleum Products	8	32 , 925	3,546	221.64
WHSL	TOT. WHOLESALE TRADE	13	216,795	103, 108	6,444.28
525 1 5300	HARDWARE STORES GENERAL MERCHANDISE, EXCEPT DEPARTMENT STORES	4	219,600	107.495	6 7/0 /5
5400 5510	RETAIL FOOD STORES MOTOR VEHICLE DEALERS	3	400	400	6,718.45 25.03
5540 5599	GASOLINE SERVICE STATIONS MISCELLANEOUS VEHICLE AND AUTO ACCESSORY DEALERS	3	458,578	415,864	25,991.49
5600 5800 5910	APPAREL AND ACCESSORY STORES Eating and Drinking Places Drug and Proprietary Stores	8	305,062	304,687	19,042.91
5990	MISCELLANEOUS RETAILERS	45	400,034	226, 151	14,132.90
RETL	TOT. RETAIL TRADE	69	1,736,079	1,238,021	77,374.76
6000 6100 6300	BANKS CREDIT AGENCIES, EXCEPT BANKS AND S-AND-L ASSOC. INSURANCE AGENTS, CARRIERS, BROKERS AND SERVICES				
6510	REAL EST. OPER-LÉSR-AGT., ÉTC., AND TITLE ABSTRACT	9	5,712	5,712	357.00

\* MONTHLY \* \* EDITED \*

# BUSINESS ACTIVITY REPORTED IN FEBRUARY, 1999

LOCATION : 22-223 MORIARTY

SIC CODE		NO. TAX RETURNS	TOTAL REPORTED Gross receipts	TAXABLE GROSS RECEIPTS	REPORTED Tax due
FIRE	TOT. FINANCE, INSURANCE AND REAL ESTATE	14	61,258	54,646	3,415.38
7000 7200 7500 7500 8060 8900 8910 SERV	HOTELS, MOTELS, TRAILER PARKS AND OTHER LODGING PERSONAL SERVICES MISCELLANEOUS BUSINESS SERVICES AUTOMOBILE RENTAL, REPAIR AND OTHER SERVICES MISCELLANEOUS REPAIR SERVICES HOSPITALS AND OTHER HEALTH SERVICES MISCELLANEOUS SERVICES ENGINEERING AND ARCHITECTURAL SERVICES TOT. SERVICES	6 4 11 4 25 3 58	115,140 27,784 44,002 28,556 80,662 18,361 320,368	115,140 27,784 39,728 27,075 59,878 18,361 293,830	7,196.23 1,736.50 2,482.98 1,692.21 3,742.40 1,147.57 18,364.35
9999	NONCLASSIFIABLE ESTABLISHMENTS - (SERVICES)				
тот-	TOTAL FOR ALL INDUSTRIES IN THIS LOCATION	225	3,682,061	2,834,041	177,125.88
TEL-	INTERSTATE TELECOMMUNICATIONS	14	14,742	14,742	626.51



## TAXATION AND REVENUE DEPARTMENT STATE OF NEW MEXICO COMBINED REVENUE SYSTEM ANALYSIS OF GROSS RECEIPTS TAX BY STANDARD INDUSTRIAL CLASSIFICATION

PAGE 329 RUN DATE: 03/11/99 RUN NUMBER: 340.00

\* MONTHLY \* \* EDITED \*

# BUSINESS ACTIVITY REPORTED IN FEBRUARY, 1999

# LOCATION : 22-314 WILLARD

SIC CODE		NO. TAX RETURNS	TOTAL REPORTED GROSS RECEIPTS	TAXABLE GROSS RECEIPTS	REPORTED TAX DUE
1700 CONS	SPECIAL TRADE CONTRACTORS TOT. CONTRACT CONSTRUCTION				
48 10 4900 TCU-	TELEPHONE AND TELEGRAPH COMMUNICATIONS ELECTRIC WATER AND SANITARY SERVICE UTILITIES TOT. TRANSPORTATION, COMMUNICATIONS AND UTILITIES	7	14,622	13,334	816.68
5090 Whsl	MISCELLANEOUS WHOLESALERS Tot. Wholesale trade				
5800 5990 RETL	EATING AND DRINKING PLACES Miscellaneous Retailers Tot. Retail Trade	3	28,557	28,553	1,748.87
7300 8900 SERV	MISCELLANEOUS BUSINESS SERVICES Miscellaneous services Tot. Services	5	9,230	9,177	562.09
9999	NONCLASSIFIABLE ESTABLISHMENTS - (SERVICES)				
TOT-	TOTAL FOR ALL INDUSTRIES IN THIS LOCATION	20	59,778	57,809	3,540.78
TEL-	INTERSTATE TELECOMMUNICATIONS	6	487	487	20.69

REPORT	NO	000
<b>NEFURI</b>	110.	000

PAGE 330 RUN DATE: 03/11/99 RUN NUMBER: 340.00

\* MONTHLY \* \* EDITED \*

LOCATIO	ON : 22-410 ENCINO				
SIC CODE		NO. TAX RETURNS	TOTAL REPORTED Gross receipts	TAXABLE GROSS RECEIPTS	REPORTED TAX DUE
1700 CONS	SPECIAL TRADE CONTRACTORS TOT. CONTRACT CONSTRUCTION				
3600 MFG-	ELECTRICAL MACHINERY,EQUIPMENT AND SUPPLIES TOT. MANUFACTURING				
4200 4810 4900 TCU-	MOTOR FREIGHT TRANS., WAREHOUSING, TRANS. SERVICES TELEPHONE AND TELEGRAPH COMMUNICATIONS ELECTRIC WATER AND SANITARY SERVICE UTILITIES TOT. TRANSPORTATION, COMMUNICATIONS AND UTILITIES	6	46 , 022	8,000	449.98
5300 5540 5990	GENERAL MERCHANDISE, EXCEPT DEPARTMENT STORES Gasoline Service Stations Miscellaneous Retailers				
RETL	TOT. RETAIL TRADE	6	4,230	1,343	75.56
	MISCELLANEOUS BUSINESS SERVICES MISCELLANEOUS SERVICES TOT. SERVICES	3 8 11	2,625 7,273 9,898	1,480 7,273 8,753	83.24 409.13 492.37
тот-	TOTAL FOR ALL INDUSTRIES IN THIS LOCATION	26	62,745	20,692	1,163.93
TEL-	INTERSTATE TELECOMMUNICATIONS	3	553	553	23.49

#### TAXATION AND REVENUE DEPARTMENT STATE OF NEW MEXICO COMBINED REVENUE SYSTEM ANALYSIS OF GROSS RECEIPTS TAX BY STANDARD INDUSTRIAL CLASSIFICATION

PAGE 331 RUN DATE: 03/11/99 RUN NUMBER: 340.00

\* MONTHLY \* \* EDITED \*

## BUSINESS ACTIVITY REPORTED IN FEBRUARY, 1999

#### LOCATION : 22-503 ESTANCIA

SIC CODE		NO. TAX RETURNS	TOTAL REPORTED Gross receipts	TAXABLE GROSS RECEIPTS	REPORTED TAX DUE
1500 1620 1700 CONS	GENERAL BUILDING CONTRACTORS Non-Building Heavy Contractors, Except Highway Special Trade Contractors Tot. Contract Construction	9	98,946	98.466	6,031.07
3200	STONE, CLAY, GLASS, AND CONCRETE PRODUCTS	4	6,208	1,054	64.56
3600 3900 MFG-	ELECTRICAL MACHINERY,EQUIPMENT AND SUPPLIES Miscellaneous manufacturing Tot. Manufacturing	7	8,336	2,756	168.78
48 10 4900 TCU-	TELEPHONE AND TELEGRAPH COMMUNICATIONS ELECTRIC WATER AND SANITARY SERVICE UTILITIES TOT. TRANSPORTATION, COMMUNICATIONS AND UTILITIES	16	84,319	70,863	4,340.36
5010 5080 5090 WHSL	MOTOR VEHICLES AND AUTOMOTIVE EQUIPMENT Machinery, Equipment and supplies Miscellaneous Wholesalers Tot. Wholesale trade	4 7	957 1,443	224 704	13.75 43.14
5300 5540 5600 5700 5800 5990 RETL	GENERAL MERCHANDISE, EXCEPT DEPARTMENT STORES GASOLINE SERVICE STATIONS APPAREL AND ACCESSORY STORES FURNITURE, HOME FURNISHINGS AND APPLIANCE STORES EATING AND DRINKING PLACES MISCELLANEOUS RETAILERS TOT. RETAIL TRADE	26 33	39,035 121,616	14,904 97,216	912.41 5,954.00
6000 6300 6510 FIRE	BANKS Insurance Agents, Carriers, Brokers and Services Real EST. Oper-Lesr-Agt., etc., and title Abstract Tot. Finance, Insurance and Real Estate				
7200 7300 7500 7600 8900 SERV	PERSONAL SERVICES MISCELLANEOUS BUSINESS SERVICES AUTOMOBILE RENTAL, REPAIR AND OTHER SERVICES MISCELLANEOUS REPAIR SERVICES MISCELLANEOUS SERVICES TOT. SERVICES	5 3 7 18	2,995 26,983 13,073 48,275	2,560 23,174 13,073 44,032	156.79 1,419.42 800.74 2,696.96

9999 NONCLASSIFIABLE ESTABLISHMENTS - (SERVICES)

# COMBINED REVENUE SYSTEM ANALYSIS OF GROSS RECEIPTS TAX BY STANDARD INDUSTRIAL CLASSIFICATION

RUN DATE: 03/11/99 RUN NUMBER: 340.00

\* MONTHLY \* \* EDITED \*

LOCAT	ION : 22-503 ESTANCIA				
SIC CODE		NO. TAX RETURNS	TOTAL REPORTED GROSS RECEIPTS	TAXABLE GROSS RECEIPTS	REPORTED TAX DUE
TOT-	TOTAL FOR ALL INDUSTRIES IN THIS LOCATION	95	419,661	359,398	22,012.69
TEL-	INTERSTATE TELECOMMUNICATIONS	11	5,807	5,807	246.77





PAGE 333 RUN DATE: 03/11/99 RUN NUMBER: 340.00

\* MONTHLY \*

\* EDITED \*

## BUSINESS ACTIVITY REPORTED IN FEBRUARY, 1999

#### LOCATION : 22-022 RMDR TORRANCE CNTY

SIC CODE		NO. TAX Returns	TOTAL REPORTED GROSS RECEIPTS	TAXABLE GROSS RECEIPTS	REPORTED TAX DUE
0100 0700 0800	AGRICULTURAL PRODUCTION Agricultural services Forestry and fisheries	3	1, 180	1, 180	67.11
AGRI	TOT. AGRICULTURE	7	24, 173	1,585	90.12
1400 MINE	NONMETALLIC MINERALS, EXCEPT FUELS AND POTASH Tot. Mining				
1500 1610 1620 1700 CONS	GENERAL BUILDING CONTRACTORS HIGHWAY CONTRACTORS Non-Building Heavy Contractors, Except Highway Special Trade Contractors Tot. Contract Construction	16 3 5 27 51	431,255 1,050,127 1,487,350 257,403 3,226,134	90,745 1,028,127 1,459,183 78,533 2,656,588	5,161.11 58,474.69 82,991.04 4,466.55 151,093.39
2010 3200 3900 MFG-	MEAT PACKING AND OTHER MEAT PRODUCTS STONE, CLAY, GLASS, AND CONCRETE PRODUCTS MISCELLANEOUS MANUFACTURING TOT. MANUFACTURING	10	412,521	330,076	18,773.07
4100 4200	LOCAL AND HIGHWAY PASSENGER TRANSPORTATION MOTOR FREIGHT TRANS., WAREHOUSING, TRANS. SERVICES	4	164 , 223	164 , 223	9,340.17
4810 4900	TELEPHONE AND TELEGRAPH COMMUNICATIONS ELECTRIC WATER AND SANITARY SERVICE UTILITIES	16	211,635	205,872	11,708.96
TCU-	TOT. TRANSPORTATION, COMMUNICATIONS AND UTILITIES	24	808,601	787,925	44,813.21
5080 5090 Whsl	MACHINERY, EQUIPMENT AND SUPPLIES Miscellaneous wholesalers Tot. Wholesale trade	7	12,505	6,677	379.75
5300 5400	GENERAL MERCHANDISE, EXCEPT DEPARTMENT STORES RETAIL FOOD STORES	4	14,260	10,756	611.72
5510 5540 5700 5813	MOTOR VEHICLE DEALERS GASOLINE SERVICE STATIONS FURNITURE, HOME FURNISHINGS AND APPLIANCE STORES LIQUOR DISPENSERS - BY THE DRINK				
5990 RETL	MISCELLANEOUS RETAILERS TOT. RETAIL TRADE	31 41	307,306 618,409	171,046 472,399	9,728.17 26,867.65
6510 6550 FIRE	REAL EST. OPER-LESR-AGT., ETC., AND TITLE ABSTRACT Real estate subdividers and developers Tot. Finance, insurance and real estate	8	13,366	11,932	678.63
7000 7200	HOTELS, MOTELS, TRAILER PARKS AND OTHER LODGING PERSONAL SERVICES	4	6,905	6,905	392.73

#### TAXATION AND REVENUE DEPARTMENT STATE OF NEW MEXICO COMBINED REVENUE SYSTEM ANALYSIS OF GROSS RECEIPTS TAX BY STANDARD INDUSTRIAL CLASSIFICATION

\* MONTHLY \*

\* EDITED \*

# BUSINESS ACTIVITY REPORTED IN FEBRUARY, 1999

#### LOCATION : 22-022 RMDR TORRANCE CNTY

SIC CODE		NO. TAX RETURNS	TOTAL REPORTED Gross receipts	TAXABLE GROSS RECEIPTS	REPORTED TAX DUE
7300 7500 7600 7900	MISCELLANEOUS BUSINESS SERVICES Automobile Rental, Repair and other services Miscellaneous Repair Services Amusement and Recreation Services	10	77,357	69,687	3 , 963 . 44
8010	PHYSICIANS, DENTISTS AND OTHERS	5 47	35,777	35,777	2,034.82
8900	MISCELLANEOUS SERVICES	47	174,720	121,823	6,928.72
8910 SERV	ENGINEERING AND ARCHITECTURAL SERVICES TOT. SERVICES	73	330 , 709	270,143	15,364.39
9999	NONCLASSIFIABLE ESTABLISHMENTS - (SERVICES)				
TOT-	TOTAL FOR ALL INDUSTRIES IN THIS LOCATION	224	5, 565, 357	4,650,836	264,516.18
TEL-	INTERSTATE TELECOMMUNICATIONS	12	30,119	30,117	1,280.00



#### TAXATION AND REVENUE DEPARTMENT STATE OF NEW MEXICO COMBINED REVENUE SYSTEM ANALYSIS OF GROSS RECEIPTS TAX BY STANDARD INDUSTRIAL CLASSIFICATION

PAGE 335 RUN DATE: 03/11/99 RUN NUMBER: 340.00

\* MONTHLY \* \* EDITED \*

LOCAT	CON : 18-128 CLAYTON				
SIC CODE		NO. TAX RETURNS	TOTAL REPORTED GROSS RECEIPTS	TAXABLE GROSS RECEIPTS	REPORTED TAX DUE
1500 1700 CONS	GENERAL BUILDING CONTRACTORS SPECIAL TRADE CONTRACTORS TOT. CONTRACT CONSTRUCTION	9 8 17	131,389 90,668 222,057	125,944 72,769 198,712	7,792.76 4,502.56 12,295.32
2010 2700 3200 3600 3700 3900 MFG-	MEAT PACKING AND OTHER MEAT PRODUCTS PRINTING AND PUBLISHING STONE, CLAY, GLASS, AND CONCRETE PRODUCTS ELECTRICAL MACHINERY,EQUIPMENT AND SUPPLIES TRANSPORTATION EQUIPMENT MISCELLANEOUS MANUFACTURING TOT. MANUFACTURING	8	70,230	35,245	2,180.78
4100 4200 4810 4830 4900	LOCAL AND HIGHWAY PASSENGER TRANSPORTATION MOTOR FREIGHT TRANS., WAREHOUSING, TRANS. SERVICES TELEPHONE AND TELEGRAPH COMMUNICATIONS RADIO AND TELEVISION BROADCASTING ELECTRIC WATER AND SANITARY SERVICE UTILITIES	3 12	1,308 90,157	1,308 86,812	80.96 5,371.47
4920 TCU-	GAS UTILITIES Tot. Transportation, communications and utilities	22	367,920	319,665	19,779.29
5090 5092 WHSL	MISCELLANEOUS WHOLESALERS Petroleum and Petroleum products Tot. Wholesale trade	8	45,553	3,888	240.57
5200 5300 5310	BUILDING MATERIALS GENERAL MERCHANDISE, EXCEPT DEPARTMENT STORES DEPARTMENT STORES	5	81,244	80,738	4,995.67
5400 5540 5600 5700	RETAIL FOOD STORES GASOLINE SERVICE STATIONS APPAREL AND ACCESSORY STORES FURNITURE, HOME FURNISHINGS AND APPLIANCE STORES	5 5 5	100,399 109,970 25,133	100,035 61,706 25,133	6,189.67 3,818.06 1,555.10
5800 5910 5920	EATING AND DRINKING PLACES DRUG AND PROPRIETARY STORES PACKAGE LIQUOR STORES	4 3	121,505 100,774	121,102 68,418	7,493.18 4,233.37
5990 RETL	MISCELLANEOUS RETAILERS TOT. RETAIL TRADE	23 55	34,123 643,432	25 , 849 552 , 296	1, <b>599</b> .15 34,173.04
6000 6510 FIRE	BANKS REAL EST. OPER-LESR-AGT., ETC., AND TITLE ABSTRACT TOT. FINANCE, INSURANCE AND REAL ESTATE	3	61,363	38, 137	2,359.71
7000	HOTELS, MOTELS, TRAILER PARKS AND OTHER LODGING	4	7,803	7,803	482.82

PAGE 336 RUN DATE: 03/11/99 RUN NUMBER: 340.00

, th

\* MONTHLY \* \* EDITED \*

# BUSINESS ACTIVITY REPORTED IN FEBRUARY, 1999

# LOCATION : 18-128 CLAYTON

SIC CODE		NO. TAX RETURNS	TOTAL REPORTED Gross receipts	TAXABLE GROSS RECEIPTS	REPORTED Tax due
7200 7300 7500 7600 7900	PERSONAL SERVICES MISCELLANEOUS BUSINESS SERVICES AUTOMOBILE RENTAL, REPAIR AND OTHER SERVICES MISCELLANEOUS REPAIR SERVICES AMUSEMENT AND RECREATION SERVICES	3 8	2,400 136,014	2,400 126,052	148.47 7,799.48
8010 8060 8100	PHYSICIANS, DENTISTS AND OTHERS HOSPITALS AND OTHER HEALTH SERVICES LEGAL SERVICES	4	381,740	303, 535	18,781.22
8900 SERV	MISCELLANEOUS SERVICES TOT. SERVICES	32 59	132 , 137 869 , 954	132,137 779,009	8,175.98 48,201.14
тот-	TOTAL FOR ALL INDUSTRIES IN THIS LOCATION	172	2 , 280 , 508	1,926,952	119,229.85
TEL-	INTERSTATE TELECOMMUNICATIONS	11	88,423	88,423	3,761.11



## TAXATION AND REVENUE DEPARTMENT STATE OF NEW MEXICO COMBINED REVENUE SYSTEM ANALYSIS OF GROSS RECEIPTS TAX BY STANDARD INDUSTRIAL CLASSIFICATION

PAGE 337 RUN DATE: 03/11/99 RUN NUMBER: 340.00

\* MONTHLY \* \* EDITED \*

LOCATI	ON : 18-224 DES MOINES				
SIC CODE		NO. TAX RETURNS	TOTAL REPORTED GROSS RECEIPTS	TAXABLE GROSS RECEIPTS	REPORTED TAX DUE
1500 CONS	GENERAL BUILDING CONTRACTORS TOT. CONTRACT CONSTRUCTION				
48 10 4900 4920 TCU-	TELEPHONE AND TELEGRAPH COMMUNICATIONS ELECTRIC WATER AND SANITARY SERVICE UTILITIES GAS UTILITIES TOT. TRANSPORTATION, COMMUNICATIONS AND UTILITIES	0 9	35,260- 26,996	22,260- 25,835	1,321.70- 1,533.97
5300 5990 RETL	GENERAL MERCHANDISE, EXCEPT DEPARTMENT STORES Miscellaneous retailers Tot. Retail trade	5	6,919	6,919	410.82
6000 FIRE	BANKS TOT. FINANCE, INSURANCE AND REAL ESTATE				
7000 7300 8900	HOTELS, MOTELS, TRAILER PARKS AND OTHER LODGING Miscellaneous business services Miscellaneous services	4	3,538	3,292	195.47
SERV	TOT. SERVICES	7	6,047	5,802	344.48
9396 GOVT	LOCAL GOVERNMENT - SPECIAL DISTRICTS AND OTHER Tot. Government				
тот-	TOTAL FOR ALL INDUSTRIES IN THIS LOCATION	25	47,328	45,403	2,695.81
TEL-	INTERSTATE TELECOMMUNICATIONS	3	2,053	2,053	87.25

	STA	AND REVENUE DE NTE OF NEW MEXI NED REVENUE SY AX BY STANDARD	CO STEM	ICATION	PAGE 338 RUN DATE: 03/11/99 RUN NUMBER: 340.00
	BUSINESS ACTIVIT	Y REPORTED IN	FEBRUARY, 1999		
LOCATI	ION : 18-315 GRENVILLE				
SIC CODE		NO. TAX Returns	TOTAL REPORTED Gross receipts	TAXABLE GROSS RECEIPTS	REPORTED TAX DUE
4810 4900 TCU- 5300 5700 5990 RETL 7300 8900 SERV	TELEPHONE AND TELEGRAPH COMMUNICATIONS ELECTRIC WATER AND SANITARY SERVICE UTILITIES TOT. TRANSPORTATION, COMMUNICATIONS AND UTILITIES GENERAL MERCHANDISE, EXCEPT DEPARTMENT STORES FURNITURE, HOME FURNISHINGS AND APPLIANCE STORES MISCELLANEOUS RETAILERS TOT. RETAIL TRADE MISCELLANEOUS BUSINESS SERVICES MISCELLANEOUS SERVICES TOT. SERVICES	4	1, 135	1, 135	70.25
тот-	TOTAL FOR ALL INDUSTRIES IN THIS LOCATION	8	2,471	2 , 263	140.03
TEL-	INTERSTATE TELECOMMUNICATIONS	2	182	182	7.72

## TAXATION AND REVENUE DEPARTMENT STATE OF NEW MEXICO COMBINED REVENUE SYSTEM ANALYSIS OF GROSS RECEIPTS TAX BY STANDARD INDUSTRIAL CLASSIFICATION

PAGE 339 RUN DATE: 03/11/99 RUN NUMBER: 340.00

\* MONTHLY \* \* EDITED \*

LOCAT	ION : 18-411 FOLSOM				
SIC CODE		NO. TAX RETURNS	TOTAL REPORTED GROSS RECEIPTS	TAXABLE GROSS RECEIPTS	REPORTED Tax due
1500 CONS	GENERAL BUILDING CONTRACTORS TOT. CONTRACT CONSTRUCTION				
4810 TCU-	TELEPHONE AND TELEGRAPH COMMUNICATIONS TOT. TRANSPORTATION, COMMUNICATIONS AND UTILITIES				
5300 5800 5990	GENERAL MERCHANDISE, EXCEPT DEPARTMENT STORES EATING AND DRINKING PLACES MISCELLANEOUS RETAILERS	3	10,227	10,227	632.82
RETL	TOT. RETAIL TRADE	6	10,980	10,980	679.39
7300 8900 8910 SERV	MISCELLANEOUS BUSINESS SERVICES Miscellaneous services Engineering and architectural services Tot. Services	5	8,245	8 , 174	505.79
тот-	TOTAL FOR ALL INDUSTRIES IN THIS LOCATION	15	32 , 350-	32,420-	2,005.99-
TEL-	INTERSTATE TELECOMMUNICATIONS	3	452	452	19.22

#### TAXATION AND REVENUE DEPARTMENT STATE OF NEW MEXICO COMBINED REVENUE SYSTEM ANALYSIS OF GROSS RECEIPTS TAX BY STANDARD INDUSTRIAL CLASSIFICATION

PAGE 340 RUN DATE: 03/11/99 RUN NUMBER: 340.00

\* MONTHLY \*

\* EDITED \*

# BUSINESS ACTIVITY REPORTED IN FEBRUARY, 1999

LOCATION : 18-018 RMDR UNION CNTY

SIC CODE		NO. TAX RETURNS	TOTAL REPORTED GROSS RECEIPTS	TAXABLE GROSS RECEIPTS	REPORTED TAX DUE
0700 AGRI	AGRICULTURAL SERVICES TOT. AGRICULTURE				
1400 MINE	NONMETALLIC MINERALS, EXCEPT FUELS AND POTASH Tot. Mining				
1500 1610	GENERAL BUILDING CONTRACTORS HIGHWAY CONTRACTORS	3	6,980	6,980	366.47
1700 CONS	SPECIAL TRADE CONTRACTORS TOT. CONTRACT CONSTRUCTION	7	94,278	75,956	3,987.67
3200 3400	STONE, CLAY, GLASS, AND CONCRETE PRODUCTS Primary metal indust., fabricated metal products				
MFG- TOT. MANUFACTURING	3	42 , 277	20,824	1,093.28	
4100 4200	LOCAL AND HIGHWAY PASSENGER TRANSPORTATION Motor Freight Trans., Warehousing, Trans. Services	3	7,677	7,677	403.06
4810 TEL 4900 ELE	TELEPHONE AND TELEGRAPH COMMUNICATIONS ELECTRIC WATER AND SANITARY SERVICE UTILITIES GAS UTILITIES	15	36, 562	34,926	1,833.60
TCU-	TOT. TRANSPORTATION, COMMUNICATIONS AND UTILITIES	22	1,303,117	1,296,177	68 , 049 . 27
5090 5092 WHSL	MISCELLANEOUS WHOLESALERS Petroleum and Petroleum Products Tot. Wholesale trade	4	14,320	14,320	751.83
5252 5300 5310 5540 5600 5800	FARM EQUIPMENT DEALERS GENERAL MERCHANDISE, EXCEPT DEPARTMENT STORES DEPARTMENT STORES GASOLINE SERVICE STATIONS APPAREL AND ACCESSORY STORES EATING AND DRINKING PLACES				
5990 RETL	MISCELLANEOUS RETAILERS TOT. RETAIL TRADE	16 26	170,784 196,993	87,632 113,841	4,600.66 5,976.63
7300 7600	MISCELLANEOUS BUSINESS SERVICES MISCELLANEOUS REPAIR SERVICES	5	3,479	3,401	178.55
8900 8910	MISCELLANEOUS SERVICES ENGINEERING AND ARCHITECTURAL SERVICES	12	91,793	91,793	4,819.15
SERV	TOT. SERVICES	22	139,600	138,581	7,275.51

9999 NONCLASSIFIABLE ESTABLISHMENTS - (SERVICES)



TAXATION AND REVENUE DEPARTMENT STATE OF NEW MEXICO Combined Revenue System Analysis of Gross Receipts TAX by Standard Industrial Classification PAGE 341 RUN DATE: 03/11/99 RUN NUMBER: 340.00

\* MONTHLY \* \* EDITED \*

LOCATION : 18-018	RMDR UNION CNTY				
SIC CODE		NO. TAX Returns	TOTAL REPORTED Gross receipts	TAXABLE GROSS RECEIPTS	REPORTED TAX DUE
TOT- TOTAL FOR ALL	INDUSTRIES IN THIS LOCATION	88	1,828,039	1,696,044	89,042.34
TEL- INTERSTATE TEL	ECOMMUNICATIONS	7	1 , 163	1,163	49.45

#### TAXATION AND REVENUE DEPARTMENT STATE OF NEW MEXICO COMBINED REVENUE SYSTEM ANALYSIS OF GROSS RECEIPTS TAX BY STANDARD INDUSTRIAL CLASSIFICATION

PAGE 342 RUN DATE: 03/11/99 RUN NUMBER: 340.00

\* MONTHLY \*

\* EDITED \*

LOCAT	ION : 14-129 BELEN				
SIC CODE		NO. TAX RETURNS	TOTAL REPORTED GROSS RECEIPTS	TAXABLE GROSS RECEIPTS	REPORTED TAX DUE
0700 AGRI	AGRICULTURAL SERVICES Tot. Agriculture				
1400 MINE	NONMETALLIC MINERALS, EXCEPT FUELS AND POTASH Tot. Mining				
1500 1620 1700 CONS	GENERAL BUILDING CONTRACTORS Non-Building Heavy Contractors, Except Highway Special Trade Contractors Tot. Contract Construction	31 49	1,013,425 1,219,257	658,089 804,745	41,813.17 51,041.80
2400 2700 2900 3200 3600 3670 3700	LUMBER, WOOD AND PAPER PRODUCTS PRINTING AND PUBLISHING PETROLEUM REFINING AND RELATED INDUSTRIES STONE, CLAY, GLASS, AND CONCRETE PRODUCTS ELECTRICAL MACHINERY, EQUIPMENT AND SUPPLIES ELECTRONIC COMPONENTS AND ACCESSORIES TRANSPORTATION EQUIPMENT				
3900 MFG-	MISCELLANEOUS MANUFACTURING Tot. Manufacturing	9 19	49,037 4,734,175	19,893 226,015	1,250.23 14,238.47
4100 4200 4810 4900 4920 TCU-	LOCAL AND HIGHWAY PASSENGER TRANSPORTATION MOTOR FREIGHT TRANS., WAREHOUSING, TRANS. SERVICES TELEPHONE AND TELEGRAPH COMMUNICATIONS ELECTRIC WATER AND SANITARY SERVICE UTILITIES GAS UTILITIES TOT. TRANSPORTATION, COMMUNICATIONS AND UTILITIES	6 24 33	20,792 198,440 656,959	20,792 198,047 581,825	1,300.88 12,621.52 37,052.76
5010	MOTOR VEHICLES AND AUTOMOTIVE EQUIPMENT		000,000	361,823	37,002.78
5020 5040 5070	DRUGS, CHEMICALS AND ALLIED PRODUCTS GROCERIES AND RELATED PRODUCTS HARDWARE, PLUMBING AND HEATING EQUIP. AND SUPPLIES	3	283,800	2,262	144.21
5080 5090	MACHINERY, EQUIPMENT AND SUPPLIES MISCELLANEOUS WHOLESALERS	3 26	3,703 642,940	2,755 18,759	175.60 1,191.42
5092 WHSL	PETROLEUM AND PETROLEUM PRODUCTS Tot. Wholesale trade	36	967 , 496	52,328	3,331.45
5200 5300 5310	BUILDING MATERIALS General Merchandise, except department stores Department stores	6	373,640	229,197	14,611.28
5400 5510	RETAIL FOOD STORES MOTOR VEHICLE DEALERS	4	1,321,298	1 , 107 , 369	70,594.79
5540 5592	GASOLINE SERVICE STATIONS MOBILE HOME DEALERS	3 3	18,823 385,023	18,823 285,625	1,197.79 18,208.60

\* MONTHLY \* \* EDITED \*

# BUSINESS ACTIVITY REPORTED IN FEBRUARY, 1999

# LOCATION : 14-129 BELEN

SIC CODE		NO. TAX RETURNS	TOTAL REPORTED Gross receipts	TAXABLE GROSS RECEIPTS	REPORTED TAX DUE
5599 5600 5700	MISCELLANEOUS VEHICLE AND AUTO ACCESSORY DEALERS Apparel and accessory stores Furniture, home furnishings and appliance stores	7 6	268 , 509 1 16 , 359	188,805 116,359	11,989.86 7,417.91
5800 5813 5910	EATING AND DRINKING PLACES LIQUOR DISPENSERS - BY THE DRINK DRUG AND PROPRIETARY STORES	13 5	363,095 200,174	333,066 200,174	21,203.83 12,761.11
5990 RETL	MISCELLANEOUS RETAILERS TOT. RETAIL TRADE	75 130	7,365,991 11,444,165	5,662,543 8,631,141	360,724.68 549,895.03
6000	BANKS	4	111,480	92,327	5,872.98
6300 6510 6700	INSURANCE AGENTS, CARRIERS, BROKERS AND SERVICES Real Est. Oper-lesr-agt., etc., and title abstract Holding and other investment companies	8	184,699	19,988	1,262.90
FIRE	TOT. FINANCE, INSURANCE AND REAL ESTATE	16	424,938	236,956	15,081.78
7000	HOTELS, MOTELS, TRAILER PARKS AND OTHER LODGING	35	80 <b>76</b> 0	82.760	5,222,06
7200 7300	PERSONAL SERVICES Miscellaneous business services	25	82,760 113,998	101,799	6,431.43
7500	AUTOMOBILE RENTAL, REPAIR AND OTHER SERVICES	13	49,418	45,510	2,890.51
7600	MISCELLANEOUS REPAIR SERVICES	3	97, 149	88,730	5,656.52
7900	AMUSEMENT AND RECREATION SERVICES	10	6,821	6,794	425.14
8010	PHYSICIANS, DENTISTS AND OTHERS	8	73,029	69,140	4,409.83
8060	HOSPITALS AND OTHER HEALTH SERVICES	7	472,185	411,060	26, 173.92
8100 8200	LEGAL SERVICES Educational services	3	12, 167	12,117	772.44
8900	MISCELLANEOUS SERVICES	53	198,776	184,017	11,662.56
8910	ENGINEERING AND ARCHITECTURAL SERVICES	5	79,740	74,397	4,659.80
SERV	TOT. SERVICES	165	1,224,523	1,114,806	70,757.27
TOT-	TOTAL FOR ALL INDUSTRIES IN THIS LOCATION	453	20,843,034	11,745,493	747,588.41
TEL-	INTERSTATE TELECOMMUNICATIONS	17	41,523	41,523	1,764.72

REPORT NO. 080	RE	POR	ł۲.	NO		080
----------------	----	-----	-----	----	--	-----

\* MONTHLY \* \* EDITED \*

## BUSINESS ACTIVITY REPORTED IN FEBRUARY, 1999

## LOCATION : 14-152 ALEXANDER AIRPORT

SIC CODE		NO. TAX RETURNS	TOTAL REPORTED GROSS RECEIPTS	TAXABLE GROSS RECEIPTS	REPORTED TAX DUE
2010 MFG- 4810 TCU-	MEAT PACKING AND OTHER MEAT PRODUCTS Tot. Manufacturing Telephone and telegraph communications Tot. Transportation, communications and utilities	00	194- 194-	194- 194-	11.01- 11.01-
5990 RETL	MISCELLANEOUS RETAILERS Tot. Retail trade				
8900 SERV	MISCELLANEOUS SERVICES Tot. Services				
тот-	TOTAL FOR ALL INDUSTRIES IN THIS LOCATION	4	21,235	21,235	1,207.84



SIC CODE

#### TAXATION AND REVENUE DEPARTMENT State of New Mexico Combined Revenue System Analysis of Gross Receipts Tax by Standard Industrial Classification

PAGE 345 RUN DATE: 03/11/99 RUN NUMBER: 340.00

\* MONTHLY \* \* EDITED \*

# BUSINESS ACTIVITY REPORTED IN FEBRUARY, 1999

## LOCATION : 14-225 GRANTS (V.)

			REPORTED TAX DUE
--	--	--	---------------------

#### TAXATION AND REVENUE DEPARTMENT STATE OF NEW MEXICO COMBINED REVENUE SYSTEM ANALYSIS OF GROSS RECEIPTS TAX BY STANDARD INDUSTRIAL CLASSIFICATION

PAGE 346 RUN DATE: 03/11/99 RUN NUMBER: 340.00

\* MONTHLY \* \* EDITED \*

LOCAT	ION : 14-316 LOS LUNAS				
SIC CODE		NO. TAX RETURNS	TOTAL REPORTED GROSS RECEIPTS	TAXABLE GROSS RECEIPTS	REPORTED TAX DUE
0700 AGRI	AGRICULTURAL SERVICES TOT. AGRICULTURE				
1500 1620 1700 CONS	GENERAL BUILDING CONTRACTORS Non-Building Heavy Contractors, Except Highway Special Trade Contractors Tot. Contract Construction	48 66	890, 962 2, 426, 362	380,742 1,655,790	24,213.89 105,338.26
2400 2700 2900 3400 3600 3900 MFG-	LUMBER, WOOD AND PAPER PRODUCTS PRINTING AND PUBLISHING PETROLEUM REFINING AND RELATED INDUSTRIES PRIMARY METAL INDUST., FABRICATED METAL PRODUCTS ELECTRICAL MACHINERY,EQUIPMENT AND SUPPLIES MISCELLANEOUS MANUFACTURING TOT. MANUFACTURING				
4100 4200 4810 4900 4920 TCU-	LOCAL AND HIGHWAY PASSENGER TRANSPORTATION MOTOR FREIGHT TRANS., WAREHOUSING, TRANS. SERVICES TELEPHONE AND TELEGRAPH COMMUNICATIONS ELECTRIC WATER AND SANITARY SERVICE UTILITIES GAS UTILITIES TOT. TRANSPORTATION, COMMUNICATIONS AND UTILITIES	9 25 37	23,349 236,651 818,874	22,566 234,314 697,710	1,410.94 14,942.98 44,449.20
5010 5020 5040 5070	MOTOR VEHICLES AND AUTOMOTIVE EQUIPMENT DRUGS, CHEMICALS AND ALLIED PRODUCTS GROCERIES AND RELATED PRODUCTS HARDWARE, PLUMBING AND HEATING EQUIP. AND SUPPLIES	6	12,148	o	0.00
5080 5090	MACHINERY, EQUIPMENT AND SUPPLIES MISCELLANEOUS WHOLESALERS	4 20	10,656 729,709	4,773 303,996	304.27 19,373.87
5092	PETROLEUM AND PETROLEUM PRODUCTS				
WHSL	TOT. WHOLESALE TRADE	35	754,592	310,671	19,799.40
5200 5300 5310	BUILDING MATERIALS General Merchandise, except department stores Department stores	4	57,411	57,411	3,659.82
5400 5510 5540 5592 5599 5600	RETAIL FOOD STORES MOTOR VEHICLE DEALERS GASOLINE SERVICE STATIONS MOBILE HOME DEALERS MISCELLANEOUS VEHICLE AND AUTO ACCESSORY DEALERS APPAREL AND ACCESSORY STORES	8	4,268,226	3,764,820	240,007.16
5700 5800	FURNITURE, HOME FURNISHINGS AND APPLIANCE STORES Eating and drinking places	12	717,381	717,381	45,539.64



#### TAXATION AND REVENUE DEPARTMENT STATE OF NEW MEXICO COMBINED REVENUE SYSTEM ANALYSIS OF GROSS RECEIPTS TAX BY STANDARD INDUSTRIAL CLASSIFICATION

PAGE 347 RUN DATE: 03/11/99 RUN NUMBER: 340.00

\* MONTHLY \* \* EDITED \*

## BUSINESS ACTIVITY REPORTED IN FEBRUARY, 1999

LOCATION : 14-316 LOS LUNAS

SIC CODE		NO. TAX RETURNS	TOTAL REPORTED GROSS RECEIPTS	TAXABLE GROSS RECEIPTS	REPORTED TAX DUE
5813 5910	LIQUOR DISPENSERS - BY THE DRINK DRUG AND PROPRIETARY STORES	4	72,237	67,263	4,288.03
5990 RETL	MISCELLANEOUS RETAILERS Tot. Retail trade	63 101	420,421 6,594,913	306,535 5,626,202	19,412.84 358,173.02
6000 6200	BANKS SECUTY. AND COMDTY. BROKERS, DELRS., EXCGS., SERV.	6	121,865	90,799	5,765.16
6300	INSURANCE AGENTS, CARRIERS, BROKERS AND SERVICES	3	23,871	23,871	1,521.77
6510 6550	REAL EST. OPER-LÉSR-AGT., ÉTC., AND TITLE ABSTRACT REAL ESTATE SUBDIVIDERS AND DEVELOPERS	13	108,512	102, 189	6,433.66
FIRE	TOT. FINANCE, INSURANCE AND REAL ESTATE	26	285,681	248 , 292	15,696.05
7000	HOTELS, MOTELS, TRAILER PARKS AND OTHER LODGING				
7200	PERSONAL SERVICES	33	121,230	121,230	7,662.93
7300	MISCELLANEOUS BUSINESS SERVICES	29	141,530	135,665	8,523.99
7500	AUTOMOBILE RENTAL, REPAIR AND OTHER SERVICES	18	447,098	437 , 435	27,868.95
7600	MISCELLANEOUS REPAIR SERVICES	4	36,775	12,770	814.07
8010	PHYSICIANS, DENTISTS AND OTHERS	10	124,340	124,340	7,908.67
8060	HOSPITALS AND OTHER HEALTH SERVICES	5	180,041	174,788	11,032.33
8100 8200	LEGAL SERVICES Educational services	16	164,586	164,586	10,362.97
8900	MISCELLANEOUS SERVICES	88	764, 156	522.266	32.873.48
8910	ENGINEERING AND ARCHITECTURAL SERVICES	3	23,341	7,609	485.09
SERV	TOT. SERVICES	210	2,141,935	1,727,151	109,219.40
TOT-	TOTAL FOR ALL INDUSTRIES IN THIS LOCATION	496	13,560,245	10,559,478	671,378.37
TEL-	INTERSTATE TELECOMMUNICATIONS	17	56,897	56,897	2,418.13

REPORT I	NO. (	080
----------	-------	-----

SIC CODE

#### TAXATION AND REVENUE DEPARTMENT STATE OF NEW MEXICO COMBINED REVENUE SYSTEM ANALYSIS OF GROSS RECEIPTS TAX BY STANDARD INDUSTRIAL CLASSIFICATION

st

\* MONTHLY \* \* EDITED \*

# BUSINESS ACTIVITY REPORTED IN FEBRUARY, 1999

# LOCATION : 14-412 MILAN (V.)

NO. TAX	TOTAL REPORTED	TAXABLE	REPORTED
RETURNS	GROSS RECEIPTS	GROSS RECEIPTS	TAX DUE



## TAXATION AND REVENUE DEPARTMENT STATE OF NEW MEXICO COMBINED REVENUE SYSTEM ANALYSIS OF GROSS RECEIPTS TAX BY STANDARD INDUSTRIAL CLASSIFICATION

PAGE 349 RUN DATE: 03/11/99

\* MONTHLY \* \* EDITED \*

LOCAT	ION : 14-505 BOSQUE FARMS				
SIC CODE		NO. TAX Returns	TOTAL REPORTED GROSS RECEIPTS	TAXABLE GROSS RECEIPTS	REPORTED TAX DUE
0100 Agri	AGRICULTURAL PRODUCTION Tot. Agriculture				
1500 1700 CONS	GENERAL BUILDING CONTRACTORS Special trade contractors Tot. Contract construction	6 10 16	137 , 143 102 , 683 239 , 825	137,143 5,972 143,115	8,742.84 376.52 9,119.36
2300 2400 3600 3900 MFG-	APPAREL AND TEXTILE MILL PRODUCTS LUMBER, WOOD AND PAPER PRODUCTS Electrical Machinery, Equipment and Supplies Miscellaneous Manufacturing Tot. Manufacturing				
4200 4810 4900 4920	MOTOR FREIGHT TRANS., WAREHOUSING, TRANS. SERVICES Telephone and telegraph communications Electric water and sanitary service utilities GAS utilities	9	90,682	90,682	5,792.39
TCU-	TOT. TRANSPORTATION, COMMUNICATIONS AND UTILITIES	12	305,119	294,972	18,809.43
5010 5020 5040 5080	MOTOR VEHICLES AND AUTOMOTIVE EQUIPMENT DRUGS, CHEMICALS AND ALLIED PRODUCTS GROCERIES AND RELATED PRODUCTS MACHINERY, EQUIPMENT AND SUPPLIES				
5090 5092	MISCELLANEOUS WHOLESALERS Petroleum and Petroleum Products	16	87,212	5,125	323.47
WHSL	TOT. WHOLESALE TRADE	23	113,060	30,937	1,968.95
5200 5300 5400 5540 5592 5600	BUILDING MATERIALS GENERAL MERCHANDISE, EXCEPT DEPARTMENT STORES RETAIL FOOD STORES GASOLINE SERVICE STATIONS MOBILE HOME DEALERS APPAREL AND ACCESSORY STORES				
5800 5813	LIQUOR DISPENSERS - BY THE DRINK	3	31,634	31,044	1,974.25
5990 RETL	MISCELLANEOUS RETAILERS TOT. RETAIL TRADE	38 50	355 , 600 553 , 82 1	286 , 326 464 , 555	18,032.84 29,383.17
6000 6100	BANKS CREDIT AGENCIES, EXCEPT BANKS AND S-AND-L ASSOC.				
6510 6700	REAL EST. OPER-LESR-AGT., ETC., AND TITLE ABSTRACT HOLDING AND OTHER INVESTMENT COMPANIES	10	43,420	43,420	2,748.66
FIRE	TOT. FINANCE, INSURANCE AND REAL ESTATE	13	227, 120	207,709	13,222.11

PAGE 350 RUN DATE: 03/11/99 RUN NUMBER: 340.00

- \* MONTHLY \*
- \* EDITED \*

# BUSINESS ACTIVITY REPORTED IN FEBRUARY, 1999

LOCATION : 14-505 BOSQUE FARMS

SIC CODE		NO. TAX RETURNS	TOTAL REPORTED GROSS RECEIPTS	TAXABLE GROSS RECEIPTS	REPORTED TAX DUE
7200 7300 7500 7600	PERSONAL SERVICES MISCELLANEOUS BUSINESS SERVICES Automobile Rental, Repair and Other Services Miscellaneous Repair Services	3 18	8,115 98,457	8,109 48,728	516.96 3,072.22
8010 8100	PHYSICIANS, DENTISTS AND OTHERS LEGAL SERVICES	4	36,233	36,233	2,309.87
8900 8910	MISCELLANEOUS SERVICES ENGINEERING AND ARCHITECTURAL SERVICES	26	187,036	115,248	7,246.07
SERV	TOT. SERVICES	56	401,181	257,596	16,286.36
тот-	TOTAL FOR ALL INDUSTRIES IN THIS LOCATION	181	1,969,414	1,450,293	92,045.71
TEL-	INTERSTATE TELECOMMUNICATIONS	14	21,561	21,560	916.31

PAGE 351 RUN DATE: 03/11/99 RUN NUMBER: 340.00

- \* MONTHLY \*
- \* EDITED \*

LOCATION	:	14-014	RMDR	VALENCIA	CNTY
----------	---	--------	------	----------	------

SIC CODE		ND. TAX RETURNS	TOTAL REPORTED GROSS RECEIPTS	TAXABLE GROSS RECEIPTS	REPORTED TAX DUE
0100 0700	AGRICULTURAL PRODUCTION				
AGRI	AGRICULTURAL SERVICES TOT. AGRICULTURE	5	54,881	14,083	807.97
1500	GENERAL BUILDING CONTRACTORS	41	1,731,742	1,027,717	59,411.64
1610 1620	HIGHWAY CONTRACTORS NON-BUILDING HEAVY CONTRACTORS, EXCEPT HIGHWAY				
1700	SPECIAL TRADE CONTRACTORS	52	798,387	443,462	25,634,22
CONS	TOT. CONTRACT CONSTRUCTION	96	2,579,005	1,513,667	87,507.24
2700	PRINTING AND PUBLISHING				
3400	PRIMARY METAL INDUST., FABRICATED METAL PRODUCTS				
3500	MACHINERY, EXCEPT ELECTRICAL				
3600	ELECTRICAL MACHINERY, EQUIPMENT AND SUPPLIES				
3900	MISCELLANEOUS MANUFACTURING	17	236,003	66 , 639	3,832.76
MFG-	TOT. MANUFACTURING	23	264,685	92,001	5,306.09
4000	RAILROAD TRANSPORTATION				
4100	LOCAL AND HIGHWAY PASSENGER TRANSPORTATION				
4200	MOTOR FREIGHT TRANS., WAREHOUSING, TRANS. SERVICES	7	126,794	0	0.00
4810	TELEPHONE AND TELEGRAPH COMMUNICATIONS	17	715.921	709.628	41.246.88
4900	ELECTRIC WATER AND SANITARY SERVICE UTILITIES	5	1,314,057	1,150,565	66,876.59
4920	GAS UTILITIES		1,314,037	1,150,565	00,070.59
TCU-	TOT. TRANSPORTATION, COMMUNICATIONS AND UTILITIES	32	2,659,546	2,322,751	135,009.66
5040	GROCERIES AND RELATED PRODUCTS				,
5040					
5090	MACHINERY, EQUIPMENT AND SUPPLIES				
	MISCELLANEOUS WHOLESALERS	17	143,196	45,068	2 , 606 . 49
5092	PETROLEUM AND PETROLEUM PRODUCTS				
WHSL	TOT. WHOLESALE TRADE	21	374,713	171,949	9,981.43
5300	GENERAL MERCHANDISE, EXCEPT DEPARTMENT STORES	4	27.014	27,014	1,564.46
5400	RETAIL FOOD STORES	8	272,250	256,586	14.863.88
5540	GASOLINE SERVICE STATIONS	•	_,_,	200,000	14,000.00
5600	APPAREL AND ACCESSORY STORES				
5700	FURNITURE, HOME FURNISHINGS AND APPLIANCE STORES				
5800	EATING AND DRINKING PLACES				
5910	DRUG AND PROPRIETARY STORES				
5990	MISCELLANEOUS RETAILERS	74	1,221,055	510,904	29,518.73
RETL	TOT. RETAIL TRADE	92	1,708,232	833,633	
		32	1,700,232	655,655	48,208.29
6000	BANKS				
6510	REAL EST. OPER-LESR-AGT., ETC., AND TITLE ABSTRACT	25	255,533	203,394	11,759,49
			,		

# COMBINED REVENUE SYSTEM ANALYSIS OF GROSS RECEIPTS TAX BY STANDARD INDUSTRIAL CLASSIFICATION

\* MONTHLY \* \* EDITED \*

# BUSINESS ACTIVITY REPORTED IN FEBRUARY, 1999

LOCATION : 14-014 RMDR VALENCIA CNTY

SIC CODE		NO. TAX RETURNS	TOTAL REPORTED Gross receipts	TAXABLE GROSS RECEIPTS	REPORTED TAX DUE
6550 6700 FIRE	REAL ESTATE SUBDIVIDERS AND DEVELOPERS Holding and other investment companies Tot. Finance, insurance and real estate	29	574,253	211,714	12,243.08
7000 7200 7300 7500 7600	HOTELS, MOTELS, TRAILER PARKS AND OTHER LODGING Personal Services Miscellaneous Business Services Automobile Rental, Repair and other Services Miscellaneous Repair Services	27 21 22 14	127,616 95,462 127,822 134,265	91,504 51,399 102,607 71,868	5,241.06 2,980.31 5,886.41 4,136.93
7900 8010 8060 8100	AMUSEMENT AND RECREATION SERVICES PHYSICIANS, DENTISTS AND OTHERS HOSPITALS AND OTHER HEALTH SERVICES LEGAL SERVICES	9	97,602 34,031	97,496 34,031	5,612.48
8200 8900 8910 SERV	EDUCATIONAL SERVICES MISCELLANEOUS SERVICES Engineering and architectural services Tot. Services	72 3 180	618,355 18,468 1,288,330	463, 190 15, 704 940, 715	26,692.11 910.01 54,165.53
9999	NONCLASSIFIABLE ESTABLISHMENTS - (SERVICES)	3	9,255	639	36.34
тот-	TOTAL FOR ALL INDUSTRIES IN THIS LOCATION	481	9,512,899	6, 101, 153	353, 265.63
TEL-	INTERSTATE TELECOMMUNICATIONS	14	119,462	119,458	5,076.95

#### TAXATION AND REVENUE DEPARTMENT STATE OF NEW MEXICO COMBINED REVENUE SYSTEM ANALYSIS OF GROSS RECEIPTS TAX BY STANDARD INDUSTRIAL CLASSIFICATION

PAGE 353 RUN DATE: 03/11/99 RUN NUMBER: 340.00

\* MONTHLY \* \* EDITED \*

# BUSINESS ACTIVITY REPORTED IN FEBRUARY, 1999

## LOCATION : 77-777 R & D SERVICES

SIC CODE		NO. TAX RETURNS	TOTAL REPORTED Gross receipts	TAXABLE GROSS RECEIPTS	REPORTED TAX DUE
3400 3900 MFG-	PRIMARY METAL INDUST., FABRICATED METAL PRODUCTS MISCELLANEOUS MANUFACTURING TOT. MANUFACTURING	6	334,344	61,712	3,085.60
5090 WHSL	MISCELLANEOUS WHOLESALERS Tot. WHOLESALE TRADE				
5300 5990 RETL	GENERAL MERCHANDISE, EXCEPT DEPARTMENT STORES MISCELLANEOUS RETAILERS TOT. RETAIL TRADE	5	29,415	28,965	1,448.26
6300 FIRE	INSURANCE AGENTS, CARRIERS, BROKERS AND SERVICES Tot. Finance, insurance and real estate				
7300 7391	MISCELLANEOUS BUSINESS SERVICES COMMERCIAL RESEARCH AND DEVELOPMENT LABORATORIES	7	849,156	88,114	4,405.69
8900 8910		15	664,614	550,526	27 , 526 . 32
SERV	TOT. SERVICES	27	1,714,423	839,292	41,964.61
тот-	TOTAL FOR ALL INDUSTRIES IN THIS LOCATION	44	4,348,434	960,070	48,003.50

\* MONTHLY \*

\* EDITED \*

# BUSINESS ACTIVITY REPORTED IN FEBRUARY, 1999

#### LOCATION : 88-888 OUT-OF-STATE

SIC CODE		NO. TAX RETURNS	TOTAL REPORTED Gross receipts	TAXABLE GROSS RECEIPTS	REPORTED TAX DUE
0700	AGRICULTURAL SERVICES	4	83.944	26.464	1.323.22
AGRI	TOT. AGRICULTURE	4	83,944 83,944	26,464 26,464	1,323.22
1310	CRUDE PETROL., NATURAL GAS, NATURAL GAS LIQUIDS	-			
1381	OIL AND GAS WELL DRILLING	3	12,486 3,764,669	6,986 379,573	349.30
1389	OIL AND GAS FIELD SERVICES, EXCEPT DRILLING	23	3,764,669	379,573	18,978.67
1474 MINE	POTASH Tot. Mining	30	14,875,119	1 , 550 , 685	77,534.26
MINC	IUI. MINING	50	14,075,118	1,000,000	77,504.20
1500 1610	GENERAL BUILDING CONTRACTORS Highway contractors	19	1,843,209	1,451,083	72,554.16
1620	NON-BUILDING HEAVY CONTRACTORS, EXCEPT HIGHWAY				
1700	SPECIAL TRADE CONTRACTORS	77	3,573,856	2,737,309	136,865.43
CONS	TOT. CONTRACT CONSTRUCTION	102	5,742,852	4,231,667	211,583.35
2000	FOOD AND KINDRED PRODUCTS, EXCEPT MEAT PRODUCTS		178,473	3,944	
2300 2400	APPAREL AND TEXTILE MILL PRODUCTS	2	99 967	99 967	4,998.36
2700	APPAREL AND TEXTILE MILL PRODUCTS LUMBER, WOOD AND PAPER PRODUCTS PRINTING AND PUBLISHING CHEMICALS AND ALLIED PRODUCTS PETROLEUM REFINING AND RELATED INDUSTRIES STONE, CLAY, GLASS, AND CONCRETE PRODUCTS PRIMARY METAL INDUST., FABRICATED METAL PRODUCTS MACHINERY, EXCEPT ELECTRICAL	25	1.587.521	99,967 954,473 207,034 443,881 221,746 3,132,467 42,001 607,408 201,338	47,723.66
2800	CHEMICALS AND ALLIED PRODUCTS	16	614,532	207.034	10,351.73
2900	PETROLEUM REFINING AND RELATED INDUSTRIES	5	676,930	443,881	22, 194.07
3200	STONE, CLAY, GLASS, AND CONCRETE PRODUCTS	10	504,249	221,746	11,087.30
3400	PRIMARY METAL INDUST., FABRICATED METAL PRODUCTS	18	4,332,822	3, 132, 467	156,623.35
3500		8	3,384,454	42,001	2,100.04
3600	ELECTRICAL MACHINERY, EQUIPMENT AND SUPPLIES	10	1,613,267	607,408	30,370.40
3670	ELECTRONIC COMPONENTS AND ACCESSORIES	6	346,792	201,338	10,066.90
3700 3800	TRANSPORTATION EQUIPMENT PROF., SCIENTIF., OPTIC., OTHER PRECIS. INSTRUMTS.	10			
3900	MISCELLANEOUS MANUFACTURING	153	12 453 041	197,557 2,185,519 8,780,727	109,275.95
MFG-	TOT. MANUFACTURING	272	28.358.578	8,780,727	439,036.37
in G				-,,	,
4000	RAILROAD TRANSPORTATION				
4100	LOCAL AND HIGHWAY PASSENGER TRANSPORTATION	8	228,519 24,855,682	224 , 254	11,212.70
4200		25	24,855,682	388,518	19,425.90
4500	AIR TRANSPORTATION		040,000	760 000	28 414 61
4810	TELEPHONE AND TELEGRAPH COMMUNICATIONS	22	849,088	768,238	38,411.91
4830 4900	RADIO AND TELEVISION BROADCASTING Electric water and sanitary service utilities	6	3,638,199	797,305	39,865,23
4920		5	2 077 157	433 409	21,670.44
TCU-	TOT. TRANSPORTATION, COMMUNICATIONS AND UTILITIES	71	2,077,157 32,643,954	433,409 3,404,147	170,207.35
100					
5010	MOTOR VEHICLES AND AUTOMOTIVE EQUIPMENT	32	4,925,979	2,148,179	107,408.96
5020	DRUGS, CHEMICALS AND ALLIED PRODUCTS	47	10,812,209	2 , 148 , 179 1 , 008 , 132 808 , 679	50,406.62
5040	MOTOR VEHICLES AND AUTOMOTIVE EQUIPMENT DRUGS, CHEMICALS AND ALLIED PRODUCTS GROCERIES AND RELATED PRODUCTS	36	16, 155, 270	808 , 679	40,433.96

PAGE 355 RUN DATE: 03/11/99 RUN NUMBER: 340.00

\* MONTHLY \* \* EDITED \*

# BUSINESS ACTIVITY REPORTED IN FEBRUARY, 1999

LOCATION : 88-888 OUT-OF-STATE

SIC CODE		NO. TAX RETURNS	TOTAL REPORTED Gross receipts	TAXABLE GROSS RECEIPTS	REPORTED TAX DUE
5060	ELECTRICAL GOODS AND HOUSEHOLD APPLIANCES	21	12,324,628	1 950 545	60 077 07
5070	HARDWARE, PLUMBING AND HEATING EQUIP. AND SUPPLIES	21		1,209,040	62,977.27
5080			2,947,960	148,6/1	7,433.55
	MACHINERY, EQUIPMENT AND SUPPLIES	76	9,250,098	4,886,096	244,304.83
5090	MISCELLANEOUS WHOLESALERS	458	172,815,219	8,896,898	444,844.95
5092	PETROLEUM AND PETROLEUM PRODUCTS	27	26,789,202	96,834-	4,841.69-
WHSL	TOT. WHOLESALE TRADE	718	9,250,098 172,815,219 26,789,202 256,020,563		952,968.45
5200	BUILDING MATERIALS	24	1,679,906	156,877 107,617 1,618 340,064 2,190,908 13,140	7,843.84
5251	HARDWARE STORES	9	291,036	107.617	5,380.85
5252	FARM EQUIPMENT DEALERS	7	36 239	1,618	80.92
5300	GENERAL MERCHANDISE, EXCEPT DEPARTMENT STORES	10	359,617	340,064	17,003.20
5310	DEPARTMENT STORES	4	2,205,599	2,190,908	109,545.39
5400	RETAIL FOOD STORES	5	18 301	13 140	656.98
5510	MOTOR VEHICLE DEALERS	•	10,001	10,140	000.00
5540	GASOLINE SERVICE STATIONS	6	4,875,395	80,024	
5592	MOBILE HOME DEALERS	U		-	•
5599	NISCELLANEAUS VENTOLE AND AUTO ACCESSORY DEALEDS	15	2 061 581	202 001	10 140 57
5600	MISCELLANEOUS VEHICLE AND AUTO ACCESSORY DEALERS APPAREL AND ACCESSORY STORES	15	2,001,501	202,951	10,149.57
5700			300,502	107,545	10, 149.57 5, 377.24
	FURNITURE, HOME FURNISHINGS AND APPLIANCE STORES EATING AND DRINKING PLACES DRUG AND PROPRIETARY STORES MISCELLANEOUS RETAILERS TOT. RETAIL TRADE	19	607,402	517,578	25,878.91
5800	EATING AND DRINKING PLACES	11	168,302	168,292	8,414.61
5910	URUG AND PROPRIETARY STORES	9	4,473,290	1,549,131	77,456.56
5990	MISCELLANEOUS RETAILERS	754	65,489,519	25,543,180	1,277,159.19
RETL	TOT. RETAIL TRADE	885	82,637,989	202,991 107,545 517,578 168,292 1,549,131 25,543,180 31,050,264	1,552,513.46
6000	BANKS				
6100	CREDIT AGENCIES, EXCEPT BANKS AND S-AND-L ASSOC.	14	4,477,018 2,070	3,397,378 139	169,868.91
6120	SAVINGS AND LOAN ASSOCIATIONS	3	2,070	139	6.95
6200	SECUTY. AND COMDTY. BROKERS, DELRS., EXCGS., SERV.				
6300	SECUTY. AND COMDIY. BROKERS, DELRS., EXCGS., SERV. INSURANCE AGENTS, CARRIERS, BROKERS AND SERVICES REAL FST OPER-LESE-AGT FTC AND TILLE ARSTRACT	5	15,477	15,477	773.83
6510 6550	REAL ESTATE SUBDIVIDERS AND DEVELOPERS		2,655,921	15,477 1,892,192	94,609.60
6700	HOLDING AND OTHER INVESTMENT COMPANIES	8	382,248	166 838-	8,341.92-
FIRE	HOLDING AND OTHER INVESTMENT COMPANIES TOT. FINANCE, INSURANCE AND REAL ESTATE	бð	8,019,807	166,838- 5,625,421	281,271.05
TINE					
7000	HOTELS, MOTELS, TRAILER PARKS AND OTHER LODGING	13 17	438,947 202,898	438,947	21,947.34
7200	PERSONAL SERVICES	17	202.898	161,287	8,064.35
7300	MISCELLANEOUS BUSINESS SERVICES	193	16.328.739	10.318.177	515,908.88
7500	AUTOMOBILE RENTAL, REPAIR AND OTHER SERVICES	44	2.444.142	2 134 396	106,719.83
7600	MISCELLANEOUS BUSINESS SERVICES Automobile Rental, Repair and other services Miscellaneous Repair Services	35	16,328,739 2,444,142 2,877,235	438,947 161,287 10,318,177 2,134,396 911,509	45,575.44
7800	MOTION PICTURE THEATERS AND PRODUCTION		2,017,200	011,000	40,070.44
7900	AMUSEMENT AND RECREATION SERVICES	6	141 739	141,739	7.086.96
8010			141,733	171,738	7,000.90
8060	HOSPITALS AND OTHER HEALTH SERVICES	4	160,289	156,590	7,829,50
8100	PHYSICIANS, DENTISTS AND OTHERS Hospitals and other health services Legal services	5	128,271	104,258	7,023.50
0100	LEGAL JENTIVEJ	5	120,2/1	104,238	5,212.92

- \* MONTHLY \* \* EDITED \*

# BUSINESS ACTIVITY REPORTED IN FEBRUARY, 1999

LOCATION : 88-888 OUT-OF-STATE

SIC CODE		ND. TAX RETURNS	TOTAL REPORTED Gross Receipts	TAXABLE GROSS RECEIPTS	REPORTED TAX DUE
8200 8600	EDUCATIONAL SERVICES NONPROFIT MEMBERSHIP ORGANIZATIONS	7.	76,120	55,785	2,789.27
8900 8910 SERV	MISCELLANEOUS SERVICES ENGINEERING AND ARCHITECTURAL SERVICES TOT. SERVICES	541 25 895	118,619,223 2,037,757 143,802,232	16,220,757 1,962,494 32,865,532	811,037.98 98,124.71 1,643,276.82
9282 9300 9393 GOVT	STATE GOVERNMENT - EDUCATIONAL INSTITUTIONS Local Government - counties Local Government - municipalities Tot. Government	3	30,715	30,715	1,535.75
9999	NONCLASSIFIABLE ESTABLISHMENTS - (SERVICES)	4	76,299	25,254	1,262.68
TOT-	TOTAL FOR ALL INDUSTRIES IN THIS LOCATION	3,044	572,292,051	106,650,242	5,332,512.76
TEL-	INTERSTATE TELECOMMUNICATIONS	16	1,045,002	1,045,002	44,628.84



## TAXATION AND REVENUE DEPARTMENT STATE OF NEW MEXICO COMBINED REVENUE SYSTEM ANALYSIS OF GROSS RECEIPTS TAX BY STANDARD INDUSTRIAL CLASSIFICATION

PAGE 357 RUN DATE: 03/11/99 RUN NUMBER: 340.00

\* MONTHLY \* \* EDITED \*

LOCATION	44-444	I FASED	VEHICLES
LOCALION		LLAJLD	AFUTOFF3

SIC CODE		NO. TAX RETURNS	TOTAL REPORTED GROSS RECEIPTS	TAXABLE GROSS RECEIPTS	REPORTED TAX DUE
4100 4500 TCU-	LOCAL AND HIGHWAY PASSENGER TRANSPORTATION AIR TRANSPORTATION TOT. TRANSPORTATION, COMMUNICATIONS AND UTILITIES				
5510 5990 RETL	MOTOR VEHICLE DEALERS MISCELLANEOUS RETAILERS TOT. RETAIL TRADE	6 6 12	16,105 91,312 107,417	16,105 91,312 107,417	805.27 4,565.59 5,370.86
6100 FIRE	CREDIT AGENCIES, EXCEPT BANKS AND S-AND-L ASSOC. Tot. Finance, insurance and real estate				
7500 8900 SERV	AUTOMOBILE RENTAL, REPAIR AND OTHER SERVICES Miscellaneous services Tot. Services	19 18 37	6,497,031 1,419,474 7,916,506	6,478,446 1,419,425 7,897,870	323,922.28 70,971.23 394,893.51
тот-	TOTAL FOR ALL INDUSTRIES IN THIS LOCATION	52	8 , 073 , 668	8,055,033	402,751.63

\* MONTHLY \* \* EDITED \*

# BUSINESS ACTIVITY REPORTED IN FEBRUARY, 1999

#### LOCATION : 55-055 GOVERNMENTAL GRS

SIC CODE		NO. TAX RETURNS	TOTAL REPORTED Gross receipts	TAXABLE GROSS RECEIPTS	REPORTED TAX DUE
1620 1700 CONS	NON-BUILDING HEAVY CONTRACTORS, EXCEPT HIGHWAY Special trade contractors Tot. Contract construction	5	133,795	64,888	3,244.40
3800 MFG-	PROF., SCIENTIF., OPTIC., OTHER PRECIS. INSTRUMTS. Tot. Manufacturing				
4100 4500 4900 TCU-	LOCAL AND HIGHWAY PASSENGER TRANSPORTATION Air transportation Electric water and sanitary service utilities Tot. Transportation, communications and utilities	40	1,952,544	1,875,635	95 , 537 . 38
5090 WHSL	MISCELLANEOUS WHOLESALERS Tot. Wholesale trade				
5510 5990 RETL	MOTOR VEHICLE DEALERS Miscellaneous Retailers Tot. Retail trade	7	241,114	227,136	12,358.09
7300 7500 8100	MISCELLANEOUS BUSINESS SERVICES Automobile Rental, Repair and other services Legal Services	18	344, 546	344,546	344,546.00
8200	EDUCATIONAL SERVICES	3	66,618	66,618	3,330.92
8900	MISCELLANEOUS SERVICES	13	592,423	592,423	101,259.23
8910 SERV	ENGINEERING AND ARCHITECTURAL SERVICES Tot. Services	38	1 , 038 , 265	1,005,266	449,220.10
9100 9200	FEDERAL GOVERNMENT - ALL OTHER STATE GOVT EXCLUDE EDUCATION AND INSTITUTIONS				
9282	STATE GOVERNMENT - EDUCATIONAL INSTITUTIONS	12	4,837,633	4,087,616	204,380.82
9300 9393	LOCAL GOVERNMENT - COUNTIES LOCAL GOVERNMENT - MUNICIPALITIES	13 48	1,497,950 18,908,500	1,257,221 18,595,673	62,861.05 929,783.66
9395	LOCAL GOVERNMENT - SCHOOL DISTRICTS				
GOVT	TOT. GOVERNMENT	85	26,393,689	24,718,711	1,235,935.62
9999	NONCLASSIFIABLE ESTABLISHMENTS - (SERVICES)	6	518,535	518,535	25,926.75
тот-	TOTAL FOR ALL INDUSTRIES IN THIS LOCATION	184	30,400,813	28,412,346	1,822,331.06



#### TAXATION AND REVENUE DEPARTMENT STATE OF NEW MEXICO COMBINED REVENUE SYSTEM ANALYSIS OF GROSS RECEIPTS TAX BY STANDARD INDUSTRIAL CLASSIFICATION

PAGE 359 RUN DATE: 03/11/99 RUN NUMBER: 340.00

\* MONTHLY \* \* EDITED \*

# BUSINESS ACTIVITY REPORTED IN FEBRUARY, 1999

## LOCATION : 99-000 STATE OF NEW MEXICO

SIC CODE		NO. TAX RETURNS	TOTAL REPORTED Gross receipts	TAXABLE GROSS RECEIPTS	REPORTED TAX DUE
0100	AGRICULTURAL PRODUCTION AGRICULTURAL SERVICES FORESTRY AND FISHERIES TOT. AGRICULTURE	95	4 580 182	517 488	30,681,65
0700	AGRICULTURAL SERVICES	137	3 670 301	517,466 2,240,768 9,703 2,767,937	133,224.33
0800	FORESTRY AND FISHERIES	9	30 786	2,240,700	566.33
AGRI	TOT. AGRICULTURE	241	8,290,339	2 767 937	164,472.31
AGAL	TOT. AURIODETORE	£71	0,200,000	2,707,007	104,472.01
1000 1020	METAL MINING, EXCEPT COPPER, URANIUM, MOLYBDENUM Copper	9			
1020	URANIUM	7	162 022	24 506	1 414 64
1200	COAL	5	21 097 562	24,596 29,171,814 1,610,373 2,673,597 24,703,147 107,152	1,414.04
1310	COURE RETROL NATURAL CAS NATURAL CAS LIQUIDS	10	11 509 027	1 810 272	1,040,514.55
1381	COAL CRUDE PETROL., NATURAL GAS, NATURAL GAS LIQUIDS OIL AND GAS WELL DRILLING OIL AND GAS FIELD SERVICES, EXCEPT DRILLING NONMETALLIC MINERALS, EXCEPT FUELS AND POTASH	37	2 712 623	2 873 597	150 925 39
1389	ATL AND GAS WELL DRILLING	292	29 285 445	24 703 147	1 420 753 01
1400	NONMETALLIC MINEDALS EXCEPT EVELS AND DOTASH	11	495 042	107 152	F, 420, 753.01
1474	POTASH		485,043	107, 132	0, 334.40
MINE	TOT. MINING	375		58,526,383	
MILINE	IOT. MINING	0/0			
1500	GENERAL BUILDING CONTRACTORS	2.695	173,542,794	141.776.759	8,314,566.89
1610	GENERAL BUILDING CONTRACTORS HIGHWAY CONTRACTORS	136	25,469,064	21,735,652	1,284,158.25
1620	NON-BUILDING HEAVY CONTRACTORS EXCEPT HIGHWAY	176	10,298,558	6,988,247	406,261.52
1700	SPECIAL TRADE CONTRACTORS	3.354	110,241,482	51,756,485	3.025.239.45
CONS	TOT. CONTRACT CONSTRUCTION	6,361	319,551,897	141,776,759 21,735,652 6,988,247 51,756,485 222,257,143	13,030,226.11
	HIGHWAY CONTRACTORS NON-BUILDING HEAVY CONTRACTORS, EXCEPT HIGHWAY SPECIAL TRADE CONTRACTORS TOT. CONTRACT CONSTRUCTION	-,			,,
2000	FOOD AND KINDRED PRODUCTS, EXCEPT MEAT PRODUCTS	66	21,084,010	1,507,178	90,857.57
2010	MEAT PACKING AND OTHER MEAT PRODUCTS	10	315,262	36,690	2,165.74
2300	APPAREL AND TEXTILE MILL PRODUCTS	57	1,680,731	217,599	13,376.94
2400	LUMBER, WOOD AND PAPER PRODUCTS	177	9,358,719	1,003,438	60,078.77
2700	PRINTING AND PUBLISHING	226	20,802,394	15,547,678	910, 108.26
2800	CHEMICALS AND ALLIED PRODUCTS	54	1,645,427	551,850	30,652.27
2900	PETROLEUM REFINING AND RELATED INDUSTRIES	53	10,170,866	6,259,010	362,780.40
3200	STONE, CLAY, GLASS, AND CONCRETE PRODUCTS	113	12,231,225	1,276,999	74,151.08
3400	PRIMARY METAL INDUST., FABRICATED METAL PRODUCTS	130	17,191,153	5,086,741	272,108.66
3500	MACHINERY, EXCEPT ELECTRICAL	50	6,974,541	400,636	23,373.06
3600	ELECTRICAL MACHINERY, EQUIPMENT AND SUPPLIES	218	4,437,334	2,089,366	118,417.34
3670	ELECTRONIC COMPONENTS AND ACCESSORIES	30	4,678,694	1,750,902	100,860.40
3700	TRANSPORTATION EQUIPMENT	35	2,349,382	657,068	34,841.59
3800	PROF., SCIENTIF., OPTIC., OTHER PRECIS. INSTRUMTS.	44	18,233,016	1,875,751	106,883.16
3900	MISCELLANEOUS MANUFACTURING	1,410	72,322,099	9,192,801	525,863.31
MFG-	FOOD AND KINDRED PRODUCTS, EXCEPT MEAT PRODUCTS MEAT PACKING AND OTHER MEAT PRODUCTS APPAREL AND TEXTILE MILL PRODUCTS LUMBER, WOOD AND PAPER PRODUCTS PRINTING AND PUBLISHING CHEMICALS AND ALLIED PRODUCTS PETROLEUM REFINING AND RELATED INDUSTRIES STONE, CLAY, GLASS, AND CONCRETE PRODUCTS PRIMARY METAL INDUST., FABRICATED METAL PRODUCTS MACHINERY, EXCEPT ELECTRICAL ELECTRICAL MACHINERY, EQUIPMENT AND SUPPLIES ELECTRONIC COMPONENTS AND ACCESSORIES TRANSPORTATION EQUIPMENT PROF., SCIENTIF., OPTIC., OTHER PRECIS. INSTRUMTS. MISCELLANEOUS MANUFACTURING TOT. MANUFACTURING	2,673	203,474,854	47,453,707	2,726,518.55
4000	RAILROAD TRANSPORTATION LOCAL AND HIGHWAY PASSENGER TRANSPORTATION MOTOR FREIGHT TRANS., WAREHOUSING, TRANS. SERVICES AIR TRANSPORTATION PIPELINE TRANSPORTATION	11	802 603	491 328	25,902.19
4100	LOCAL AND HIGHWAY PASSENGER TRANSPORTATION	151	4.538.262	3,971,230	229,399.89
4200	MOTOR FREIGHT TRANS. WAREHOUSING, TRANS, SERVICES	517	49,208,154	6,499,839	368,494.93
4500	AIR TRANSPORTATION	42	1,254,441	289,273	17,425.90
4600	PIPELINE TRANSPORTATION	4	170,226	117,234	6,526.44
		-	,	,==+	0,010144

PAGE 360 RUN DATE: 03/11/99 RUN NUMBER: 340.00

\* MONTHLY \*

\* EDITED \*

# BUSINESS ACTIVITY REPORTED IN FEBRUARY, 1999

#### LOCATION : 99-000 STATE OF NEW MEXICO

SIC CODE		NO. TAX RETURNS	TOTAL REPORTED Gross receipts	TAXABLE GROSS RECEIPTS	REPORTED TAX DUE
4810	TELEPHONE AND TELEGRAPH COMMUNICATIONS Radio and television broadcasting Electric water and sanitary service utilities GAS utilities Tot. Transportation, communications and utilities	2.162	56.747.165	55,007,077 6,419,732 140,381,638- 27,221,971 40,363,954-	
4830	RADIO AND TELEVISION BROADCASTING	136	10,362,533	6.419.732	387 949 39
4900	ELECTRIC WATER AND SANITARY SERVICE UTILITIES	354	109 513 372-	140, 381, 638-	8 391 569 14-
4920	GAS UTILITIES	117	33 654 189	27 221 971	1 621 022 70
	TOT TRANSPORTATION COMMUNICATIONS AND UTILITIES	2 494	47 224 200	40 262 064-	2 450 420 61-
100	TOT. TRANSFORTATION, COMMONICATIONS AND DITEITES	3,484	47,224,200	40,303,954-	2,439,429.01-
5010	MOTOR VEHICLES AND AUTOMOTIVE EQUIPMENT	159	15,079,707	4,460,416 2,518,165 3,447,760 4,560,487 2,934,181 20,834,305 36,569,762 10,137,470 85,462,545	244,623.53
5020	DRUGS, CHEMICALS AND ALLIED PRODUCTS	124	14,489,818	2,518,165	140,220,03
5040	GROCERIES AND RELATED PRODUCTS	242	40,024,091	3,447,760	197.814.15
5060	ELECTRICAL GOODS AND HOUSEHOLD APPLIANCES	111	30,653,814	4.560.487	260 733 56
5070	HARDWARE, PLUMBING AND HEATING EQUIP, AND SUPPLIES	188	21 305 420	2 934 181	172 253 76
5080	MACHINERY FOUTPMENT AND SUPPLIES	376	36 299 163	20,834,305	1 199 900 54
5090	MISCELLANEOUS WHOLESALED	2 641	280 217 648	26,560,762	2 069 172 49
5092	MISCELLANE DOS MOLESALERS	2,041	300,317,040	30,309,702	2,000,172.48
2082	TOT UNOLECALE TOADE	107		10, 137, 470	600,127.69
WHSL	TUT. WHOLESALE TRADE	4,008	600,731,376	85,462,545	4,872,845.74
5200	TOT. TRANSPORTATION, COMMUNICATIONS AND UTILITIES MOTOR VEHICLES AND AUTOMOTIVE EQUIPMENT DRUGS, CHEMICALS AND ALLIED PRODUCTS GROCERIES AND RELATED PRODUCTS ELECTRICAL GOODS AND HOUSEHOLD APPLIANCES HARDWARE, PLUMBING AND HEATING EQUIP. AND SUPPLIES MACHINERY, EQUIPMENT AND SUPPLIES MISCELLANEOUS WHOLESALERS PETROLEUM AND PETROLEUM PRODUCTS TOT. WHOLESALE TRADE BUILDING MATERIALS HARDWARE STORES FARM EQUIPMENT DEALERS GENERAL MERCHANDISE, EXCEPT DEPARTMENT STORES DEPARTMENT STORES MOTOR VEHICLE DEALERS GASOLINE SERVICE STATIONS MOBILE HOME DEALERS MISCELLANEOUS VEHICLE AND AUTO ACCESSORY DEALERS APPAREL AND ACCESSORY STORES FURNITURE, HOME FURNISHINGS AND APPLIANCE STORES EATING AND DRINKING PLACES LIQUOR DISPENSERS - BY THE DRINK DRUG AND PROPRIETARY STORES MISCELLANEOUS RETAILERS TOT. RETAIL TRADE BANKS CREDIT AGENCIES, EXCEPT BANKS AND S-AND-L ASSOC.	152	26.830.257	12,545,840 3,041,213 813,396 18,707,657 45,550,711 157,103,626 11,452,894 7,139,744 7,416,064 14,588,330 21,485,206 18,125,782 64,821,501 13,165,653 19,641,699 5,667,915 367,939,727 789,206,959	765, 135, 02
5251	HARDWARE STORES	70	4 853 050	3 041 213	187 387 38
5252	FARM FOUTPMENT DEALERS	30	1 468 908	813 396	49 593 49
5300	GENERAL MERCHANDISE EXCEPT DEPARTMENT STORES	616	22 160 482	19 707 657	1 120 765 61
5310	DEDADTMENT STORES	155	48 882 502	AE EEO 711	1,130,703.01 0 736 146 07
5400	DEFATIMENT STORES	155		45,550,711	2,730,145.87
5510		030	177,173,249	157,103,626	9,590,516.14
5510		1/2	23,051,314	11,452,894	689,934.29
5540	GASULINE SERVICE STATIONS	237	17,252,347	7,139,744	429,308.67
5592	MUBILE HUME DEALERS	70	10,040,406	7,416,064	444,584.49
5599	MISCELLANEOUS VEHICLE AND AUTO ACCESSORY DEALERS	313	21,742,207	14,588,330	877,388.07
5600	APPAREL AND ACCESSORY STORES	596	22,548,617	21,485,206	1,286,967.67
5700	FURNITURE, HOME FURNISHINGS AND APPLIANCE STORES	329	21,597,116	18,125,782	1,076,436.32
5800	EATING AND DRINKING PLACES	1,370	67,333,982	64,821,501	3,903,987.82
5813	LIQUOR DISPENSERS - BY THE DRINK	292	13,873,062	13, 165, 653	781.511.66
5910	DRUG AND PROPRIETARY STORES	89	43,933,885	19.641.699	1.168.087.14
5920	PACKAGE LIQUOR STORES	90	5,861,984	5,667,915	344 501 50
5990	MISCELLANEOUS RETAILERS	8.769	529.754.008	367 939 727	21 687 265 95
RETL	TOT, RETAIL TRADE	14 006	1 059 958 467	789 206 959	47 149 517 08
		,	,,,,,,,,,,,,,,,,,,,,,,,,,,,,,,,,,,,,,,,	,,,	47,140,017.00
6000	BANKS CREDIT AGENCIES, EXCEPT BANKS AND S-AND-L ASSOC. SAVINGS AND LOAN ASSOCIATIONS SECUTY. AND COMDTY. BROKERS, DELRS., EXCGS., SERV. INSURANCE AGENTS, CARRIERS, BROKERS AND SERVICES REAL EST. OPER-LESR-AGT., ETC., AND TITLE ABSTRACT REAL ESTATE SUBDIVIDERS AND DEVELOPERS HOLDING AND OTHER INVESTMENT COMPANIES TOT. FINANCE, INSURANCE AND REAL ESTATE	185	11,797,283	6,688,681	407,251.49
	CREDIT AGENCIES, EXCEPT BANKS AND S-AND-L ASSOC.	105	7,228,622	4,919,147	259,533.24
6120	SAVINGS AND LOAN ASSOCIATIONS	33	835,203	270.521	17, 149, 30
6200	SECUTY. AND COMDTY. BROKERS, DELRS., EXCGS., SERV.	159	5.025.859	4,438,255	265.727.74
6300	INSURANCE AGENTS, CARRIERS, BROKERS AND SERVICES	142	2,947,572	1,955,801	116.625.29
6510	REAL EST. OPER-LESR-AGT., ETC., AND TITLE ABSTRACT	1.228	34,670,252	16.075.468	948 092 99
6550	REAL ESTATE SUBDIVIDERS AND DEVELOPERS	90	15,826,390	4 887 714	292 404 80
6700	HOLDING AND OTHER INVESTMENT COMPANIES	85	7 752 211	1 848 635	114 178 40
FIRE	TOT ETNANCE INSURANCE AND REAL ESTATE	2 027	86 083 393	41 084 222	2 420 961 24
	IVI I ANNIVE, ANDOLANDE AND REAL EDIALE	2,021	00,003,382	41,004,223	2,420,301.34

1

\* MONTHLY \* \* EDITED \*

••

# BUSINESS ACTIVITY REPORTED IN FEBRUARY, 1999

# LOCATION : 99-000 STATE OF NEW MEXICO

SIC CODE		NO. TAX RETURNS	TOTAL REPORTED Gross receipts	TAXABLE GROSS RECEIPTS	REPORTED TAX DUE
7000 7200 7391 7500 7600 7800 7900 8010 8060 8100 8200 8200 8500 8910	HOTELS, MOTELS, TRAILER PARKS AND OTHER LODGING PERSONAL SERVICES MISCELLANEOUS BUSINESS SERVICES COMMERCIAL RESEARCH AND DEVELOPMENT LABORATORIES AUTOMOBILE RENTAL, REPAIR AND OTHER SERVICES MISCELLANEOUS REPAIR SERVICES MOTION PICTURE THEATERS AND PRODUCTION AMUSEMENT AND RECREATION SERVICES PHYSICIANS, DENTISTS AND OTHERS HOSPITALS AND OTHER HEALTH SERVICES LEGAL SERVICES EDUCATIONAL SERVICES NONPROFIT MEMBERSHIP ORGANIZATIONS MISCELLANEOUS SERVICES ENGINEERING AND ARCHITECTURAL SERVICES	843 3,011 4,316 51 1,476 825 67 279 1,520 554 1,053 256 117 9,158 560	34,880,489 22,589,111 178,840,347 104,276,917 36,711,866 13,799,074 4,198,822 8,681,380 46,735,360 52,627,950 29,014,765 4,449,890 2,528,630 310,269,933 326,440,559	27,089,224 20,107,778 102,081,446 85,383,496 28,355,913 7,378,523 3,233,622 7,073,856 43,911,247 38,724,930 27,740,400 3,932,875 1,507,528 130,842,178	1,655,394.29 1,209,422.58 5,936,442.89 4,620,920.28 1,671,383.12 432,872.00 193,351.30 436,047.66 2,652,713.64 2,345,179.82 1,653,507.62 230,068.65 91,327.29 7,574,191.17
SERV	TOT. SERVICES	24,086	36,440,668 886,045,201	21,840,405 549,203,422	1,276,786.46 31,979,608.77
9100 9200 9282	FEDERAL GOVERNMENT - ALL OTHER STATE GOVT EXCLUDE EDUCATION AND INSTITUTIONS STATE GOVERNMENT - EDUCATIONAL INSTITUTIONS	5 26	74,765 51,411	58,858 51,341	3,961.37 2,811.37
9300 9393 9396	LOCAL GOVERNMENT - COUNTIES Local Government - Municipalities Local Government - Special Districts and other	5 21	3,201,568 9,547,748	1,465,807 7,905,465	87,647.88 473,157.80
GOVT 9999	TOT. GOVERNMENT Nonclassifiable establishments - (services)	63 149	12 , 980 , 595 4 , 053 , 2 12	9,586,573 2,071,159	573,529.07 122,058.81
TOT-	TOTAL FOR ALL INDUSTRIES IN THIS LOCATION	57,483	3,304,045,803	1,767,256,098	103,901,059.24
TEL-	INTERSTATE TELECOMMUNICATIONS	1,444	14,665,280	14,665,126	623,487.32

.

. .