Old Dominion University ODU Digital Commons

Engineering Technology Faculty Publications

Engineering Technology

2016

Applications of Digital Manufacturing in Manufacturing Process Support

Vukica Jovanovic Old Dominion University, v2jovano@odu.edu

Mihael Debevec

Niko Herakovic

Alok Verma Old Dominion University, averma@odu.edu

Mileta Tomovic Old Dominion University, mtomovic@odu.edu

Follow this and additional works at: https://digitalcommons.odu.edu/engtech_fac_pubs Part of the <u>Industrial Engineering Commons</u>, <u>Industrial Technology Commons</u>, and the <u>Manufacturing Commons</u>

Repository Citation

Jovanovic, Vukica; Debevec, Mihael; Herakovic, Niko; Verma, Alok; and Tomovic, Mileta, "Applications of Digital Manufacturing in Manufacturing Process Support" (2016). *Engineering Technology Faculty Publications*. 7. https://digitalcommons.odu.edu/engtech_fac_pubs/7

Original Publication Citation

Jovanovic, V., Debevec, M., Herakovic, N., Verma, A., & Tomovic, M. (2016). Applications of digital manufacturing in manufacturing process support. *Technology Interface International Journal*, 16(2), 41-46.

This Article is brought to you for free and open access by the Engineering Technology at ODU Digital Commons. It has been accepted for inclusion in Engineering Technology Faculty Publications by an authorized administrator of ODU Digital Commons. For more information, please contact digitalcommons@odu.edu.

APPLICATIONS OF DIGITAL MANUFACTURING IN MANUFACTURING PROCESS SUPPORT

Vukica Jovanovic, Old Dominion University; Mihael Debevec, University of Ljubljana; Niko Herakovic, University of Ljubljana; Alok Verma, Old Dominion University; Mileta M. Tomovic, Old Dominion University

Abstract

In this study, the authors developed three new approaches and models for improvements related to manufacturing processes. The main focus was on planning in a digital environment before the actual manufacturing process is carried out. The first approach is digital manufacturing, which gives affords the opportunity for performing an entire manufacturing process in a virtual environment. In this way, engineers virtually define, plan, create, monitor, and control all production processes. The planning phase can be done simultaneously, while other manufacturing processes are already in place. In this way, processes can continue with no interruption. Various product lifecycle management tools have databases of various programs that are used for interfacing and communication with machinery, such as CNC machines and industrial robots. Ideally, after the manufacturing process has been verified in the digital environment, control data can be uploaded to numerically controlled machinery so that the production process can start. Two special models have been developed for more detailed insight into special types of manufacturing processes. The second approach represents a model for the unique type of production that takes into account all resources as the most important factor in the manufacturing processes. The main variables that were included in this model were the availability and the presence of all required manufacturing resources needed for every single manufacturing operation. The third approach represents a model for large-scale production that includes all significant parameters of a manufacturing process, as well as all required intermediate storage. The last two models were developed as parametric, and the users in the training process can easily make tests for different types of input data.

Introduction

Manufacturing process analysis is necessary for manufacturing companies to improve market competition [1]. The digital environment is used for student and workforce training. Various studies in the field of engineering education have proven that training is very effective with the use of the dynamic control of manufacturing process, where participants compare a simulation of the manufacturing process in the digital environment to the given set of parameters and the output [2]. In this current study, the digital manufacturing models proved to be a very useful tool for the training of the planners of production processes and for training and educating the mechanical engineering students. The use of the digital manufacturing models is suitable for designing new production systems or improving the existing ones [3]. A major advantage of the concepts is that the digital manufacturing models do not consume any materials, resources or energy; they operate only with data. As well, during the training process, the production process is not interrupted and, consequently, the equipment is not occupied and cannot be damaged [4].

Based on the findings of this study, two special concepts and models were developed that were shown to be useful for training during different levels of production. Manufacturing is a complex system that contains sets of tasks, materials, resources (including human resources, facilities, and software), products, and data [1]. Frequently, because of the intricacy of practical problems in manufacturing process management, their mutual interdependencies can lead to a mathematical model that is too complex to be solved by typical analytical methods [5]. For the purposes of detailed insight into special types of manufacturing processes, two models were developed: a model for unique type of production (UTP) and a model for large-scale production (LSP).

Model for Unique Type of Production

The concept for the model of a unique type of production treats operation as the elementary unit of the production process. The concept includes a logical rule that states that every single operation can be performed only when all of the required resources, the data sets, and the materials are available and present at the place of the operation being performed [6]. The sequence of operations representing the production process is shown in Figure 1.

The production process model for UTP, besides data, has the presence of resources taken into account, due to the unavailability of resources, where deadlocks frequently occur. Among the most important resources are counted transportation equipment, clamping equipment, cutting tools, measuring devices, machining centers, special tools and equipment, and human resources. Based on the logic model (see Figure 1), a simulation model of the production process for

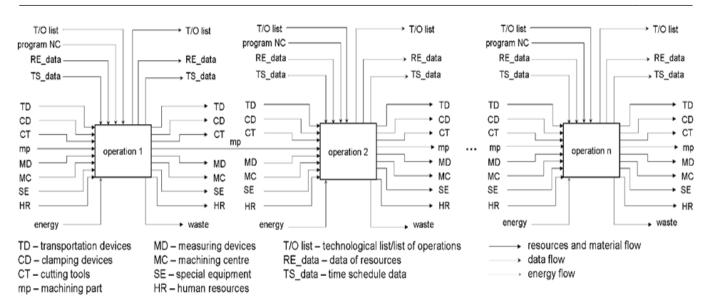


Figure 1. The Logical Scheme of the Simulation Model for a Unique Type of Production [7, 8]

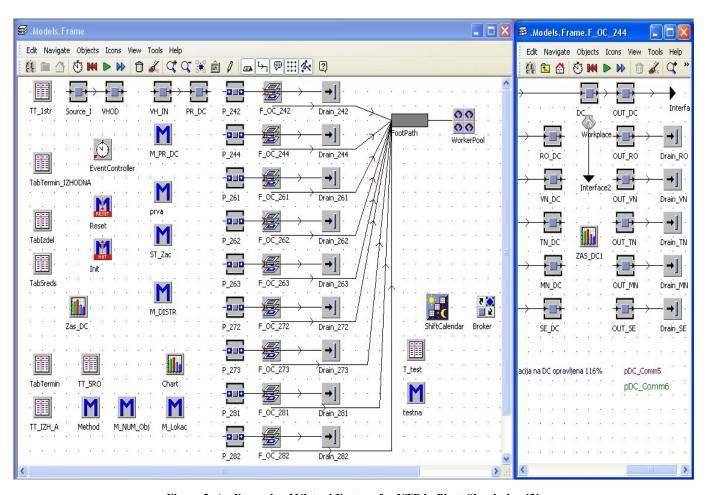


 Figure 2. An Example of Virtual Factory for UTP in Plant Simulation [3]

 was constructed in a computer environment—
 Tecnomatix Plant Simulation [9] (see Figure 2). The model

TECHNOLOGY INTERFACE INTERNATIONAL JOURNAL | VOLUME 16, NUMBER 2, SPRING/SUMMER 2016

UTP

was designed as a parametric so that the user in the model inputs data intended for the real production process for the observed period. Among the input data are considered schedule plans, a list of available resources, a work calendar, and the number of available workers. After the initial setup, the user performs a simulation for the desired observation period or for production of the desired number of finished pieces. During the execution of the simulation, the speed can be set for simulation execution, and the simulation can be carried out step-by-step or stopped at any time. It is also possible to configure the production parameters for each production process. In the presented model are predesigned indicators for real-time tracking of the number of finished parts, consumed production time, and occupancy analysis of individual resources.

The indicators can be displayed in text format on the screen or structured in table format. With simple additions, any indicator can be installed, or any calculations and analysis can be performed on an ongoing basis. A set of input data in the model contains information about the sequence of operations in the production process as well as a list of required resources necessary to perform every individual operation. An output, or acquired data, from the simulation for every individual operation covers the start time of operation execution, the end time of operation execution, and the anticipated duration of operation execution. In the execution of simulation, the user can optionally choose the starting date or observe the output of the production process after a specified number of calendar days.

Model for Large-Scale Production

In the concept for the model of a large-scale production, the assembly or production cell is treated as the elementary unit of the production process; and, in the model, the unit is treated as a sub-model (see Figure 3). The model was developed as parametric in a way that it allows the setting of the production process parameters, which depend on the product type.

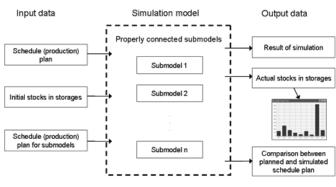


Figure 3. The Logical Scheme of the Simulation Model for Large-Scale Production

In the production process model for LSP, the efficiency of production units plays an important role. This means that the number of produced units depending on production time is significant. Inefficiency of production units occurs as a consequence of scheduled maintenance, parameter setting and calibration, insufficient quantities of materials, and unscheduled stoppages or failures. The next purpose of the model development is the real-time monitoring of stocks in intermediate storage. Stocks should not exceed the maximum capacity that the production process does not stop. Based on the logic model (Figure 3), a simulation model of the production process for LSP was constructed in a computer environment—Tecnomatix Plant Simulation (see Figure 4).

The model was designed as a parametric, where the user inserts the data into the model, which is aimed at the real production process for the observed period. The main schedule plan, the schedule plan for sub-models, the value of the initial stocks in storage, and the work calendar are considered in the input data. A simulation for the desired observation period, or for production of the desired number of pieces, can be performed after the initial setup of the model. The user has an option to set the speed of simulation execution, execute the simulation step-by-step, or stop at any time. The user also has an option to configure the production parameters for each production process in the model.

In this model, the indicators are pre-designed, which enables real-time tracking of the number of finished parts in intermediate storage, consumed production time, and occupancy analysis of individual production places. The indicators can be displayed directly on the screen in text format, in charts, or can be structured in table format. With simple additions, any indicator can be installed in the model, or any calculations and analysis can be performed on-line. Input data are comprised of the sequence of batch production on the production line. In this case, every batch represents a number of identical pieces in the series. An output or acquired data from the simulation for each batch covers the start time of production execution, the completion time of production execution, the expected duration of production execution, and the time spent producing one piece in a batch [9]. As with the UTP model, the user can optionally choose the starting date for performing the simulations or observe the production process for a specified number of calendar days.

In the simulation model, a special chart was designed (see Figure 5) through which an actual state of stock values in intermediate storage can be plotted. This allows the user to continuously monitor the stock movements and compare the values with the maximum capacity of intermediate storage.

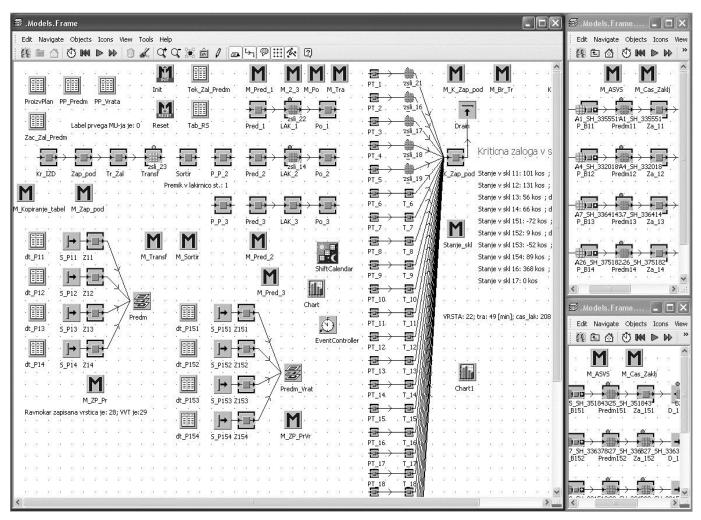


Figure 4. An Example of Virtual Factory for LSP in Plant Simulation

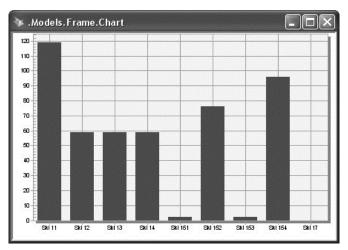


Figure 5. An Example of the Chart for Monitoring the Values of Stocks in Intermediate Storage

Conclusion

Future research will focus on validation of existing approaches through data collection, analysis, and testing. Two models, which were developed as a part of this research study, will be evaluated, analyzed, and tested in the eenvironment. The use of both special digital manufacturing models for the purposes of training and education brings a number of advantages. The first advantage is quickly obtaining the simulation results about the estimated execution of the schedule plan. The testing has proven that the execution of a production process in the digital manufacturing models, for an entire work shift, takes only a few minutes. Furthermore, with the testing of production plans in the digital manufacturing models, no intervention in the real production system is necessary and, thereby, does not cause any disturbances. Because of this, the possibilities of testing different schedule plans are practically unlimited, where the behavior of the production system is observed as a function of time for an individual plan or only the outputs of the production system are observed. The models of production processes are designed parametrically, so it is easy to test the input data for different production plans for the purposes of learning. Developed models are user-friendly such that the user inserts the input data into the model, sets the process parameters, performs the simulation, and evaluates the results of the simulation.

Engineers and students can perform a simulation for an existing, or known, production system. They can observe the outputs of the model according to different arrangements in the digital manufacturing models. By using a simulation, they can also study a planned production system, where they test various configurations of the production system or test the response of the planned system to different settings, among which are included the number of shifts, a working calendar, the number of employees, different break times, different process times, the number of machines, variants of parallel processes, transport times, different stategies for components. Based on the different settings and acquired responses, the engineers and students can determine the optimum production parameters.

References

- Lin, H., Fan, Y., & Newman, S. T. (2009). Manufacturing Process Analysis with Support of Workflow Modelling and Simulation. *International Journal of Production Research*, 47(7), 1773-1790.
- [2] Ayadi, M., Costa Affonso, R., Cheutet, V., Masmoudi, F., Riviere, A., & Haddar, M. (2013). Conceptual Model for Management of Digital Factory Simulation Information. *International Journal of Simulation Modelling*, 12(2), 107-119.
- [3] Debevec, M., Perme, T., & Noe, D. (2006). A Virtual Manufacturing System for Tool-Making Companies. *International Journal Automation Austria*, 14(1), 1-12.
- [4] Mavrikios, D., Papakostas, N., Mourtzis, D., & Chryssolouris, G. (2013). On Industrial Learning and Training for the Factories of the Future: A Conceptual, Cognitive and Technology Framework. *Journal of Intelligent Manufacturing*, 24(3), 473-485.
- [5] Weigert, G., Horn, S., & Werner, S. (2006). Optimization of Manufacturing Processes by Distributed Simulation. *International Journal of Production Research*, 44(18/19), 3677-3692.
- [6] Berlec, T., Kušar, J., Rihar, L., & Starbek, M. (2013). Selecting the Most Adaptable Work Equipment. *Izbi*-

ra Najbolj Prilagodljive Delovne Opreme, 59(6), 400 -408.

- [7] Debevec, M. (2010). *Modeling of Tools Handling in Manufacturing for Digital Environment*. (Doctoral dissertation), University of Ljubljana.
- [8] Debevec, M., Simic, M., & Herakovic, N. (2014). Virtual Factory as an Advanced Approach for Production Process Optimization. *International Journal* of Simulation Modelling, 13(1), 66-78.
- [9] Bangsow, S. (2010). Manufacturing Simulation with Plant Simulation and Simtalk: Usage and Programming with Examples and Solutions. Berlin: Springer.

Biographies

VUKICA JOVANOVIC is currently an assistant professor in the engineering technology department at Old Dominion University. Her research is focused on mechatronics, product identification, product lifecycle management, assembly systems, collaborative engineering, automation, and energy efficiency. She has had internships in engineering services, aerospace, and power generation industries. Dr. Jovanovic received her MEng (dipl.ing.) degree from the University of Novi Sad, Serbia, in robotics, mechatronics, and automation, and MSc (Magistar) degree in production systems design, both in the Department of Industrial Engineering. She received her PhD in mechanical engineering technology from Purdue University. Dr. Jovanovic may be reached at v2jovano@odu.edu

MIHAEL DEBEVEC is currently an assistant professor and chair of Manufacturing Technologies and Systems in the Faculty of Mechanical Engineering, University of Ljubljana. His main research and field of expertise is logistics of resources in the production process, modelling and simulation, low-cost automation using pneumatics (LCIA), and handling and assembly systems. He is responsible for implementation of several simulation models in industrybased projects. Dr. Debevec received his MEng (dipl.ing.) degree from the University of Ljubljana, Slovenia, in logistics of cutting tools in tool-making companies, and PhD in modeling of tool handling in manufacturing for the digital environment, both as chair of Manufacturing Technologies and Systems in the Faculty of Mechanical Engineering from the University of Ljubljana. Dr. Debevec may be reached at miha.debevec@fs.uni-lj.si

NIKO HERAKOVIC is currently an associate professor and chair of Manufacturing Technologies and Systems as well as head of the Laboratory for Handling, Assembly, and Pneumatics in the Faculty of Mechanical Engineering, University of Ljubljana. In recent years, he has been working on several basic and applied research and industrial projects related to production systems, computer vision, fluid power and mechatronics. His research interests include optimization of production systems with an emphasis on handling and assembly systems as well as logistics, high-dynamic and low-energy consumption fluid power piezo valves, digital hydraulics, simulation, robot vision, and robot applications. Dr. Herakovic received his bachelor's and master's degrees at the University of Ljubljana in 1988 and 1991, respectively; and his PhD at the RWTH Aachen, Germany, in 1995. Dr. Herakovic may be reached at <u>niko.herakovic@fs.uni-lj.si</u>

ALOK VERMA is Ray Ferrari Professor and director of the Lean Institute at Old Dominion University. He also serves as the director of the Automated Manufacturing Laboratory. Dr. Verma received his BS in aeronautical engineering from IIT Kanpur, and his MS in engineering mechanics, and PhD in mechanical engineering from ODU. Professor Verma is a licensed professional engineer in the state of Virginia, a certified manufacturing engineer and has certifications in lean manufacturing and Six Sigma. He has organized several international conferences as general chair, including ICAM-2006 and ICAM-1999, and also serves as associate editor for three international journals. He serves as the president of the International Society of Agile Manufacturing and as the chief editor of the International Journal of Agile Manufacturing. Dr. Verma may be reached at averma@odu.edu

MILETA TOMOVIC is currently a professor and the chair of the engineering technology department at Old Dominion University. Dr. Tomovic received his BS in mechanical engineering from the University of Belgrade, MS in mechanical engineering from MIT, and PhD in mechanical engineering from the University of Michigan. Prior to joining ODU, Dr. Tomovic had seventeen years' of teaching and research experience at Purdue University, with emphasis on development and delivery of manufacturing curriculum, conducting applied research, and engagement with Indiana industry. While at Purdue University, Dr. Tomovic served as W. C. Furnas Professor of Enterprise Excellence, University Faculty Scholar, director of the Digital Enterprise Center, and special assistant to the dean for advanced manufacturing. Dr. Tomovic may be reached at mtomovic@odu.edu