The University of Maine Digital Commons @UMaine

Forest Resources Faculty Scholarship

School of Forest Resources

3-25-2016

Public Access to Private Land: Research Summary

Jessica Leahy jessica.leahy@maine.edu

Follow this and additional works at: https://digitalcommons.library.umaine.edu/sfr_facpub
Part of the Forest Management Commons

Repository Citation

Leahy, J. 2016. "Public Access to Private Land: Research Summary." Presentation to the Maine Landowner Sportsmen Advisory Board to the Department of Inland Fisheries & Wildlife. Augusta, ME.

This Presentation is brought to you for free and open access by DigitalCommons@UMaine. It has been accepted for inclusion in Forest Resources Faculty Scholarship by an authorized administrator of DigitalCommons@UMaine. For more information, please contact um.library.technical.services@maine.edu.

Public Access to Private Land: Research Summary

Joseph E. Looby

Jessica E. Leahy University of Maine – School of Forest Resources March 25th, 2016



Key Questions

03

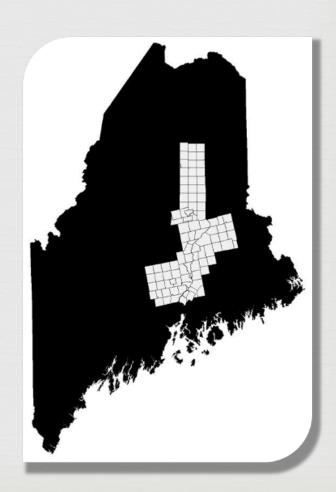
Is there a widespread problem?

If so, what are the problems?



Penobscot County (PC) Survey Research – 2007-08

- Sampling:
 - Family forests, industrial,& other owners by parcel
 - 2500 surveys, 750,000 acres
 - Selected based on tax info and available parcel-level GIS
- Response Rate & Size:
 - 51.72%, 853 unique private, individual landowners

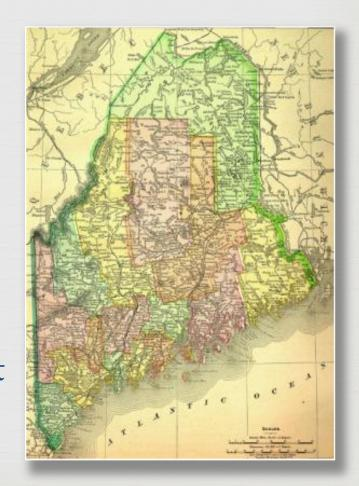


Focus Group (FG) Research – 2009-10

03


≈ 10 Focus Groups:

- 70 Landowners & 19 Other Stakeholders
- Remen, Farmington(2),
 Machias, Presque Isle, Wells
- Recreation interest groups, landowner and agricultural interest groups, & government agency representatives in Augusta



Statewide (S) Survey Research – 2010-11

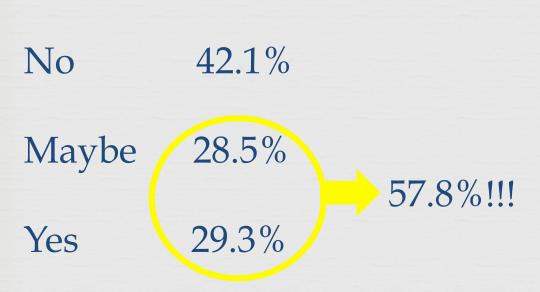
- Focused on policies & programs
- Organized towns & LURC
- ≈ 10-1,000 acres



03

R Yes.

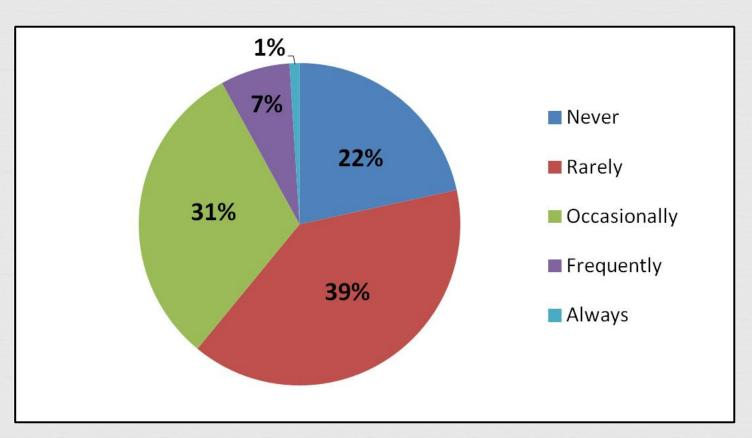
Do you plan to restrict or prohibit some types of recreation on your land in the future?





Frequency Public Participates in Recreation Activities that I do NOT Wish to Have





03

™ If so, what are the problems?

™ Many.

Problems

03

Severity			
	Not	Minor	Major/Moderate
Hunters ignoring signs	67.1	13.7	19.2
Litter from hunters	61.4	21.0	17.6
ATV riders ignoring signs	77.4	6.3	16.3
Vandalism from hunters	76.6	9.5	13.9
Loss of personal safety from hunters	65.0	21.6	13.4

Frequency			
	Not	Rarely	Always/Very
ATV riders ignoring signs	70.5	16.9	12.7
Litter from hunters	49.2	38.2	12.5
Illegal construction by ATV riders	80.1	12	7.8
Equipment/Bldg damage from ATV riders	76.8	15.5	7.7
Loss of personal safety from hunters	59.2	35.0	5.7

Problems Identified in Focus Groups

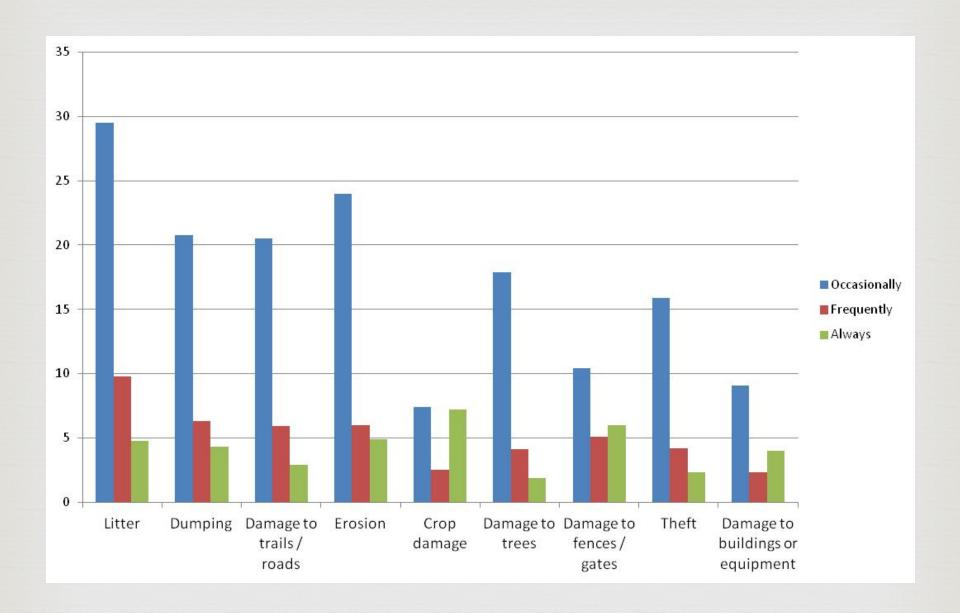
03

Rhysical Damages - Littering & dumping

Access Policies – Liability concerns

□ User Behaviors – Off-trail riding

Source: FG



CB

What are potential solutions?

Many good options. Some bad ideas.

First off...

03

- ™ The solutions depends on who you ask:
 - Landowners: Harsher fines for litter & dumping
 - S Former MLSAB: Annual clean-up day
 - Recreation Interest Groups: PSAs
 - Government: ATV training & PSAs
 - Landowner Interest Groups: Enhance state LR
 program

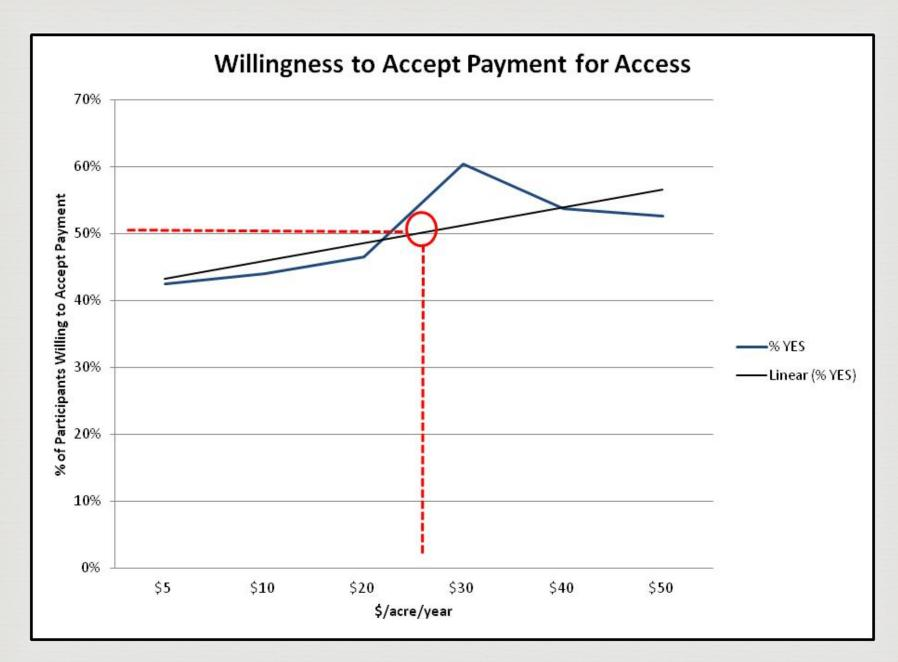
Source: FG

Second...

CB

We can breathe a sign of relief.

Raying landowners not an option.



The Importance of Respect

Feeling respected by recreationists is an important factor for me to allow access.

Agree to Strongly Agree From Away: 58%

Mainers: 78%

Liability Concerns

03

RI am familiar with Maine's landowner liability laws:

30.4% Somewhat or strongly agree

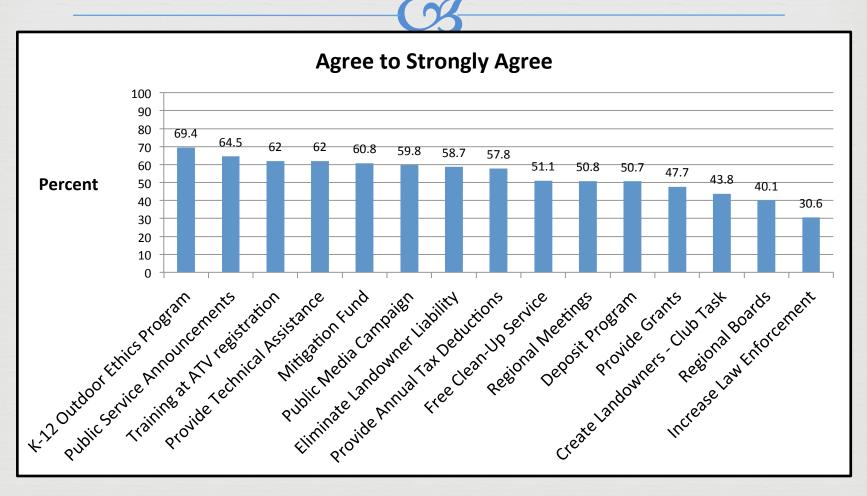
3 18.4% Somewhat or strongly disagree

The landowner liability law does <u>not</u> protect me sufficiently from recreationists using my land:

3 25.2% Somewhat or strongly agree

11.0% Somewhat or strongly disagree

Landowners Supportive of a Multi-Faceted Approach



Surprises!


03

1. Recreation activity-specific preferences and problems exist.





2. It's not the people from away who are posting.





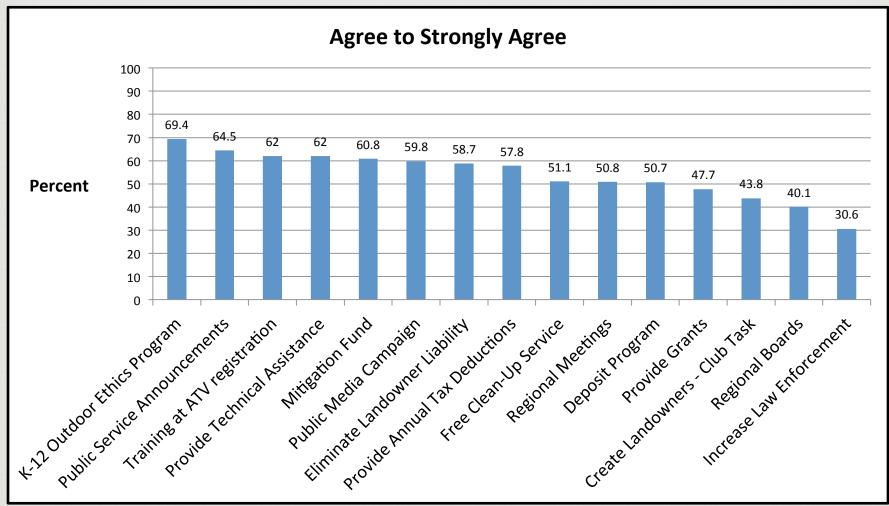
Surprises!

03

3. It pays to look closely for possible efficient & effective policies/programs.

Present Access	Future w/o Program	Future w/ Program	Policy-Maker Interest
Yes	No	Yes	Hìgh
No	No	Yes	High
Yes	No	No	Medium
No	Yes	Yes	Medium
Yes	Yes	Yes	Low
No	No	No	Low
No	Yes	No	
Yes	Yes	No	

Combine this graph with posting plans (see next slide)



Top Five Landowner Preferred Programs by Posting Plans



Yes

Planning to Post

- ATV Training
- K-12 Ethics
- Respect PSA
- Ethics Media Campaign
- No Liability w/ Fees

Maybe Planning to Post

- K-12 Ethics
- ATV Training
- No Liability w/ Fees
- Respect PSA
- Ethics MediaCampaign

Not Planning to Post

- K-12 Ethics
- Respect PSA
- No Liability w/ Fees
- Technical Assistance
- Tax Deduction

What about Land Users?







Land User Survey - 2013

CB

- Online survey using Qualtrics software
- - **4** Hunting
 - **S** Fishing
 - Snowmobiling
 - **CS** ATV
 - **Wildlife**
 - **Wildlife** Park
 - **S** News

Land User Survey - Methods

- Ropulation: 227,524 emails
- Rroportional, random selection of 4,000
- Removed duplicates
- Sent 3,936 email invitations
- Response rate:
 - 3 493 started (12.5%)
 - 399 answered at least one question (10.1%)
 - 300 completed entire survey (7.6%)

Who Responded?

- ≈ 70% working full-time, 18% retired
- **≈** 89% male
- **Education**
 - 3 15% HS or less,
 - 35% some college/associates (AA, AS)
 - 329% bachelors (BS, BA)
 - cs 21% grad degree (MS, PhD, JD, MD)

Who Responded?

03

Residency:

- 3 67% live in ME full time,
- 3 7% seasonal,
- 326% out-of-state

- 328% own >10 acres of land in ME
 - 62% of them live on their land

CB

Answer	Response	%
Increasing	232	58%
Decreasing	36	9%
Staying the same	45	11%
Not sure	86	22%
Total	399	100%

03

Answer	Response	0/0
Not enough	231	58%
Just right	72	18%
Too much	6	2%
Not sure	89	22%
Total	398	100%

03

Answer	Response	%
Yes	231	63%
No	110	30%
Not Sure	27	7%
Total	368	100%

03

Answer	Response	0/0
Not at all concerned	17	4%
Somewhat concerned	157	40%
Very concerned	146	37%
Extremely concerned	64	16%
Not sure	13	3%
Total	397	100%

CB

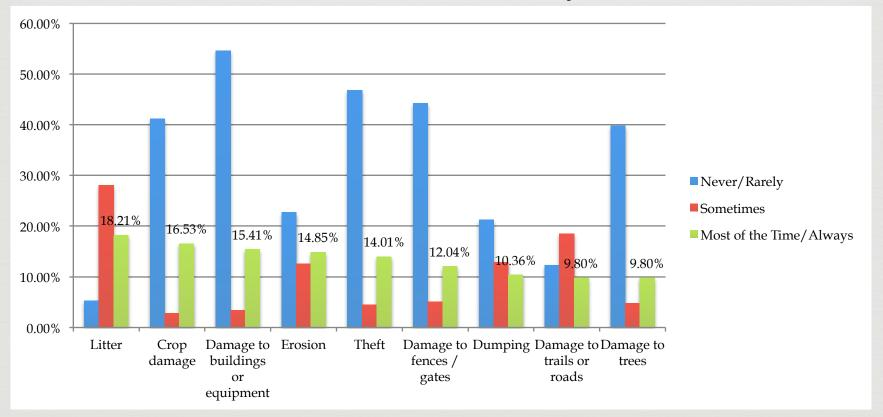
Answer	Response	0/0
A very limited amount (0-20%) is open to recreation users	98	25%
A limited amount (21-40%) is open to recreation users	88	22%
A moderate amount (41-60%) is open to recreation users	102	26%
A substantial amount (61-80%) is open to recreation users	40	10%
A very substantial amount (81-100%) is open to recreation users	18	5%
Not sure	53	13%
Total	399	100%

03

Answer	Response	0/0
Yes	288	78%
No	65	18%
Not Sure	15	4%
Total	368	100%

- ≈ 77% knew who owned the land
 - 33% residential landowner, 32% large landowner
 - 3 62% asked permission to use the land

03

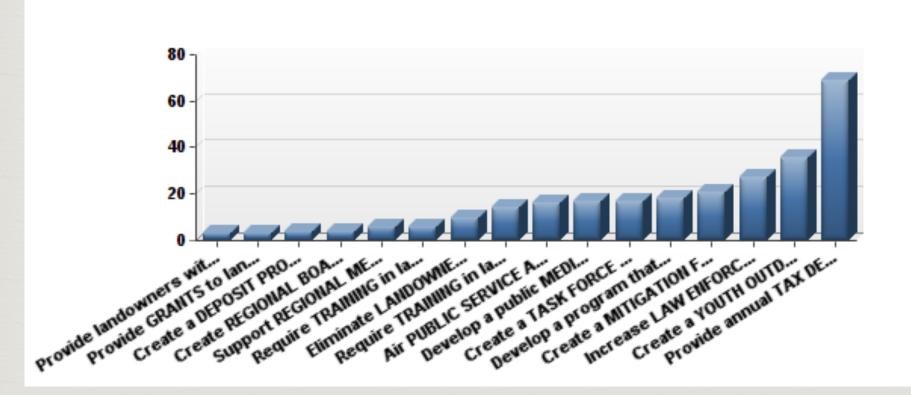


03

Who is causing the problems viewed similarly:

- **ATV** Riders
- CS Locals illegally dumping
- Teenagers

□ Top 3 policy preferences for tax deductions, youth-based programs, and law enforcement shared:



Recommendations

- - More joint action-oriented efforts
- Focus on issues corroborated on both sides
 Illegal dumping, ATV use, etc.
- - Think outside the box: apps, YouTube, after school options, reinvigorate safety programs

Questions?





jessica.leahy@maine.edu