University of Puget Sound Sound Ideas

All Faculty Scholarship

Faculty Scholarship

9-4-2012

Implications of the Dirac CP phase upon parametric resonance for sub-GeV neutrinos

David C. Latimer University of Puget Sound, dlatimer@pugetsound.edu

Edouard A. Hay Department of Physics, Reed College, Portland, Oregon 97202, USA

Follow this and additional works at: http://soundideas.pugetsound.edu/faculty_pubs

Citation

Hay, E.A, and D.C Latimer. "Implications of the Dirac Cp Phase Upon Parametric Resonance for Sub-Gev Neutrinos." Physical Review C - Nuclear Physics. 86.3 (2012). Print.

This Article is brought to you for free and open access by the Faculty Scholarship at Sound Ideas. It has been accepted for inclusion in All Faculty Scholarship by an authorized administrator of Sound Ideas. For more information, please contact soundideas@pugetsound.edu.

Implications of the Dirac *CP* phase upon parametric resonance for sub-GeV neutrinos

Edouard A. Hay and David C. Latimer

Department of Physics, Reed College, Portland, Oregon 97202, USA (Received 21 June 2012; revised manuscript received 6 August 2012; published 4 September 2012)

We perform an analytic and numerical study of parametric resonance in a three-neutrino framework for sub-GeV neutrinos which travel through a periodic density profile. Commensurate with the initial level of approximation, we develop a parametric resonance condition similar to the exact condition for two-neutrino systems. For a castle-wall density profile, the $v_e \rightarrow v_{\mu}$ oscillation probability is enhanced significantly and bounded by $\cos^2 \theta_{23}$. The *CP* phase δ enters into the oscillation probability as a phase shift. For several cases, we examine the interplay between the characteristics of the castle-wall profile and the *CP* phase and determine which profiles maximize the separation between oscillations with $\delta = 0, \pm \frac{\pi}{2}, \pi$. We also consider neutrinos which travel along a chord through the Earth, passing from the mantle to core and back to mantle again. Significant enhancement of the oscillation probability is seen even in the case in which the neutrino energy is far from the MSW resonant energies. At 500 GeV, the difference between oscillation probabilities with $\delta = 0$ and $\delta = \frac{\pi}{2}$ is maximized.

DOI: 10.1103/PhysRevC.86.035501

PACS number(s): 14.60.Pq

I. INTRODUCTION

The phenomenon of neutrino oscillations is a consequence of the fact that neutrino weak interaction states are superpositions of the mass eigenstates. Relevant to oscillation phenomenology are the neutrino mass-squared differences $\Delta_{jk} := m_j^2 - m_k^2$ and the Pontecorvo-Maki-Nakagawa-Sakata (PMNS) mixing matrix which we denote as U [1,2]. The mixing matrix can be parametrized in terms of three real mixing angles θ_{ik} , with j, k = 1, 2, 3 and j < k, and the Dirac *CP* phase δ . The overwhelming majority of neutrino oscillation data fits quite well within this standard threeneutrino framework; however, when considering a subclass of the experiments, one can often accurately understand this restricted data in a two-neutrino framework, requiring only a single mass-squared difference Δm^2 and mixing angle θ . Solar neutrino experiments and long baseline (LBL) reactor experiments can be approximately parameterized by Δ_{21} and θ_{12} , and atmospheric and some accelerator neutrino experiments likewise can be described with Δ_{32} and θ_{23} . The ability to separate the data as such speaks to the smallness of the mixing angle θ_{13} and the ratio of mass-squared differences $|\Delta_{21}/\Delta_{32}|.$

Analogies exist between neutrino oscillations and mechanical oscillations, and, in particular, mechanical oscillators can exhibit large amplitude oscillations when some of the oscillation parameters change periodically. This parametric resonance is particularly prominent when the parameters change at twice the natural frequency of oscillation. Examples of parametric resonance are pendula with vertically oscillating supports [3] and Faraday waves, surface instabilities created in a vertically oscillating container of fluid [4]. The possibility of parametrically enhanced neutrino oscillations was first noted in Refs. [5,6]; it was shown that if neutrinos travel through matter with a particular periodic density profile the oscillation probability can be considerably enhanced.

As neutrinos travel through matter, the mixing angles and mass-squared differences are effectively modified as described by the MSW effect [7,8]. Neutrinos which propagate long distances through matter of sufficient densities can incur

significant interactions which are diagonal in flavor, as the interactions are mediated by the charged and neutral currents of the weak interaction. Neutral current interactions are democratic among the flavors, leaving the oscillation probabilities unchanged; however, since ordinary matter consists of electrons, protons, and neutrons, charged current interactions affect only the electron (anti-)neutrinos, modifying the oscillation probability. The upshot is that the neutrino oscillation parameters effectively change in a periodic manner if the neutrinos travel through matter with a periodic density profile, leading to possibility of parametric enhancement.

Parametric resonance in neutrino oscillations has been studied extensively through both analytical and numerical means [5,6,9–22]. Given the small mass-squared differences of the neutrinos and the available energies from high flux sources, it is not possible to set up a tabletop experiment with the appropriate density profile so as to demonstrate parametric resonant oscillations; however, in Refs. [10,11], it was realized that the density profile of the Earth's interior might provide a suitable laboratory. Indeed, the Earth's density may be approximated as piecewise constant with two main regions—a mantle surrounding a denser core [23]. A periodic potential consisting of two piecewise constant regions of differing densities is often referred to as a "castle-wall" potential. Exact analytic solutions for two-neutrino oscillations through such castle-wall profiles exist and serve as a fundamental tool for understanding parametric enhancement for core-crossing trajectories [6,13,15]. Specific applications consider atmospheric neutrinos which travel through the Earth [14,18–22]. Relatively exhaustive semianalytic and numerical studies for neutrino oscillations in the Earth were done in Refs. [19,20], where resonance regions are shown to follow from generalized amplitude and phase conditions. For semianalytic treatments of three-neutrino oscillations, one typically reduces the problem to an effective two-neutrino system at varying levels of approximation. In this manner, one may incorporate the Dirac *CP* phase into the analysis, something not possible in a pure two-neutrino theory. This is what is done in Refs. [20,21], where the consequences of *CP* violation to the

oscillation probability is considered for neutrinos with energies in excess of 1 GeV traveling through the Earth; particular attention is paid to the interference between oscillations due to the Δ_{21} and Δ_{31} mass-squared differences.

We will examine, herein, the interplay between CPviolating effects and parametric resonance for sub-GeV neutrinos. Using approximations relevant for sub-GeV neutrinos and mantle/core densities, the three-neutrino system can be cast into an effective two-neutrino system via the so-called propagation basis [24]. We apply existing work on two-neutrino parametric resonance to a novel semianalytic study of sub-GeV neutrinos, including CP violation. At a level of approximation commensurate with that used to rotate to the propagation basis, we find a condition for parametric resonance similar to the two-neutrino case, and, on implementing this condition, we are able to assess the value of the $v_e \rightarrow v_\mu$ oscillation probability at the end of an integer number of periods of the matter potential. We show that $\mathcal{P}_{e\mu}$ is enhanced and bounded by $\cos^2 \theta_{23}$ here. Also, we are able to determine the characteristics of a castle-wall profile that will lead to maximum separation between $\mathcal{P}_{e\mu}$ curves employing different values of the CPphase $\delta = 0, \pm \frac{\pi}{2}, \pi$. We then turn briefly to the situation in which neutrinos do not travel through an integer number of periods as this is relevant for atmospheric neutrinos passing through the Earth. Again, we focus on parameters which implement parametric resonance and then look at oscillations with different values of the CP phase.

Our focus on sub-GeV neutrinos is motivated by previous work which has shown that for long baselines the $\nu_e \rightarrow$ v_{μ} oscillations driven by the solar mass-squared difference contain relatively sizable terms proportional to $\sin \theta_{13}$ which are CP odd [24–27]. As we enter an era of precision neutrino experiments, evidence for a nonzero value of θ_{13} mounts and with it the possibility of measuring the level of *CP* violation, if any, in the neutrino sector. Strict upper bounds on the magnitude of θ_{13} were initially established by the CHOOZ reactor experiment [28]; however, a recent reevaluation of the reactor neutrino flux [29] has somewhat relaxed this upper bound. Furthermore, hints of nonzero θ_{13} come from joint analyses of solar neutrino and KamLAND data [30-32]. Though statistically less significant, analyses of atmospheric neutrino experiments also favor a nonzero reactor mixing angle [33–35]. Accelerator $\nu_{\mu} \rightarrow \nu_{e}$ appearance experiments MINOS [36] and T2K [37] have both detected electron neutrinos above the expected background, further evidence for nonzero θ_{13} . A global analysis of this neutrino data, excluding recent reactor experiments, indicates a value of θ_{13} differing from zero by more than 3σ [38]. Perhaps most significant are the data from two reactor $\bar{\nu}_e$ disappearance experiments; both Daya Bay [39] and RENO [40] report nonzero values of $\sin^2 2\theta_{13}$ at the 5- σ level.

The ultrarelativistic limit of the evolution equation for a neutrino of energy E is

$$i\partial_t v = \frac{1}{2E} U \mathcal{M} U^{\dagger} v, \qquad (1)$$

where we define the matrix $\mathcal{M} = \text{diag}(0, \Delta_{21}, \Delta_{31})$. We employ the parametrization used in Ref. [24]

$$U = U_1(\theta_{23}) D_\delta U_2(\theta_{13}) U_3(\theta_{12}), \tag{2}$$

where $U_j(\theta)$ is a proper rotation by angle θ about the *j*-th axis and $D_{\delta} = \text{diag}(1, 1, e^{i\delta})$; this differs from, but is equivalent to, the standard parametrization found in Ref. [41].

When neutrinos travel through matter, the Hamiltonian accrues an effective potential due to the coherent forward scattering of the neutrinos on electrons, protons, and neutrons which comprise the matter [7,8]. We include this effective potential in the evolution equation

$$i\partial_t v = \left[\frac{1}{2E}U\mathcal{M}U^{\dagger} + \mathcal{V}(x)\right]v.$$
(3)

Neglecting the (irrelevant for oscillations) neutral current interaction, the operator $\mathcal{V}(x)$ exclusively acts on the electron flavor with a magnitude $V = \sqrt{2}G_F N_e(x)$, where G_F is the Fermi coupling constant and N_e is the electron number density. We note that for antineutrinos, we need to change the algebraic sign of this potential and the CP phase δ . We shall consider only neutrinos below.

For sub-GeV neutrinos traversing the Earth, matter effects are most easily addressed in the propagation basis developed in Ref. [24]. We will briefly review this derivation. As the $U_1(\theta_{23})$ portion of the mixing matrix commutes with \mathcal{V} , we may rewrite the evolution equation

$$i\partial_{t}\nu' = \left[\frac{1}{2E}U_{3}(\theta_{12})\mathcal{M}U_{3}(\theta_{12})^{\dagger} + U_{2}(\theta_{13})^{\dagger}\mathcal{V}U_{2}(\theta_{13})\right]\nu'(4)$$

with $\nu' = U_2(\theta_{13})^{\dagger} D_{\delta}^{\dagger} U_1(\theta_{23})^{\dagger} \nu$.

By conjugating the Hamiltonian in this basis via a locally defined $U_2(\theta)$, this new propagation basis can be approximately described by a Hamiltonian \tilde{H} which is block diagonal. This correction to θ_{13} is given by

$$\tan 2\theta = \frac{2\sin 2\theta_{13}EV}{\Delta_{31} - s_{12}^2\Delta_{21} - 2\cos 2\theta_{13}EV},$$
 (5)

where we use the shorthand $s_{12} := \sin \theta_{12}$. The density of the Earth's interior has an upper bound around 13 g/cm³ [23]; this results in a maximum effective potential $V \sim 5 \times 10^{-13}$ eV. As $\Delta_{31} \sim 2.4 \times 10^{-3}$ eV², the mass-squared difference is the dominant term in the denominator of Eq. (5); for $E \sim 1$ GeV, one has $\epsilon := 2EV/\Delta_{31} < 0.4$. For sub-GeV energies, one may approximate Eq. (5) as

$$\theta \simeq \frac{\sin 2\theta_{13} EV}{\Delta_{31}}.$$
 (6)

This correction results in a modified mixing angle

$$\hat{\theta}_{13} = \theta_{13} + \theta. \tag{7}$$

With this additional rotation, we define locally the propagation basis with $\tilde{\nu} = U_2(\theta)^{\dagger} \nu'$ and Hamiltonian \tilde{H}

$$\tilde{H} = \begin{pmatrix} H & 0\\ 0 & \Delta_{31}/2E + s_{13}^2 V \end{pmatrix},\tag{8}$$

where the block is given by

$$H = \frac{1}{2E} \begin{pmatrix} s_{12}^2 \Delta_{21} + c_{13}^2 2EV & s_{12}c_{12}\Delta_{21} \\ s_{12}c_{12}\Delta_{21} & c_{12}^2 \Delta_{21} \end{pmatrix}.$$
 (9)

Through the definition of ν' , we directly relate the propagation basis to the flavor basis via $\tilde{\nu} = \tilde{U}^{\dagger} \nu$ where

$$\tilde{U} = U_{1}(\theta_{23})D_{\delta}U_{2}(\tilde{\theta}_{13})$$

$$= \begin{pmatrix} \tilde{c}_{13} & 0 & \tilde{s}_{13} \\ -\tilde{s}_{13}s_{23}e^{i\delta} & c_{23} & \tilde{c}_{13}s_{23}e^{i\delta} \\ -\tilde{s}_{13}c_{23}e^{i\delta} & -s_{23} & \tilde{c}_{13}c_{23}e^{i\delta} \end{pmatrix}.$$
(10)
(11)

Thus, electron and muon neutrinos can be written in the local propagation basis as

$$\tilde{\nu}_e = \tilde{U}^{\dagger} \nu_e = \begin{pmatrix} \tilde{c}_{13} \\ 0 \\ \tilde{s}_{13} \end{pmatrix}, \quad \tilde{\nu}_\mu = \tilde{U}^{\dagger} \nu_\mu = \begin{pmatrix} -\tilde{s}_{13} s_{23} e^{-i\delta} \\ c_{23} \\ \tilde{c}_{13} s_{23} e^{-i\delta} \end{pmatrix}.$$
(12)

As the correction θ depends on the local density, we must consider its temporal (spatial) derivative in the evolution equation

$$\partial_t \tilde{\nu} = \partial_t [U_2(\theta)^{\dagger}] \nu' + U_2(\theta)^{\dagger} \partial_t \nu'.$$
(13)

Letting λ_2 be the generator of the rotation so $U_2(\theta) = e^{i\theta\lambda_2}$, we have

$$\partial_t U_2(\theta)^{\dagger} = -i\lambda_2 U_2(\theta)^{\dagger} \partial_t \theta. \tag{14}$$

Dropping insignificant terms, one may write the evolution equation in the propagation basis as

$$i\partial_t \tilde{\nu} = (\tilde{H} + \lambda_2 \partial_t \theta) \tilde{\nu}. \tag{15}$$

Considering only propagation through matter of constant density, the term $\partial_t \theta$ vanishes, and our evolution equation is

$$i\partial_t \tilde{\nu} = \tilde{H}\tilde{\nu}. \tag{16}$$

The block *H* in this Hamiltonian can be easily diagonalized in closed form with eigenvalues λ_{\pm} . Of dynamical relevance is the difference in these eigenvalues which yields the effective constant density mass-squared difference,

$$\Delta_{21}^{m} = \Delta_{21} \sqrt{\cos^2 2\theta_{12} (1 - E/E_R)^2 + \sin^2 2\theta_{12}},$$
 (17)

where we have defined the resonance energy to be

$$E_R = \frac{\Delta_{21} \cos 2\theta_{12}}{2V c_{13}^2}.$$
 (18)

Fixing the solar mixing angle $\theta_{12} = 0.58$, we find the resonance energy in the mantle of density 4.5 g/cm³ to be $E_R \sim 100$ MeV; in the core of density $\rho = 11.5$ g/cm³, the value is $E_R \sim 40$ MeV. The mixing angle which achieves this diagonalization satisfies

$$\sin 2\theta_{12}^m = \frac{\sin 2\theta_{12}}{\sqrt{\cos^2 2\theta_{12}(1 - E/E_R)^2 + \sin^2 2\theta_{12}}}.$$
 (19)

At resonant energy, the effective mixing angle in matter, θ_{12}^m , results in maximal mixing for these two neutrino states in the propagation basis; this is termed the MSW resonance.

Additionally, matter effects require an accommodation to the other mass-squared difference $\Delta_{31}^m = \Delta_{31} - 2E\lambda_-$, though this correction is dominated by the vacuum value of the mass-squared difference.

In the analytic work that follows, we will be primarily interested in the oscillatory region for the small mass-squared difference Δ_{21} . We will assume that the oscillations due to the two larger mass-squared differences cannot be resolved at the baselines of interest L; that is, we will take

$$\left\langle \sin^2 \left(\frac{\Delta_{31}L}{4E} \right) \right\rangle = \left\langle \sin^2 \left(\frac{\Delta_{32}L}{4E} \right) \right\rangle = \frac{1}{2}$$
(20)

$$\left\langle \sin\left(\frac{\Delta_{31}L}{4E}\right) \right\rangle = \left\langle \sin\left(\frac{\Delta_{32}L}{4E}\right) \right\rangle = 0.$$
 (21)

The upshot is that for sub-GeV neutrinos traveling through the Earth the propagation basis provides us with a densitydependent effective two-neutrino framework.

III. TWO FLAVOR PARAMETRIC RESONANCE

We will review parametric resonance within the context of a pure two-neutrino system, say, v_e and v_{μ} , and briefly rehash known results. This construction can be suitably adapted to describe parametric resonance in an effective two-neutrino framework for sub-GeV neutrinos traveling though matter of terrestrial densities. We will denote the lone mixing angle as θ and mass-squared difference Δ . An exact solution for two neutrinos traveling through a castle-wall potential was developed in Ref. [6] and expounded on in Ref. [13].

Following Ref. [15], we will review the exact solution for neutrinos traversing a *general* periodic potential and then specify to the castle-wall solution. Without loss of generality, one may choose the neutrino Hamiltonian to be traceless. If the two-neutrino Hamiltonian H is not traceless from the start, one may add to the Hamiltonian with impunity any multiple of the identity, in particular $-\frac{1}{2}$ tr(H)I; on solving for the time evolution of the system, such multiples result in an immeasurable overall phase. Thus, we may take the Hamiltonian to be of the form

$$H = \begin{bmatrix} -\alpha(x) & \beta(x) \\ \beta(x) & \alpha(x) \end{bmatrix},$$
 (22)

where the real functions $\alpha(x)$ and $\beta(x)$ may depend on position by virtue of their density dependence. If the Hamiltonian is expressed in the flavor basis, then these functions are

$$\alpha(x) = \frac{\Delta}{4E}\cos(2\theta) - \frac{1}{2}V(x), \qquad \beta = \frac{\Delta}{4E}\sin(2\theta).$$
(23)

Denoting the period of the Hamiltonian as *L*, we have H(x) = H(x + L).

As the Hamiltonian is Hermitian, the evolution of the system is unitary v(x) = U(x)v(0). Given this, we may use the Pauli matrices to write evolution through one period

$$\mathcal{U}(L) = Y - i\boldsymbol{\sigma} \cdot \boldsymbol{X}; \tag{24}$$

unitarity demands that the real quantities satisfy

$$Y^2 + |X|^2 = 1. (25)$$

This can be written in terms of a phase Φ ,

$$\mathcal{U}(L) = \exp[-i(\boldsymbol{\sigma} \cdot \hat{\boldsymbol{X}})\Phi]$$
(26)

with unit vector $\hat{\mathbf{X}} = X/|X|$ and

$$\cos \Phi = Y, \qquad \sin \Phi = |X|. \tag{27}$$

In this last formulation, it is quite easy to see that, after *k* periods, the evolution operator can be written as

$$\mathcal{U}(kL) = [\mathcal{U}(L)]^k = \exp[-i(\boldsymbol{\sigma} \cdot \hat{\boldsymbol{X}})k\Phi].$$
(28)

Thus, if the neutrino state is initially $v(0) = v_e = (1, 0)^T$, then after k periods the state of the system is

$$\nu(kL) = \begin{bmatrix} \cos(k\Phi) - i\hat{X}_3 \sin(k\Phi) \\ (\hat{X}_2 - i\hat{X}_1) \sin(k\Phi) \end{bmatrix}.$$
 (29)

As \hat{X} is a unit vector by definition, we can redefine the terms which involve \hat{X}_1 and \hat{X}_2 by introducing a phase γ

$$\hat{X}_1 + i\hat{X}_2 = e^{i\gamma}\sqrt{1 - \hat{X}_3^2},$$
(30)

so we may rewrite the neutrino at baseline kL as

$$\nu(kL) = \begin{bmatrix} \cos(k\Phi) - i\hat{X}_3 \sin(k\Phi) \\ -ie^{i\gamma}\sqrt{1 - \hat{X}_3^2}\sin(k\Phi) \end{bmatrix}.$$
 (31)

In this form, it is clear that a maximum oscillation $\nu_e \rightarrow \nu_{\mu}$ can be achieved if $\hat{X}_3 = 0$. This is the condition for parametric resonance for a general periodic Hamiltonian.

An analytical expression for \hat{X}_3 is hard to come by for a general density profile; however, a tractable solution does exist for the castle-wall potential [6,13,15]. Explicitly, the castle-wall potential is defined as the periodic piecewise-constant function given by

$$V(x) = \begin{cases} V_A & \text{for } 0 \leq x < L_A \\ V_B & \text{for } L_A \leq x < L_B \end{cases}$$
(32)

with the periodicity condition V(x + L) = V(x), where $L = L_A + L_B$.

Within one of the constant density regions, the effective mass-squared difference $\Delta_{A,B}$ and mixing angle $\theta_{A,B}$ in matter can be determined by diagonalizing the Hamiltonian as in Eqs. (17) and (19). The evolution operator through one period is composed of the constant density evolution operators $\mathcal{U}^{A,B}(x)$

$$\mathcal{U}(L) = \mathcal{U}^B(L_B)\mathcal{U}^A(L_A),\tag{33}$$

where the constant density operators can be expressed as

$$\mathcal{U}^{A}(L_{A}) = \begin{pmatrix} c_{A} + ic_{2\theta_{A}}s_{A} & -is_{2\theta_{A}}s_{A} \\ -is_{2\theta_{A}}s_{A} & c_{A} - ic_{2\theta_{A}}s_{A} \end{pmatrix}$$
(34)

with the dynamic terms defined to be $c_A = \cos \varphi_A$ and $s_A = \sin \varphi_A$, where $\varphi_A = \Delta_A L_A / 4E$. An analogous expression exists for $\mathcal{U}^B(L_B)$. Using the properties of Pauli matrices, one can express $\mathcal{U}(L)$ in the form of Eq. (24) [6,13] with

$$Y = c_A c_B - (s_{2\theta_A} s_{2\theta_B} + c_{2\theta_A} c_{2\theta_B}) s_A s_B$$
(35)

$$\mathbf{X} = \begin{pmatrix} s_A c_B s_{2\theta_A} + s_B c_A s_{2\theta_B} \\ (s_{2\theta_B} c_{2\theta_A} - s_{2\theta_A} c_{2\theta_B}) s_A s_B \\ -s_A c_B c_{2\theta_A} - s_B c_A c_{2\theta_B} \end{pmatrix}.$$
 (36)

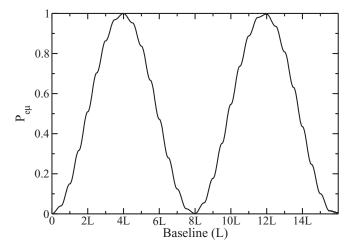


FIG. 1. Oscillation probability $\nu_e \rightarrow \nu_\mu$ through a castle-wall potential using the following input: $\theta = 0.1$, $\Delta = 7.6 \times 10^{-5} \text{ eV}^2$, E = 200 MeV, $\rho_A = 0 \text{ g/cm}^3$, $L_A = 3255 \text{ km}$, $\rho_B = 10 \text{ g/cm}^3$, $L_B = 3212 \text{ km}$.

Thus, the condition for parametric resonance in a castle-wall potential is

$$s_A c_B c_{2\theta_A} + s_B c_A c_{2\theta_B} = 0. \tag{37}$$

Parametric resonance can be achieved via the "halfwavelength condition" in which L_A and L_B are equal to an integer plus one-half (local) oscillation wavelengths; this amounts to $c_A = 0 = c_B$. Such a half-wavelength scenario is pictured in Fig. 1 with a vacuum mixing angle of $\theta = 0.1$. With this mixing angle, the maximum vacuum oscillation probability for v_{μ} appearance would be 0.04, yet after four periods of the castle-wall potential, the probability is unity. In general, the oscillation does not attain unity at the end of a period but, rather, at some point in between. For a profile satisfying the half-wavelength condition, one may determine from the definition of Φ , Eq. (27), and the expression for Y, Eq. (35), that the oscillation probability will be unity at the end of the kth period in the event that there exists an integer n such that

$$2k|\theta_A - \theta_B| = \left(n + \frac{1}{2}\right)\pi.$$
(38)

For the parameters used to generate Fig. 1, it just so happens that the above is approximately satisfied for k = 4, i.e., $8|\theta_A - \theta_B| = 3.49 \pi$.

More generally, the condition for parametric resonance can be satisfied whenever

$$\tan \varphi_B = -\frac{c_{2\theta_A}}{c_{2\theta_B}} \tan \varphi_A. \tag{39}$$

In Fig. 2, we demonstrate such a scenario. Of note in this example is the fact that the oscillation probability reaches unity roughly halfway between the fifth and sixth periods of the matter potential.

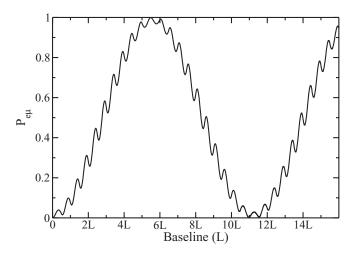


FIG. 2. Oscillation probability $\nu_e \rightarrow \nu_\mu$ through a castle-wall potential using the following input: $\theta = 0.1$, $\Delta = 7.6 \times 10^{-5} \text{ eV}^2$, E = 200 MeV, $\rho_A = 0 \text{ g/cm}^3$, $L_A = 4882 \text{ km}$, $\rho_B = 10 \text{ g/cm}^3$, and $L_B = 4819 \text{ km}$.

IV. THREE FLAVOR PARAMETRIC RESONANCE

Considering all three flavors, we can now study parametric resonance for sub-GeV neutrinos traveling through a castle-wall potential for densities less than 15 g/cm^3 . We saw above that for sub-GeV neutrinos the relevant oscillations can be cast, to a good approximation, in the form of two-neutrino oscillations after rotating to the propagation basis. As the rotation to the propagation basis is density dependent, we must use a transition matrix at the boundaries of the regions of constant density. In our analytic treatment, we will make use of this and further approximations; however, our numerical computations will model a full three-neutrino system sans approximation.

We consider the same castle-wall potential as in Eq. (32). Using the sub-GeV approximation, the neutrino state after one period is given by

$$\nu(L) = \tilde{U}_B e^{-i\tilde{H}_B L_B} U_2(\theta_B - \theta_A) e^{-i\tilde{H}_A L_A} \tilde{U}_A^{\dagger} \nu(0), \quad (40)$$

where $\tilde{U}_{A,B}$ is evaluated for the constant potential $V_{A,B}$ and $\theta_{A,B}$ represent the matter corrections to θ_{13} , Eq. (5), for $V_{A,B}$. To leading order in $\epsilon \theta_{13}$, the transition matrix between the two regions is

$$U_2(\theta_B - \theta_A) \approx \mathbb{I} + \frac{2\theta_{13}E(V_B - V_A)}{\Delta_{31}}\lambda_2.$$
 (41)

The evolution operator in the propagation basis within a constant density region is

$$\tilde{\mathcal{U}}^{A}(x) := e^{-i\tilde{H}_{A}x} = \begin{bmatrix} \tilde{\mathcal{U}}_{ee}(x) & \tilde{\mathcal{U}}_{e\mu}(x) & 0\\ \tilde{\mathcal{U}}_{\mu e}(x) & \tilde{\mathcal{U}}_{\mu\mu}(x) & 0\\ 0 & 0 & \tilde{\mathcal{U}}_{\tau\tau}(x) \end{bmatrix}; \quad (42)$$

we make an analogous definition for $\tilde{\mathcal{U}}^B(x) = e^{-i\tilde{H}_B x}$. After one period, the neutrino state is, to leading order,

$$\nu(L) = \tilde{U}_B \tilde{\mathcal{U}}(L) \tilde{U}_A^{\dagger} \nu(0) + \mathcal{O}(\theta_{13}\epsilon), \qquad (43)$$

where the leading-order contribution to the evolution operator is denoted by $\tilde{\mathcal{U}}(L) = \tilde{\mathcal{U}}^B(L_B)\tilde{\mathcal{U}}^A(L_A)$, consistent with Eq. (33). This is the dominant contribution to sub-GeV oscillations in the Earth, but we examine the $O(\epsilon \theta_{13})$ correction. Returning to the transition matrix, Eq. (41), we note

$$\tilde{\mathcal{U}}^{B}(L_{B})\lambda_{2}\tilde{\mathcal{U}}^{A}(L_{A}) = \begin{pmatrix} 0 & 0 & \tilde{\mathcal{U}}_{ee}^{B}\tilde{\mathcal{U}}_{\tau\tau}^{A} \\ 0 & 0 & \tilde{\mathcal{U}}_{\mu e}^{B}\tilde{\mathcal{U}}_{\tau\tau}^{A} \\ -\tilde{\mathcal{U}}_{\tau\tau}^{B}\tilde{\mathcal{U}}_{ee}^{A} & -\tilde{\mathcal{U}}_{\tau\tau}^{B}\tilde{\mathcal{U}}_{e\mu}^{A} & 0 \end{pmatrix}, \quad (44)$$

where $\tilde{\mathcal{U}}_{\alpha\beta}^{A} = \tilde{\mathcal{U}}_{\alpha\beta}^{A}(L_{A})$, and so on. Supposing $\nu(0) = \nu_{e}$, the probability of detecting ν_{μ} is

$$\mathcal{P}_{e\mu}(L) = |\tilde{s}_{13_B} s_{23} \tilde{c}_{13_A} e^{i\delta} \tilde{\mathcal{U}}_{ee}(L) - c_{23} \tilde{c}_{13_A} \tilde{\mathcal{U}}_{\mu e}(L)|^2 + \tilde{s}_{13_A}^2 \tilde{c}_{13_B}^2 s_{23}^2 + (\theta_B - \theta_A)^2 \tilde{c}_{13_B}^2 s_{23}^2 \tilde{c}_{13_A}^2 |\tilde{\mathcal{U}}_{ee}(L)|^2,$$
(45)

assuming the "atmospheric" oscillations average to zero $\langle \tilde{\mathcal{U}}_{\tau\tau} \rangle \sim 0$ and neglecting terms $\mathcal{O}(\theta_{13}^4)$. The term in the oscillation probability proportional to $(\theta_B - \theta_A)^2$ is the leading-order remnant from the transition matrix between the constant density regions, and its size is order $\mathcal{O}(\theta_{13}^2\epsilon^2)$. Neglecting this term will result in a discontinuity in the oscillation probability across the boundary between regions; however, the $\mathcal{O}(\epsilon^2)$ factor suppresses the significance of this discontinuity. We shall neglect this term in our semianalytic analysis; this amounts to setting the transition matrix to the identity.

With this simplification, the neutrino system in the propagation basis effectively consists of two states as the evolution of the \tilde{v}_{τ} state decouples. The analysis of two-neutrino parametric resonance can be carried over wholesale with one adjustment for the effective potential in the propagation basis, namely, $V_{A,B} \mapsto \tilde{c}_{13_{A,B}}^2 V_{A,B}$. Given this, if one begins with an initial state $v(0) = v_e$, then the neutrino state in the propagation basis at x = kL is

$$\tilde{\nu}(kL) = \begin{pmatrix} \tilde{c}_{13_A}[\cos(k\Phi) - i\hat{X}_3\sin(k\Phi)] \\ \tilde{c}_{13_A}[-ie^{i\gamma}\sqrt{1 - \hat{X}_3^2}\sin(k\Phi)] \\ \tilde{s}_{13_A}\tilde{\mathcal{U}}_{\tau\tau}(kL) \end{pmatrix}.$$
(46)

The probability for a v_{μ} detection after k periods is

$$\mathcal{P}_{e\mu}(kL) = \tilde{c}_{13_A}^2 \left| \tilde{s}_{13_B} s_{23} [\cos(k\Phi) - i\hat{X}_3 \sin(k\Phi)] \right. \\ \left. + ie^{i(\gamma - \delta)} c_{23} \sqrt{1 - \hat{X}_3^2} \sin(k\Phi) \right|^2 \\ \left. + \tilde{c}_{13_B}^2 \tilde{s}_{13_A}^2 s_{23}^2.$$
(47)

This expression for the oscillation probability is considerably more complicated than its purely two-neutrino analog. In particular, for arbitrary vacuum mixing angles and mass-squared differences, it is clear that the appearance oscillation probability $v_e \rightarrow v_{\mu}$ cannot generally become unity via parametric resonance. This is no surprise, given the additional v_{τ} oscillation channel. Still, the question remains as to how a particular matter profile might maximally enhance the oscillation through parametric resonance. To develop a parametric resonance condition, it is best to examine the oscillation probability to leading order in θ_{13}

$$\mathcal{P}_{e\mu}(kL) = \sin^2(k\Phi)c_{23}^2 \left(1 - \hat{X}_3^2\right) \left[1 - \frac{2\theta_{13}s_{23}\cos(\gamma - \delta)\hat{X}_3}{c_{23}\sqrt{1 - \hat{X}_3^2}}\right] - 2\sin(k\Phi)\cos(k\Phi)\theta_{13}s_{23}c_{23}\sin(\gamma - \delta)\sqrt{1 - \hat{X}_3^2} + \mathcal{O}(\theta_{13}^2).$$
(48)

Overall, all terms in Eq. (48) are modulated by (at least) one factor of $\sqrt{1 - \hat{X}_3^2}$, so the condition for parametric resonance will be a perturbation of the purely two-neutrino condition, $\hat{X}_3 = 0$. In fact, one can show that the value of \hat{X}_3 which maximizes $\mathcal{P}_{e\mu}$ is of order $\mathcal{O}(\theta_{13})$. The term in Eq. (48) which is linear in \hat{X}_3 also has an explicit factor of θ_{13} . As our approximation is valid only up to $\mathcal{O}(\theta_{13})$, we must, for consistency's sake, effectively adopt the purely two-neutrino condition for parametric resonance, $\hat{X}_3 = 0$. Combining the remaining terms, we find, consistent to our level of approximation, the oscillation probability to be

$$\mathcal{P}_{e\mu}(kL) = c_{23}^2 \sin^2[k\Phi + \psi]$$
 (49)

with $\psi = -\theta_{13} \tan \theta_{23} \sin(\gamma - \delta)$ when $\hat{X}_3 = 0$. Near the boundary of an integer number of periods, we see that the oscillation probability is bounded by c_{23}^2 rather than the unit bound in the purely two-neutrino framework. Also, terms linear in θ_{13} which are *CP* odd, enter only as a phase shift in the oscillation probability.

In this three-neutrino system, the bound of c_{23}^2 in Eq. (49) arises from the projection to the propagation basis which permitted the use of the two-neutrino analysis. If we work within the effective two-neutrino picture in the propagation basis, then the amplitude of the oscillation probability is $\sin^2 2\theta_{12}$; as with the two neutrino case, parametric resonance allows one to saturate the transition probability at unity. Returning to the flavor basis, we then expect the probability to saturate at c_{23}^2 . It is useful to compare Eq. (49) with the oscillation probability for sub-GeV neutrinos in matter of constant density. Referring to Ref. [27], let us only consider the $v_e \rightarrow v_{\mu}$ oscillation probability for the situation in which *CP* is maximally violated with $\delta = \frac{\pi}{2}$; for other values of δ , similar arguments hold. To leading order in θ_{13} , we have

$$\mathcal{P}_{e\mu_{\delta=\frac{\pi}{2}}} \approx \sin^2 2\theta_{12} c_{23}^2 \sin^2 \left(\frac{\Delta_{21}^m L}{4E} + \phi\right) \tag{50}$$

with the phase $\phi \approx -\theta_{13} \tan \theta_{23} / \sin 2\theta_{12}$. Via parametric resonance we can saturate the $\sin^2 2\theta_{12}$ bound; sending $\sin^2 2\theta_{12} \mapsto 1$, we find an expression similar to Eq. (49).

In Fig. 3, we compare the approximate analytic treatment for neutrinos traveling through a castle-wall potential with exact numerical results. Realistic values of the mixing angles, mass-squared differences, and densities have been chosen so as to satisfy the half-wavelength condition. The parameters which are germane to our approximations have the values $\theta_{13} = 0.15$ and $\epsilon := 2EV_B/\Delta_{31} = 0.07$. In the figure, we plot as the solid (black) curve the effective two-neutrino approximation in which we take as the identity the transition matrix between boundary layers. This curve is superimposed on the results of an exact three-neutrino computation, plotted as the dashed

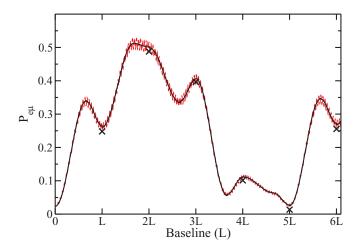


FIG. 3. (Color online) Oscillation probability $\nu_e \rightarrow \nu_\mu$ through a castle-wall potential using the following parameters: $\theta_{12} = 0.58$, $\theta_{13} = 0.15$, $\theta_{23} = 0.785$, $\delta = 0$, $\Delta_{21} = 7.6 \times 10^{-5} \text{ eV}^2$, $\Delta_{31} = 2.4 \times 10^{-3} \text{ eV}^2$, E = 200 MeV, $\rho_A = 4.5 \text{ g/cm}^3$, $L_A = 3161 \text{ km}$, $\rho_B = 11.5 \text{ g/cm}^3$, and $L_B = 1597 \text{ km}$. The dashed (red) curve uses the exact three-neutrino framework, averaging over the Δ_{31} oscillations. The solid (black) curve employs the effective two-neutrino approximation in which the transition matrix between regions A and B is taken to be the identity. The cross, \mathbf{x} , represents the value of Eq. (49) at points kL.

(red) curve. For the three-neutrino curve, we average over the Δ_{31} oscillations so as to mimic a detector's finite energy resolution; remnants of these oscillations appear as the higher frequency wiggles in the curve. The effective two-neutrino approximation accurately captures the oscillations driven by the Δ_{21} mass-squared difference. There is a slight discontinuity in the solid curve at the boundary between regions *A* and *B*; however, it is not too severe as the product $\epsilon \theta_{13}$ is rather small. Finally, keeping only terms linear in θ_{13} , we were able to determine the oscillation probability after an integer number of periods, Eq. (49). In the figure, we plot the value of Eq. (49) using the cross, \mathbf{x} . This agrees rather well with the other two curves though it does have a systematically lower value than the more exact treatments; we trace this to a positive term of order $\mathcal{O}(\theta_{13}^2)$ that has been neglected.

In Fig. 4, we implement parametric resonance, $\hat{X}_3 = 0$, via the half-wavelength condition, a three-neutrino analog to Fig. 1. For the neutrino oscillation parameters, we use the best fit values from the global analysis of oscillation data in Ref. [38], save θ_{13} . In order to accentuate the effects of this mixing angle, we set $\theta_{13} = 0.3$ which is roughly 10- σ larger than its best fit value [38]. For this matter profile, the oscillation phase for a single period is $\Phi = 2.49$, and the half-wavelength condition forces $\hat{X}_2 = 1$ so $\gamma = \frac{\pi}{2}$. With maximal mixing for θ_{23} , the phase offset for the oscillations is $\psi = -0.3 \cos \delta$. Despite the fact that this is relatively small, $|\psi| \leq 0.3$, the phase can have a large impact as to where the (absolute) maximum oscillation probability occurs, since Eq. (49) is a function of a discrete number of periods kL. For four different values of δ , we see widely varied traces for \mathcal{P}_{eu} . The solid (black) curve plots the oscillation probability for the *CP*-conserving case of $\delta = 0$. Focusing only on the

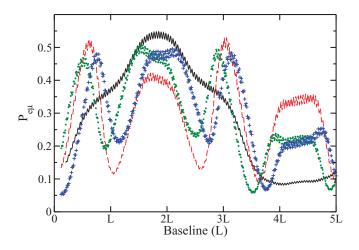


FIG. 4. (Color online) Oscillation probability $\nu_e \rightarrow \nu_\mu$ through a castle-wall potential using the following common input: $\theta_{12} =$ 0.58, $\theta_{13} = 0.3$, $\theta_{23} = 0.785$, $\Delta_{21} = 7.6 \times 10^{-5} \text{ eV}^2$, $\Delta_{31} = 2.4 \times 10^{-3} \text{ eV}^2$, E = 200 MeV, $\rho_A = 4.5 \text{ g/cm}^3$, $L_A = 3239 \text{ km}$, $\rho_B =$ 11.5 g/cm³, and $L_B = 1707 \text{ km}$. The solid (black) curve has $\delta = 0$; the dashed (red) curve has $\delta = \pi$; the dotted (green) curve has $\delta = \frac{\pi}{2}$; and the + (blue) curve has $\delta = \frac{3\pi}{2}$. The Δ_{31} oscillations are averaged over.

curves at points kL, this curve attains is maximum value near $x \approx 2L$, as $2\Phi + \psi \approx 1.5\pi$. As a contrast, the dashed (red) curve also plots *CP*-conserving oscillations, but with $\delta = \pi$. Relative to the first case, the sign of ψ changes, and we find the maximum value of $\mathcal{P}_{e\mu}$ is attained for $x \approx 3L$ given that $3\Phi + \psi \approx 2.5\pi$. We also plot two cases of maximal *CP* violation. The dotted (green) curve has $\delta = \frac{\pi}{2}$, and the + (blue) curve has $\delta = \frac{3\pi}{2}$. As $\psi = 0$ for both of these cases, they both intersect for integer multiples of the period. Also, at these points, the oscillation probability takes a value intermediate of the two *CP*-conserving cases.

More notable, perhaps, is the separation between the *CP*-violating and *CP*-conserving curves at the end of each period. For a general matter profile, the difference between the *CP*-conserving curves, i.e., $\delta = 0$ and $\delta = \pi$ (or, equivalently, $\pm \theta_{13}$) at the point *kL* is

$$\mathcal{P}_{e\mu_{\delta=0}} - \mathcal{P}_{e\mu_{\delta=\pi}} \approx -\theta_{13} \sin 2\theta_{23} \sin \gamma \sin 2k\Phi.$$
 (51)

The maximum separation between the two curves occurs when $k\Phi = n\frac{\pi}{2} + \frac{\pi}{4}$ for some integer *n* and $\gamma = \frac{\pi}{2}, \frac{3\pi}{2}$

$$|\mathcal{P}_{e\mu_{\delta=0}} - \mathcal{P}_{e\mu_{\delta=\pi}}| \leqslant |\theta_{13}\sin 2\theta_{23}|.$$
(52)

These conditions can be trivially satisfied with the halfwavelength condition. Incidentally, for sub-GeV neutrinos propagating through a constant density region in the Earth's mantle or core, it was shown in Ref. [42] that

$$|\mathcal{P}_{e\mu_{\delta=0}} - \mathcal{P}_{e\mu_{\delta=\pi}}| \leqslant |\theta_{13}\sin 2\theta_{23}\sin 4\theta_{12}^{m}|.$$
(53)

For a mantle density of $\rho = 4.5 \text{ g/cm}^3$, the difference between the oscillation probabilities in constant density matter for $\pm \theta_{13}$ is suppressed by a factor of $|\sin 4\theta_{12}^m| = 0.75$ relative to the castle-wall profile, whereas for a density of 11.5 g/cm³, the suppression is a factor of 0.84. The separation between the maximal *CP*-violating case $\delta = \frac{\pi}{2}$ and the *CP*-conserving case $\delta = 0$ at the end of the *k*th period is

$$\mathcal{P}_{e\mu_{\delta=0}} - \mathcal{P}_{e\mu_{\delta=\frac{\pi}{2}}} \approx -\frac{1}{2}\theta_{13}\sin 2\theta_{23}(\sin\gamma + \cos\gamma)\sin 2k\Phi.$$
(54)

The maximum separation between these two curves occurs whenever $k\Phi = \frac{n\pi}{2} + \frac{\pi}{4}$ and $\gamma = \frac{\pi}{4}, \frac{5\pi}{4}$; this separation is

$$\left|\mathcal{P}_{e\mu_{\delta=0}} - \mathcal{P}_{e\mu_{\delta=\frac{\pi}{2}}}\right| \leqslant \frac{1}{\sqrt{2}} |\theta_{13} \sin 2\theta_{23}|.$$
 (55)

Unlike the separation between the $\delta = 0, \pi$ curves, the implementation of these constraints is nontrivial. For k = 1, the requirement for Φ implies $\frac{1}{2} = \sin^2 \Phi = |\mathbf{X}|^2$. With $\hat{X}_3 = 0$ and the requirement on γ , these constraints translate into $X_1^2 = \frac{1}{4} = X_2^2$. For fixed vacuum values of the mixing angle θ_{12} and mass-squared difference Δ_{21} , there are five remaining free parameters for a general castle-wall profile: the neutrino energy and the density and length of the two regions in the castle wall. With the three constraints on the values of X_i , this leaves two free parameters, say, the two densities; however, for general values of the two densities, applying these constraints can result in a complex value for the neutrino energy. Depending on the value of θ_{12} , the densities ρ_A and ρ_B must sufficiently differ in order for the constraints to result in a real value for E. In Fig. 5, we show an example of these constraints which maximizes the separation between the $\delta = 0$ (black) solid and $\delta = \frac{\pi}{2}$ (green) dotted curves at the end of each odd period. The parameters which we employ to produce these curves results in the phase values $\Phi = 3\pi/4$ and $\gamma = \pi/4$. If one knew the values of all the neutrino oscillation parameters, save the *CP* phase, this castle wall would could resolve $\delta = 0$ and $\delta = \frac{\pi}{2}$, but a degeneracy in the parameter space would remain if measurements were made only at the boundaries because the $\delta = 0, \frac{3\pi}{2}$ curves intersect as do the $\delta = \frac{\pi}{2}, \pi$ curves.

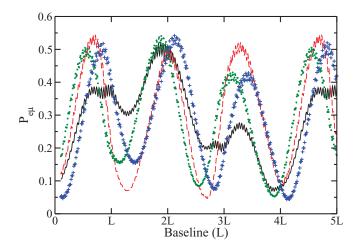


FIG. 5. (Color online) Oscillation probability $\nu_e \rightarrow \nu_\mu$ through a castle-wall potential using the same oscillation parameters as in Fig. 4 but with E = 200 MeV, $\rho_A = 3.8 \text{ g/cm}^3$, $L_A = 4024 \text{ km}$, $\rho_B = 11.5 \text{ g/cm}^3$, and $L_B = 924 \text{ km}$. The curves are as in Fig. 4.

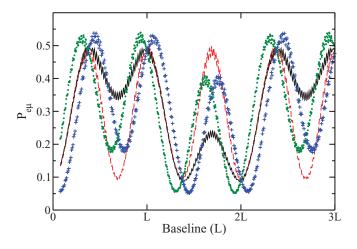


FIG. 6. (Color online) Oscillation probability $\nu_e \rightarrow \nu_\mu$ through a castle-wall potential using the same parameters as Fig. 4 but with E = 98.5 MeV, $L_A = 1749$ km, and $L_B = 2896$ km.

As an aside, we comment on one additional case of parametric resonance which carries the phase condition $\gamma = 0, \pi$; as in the previous example, this extra condition places severe restrictions on the baseline and neutrino energies. From the definition of the phase γ in Eq. (30), it is clear that \hat{X}_2 must vanish when $\gamma = 0, \pi$. Thus, along with the condition for parametric resonance, one requires $\hat{X}_1 = 1$. To satisfy all of these requirements, in one region, say region *A*, the width of the region L_A must be an integer number of wavelengths so that $s_A = 0$. In the other region, the width of the region L_B must be an integer-plus-one-half wavelengths so $c_B = 0, and$ the energy of the neutrinos must be at the MSW resonance in region *B* so $c_{2\theta_B} = 0$. In spirit, these criteria do not reflect true parametric resonance; rather, this is essentially a manifestation of the MSW resonance. Neutrinos which travel an integer

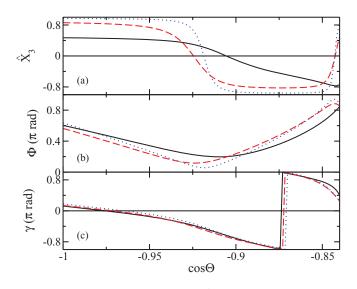


FIG. 7. (Color online) We plot (a) \hat{X}_3 , (b) Φ , and (c) γ versus the cosine of the zenith angle for neutrinos traveling along a chord through the Earth. For the solid (black) curves, the neutrino energy is 200 MeV; for the dashed (red) curves, 400 MeV; for the dotted (blue) curves, 800 MeV.

number of wavelengths through region A will exit the region in essentially the same state as they entered the region; then, in region B, we have explicitly required the energy to be at the MSW resonant value. Turning to Φ , the conditions require $\Phi = \frac{\pi}{2}, \frac{3\pi}{2}$ so it is not possible to simultaneously satiffy $\gamma = 0, \pi$ and $k\Phi = \frac{m\pi}{2} + \frac{\pi}{4}$; thus, the curves for all values of δ will intersect at the boundary between periods. In Fig. 6, we implement this scenario. The neutrino energy is chosen to match the MSW resonance of region A, and L_A is one-half wavelength in size. For the next region, L_B is chosen to be a full wavelength in size. For the different values of the *CP* phase, we see that the oscillation probability is the same value but that the curves are quite distinguishable in the interior of region B.

V. DISCUSSION

For neutrino energies on the order of ≤ 1 GeV, the wavelength of vacuum neutrino oscillations associated with the mass-squared difference Δ_{21} is 3×10^4 km. Given this scale, a closed laboratory demonstration of parametric resonance is not feasible. The only recourse is to use the Earth's mantle-core-mantle transition to induce the resonance. Unfortunately, this means that the neutrinos can only travel through fewer than two periods of a castle-wall potential; however, sub-GeV atmospheric neutrinos can still undergo significant enhancement due to parametric resonance [10–13].

We model the Earth as a constant density core of radius $R_c = 3485$ km and density $\rho_c = 11.5$ g/cm³ surrounded by a constant density mantle with $\rho_m = 4.5$ g/cm³. The path of a neutrino, a chord through the Earth's interior, can be parametrized via the zenith angle Θ . Neutrinos which traverse the entire diameter of the Earth would have $\Theta = \pi$ and, thus, $\cos \Theta = -1$. For this trajectory, the amount of the mantle seen by the neutrino before entering the core is $L_m = R_e - R_c = 2886$ km where the radius of the Earth is $R_e = 6371$ km, and the neutrino traverses a path through the core of length $L_c = 2R_c = 6970$ km. As Θ decreases, the mantle path length increases while the core path length decreases; generally, one has

$$L_m = -R_e \cos\Theta - \sqrt{R_c^2 - (R_e \sin\Theta)^2}, \qquad (56)$$

$$L_c = 2\sqrt{R_c^2 - (R_e \sin \Theta)^2}.$$
(57)

At the zenith angle Θ_{crit} , the neutrino's trajectory is tangential to the core; this occurs when $\sin \Theta_{\text{crit}} = R_c/R_e$; i.e., $\Theta_{\text{crit}} = 2.56$, or $\cos \Theta_{\text{crit}} = -0.84$.

From these path lengths, we can compute the relevant data for parametric resonance as a function of Θ . In Fig. 7, we plot \hat{X}_3 , Φ , and γ , respectively, for select neutrino energies from 200 to 800 MeV. From Fig. 7(a), we see that the condition for parametric resonance is satisfied in this energy range for chords with zenith angles such that $-0.93 \leq \cos \Theta \leq -0.9$; this is consistent with the neutrino oscillograms in Refs. [20,21]. The parametric resonance is reflected in the enhancement of the $\nu_e \rightarrow \nu_{\mu}$ oscillation probability that would be seen at a detector located at the end of the chord after the neutrino has traveled a total distance of $2L_m + L_c$. In Fig. 8, this enhancement is

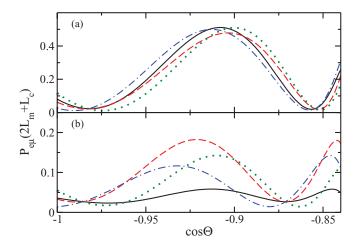


FIG. 8. (Color online) The oscillation probability $\mathcal{P}_{e\mu}$ for a neutrino which has traveled along a chord through the Earth with zenith angle Θ for energies (a) 200 MeV and (b) 800 MeV. The solid (black) curves have $\delta = 0$; the dashed (red) curves have $\delta = \pi$; the dotted (green) curves have $\delta = \frac{\pi}{2}$; the dot-dashed (blue) curves have $\delta = \frac{3\pi}{2}$.

apparent as we plot, as a function of $\cos \Theta$, the detector value of $\mathcal{P}_{e\mu}$ for 200 and 800 MeV neutrinos for various values of the *CP* phase δ . The average location of the peak values of $\mathcal{P}_{e\mu}$ for the different values of δ corresponds to the zenith angle at which $\hat{X}_3 = 0$. Though the overall amplitude of the 800 MeV curves are suppressed because the energy is far from the MSW resonance, it is noteworthy that there is a large separation between the peak values of the oscillation probability for different values of δ .

To explore this point further, we plot in Figs. 9 and 10 the $v_e \rightarrow v_{\mu}$ oscillation probability for the 200- and 800-MeV neutrinos for paths along the chords which correspond to parametric resonance, $\cos \Theta = -0.905$ and -0.919, respectively. As the terminus of the neutrino's path through the Earth is not an integer number of periods, we cannot use Eq. (49) to

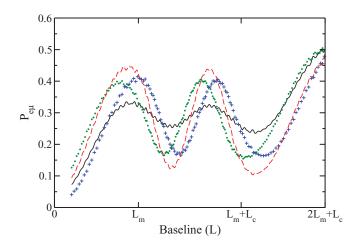


FIG. 9. (Color online) Oscillation probability $v_e \rightarrow v_{\mu}$ for a chord through the Earth with $\cos \Theta = -0.905$, which corresponds to $L_m = 3576$ km and $L_c = 4376$ km. The various curves correspond to different values of the *CP* phase δ as in Fig. 4.

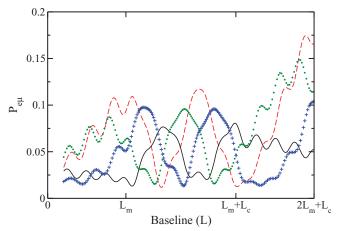


FIG. 10. (Color online) Oscillation probability $v_e \rightarrow v_{\mu}$ for a chord through the Earth with $\cos \Theta = -0.919$, which corresponds to $L_m = 3438$ km and $L_c = 4834$ km. The various curves correspond to different values of the *CP* phase δ as in Fig. 4.

ascertain $\mathcal{P}_{e\mu}$ here. At best, the previous analysis only informs our knowledge of the state as the neutrino leaves the core at $L = L_m + L_c$; from Eq. (46), the state, in the propagation basis, is

$$\tilde{\nu}(L) \approx \begin{pmatrix} \cos \Phi \\ -ie^{i\gamma} \sin \Phi \\ \theta_{13} \tilde{\mathcal{U}}_{\tau\tau}(L) \end{pmatrix},$$
(58)

where the phases Φ and γ can be read off of the plots in Fig. 7. For the remaining bit of the path through the mantle, one can simply operate on this state with a constant density evolution operator $\tilde{U}^A(L_m)$, Eq. (42), to determine the state at the end of the chord.

Though the curves in Figs. 9 and 10 differ a bit, they can be understood within the same framework as both systems approximately satisfy the half-wavelength condition with $\sin \varphi_m = 1 = \sin \varphi_c$. A consequence of the half-wavelength is the fact that the phase γ takes the value $\pm \frac{\pi}{2}$. For both the 200- and 800-MeV trajectories, this phase is actually $\gamma \simeq -0.4\pi$; however, we will assume $\gamma = -\pi/2$. Given this, we deduce from Eq. (36) that $\sin \Phi = \sin(2\theta_c - 2\theta_m)$. With this simplification along with the assumption for γ , we find that for the half-wavelength condition the oscillation probability at the end of the neutrino's trajectory is

$$\mathcal{P}_{e\mu}(2L_m + L_c) \approx c_{23}^2 \sin^2(4\theta_m - 2\theta_c) + \theta_{13}s_{23}c_{23}c_\delta \sin(8\theta_m - 4\theta_c).$$
(59)

As 800 MeV is roughly 8 times the MSW resonance energy in the mantle, the overall amplitude of these oscillations is suppressed relative to the 200-MeV case. So far as the half-wavelength condition is satisfied, the *CP* phase only enters in the second term of the right-hand side of the previous equation. As it enters only as $\cos \delta$, there will be no difference between curves with $\delta = \frac{\pi}{2}, \frac{3\pi}{2}$. The difference between the *CP*-conserving and maximally violating cases is given by

$$\mathcal{P}_{e\mu_{\delta=0}} - \mathcal{P}_{e\mu_{\delta=\frac{\pi}{2}}} \approx \theta_{13} s_{23} c_{23} \sin(8\theta_m - 4\theta_c). \tag{60}$$

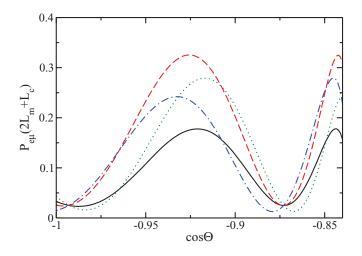


FIG. 11. (Color online) The oscillation probability $\mathcal{P}_{e\mu}$ for a neutrino which has traveled along a chord through the Earth with zenith angle Θ averaged over a flat neutrino spectrum from 400 to 600 MeV. The various curves correspond to different values of the *CP* phase δ as in Fig. 8.

For a particular matter profile, the size of this difference is controlled by the factor involving the effective θ_{12} mixing angles in the mantle and core. For the 200-MeV case, one has $\sin(8\theta_m - 4\theta_c) \approx 0.31$, and for the 800-MeV neutrinos, this is $\sin(8\theta_m - 4\theta_c) \approx -0.81$. This accounts for the large separation between the curves in Fig. 10, relative to the 200-MeV case. In terms of maximizing this difference, $|\sin(8\theta_m - 4\theta_c)| = 1$ for E = 500 MeV, so, in principle, this energy would be best to differentiate the *CP*-conserving or -violating cases for atmospheric neutrinos traveling through the Earth along a chord which satisfies the half-wavelength condition.

In an actual experiment, the finite energy resolution of the detector must be considered; fortunately, the effects discussed herein are not washed out by a broad-spectrum neutrino source. Focusing on the optimal energy to ascertain *CP* violation, 500 MeV, we consider a neutrino beam with a flat energy spectrum between 400 and 600 MeV. In Fig. 11, we plot the beam's oscillation probability $\mathcal{P}_{e\mu}$ along a chord through the Earth parametrized by the zenith angle Θ . The curves which have conserved *CP* symmetry, $\delta = 0, \pi$, and maximal *CP* violation, $\delta = \frac{\pi}{2}, \frac{3\pi}{2}$, should be experimentally discernible for this broadband source.

The bulk of current data on atmospheric neutrinos comes from the Super-Kamiokande collaboration [43–46]. Unfortunately, these data cannot be used to search for the effects discussed in this paper because, most crucially, a water Cerenkov detector cannot distinguish between neutrino and antineutrino events and, secondarily, the ability to correctly ascertain the incident neutrino's zenith angle from the (detected) charged lepton is poor below 1 GeV. A proposed detector, the magnetized iron calorimeter (ICAL), at the India Neutrino Observatory (INO) [47] can distinguish muon neutrinos from antineutrinos, overcoming the primary impediment of a water Cerenkov detector. The resolution in zenith angle for the ICAL is still poor at low energies [48].

If we were to include this additional uncertainty in our computations, the peaks in Fig. 11 will become smeared out, but the curves should still be experimentally distinguishable.

VI. CONCLUSION

Using an approximation appropriate for sub-GeV neutrinos traveling through the Earth, we are able to study in a three-neutrino framework parametric resonance of neutrino oscillations for a periodic density profile. Commensurate with the initial level of approximation, we develop a parametric resonance condition similar to the exact condition for twoneutrino systems. For a castle-wall density profile, it is shown that the $v_e \rightarrow v_{\mu}$ oscillation probability at an integer number of periods is enhanced and bounded by $\cos^2 \theta_{23}$. The *CP* phase δ enters into the oscillation probability at these points via a phase ψ which is proportional to θ_{13} and involves the phase γ , a characteristic of the density profile and neutrino energy. This phase is present in an exact two-neutrino framework of parametric resonance but is of no measurable consequence in that context.

As expected, in the three-neutrino framework parametric resonance significantly enhances the oscillation probability. We examine in detail instances of parametric resonance in which the phase γ takes on three different values. When $\gamma = \frac{\pi}{2}$, the $v_e \rightarrow v_{\mu}$ oscillation probabilities achieve maximal separation at the end the first period for $\delta = 0$ and $\delta = \pi$, provided $\Phi = \frac{\pi}{4}$. When $\gamma = \frac{\pi}{4}$, this oscillation probability achieves maximal separation for the $\delta = 0$ and $\delta = \frac{\pi}{2}$ cases, given the same condition for Φ . Though these trajectories are best for differentiating $\delta = 0$ and $\delta = \frac{\pi}{2}$, they also suffer degeneracies for $\delta = 0, \frac{3\pi}{2}$, and $\delta = \frac{\pi}{2}, \pi$. Finally, whenever $\gamma = 0$ and $\Phi = \frac{\pi}{2}$, the $\mathcal{P}_{e\mu}$ oscillation probability for all values of δ is the same an the end of each period.

We also apply this formalism to sub-GeV neutrinos which travel along a chord through the Earth, using the mantle-core transition to generate parametric resonance. Significant enhancement of the oscillation probability exists even in the case in which the neutrino energy is far from the MSW resonance. Though a path through the Earth is not an integer number of periods, the formalism is useful to determine the state of the neutrino on leaving the core. As the trajectories through the Earth nearly satisfy the half-wavelength condition, the oscillation formulas simplify greatly. Insofar as this condition is satisfied, we note that energies near 500 GeV will be best for differentiating the $\delta = 0$ and $\delta = \frac{\pi}{2}$ cases in the $\nu_e \rightarrow \nu_\mu$ oscillation channel.

As for a clean experimental confirmation of these resonant oscillations, two main impediments exist. First, the ability to differentiate between neutrino and antineutrino events is crucial. Water Cerenkov detectors like Super-K do not have this ability, but ICAL at INO could overcome this. The second issue deals with the ability to accurately assess a neutrino's incoming zenith angle Θ . For sub-GeV neutrinos, the ICAL detector has poor resolution for the zenith angle, but at 500 GeV, a detector should still be able to distinguish the cases of $\delta = 0, \pi$ and $\delta = \frac{\pi}{2}, \frac{3\pi}{2}$. Regardless, a semianalytic understanding of the interplay between parametric resonances and CP violation for sub-GeV neutrinos provides a useful backdrop for future data analysis.

ACKNOWLEDGMENTS

We thank B. K. Cogswell, whose comments improved the clarity of this manuscript. The work of E.A.H. was supported,

- [1] B. Pontecorvo, Sov. Phys. JETP 26, 984 (1968).
- [2] Z. Maki, M. Nakagawa, and S. Sakata, Prog. Theor. Phys. 28, 870 (1962).
- [3] L. D. Landau and E. Lifshitz, *Mechanics*, 3rd ed. (Butterworth-Heinemann, Oxford, 1976).
- [4] M. Faraday, Phil. Trans. R. Soc. Lond. 121, 299 (1831).
- [5] V. K. Ermilova, V. A. Tsarev, and V. A. Chechin, Kratk. Soobshch. Fiz. 5, 26 (1986).
- [6] E. K. Akhmedov, Sov. J. Nucl. Phys. 47, 301 (1988).
- [7] S. P. Mikheev and A. Y. Smirnov, Sov. J. Nucl. Phys. **42**, 913 (1985).
- [8] L. Wolfenstein, Phys. Rev. D 17, 2369 (1978).
- [9] P. Krastev and A. Smirnov, Phys. Lett. B 226, 341 (1989).
- [10] Q. Liu and A. Smirnov, Nucl. Phys. B **524**, 505 (1998).
- [11] Q. Y. Liu, S. P. Mikheyev, and A. Y. Smirnov, Phys. Lett. B 440, 319 (1988).
- [12] S. T. Petcov, Phys. Lett. B 434, 321 (1998).
- [13] E. K. Akhmedov, Nucl. Phys. B 538, 25 (1999).
- [14] E. K. Akhmedov, A. Dighe, P. Lipari, and A. Y. Smirnov, Nucl. Phys. B 542, 3 (1999).
- [15] E. K. Akhmedov, Phys. Atom. Nucl. 64, 787 (2001).
- [16] M. V. Chizhov and S. T. Petcov, Phys. Rev. D 63, 073003 (2001).
- [17] K. Kimura, A. Takamura, and H. Yokomakura, Phys. Lett. B **600**, 91 (2004).
- [18] E. K. Akhmedov, M. Maltoni, and A. Y. Smirnov, Phys. Rev. Lett. 95, 211801 (2005).
- [19] E. K. Akhmedov, M. Maltoni, and A. Y. Smirnov, J. High Energy Phys. 05 (2007) 077.
- [20] E. K. Akhmedov, M. Maltoni, and A. Y. Smirnov, J. High Energy Phys. 06 (2008) 072.
- [21] E. Akhmedov, Nucl. Phys. Proc. Suppl. 188, 204 (2009), arXiv:0901.3450.
- [22] M. Koike, T. Ota, M. Saito, and J. Sato, Phys. Lett. B 675, 69 (2009).
- [23] A. M. Dziewonski and D. L. Anderson, Phys. Earth Planet. Inter. 25, 297 (1981).
- [24] O. L. G. Peres and A. Y. Smirnov, Nucl. Phys. B 680, 479 (2004).
- [25] O. L. G. Peres and A. Y. Smirnov, Nucl. Phys. Proc. Suppl. 110, 355 (2002).

in part, by the Dean's Summer Research Grant from Reed College.

- [26] D. C. Latimer and D. J. Ernst, Phys. Rev. C 71, 062501(R) (2005).
- [27] D. C. Latimer, J. Escamilla, and D. J. Ernst, Phys. Rev. C 76, 055502 (2007).
- [28] M. Apollonio et al. (CHOOZ), Phys. Lett. B 466, 415 (1999).
- [29] T. Mueller, D. Lhuillier, M. Fallot, A. Letourneau, S. Cormon et al., Phys. Rev. C 83, 054615 (2011).
- [30] A. B. Balantekin and D. Yilmaz, J. Phys. G 35, 075007 (2008).
- [31] G. L. Fogli, E. Lisi, A. Marrone, A. Palazzo, and A. M. Rotunno, Phys. Rev. Lett. 101, 141801 (2008).
- [32] M. Maltoni and T. Schwetz, PoS IDM 2008, 072 (2008).
- [33] G. L. Fogli, E. Lisi, A. Marrone, and A. Palazzo, Prog. Part. Nucl. Phys. 57, 742 (2006).
- [34] J. Escamilla Roa, D. C. Latimer, and D. J. Ernst, Phys. Rev. Lett. 103, 061804 (2009).
- [35] J. Roa, D. Latimer, and D. Ernst, Phys. Rev. C 81, 015501 (2010).
- [36] P. Adamson *et al.* (MINOS Collaboration), Phys. Rev. Lett. 107, 181802 (2011).
- [37] K. Abe *et al.* (T2K Collaboration), Phys. Rev. Lett. **107**, 041801 (2011).
- [38] G. L. Fogli, E. Lisi, A. Marrone, A. Palazzo, and A. M. Rotunno, Phys. Rev. D 84, 053007 (2011).
- [39] F. An et al. (DAYA-BAY Collaboration), Phys. Rev. Lett. 108, 171803 (2012).
- [40] J. Ahn et al. (RENO collaboration), Phys. Rev. Lett. 108, 191802 (2012).
- [41] K. Nakamura et al., J. Phys. G 37, 075021 (2010).
- [42] D. C. Latimer and D. J. Ernst, Phys. Rev. C 72, 045502 (2005).
- [43] Y. Fukuda *et al.* (Super-Kamiokande), Phys. Rev. Lett. **81**, 1562 (1998).
- [44] S. Fukuda *et al.* (Super-Kamiokande), Phys. Rev. Lett. 85, 3999 (2000).
- [45] Y. Ashie *et al.* (Super-Kamiokande), Phys. Rev. Lett. **93**, 101801 (2004).
- [46] J. Hosaka *et al.* (Super-Kamiokande), Phys. Rev. D 74, 032002 (2006).
- [47] A. Samanta, Phys. Rev. D 80, 073008 (2009).
- [48] A. Samanta, Phys. Lett. B 673, 37 (2009).