Masthead Logo

Health Sciences Education Symposium

School of Medicine

2019

Development and Implementation of a Resident Training Tracking Tool Targeted to Documentation of Milestone Fulfillment

Caleb King Virginia Commonwealth University

Follow this and additional works at: https://scholarscompass.vcu.edu/med_edu

Part of the Medicine and Health Sciences Commons

© The Author(s)

Downloaded from

 $https://scholarscompass.vcu.edu/med_edu/51$

This Oral is brought to you for free and open access by the School of Medicine at VCU Scholars Compass. It has been accepted for inclusion in Health Sciences Education Symposium by an authorized administrator of VCU Scholars Compass. For more information, please contact libcompass@vcu.edu.

Tracking Resident Achievement:

Development and Implementation of a Tool For Tracking Resident Milestone Fulfillment

Caleb King, MD

Cytopathology Fellow Virginia Commonwealth University

Richmond, VA, USA





Disclosures

None

Outline

- Background
- Milestones
- Tracker Form Project and Results

Background

- Resident Education Milestones adopted 2015
 - Joint project of Accreditation Council for Graduate Medical Education (ACGME) and American Board of Pathology (ABP)
- Correspond to a set of competencies that a resident must possess to be able to practice independently
- Periodic (self) assessment of milestone achievement necessary to ensure appropriate progress and eventual mastery

Milestones

Six Compentency Domains

What do they know? (Medical Knowledge)

What can they do? (Patient Care)

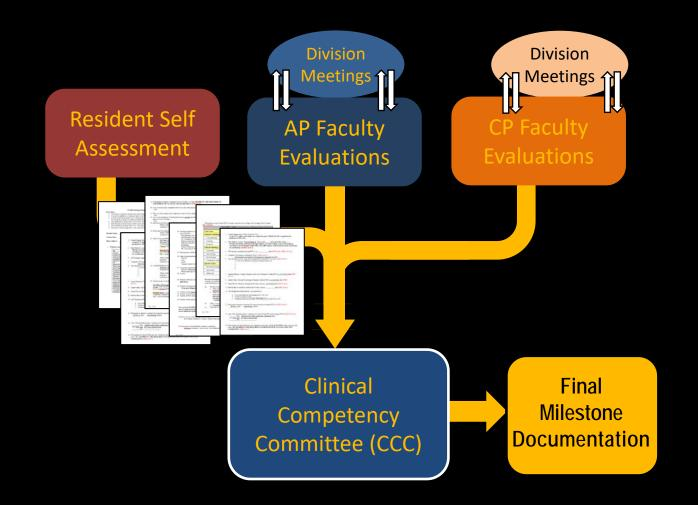
How do they conduct themselves? (Interpersonal and Communication Skills, Practice-based Learning and Improvement, Professionalism, and Systems-based Practice)

Tracker Project

 No widely available tool to organize and track trainee progress within the milestone framework

 At Virginia Commonwealth University (VCU) we tracked resident accomplishments in a long and cumbersome MS Word Document

Workflow - Before Tracker



Objectives

- Devise a user-friendly tool to:
 - Collect resident accomplishment data
 - Map this data to relevant ACGME milestones
 - Present this data in a streamlined dashboard for use during resident evaluation committee meetings

Methods - Development

- Interdisciplinary Committee was convened
 - AP and CP faculty with Resident and Administration representatives
- Each historically tracked resident accomplishment datapoint assigned to a corresponding ACGME milestone
- A color coded spreadsheet (tracking tool) was created to present these datapoints under the appropriate milestone for reference during Clinical Competency Committee (CCC) resident performance evaluations

Example: Medical Knowledge (MK) Dashboard

	А	В	Е	F	G	Н	1	J
1			MK2	MK2	MK2	MK3	MK3	VCU PATH
	Resident							
2	Name	PGY & Semes.	Teaching	Teaching	Teaching	Autopsy	ACGME Updated	IHI Training
3			Med. Stud.	Peer	Global	# Done		Completed
4		1 Fall 2014	Yes	Yes	No		Yes	
5		1 Spring 2015	No	Yes	No	18	Yes	
6		2 Fall 2015	Yes	Yes	Yes	11	Yes	
7		2 Spring 2016	Yes	Yes	Yes	8	Yes	
8		3 Fall 2016	No	Yes	No	16	Yes	
9		3 Spring 2017	No	Yes	Yes	5	Yes	
10		4 Fall 2017	Yes	Yes	Yes		Yes	
11		4 Spring 2018	No	No	No			Yes
12								
13	MK = Medical I	(nowledge						
14								
15								

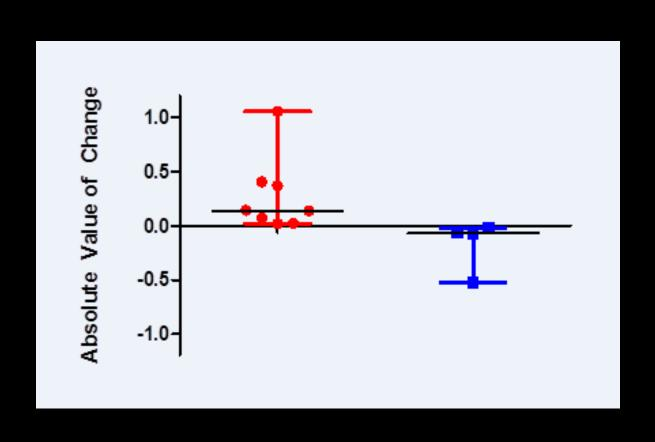
Example: Patient Care (PC) Dashboard

Resident Name	PGY & Semes. 1 Fall 2014	PC1-PC5 #SP Specimen	SP - New	PC6	PC7 # Cyto	PC7	PC7 ACGME	
					# Cyto			
					# Cyto			
Name		Specimen	Innoviled		Cyto		Logs	
	1 Fall 2014		Innov Log	# Frozens	Specimens	FNA	Updated	
		n/a	Yes	n/a	n/a	n/a	Yes	
	1 Spring 2015	463	Yes	40	n/a	n/a	Yes	
	2 Fall 2015	190	Yes	32	462	14	Yes	
	2 Spring 2016	341	Yes	47	238	n/a	Yes	
	3 Fall 2016	352	Yes	56	224	22	Yes	
	3 Spring 2017	494	Yes	70	158	n/a	Yes	
	4 Fall 2017	831	Yes	66	598	25	Yes	
	4 Spring 2018	227	Yes	0	n/a	n/a	Yes	
Current Total		2898		311	1680	61		
Minimum Expected Total		2000		200	1500			
_	imum Expe	4 Fall 2017 4 Spring 2018 rent Total	4 Fall 2017 831 4 Spring 2018 227 rent Total 2898 imum Expected Total 2000	4 Fall 2017 831 Yes 4 Spring 2018 227 Yes rent Total 2898 imum Expected Total 2000	4 Fall 2017 831 Yes 66 4 Spring 2018 227 Yes 0 rent Total 2898 311 imum Expected Total 2000 200	4 Fall 2017 831 Yes 66 598 4 Spring 2018 227 Yes 0 n/a rent Total 2898 311 1680 imum Expected Total 2000 200 1500	4 Fall 2017 831 Yes 66 598 25 4 Spring 2018 227 Yes 0 n/a n/a rent Total 2898 311 1680 61 imum Expected Total 2000 200 1500	4 Fall 2017 831 Yes 66 598 25 Yes 4 Spring 2018 227 Yes 0 n/a n/a Yes rent Total 2898 311 1680 61 imum Expected Total 2000 200 1500

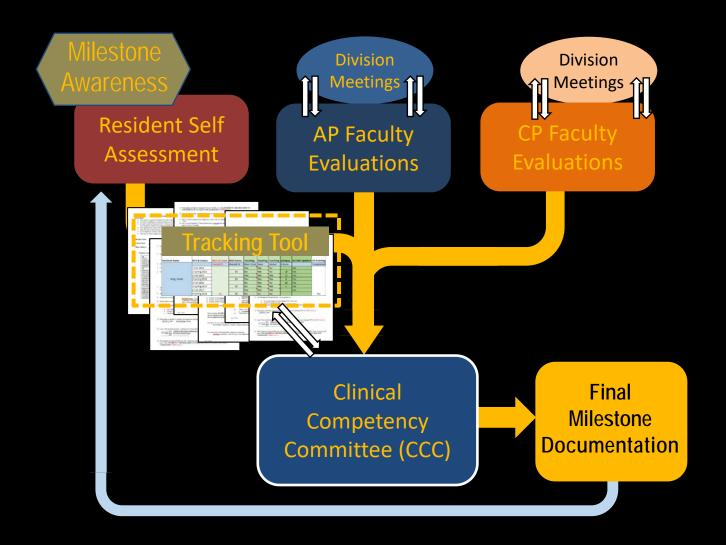
Methods - QA/QC, and Results

- Final version of Tracker Tool used by all residents and during subsequent CCC evaluation meetings over the course of 2 six month periods
- Increased (positive) change in 8/12 residents compared to paired milestone changes during the preceding evaluation period
- Degree of change in resident milestone scores was statistically significant in 4/12

Methods - QA/QC, and Results



Workflow – After Tracker



Future Directions

- Awareness that there is great value in structured resident accomplishment data
- Exempt IRB protocol pending to analyze the tracker and its data
- Potential uses include:
 - Ongoing studies of effect of tracker implementation
 - Correlations with objective external measures
 - Effects of educational interventions on resident milestones

Thank You

Tracker Team

Steven C. Smith, MD, PhD
David S. Wilkinson, MD, PhD
Melissa Contos, MD
Susan D. Roseff, MD
Lorin M. Bachmann, PhD
Pamela Adams-Lewis, MBA, HSA, EdD
Caleb King, MD





Questions?