

### Virginia Commonwealth University VCU Scholars Compass

Capstone Design Expo Posters

College of Engineering

2017

#### PicShare

Kyle Crane Virginia Commonwealth University

Emily Klein Virginia Commonwealth University

Ben Wunschel Virginia Commonwealth University

 $Follow\ this\ and\ additional\ works\ at:\ https://scholarscompass.vcu.edu/capstone$ 



Part of the Computer Engineering Commons

© The Author(s)

#### Downloaded from

https://scholarscompass.vcu.edu/capstone/217

This Poster is brought to you for free and open access by the College of Engineering at VCU Scholars Compass. It has been accepted for inclusion in Capstone Design Expo Posters by an authorized administrator of VCU Scholars Compass. For more information, please contact libcompass@vcu.edu.



CAPSTONE DESIGN **EXPO 2017** 

Team members: Kyle Crane, Emily Klein, Ben Wunschel | Faculty Advisor: Robert Dahlberg | Sponsor: Ippon Technologies Sponsor adviser: Kenny Hegeland

## What is PicShare?

Having a presence on social media is increasingly becoming crucial for companies. PicShare allows companies to easily manage their social accounts through one app. Users have the ability to upload pictures to the app, while giving an administrator the ability to edit which pictures should be posted to company's social media page.

PicShare is an app that allows companies to easily manage their social media presence without having to dedicate large amounts of time to the process.

# Why Use PicShare?

- Simple Administration of social media Allows companies to easily manage multiple social media accounts from one application
- Allows all employees to contribute Allows every member of the company to contribute to posts, adding variety and diversity to posts made
- Reduce the amount of time to manage social media presence - Allows smaller companies to have a presence on social media without having an employee dedicated to social media

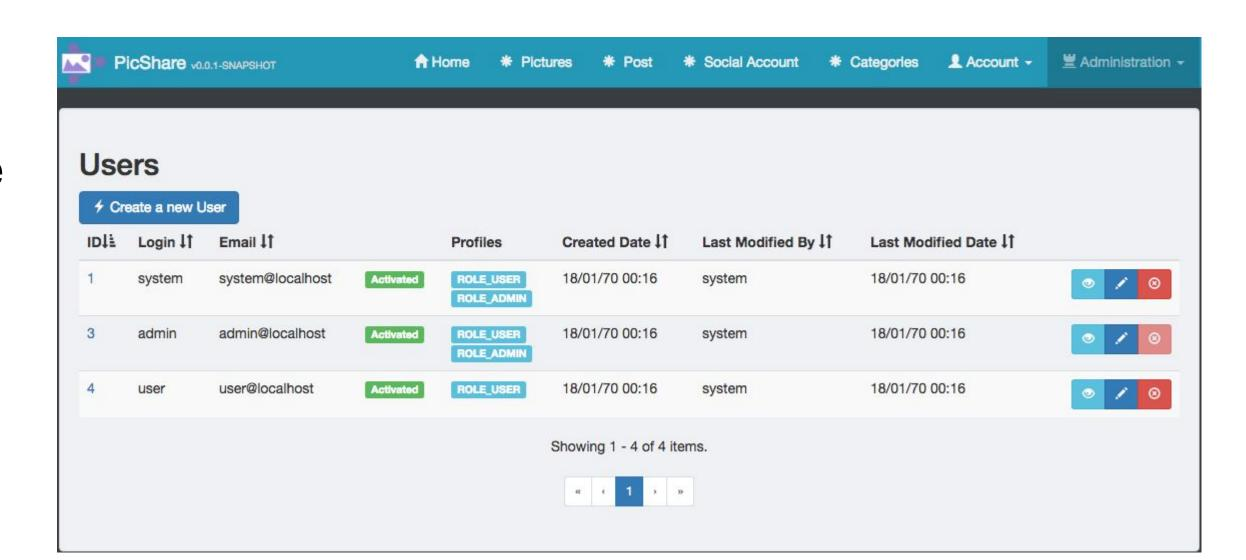
## **How PicShare Works**

- 1. Employees of a company login to PicShare to upload pictures and text from our web or mobile application.
- 2. An administrator logs in to view all uploads users have made and determines if the image and text are ready for a social media post.
- 3. The Administrator selects an upload and sends it to one or many of their social media accounts.





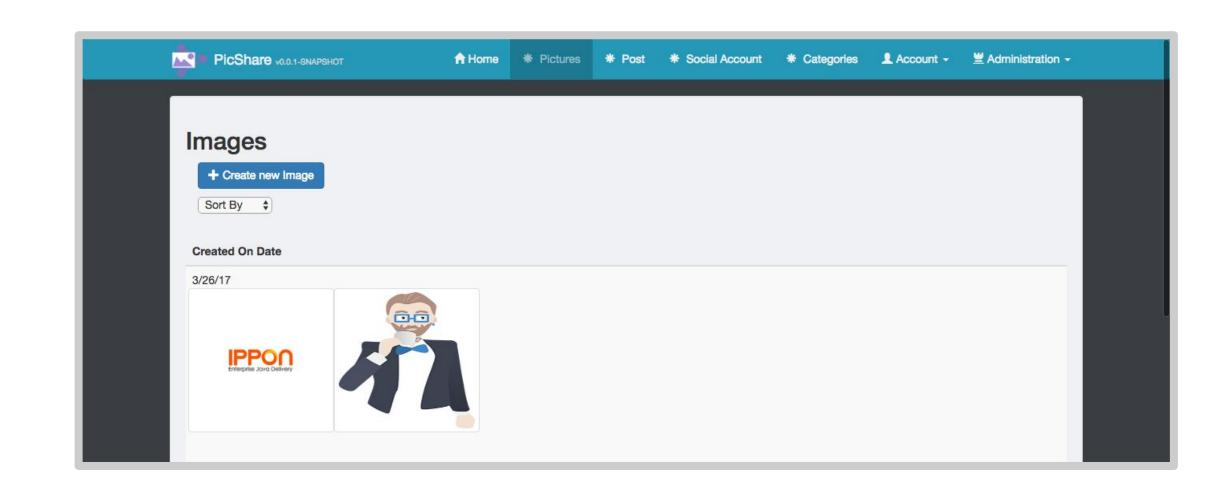




# **Technical Explanation**

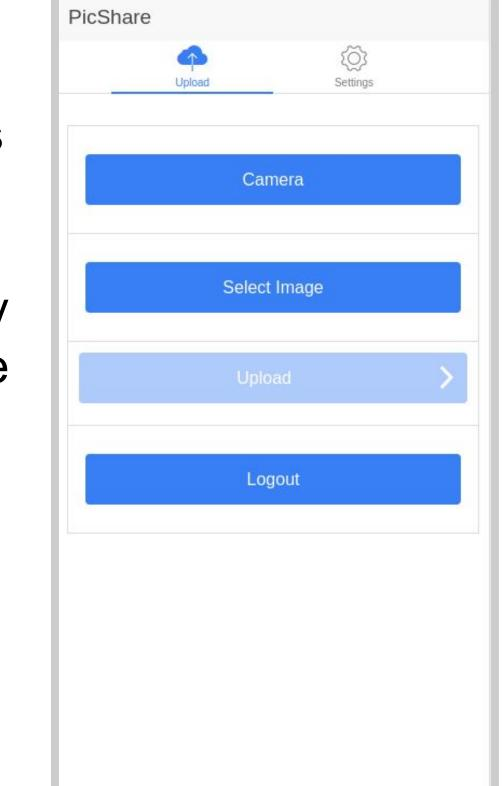
### Web App

jHipster is the framework used to build the scaffolding of our application. The front end UI is constructed with AngularJS. The back end is built on top of the Spring Boot framework. Through the use of jHipster, we are able to develop rapidly with entities that come out of the box with working RESTful API endpoints and tests to ensure we maintain the integrity of our code base.



## Mobile App

The mobile app is built using a framework called Ionic. Ionic lets us create our app in AngularJS and then compile it for use with Android or IOS. This gives us great flexibility while making use of some the same technology as the web app. It uses the same RESTful API as the web app, allowing both apps to easily use the same server.



## **Technology Stack**

#### Client Side / Mobile





Server Side







Deployment









