University of Vermont ScholarWorks @ UVM

Public Health Projects, 2008-present

Public Health Projects, University of Vermont College of Medicine

Winter 1-25-2019

Safe Driving Attitudes and Behaviors Among Vermont Student Drivers

Samantha Bissonette UVM Larner College of Medicine

Megan Garrido UVM Larner College of Medicine

Nicholas Haslett UVM Larner College of Medicine

Ashton Pike UVM Larner College of Medicine

William Prince UVM Larner College of Medicine

See next page for additional authors

Follow this and additional works at: https://scholarworks.uvm.edu/comphp_gallery Part of the <u>Community Health and Preventive Medicine Commons</u>, and the <u>Health Services</u> <u>Research Commons</u>

Recommended Citation

Bissonette, Samantha; Garrido, Megan; Haslett, Nicholas; Pike, Ashton; Prince, William; Tolbert, Davina; Westbom, Catherine; Lockridge, James; and Davis, Wendy, "Safe Driving Attitudes and Behaviors Among Vermont Student Drivers" (2019). *Public Health Projects, 2008-present.* 272.

https://scholarworks.uvm.edu/comphp_gallery/272

This Book is brought to you for free and open access by the Public Health Projects, University of Vermont College of Medicine at ScholarWorks @ UVM. It has been accepted for inclusion in Public Health Projects, 2008-present by an authorized administrator of ScholarWorks @ UVM. For more information, please contact donna.omalley@uvm.edu.

Authors

Samantha Bissonette, Megan Garrido, Nicholas Haslett, Ashton Pike, William Prince, Davina Tolbert, Catherine Westbom, James Lockridge, and Wendy Davis

Safe Driving Attitudes and Behaviors Among Vermont Student Drivers S. Bissonette¹, M. Garrido¹, N. Haslett¹, A. Pike¹, W. T. Prince¹, D. Tolbert¹, C. Westbom¹, J. Lockridge², W. Davis¹

1. The Robert Larner, M.D. College of Medicine at The University of Vermont, Burlington, VT 2. Youth Safety Council of Vermont

Background

Distracted driving contributes to approximately 10% of all driver fatalities and 17% of injuries in the US¹. Vehicle crashes are the leading cause of death for teens in the US². Drivers aged 16-19 are 3 times more likely to be involved in fatal crashes than those \geq 20 years². Increased teen risk is related to attachment to technology, limited driving experience, and an illusion of invincibility³. Previous National Highway Traffic Safety Administration assessment of distracted driving attitudes and behaviors does not include significant data on teenage drivers⁶. The goal of this project is to assess safe driving attitudes and behaviors among Vermont Student Drivers.

Methods

A 25-item New Driver Perspectives and Behavior Survey was developed and collected data on driver attitudes on speeding, cell phone use, alcohol, marijuana, and seatbelt use while driving. A 5-point Likert scale was used to group students based on indicated perceived risk of the driving behaviors. Students who marked 1-2 were categorized as "student felt unsafe" and "perceived the consequences of the risky driving behavior as likely". On the other end of the rating scale, students who marked 3-5 were categorized as "student felt safe" and "perceived the consequences of the risky driving behavior as unlikely". Surveys were administered using a convenience sample of new drivers participating in a driver's education program in 5 Vermont high schools:

- 1 class from Burlington High School
- 2 classes from Champlain Valley Union (CVU) High School
- 2 classes from Mount Mansfield Union (MUU) High School

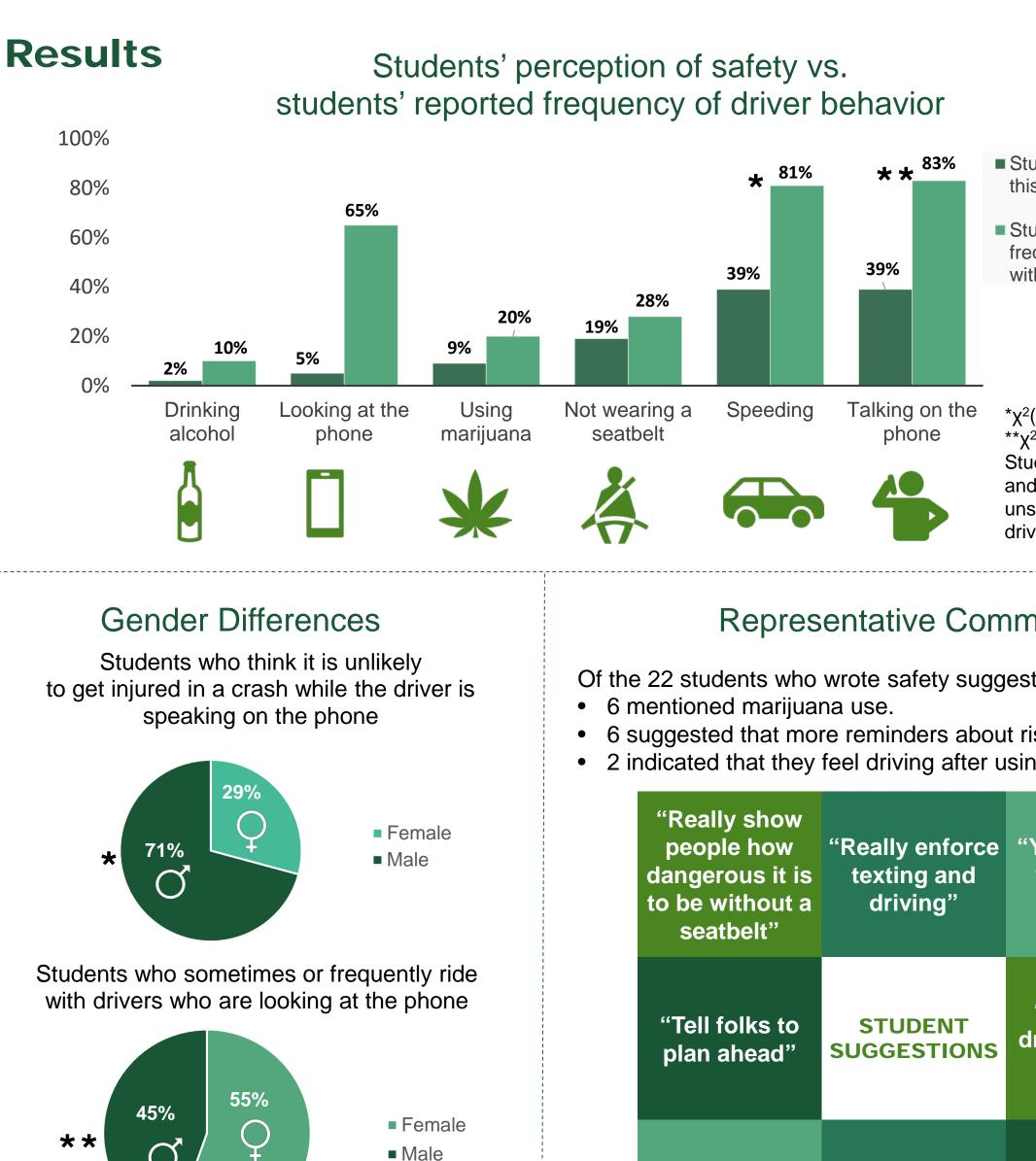
A total of 134 student surveys was completed (N=134). A Chisquared test was used to analyze the data (p-value of p<0.05). Gender-based results were normalized to accommodate gender in order to represent an expected 50:50 distribution of gender.

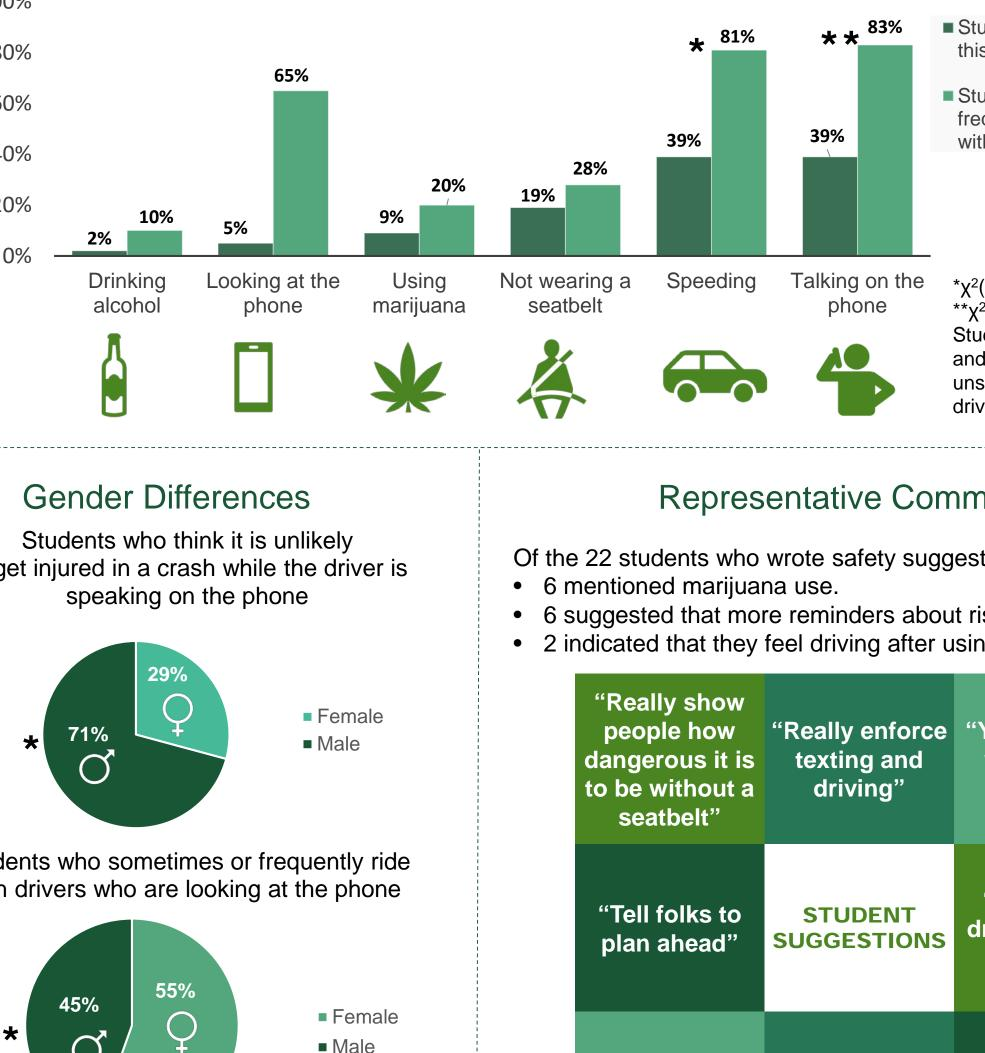
Survey Demographics

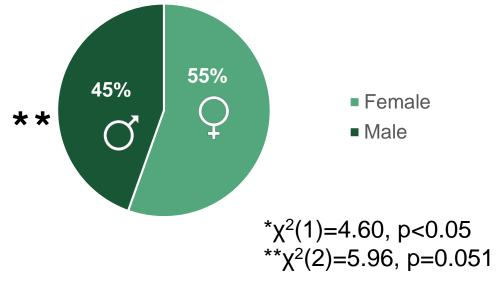
Location: Burlington (34.33%), MMU (34.99%), CVU (30.52%) Gender: Female (44.78%), Male (55.22%) Age: 16 (78.69%), 17 (18.85%), 18 (2.4%), 19 (.8%), 23 (.8%) Permit status: No permit (.75%), permit (99.25%)











- Students who feel safe with this driver behavior
- Students who sometimes or frequently ride with drivers with this behavior

*χ²(2)=17.83, p<0.01 **x²(2)=14.87, p<0.01 Students who perceive speeding and talking on the phone as unsafe are less likely to have drivers with these behaviors.

campaign"

Representative Comments

Of the 22 students who wrote safety suggestions:

- 6 suggested that more reminders about risks are needed.
- 2 indicated that they feel driving after using marijuana is safe.

dange to be	ple how erous it is without a atbelt"	"Really enforce texting and driving"	"You can drive while high"
	folks to ahead"	STUDENT SUGGESTIONS	"My friends drive high and I'm fine"
it is s	ids know stupid to e high"	"Reminders about risks"	"I think the state should start a more aggressive, graphic ad

Discussion

Many young drivers perceive speeding and speaking on the phone as low-risk driving behaviors. They also perceive driving under the influence of marijuana as more acceptable than driving under the influence of alcohol, despite similar consequences. The Vermont 2018 Highway Safety Plan addresses marijuana use in a target population of Vermont drivers ages 18+, failing to include the typical student driver population. Their survey noted that 1.6% of adult drivers reported driving after using marijuana, in contrast to 20% reported by youth drivers using our survey tool. Gender may impact risk perception and prevalence of risky driving behaviors.

Future Directions

This is a pilot study of a tool that will be used for statewide assessments of safe driving attitudes and behaviors. Future use of this survey tool will capture data from larger sample sizes to represent a broader picture of driver attitudes in Vermont. Our results can help guide future efforts to improve upon 5 of the 7 "Critical Emphasis Areas" (CEAs) identified in the Vermont 2018 Highway Safety Plan. Additionally, our survey tool may be relevant to help guide efforts outlined in the recently released in the Governor's Marijuana Advisory Commission Final Recommendations, which emphasize marijuana and other drug impaired driving in Vermont youths.

References

- HS-811-737.
- facts. Retrieved from http://www.

- 809 863.
- Safety Administration. Report No. DOT HS 811 729.

1.U.S. Department of Transportation. (2013). Traffic Safety Facts: Distracted Driving 2011. National Highway Traffic Safety Administration. Report No. DOT-

2. The Center for Disease Control and Prevention. (2015). Teen drivers: get the

cdc.gov/motorvehiclesafety/teen_drivers/teendrivers_factsheet. html.

3. Romer, D., Lee, Y. C., McDonald, C. C., and Winston, F. K. (2014).

Adolescence, attention allocation, and driving safety. Journal of Adolescent Health, 54 (5 Suppl.), S6–S15. doi:10.1016/j. jadohealth.2013.10.202.

4. Klauer S. G., Guo, F., Simons-Morton, B. G., Ouimet, M. C., Lee, S. E., Dingus, T. A. Distracted driving and risk of road crashes among novice and experienced drivers. New England Journal of Medicine, 370, 54-59. 5. Lerner, N., & Boyd, S. On-road study of willingness to engage in distracting

tasks. National Highway Traffic Safety Administration. Report No. DOT HS

6. Schroeder, P., Meyers, M., & Kostyniuk, L. (2013). National survey on distracted driving attitudes and behaviors – 2012. National Highway Traffic