University of Massachusetts Medical School eScholarship@UMMS

**UMass Worcester PRC Presentations** 

UMass Worcester Prevention Research Center

2018-04-13

#### Association between food insecurity and CVD risk factors is moderated by intake of fruits and vegetables in Latinos

Andrea Lopez-Cepero University of Massachusetts Medical School

Et al.

#### Let us know how access to this document benefits you.


Follow this and additional works at: https://escholarship.umassmed.edu/prc\_presentations

C Part of the Behavioral Medicine Commons, Behavior and Behavior Mechanisms Commons, Cardiovascular Diseases Commons, Community Health Commons, Community Health and Preventive Medicine Commons, Dietetics and Clinical Nutrition Commons, Food Security Commons, Preventive Medicine Commons, and the Race and Ethnicity Commons

#### **Repository Citation**

Lopez-Cepero A, Lemon SC, Rosal MC. (2018). Association between food insecurity and CVD risk factors is moderated by intake of fruits and vegetables in Latinos. UMass Worcester PRC Presentations. Retrieved from https://escholarship.umassmed.edu/prc\_presentations/4


This material is brought to you by eScholarship@UMMS. It has been accepted for inclusion in UMass Worcester PRC Presentations by an authorized administrator of eScholarship@UMMS. For more information, please contact Lisa.Palmer@umassmed.edu.



Association between food insecurity and CVD risk factors is moderated by intake of fruits and vegetables in Latinos

Andrea López-Cepero, MHSN, Stephenie C. Lemon, PhD, Milagros C. Rosal, PhD Corresponding author: Milagros C. Rosal, UMass Medical School, Worcester, MA; Milagros.Rosal@umassmed.edu

100.0

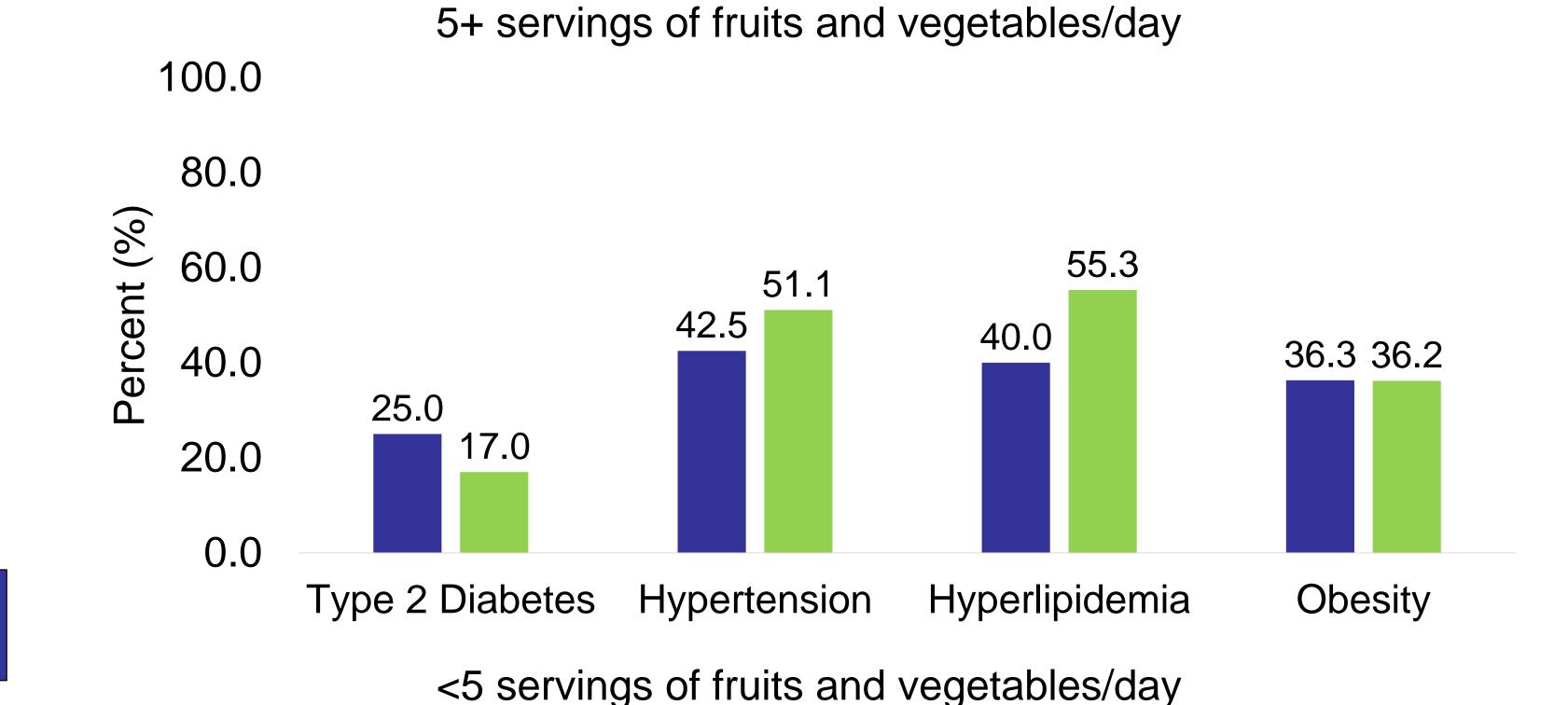


## INTRODUCTION

- Latinos and individuals of low socioeconomic status have a disproportionate burden of risk factors for cardiovascular disease (i.e., type 2 diabetes, obesity, hypertension and hyperlipidemia).
- Food insecurity is a stressor that has been consistently associated with CVD risk factors.
- Poor dietary intake, such as low intake of fruit and vegetables, is an environmental stressor that has been associated with CVD risk factors.
- The combination of food insecurity and low intake of fruits and vegetables may render individuals to higher risk of disease.

## **RESULTS (CONTINUED)**

#### Figure 1. Prevalence of CVD risk factors by food security status and intake of fruits and vegetables



## OBJECTIVES

 To examine the potential moderating effect of fruit and vegetable intake in the association between food insecurity and CVD risk factors in a sample of Latino men and women

# METHODS

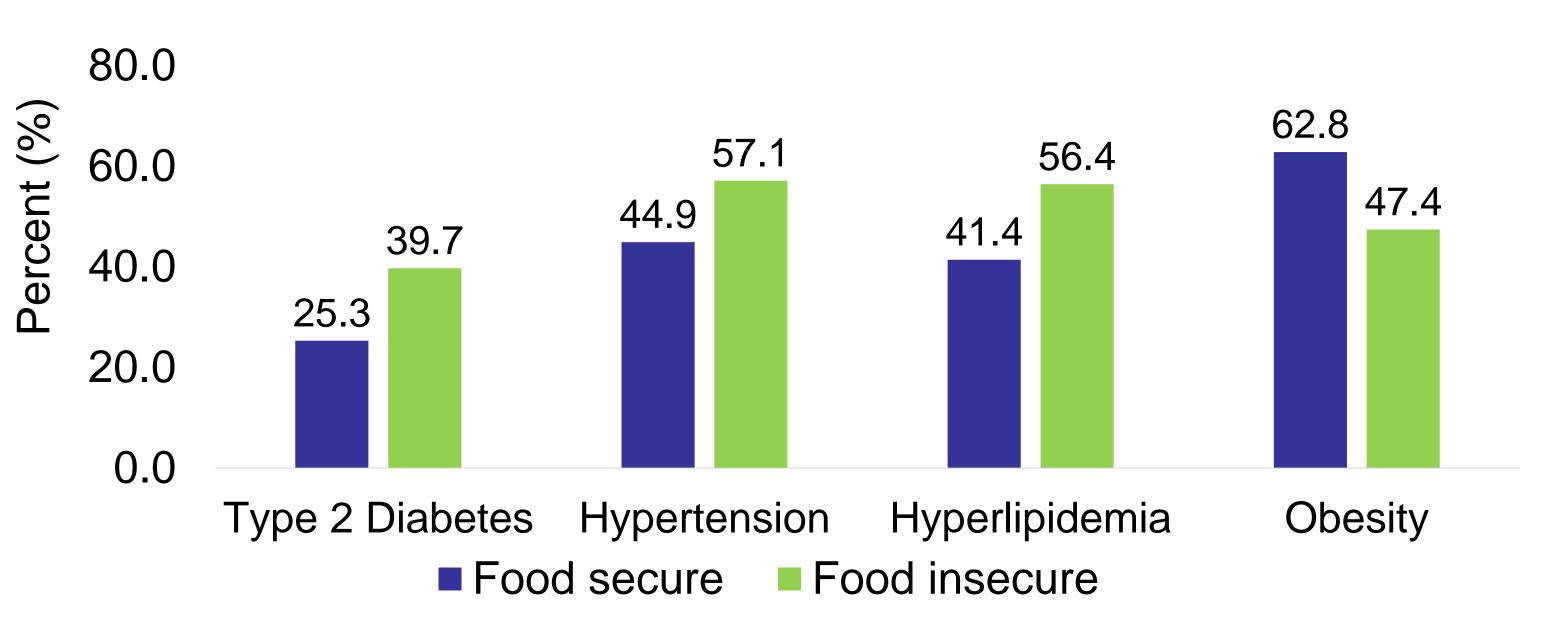
Cross-sectional analysis; Latino Health and Well-Being Study

### **Subjects**

- Latino participants recruited from the Greater Lawrence Family Health Center (Lawrence, MA) with ages of 21-84 years.
- This analysis excluded participants with missing data on food insecurity, fruits and vegetables, CVD risk factors and covariates

#### Procedure

 Participants completed standardized interviews that included socio-demographics, food insecurity, fruits and vegetable screener and anthropometrics.



# Table 2. Association between food insecurity and each CVD riskfactor stratified by intake of fruits and vegetables

	OR (95%CI)	P value interaction (Food insecurity*fruit and vegetable)
Type 2 Diabetes		0.0374
5+ convinge of EV		

## Measures

- Food insecurity: measured with the 6-item USDA Household Food Security Scale
- Fruit and vegetables intake: measured with Block's Fruit and Vegetable Screener.
- CVD risk factors: Diagnosis of type 2 diabetes, hypertension and hyperlipidemia were obtained through medical records. Obesity by BMI was calculated from height and weight measurements.
- Covariates: age, gender and education.

## Statistical analyses

- Multivariable logistic regression adjusting for covariates
- Likelihood ratio tests to assess interaction between food insecurity and servings of fruits and vegetables.

#### 5+ servings of FV0.61 (0.22-1.67) Food insecure <5 servings of FV Food insecure 1.82 (1.15-2.90) **Hypertension** 0.6475 5+ servings of FV 2.02 (0.75-5.40) Food insecure <5 servings of FV 1.31 (0.81-2.11) Food insecure Hyperlipidemia 0.4829 5+ servings of FV 2.87 (1.09-7.55) Food insecure <5 servings of FV 1.64 (1.03-2.62) Food insecure 0.6669 **Obesity** 5+ servings of FV 1.04(0.48-2.23)Food insecure <5 servings of FV 1.25 (0.84-1.86) Food insecure

## CONCLUSIONS

Intake of 5+ servings of fruits and vegetables/day was extremely low and it did not differ by food security status.

# RESULTS

Table 1. Sample Characteristics by intake of fruits and vegetables in the Latino Health and Well-being Study (n=595)

	5+ servings FV N=127 (21.3%)	<5 servings FV N=468 (78.7%)
Age; mean (SD)	46.5 (15.3)	46.9 (15.4)
Sex		
Female	55 (43.3)	249 (53.2)
Education		
<high school<="" td=""><td>59 (46.5)</td><td>246 (52.6)</td></high>	59 (46.5)	246 (52.6)
High School	32 (25.2)	85 (18.2)
Some college or	36 (28.4)	137 (29.3)
college grad		
Ethnicity		
Puerto Rican	26 (20.6)	87 (18.6)
Dominican	91 (72.2)	344 (73.5)
Other	9 (7.1)	37 (7.9)
Food insecure	47 (37.0)	156 (33.3)

- Intake of fruits and vegetables only moderated the association between food insecurity and type 2 diabetes:
  - Food insecurity was associated with greater odds of type 2 diabetes only among those that consumed <5 servings of fruits and vegetables/day.
- Food insecurity and poor dietary intake, such as low intake of fruits and vegetables, are environmental stressors that affect the body's biological regulatory systems. Thus, the combination of experiencing both stressors may increase dysregulation of regulatory systems and increase diabetes risk.
- Interventions to increase availability of healthy foods among food insecure Latinos may alleviate health disparities in this group.

## ACKNOWLEDGEMENTS

This work was funded by grants from the National Institute of Mental Health (R01 MH085653), National Institute of Minority Health and Health Disparities (5 P60 MD006912), Centers for Disease Control and Prevention (1 U48 DP005031) and UMass Center for Clinical and Translational Science Grant (UL1TR001453).