NUKWING IN ADWINISTKATIVE LAW

JONATHAN S. MASUR & ERIC A. POSNER†

ABSTRACT

How do regulatory agencies decide how strictly to regulate an industry? They sometimes use cost-benefit analysis or claim to, but more often the standards they invoke are so vague as to be meaningless. This raises the question whether the agencies use an implicit standard or instead regulate in an ad hoc fashion. We argue that agencies frequently use an approach that we call "norming." They survey the practices of firms in a regulated industry and choose a standard somewhere within the distribution of existing practices, often no higher than the median. Such a standard burdens only the firms whose practices lag the industry. We then evaluate this approach. While a case can be made that norming is appropriate when a regulatory agency operates in an environment of extreme uncertainty, we argue that on balance norming is an unwise form of regulation. Its major attraction for agencies is that it minimizes political opposition to regulation. Norming does not serve the public interest as well as a more robust standard like cost-benefit analysis.

TABLE OF CONTENTS

Introduction	1384
I. Regulatory Standards and Decision Procedures	1386
A. Legal Standards	
B. Decision Procedures	1388
II. Norming in Practice	1393
A. What Is Norming?	
B. Environmental Law	
1. Clean Water Act	1396

Copyright © Jonathan S. Masur & Eric A. Posner 2019.

[†] University of Chicago Law School. Masur is the John P. Wilson Professor of Law and David & Celia Hilliard Research Scholar; Posner is the Kirkland & Ellis Distinguished Service Professor of Law and Arthur & Esther Kane Research Chair. Thanks to Cass Sunstein and Jennifer Nou for helpful comments and to Kimberly Rubin and Kyle Trevett for excellent research assistance. We also thank the David & Celia Hilliard Fund and the Wachtell, Lipton, Rosen & Katz Program in Behavioral Law, Finance & Economics for support.

	2. Clean Air Act	1399
C.	Workplace Safety	1403
D.	Financial Regulation	1409
E.	Automobile Safety	1411
	ning: Costs and Benefits	
	The Case for Norming	
	The Problems with Norming	
	The Political Appeal of Norming	
	ning Elsewhere in the Law	
	Constitutional Law	
	Incorporation of Custom in the Common Law.	
	on	

INTRODUCTION

A furious debate about how government agencies *should* regulate when they are authorized to do so under general statutory mandates has mostly neglected the question of how agencies *do* regulate. The two questions are different, of course. The "should" question has focused in recent years on the role of cost-benefit analysis, with scholars taking sides pro or con, and some scholars advocating other standards like feasibility analysis.¹ In this debate, scholars cite agency regulatory impact statements ("RIAs"), related materials, and judicial opinions, but mainly do so in order to criticize or defend the agencies' explanations for their regulations. They do not usually question the agencies' explanations or try to figure out the real determinants of agency action.

A smaller literature looks at what agencies do. Some scholars provide detailed case studies that report and evaluate the reasoning used by agencies.² Others have produced studies that evaluate agency

^{1.} See generally, e.g., Frank Ackerman & Lisa Heinzerling, Priceless: On Knowing the Price of Everything and the Value of Nothing (2004) (advocating for feasibility analysis or other alternatives to cost-benefit analysis); Matthew D. Adler & Eric A. Posner, New Foundations of Cost-Benefit Analysis (2006) (arguing in favor of cost-benefit analysis); Richard L. Revesz & Michael A. Livermore, Retaking Rationality: How Cost-Benefit Analysis Can Better Protect the Environment and Our Health (2011) (same); Cass R. Sunstein, The Cost-Benefit Revolution (2018) (same).

^{2.} See generally, e.g., JERRY L. MASHAW & DAVID L. HARFST, THE STRUGGLE FOR AUTO SAFETY (1990) (providing a comprehensive account of the NHTSA's process in regulating automobile safety); W. KIP VISCUSI, FATAL TRADEOFFS: PUBLIC AND PRIVATE RESPONSIBILITIES FOR RISK (1992) (describing different approaches to risk regulation); Cass R. Sunstein, The Arithmetic of Arsenic, 90 GEO. L.J. 2255 (2002) (describing the EPA's decision-

regulations in aggregate to see if they generate benefits or costs, with mixed results.³ Another strand of the literature focuses on the impact of political influences on agencies.⁴ But there is little attention given to how agencies decide whether to regulate, and—of particular interest to us—how they decide on the level of regulatory strictness once they have decided to regulate.

In this Article, we suggest that agencies often use a distinctive style of decision-making, which we call "norming." A norm is "a set standard of development or achievement usually derived from the average or median achievement of a large group." We convert the noun into a verb to capture what we think agencies are doing. In deciding how strict to make a regulation, agencies may choose a level of strictness that puts significant burdens on industry outliers—the firms with the worst practices—while putting limited burdens or none at all to the firms whose practices are of average quality or better. We call this practice "norming" because it allows the statistical norm—reflecting the actual practices of industries—to provide the source of the regulatory standard. This has the effect of truncating the distribution at the low-quality end.

While agencies do not use the word "norming" to describe their decision-making procedures, we show that they often engage in this behavior. In some cases, a statute directs an agency to engage in norming. In other cases, agencies have interpreted statutes to allow or require them to engage in norming. And in still other cases, agencies seem to engage in norming in tandem with other approaches, like feasibility analysis or cost-benefit analysis.

After providing background in Part I, we document several instances of norming in Part II. Our goal is not to survey agency behavior exhaustively but to persuade the reader that norming is a

making process in regulating arsenic in drinking water); see also Caroline Cecot & W. Kip Viscusi, Judicial Review of Agency Benefit-Cost Analysis, 22 GEO. MASON L. REV. 575, 575 (2015) (discussing judicial review of cost-benefit analyses).

^{3.} See, e.g., Robert W. Hahn & Patrick Dudley, How Well Does the Government Do Cost-Benefit Analysis? (AEI-Brookings Inst. Working Paper No 04-01, 2004) (examining 74 cost-benefit analyses of federal environmental regulations and finding varied quality).

^{4.} See, e.g., GEORGE J. STIGLER, CHICAGO STUDIES IN POLITICAL ECONOMY (1988) (compiling Chicago school scholarships about the political process); Jean-Jacques Laffont & Jean Tirole, The Politics of Government Decision-Making: A Theory of Regulatory Capture, 106 Q.J. ECON. 1089, 1089 (1991) (describing the relationship between agencies and interest-group politics).

^{5.} *Norm*, MERRIAM-WEBSTER, https://www.merriam-webster.com/dictionary/norm [https://perma.cc/F2FP-EN9H].

sufficiently important agency practice to deserve scholarly and public attention. In Part III, we evaluate norming from the standpoint of the public good. Agencies often engage in norming, but should they? An argument can be made that norming is a reasonable way to proceed when regulators are highly uncertain about best practices, but we argue that cost-benefit analysis is the better approach. The problem with norming is that often even the average or high-quality practices within an industry cause harm to the public, justifying a regulatory response. We suggest that the major reason for norming is that it is politically attractive. Industry opposition to regulation is often intense, but when the burden of regulation falls on only the worst firms, the industry may not be opposed to it. The leading firms in the industry may even support the regulation because the outliers harm the reputation of the industry or pose costly threats to the dominance of the stronger firms. Finally, in Part IV, we further illustrate the attraction and limitations of norming by discussing instances in which courts have engaged in norming. The most familiar example comes from the jurisprudence of the Eighth Amendment, which requires courts to strike down punishments that are, in terms of harshness, outliers from the statistical distribution represented by the states.

I. REGULATORY STANDARDS AND DECISION PROCEDURES

A. Legal Standards

When Congress creates administrative agencies and gives them directions, it usually uses broad language that is susceptible to multiple interpretations. For example, one section of the Clean Air Act, which governs emissions from power plants, instructs the Environmental Protection Agency ("EPA") to issue regulations that are "appropriate and necessary." The language means not only that the EPA should issue regulations when appropriate and necessary, but also that the *strictness* of a regulation should be "appropriate and necessary." Anytime an agency regulates, it must choose a level of strictness, and that level could range from zero or de minimis, to extreme—in this case, for example, mandating an emission level of zero, which would destroy the power industry. Congress evidently wanted the EPA to avoid both extremes but gave no guidance as to how strict the

^{6. 42} U.S.C. § 7412(n)(1)(A) (2012).

^{7.} See Michigan v. EPA, 135 S. Ct. 2699, 2705 (2015).

regulation should be, within the vast range between de minimis and maximal.

In other cases, Congress provided more concrete instructions while still leaving much to the agency's discretion. For instance, one section of the Clean Water Act instructs the EPA to mandate the "best technology available for minimizing adverse environmental impact." This language is less vague than "appropriate and necessary," but it still leaves much in doubt. Is the "best" technology the most effective (i.e., cleanest) technology, or the most efficient (i.e., cost-effective) technology? For a technology to be "available," must it already be in use, or can it be on the drawing board? And so forth.

Agencies address these ambiguities by offering interpretations or relying on decision procedures, which are reported in various regulatory documents. Under the *Chevron* doctrine, courts accept reasonable interpretations. The courts have sanctioned regulations based on cost-benefit analysis as well as regulations based on other types of methodologies. However, the fact that an agency has legal authority under *Chevron* to select a particular level of regulation does not mean that the level of regulation it selected was well chosen. Agencies have been criticized frequently both for excessively strict and insufficiently strict regulation. These criticisms are often based on cost-benefit analyses, which evaluate regulations by comparing the burden on industry or consumers with the monetized benefits the regulations sought to achieve. In an effort to remedy this problem, a succession of presidents (beginning with Reagan and extending through Obama and Trump) have required most agencies to produce

^{8. 33} U.S.C. § 1326(b).

^{9.} The administrative state is far too vast, and the various regulatory statutes far too numerous, for us to canvas even a small portion of them here. For a partial catalog of major regulatory provisions which highlights the many variations in regulatory language see Jonathan S. Masur & Eric A. Posner, *Cost-Benefit Analysis and the Judicial Role*, 85 U. CHI. L. REV. 935, 982–86 (2018) [hereinafter Masur & Posner, *Judicial Role*].

^{10.} See Chevron, U.S.A., Inc. v. Nat. Res. Def. Council, Inc., 467 U.S. 837, 844 (1984) (explaining the doctrine); Jonathan S. Masur & Eric A. Posner, *Against Feasibility Analysis*, 77 U. CHI. L. REV. 657, 658, 668–70 (2010) [hereinafter Masur & Posner, *Against Feasibility Analysis*] (discussing the relationship of courts to different types of analysis).

^{11.} See Cecot & Viscusi, supra note 2, at 578 (documenting judicial deference to agency costbenefit analysis); Jacob Gersen & Adrian Vermeule, *Thin Rationality Review*, 114 MICH. L. REV. 1355, 1359 (2016) (documenting cases in which courts have been deferential to agency choice of methodology).

^{12.} See, e.g., STEPHEN BREYER, REGULATION AND ITS REFORM 197–240 (1982) (discussing examples of over- and underregulation in the areas of trucking, rent control, and environmental pollution).

cost-benefit analyses each time they promulgate regulations with economic impacts of more than \$100 million per year.¹³ This requirement has become entrenched.¹⁴

The fact that agencies are required to perform cost-benefit analysis when regulating does not mean that they always use cost-benefit analysis to decide how stringently to regulate. In some cases, statutes appear to bar the agencies from relying on a cost-benefit analysis. Moreover, even when they use cost-benefit analysis, often different levels of regulatory strictness may all be consistent with a cost-benefit standard. Accordingly, agencies have typically relied upon a number of different decision procedures or methodologies for selecting regulatory standards, which we describe below. ¹⁶

B. Decision Procedures

Cost-benefit analysis. Under a cost-benefit analysis, an agency issues a regulation if the benefits exceed the costs. The costs typically include the expense of compliance, which may involve installing safety devices, training workers, and discontinuing production methods—capital and labor expenses borne by industry and passed on to consumers as higher prices, shareholders as lower returns, and workers as lower wages or layoffs. The benefits typically involve improvements in public health, safety, convenience, and other forms of well-being. The major virtue of cost-benefit analysis is that if, as is often claimed, the regulator's goal is to improve public welfare, the decision procedure enables the agency to identify all aspects of public welfare that the regulation might affect, and provides a straightforward means for evaluating it.

The simple formulation masks numerous complexities and problems, both normative and methodological—the topic of a vast literature.¹⁷ We will not rehearse these problems here, except to note

^{13.} See Exec. Order No. 12,291, 46 Fed. Reg. 13,193, 13,193 (Feb. 19, 1981).

^{14.} See Masur & Posner, Judicial Role, supra note 9, at 944 (observing that statutes almost always direct regulators to consider the costs and benefits of regulations).

^{15.} See, e.g., Whitman v. Am. Trucking Ass'ns, 531 U.S. 457, 486 (2001) (holding that the statute prohibits the EPA from considering costs in rulemaking).

^{16.} See generally, e.g., ADLER & POSNER, supra note 1 (discussing decision-making procedures that agencies rely on and comparing them to cost-benefit analysis); JAMES MCCARTHY & CLAUDIA COPELAND, CONG. RESEARCH SERV., R41561, EPA REGULATIONS: TOO MUCH, TOO LITTLE, OR ON TRACK? (2016) (describing major EPA regulatory actions involving a variety of methodologies discussed infra Part I.B).

^{17.} See, e.g., ACKERMAN & HEINZERLING, supra note 1, at 37–40 (noting that cost-benefit analysis tends to overestimate the costs of regulations); John C. Coates IV, Cost-Benefit Analysis

one of them that is relevant to our current topic. Because of the complexity of the economy and human behavior, it is often difficult to determine whether an incremental increase in the stringency of a regulation will produce more net benefits or more net costs. Agencies that demand a high degree of certainty before regulating may thus end up regulating too little, while agencies that forge ahead despite uncertainty are often accused of recklessness. For the same reason, agencies may find it difficult to defend reasonable but speculative judgments when their regulations are challenged in court.¹⁸

Feasibility analysis. Because some statutes require agencies to implement regulations where "feasible," an idea has developed that agencies should conduct "feasibility analysis," which means that the agency should regulate as strictly as possible short of driving firms or industries out of business. Agencies that conduct feasibility analysis sometimes try to predict a regulation's effect on unemployment within the industry, and they curtail regulation if the predicted effect seems excessive; at other times, they try to predict how many firms will be driven into bankruptcy, and again curtail regulation if the number seems too large. On the state of the second second

Feasibility analysis is, in principle, a simpler and more manageable procedure than cost-benefit analysis because the regulator does not need to evaluate all the effects of a regulation, only some of them. But this is also the chief objection to feasibility analysis. Because consumers and investors incur costs from regulation, and their well-being is part of the public good, their losses should be taken into account by the agency.²¹ Other problems with feasibility analysis include its focus on

of Financial Regulation: Case Studies and Implications, 124 YALE L.J. 882, 882 (2014) (pointing out accuracy problems with using cost-benefit analysis); Jeffrey N. Gordon, *The Empty Call for Benefit-Cost Analysis in Financial Regulation*, 43 J. LEGAL STUD. 351, 351 (2014) (detailing the problems of applying cost-benefit analysis to financial regulations).

^{18.} See generally Jonathan S. Masur & Eric A. Posner, Unquantified Benefits and the Problem of Regulation Under Uncertainty, 102 CORNELL L. REV. 86 (2015) [hereinafter Masur & Posner, Unquantified Benefits] (discussing this point); Amy Sinden, The Problem of Unquantified Benefits (Dec. 17, 2017) (unpublished manuscript), https://papers.ssrn.com/sol3/papers.cfm? abstract_id=3087370 [https://perma.cc/XQ7Z-SWDK] (finding that EPA excluded identified benefits from many CBAs due to data limitations).

^{19.} See David M. Driesen, Distributing the Costs of Environmental, Health, and Safety Regulation: The Feasibility Principle, Cost-Benefit Analysis, and Reform, 32 B.C. ENVTL. AFF. L. REV. 1, 1 (2005) (explaining the benefits and application of the feasibility principle).

^{20.} See Masur & Posner, Against Feasibility Analysis, supra note 10, at 657 (describing two such regulations).

^{21.} Id. at 682-84. But see David M. Driesen, Two Cheers for Feasible Regulation: A Modest Response to Masur and Posner, 35 HARV. ENVIL. L. REV. 313, 318-20 (2011) (providing

business failure (which is not necessarily bad), and the ambiguity of the regulatory standard.

Narrow tradeoffs. In some cases, agencies focus on a few of the most important and salient effects of regulations while ignoring others.²² Consider, for example, a regulation that approves a pharmaceutical. The drug might reduce the risk of one bad outcome (including death) but also create risks of others. In risk-risk analysis, as this mode of analysis is sometimes called, the agency evaluates a regulation according to its impact on a narrow range of severe risks (death or serious injury or illness) while ignoring other effects on well-being, which may be difficult to quantify.

Like feasibility analysis, risk-risk analysis neglects many of the welfare effects of regulation. Risk is not the only thing that matters; so does, for example, the price tag on an automobile.

Ouality-adjusted life years and cost-effectiveness analysis. In healthcare regulation, an ambitious effort has been made to evaluate medical procedures according to how much they extend life, adjusted by quality.²³ The approach reflects the intuition that a medical procedure that extends life by ten years without alleviating suffering might be worse than an alternative medical procedure that extends life by eight years but does alleviate suffering. The quality-adjusted life years ("QALY") approach is meant to reflect that individuals often prefer the second procedure to the first. Since cost remains a consideration – hospitals cannot spend an infinite amount of money on medical procedures—but is not directly included in the analysis, this type of procedure is a type of cost-effectiveness analysis. On this approach, the question is: Given a budget, how is that budget best spent to advance well-being? A virtue of this approach is it avoids the problems of monetization. The defect is that a budget must be determined, and it is hard to see how the agency (or Congress) can determine the budget in the first place without performing cost-benefit analysis or another form of welfare analysis.

Break-even analysis. Sometimes an agency is able to estimate the costs of a regulation but not the benefits; or, on rare occasions, the

normative justifications for feasibility analysis).

^{22.} Jonathan Baert Wiener & John D. Graham, *Resolving Risk Tradeoffs*, *in* RISK VERSUS RISK: TRADEOFFS IN PROTECTING HEALTH AND THE ENVIRONMENT 226, 228–29 (John D. Graham & Jonathan Baert Wiener eds., 1995).

^{23.} See Matthew D. Adler, QALYS and Policy Evaluation: A New Perspective, 6 YALE J. HEALTH POL'Y, L., & ETHICS 1, 12–15 (2006) (discussing different approaches to evaluating the quality of medical care).

benefits but not the costs. This might be because the benefits are hard to price, but it is more commonly used when the benefits themselves are simply uncertain, such as when the agency is unsure how many premature deaths the regulation is likely to prevent.²⁴ In such a case, an agency employing break-even analysis would calculate the "break-even point": the quantity of benefits that the regulation must produce in order for costs to equal benefits.²⁵ Thus, for instance, imagine that a regulation is expected to cost \$100 million, and the agency values each life saved at \$10 million. The break-even point for this regulation is ten lives.

The problem with break-even analysis is that it does not actually tell the agency whether or not to regulate (much less how stringently to regulate). In the example above, what good does it do the agency to know that the break-even point is ten lives if the agency does not know how many lives the regulation will save? In order to actually make decisions, the agency must formulate some estimate of the likely benefits or have some intuitive sense of whether benefits will exceed costs. Break-even analysis thus often reduces to a kind of incomplete cost-benefit analysis.

Intuitive, or ad hoc, balancing. This approach involves a broad and comprehensive look at all the possible effects of regulation, akin to cost-benefit analysis, but without monetization of the benefits (and sometimes the costs as well). In these cases, the agency often insists that the benefits cannot be reliably monetized because of the uncertainty of the effects of the regulation or the nature of the benefits, which can be intangible and abstract, such as the pleasure that people derive from knowing that wilderness is preserved even if they do not visit it.²⁷ When the agency regulates, it does so on the ground that the benefits justify the costs even though a formal cost-benefit analysis cannot be performed.

Intuitive balancing is ubiquitous in daily life as well as in government. When employers offer amenities to employees, they often rely on a rough intuitive sense and do not bother trying to do a cost-

^{24.} Regulation does not actually "save lives," in the sense that everyone will die eventually. Accordingly, some experts speak of regulation as "prolonging life" or "preventing premature death." We use these various terms interchangeably here.

^{25.} Daniel A. Farber, *Breaking Bad? The Uneasy Case for Regulatory Breakeven Analysis*, 102 CAL. L. REV. 1469, 1487–89 (2014).

^{26.} Masur & Posner, Unquantified Benefits, supra note 18, at 93.

^{27.} See Eric A. Posner & Cass R. Sunstein, Moral Commitments in Cost-Benefit Analysis, 103 VA. L. REV. 1809, 1815–16 (2017).

benefit analysis, which may be unreliable. When governments build monuments, parks, and other public amenities, they will typically calculate the costs but often rely on a rough sense of the public interest in these amenities rather than try to monetize the benefits. Thus, intuitive balancing should not be dismissed as out of hand. But its major defect is that because benefits and costs are not fully monetized, the decisionmaker may make an error or be subject to some type of bias. It is also difficult for outsiders, including researchers and auditors, to evaluate the project.

Democratic procedures. Finally, agencies always solicit the views of regulated entities, as required by law.²⁸ Sometimes agencies go farther and try to arrange agreements, votes, and other forms of participation among those directly affected by a regulatory program.²⁹ Within constraints, and subject to the agency's supervision, a form of democracy prevails, in the sense that the ultimate regulation or project emerges from debate and presumably reflects the self-interested calculations of the affected parties.³⁰ Under the democratic approach, the agency avoids the burden of evaluating potential regulations based on a notion of the public good, but takes the risk that the democratic procedure it chooses ends up excluding some affected people or giving improper weight to sophisticated parties who figure out how to game the system.

There are not always distinct lines between these approaches: overall, agencies frequently adopt a kind of pluralistic approach, defending their regulations by claiming that they are consistent with multiple decision procedures. Agencies often estimate valuations and report them without performing a complete cost-benefit analysis, or estimate some valuations while ignoring others.³¹ Regulatory impact analyses often include a range of overlapping approaches. In many of them, agencies seem to engage in intuitive balancing and cost-benefit analysis, and also to take into account concerns about feasibility and unemployment.³² And, as we will demonstrate, actual agency practice

^{28.} See 5 U.S.C. § 553 (2012) (mandating opportunities for interested parties to voice their opinions in the rulemaking process).

^{29.} See Cary Coglianese, Assessing Consensus: The Promise and Performance of Negotiated Rulemaking, 46 DUKE L.J. 1255, 1256–57 (1997) (describing the process of negotiated rulemaking).

^{30.} For some examples, see Karen Bradshaw, Democratic Risk Management (unpublished manuscript) (on file with Duke Law Journal).

^{31.} Masur & Posner, Unquantified Benefits, supra note 18, at 112–15.

^{32.} Id. at 117-18.

often involves a kind of norming, even if the agency is nominally using one of these other decision procedures.

II. NORMING IN PRACTICE

A. What Is Norming?

Norming is yet another approach to regulation. It can take different forms, and so, to ground intuitions, we start with a simple example.

Imagine that the EPA must regulate a particular practice in a particular industry, for example, ozone emissions from power plants. Upon investigation, it learns that the various power plants emit different amounts of ozone. There could be a number of reasons for this variation. For example, some plants might have been constructed more recently with the best new technology, which results in less ozone emission just because of the efficiency of that technology. Alternatively, some plants might have better technology because they are operated more cautiously by managers who worry about legal and reputational consequences, or because they are located in states or other jurisdictions where local legal standards for pollution are stricter. Or plants might not emit much ozone because of the particularities of their location, which might allow them to use inputs or adopt production processes that generate less ozone than other plants do. We can imagine many other reasons; we explore some of them below. For now, the basic point is that there will be natural variation in ozone emissions across plants.

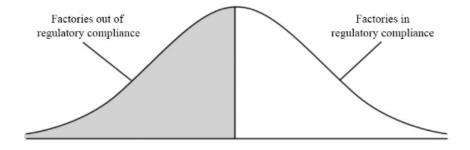
The exact shape of that distribution will also depend on the circumstances, but our argument does not depend on that shape having any specific form. The major point is that all (realistic) distributions have tails. At the left tail, firms emit more ozone than other firms; at the right tail, they emit less. In the middle of the distribution, the firms cluster around average levels of emissions. We also bracket, within limits, the nature of the variable in question. The EPA may be concerned about the overall level of emission per plant; or the level of emission relative to something else, like units of production; or the costs that the firms have incurred in reducing emissions. The variable will be normatively relevant to whatever EPA's statutory mandate is—presumably, to advance the well-being of people who are exposed to the pollution, or of people generally (including consumers and workers).

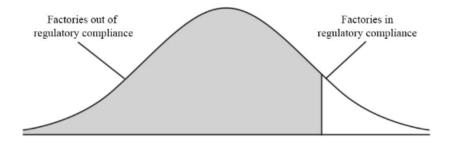
[Vol. 68:1383

To understand what norming is, let's start with how the EPA would approach the problem of setting a level of regulatory strictness using cost-benefit analysis. In principle, the EPA could require firms to reduce ozone emissions to zero (equivalently: to install expensive technology or shut down production), or the EPA could impose a de minimis regulation (requiring the plants to do nothing at all), or anything in between. A cost-benefit analysis tells the EPA to set the level that maximizes benefits (usually in terms of human health, including reduced mortality risk, lower medical expenses, and so on) relative to the costs to the firms. The best regulation based on a cost-benefit analysis could turn out to require all firms, most firms, a few firms, or no firms to reduce emissions. Everything depends on what the underlying variables are.

In the case of norming, the EPA derives from the distribution itself the proper level of regulation. We define norming to mean that the EPA sets the level of regulatory strictness somewhere between the best firm and zero. Every firm that exceeds the standard may continue to conduct business as usual. Every firm that falls below the standard must bring its production into compliance with the standard.

Figure 1: Examples of Norming





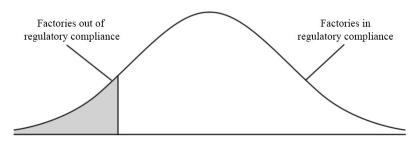


Figure 1 illustrates the simple point we are trying to make. Imagine that the horizontal axis represents a variable of interest to the regulator—such as how effective a factory is at eliminating pollution, with dirtier factories at the left end of the distribution and cleaner factories at the right end of the distribution. The vertical axis represents the number of factories at any given level of pollution. While the examples in Figure 1 all show a normal curve, the distribution could have any shape. The vertical line shows the "norm" chosen by the regulator. The factories that fall to the left of the vertical line are out of regulatory compliance. If the regulation is enforced, those factories will be either shut down or brought into compliance. As a result, the part of the post-regulation distribution represented by the shaded area will be truncated.

An agency that engages in norming, as we define it, could set the standard at any location along the distribution. A weak standard would be located at the left side of the distribution; nearly all firms would be in compliance. A strict standard would be located at the right side of

the distribution; nearly all firms would be out of compliance. Norming targets the tail of a distribution, but there is nothing inherent to the concept of norming that defines how much of that tail—whether just the worst-behaving firms, or a much broader swath of firms—will be forced to change behavior. The distinctive feature of norming is that the regulatory standard is internal to existing practices of the industry rather than derived from exogenous factors like cost, benefit, and risk. It is based on the distribution of existing firm practices, not an external normative framework.

Another question raised by norming is the nature of the variable of interest to the regulator. In our example, we suggested that an agency might be concerned about the amount of pollution emitted per factory. However, an agency might care more about the amount of pollution per unit of production, or per unit of social benefit, or the social harm per unit of production, or some other measure. As we will see below, agencies norm on the basis of a range of different variables.

In some cases, agencies explicitly acknowledge that they are engaging in norming, and sometimes the governing statutes even require it. This is particularly true in the context of environmental law. In other cases, another type of decision procedure, such as feasibility analysis, reduces to norming as it is practiced by agencies. Finally, in a third category of cases, agencies engage in norming as a shortcut, anticipating that it will lead to good, though not ideal, regulation.

In the sections that follow, we survey some of the most important regulatory agencies, spanning a wide variety of areas of law. We demonstrate the ways in which those agencies rely upon norming in their regulatory decision-making.

B. Environmental Law

The EPA relies substantially upon norming. In some cases, a statute explicitly directs the agency to engage in norming; in other cases, the agency has interpreted its governing statutes to require norming, even when other options might be available. Here, we focus on two EPA case studies, one based upon the Clean Water Act, and one based upon the Clean Air Act. We then briefly survey other sections of the environmental laws and describe the ways in which they require the EPA to engage in norming as well.

1. Clean Water Act. The Clean Water Act requires the EPA to regulate the discharge of conventional pollutants from existing point sources by mandating the "best practicable control technology

currently available."³³ The statute further directs the EPA to determine the best practicable control technology by considering:

In applying this language, the EPA has employed a regulatory methodology that it terms "average of the best." The EPA identifies the "best-performing" polluters within the category of polluters being regulated—those who emit the least pollution—and requires all the polluters to perform as well as the average of the best-performing polluters—hence, "average of the best." The "average of the best" standard appears to have originated in congressional debates over the Clean Water Act in 1972. The standard was initially proposed by Senator Edmund Muskie, the sponsor and principal drafter of the Clean Water Act, during Senate floor debates over the Clean Water Act. during Senate floor debates over the Clean Water Act.

One example of this methodology comes from the EPA's 1987 regulation of producers of organic compounds, plastics, and synthetic fibers.³⁷ Manufacturers of these products emit a wide variety of hazardous pollutants.³⁸ In the course of its regulation, the EPA first identified 304 sources of pollution—factories or plants—that would be subject to regulation.³⁹ Of these 304 sources, it then selected the ninetynine sources that were employing the "best" technology to control

^{33. 33} U.S.C. § 1311(b)(1)(A) (2012).

^{34.} See id. § 1314(b)(1)(B).

^{35.} Thomas B. Arnold, Effluent Limitations and NPDES: Federal and State Implementation of the Federal Water Pollution Control Act Amendments of 1972, 15 B.C. L. Rev. 767, 767–83 (1974).

^{36. 118} CONG. REC. 33696 (daily ed. Oct. 4, 1972) (statement of Sen. Muskie) ("The Administrator should establish the range of 'best practicable' levels based upon the average of the best existing performance by plants of various sizes, ages, and unit processes within each industrial category.").

^{37.} Organic Chemicals and Plastics and Synthetic Fibers Category Effluent Limitations Guidelines, Pretreatment Standards, and New Source Performance Standards, 52 Fed. Reg. 42,522 (Nov. 5, 1987).

^{38.} Id. at 42,526-27.

^{39.} Chem. Mfr. Ass'n v. EPA, 870 F.2d 177, 208-09 (5th Cir. 1989).

emissions.⁴⁰ Of those ninety-nine sources, the EPA then selected the seventy-one that had achieved the greatest pollution reduction—the plants whose emissions were no more than forty milligrams of pollutant material per liter of water discharged into the public waterways.⁴¹ The EPA set the regulatory standard equal to the average level of existing pollution control at these seventy-one plants.⁴²

At first glance, it might appear as though the EPA has normed to a fairly stringent degree. In setting the regulatory standard equal to the average of the best seventy-one plants, the agency pegged its regulation to (approximately) the thirty-sixth-best-performing source, out of 304 sources subject to the regulation—roughly the 88th percentile of all existing sources. However, the agency makes clear that the regulation would not be nearly so onerous as that description might sound. According to the agency, the appropriate technology was already "in place at 156 of 304 direct discharging plants" to be regulated.⁴³ Accordingly, of the 304 regulated emitters of pollution, roughly thirtysix would already be in compliance with the regulation, and another 120 would have the necessary pollution control equipment in place and need only to operate it properly. Only 148 of 304 plants—49 percent were required to construct or install new equipment, at a total cost of \$215.8 million. 44 Thus, the norm was set close to the median, as in the first example in Figure 1.

This regulation dealt with "conventional" pollutants, which are governed under the Clean Water Act by the "best practicable technology" standard. Other sections of the Clean Water Act variously direct the EPA to mandate the "best technology available for minimizing adverse environmental impact,"⁴⁵ the "best conventional pollutant control technology,"⁴⁶ the "best available technology economically achievable,"⁴⁷ and the "best available demonstrated"

^{40.} *Id.* at 208; Organic Chemicals and Plastics and Synthetic Fibers Category Effluent Limitations Guidelines, Pretreatment Standards, and New Source Performance Standards, 52 Fed. Reg. at 42,534–35. The agency concluded that the best technology was "biologic treatment," followed by "secondary clarification as necessary to assure adequate treatment of solids." *Id.*

^{41.} Id. at 42,534-35.

^{42.} Chem. Mfrs. Ass'n, 870 F.2d at 208.

^{43.} Organic Chemicals and Plastics and Synthetic Fibers Category Effluent Limitations Guidelines, Pretreatment Standards, and New Source Performance Standards, 52 Fed. Reg. at 42.536–37.

^{44.} Id. at 42,537.

^{45. 33} U.S.C. § 1326(b) (2012).

^{46.} *Id.* § 1311(b)(2)(E).

^{47.} Id. § 1311(b)(2)(A)(i).

control technology."⁴⁸ Each of these standards involves some type of norming, typically selected by the EPA with regard to the legislative history of the Clean Water Act. For instance, the "best available technology economically achievable" applies to the EPA's regulation of "toxic" pollutants,⁴⁹ such as cyanide,⁵⁰ which are especially harmful to human health and can be fatal in small doses. Here, too, the language is ambiguous and could permit the application of a variety of potential standards. And here, too, the EPA has adopted a particular rule based upon its reading of the legislative history. When regulating under the "best available technology" standard, the EPA pegs its regulation to the single best-performing plant—the source with the lowest level of pollution emitted.⁵¹

This is, of course, the most stringent possible version of norming—norming to the furthest right-tail outlier. However, while this is the most stringent statutory standard contained within the Clean Water Act,⁵² even this standard directs the agency to regulate based upon technology that already exists and is in use within the industry. The agency does not mandate the development or installation of new technology that no firm yet employs.

2. Clean Air Act. Unlike the Clean Water Act, the Clean Air Act includes a statutory standard that explicitly demands norming. Section 112 of the Clean Air Act authorizes the EPA to regulate sources of "hazardous" pollutants, which are particularly dangerous airborne chemicals that Congress and the agency have selected and listed.⁵³ The statute requires that the EPA regulate so as to produce "the maximum degree of reduction in emissions of the hazardous air pollutants."⁵⁴ The

^{48.} *Id.* § 1316(a)(1).

^{49.} Id. § 1311(b)(2)(A)(i).

^{50. 40} C.F.R. §§ 414.91, .101 (2018).

^{51.} See Kennecott v. EPA, 780 F.2d 445, 448 (4th Cir. 1985) (citing COMM. ON PUB. WORKS, 93D CONG., A LEGISLATIVE HISTORY OF THE WATER POLLUTION CONTROL ACT AMENDMENTS OF 1972, at 170, 789 (Comm. Print 1973)). The production of organic chemicals, plastics, and synthetic fibers also involves the release of these types of chemicals, and so the EPA set limits on those types of pollutants in the same regulation as well. Chem. Mfrs. Ass'n v. EPA, 870 F.2d 177, 226–27 (5th Cir. 1989) (citing Organic Chemicals and Plastics and Synthetic Fibers Guidelines, Fed. Reg. 42,522, 42,538–40 (Nov. 5, 1987) (codified at 40 C.F.R. pts. 414 and 416)). David Driesen describes this approach as "follow-the-leader." Driesen, Distributing the Costs of Environmental, Health, and Safety Protection, supra note 19, at 44–46.

^{52.} Entergy Corp. v. Riverkeeper, Inc., 556 U.S. 208, 244 (2009) (Stevens, J., dissenting).

^{53. 42} U.S.C. § 7412(b).

^{54.} Id. § 7412(d)(2); see also id. § 7412(g)(2)(A) ("After the effective date of a permit program... no person may modify a major source of hazardous air pollutants... unless the

statute then defines "maximum degree of reduction" differently for new pollution sources—those that are constructed after regulation is already in place—and existing sources, those that predate regulation. For new sources, the statute provides that the EPA must prescribe emissions standards that are at least as stringent as "the emission control that is achieved in practice by the best controlled similar source." This is equivalent to the Clean Water Act's "best available control technology" standard, though here it is written into the statute rather than having been created by the agency. For existing sources of pollution, the statute directs the EPA to promulgate standards that are at least as stringent as "the average emission limitation achieved by the best performing 12 percent of the existing sources." This is the Clean Air Act's version of "average of the best," here again written directly into the statute. The control of the statute.

Notably, the statute does not require that the agency regulate only to the standard set by the average of the best-performing 12 percent. This is only a floor; the agency may regulate more stringently if it wishes.⁵⁸ In practice, however, the EPA regularly sets its regulatory standards equal to the average of the best 12 percent. For instance, in 2004, the EPA issued a regulation limiting hazardous air pollutant emissions from boilers and process heaters.⁵⁹ These types of heaters

Administrator... determines that the maximum achievable control technology emission limitation under this section for existing sources will be met." (emphasis added)). This is sometimes referred to as requiring the "maximum achievable control technology" (MACT). The two formulations are equivalent.

- 55. Id. § 7412(d)(3).
- 56. *Id.* § 7412(d)(3)(A).
- 57. Section 112 of the Clean Air Act in its current form was passed as part of the Clean Air Act Amendments of 1990. See Clean Air Act Amendments of 1990, Pub. L. No. 101-549, § 301, 104 Stat. 2399, 2531–74 (1990) (codified as amended at 42 U.S.C. § 7412). By the time this section was enacted into law, the EPA had been using the "average of the best" standard (and the "best-performing" standard) for decades. See supra notes 35–36 and accompanying text. This provided Congress with a model for how to draft the new statute.
 - 58. The statute states that emission standards promulgated under this subsection:
 - [S]hall not be less stringent, and may be more stringent than—
 - (A) the average emission limitation achieved by the best performing 12 percent of the existing sources... or
- (B) the average emission limitation achieved by the best performing 5 sources... in the category or subcategory for categories or subcategories with fewer than 30 sources.
 42 U.S.C. § 7412(d)(3).
- 59. See National Emission Standards for Hazardous Air Pollutants for Industrial, Commercial, and Institutional Boilers and Process Heaters, 69 Fed. Reg. 55,218, 52,218 (Sept. 13, 2004) (codified at 40 C.F.R. pt. 63). A process heater is a type of heater used to heat liquids, and it is often used for food or chemical processing, hence the name.

emit a range of hazardous chemicals, including arsenic and chromium.⁶⁰ First, the EPA divided the boilers into eighteen categories and classified the hazardous air pollutants into four types, for a total of seventy-two boiler-pollutant subcategories to be regulated.⁶¹ In accordance with the statute, the EPA then determined the "average of the best" polluters for these seventy-two subcategories. For twenty-five of them, the agency set emissions standards.⁶² For the other forty-seven, the agency refused to impose any sort of emissions limitation whatsoever, because "the best-performing sources were not achieving emissions reductions through the use of an emission control system."⁶³ That is, even the "best-performing" sources were doing nothing to reduce their emissions.⁶⁴

The EPA then announced that it would not impose more stringent regulation than that dictated by the "average of the best." The agency explained:

As documented in the memorandum "Methodology for Estimating Costs and Emissions Impacts for Industrial, Commercial, and Institutional Boilers and Process Heaters National Emission Standards for Hazardous Air Pollutants" in the docket, EPA did consider the cost and emission impacts of a variety of regulatory options more stringent than the MACT floor for each subcategory. The EPA recognizes that for some subcategories, more stringent controls than the MACT floor can be applied and achieve additional emissions reductions. However, EPA also determined that the cost impacts of such controls were very high. Considering both the costs and emissions reductions, EPA determined that it would be infeasible to require any options more stringent than the floor level. 65

The document referenced in the EPA's explanation does indeed include cost estimates for two more stringent regulatory options.⁶⁶

^{60.} Id.

^{61.} See id. at 55,222–24; Nat. Res. Def. Council v. EPA, 489 F.3d 1250, 1254–55 (D.C. Cir. 2007).

^{62.} Nat. Res. Def. Council, 489 F.3d at 1254-55.

^{63.} National Emissions Standards for Hazardous Air Pollutants for Industrial, Commercial, and Institutional Boilers and Process Heaters, 69 Fed. Reg. at 55,233.

^{64.} Nat. Res. Def. Council, 489 F.3d at 1254-55.

^{65.} National Emissions Standards for Hazardous Air Pollutants for Industrial, Commercial, and Institutional Boilers and Process Heaters, 69 Fed. Reg at 55,237.

^{66.} See Memorandum from Roy Oommen, Eastern Research Group, to Jim Eddinger, U.S. Envtl. Prot. Agency, Methodology for Estimating Cost and Emissions Impacts for Industrial, Commercial, and Institutional Boilers and Process Heaters National Emission Standards for Hazardous Air Pollutants 9–14 (Oct. 2002) (providing cost estimates for two more stringent

However, it does not include any comparison between the costs of these regulatory options and the benefits they would be expected to produce. For that, one must turn to the EPA's own Regulatory Impact Analysis ("RIA"). The RIA includes calculations of the costs and benefits of the regulation the EPA eventually chose, plus *one* of the more stringent alternatives described in the "Methodology" document. Under both the rule the agency selected and the one alternative it analyzed, the net benefits of the regulation are significant—on the order of \$15 billion, depending on the discount rate chosen. At the same time, the EPA concluded that the more stringent regulation would produce slightly lower net benefits than the laxer regulation it selected.

It is thus possible that the EPA was justified in regulating only to the level of the "average of the best," which meant leaving forty-five heater/pollutant subcategories unregulated. However, the agency did not analyze the other more stringent regulatory option described in the "Methodology" document, much less a comprehensive set of alternatives. ⁷¹ By confining itself to an examination of existing practices, rather than engaging in a full-fledged cost-benefit analysis, the agency committed itself to norming.

Many other parts of the Clean Air Act similarly speak in the language of norming, even though they do not require it so explicitly as section 112 does. Above, we cited a section of the Clean Air Act that calls for the agency to regulate to the extent "appropriate and necessary." As we noted, this ambiguous language does not offer the agency much guidance and does not appear to contemplate norming. But other parts of the law are clearer. One section instructs the EPA to mandate the "best system of emission reduction . . . adequately

regulatory options in Tables 3-2 and 3-3).

^{67.} Id.

^{68.} U.S. ENVTL. PROT. AGENCY, REGULATORY IMPACT ANALYSIS FOR THE INDUSTRIAL BOILERS AND PROCESS HEATERS NESHAP 10-2 tbl.10-1 (2004), https://www3.epa.gov/ttnecas1/regdata/RIAs/indboilprocheatfinalruleRIA.pdf [https://perma.cc/4V49-RYHY].

^{69.} *Id.* at 10-51. When costs or benefits will arise in the future, they must be "discounted" to present value to reflect the fact that having a dollar today is more valuable than having the same dollar in a year or ten years. *See* John Bronsteen, Christopher Buccafusco & Jonathan S. Masur, *Well-Being Analysis vs. Cost-Benefit Analysis*, 62 DUKE L.J. 1603, 1684 (2013) (describing discounting).

^{70.} U.S. ENVTL. PROT. AGENCY, *supra* note 68, at 10-51. The agency found that net benefits would drop by \$160 million, or approximately 1 percent of the total, if it adopted the more stringent regulation. *Id*.

^{71.} See id. at 10-2.

demonstrated."⁷² Another requires the "best available control technology,"⁷³ much like the Clean Water Act. And a third mandates "reasonably available control technology."⁷⁴

All of these statutory formulations within the Clean Water Act and Clean Air Act direct the EPA to norm. They instruct the EPA to select a level of regulation based upon "available" or "achievable" technology, presumably already in use by some regulated parties, and mandate that technology across the board. While different statutory sections of the Clean Water Act and Clean Air Act call for regulation at varying levels of stringency, they simply represent different levels of norming. For instance, the EPA norms differently when it regulates under the "best available technology" standard in the Clean Water Act than when it regulates under the "best practicable technology" standard. While the location of the "norm" may be different, the underlying norming methodology is the same.

C. Workplace Safety

The Occupational Safety and Health Act authorizes the Occupational Safety and Health Administration ("OSHA") to promulgate regulations regarding workplace safety. OSHA must impose the regulation "which most adequately assures, to the extent feasible, on the basis of the best available evidence, that no employee will suffer material impairment of health or functional capacity." This statutory language gave rise to so-called "feasibility analysis," which we criticized in an earlier article. Under feasibility analysis, the agency imposes the strictest possible regulation that will not lead to mass layoffs or bankrupt significant numbers of firms within the regulated industry.

Feasibility analysis involves a kind of norming. In broad strokes, the feasibility approach directs OSHA to avoid imposing substantial regulatory costs on an industry. One obvious means of accomplishing this is to set regulatory standards that many firms within the industry

^{72. 42} U.S.C. § 7411(a)(1) (2012).

^{73.} *Id.* § 7475(a)(4).

^{74.} *Id.* § 7502(c)(1).

^{75.} See Entergy Corp. v. Riverkeeper, Inc., 556 U.S. 208, 220–21 (2009).

^{76. 29} U.S.C. § 655(b)(5) (2012).

^{77.} See generally Masur & Posner, Against Feasibility Analysis, supra note 10 (critiquing feasibility analysis).

^{78.} Id. at 657.

already meet, thus imposing no additional costs on those firms. Indeed, this is precisely how OSHA often regulates. We offer three examples.

The first comes from a major OSHA rule on workplace air contaminants.⁷⁹ In this regulation, OSHA identified hundreds of hazardous chemicals to which employees are exposed in the workplace.⁸⁰ In preparation for the regulation, OSHA surveyed over 1.1 million workplaces.⁸¹ It found that over 500,000 workplaces used one of the chemicals being regulated.⁸² But of those 500,000 workplaces, only 131,005, or roughly 26 percent, "would incur some costs to comply with the new limits." That is, nearly 75 percent of all workplaces that used one of the chemicals at issue were already in compliance with the regulation.

OSHA's relatively weak regulations were the result of a deliberate choice. In setting these standards, OSHA did not engage in "true" feasibility analysis, in the sense of determining how stringently it could regulate without causing mass layoffs or significant bankruptcies. Instead, it relied on standards that had been proposed by the American Conference of Governmental and Industrial Hygienists ("ACGIH"). ACGIH standards are well known in the field for being relatively lax, in part because the ACGIH largely relies upon industry surveys and data when setting them. In fact, there was evidence that the ACGIH

^{79.} Air Contaminants, 54 Fed. Reg. 2332 (Jan. 19, 1989) (codified at 29 C.F.R. pt. 1910).

^{80.} Id. at 2724-25.

^{81.} Id. at 2728 tbl.B-2.

^{82.} Id. at 2726.

^{83.} Id. at 2727, 2728 tbl.B-2.

^{84.} See id. at 2724–25 ("Four hundred of these exposure limits were based on the recommendations of the American Conference of Governmental Industrial Hygienists (ACGIH)...."); Sidney A. Shapiro & Thomas O. McGarity, Not So Paradoxical: The Rationale for Technology-Based Regulation, 1991 DUKE L.J. 729, 737 ("In [OSHA's new air contaminants standard], OSHA adopted less stringent standards for air contaminants by relying almost exclusively on threshold limit values (TLVs) established by the American Conference of Governmental and Industrial Hygienists (ACGIH)....").

^{85.} See, e.g., Barry I. Castleman & Grace E. Ziem, Corporate Influence On Threshold Limit Values, 13 AM. J. INDUS. MED. 531, 537 (1988) (finding that many of the ACGIH standards were promulgated with reference to "unpublished corporate studies"); James C. Robinson, Dalton G. Paxman & Stephen M. Rappaport, Implications of OSHA's Reliance on TLVs in Developing the Air Contaminants Standard, 19 AM. J. INDUS. MED. 3, 10 (1991) (criticizing the ACGIH standards for excessive reliance on industry reporting and inconsistency with the scientific literature); Shapiro & McGarity, supra note 84, at 738 ("[T]he ACGIH ignores published scientific material and relies more heavily on industry-supplied data . . . "). In fact, OSHA's regulation was even laxer than the ACGIH guidelines would have dictated: "OSHA failed to designate 67 substances covered by the rulemaking as carcinogens, and excluded an additional 68 substances from the ruling altogether, despite the cancer designations from NIOSH, ACGIH, NTP, EPA, and IARC."

OSHA never explicitly stated that it was engaged in norming. It is possible that it was unaware of the ACGIH's reliance on norming, that it arrived at these standards after some other type of analysis, and that the resemblance to norming is mere coincidence. Yet it seems reasonable to infer that the agency chose this standard precisely because it had already been so widely adopted. OSHA was surely aware that the ACGIH standards had already been widely adopted, and it must have known of ACGIH's reputation for adopting standards congenial to industry. The standard is also lax—too lax, according to most experts. The only thing to recommend the ACGIH standards is the fact that they had already been widely adopted. It looks very much as if OSHA was just norming to the 25th percentile.

Our second example is a 1991 OSHA rule regulating risks related to bloodborne pathogens such as hepatitis B and HIV.⁹⁰ The purpose of the regulation was to mandate consistent and reliable safety practices for workplaces, such as dentists' or doctors' offices, where

Dalton G. Paxman & James C. Robinson, *Regulation of Occupational Carcinogens Under OSHA's Air Contaminants Standard*, 12 REG. TOXICOLOGY & PHARMACOLOGY 296, 302 (1990). This critique of OSHA's Airborne Contaminants rule is trenchantly made by Shapiro and McGarity as well. *See* Shapiro & McGarity, *supra* note 84 at 736–38.

^{86.} S.A. Roach & S.M. Rappaport, But They Are Not Thresholds: A Critical Analysis of the Documentation of Threshold Limit Values, 17 Am. J. INDUS, MED, 727, 741 (1990).

^{87.} Id.

^{88.} Id.

^{89.} See supra note 84 and accompanying text.

^{90.} Occupational Exposure to Bloodborne Pathogens, 56 Fed. Reg. 64,004 (Dec. 6, 1991) (codified at 29 C.F.R. pt. 1910.1030).

workers might come into contact with blood. OSHA, however, did not create the safety standards out of whole cloth. Rather, the regulation mirrored a set of guidelines that the Centers for Disease Control ("CDC") had released years earlier. Describe the time OSHA got around to promulgating the regulation, most businesses had already implemented their own safety rules based upon the CDC's guidelines and were already in compliance with the rule or close to it. Here is how OSHA described the status quo ante:

Since the requirements of the standard closely follow the guidelines issued by the Centers for Disease Control (CDC) on universal precautions (UP), efforts by many organizations to adhere to the guidelines have created a solid base of practices and technology for the supplemental implementation of the standard. Based on recent surveys conducted by the Agency and other information available in the rulemaking docket, OSHA produced quantitative estimates of the compliance baseline, or extent of current compliance. OSHA found that most establishments have already implemented measures to protect workers from occupational exposure to blood and other potentially infectious materials, and that many are very close to full compliance with this standard.⁹³

Sure enough, after surveying the regulated population, OSHA found that pre-regulatory rates of compliance ranged as high as 85 to 90 percent for certain industries and certain requirements.⁹⁴

It may seem odd or indefensible to criticize an agency for adopting CDC guidelines in its regulation. After all, the CDC is presumably expert in this area, and it may well have selected the optimal level of precautions when formulating its guidelines. However, here that turned out not to be the case. OSHA's regulations proved to be inadequate, particularly with respect to injuries from handling dirty needles. In response, nine years later, Congress passed a new law, the Needlestick Safety and Prevention Act, mandating a new round of bloodborne pathogen regulation. OSHA promulgated new standards, and those remain in effect today.

^{91.} See id. at 64,006-08.

^{92.} Am. Dental Ass'n v. Martin, 984 F.2d 823, 824, 836 (7th Cir. 1993).

^{93.} Occupational Exposure to Bloodborne Pathogens, 56 Fed. Reg. at 64,039.

^{94.} Id. at 64,060-63.

^{95.} Needlestick Safety and Prevention Act, Pub. L. No. 106-430, 114 Stat. 1901 (2000).

^{96.} Quick Reference Guide to the Bloodborne Pathogens Standard, U.S. DEP'T OF LABOR, OCCUPATIONAL SAFETY AND HEALTH ADMIN., https://www.osha.gov/SLTC/bloodbornepathogens/bloodborne_quickref.html [https://perma.cc/PY7J-3FEN].

As with OSHA's air contaminant regulation, the agency never states directly that it is engaged in norming. 97 But we can infer that OSHA likely adopted these standards because they were already in such widespread use. OSHA's industry survey predated its regulatory decision. When it promulgated the regulation, it was aware that a high percentage of firms were already in compliance. It is also unlikely that OSHA arrived at these standards through any other type of decision procedure. The standards are substantially weaker than what either cost-benefit analysis or feasibility analysis would have dictated. 98 Indeed, they were viewed as so insufficient that Congress passed new legislation to mandate stricter standards less than a decade later. Accordingly, even without any explicit indication, it is likely that OSHA's bloodborne pathogen regulations were the result of norming.

Our final example is a 2016 regulation of crystalline silica, which can cause lung cancer and a variety of other serious illnesses if inhaled.⁹⁹ Here, too, OSHA's regulation grew out of widespread agreement on the part of both regulated industry *and* labor groups that regulation was called for:

Both industry and worker groups have recognized that a comprehensive standard is needed to protect workers exposed to respirable crystalline silica. For example, ASTM International (originally known as the American Society for Testing and Materials) has published voluntary consensus standards for addressing the hazards of crystalline silica, and the Building and Construction Trades Department, AFL-CIO also has recommended a comprehensive program standard. These recommended standards include provisions for methods of compliance, exposure monitoring, training, and medical surveillance. The National Industrial Sand Association has also developed an occupational exposure program for crystalline silica that addresses exposure assessment and medical surveillance. ¹⁰⁰

^{97.} Neither does the CDC, which did not have the same reputation as the ACGIH for adopting standards dictated by industry.

^{98.} Recall that under feasibility analysis, OSHA is expected to regulate to the greatest extent possible without causing mass layoffs or widespread firm bankruptcies. Masur & Posner, *Against Feasibility Analysis*, *supra* note 10, at 662–63. Here, fewer than half of the affected firms needed to take any action at all, much less lay off even a single employee. Occupational Exposure to Bloodborne Pathogens, 56 Fed. Reg. at 64,060.

^{99.} Occupational Exposure to Respirable Crystalline Silica, 81 Fed. Reg. 16,286, 16,287 (Mar. 25, 2016) (to be codified at 29 C.F.R. pts. 1910, 1915, 1926).

^{100.} Id. at 16,297.

Not surprisingly, OSHA eventually settled on a regulation with which most industries were already in compliance. Based upon a series of samples of existing firms, the agency found that 74 percent of general industrial firms¹⁰¹ and 51 percent of construction firms already had ambient silica levels below the new regulatory standards.¹⁰²

Here, too, we have no direct evidence that OSHA was engaging in norming, rather than feasibility analysis. But OSHA's economic analysis of its regulation is suggestive, because it seems to belie the agency's claim that it was engaged in feasibility analysis. In its explanation of the regulation, OSHA argued that it had chosen to limit workplace silica emissions to "the lowest level feasible for all affected industries." In this context, OSHA defines feasibility to mean that compliance costs will be no more than 10 percent of firm profits or 1 percent of firm revenues. 104 However, the agency found that compliance costs would equal, on average, only 2.43 percent of profits and 0.06 percent of revenues for maritime and general industrial firms. 105 For construction firms, the average costs would be even smaller: 1.52 percent of profits and 0.05 percent of revenues. 106 If OSHA were serious about regulating up to the limit of what would be economically feasible, one wonders why the agency did not select a more stringent level of regulation that would impose greater costs on industry. 107 This raises the implication that OSHA chose the level of regulatory stringency on the basis of something other than feasibility analysis, such as norming.

^{101.} OCCUPATIONAL SAFETY & HEALTH ADMIN., U.S. DEP'T OF LABOR, FINAL ECONOMIC ANALYSIS AND FINAL REGULATORY FLEXIBILITY ANALYSIS, SUPPORTING DOCUMENT FOR THE FINAL RULE FOR OCCUPATIONAL EXPOSURE TO RESPIRABLE CRYSTALLINE SILICA IV-29, tbl.IV.2-B (2016).

^{102.} Id. at IV-30, tbl.IV.2-C.

^{103.} Occupational Exposure to Respirable Crystalline Silica, 81 Fed. Reg. at 16,287.

^{104.} OCCUPATIONAL SAFETY & HEALTH ADMIN., supra note 101, at VI-97.

^{105.} Id. at VI-14.

^{106.} Id. at VI-97.

^{107.} OSHA might justify its regulation on the grounds that, despite the low average costs, there were eight discrete industries in which compliance costs would exceed 10 percent of profits. *Id.* at VI-14. The agency defended its choice of regulation on the ground that firms in these industries were unlikely to see their actual profits decline by 10 percent. In all probability, they would be able to pass a substantial portion of their compliance costs along to consumers in the form of higher prices without losing significant market share. *See id.* at VI-22. Whether this is correct or not, the agency cannot have it both ways. Either these firms would suffer profit losses in excess of 10 percent, in which case the regulation was too stringent and too costly by OSHA's own standard. Or they would not, in which case the regulation—which imposed average compliance costs well below OSHA's standard—was too lax and should have been strengthened. In either event, this was not the outcome that feasibility analysis would have dictated.

D. Financial Regulation

Banks are heavily regulated because they impose risks on the economy. The harmful externalities arise from two sources. First, because banks play a central role in the financial system, and because banks are linked together through financial transactions, the collapse of one bank can cause the collapse of the entire financial system, resulting in a sudden withdrawal of credit from the economy. Because businesses depend on credit, bank collapse can in turn cause business collapse. Second, because the government supplies insurance to the banking system—to minimize the risk of a financial crisis—banks externalize some of the risks they take on the government and hence the taxpayer. To deter excessive risky financial activities, the government regulates banks.

Much of the risk caused by the banking system comes from banks' reliance on demand deposits for the bulk of their capital needs. As a result, banks are highly leveraged. High leverage leads to high returns for shareholders, but also high risk, which is externalized on taxpayers. To counter this risk, regulators impose capital requirements. These regulations require banks to raise a certain portion of their capital from equity. The capital requirement designates that portion—which has varied from about 5 to 8 percent over the years. For a simple example, if a bank owns assets worth \$100, and the capital requirement is 5 percent, then it can be funded with no more than \$95 of debt. The other \$5 must take the form of equity.

Banks, like other businesses, do not necessarily maximize their profits by relying as much as possible on debt. There are business reasons—related to tax, corporate governance, and other considerations—that cause business to choose varying mixes of debt and equity. Many banks maintain relatively high capital ratios. However, the risk externality and government insurance cause banks at the margin to substitute debt for equity. 110

Congress has required regulators to set capital requirements, but provided little guidance as to their levels.¹¹¹ Regulators thus have had considerable discretion in choosing the stringency of capital

^{108.} See Eric A. Posner, How Do Bank Regulators Determine Capital-Adequacy Requirements?, 82 U. CHI. L. REV. 1853, 1866–71 (2015) (discussing the evolution of capital requirement regulations in the U.S. from the 1970s to 2013).

^{109.} Id. at 1875 n.102.

^{110.} Id. at 1859-60, 1862-64.

^{111.} See id. at 1874.

requirements. In earlier work, one of us shows that rather than determine capital requirements using cost-benefit analysis, regulators have engaged in norming. They have chosen capital requirements that were typically below the capital ratios that prevailed in the vast majority of banks. The effect was to burden only the least capitalized banks, the outliers on the distribution of capital ratios. Notably, the financial agencies justified the capital requirements they chose based on just this point—that the requirements would burden only a small number of banks.

One of many examples comes from the mid-1980s. In 1983, Congress passed the International Lending Supervision Act, which required the bank regulators to "achieve and maintain adequate capital by establishing minimum levels of capital" for the banking system. ¹¹³ The language provides no guidance whatsoever. But because the statute was passed in response to an earlier banking crisis, the agencies understood that they were supposed to raise capital levels. In 1985 the bank regulators raised capital requirements to 5.5 percent for primary capital and 6 percent for total capital. ¹¹⁴

None of the three major regulators explained why they set capital requirements at these new levels. What they did say was that that the new levels would affect relatively few banks. The Comptroller of the Currency, which regulates national banks, said:

[A]pproximately 95% of all national banks had a primary capital ratio in excess of 6%, a level which would exceed the primary capital requirement established by this regulation. In addition, most of the larger multinational and regional banks (which generally have lower capital ratios than smaller banks) had primary and total capital ratios which would exceed the minimum requirements.¹¹⁵

In other words, the regulation would affect only a small percentage of banks—5 percent of them. This is a classic example of norming.

There is good reason to believe that the regulations were far from adequate. Most economists believe that capital requirements should be much higher. Decades later, after the financial crisis, regulators

^{112.} Id. at 1882-93.

^{113.} International Lending Supervision Act, Pub. L. No. 98-181, § 908(a)(1), 97 Stat. 1153, 1280 (1983) (codified as amended at 12 U.S.C. § 3907(a)(1) (2012)).

^{114.} Minimum Capital Ratios; Issuance of Directives, 50 Fed. Reg. 10,207, 10,208 (Mar. 14, 1985) (to be codified at 12 C.F.R. pts. 3, 7).

^{115.} Id.

^{116.} See, e.g., Anat Admati & Martin Hellwig, The Bankers' New Clothes: What's

finally jacked up capital regulations to a respectable level. Norming may have been tempting in earlier years because it allowed bank regulators to impose restrictions on the worse banks without stirring resistance from the entire industry. But with the benefit of hindsight, we can see that this approach was a serious mistake.

E. Automobile Safety

The regulation of automobile safety by the Department of Transportation ("DOT") has been, from its inception, an exercise in norming. In 1966, Congress passed the National Traffic and Motor Vehicle Safety Act, which delegated authority to the DOT to promulgate safety regulations. 118 The law directed the relevant agency officials to "establish by order appropriate Federal motor vehicle safety standards. Each such Federal motor vehicle safety standard shall be practicable, shall meet the need for motor vehicle safety, and shall be stated in objective terms."119 The law then specified that the DOT should immediately engage in at least two rounds of regulation. For the first round of regulation, the law required the DOT to "issue initial Federal motor vehicle safety standards based upon existing safety standards."120 That is, Congress explicitly instructed the agency to set its initial regulatory standards according to what firms in the industry were already doing. For the second round, the law merely directed the agency to issue "new and revised" safety standards. 121 The Motor Vehicle Safety Act thus resembles section 112 of the Clean Air Act, in that norming is explicitly written into the language of the statute.

WRONG WITH BANKING AND WHAT TO DO ABOUT IT 104 (2013); David Miles, Jing Yang & Gilberto Marcheggiano, Optimal Bank Capital, 123 ECON. J. no. 567, Mar. 2013, at 1, 2; John Interview With Fama, NEW (Jan. Eugene Yorker https://www.newyorker.com/news/john-cassidy/interview-with-eugene-fama [https://perma.cc/ 9XRT-EC9V] (recommending a higher equity capital requirements); John H. Cochrane, The More Bank Capital, the Safer the Bank, WALL ST. J. (July 15, 2011), https://www.wsj.com/articles/SB10001424052702304911104576444482440753132 [http://perma.cc/ 2EUK-KEG7]; Asli Demirguc-Kunt, Enrica Detragiache & Ouarda Merrouche, Bank Capital: Lessons From the Financial Crisis 13 (World Bank Dev. Research Grp., Fin. & Private Sector Team Policy Research Working Paper No. 5473, https://openknowledge.worldbank.org/bitstream/handle/10986/3955/WPS5473.pdf?sequence=1 [https://perma.cc/MR86-TZFK].

^{117.} See IMF, GLOBAL FINANCIAL STABILITY REPORT 59-61 (2018).

^{118.} See National Traffic and Motor Vehicle Safety Act, Pub. L. No. 89-563, 80 Stat. 718 (1966).

^{119.} Id. § 103(a), 80 Stat. at 719.

^{120.} Id. § 103(h), 80 Stat. at 720.

^{121.} Id.

In 1970, the National Commission on Product Safety commissioned an outside report by a group of lawyers and law professors to evaluate the DOT's progress in regulating auto safety. 122 The report found that twenty-nine of the agency's first thirty-four regulations had minimal effect on how automobiles were designed and built. 123 The report concluded:

[T]he best that may be said for the safety standards issued thus far is that they incorporate some of the best of current practice in the automobile industry.

Almost every performance requirement was derived from industry development and practice. Industry has led and Government has followed. The agency has chosen from among industry's best practices those suitable for issuance as performance requirements. If this pattern continues, progress in the issuance of safety standards could move no faster than industry's progress in developing and putting into practice particular safety advances. ¹²⁴

This remained the case even after the agency was no longer required to promulgate regulations "based upon existing safety standards." As one study put it, "As a practical matter, however, the 'existing standards' requirement of the statute far outlived the initial rules. The point is well illustrated by the second generation of safety standards . . . These thirteen rules were no more innovative than the first generation had been." ¹²⁶

Decades later, the DOT—and its subunit, the National Highway Traffic Safety Administration ("NHTSA")—now regulates under new authority from new statutes that do not require norming so explicitly. Nonetheless, the agency still regularly engages in norming, though not to the same degree as in the late 1960s. Consider, for example, a 2011 NHTSA rule meant to protect automobile occupants from being thrown from their cars during accidents.¹²⁷ In 2005, Congress passed a

^{122.} See Howard A. Heffron, Richard J. Medalie, Stephan Kurzman & Marian R. Pearlman, Federal Consumer Safety Legislation: A Study of the Scope and Adequacy of the Automobile Safety, Flammable Fabrics, Toys, and Hazardous Substances Programs 1 (1970).

^{123.} Id. at 56-59.

^{124.} *Id.* at 60; *see also* MASHAW & HARFST, *supra* note 2, at 70 ("It was also becoming clear that public regulation had been largely ineffectual in forcing automotive technology.").

^{125.} National Traffic and Motor Vehicle Safety Act § 103(h), 80 Stat. at 720.

^{126.} MASHAW & HARFST, supra note 2, at 78.

^{127.} Federal Motor Vehicle Safety Standards, Ejection Mitigation; Phase-In Reporting Requirements; Incorporation by Reference, 76 Fed. Reg. 3212 (Jan. 19, 2011) (to be codified at

law aimed at preventing deaths from accidents in which automobiles flipped or rolled over, sometimes referred to as "rollover crashes." That law directed the DOT to "initiate rulemaking proceedings, for the purpose of establishing rules or standards that will reduce vehicle rollover crashes and mitigate deaths and injuries associated with such crashes," and, like the Motor Vehicle Safety Act, required that those standards be "practicable." ¹³⁰

Rollover accidents can become particularly deadly if automobile passengers and drivers who are not wearing seatbelts are thrown from the vehicle through a window. NHTSA thus set out to promulgate regulations that would keep automobile occupants inside of their vehicles even if they did not wear seatbelts. There were two potential technologies: side curtain airbags, which would deploy in the event of a crash and hold occupants inside the automobile; and advanced lamination techniques for automobile glass ("advanced glazing," in industry parlance) that would prevent window glass from shattering on impact.¹³¹ These two technologies are complementary, and the agency could have mandated both.¹³² Nonetheless, it opted to require only the former—the installation of side curtain airbags.¹³³

Although the agency does not admit as much, norming appears to be a significant part of the reason that it elected to require only airbags and not advanced glazing as well. By the agency's calculation, 55 percent of Model Year 2011 automobiles were already equipped with side curtain airbags that would trigger in the event of a rollover accident.¹³⁴ Even some much older automobiles met the regulatory standards, including the 2004 Honda Accord¹³⁵ and the 2003 Toyota

⁴⁹ C.F.R. pts. 571, 585).

^{128.} See Safe, Accountable, Flexible, Efficient Transportation Equity Act: A Legacy for Users, Pub. L. No. 109-59, Title X, § 10301(a), 119 Stat. 1144, 1939 (2005).

^{129. 49} U.S.C. § 30128(a) (2012).

^{130.} *Id.* § 30111(b)(3).

^{131.} See Federal Motor Vehicle Safety Standards, Ejection Mitigation; Phase-In Reporting Requirements; Incorporation by Reference, 76 Fed. Reg. at 3213–15.

^{132.} See NHTSA, OFFICE OF REGULATORY ANALYSIS AND EVALUATION, FINAL REGULATORY IMPACT ANALYSIS: FMVSS No. 226 EJECTION MITIGATION 135 n.164 (2011).

^{133.} Federal Motor Vehicle Safety Standards, Ejection Mitigation; Phase-In Reporting Requirements; Incorporation by Reference, 76 Fed. Reg. at 3212. To be precise, the agency set a safety standard—based upon what would happen to a vehicle occupant subject to a crash of a particular level of force—that could be met by installing only the airbag technology, rather than both technologies in tandem.

^{134.} See NHTSA, supra note 132, at 46.

^{135.} See id. at 136.

Camry.¹³⁶ Model Year 2011 automobiles typically arrived on the market in fall 2010, and the regulation was not set to take effect until September 2014, around the time that Model Year 2015 automobiles would be released.¹³⁷ Accordingly, it is likely that by September 2014, many more than 55 percent of automobiles would have included the appropriate type of airbag.¹³⁸ By contrast, advanced glazing was far less common within the industry.¹³⁹

1414

^{136.} See id. at 137.

^{137.} See id. at 46.

^{138.} The agency did note that as few as 53 percent of the currently deployed airbags would be fully effective per the terms of the regulation. Accordingly, only 29 percent of existing automobiles would require no modifications to become compliant with the regulation. *Id.* at 112–13. Nonetheless, the other 26 percent of automobiles with curtain airbags that were not fully compliant would likely only require minor modifications in order to make them compliant.

^{139.} John D. Rowell, *The Sordid History of Auto Safety Glass*, HG.ORG https://www.hg.org/legal-articles/the-sordid-history-of-auto-safety-glass-19112 [https://perma.cc/E48A-2F34]. DOT's regulatory impact analysis seems to imply that no new cars would have advanced glazing without additional regulation because the costs and benefits of glazing are based on adding it to all 16.6 million new light vehicles that are sold annually. *See* NHTSA, *supra* note 132, at 120–21.

^{140.} Federal Motor Vehicle Safety Standards, Ejection Mitigation; Phase-In Reporting Requirements; Incorporation by Reference, 76 Fed. Reg. 3212, 3220 (Jan. 19, 2011) (to be codified at 49 C.F.R. pts. 571, 585).

^{141.} Id.

^{142.} Id.

^{143.} *Id.* On the other side, both consumer-oriented public interest groups (including Public Citizen) and the Insurance Institute for Highway Safety (an insurance-funded research organization) argued that the regulation should have required or incentivized manufacturers to add advanced glazing as a complement to airbags. *Id.* at 3221. These groups presumably possess far less political clout than the nation's automakers in combination.

The regulation easily passed a cost-benefit analysis: the DOT projected approximately \$2.3 billion in benefits (based upon preventing 373 fatalities and 476 serious injuries per year) against only \$507 million in costs. 144 This is not surprising. Norming will often lead to regulations that pass cost-benefit tests, precisely because lagging firms are only being asked to install technology that leading firms have already validated. The question is whether the DOT could have generated even *greater* net benefits by requiring advanced glazing in addition to side curtain airbags. Here, the evidence is less certain; the agency did not offer a precise estimate of the costs and benefits of advanced glazing. 145 But the agency's imprecise calculations suggest that mandating advanced glazing in addition to curtain airbags plausibly could have increased the regulation's net benefits. 146

In sum, the DOT selected a regulatory standard that was probably weaker than cost-benefit analysis would recommend and had already been adopted by more than half of the industry (and was therefore supported by the industry). This suggests that the agency was engaged in norming, and that reliance on norming, as opposed to some other type of decision procedure, may have led the agency to promulgate a suboptimal regulation.

III. NORMING: COSTS AND BENEFITS

A. The Case for Norming

While we are skeptical that norming is a proper method for agency regulation, we begin by sketching out a possible defense of it. To fix intuitions, imagine an industry that consists of a large number of firms. The firms sell to consumers who are mostly different from the residents who live near their production facilities; only the residents are harmed

^{144.} Federal Motor Vehicle Safety Standards, Ejection Mitigation; Phase-In Reporting Requirements; Incorporation by Reference, 76 Fed. Reg. at 3293 tbls.42, 43 & 45. These are the cost-benefit figures at a 3 percent discount rate. Using a 7 percent discount rate, the benefits are slightly lower but still much greater than the costs.

^{145.} The agency was unable to estimate exact costs and benefits for advanced glazing on the rear window and sunroof because it was unsure of the effectiveness of such glazing in preventing ejection from a vehicle in the event of a crash. NHTSA, *supra* note 132, at 115–34. The DOT did calculate the expected number of lives saved and costs of using advanced glazing on the front and side windows (along with air bags). According to the DOT's estimates, advanced glazing on those windows would cost \$1.153 billion and save 83 lives. *Compare id.* at 159, Table VI-2 (lives saved with airbags only) *with id.* at 164-65, Table VII-5 (lives saved with airbags plus advanced glazing). The DOT does not compute a CBA for advanced glazing on the side and front windows alone.

^{146.} See supra note 145 and accompanying text.

when the firms pollute. Assume that the firms are identical in all respects except two. First, every firm emits a different amount of pollution into the atmosphere in the course of manufacturing consumer goods. We can imagine the firms arrayed along a horizontal line, from the most-polluting firms to the least-polluting firms, with most of the firms clustered in the middle around the mean level of emissions. Assume that the firms differ with respect to the quality, sophistication, and hence expense of the pollution-control technology they use; the firms that have invested more in that technology emit less pollution. Second, every firm charges a price for its products that is inversely related to the amount of pollution that it emits. The most-polluting firm charges the lowest price; the least-polluting firm charges the highest price; and so on. Accordingly, we assume that the cost savings that a firm enjoys when it avoids reducing emissions are passed on to the consumer in the form of lower prices.

Before we analyze regulatory approaches, we should address an obvious question, which is how such variation is possible in the first place. In a perfectly competitive market, consumers would buy from the most-polluting firms because they offer the lowest prices and the consumers are not affected by the pollution; the other firms would go out of business. But in a more realistic setting, variation is not surprising. If the price differences are small, consumers might not be influenced by them, and prefer instead to buy from trusted brands or convenient outlets. Some firms might enjoy market power because of their location or other advantages. The firms might vary because they have installed pollution-control technologies at different times, have gambled with technologies that turned out to perform better than or worse than average, or are managed differently. Variation in state tort law and regulation may also account for differences in the firms' pollution-control technologies.

Let us first consider how a regulator would approach this industry if it uses cost-benefit analysis. The regulator would ask whether the higher-quality pollution control equipment generates benefits greater than the costs. The benefits accrue to nearby residents who inhale the pollution, while the costs are borne by consumers who buy the products. Notably, the regulator would not pay attention to the variation among firms with respect to the pollution control technology that they use and the amount of pollution they emit. The cost-benefit analysis could reveal that even the least-polluting firm pollutes too much—the harms to residents exceed the benefits to consumers. If so, the regulator would issue a regulation that burdens all the firms,

requiring all of them to install more technology and reduce emissions to a level below the best-performing firm. Alternatively, the cost-benefit analysis could also reveal that none of the firms should be regulated—even the worst-performing firm produces benefits greater than the costs. Any other level of regulatory stringency is also possible.

By contrast, an agency that followed the norming approach would use the distribution itself to set the level of strictness mandated by the regulation. For example, this could involve requiring all firms to use the quality of pollution-control technology, or emit pollution, at a level at least as good as that of the median firm. Of course, one could imagine other approaches roughly consistent with the idea of norming. The regulator might choose a level of stringency that affects only the bottom X percent of firms—where X could be five, ten, seventy-five, or any other number. The idea of norming does not tell us how much of the tail of the distribution is targeted; only that the regulator takes the distribution as given and targets some portion of the tail.

Under what conditions could norming be superior to cost-benefit analysis? The major challenge of cost-benefit analysis is estimating valuations. The regulator must value both the benefits of a regulation (in our example, health benefits, including saved medical costs) and the costs (in our example, the cost of pollution-control technology). Both types of valuation can be difficult. Many benefits of regulation are hard to monetize, including avoided mortality risk, intangible health benefits like fewer headaches, and enhancement of natural beauty. The cost of regulation also can be hard to estimate because technology can change rapidly, causing compliance costs to fall. When an agency engages in norming, it avoids having to estimate costs and benefits, which also means it avoids the risk that calculation errors will cause it to issue a regulation that is too strong or too weak.

Still, norming can be superior to cost-benefit analysis only if there is reason to believe that the firm above the regulatory threshold is emitting the optimal amount of pollution, or at least that it is closer to the optimum than a regulator using cost-benefit analysis could get. But why would firms voluntarily incur costs to reduce pollution below the profit-maximizing level? There would need to be a source of constraint on pollution independent of federal regulation. We can imagine such constraint arising from several sources.

First, the variation could come from state law. Imagine that in

most, but not all states, an optimal (or at least very good) tort or regulatory regime prevails. If most firms are in the states with the optimal tort regime, then most firms will issue the optimal amount of pollution. The firms that issue an excessive amount of pollution are located in the states with suboptimal tort law. A federal regulation that required all firms to use the pollution control technology of the median firm, or to emit no more pollution than the median firm, would eliminate the inefficient outliers in the spirit of norming. Here, the national regulator may lack the information needed to conduct cost-benefit analysis but can piggyback off the independent efforts of state courts and regulators around the country.¹⁴⁸

Second, the variation could come from market structure. Imagine a form of market segmentation in which most firms offer reasonable-quality products to most consumers while a few firms offer low-quality products to unsophisticated consumers. Such segmentation occurs in many industries. For example, in credit markets banks tend to offer higher-quality products—lower-risk loans that are adequately explained—than do some mortgage brokers, payday lenders, and other bottom feeders, which offer complex and risky products that lure unsophisticated borrowers. A regulator could believe that by mandating the terms and product features of the best firms, it will drive out of business the firms that pose unreasonable risks to consumers.

Third, the variation could come from management choices made under different levels of information, and reflecting different risk preferences among managers and investors. Imagine, for example, that entrepreneurs set up exchanges or clearinghouses in order to act as intermediaries among various sophisticated market agents. The entrepreneurs must choose various features of their business, for example, the magnitude of margin requirements. In making this choice, the entrepreneur must balance the costs and benefits of its customers. Different entrepreneurs make different judgments, resulting in variation across institutions. A regulator who thinks that uniformity is desirable might reasonably believe that the median balance is optimal, and accordingly mandate it by regulation.¹⁴⁹

^{148.} An important case of this involves preemption, when federal regulators issue regulations that preempt diverse state legal regimes.

^{149.} The idea is formalized in the Condorcet Jury Theorem, which has been widely discussed in the academic literature. See generally Dhammika Dharmapala & Richard H. McAdams, The Condorcet Jury Theorem and the Expressive Function of Law: A Theory of Informative Law, 5 AM. L. & ECON. REV. 1 (2003) (discussing the theorem); Paul H. Edelman, On Legal Interpretations of the Condorcet Jury Theorem, 31 J. LEGAL STUD. 327 (2002) (same); Eric A.

In many cases, we observe private associations choosing to mandate standards among their members. When they do so, they typically observe a distribution of practices and choose a standard somewhere in the middle. The familiar ethical codes of conduct among lawyers, accounting standards, medical standards, and so on illustrate this approach. The regulator may believe that the association chooses a standard that protects the reputation of the industry and endorse it through regulation because the association is in a better position to assess benefits and costs than the regulator is. The regulator thus converts the industry standard into a licensing requirement or other independent source of law.

Generalizing from these examples, we conclude that norming may be superior to cost-benefit analysis when (1) estimating costs and benefits is extremely hard for the government; and (2) the industry in question either does not create negative externalities (in the area in which the regulator regulates) or is forced to internalize them by other sources of law, considerations of reputation, and so on. When these conditions are met, the argument for norming boils down to a claim that the large number of firms that cluster around the median are more likely to have made a correct judgment than the small number of outliers. The regulator thus uses the pattern of behavior of the firms as a source of information that is more easily obtainable than the information needed to estimate the costs and benefits of particular technologies.

B. The Problems with Norming

While the case for norming may be sound on theoretical grounds, we are skeptical that the empirical conditions for norming prevail in many markets. We are also concerned that norming may cause independent problems, such as cartelization, and may be susceptible to political misuse. We leave political misuse for Section C and address the other issues here.

Costs and benefits. The case for norming rests on the difficulty of estimating costs and benefits. While in some quarters commentators remain skeptical about cost-benefit analysis, ¹⁵⁰ this decision procedure has become routine in government because of its many advantages. The quantification problem arises for many reasons: some benefits (e.g., longevity, natural beauty) are hard to measure; so are some costs,

because of the speed with which technology changes; and it is often difficult to trace out chains of causation from regulation to business behavior. Yet these problems are ubiquitous in ordinary life—for businesses as much as for regulators—and quantification remains the standard procedure. When uncertainty exists, one makes rough rather than precise estimates. And when uncertainty is high enough, the normal solution is not to adopt some other procedure for regulation but to refrain from regulating in the first place. Regulators, like businesses, can reduce uncertainty by investing in research.

If businesses use cost-benefit analysis (often referred to as net present value analysis in the corporate context) to evaluate projects, then regulators can, too. Agencies can also put in place institutional procedures that allow them to revisit cost-benefit analyses that rely on uncertain estimates and revise them as necessary, learning from experience.¹⁵¹

Externalities; market regulation. Our second basis for skepticism is that most regulation is necessary because of the problem of externalities, and norming is a particularly unwise approach to regulating externalities. Take the paradigmatic case of pollution. Firms pollute in order to keep their costs down. Because the harm is borne by third parties, the firms do not face any penalty in the absence of a legal response, except possibly a reputational penalty if the pollution is discovered. If the legal or regulatory response is itself based on the activity of the median firm, then the law will allow harmful levels of pollution rather than stopping it. While the norming regulator may shut down the worst polluters, it would do much better using cost-benefit analysis if the median or above-median firms also emit excessively high levels of pollution, as one would predict from normal market incentives.

In the previous section, we provided some scenarios in which state law or reputational sanctions prevent the worse kind of abuse, and so norming could be justified.¹⁵³ But the scenarios do not seem likely to prevail in practice. A major reason for federal regulation is that state regulation is inadequate. Reputational sanctions are also typically

^{151.} For a discussion, see Masur & Posner, Unquantified Benefits, supra note 18, at 125–36.

^{152.} Howard Gensler, *The Economics of Pollution Taxes*, 10 J. NAT. RESOURCES & ENVTL. L. 1, 4 (1995) ("Pollution is an externality. That is to say, pollution is a legitimate expense of the production process which ought to be borne by the manufacturer. The parties to the transaction do not face all the costs because the manufacturer avoids the pollution clean-up costs.").

^{153.} Except possibly in the case of regulations designed to preempt inconsistent state law.

weak. The best case for norming arises when the industry does not generate externalities, but since the major reason for regulation is to counter externalities, this best case will not arise very often. Exchanges and clearinghouses, for example, are regulated because of the negative external effects caused by financial crises, which the collapse of an exchange or clearinghouse could spark. If these institutions did not produce negative externalities, there would be little reason to regulate them in the first place.

Cartelization. Many economists believe that firms have used regulation to raise barriers to entry into their industry.¹⁵⁴ A common interpretation of licensing requirements, for example, is that they mandate business practices that most firms in the industry already use, while forcing out marginal firms or excluding new entrants who can offer the same goods and services at lower prices if they are not required to engage in the median or normal practice.¹⁵⁵ If the business practice is unnecessary and undesired by consumers, the effect of the regulation is to reduce competition, which benefits incumbent firms while harming consumers. Because the norming approach does not involve direct evaluation of the benefits and costs of existing business practices, the regulator may end up mandating business practices that reduce competition. Indeed, as we argue in Section C, this may explain why norming seems to be a regulatory approach that businesses support.

Indeterminacy. As our case studies illustrate, norming is merely an umbrella term that covers a vast range of regulatory stringency. The standard does not itself tell the regulator whether to regulate at the 50th percentile, the 1st percentile, or the 99th percentile. One can narrow down the approach by making certain assumptions. If, for example, the firms in the industry do not generate externalities on others, there is a theoretical reason for using the 50th percentile. But if the firms do generate externalities, a higher percentile should be used. The case studies also show another problem: how does the

^{154.} George J. Stigler, *The Theory of Economic Regulation*, 2 BELL J. ECON. & MGMT. SCI. 3, 5 (1971); Robert D. Tollison, *Public Choice and Legislation*, 74 VA. L. REV. 339, 367 (1988).

^{155.} John Blevins, *License to Uber: Using Administrative Law to Fix Occupational Licensing*, 64 UCLA L. REV. 844, 855–56 (2017) (describing this line of critique of licensing and cataloguing the many individuals and parties who have advanced it).

^{156.} This conclusion would follow from the Condorcet Jury Theorem. Adrian Vermeule, *Many-Minds Arguments in Legal Theory*, 1 J. LEGAL ANALYSIS 1, 4–9 (2009) (describing the theorem and observing that "as the number of members in the group increases, the probability that a majority vote of the group is correct tends towards certainty").

regulator identify the behavior that should be "normed"? For capital regulation, regulators initially relied upon simple capital ratios based only on the proportion of equity to assets. As it became clear that these ratios did not accurately measure the risk level of banking because they ignore the riskiness of the underlying assets and liabilities, regulators moved to a more complicated system. ¹⁵⁷ In the environmental examples, it was never clear why the EPA chose one measure of pollution rather than another. We suspect that agencies resolved both of these issues by relying either on an informal cost-benefit test or succumbing to pressure from industry or other interest groups.

C. The Political Appeal of Norming

This brings us to the biggest concern with norming: that it is an appealing way to regulate from a political rather than a social standpoint. Agencies may choose to norm rather than conduct costbenefit analysis or another procedure because norming is easier, less vulnerable to judicial and public scrutiny, and less likely to provoke political opposition from industry. There are a number of reasons for this.

First, as we have observed, the major advantage of norming is that it puts a low burden on the resources of agency decisionmakers. Rather than perform studies of the costs and benefits of various technologies, the regulator need only survey industry practice. While the limited resources of regulators may justify the use of shortcuts from time to time, this particular shortcut is extreme.

Second, norming may be appealing because it shields regulations from judicial review. Because norming puts less of a burden on regulators than cost-benefit analysis does, regulators that use norming are also less likely to make identifiable errors that can be used against them when regulations are challenged in court. In the case of cost-benefit analysis, regulators can be (and have been) criticized for using inconsistent discount factors and valuations; ignoring relevant academic studies; underestimating costs and exaggerating benefits; and so on.¹⁵⁸ Because there is an established methodology for performing cost-benefit analysis, industry can retain credible experts to identify these errors.¹⁵⁹ While courts rarely strike down regulations due to

^{157.} See Posner, supra note 108, at 1854-56, 1880-81.

^{158.} Masur & Posner, Unquantified Benefits, supra note 18, at 112–13, 126–27.

^{159.} See Office of Management and Budget, Circular A-4 41 (2003), https://www.whitehouse.gov/sites/whitehouse.gov/files/omb/circulars/A4/a-4.pdf. [https://

errors in cost-benefit analysis, 160 the litigation risk is real, and a significant preoccupation for agencies. 161

By contrast, when an agency engages in norming, the only way for the regulator to err is to mischaracterize the distribution of industry practices, or to choose a threshold that is inconsistent with the statute or the arbitrary and capricious standard of the Administrative Procedure Act. There is nothing complicated about the first task. If, for example, the relevant variable is the expense of the safety equipment that has been installed in factories, or the amount of emissions, then the regulator will be able to rely on either publicly available data or data collected from the industry, and it is simply a matter of describing the distribution.

The choice of the regulatory threshold is more complicated. An agency could, in principle, set the threshold exactly at the mean, near the bottom of the tail, or nearly anywhere else on the distribution. The issue here is that since there is no technical way to do so—no established formula or procedure that provides a baseline against which errors could be identified—it would be difficult for a challenger to explain to a court why the chosen regulatory threshold is improper. ¹⁶³

perma.cc/N3VF-VFWL].

160. But see Business Roundtable v. SEC, 647 F.3d 1144, 1148 (D.C. Cir. 2011) (vacating Exchange Act Rule 14a-11 because the SEC failed to adequately consider the rule's effect on "efficiency, competition, and capital formation" and thus failed to "apprise itself... of the economic consequences of a proposed regulation"); Corrosion Proof Fittings v. EPA, 947 F.2d 1201, 1212 (5th Cir. 1991) (concluding that the EPA failed to give adequate weight to the statutory mandate that it promulgate "the least burdensome, reasonable regulation required to protect the environment adequately" and remanding the regulation to the agency).

161. See generally Bruce Kraus & Connor Raso, Rational Boundaries for SEC Cost-Benefit Analysis, 30 YALE J. ON REG. 289 (2013) (reviewing the impact of a series of cases invalidating SEC rules on economic analysis grounds and raising the bar for such analysis in regulations).

162. Agency decisions are reviewed by the courts to determine if they are "arbitrary [and] capricious," a type of review that is sometimes referred to as "hard look review." *See* 5 U.S.C. § 706(2)(a) (2012); Motor Vehicles Mfrs. Ass'n v. State Farm Mutual Auto. Ins. Co., 463 U.S. 29, 42–43 (1983) (describing how the arbitrary and capricious standard is applied).

163. However, in an early case a court struck down a capital regulation, and in doing so put its finger exactly on the problem with norming:

Mr. Vaez's testimony [that the Bank "ranked near the bottom of its peer group in all of the equity related ratios"] does not demonstrate a correlation between the Bank ranking towards the bottom of its peer [sic] in an analysis of equity related ratios and a finding that the Bank's capital level was unsafe and unsound. Obviously, this peer group analysis indicates that a majority of banks, approximately the same size as Bellaire Bank, maintain a higher level of equity than Bellaire Bank. This analysis may indicate that further investigation is needed. It does not, by itself, prove that the Bank's capital level was unsafe and unsound. It is very possible that all the banks in the peer group are maintaining a safe and sound capital level. Without a connection between

Third, because norming tends to result in low regulatory burdens for most of the regulated industry, industry opposition is likely to be muted, relative to more aggressive regulatory approaches like costbenefit analysis. This is a version of regulatory capture, in which agencies make decisions so as not to upset the interests of dominant members of the regulated industry.¹⁶⁴ In the area of financial regulation, for example, it is well known that banks tend not to challenge regulations. While commentators have argued that banks refrain from challenging regulations because they fear retaliation from regulators, ¹⁶⁵ another reason might be that the banks believe that the regulations actually serve their interests or are weak enough to be tolerated. The automobile industry's largely positive response to NHTSA's side curtain airbag regulation offers a similar example.¹⁶⁶

In sum, while norming may be justified under narrow conditions, agencies might use it more generally because it is easy to do and protects them from opposition and scrutiny.

IV. NORMING ELSEWHERE IN THE LAW

While the administrative state is the subject of our article, it is not the only locus of norming. The same political dynamics that make norming attractive to regulators can make it similarly attractive to the courts. In particular, judicial decisions that force wholesale changes on state or private actors can engender significant political opposition.¹⁶⁷ Norming, by contrast, limits political opposition to a court's decision

the peer group analysis and a finding of unsafe and unsound capital levels, therefore, the peer group analysis does not support the Comptroller's finding that the Bank's capital level was unsafe and unsound.

First Nat'l Bank of Bellaire v. Comptroller of Currency, 697 F.2d 674, 686 (5th Cir. 1983). However, such cases appear to be rare.

164. See Daniel Carpenter and David A. Moss, Introduction, in PREVENTING REGULATORY CAPTURE: SPECIAL INTEREST INFLUENCE AND HOW TO LIMIT IT 1, 13 (Daniel Carpenter & David A. Moss eds., 2014); Ernesto Dal B6, Regulatory Capture: A Review, 22 OXFORD REV. ECON. POL'Y 203, 216 (2006); cf. Stewart L. Brown, Mutual Funds and the Regulatory Capture of the SEC, 19 U. PA. J. BUS. L. 701, 749 (2017) (criticizing the SEC as "complicit" in the mutual fund industry's unchecked expansion, leading to "[i]ndividual investors . . . being systematically under-informed and overcharged billions").

165. See, e.g., Scott Polakoff, Fear of Retaliation Stifles Banks' Appeals to Regulators, AM. BANKER (Apr. 8, 2015), https://www.americanbanker.com/opinion/fear-of-retaliation-stifles-banks-appeals-to-regulators [https://perma.cc/3AMQ-HWT8].

166. See supra Part II.D.

167. See generally Cass R. Sunstein, If People Would Be Outraged by Their Rulings, Should Judges Care?, 60 STAN. L. REV. 155 (2007) (describing the potential for outrage directed at judicial decisions).

by making allies of those who are already in compliance with the new standard. Accordingly, we should expect to witness norming across multiple areas of judge-made law. In the sections that follow, we describe some of those areas and evaluate the advantages and disadvantages of norming in judge-made law.

A. Constitutional Law

Many constitutional scholars believe that the Supreme Court engages in a procedure akin to norming. In many cases, when people challenge a law of a particular state, the Court surveys the relevant laws of all the states. If few or no other states have enacted such a law, the court might find in this pattern a "consensus" on certain constitutional values. The "outlier" state is ruled out of constitutional bounds, and its law is struck down.

This procedure is best known from Eighth Amendment jurisprudence. The Eighth Amendment bars criminal punishments that are "cruel and unusual." The Court has ruled that these terms are to be understood in light of "evolving standards of decency," evidence of which is supplied by the practices of the states and even of foreign countries. For example, in *Coker v. Georgia*, the Court struck down a law that imposed the death penalty on those convicted of raping an adult woman. After pointing out that "[a]t no time in the last 50 years have a majority of the States authorized death as a punishment for rape," and pointing to other indications that most states disapprove of this practice, the Court ruled that the punishment is cruel and unusual, and hence unconstitutional. Following the same style of reasoning, the Court has struck down laws that impose the death penalty on children and intellectually disabled people who commit capital crimes.

Some scholars have argued that, in Judge Easterbrook's words, the Court "obliterates outliers" in many other areas of its jurisprudence, including equal protection and substantive due

^{168.} U.S. CONST. amend. VIII.

^{169.} Kennedy v. Louisiana, 554 U.S. 407, 419 (2008) (quoting *Trop v. Dulles*, 356 U.S. 86, 101 (1958)).

^{170.} Coker v. Georgia, 433 U.S. 584 (1977).

^{171.} Id. at 593-97.

^{172.} Roper v. Simmons, 543 U.S. 551, 575 (2005).

^{173.} Atkins v. Virginia, 536 U.S. 304, 321 (2002).

process¹⁷⁴ Consider the contraception ban struck down in *Griswold v. Connecticut*¹⁷⁵ or the sodomy law struck down in *Lawrence v. Texas.*¹⁷⁶ In both of these cases, the Court took an outlier-extirpation approach, ruling against a single state or small number of states whose laws deviated in significant measure from the laws of other states.¹⁷⁷ It is possible to see this type of logic in the Court's procedural due process¹⁷⁸ and Second Amendment¹⁷⁹ cases as well. The Court's occasional reference to the laws of other countries also fits this pattern. When deciding Eighth Amendment or due process cases, the Court sometimes surveys the laws of other countries—particularly developed democracies—to ascertain whether American law is an outlier.¹⁸⁰ This is norming of a more stringent type, where the U.S. is normed to a high standard set by just a few countries. It is the constitutional version of the EPA's "average of the best" standard.

This practice can be compared with other constitutional methods. Originalist scholars, for example, argue that a court should strike down statutes that violate the original understanding of the Constitution.¹⁸¹ It is irrelevant whether any, many, or most states have similar statutes. If certain gun control laws violate the Second Amendment, it is irrelevant whether most states have those gun control laws: they must all be struck down. Another standard view, according to which courts

^{174.} The phrase comes from Frank H. Easterbrook, *Abstraction and Authority*, 59 U. CHI. L. REV. 349, 370 (1992); *see also Fourteenth Amendment–Due Process Clause–Criminal Procedure–* Nelson v. Colorado, 131 HARV. L. REV. 283, 292 n.88 (2017) (describing the same process).

^{175.} Griswold v. Connecticut, 381 U.S. 479, 485 (1965).

^{176.} Lawrence v. Texas, 539 U.S. 558, 578 (2003).

^{177.} Cf. Michael J. Klarman, Rethinking the Civil Rights and Civil Liberties Revolutions, 82 VA. L. REV. 1, 6 (1996). ("Frequently the Court takes a strong national consensus and imposes it on relatively isolated outliers."). For a recent critical discussion, see generally Justin Driver, Constitutional Outliers, 81 U. CHI. L. REV. 929 (2014).

^{178.} *E.g.*, Montana v. Egelhoff, 518 U.S. 37, 48 (1996) (arguing that the fact that one-fifth of states apply a procedural rule militates in favor of its constitutionality).

^{179.} See generally Cass R. Sunstein, Second Amendment Minimalism: Heller as Griswold, 122 HARV. L. REV. 246 (2008) (arguing that District of Columbia v. Heller, 554 U.S. 570 (2008), is best seen as akin to Griswold because both cases invalidated national outlier policies).

^{180.} See Roper v. Simmons, 543 U.S. 551, 575 (2005) ("Our determination that the death penalty is disproportionate punishment for offenders under 18 finds confirmation in the stark reality that the United States is the only country in the world that continues to give official sanction to the juvenile death penalty."). But see Lawrence, 539 U.S. at 576 ("To the extent Bowers relied on values we share with a wider civilization, it should be noted that the reasoning and holding in Bowers have been rejected elsewhere.").

^{181.} See generally BRYAN A. GARNER & ANTONIN G. SCALIA, READING LAW: THE INTERPRETATION OF LEGAL TEXTS (2012) (explaining and advocating for originalism in constitutional interpretation).

should protect minorities shut out of the political process,¹⁸² also rejects the relevance of frequency of such statutes. If most or even all states have laws that discriminate against racial or sexual minorities, for example, those laws are still unconstitutional. It would make no sense for a court committed to protecting minorities to uphold those laws, or limit itself to striking down the most discriminatory statutes in the very worst states while upholding less discriminatory statutes in the remaining states.

The Court's norming practice has been the topic of considerable debate, with a great deal of attention paid to whether the Court has applied the outlier-extirpation approach in a consistent and reasonable matter. On the merits of the procedure, many scholars seem skeptical. They argue that a consensus among the states does not necessarily reflect much about the views and constitutional values of the people, or even of the state legislatures. A few scholars have suggested that the Court's approach could make sense. Sunstein puts it, consensus may have epistemic value: if most people believe that X is true, X may well be true, certainly under favorable conditions. If most states believe that executing intellectually disabled people is cruel, then it may well be cruel.

As Sunstein's comment suggests, the case for outlier-extirpation is informational, just as the case for norming is. The difference between the administrative and constitutional settings is that the regulators are mainly concerned with facts about the world—whether a type of pollution causes harms, for example—while in constitutional cases the focus is on moral or constitutional values. If such things as constitutional values exist, and if they are reflected in state legislation, then the Supreme Court may discover those values by observing the practices of states rather than relying on the possibly defective

^{182.} See generally JOHN HART ELY, DEMOCRACY AND DISTRUST: A THEORY OF JUDICIAL REVIEW (1980) (advocating for a process-based approach of constitutional interpretation that balances majority representation and minority participation).

^{183.} See Tom Stacy, Cleaning Up the Eighth Amendment Mess, 14 WM. & MARY BILL RTS. J. 475, 520–23 (2005).

^{184.} See CASS R. SUNSTEIN, A CONSTITUTION OF MANY MINDS: WHY THE FOUNDING DOCUMENT DOESN'T MEAN WHAT IT MEANT BEFORE 187–210 (2009); Posner & Sunstein, supra note 149, at 136 ("[T]he Jury Theorem formalizes the simple intuition that the practices of others provide relevant information, and that courts ought not to ignore such information.").

^{185.} Sunstein, *supra* note 179, at 265.

^{186.} Facts also matter. For instance, it may be important to know whether the death penalty deters if that is relevant to the ultimate constitutional question. *See* Posner & Sunstein, *supra* note 149, at 145.

intuitions of the justices. The logic of information aggregation applies in both cases.

The Court's jurisprudence shows the benefits and limits of norming. On the one hand, the Court's use of norming seems understandable because in many cases it has no external standard for evaluating the laws of the states. To the extent that these laws reflect information—about facts or values—they can reasonably be used as a source to derive a national standard if such a standard is called for. On the other hand, the Court's approach is vulnerable to the objections that we have seen. If state legislatures do not independently reflect on the advisability of these laws before enacting them, or if states are not trying to arrive at socially optimal answers, the normative force of the pattern is questionable.

A major difference between agency practice and judicial practice is that the agencies are far more concerned with behavior that generates externalities. Where, as we have discussed, a business practice causes harms to third parties, the regulator should try to stop that practice or at least restrain it. While the firm at the center of the distribution causes less harm than the outlier, both firms should be regulated. In contrast, most of the Supreme Court cases we have discussed do not involve externalities in such a straightforward way. If Connecticut bans contraception, it does not harm people in Oklahoma or California. There are other areas of the law that restrict states from imposing externalities on each other—for example, the dormant commerce clause, which blocks states from imposing trade barriers on each other. Because the states externalize costs through trade barriers, the outlier-extirpation approach would be unwise and does not appear to be used by the Court, as one would expect.

B. Incorporation of Custom in the Common Law

Another style of norming occurs in pockets of the common law where courts derive legal standards from the customary practices of firms. In tort law, for example, courts frequently use custom to determine the level of due care for the purpose of establishing whether a defendant acted negligently. Custom may supply evidence of due care, or even the standard itself.¹⁸⁷ This is common in the area of medical malpractice, among many others, where doctors are held to the

^{187.} Cf. Richard A. Epstein, The Path to The T. J. Hooper: The Theory and History of Custom in the Law of Tort, 21 J. LEGAL STUD. 1, 4 (1992) (arguing that custom should trump cost-benefit analysis in determining the standard of due care).

community standard rather than required to comply with an independent cost-benefit analysis.¹⁸⁸ In contract law, courts sometimes use industry custom to fill in gaps or resolve ambiguities in contracts.¹⁸⁹

Incorporation of custom also sometimes occurs in statutory interpretation, especially when statutes are vague and subject to judicial elaboration over time. In intellectual property law, industry standards are used to determine the meaning of fair use and the point at which an invention becomes obvious, among other concepts. Examples in common and statutory law can be easily multiplied.

Incorporation of custom can be contrasted to other methods for resolving common-law disputes. In tort law, a defendant's behavior can be subject to a cost-benefit test, like the Hand formula. In *The T.J. Hooper*, ¹⁹² Judge Hand himself rejected custom as a defense because he believed that industry customs will be insufficient to protect third parties. ¹⁹³ In contract law, judges may prefer to rely on more traditional methods of contractual interpretation, such as scrutinizing the evidentiary record for the intentions of the parties, which may deviate from custom. These approaches can lead to different levels of liability. In tort law, if an industry adopts a common practice that externalizes harm on third parties, then a court that defers to custom will hold liable only the worst offenders, while a court that uses a cost-benefit test may end up holding liable everyone or nearly everyone in the industry.

In theory, custom can be efficient, or otherwise desirable, but even its major defenders agree that the conditions under which it is efficient are limited.¹⁹⁴ When an industry consists of similarly situated agents who enter into repeated interactions with each other—trading goods and services, for example—it is easy to see why, as a matter of theory,

^{188.} *E.g.*, Bobo v. Bryant, 706 So. 2d 763, 764 (Ala. Civ. App. 1997) ("The only issue on appeal is whether Bobo produced the substantial evidence required to substantiate her claim that Dr. Bryant had breached the applicable community standard of care.").

^{189.} See Lisa Bernstein, Custom in the Courts, 110 Nw. U. L. REV. 63, 65–66 (2015) (presenting an empirical study of cases dealing with trade usage under the Uniform Commercial Code).

^{190.} See KSR Int'l Co. v. Teleflex Inc., 550 U.S. 398, 420 (2007).

^{191.} See generally Jennifer E. Rothman, *The Questionable Use of Custom in Intellectual Property*, 93 VA. L. REV. 1899 (2007) (discussing the impact of custom on intellectual property law and challenging its widespread incorporation).

^{192.} The T.J. Hooper, 60 F.2d 737 (2d Cir. 1932).

^{193.} See id. at 740 ("[T]here are precautions so imperative that even their universal disregard will not excuse their omission.").

^{194.} See ROBERT C. ELLICKSON, ORDER WITHOUT LAW: HOW NEIGHBORS SETTLE DISPUTES 283–84 (1991); Epstein, supra note 187, at 32.

the customs they adopt might be welfare-maximizing for the group. But custom is less likely to be welfare-maximizing if the agents have different levels of wealth, market power, and sophistication, and especially when their customary behavior externalizes costs on third parties. An industry "custom" of discharging toxic waste in public waterways is not likely to be desirable from the social perspective.

Incorporation of custom into the common law offers an analogy to norming in agency regulation. In both cases, the legal decisionmaker uses community standards—the "norms" of business behavior—to determine legal standards, and in doing so targets outliers while sparing the normal or above-normal firm from liability. Given that regulatory agencies have inherited many of the functions of the common law courts, it may be unsurprising that regulatory agencies have adopted a practice that has been common among those courts. But this is not to say that the practice is wise.

CONCLUSION

Many regulators engage in norming—setting regulatory standards on the basis of what existing firms are already doing. In some cases, norming is explicitly written into the statutes that authorize regulatory action; in other cases, agencies have adopted norming as a matter of their own discretion. In either case, the result is that agency regulation is often tethered closely to existing industry practice.

It is possible to mount a defense of norming as appropriate agency practice. If firms within an industry are already self-regulating in some manner, that is a strong indication that the regulation will provide at least some health and safety benefits without unduly harming the industry. An agency process of norming and re-norming over time could act as a ratchet, increasing the level of regulatory stringency in a manner that consistently passes a cost-benefit test. If agencies are trying to ensure that they first do no harm to the industry, there is a lot to be said for norming.

But norming is inferior to cost-benefit analysis. Norming unduly privileges the status quo; cost-benefit analysis does not. There is an irony in the fact that critics of cost-benefit analysis have long derided it as a tool used to block beneficial regulation. ¹⁹⁶ In fact, agencies

^{195.} ERIC A. POSNER, LAW AND SOCIAL NORMS 172–79 (2002).

^{196.} See, e.g., Frank Ackerman & Lisa Heinzerling, Pricing the Priceless: Cost-Benefit Analysis of Environmental Protection, 150 U. PENN. L. REV. 1553, 1578–81 (2002) (describing the various ways in which cost-benefit analysis leads to undercounting of benefits, overcounting of

themselves have hamstrung regulation by engaging in norming rather than following whatever regulatory course cost-benefit analysis would dictate.