Florida International University FIU Digital Commons

All Faculty

2-23-2017

Electronic nicotine delivery systems and/or electronic non-nicotine delivery systems for tobacco smoking cessation or reduction: a systematic review and meta-analysis

Regina El Dib McMaster University; Univ Estadual Paulista

Erica A. Suzumura Research Institute—Hospital do Coração (HCor)

Elie A. Akl American University of Beirut; McMaster University

Huda Gomaa Tanta Chest Hospital

Arnav Agarwal McMaster University; University of Toronto

See next page for additional authors

Follow this and additional works at: https://digitalcommons.fiu.edu/all_faculty

Recommended Citation

El Dib, Regina; Suzumura, Erica A.; Akl, Elie A.; Gomaa, Huda; Agarwal, Arnav; Chang, Yaping; Prasad, Manya; Ashoorion, Vahid; Heels-Ansdell, Diane; Maziak, Wasim; and Guyatt, Gordon, "Electronic nicotine delivery systems and/or electronic non-nicotine delivery systems for tobacco smoking cessation or reduction: a systematic review and meta-analysis" (2017). *All Faculty*. 192. https://digitalcommons.fiu.edu/all_faculty/192

This work is brought to you for free and open access by FIU Digital Commons. It has been accepted for inclusion in All Faculty by an authorized administrator of FIU Digital Commons. For more information, please contact dcc@fu.edu.

Authors

Regina El Dib, Erica A. Suzumura, Elie A. Akl, Huda Gomaa, Arnav Agarwal, Yaping Chang, Manya Prasad, Vahid Ashoorion, Diane Heels-Ansdell, Wasim Maziak, and Gordon Guyatt

BMJ Open Electronic nicotine delivery systems and/or electronic non-nicotine delivery systems for tobacco smoking cessation or reduction: a systematic review and meta-analysis

Regina El Dib,^{1,2,3} Erica A Suzumura,⁴ Elie A Akl,^{5,6} Huda Gomaa,⁷ Arnav Agarwal,^{6,8} Yaping Chang,⁶ Manya Prasad,⁹ Vahid Ashoorion,^{6,10} Diane Heels-Ansdell,⁶ Wasim Maziak,¹¹ Gordon Guyatt^{6,12}

To cite: El Dib R,

Suzumura EA, Aki EA, *et al.* Electronic nicotine delivery systems and/or electronic non-nicotine delivery systems for tobacco smoking cessation or reduction: a systematic review and metaanalysis. *BMJ Open* 2017;7: e012680. doi:10.1136/ bmjopen-2016-012680

Prepublication history and additional material is available. To view please visit the journal (http://dx.doi.org/ 10.1136/bmjopen-2016-012680).

Received 17 May 2016 Revised 7 November 2016 Accepted 19 December 2016



For numbered affiliations see end of article.

Correspondence to Professor Regina El Dib; eldib@fmb.unesp.br OR eldib@ict.unesp.br ABSTRACT

Objective: A systematic review and meta-analysis to investigate the impact of electronic nicotine delivery systems (ENDS) and/or electronic non-nicotine delivery systems (ENNDS) versus no smoking cessation aid, or alternative smoking cessation aids, in cigarette smokers on long-term tobacco use.

Data sources: Searches of MEDLINE, EMBASE, PsycInfo, CINAHL, CENTRAL and Web of Science up to December 2015.

Study selection: Randomised controlled trials (RCTs) and prospective cohort studies.

Data extraction: Three pairs of reviewers independently screened potentially eligible articles, extracted data from included studies on populations, interventions and outcomes and assessed their risk of bias. We used the Grading of Recommendations Assessment, Development and Evaluation approach to rate overall certainty of the evidence by outcome.

Data synthesis: Three randomised trials including 1007 participants and nine cohorts including 13 115 participants proved eligible. Results provided by only two RCTs suggest a possible increase in tobacco smoking cessation with ENDS in comparison with ENNDS (RR 2.03, 95% CI 0.94 to 4.38; p=0.07; I^2 =0%, risk difference (RD) 64/1000 over 6 to 12 months, low-certainty evidence). Results from cohort studies suggested a possible reduction in quit rates with use of ENDS compared with no use of ENDS (OR 0.74, 95% CI 0.55 to 1.00; p=0.051; I^2 =56%, very low certainty).

Conclusions: There is very limited evidence regarding the impact of ENDS or ENNDS on tobacco smoking cessation, reduction or adverse effects: data from RCTs are of low certainty and observational studies of very low certainty. The limitations of the cohort studies led us to a rating of very low-certainty evidence from which no credible inferences can be drawn. Lack of usefulness with regard to address the question of e-cigarettes' efficacy on smoking reduction and cessation was largely due to poor reporting. This

Strengths and limitations of this study

- Strengths of our review include a comprehensive search; assessment of eligibility, risk of bias and data abstraction independently and in duplicate; assessment of risk of bias that included a sensitivity analysis addressing loss to follow-up; and use of the Grading of Recommendations Assessment, Development and Evaluation approach in rating the certainty of evidence for each outcome.
- The primary limitation of our review is the low certainty consequent on study limitations. Moreover, loss to follow-up was substantial, and our sensitivity analysis demonstrated the vulnerability of borderline effects to missing data. The limitations of the cohort studies led us to a rating of very low-certainty evidence from which no credible inferences can be drawn.
- The small number of studies made it impossible to address our subgroup hypotheses related dose-response of nicotine, more versus less frequent use of e-cigarettes or the relative impact of newer versus older e-cigarette models.

review underlines the need to conduct well-designed trials measuring biochemically validated outcomes and adverse effects.

INTRODUCTION

Tobacco smokers who quit their habit reduce their risk of developing and dying from tobacco-related diseases.^{1–4} Psychosocial^{5–7} and pharmacological interventions (eg, nicotine replacement therapy (NRT))^{5–7} increase the likelihood of quitting cigarettes. Even with these aids, however, most smokers fail to quit.

BMJ

Electronic nicotine delivery systems (ENDS) and electronic non-nicotine delivery systems (ENNDS) represent a potential third option for those seeking to stop smoking. ENDS are devices that deliver nicotine in an aerosolised form, while ENNDS devices are labelled as not containing nicotine (though labelling may not always be accurate). In theory, these devices as well as the nicotine inhalers may facilitate guitting smoking to a greater degree than other nicotine-based products or no intervention because they deal, at least partly, with the behavioural and sensory aspects of smoking addiction (eg, hand mouth movement).8 The debate about the role of ENDS in smoking cessation, however, is compounded by the lack of clear evidence about their value as a smoking cessation tool, their potential to hook tobacco-naïve youth on nicotine as well as act as a bridge to combustible tobacco use.9 While evidence about all these aspects of ENDS is accumulating, establishing their real place in smoking cessation is essential to outline the public health context of considering them as potential harm-reduced products. There are, however, other reasons for ENDS use such as for relaxation or recreation (ie, the same reason people smoke), with the possibility that adverse health effects may be less than conventional smoking.

There are many types of ENDS. The cigalikes are the first generation of ENDS that provide an appearance of tobacco cigarettes; they are not rechargeable. The second generation of ENDS looks like a pen, allows the user to mix flavours and may contain a prefilled or a refillable cartridge. The third generation of ENDS includes variable wattage devices and are used only with refillable tank systems. The fourth generation contains a large, refillable cartridge and has a tank-style design.

A previous Cochrane systematic review⁸ summarised results from randomised controlled trials (RCTs) and cohort studies. The authors included two RCTs and 11 cohort studies, and concluded that there was evidence to support the potential benefit of ENDS in increasing tobacco smoking cessation.⁸ The certainty of evidence supporting this conclusion was, however, deemed low, primarily due to the small number of trials resulting in wide CIs around effect estimates.⁸ Another systematic review¹⁰ including a total of six studies (RCTs, cohort and cross-sectional studies) involving 7551 participants concluded that ENDS is associated with smoking cessation and reduction; however, the included studies were heterogeneous, due to different study designs and gender variation. One other review¹¹ comparing ecigarettes with other nicotine replacement therapies or placebo included five studies (RCTs and controlled before-after studies) and concluded that participants using nicotine e-cigarettes were more likely to stop smoking, but noted no statistically significant differences.¹¹ In a more recent systematic review, Kalkhoran and Glantz⁹ included 20 studies (15 cohort studies, 3 cross-sectional studies and 2 clinical trials), and found 28% lower odds rates of quitting cigarettes in those who

used e-cigarettes compared with those who did not use e-cigarettes; however, the methodological aspects of the observational studies were rated as unclear or high on outcome assessors, and a RCT was rated as high risk of performance and attrition bias.

Previous reviews were, however, limited in that they did not include all studies in this rapidly evolving field, and all but one did not use the Grading of Recommendations Assessment, Development and Evaluation (GRADE) approach to rating quality of evidence. We therefore conducted an updated systematic review of RCTs and cohort studies that assessed the impact of ENDS and/or ENNDS versus no smoking cessation aid or alternative smoking cessation aids on long-term tobacco use, among cigarette smokers, regardless of whether the users were using them as part of a quit attempt.

METHODS

We adhered to methods described in the Cochrane Handbook for Intervention Reviews.¹² Our reporting adheres to the preferred reporting items for systematic reviews and meta-analyses (PRISMA)¹³ and meta-analysis of observational studies in epidemiology (MOOSE) statements.¹⁴ This work was commissioned by the WHO.

Eligibility criteria

- ▶ Study designs: RCTs and prospective cohort studies.
- Participants: cigarette smokers, regardless of whether the users were using them as part of a quit attempt.
- ► Interventions: ENDS or ENNDS.
- Comparators:
- no smoking cessation aid;
- alternative non-electronic smoking cessation aid, including NRT, behavioural and/or pharmacological cessation aids (eg, bupropion and varenicline) and
- alternative electronic smoking cessation aid (ENDS or ENNDS).
- Outcomes:
 - tobacco smoking cessation, with preference to biochemically validated outcomes (eg, carbon monoxide (CO)) measured at 6 months or longer follow-up;
 - reduction in cigarette use of at least 50% and
 - serious (eg, pneumonia, myocardial infarction) and non-serious (eg, nausea, vomiting) adverse events measured at 1 week or longer follow-up.

Data source and searches

A previous Cochrane review with similar eligibility criteria ran a comprehensive search strategy up to July 2014.⁸ Using medical subject headings (MeSH) based on the terms 'electronic nicotine,' 'smoking-cessation,' 'tobacco-use-disorder,' 'tobacco-smoking' and 'quit', we replicated the search strategy of that review⁸ in Medline, EMBASE, PsycInfo, CINAHL, Cochrane Central Register of Controlled Trials (CENTRAL), ISI Web of Science and the trial registry (clinicaltrials.gov). The appendix table 1 shows the search strategy for Ovid MEDLINE. This strategy was adapted for the other databases and run from 1 April 2014 to 29 December 2015. We did not impose any language restrictions.

In addition, we established a literature surveillance strategy based on the weekly search alerts by Centers for Disease Control and prevention (CDC)'s Smoking and Health Resource Library of published articles (http:// nccd.cdc.gov/shrl/NewCitationsSearch.aspx) as well as the Gene Borio's daily news items (http://www.tobacco. org). The surveillance strategy started from the time of running the comprehensive literature search up to the time of the submission of this manuscript.

Selection of studies

Three pairs of reviewers underwent calibration exercises and used standardised pilot tested screening forms. They worked in teams of two and independently screened all titles and abstracts identified by the literature search, obtained full-text articles of all potentially eligible studies and evaluated them for eligibility. Reviewers resolved disagreement by discussion or, if necessary, with third party adjudication. We also considered studies reported only as conference abstracts. For each study, we cite all articles that used data from that study.

Data extraction

Reviewers underwent calibration exercises, and worked in pairs to independently extract data from included studies. They resolved disagreement by discussion or, if necessary, with third party adjudication. They abstracted the following data using a pretested data extraction form: study design; participants; interventions; comparators; outcome assessed and relevant statistical data. When available, we prioritised CO measurements as evidence of quitting. When CO measurement was unavailable, we used self-report measures of quitting.

Risk of bias assessment

Reviewers, working in pairs, independently assessed the risk of bias of included RCTs using a modified version of the Cochrane Collaboration's instrument¹⁵ (http:/distillercer.com/resources/).¹⁶ That version includes nine domains: adequacy of sequence generation, allocation sequence concealment, blinding of participants and caregivers, blinding of data collectors, blinding for outcome assessment, blinding of data analysts, incomplete outcome data, selective outcome reporting and the presence of other potential sources of bias not accounted for in the previously cited domains.¹⁶

For cohort studies, reviewers independently assessed risk of bias with a modified version of the Ottawa– Newcastle instrument¹⁷ that includes confidence in assessment of exposure and outcome, adjusted analysis for differences between groups in prognostic characteristics and missing data.¹⁷ For incomplete outcome data in individual studies (RCTs and prospective cohort studies), we stipulated as low risk of bias for loss to follow-up of <10% and a difference of <5% in missing data between intervention/exposure and control groups.

When information regarding risk of bias or other aspects of methods or results was unavailable, we attempted to contact study authors for additional information.

Certainty of evidence

We summarised the evidence and assessed its certainty separately for bodies of evidence from RCTs and cohort studies. We used the GRADE methodology to rate certainty of the evidence for each outcome as high, moderate, low or very low.¹⁸ In the GRADE approach, RCTs begin as high certainty and cohort studies as low certainty. Detailed GRADE guidance was used to assess overall risk of bias,¹⁹ imprecision,²⁰ inconsistency,²¹ indirectness²² and publication bias²³ and to summarise results in an evidence profile. We planned to assess publication bias through visual inspection of funnel plots for each outcome in which we identified 10 or more eligible studies; however, we were not able to because there were an insufficient number of studies to allow for this assessment. Cohort studies can be rated up for a large effect size, evidence of dose-response gradient or if all plausible confounding would reduce an apparent effect.²

Data synthesis and statistical analysis

We analysed all outcomes as dichotomous variables. In three-arm studies, we combined results from arms judged to be sufficiently similar (eg, Caponnetto 2013,²⁵ two arms with similar ENDS regimens: 7.2 mg ENDS and 7.2 mg ENDS plus 5.4 mg ENDS). When studies reported results for daily or intensive use of ENDS separately from non-daily or less intensive use, we included only the daily/intensive use in the primary pooled analysis (eg, Brose 2015,^{26–28} we excluded patients with non-daily users; and Biener and Hargraves,²⁹ we excluded patients with intermittent defined use). We conducted a sensitivity analysis in which we included all ENDS users, daily/intensive and intermittent/less intensive use. For this analysis, when necessary, we assumed a correlation of 0.5 between the effects in the daily/intensive and intermittent/less intensive and intermi

We synthesised the evidence separately for bodies of evidence from RCTs and cohort studies. For RCTs, we calculated pooled Mantel-Haenszel risk ratios (RRs) and associated 95% CIs using random effects models. For observational studies, we pooled adjusted ORs using random effects models.

After calculating pooled relative effects, we also calculated absolute effects and 95% CI. For each outcome, we multiplied the pooled RR and its 95% CI by the median probability of that outcome. We obtained the median probability from the control groups of the available randomised trials. We planned to perform separate analyses for comparisons with interventions consisting of ENDS and/or ENNDS and each type of control interventions with known different effects (no smoking cessation aid; alternative

	Design of		No.*		No. male			Follow-up
Author, year	study	Location	participants	Mean age	(%)	Inclusion criteria	Exclusion criteria	(months)
Randomized co	ontrolled trial							
Adriaens, 2014 ³⁰	Parallel RCT	Leuven, Belgium	50	ENDS1: 44.7 ENDS2: 46.0 ENDS and e-liquid**: 40.3	21 (43.7)	Being a smoker for at least three years; smoking a minimum of 10 factory-made cigarettes per day and not having the intention to quit smoking in the near future, but willing to try out a less unhealthy alternative	Self-reported diabetes; severe allergies; asthma or other respiratory diseases; psychiatric problems; dependence on chemicals other than nicotine, pregnancy; breast feeding; high blood pressure; cardiovascular disease; currently using any kind of smoking cessation therapy and prior use of an e-cigarette	8
Bullen, 2013 ^{31–36}	Parallel RCT	New Zealand	657	16 mg ENDS: 43.6 21 mg patches NRT: 40.4 ENNDS: 43.2	252 (38.3)	Aged 18 years or older; had smoked ten or more cigarettes per day for the past year; wanted to stop smoking; and could provide consent	Pregnant and breastfeeding women; people using cessation drugs or in an existing cessation programme; those reporting heart attack, stroke, or severe angina in the previous two weeks; and those with poorly controlled medical disorders, allergies, or other chemical dependence	6
Caponnetto, 2013 ²⁵	Parallel RCT	Catania, Italy	300	7.2 mg ENDS: 45.9 7.2 mg ENDS+5.4 mg ENDS: 43.9 ENNDS: 42.2	190 (63.3)	Smoke 10 factory made cigarettes per day (cig/day) for at least the past five years; age 18–70 years; in good general health; not currently attempting to quit smoking or wishing to do so in the next 30 days; committed to follow the trial procedures	Symptomatic cardiovascular disease; symptomatic respiratory disease; regular psychotropic medication use; current or past history of alcohol abuse; use of smokeless tobacco or nicotine replacement therapy, and pregnancy or breastfeeding	12
Cohort studies Al-Delaimy, 2015 ³⁷	Cohort	California, US	628	Not reported	478 (47.8)	Residents of California; aged 18 to 59 years who had smoked at least 100 cigarettes during their lifetime and are current smokers	Participants who reported that they "might use e-cig" or changed their reporting at follow-up, as they did not represent a definitive group of users or never-users e-cig and might overlap with both	12
Biener, 2015 ³⁸	Cohort	Dallas and Indianapolis areas, US	1374	Not reported	383 (55.2)	Adults smokers residing in the Dallas and Indianapolis metropolitan areas, who had been interviewed by telephone and gave permission to be re-contacted	Anyone over 65 years old	36
Brose, 2015 ^{40–42}	Cohort	Web-based, United Kingdom	3891***	ENDS Among daily users: 45.7 Among non-daily users: 45.2 No ENDS ^a : 45.7	2,015 (49.6)	Members were invited by e-mail to participate in an online study about smoking and who answered a screening question about their past-year smoking status	Baseline pipe or cigar smokers, and follow-up pipe or cigar smokers or unsure about smoking status	12
Hajek 2015 ⁴⁶	Cohort	Europe	100	ENDS: 41.8 No ENDS: 39	57 (57)	All smokers joining the UK Stop Smoking Services in addition to the standard treatment (weekly support and stop smoking medications including NRT and varenicline).	No exclusion criteria	4 weeks ^{β}
								Continued

4

Table 4. Obselvable standard states as lates the

El Dib R, et al. BMJ Open 2017;7:e012680. doi:10.1136/bmjopen-2016-012680

စာ

Open Access

Author, year	Design of study	Location	No.* participants	Mean age	No. male (%)	Inclusion criteria	Exclusion criteria	Follow-up (months)
Harrington 2015 ⁴⁶	Cohort	US	979	46.0****	525 (53.6)	Hospitalized cigarette smokers at a tertiary care medical center; self-identified smoker who smoked at least one puff in previous 30 days; English speaking and reading; over age 18 and; cognitively and physically able to participate in study	Pregnant	6
Manzoli, 2015 ⁴³	Cohort	Abruzzo and Lazio region, Italy	1355	ENDS only: 45.2 Tobacco cigarettes only: 44.2 Dual smoking: 44.3	757 (55.9)	Aged between 30 and 75 years; smoker of e-cig (inhaling at least 50 puffs per week) containing nicotine since six or more months (E-cig only group); smoker of at least one traditional cigarette per day since six or more months (traditional cigarettes only group); smoker of both electronic and traditional cigarettes (at least one per day) since six or more months (mixed Group)	Illicit drug use, breastfeeding or pregnancy, major depression or other psychiatric conditions, severe allergies, active antihypertensive medication, angina pectoris, past episodes of major cardiovascular diseases (myocardial infarction, stroke/TIA, congestive heart failure, COPD, cancer of the lung, esophagus, larynx, oral cavity, bladder, pancreas, kidney, stomach, cervix, and myeloid leukemia	12
Borderud, 2014 ³⁹	Cohort	New York, US	1074	ENDS use+ behavioral and pharmacological treatment: 56.3 No ENDS+behavioral and pharmacological treatment: 55.6	467 (43.5)	Patients with cancer referred to a tobacco cessation program who provided data on their recent (past 30 days) e-cig use	No exclusion criteria	6 to 12
Prochaska 2014 ⁴⁴	Cohort	US	956	39.0****	478 (50.0)	Adult daily smokers (at least 5 cigarettes/day with serious mental illness at four psychiatric hospitals in the San Francisco Bay Area	Non-English speaking; medical contraindications to NRT use (pregnancy, recent myocardial infarction); and lack of capacity to consent as determined by a 3-item screener of study purpose, risks, and benefits	18
Vickerman 2013 ⁴⁵	Cohort	US	2,758 [€]	Used ENDS one month or more: 48.1 Used ENDS less than one month: 45.3 No ENDS: 49.6	913 (36.9)	Participants from six state quitlines who registered for tobacco cessation services. Adult tobacco users, consented to evaluation follow-up, spoke English, provided a valid phone number, and completed at least one intervention call	No exclusion criteria	7

no.: number; e-cig: e-cigarettes; ENDS: Electronic nicotine delivery system; ENNDS: electronic non-nicotine delivery systems; RCT: randomized controlled trial; US: United States; ENDS1 and ENDS2: the e-cig groups received the e-cig and four bottles of e-liquid at session 1 (group e-cig1 received the "Joyetech eGo-C" and group e-cig2 received the "Kanger T2-CC"); at session 2, participants' empty bottles were replenished up to again four bottles and at session 3, they were allowed to keep the remaining bottles. *Randomized or at baseline

**For the first two months control group consisted of no e-cigarettes use. After that period, the participants of control group received the e-cig and e-liquid. ENDS1="Joyetech eGo-C" e-cig and ENDS2="Kanger T2-CC" e-cig.

***The 4117 were reported in a publication that focused on baseline characteristics, not on the use of e-cigarettes and changes in smoking behavior, so the remaining 53 participants are irrelevant to this review.

****Mean age of the overall population.

^aThe comparator comprises of current non-users of e-cig, which included never-users and those who had previously tried but were not using at the moment.

^βHajek 2015 was the only study that entered in the review due to meet the criteria for adverse events.

⁶But only 2,476 asnwered the question "Have you ever used e-cigarettes, electronic, or vapor cigarettes?"

non-electronic smoking cessation aid including NRT and alternative electronic smoking cessation aid (ENDS or ENNDS)). For meta-analyses, we used 6 months data or the nearest follow-up to 6 months available.

For dealing with missing data, we used complete case as our primary analysis; that is, we excluded participants with missing data. If results of the primary analysis achieved or approached statistical significance, we conducted sensitivity analyses to test the robustness of those results. Specifically, we conducted a plausible worst-case sensitivity analysis in which all participants with missing data from the arm of the study with the lower quit rates were assumed to have three times the quit rate as those with complete data, and those with missing data from the other arm were assumed to have the same quit rate as participants with complete data.^{30 31}

We assessed variability in results across studies by using the I² statistic and the p-value for the χ^2 test of heterogeneity provided by Review Manager. We used Review Manager (RevMan) (V.5.3; Nordic Cochrane Centre, Cochrane) for all analyses.³²

RESULTS

Study selection

Figure 1 presents the process of identifying eligible studies, including publications in the last systematic

review,⁸ citations identified through search in electronic databases and studies identified through contact with experts in the field. Based on title and abstract screening, we assessed 69 full texts of which we included 19 publications describing three RCTs involving 1007 participants²⁵ ^{33–39} and nine cohort studies with a total of 13 115 participants.^{26–29} 40–46 The inter-observer agreement for the full-text screening was substantial (kappa 0.73).

We contacted the authors of the 12 included studies, 9 of whom $^{26-29}$ 33 41 43 44 46 supplied us with all requested data; authors of further 3 studies 25 42 46 did not supply the requested information (see online supplementary appendix table S2).

Study characteristics

Table 1 describes study characteristics related to design of study, setting, number of participants, mean age, gender, inclusion and exclusion criteria and follow-up.

Five studies^{25–28} ³³ ⁴² ⁴⁶ were conducted largely in Europe, six in the USA,²⁹ ⁴⁰ ⁴¹ ^{43–45} and one in New Zealand.^{34–39} Randomised trials sample size ranged from 50^{33} to 657,^{34–39} and observational studies from 100^{46} to 3891.^{26–28} Typical participants were women in their 40 s and 50 s. Studies followed participants from 4 weeks⁴⁶ to 36 months.²⁹

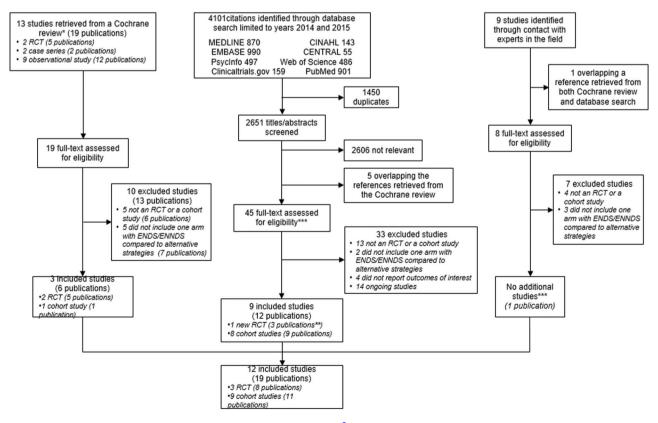


Figure 1 PRISMA diagram of included studies. *McRobbie, 2014.⁸ **Further two publications from one RCT included by the Cochrane review were identified only in our search strategy. ***Further one publication from one cohort study identified by our search strategy was identified throughout the expert search.

Author, year	Population	No.* of participants intend to quit smoking	No.* of participants in intervention or exposure groups and comparator	Description of intervention or exposure groups	Description of comparators	Measured outcomes	Definition of quitters of abstinence
Randomized co Adriaens, 2014 ³³	Participants unwilling to quit smoking (participants from the control group kept on smoking regular tobacco cigarettes during the first eight weeks of	Yes 0 No 50	ENDS 1: 16 ENDS 2: 17 Control/ENDS: 17	ENDS ("Joyetech eGo-C") ENDS E-cigarettes ("Kanger T2-CC")	ENDS and e-liquid**	Quitting, defined as eCO of 5 ppm or smaller; questionnaire self-report of reduction in cigarettes of>50% or complete quitting	No more cigarette smoking
3ullen, 2013 ^{34–39}	the study) Had smoked ten or more cigarettes per day for the past year, interested in quitting	Yes 657 No 0	ENDS: 289 NRT: 295 ENNDS: 73	16 mg nicotine ENDS	21 mg patches NRT ENNDS	Continuous smoking abstinence, biochemically verified (eCO measurement <10 ppm); seven day point prevalence abstinence; reduction; and adverse events	Abstinence allowing \leq 5 cigarettes in total, and proportion reporting no smoking of tobacco cigarettes, not a puff, in the past 7 days
Caponnetto, 2013 ²⁵	Smokers not intending to quit	Yes 0 No 300	ENDS 1: 100 ENDS 2: 100 ENNDS: 100	7.2 mg nicotine ENDS 7.2 mg nicotine ENDS +5.4 mg nicotine ENDS	ENNDS	Self-report of reduction in cigarettes of>50%; abstinence from smoking, defined as complete self-reported abstinence from tobacco smoking - not even a puff, biochemically verified (eCO measurement \leq 7 ppm); and adverse events	Complete self-reported abstinence from tobacco smoking - not even a puff
Cohort studies Al-Delaimy, 2015 ⁴⁰	Current smokers; regardless of whether the users were using ENDS as part of a quit attempt	Yes 415 No 542	ENDS: 236^{Ψ} No ENDS: 392^{Ψ}	ENDS	No ENDS	Quit attempts; 20% reduction in monthly no. of cigarettes; and current abstinence from cigarette use	Duration of abstinence of one month or longer to be currently abstinent
liener, 015 ²⁹	All respondents had reported being cigarette smokers at baseline; regardless of whether the users were using ENDS as part of a quit attempt	Yes 364 ^{β} No 331 ^{ε}	1374 ^{\$}	$ENDS^{\mathfrak{L}}$ intermittent use $ENDS^{\mathfrak{L}}$ intensive use	No ENDS (used once or twice ENDS)	Smoking cessation; and reduction in motivation to quit smoking among those who had not quit, not otherwise specified	Smoking cessation was defined as abstinence from cigarettes for at least one month
Brose, 015 ^{26–28}	Current smokers; regardless of whether the users were using ENDS as part of a quit attempt	Not reported	ENDS: 1507 No ENDS: 2610	ENDS daily ENDS non-daily	No ENDS $^{\epsilon}$	Quit attempts [®] ; cessation [®] ; and substantial reduction defined as a reduction by at least 50% from baseline CPD to follow-up CPD	Change from being a smoker at baseline to being an ex-smoker at follow-up was coded as cessation
lajek, 2015 ⁴⁶	69% (n=69) accepted e-cigs as part of their smoking cessation treatment	Not reported	ENDS: 69 No ENDS: 31	ENDS was offered to all smokers in addition to the standard treatment (weekly support and stop smoking medications including NRT and varenicline) ENDS	No ENDS	Self-reported abstinence was biochemically validated by exhaled CO levels in end-expired breath using a cut-off point on 9ppm, adverse events	Self-reported abstinence from cigarettes at 4 weeks

-

Continued

Open Access

စာ

Author, year	Population	No.* of participants intend to quit smoking	No.* of participants in intervention or exposure groups and comparator	Description of intervention or exposure groups	Description of comparators	Measured outcomes	Definition of quitters or abstinence
Harrington, 2015 ⁴⁵	Hospitalized cigarette smokers. All were cigarette smokers initially; regardless of whether the users were using ENDS as part of a quit attempt	Yes: 220*** No: not reported	ENDS: 171 No ENDS: 759			Quitting smoking based on 30-day point prevalence at 6 months	Only self-reported quitting smoking
Manzoli, 2015 ⁴²	Smokers of ≥1 tobacco cigarette/day (tobacco smokers), users of any type of e-cig, inhaling ≥50 puffs weekly (e-smokers), or smokers of both tobacco and e-cig (dual smokers)	Not reported	ENDS: 343 Tobacco and ENDS: 319 Tobacco only: 693	ENDS Tobacco and ENDS	Tobacco cigarettes only	Abstinence, proportion of quitters, biochemically verified (eCO measurement>7ppm), reduce tobacco smoking, and serious adverse events	Percentage of subjects reporting sustained (30 days) smoking abstinence from tobacco smoking
Borderud, 2014 ⁴¹	Patients who presented for cancer treatment and identified as current smokers (any tobacco use within the past 30 days); regardless of whether the users were using ENDS as part of a quit attempt	Yes 633 [*] No 42 [*]	ENDS: 285 No ENDS: 789	ENDS [£] +Evidence-based behavioral and pharmacologic treatment	No ENDS +Evidence-based behavioral and pharmacologic treatment	Smoking cessation by self-report	Patients were asked if they had smoked even a puff of a (traditional) cigarette within the last 7 days
Prochaska, 2014 ⁴³	Adult daily smokers with serious mental illness; regardless of whether the users were using ENDS as part of a quit attempt	At baseline, 24% intended to quit smoking in the next month	ENDS: 101 No ENDS: 855	ENDS	No ENDS	Smoking cessation by self-report and, biochemically verified (CO and cotinine)	Past 7 day tobacco abstinence
Vickerman, 2013 ⁴⁴	Adult tobacco current or past users; regardless of whether the users were using ENDS as part of a quit attempt	Not reported	ENDS: 765 No ENDS: 1,711	ENDS used for 1 month or more ENDS used for less than 1 month	No ENDS (never tried)	Tobacco abstinence	Self-reported 30-day tobacco abstinence at 7 month follow-up

no.: number; C: comparator group; CPD: cigarettes smoked per day; e-cig: e-cigarettes; ENDS: Electronic nicotine delivery system; ENNDS: electronic non-nicotine delivery systems; eCO: exhaled breath carbon monoxide; NE: non-exposure group; NRT: Nicotine replacement therapy.

*Numbers randomized or at baseline.

**For the first two months control group consisted of no e-cigarettes use. After that period, the participants of control group received the e-cig and e-liquid. ENDS1="Joyetech eGo-C" e-cig and ENDS2="Kanger T2-CC" e-cig."

***Only among those who reported any previous use of e-cigs.

^αInformation retrieved through contact with author.

^eThe comparator comprises of current non-users of e-cig, which included never-users and those who had previously tried but were not using at the moment.

^ΨParticipants who will never use e-cig plus those who never heard of e-cig=392; participants who have used e-cig=236 (numbers taken from the California Smokers Cohort, a longitudinal survey). ^βIntentions to quit smoking, those who tried e-cigarettes only once or twice are grouped with never users ("non-users/triers").

^eIntermittent use (i.e., used regularly, but not daily for more than 1 month) plus intensive use (i.e., used e-cig daily for at least 1 month).

^{\$}No. of the whole sample including comparator.

[£]All ENDS.

*The other participants either quit more than a month ago but less than six months, less than a month ago, or more than six months ago.

*Smokers and recent ex-smokers were asked about the number of attempts to stop they had made in the previous year. Those reporting at least one attempt and 37 respondents who did not report an attempt but had stopped smoking be- tween baseline and follow-up were coded as having made an attempt.

"Change from being a smoker at baseline to being an ex-smoker at follow-up was coded as cessation.

Table 2 Continued

Author, year	Groups	Mean no. of conventional cigarettes used per day at baseline	Mean no. of conventional cigarettes used per day at the end of study	Biochemically quitters (no. of events per no. of total participants)	Self-reported quitters (no. of events per no. of total participants)
Adriaens, 2014 ³³	ENDS 1	20.1	7.0†	3/13	4/13
,	ENDS 2	20.6	8.1†	3/12	3/12
	Control/ENDS‡,§	16.7	7.7†	4/13	4/13
ullen, 2013 ^{34–39}	ENDS	18.4	0.7¶	21/241	Not available
,	ENNDS	17.7	0.7	3/57	Not available
	NRT	17.6	0.8¶	17/215	Not available
aponnetto,	7.2 mg ENDS	19.0 (14.0–25.0)**	12 (5.8–20)**,††	Combined ENDS groups: 22/128	Not available
013 ²⁵	7.2 mg ENDS plus 5.4 mg ENDS	21.0 (15.0–26.0)**	14 (6–20)**,††		Not available
	ENNDS	22.0 (15.0–27.0)**	12 (9–20)**,††	4/55	Not available
I-Delaimy,	ENDS	14.1‡‡	13.8§§	Not available	12/179
015 ⁴⁰	ENNDS			Not available	32/145
iener, 2015 ²⁹	ENDS intermittent use	16.7¶¶	Not available	Not available	Combined ENDS groups: 4 331
	ENDS intensive use	17.1¶¶	Not available	Not available	
	No ENDS	15.4¶¶	Not available	Not available	82/364
rose, 2015 ^{26–28}	ENDS daily users	14.3	13.0***	Not available	7/86
	ENDS non-daily users	13.5	13.9***	Not available	25/263
	No ENDS†††	13.3	13.5	Not available	168/1307
lajek, 2015 ⁴⁶	ENDS	Not available	Not available	Not applicable‡‡‡	Not applicable‡‡‡
-	No ENDS	Not available	Not available	Not applicable ^{‡‡‡}	Not applicable ###
arrington,	ENDS	14.1§§§	10.3§§§	Not available	21/171
015 ⁴⁵	No ENDS	11.9§§§	9.8§§§	Not available	62/464
1anzoli, 2015 ⁴²	ENDS only	Not available	12	Not available	Not available
	Tobacco cigarettes only	14.1	12.8	101/491	Not available
	Dual smoking	14.9	9.3	51/232	Not available
orderud, 2014 ⁴¹	ENDS	13.7	12.3	Not available	25/58
	No ENDS	12.4	10.1	Not available	158/356

စာ

Table 3 Continued

Author, year	Groups	Mean no. of conventional cigarettes used per day at baseline	Mean no. of conventional cigarettes used per day at the end of study	Biochemically quitters (no. of events per no. of total participants)	Self-reported quitters (no. of events per no. of total participants)
Prochaska,	ENDS	17.0	10.0	21/101	Not available
2014 ⁴³	No ENDS	17.0	10.1	162/855	Not available
Vickerman, 2013 ⁴⁴	ENDS used for 1 month or more	19.4	13.5	Not available	59/273
	ENDS used for less than 1 month	18.9	14.0	Not available	73/439
	No ENDS (never tried)	18.1	12.9	Not available	535/1711

*When authors provided data for different time points, we presented the data for the longest follow-up.

†8 months from start of intervention.

⁺Control group consisted of received the e-cig and e-liquid (six bottles) for 2 months at the end of session 3 (eight of the 16 participants of the control group received the 'Joyetech eGo-C' and the remaining eight participants received the 'Kanger T2-CC').

SFor the first 2 months control group consisted of no e-cigarettes use. After that period, the participants of control group received the e-cig and e-liquid. ENDS1='Joyetech eGo-C' e-cig and ENDS2='Kanger T2-CC' e-cig.

¶For those reporting smoking at least one cigarette in past 7 days.

**Data shown as median and interquartile.

††At 6 months after the last laboratory session.

‡‡Of the 1000 subjects, 993 responded to the question "How many conventional cigarettes smoked per day during the past 30 days".

§§Of the 1000 subjects, 881 responded to the question "How many cigarettes smoked per day during the past 30 days."

¶¶Number of conventional cigarettes used in the prior month at baseline.

*** No. of cigarette per week divided by 7 days.


+++The comparator comprises of current non-users of e-cig which included never-users and those who had previously tried but were not using at the moment.

‡‡‡Not applicable because they followed participants only for 4 weeks, but the study reported adverse events at 1 week or longer.

§§§Data for baseline current e-cig users.

e-cig, eletronic cigarettes; ENDS, electronic nicotine delivery system; ENDS1 and ENDS 2, the e-cig groups received the e-cig and four bottles of e-liquid at session 1 (group e-cig1 received the 'Joyetech eGo-C' and group e-cig2 received the 'Kanger T2-CC'); at session 2; ENNDS, electronic non-nicotine delivery systems; No., number; RYO, roll your own (loose tobacco) cigarettes.

10



Author, year	Was the randomisation sequence adequately generated?	Was allocation adequately concealed?	Was there blinding of participants?	Was there blinding of caregivers?	Was there blinding of data collectors?	Was there blinding of statistician?	Was there blinding of outcome assessors?	Was loss to follow-up (missing outcome data) infrequent?*	Are reports of the study free of suggestion of selective outcome reporting?	Was the study apparently free of other problems that could put it at a risk of bias?
Randomised cor	ntrolled trials assessi	ng ENDS vs ENN	DS							
Bullen, 2013 ^{34–39}	Definitely yes	Definitely yes	Definitely yes	Definitely yes	Definitely yes	Definitely yes	Definitely yes	Definitely no	Definitely yes	Definitely yes
Caponnetto, 2013 ²⁵	Definitely yes	Definitely yes	Definitely yes	Definitely yes	Definitely yes	Definitely yes	Definitely yes	Definitely no	Definitely yes	Definitely yes
Randomised cor	ntrolled trials assessi	ng ENDS vs other	quitting mechani	sms						
Adriaens, 2014 ³³	Definitely yes	Probably no	Probably no	Probably no	Probably no	Probably no	Probably no	Definitely no	Probably yes	Probably yes
Bullen, 2013 ^{34–39}	Definitely yes	Definitely yes	Definitely no	Definitely no	Probably yes	Probably yes	Definitely yes	Definitely no	Definitely yes	Definitely yes

All answers as: definitely yes (low risk of bias), probably yes, probably no, definitely no (high risk of bias).

*Defined as less than 10% loss to outcome data or difference between groups less than 5% and those excluded are not likely to have made a material difference in the effect observed. ENDS, electronic nicotine delivery systems; ENNDS, electronic non-nicotine delivery systems.



Figure 4 Risk of bias for cohort studies.

Table 2 describes study characteristics related to population, intervention or exposure groups, comparator and assessed outcomes.

Of the three RCTs, one compared ENDS with NRT and ENNDS,³⁴⁻³⁹ another compared different concentrations of ENDS with ENNDS²⁵ and the third compared different types of ENDS.³³ Only the Borderud study⁴¹ included participants who were also currently receiving

other behavioural and pharmacologic treatment. The participants from Vickerman 2013⁴⁴ study were all enrolled in a state quitline programme that provided behavioural treatment and in some cases NRT. All nine cohort studies^{26–29 34–46} compared ENDS with no use of $ENDS^{26–29 \ 40 \ 41}$ or tobacco cigarettes only;⁴² in one,⁴¹ exposure and non-exposure groups received behavioural and other pharmacologic treatment.

Table 3 describes the mean number of conventional cigarettes used per day at baseline and the end of study.

The mean number at baseline ranged from 11.9 in the no ENDS group⁴⁵ to 20.6 in the ENDS group.³³ In only two studies^{26–28} ⁴⁵ the mean number of conventional cigarettes used per day presented a reduction from the baseline to the end of study in the ENDS group compared with the no ENDS groups, mainly in the daily users.^{26–28} No included study addressed users of combustible tobacco products other than cigarettes.

Online supplementary appendix table S3 presents the types of e-cigarettes used in the included studies. The three $RCTs^{25 \ 33 \ 36-39}$ evaluated only ENDS-type cigalikes. A total of 23.7% of the participants from Brose 2015^{26-28} study used tank and in the Hajek 2015⁴⁶ study participants used either cigalike or tank. The remaining studies did not report the type of ENDS used.

Risk of bias

Figures 2 and 3, and table 4, describe the risk of bias assessment for the RCTs.

The major issue regarding risk of bias in the RCTs of ENDS versus ENNDS was the extent of missing outcome data.^{25 34–39} RCTs comparing ENDS with other nicotine replacement therapies had additional problems of concealment of randomisation³³ and blinding.^{33–39}

Figure 4 and table 5 describe the risk of bias assessment of the cohort studies.

Seven^{26–29 40–42 44 45} of nine cohort studies were rated as high risk of bias for limitations in matching exposed and unexposed groups or adjusting analysis for prognosis variables; confidence in the assessment of the presence or absence of prognostic factors; confidence in the assessment of outcome and similarity of cointerventions between groups; all studies suffered from high risk of bias for missing outcome data.

Outcomes

The mean number of conventional cigarettes/tobacco products used per day at the end of the studies ranged from 0.7³⁴⁻³⁹ in ENDS and ENNDS groups to 13.9²⁶⁻²⁸ among non-daily users of ENDS (table 3). The three RCTs²⁵ ^{33–39} and one cohort study⁴² biochemically confirmed nicotine abstinence while the others presented only self-reported data^{26–29 40 41 43–45} (table 3).

Tobacco cessation smoking

Synthesised results from RCTs Results from two $RCTs^{25 \ 34-39}$ suggest a possible increase in smoking cessation with ENDS in comparison with

able 5	Risk of bias	assessment of the	cohort studies
	Thore of blue		

Author, year	Was selection of exposed and non-exposed cohorts drawn from the same population?*	Can we be confident in the assessment of exposure?†	Can we be confident that the outcome of interest was not present at start of study?‡	Did the study match exposed and unexposed for all variables that are associated with the outcome of interest or did the statistical analysis adjust for these prognostic variables?§	Can we be confident in the assessment of the presence or absence of prognostic factors?¶	Can we be confident in the assessment of outcome?**	Was the follow-up of cohorts adequate?††	Were cointerventions similar between groups?‡‡
Al-Delaimy 2015 ⁴⁰	Definitely yes	Probably yes	Definitely yes	Definitely no	Definitely no	Definitely no	Definitely no	Probably no
Biener 2015 ²⁹	Definitely yes	Probably yes	Definitely yes	Definitely no	Definitely no	Definitely no	Definitely no	Probably no
Brose 2015 ^{26–28}	Definitely yes	Probably yes	Probably no	Definitely no	Definitely no	Definitely no	Definitely no	Probably no
Hajek 2015 ⁴⁶	Probably yes	Probably yes	Probably yes	Definitely no	Probably yes	Probably yes	Probably yes	Probably no
Harrington 2015 ⁴⁵	Definitely yes	Definitely no	Definitely no	Definitely no	Definitely no	Definitely no	Definitely no	Definitely no
Manzoli 2015 ⁴²	Definitely yes	Probably yes	Definitely no	Definitely no	Definitely no	Probably no	Definitely no	Probably no
Borderud 2014 ⁴¹	Definitely yes	Probably yes	Definitely yes	Definitely no	Definitely no	Definitely no	Definitely no	Definitely yes
Prochaska 2014 ⁴³	Definitely yes	Probably yes	Definitely yes	Definitely yes	Probably yes	Definitely no	Definitely yes	Probably No
Vickerman 2013 ⁴⁴	Probably yes	Definitely no	Definitely no	Definitely no	Definitely no	Definitely no	Definitely no	Definitely no

All answers as: definitely yes (low risk of bias), probably yes, probably no, definitely no (high risk of bias).

*Examples of low risk of bias: Exposed and unexposed drawn from same administrative data base of patients presenting at same points of care over the same time frame.

†This means that investigators accurately assess the use of ENDS at baseline.

[‡]This means that smoking cessation was not present at the start of the study.

§Examples of low risk of bias: comprehensive matching or adjustment for all plausible prognostic variables.

Texamples of low risk of bias: Interview of all participants; self-completed survey from all participants; review of charts with reproducibility demonstrated; from data base with documentation of accuracy of abstraction of prognostic data.

**Outcome self-reported was considered as definitely no for adequate assessment. Smoking abstinence, biochemically verified was considered as definitely yes for adequate assessment. ††Defined as less than 10% loss to outcome data or subjects lost to follow-up unlikely to introduce bias.

‡‡Examples of low risk of bias: Most or all relevant cointerventions that might influence the outcome of interest are documented to be similar in the exposed and unexposed.

Ta

ENNDS (RR 2.03, 95% CI 0.94 to 4.38; p=0.07; $I^2=0\%$, risk difference (RD) 64/1000 over 6 to 12 months, low-quality evidence) (figure 5, table 6).

A plausible worse case sensitivity analysis yielded results that were inconsistent with the primary complete case analysis and fail to show a difference in the effects of ENDS in comparison with ENNDS (RR 1.16, 95% CI 0.72 to 1.87; p=0.54; I^2 =0%) (see online supplementary appendix figure 1). Certainty in evidence was rated down to low because of imprecision and risk of bias, due to missing outcome data in all studies and lack of blinding of participants,^{34–39} caregivers, data collectors, statistician and outcome assessors in the ENDS versus other NRT studies (figure 2, tables 4 and 6).

Adriaens 2014^{33} also compared two types of ENDS and ENDS and e-liquid; results failed to show a difference between the ENDS groups with a very wide CI (RR 1.15, 95% CI 0.28 to 4.76, p=0.84).

Bullen 2013^{34-39} also compared ENDS and ENNDS with NRT; results failed to show a difference between these groups with a very wide CI (RR 1.10, 95% CI 0.60 to 2.03, p=0.76) and (RR 0.67, 95% CI 0.20 to 2.19, p=0.50), respectively.

Synthesised results from cohort studies

The adjusted OR from primary meta-analysis of eight cohort studies^{26–29 40–45} comparing ENDS with no ENDS without reported concomitant interventions failed to show a benefit in cessation smoking (OR 0.74, 95% CI 0.55 to 1.00; p=0.051; I^2 =56%) (figure 6). A sensitivity analysis from the eight cohort studies^{26–29 40–45} using any rather than daily use of ENDS for Brose study,^{26–28} intensive (used e-cigarettes daily for at least 1 month) and intermittent use (used regularly, but not daily for more than 1 month) of ENDS for Biener study²⁹ and any use versus never used for Vickerman study⁴⁴ suggested a reduction in cessation smoking rates with ENDS (adjusted OR 0.69, 95% CI 0.53 to 0.91; p=0.01; I^2 =59%) (see online supplementary appendix figure 2).

Another sensitivity analysis from the same eight cohort studies²⁶⁻²⁹ $^{40-45}$ examined whether low and high risk of bias limited to the one characteristic in which the studies differed substantially: confidence in whether the outcome was present at the beginning of the study. Although there were substantial differences in the point estimates in the low risk of bias group (adjusted OR 1.00, 95% CI 0.51 to 1.94; p=1.00; I2=67%) and the high

risk of bias group (adjusted OR 0.62, 95% CI 0.50 to 0.77; p<0.001; I2=0%), the difference is easily explained by chance (interaction p-value was 0.19) (see online supplementary appendix figure 3).

A second sensitivity analysis from the same eight cohort studies^{26–29 40–45} examined whether low and high risk of bias limited to 'two or fewer domains rated as low risk of bias' versus 'three or more domains rated as low risk of bias' differed substantially. There were substantial differences in the point estimates between the 'two or fewer domains rated as low risk of bias' group (adjusted OR 0.61, 95% CI 0.49 to 0.75; p<0.001; I2=0%) and the 'three or more domains rated as low risk of bias' (adjusted OR 1.26, 95% CI 0.68 to 2.33; p=0.46; I2=51%), with an interaction p-value of 0.03 (see online supplementary appendix figure 4).

Certainty in evidence from the observational studies was rated down from low to very low because of risk of bias due to missing outcome data, imprecision in the assessment of prognostic factors and outcomes (figure 4, tables 5 and 7), as well as inconsistency in the results.

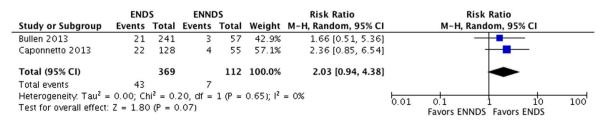
Borderud 2014⁴¹ reported cessation smoking in 25 out of 58 patients with cancer using ENDS plus behavioural and pharmacologic treatment versus in 158 out of 356 patients with cancer who received only behavioural and pharmacologic treatment (adjusted OR 0.97, 95% CI 0.71 to 1.33).

Reduction in cigarette use of at least 50% Synthesised results from RCTs

Two RCTs^{25 34–39} results failed to show a difference between ENDS-type cigalikes versus ENNDS group with regards to reduction in cigarettes but with a very wide CI (RR 0.97, 95% CI 0.57 to 1.66; p=0.92; I²=61%) (see online supplementary appendix figure 5). Certainties in evidence were rated low because of imprecision and risk of bias^{25 34–36 38 39} (figure 2, tables 4 and 6).

Synthesised results from cohort studies

Two studies^{26–29} suggested increased reduction rates in those with greater versus lesser use of ENDS. Biener²⁹ reported an adjusted OR for quitting of 6.07 (95% CI 1.11 to 33.2) in those with intensive use versus an OR of 0.31 (0.04, 2.80) in those with intermittent use. Brose^{26–28} reported a greater likelihood of substantial reduction (but not quitting) in those with daily use of ENDS (OR





Quality assessment						Summary of findings	v of findi	sbu			
						Study event rates	ent		Anticipated absole effects over 6-12 months	Anticipated absolute effects over 6-12 months	Certainty in estimates
No of participants (studies) Range follow-up time	Risk of bias	Inconsistency	Indirectness	Imprecision	Publication bias	ENNDS* ENDS		Relative risk (95% CI)	ENNDS*	ENDS	OR Quality of evidence
Mortality 481	No serious	No serious	No serious	Serious	Undetected	7/ 112		2.03	213 per	219 more	⊕⊕OO LOW
(2) 6-12 mo	limitations	limitations	limitations	imprecision			369	(0.94-4.38)	1000	per 1000 (13 fewer to 720 more)	
Renal insufficiency 481	Serious	Serious	No serious	Serious	Undetected	45/ 112 184/		0.97	213 per	7 fewer per	⊕⊕OO LOW
(∠) 6-12 mo	limitations	limitations	limitations	Imprecision			605	(00.1-70.0)	0001	1000 (92 fewer to 140 more)	
*The estimated risk control was taken from the median estimated control risks of the cohort studies. ¹ 95% Cl for absolute effects include clinically important benefit and no benefit.	ol was taken from sts include clinical	the median estimat Iy important benefit	ed control risks of and no benefit.	the cohort studies	<i>i</i>						

 $2.49,\,95\%$ CI 1.14 to 5.45) but not those with intermittent use (OR 0.85 0.43 to 1.71).

Adverse effects

Synthesised results from RCTs

The Bullen 2013^{34–37 39} study reported serious side effects in 27 out of 241 participants in the 16 mg ENDS group and 5 out of 57 for the ENNDS group followed at 6 months; results failed to show a difference between these groups with a very wide CI (OR 1.31, 95% CI 0.48 to 3.57; p=0.59). Results suggested possible increase in side effects in the 21 mg nicotine patches group (14 of 215) in comparison with ENDS (OR 1.81, 95% CI 0.92 to 3.55; p=0.08). Serious side effects include death (n=1, in nicotine e-cigarettes group), life threatening illness (n=1, in nicotine e-cigarettes group), admission to hospital or prolongation of hospital stay (12% of all events in nicotine e-cigarettes group, 8% in patches group and 11% in placebo e-cigarettes group), persistent or significant disability or incapacity and other medically important events (6% of all events in nicotine e-cigarettes group, 4% in patches group and 3% placebo e-cigarettes group).

Adriaens 2014³³ study reported no serious adverse events in ENDS groups as well as in the e-liquid group at 8 months of follow-up; however at 1 week from start of intervention there were three cases of non-serious adverse events in the ENDS groups.

Caponnetto 2013²⁵ mentioned that no serious adverse events occurred during the study and authors found a significant reduction in frequency of reported symptoms compared with baseline.

Synthesised results from cohort studies

Manzoli⁴² reported no significant differences in selfreported serious side effects, but observed four cases of pneumonia, four COPD exacerbations, three myocardial infarctions and one angina as possibly related serious side effects: two among the ENDS users (both switched to tobacco smoking during follow-up); six among tobacco smokers (three quit all smoking) and four among tobacco and ENDS smokers.

Hajek 2015⁴⁶ reported one leak irritating a participant's mouth and some reports of irritation at the back of the throat and minor coughing. The remaining studies did not report adverse effects.

DISCUSSION

Main findings

Based on pooled data from two randomised trials with 481 participants, we found evidence for a possible increase in tobacco smoking cessation with ENDS in comparison with ENNDS (figure 5). The evidence is, however, of low certainty: the 95% CI of the relative risk crossed 1.0 and a plausible worse case sensitivity analysis to assess the risks of bias associated with missing participant data yielded results that were inconsistent with the primary complete case analysis (see online

supplementary appendix figure 1). Furthermore, in all these RCTs, the ENDS tested were of earlier generation; it is unknown whether providing later generation of ecigarettes or a realistic scenario of allowing users to choose e-cigarettes based on self-preference would have greater benefit. There was no robust evidence of side effects associated with ENDS in the RCTs.

Cohort studies provide very low-certainty evidence suggesting a possible reduction in quit rates with use of ENDS compared with no use of ENDS (figure 6). These studies had a number of limitations: an unknown number of these participants were not using ENDS as a cessation device; some were not using ENDS during a quit attempt; many did not have immediate plans to quit smoking and some may have already failed attempts to stop smoking. In our risk of bias assessment, we judged that seven of nine studies did not have optimal adjustment for prognostic variables. Further, as any cohort study, the results are vulnerable to residual confounding. In particular, use of ENDS may reflect the degree of commitment to smoking cessation, and it may be the degree of commitment, rather than use of ENDS, that is responsible for the change in quit rates. For instance, the finding in two studies that daily use of ENDS, but not intermittent use, increased quit/reduction rates could be interpreted as evidence of the effectiveness of daily use. An alternative interpretation, however, is that those that used ENDS daily were more motivated to stop smoking, and the increased motivation, rather than daily use of ENDS, was responsible for their degree of success. It is worth to mention that motivation to guit smoking is a major determinant of success regardless of the aid used.

In terms of bias against ENDS, cohort studies sometimes enrol smokers already using ENDS and still smoking. Such individuals may already be failing in their attempts to stop smoking. If so, enrolling these participants will underestimate ENDS beneficial effects. Additional concerns with cohort studies include their failure to provide optimal adjustment for prognostic variables or provide data regarding use of alternative smoking reduction aids.

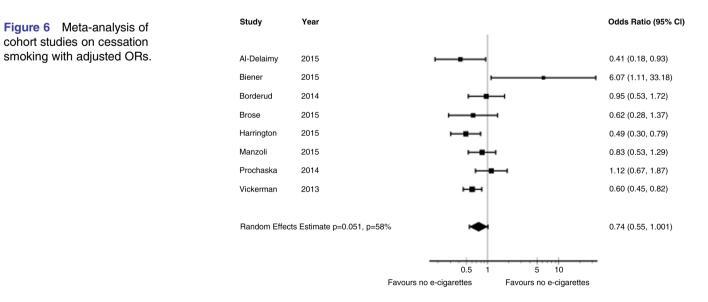
Strengths and limitations

Strengths of our review include a comprehensive search; assessment of eligibility, risk of bias and data abstraction independently and in duplicate; assessment of risk of bias that included a sensitivity analysis addressing loss to follow-up and use of the GRADE approach in rating the certainty of evidence for each outcome.

The primary limitation of our review is the low certainty consequent on study limitations. We identified only a small number of RCTs with a modest number of participants resulting wide CIs. Moreover, loss to follow-up was substantial, and our sensitivity analysis demonstrated the vulnerability of borderline effects to missing data. The limitations of the cohort studies led us to a rating of very low-certainty evidence from which no credible inferences can be drawn.

Another limitation of this review is the fact that we could not address our hypothesis about increased rates in smoking cessation in those who used e-cigarettes with higher concentrations of nicotine compared with those using less nicotine, or daily e-cigarette users compared with non-daily e-cigarette users, or those who use newer forms of ENDS compared with users of first generation devices due to lack of evidence. However, although these assumptions seems logical, nicotine delivery from ENDS depends on other factors such as the efficiency of the device in aerosolising the liquid and user experience, apart from the concentration of nicotine in the ENDS liquid.

Furthermore, whether or not ENDS are an effective aid in the cessation of smoking may depend on whether the users were using ENDS as part of a quit attempt or not, and this may play an important role also as a possible confounder. Data is not yet available to conduct a subgroup analysis addressing this hypothesis.



		Cudity accomment				C. month	indi findi	000			Certainty in
duality assessment	nent					summary or mounds	y or rinar	ngs			esumates
						Study eve	ent rates	Relative risk (95% CI)	Anticipated absolu over 6–12 months	Study event rates Relative risk Anticipated absolute effects OR (95% CI) over 6–12 months Qua	OR Quality of
No of	Risk of bias	Risk of bias Inconsistency	Indirectness	Imprecision	Publication	ENNDS* ENDS			ENNDS* ENDS	ENDS	evidence
participants					bias						
(studies)											
Range follow-up											
time											
Cessation/nicoti	ne abstinence	(Includes self-re	ported and bioch	Cessation/nicotine abstinence (Includes self-reported and biochemically validated by eCO)	d by eCO)						
7826 (8)	Serious	No serious	No serious	Serious	Undetected	1300/	336/	0.74 (0.55 to 213 per	213 per	56 fewer per	000⊕
6–36 mo	limitations†	limitations	limitations	imprecision‡		5693	2133	1.00)	1000	1000 (96 fewer to 0 more)	VERY LOW
*The estimated ris tAll studies were	k control was ta ated as high risk	ken from the medi k of bias for adjust	an estimated controments	*The estimated risk control was taken from the median estimated control risks of the cohort studies. +All studies were rated as high risk of bias for adjustment for prognosis variable: assessment of pro	studies. Int of prognostic	factors: ass	essment o	f outcomes: ac	equate follov	"The estimated risk control was taken from the median estimated control risks of the cohort studies. #All studies were rated as high risk of bias for adjustment for prognosis variable: assessment of prognosis assessment of prognosis of cohort; and similarity of	imilarity of
cointerventions between groups.	tween groups.										
‡95% CI for absol	ute effects inclu	±95% CI for absolute effects include clinically important benefit and		no benefit.							

Subsequent trials should help provide information regarding whether their impact on cessation of smoking depends on whether users were intended to quit smoking, as well as the other unresolved issues.

Other limitations of this review were the fact of having insufficient number of included studies to allow the complete statistical analysis that we had planned. We were not able to assess publication bias because there were <10 eligible studies addressing the same outcome in a meta-analysis. We also planned to perform subgroup analyses according to the characteristics of:

- participants (commitment to stopping smoking, use of e-cigarettes at baseline);
- ► interventions (dose of nicotine delivered by the ecigarette, frequency of use of the e-cigarette and type of e-cigarettes) and
- concomitant interventions in e-cigarettes and control groups.

However, we also were not able to conduct these analyses because they did not meet our minimal criteria, which were at least five studies available, with at least two in each subgroup. A final statistical limitation is that we calculated differences from 6 to 12 months of follow-up. Absolute differences may differ across this time frame and constitute a source of variability. Moreover, there are three schools of thought with respect to use of fixed and random effect models: those who prefer always to use fixed effects, those who prefer (almost) always random effects and those who would choose fixed and random depending on the degree of heterogeneity. Each argument has its proponents within the statistical community. The argument in favour of the second rather than the third is 1) there is always some heterogeneity, so any threshold of switching models is arbitrary and 2) when there is little heterogeneity, fixed and random yield similar or identical results, so one might as well commit oneself to random from the start. We find these two arguments compelling; thus, our choice.

Finally, another limitation of the observational studies in this review is the potential for selection bias as the populations compared differ in terms of intention to quit. Furthermore, in all these RCTs, the ENDS tested were earlier generation; it is possible that later generation of e-cigarettes would have greater benefit.

Although this review presents several limitations, the issue is whether one should dismiss these results entirely or consider them bearing in mind the limitations. The latter represent our view of the matter.

Relation to prior work

The previous Cochrane review⁸ concluded that due to low event rates and wide CIs, only low-certainty evidence was available from studies comparing ENDS with ENNDS. We excluded some studies included in that Cochrane review as they were either case series, crosssectional or did not include one arm with ENDS/ ENNDS compared with alternative strategies. We also included one additional RCT,³³ and nine new cohort

Open Access

studies,^{26–29} 40–44 46 not included in the Cochrane review. The rationale for including the prospective cohort studies in our review was that it was anticipated that the search would return few RCTs. The authors of the Cochrane review found that ENDS is a useful aid to stop smoking long term compared with ENNDS.

Another review¹⁰ including two of our three RCTs,^{25 34–39} and further two case series and two crosssectional studies, assessed the impact of e-cigarettes in achieving smoking abstinence or reduction in cigarette consumption among current smokers who had used the devices for 6 months or more. The authors concluded that e-cigarette use is associated with smoking cessation; these results are similar to our meta-analysis comparing ENDS with ENNDS (figure 5). Khoudigian's 2016 review¹¹ reported a non-statistically significant trend toward smoking cessation in adults using nicotine ecigarettes compared with other therapies or placebo. However, the review by Kalkhoran and Glatz 2016⁹ concluded that e-cigarettes are associated with significantly less quitting among smokers.

Implications

Existing smoking reduction aids such as NRT are effective, but their impact is limited: the proportion of those who quit when using these aids remains small. The available evidence, of low or very low quality, can neither verify nor exclude the hypothesis that, because they address nicotine addiction and potentially deal with behavioural and sensory aspects of cigarette use, ENDS may be more effective than other nicotine replacement strategies. This is an important finding, and raises questions regarding how effective it may be addressing the behavioural and sensory aspects of cigarette use in their addictive potential. Thus, the focus of subsequent work should perhaps be on the dose and delivery of nicotine, though teasing out the nicotine effects from sensory aspects is likely to be challenging. It is possible that type of ENDS or dose of exposure may influence quit rates, and that newer models may be more effective, but there is insufficient data to provide insight into these issues. Lack of usefulness with regard to address the question of e- cigarettes' efficacy on smoking reduction and cessation was largely due to poor reporting.

Therefore, owing to the limitations of the studies included in this analysis it is impossible to make strong inferences regarding whether e-cigarette use promotes, has no effect or hinders smoking cessation. This review underlines the need to conduct well-designed trials in this field measuring biochemically validated outcomes and adverse effects.

Author affiliations

¹Department of Anaesthesiology, Botucatu Medical School, UNESP—Univ Estadual Paulista, São Paulo, Brazil

²McMaster Institute of Urology, McMaster University, Hamilton, Ontario, Canada

³Institute of Science and Technology, Department of Biosciences and Oral Diagnosis, Unesp—Univ Estadual Paulista, São José dos Campos, Brazil ⁴Research Institute—Hospital do Coração (HCor), São Paulo, Brazil
⁵Department of Internal Medicine, Clinical Research Institute (CRI), Center for Systematic Reviews in Health Policy and Systems Research (SPARK), American University of Beirut, Beirut, Lebanon

⁶Department of Clinical Epidemiology & Biostatistics, McMaster University, Hamilton, Ontario, Canada

⁷Department of Pharmacy, Tanta Chest Hospital, Tanta, Egypt
 ⁸Faculty of Medicine, University of Toronto, Toronto, Ontario, Canada
 ⁹Department of Community Medicine, Postgraduate Institute of Medical Sciences, Rohtak, Haryana, India

¹⁰Isfahan Medical Education Research Centre, Isfahan University of Medical Sciences, Isfahan, Iran

¹¹Department of Epidemiology, Robert Stempel College of Public Health and Social Work, Florida International University, Miami, Florida, USA

¹²Department of Medicine, McMaster University, Hamilton, Ontario, Canada

Acknowledgements We would like to thank Dr Karolien Adriaens, Dr Frank Baeyen, Dr Wael Al-Delaimy, Dr Lois Biener, Dr Sarah Borderud, Dr Jamie Ostroff, Dr Chris Bullen and Dr Katrina Vickerman to provide us with additional data; and Dr Norbert Hirschhorn to provide us with the results of weekly search alerts. We also would like to thank Rachel Couban for the search strategy, and Dr Konstantinos Farsalinos, Dr Hayden McRobbie and Dr Kristian Filion for the great inputs during revisions.

Contributors All authors contributed to all aspects of this study, including conducting the literature search, study design, data collection, data analysis, data interpretation and writing of the paper. AUTHORS' CONTRIBUTIONS GG. RED, WM and EAA conceived the review. DH-A undertook the searches. RED, EAS, HG, AA, YC, MP and VA screened search results. EAS organised the retrieval of papers. RED, EAS, HG, AA, YC, MP and VA screened the retrieved papers against inclusion criteria. RED, EAS, HG, AA, YC, MP and VA appraised guality of papers. RED, EAS, HG, AA, YC, MP and VA extracted data from papers. RED wrote to authors of papers for additional information. RED provided additional data about papers. RED and EAS obtained and screened data on unpublished studies. RED managed the data for the review. RED and EAS contributed in entering data into Review Manager (RevMan), RED, EAS. GHG, WM and EAA contributed in analysing RevMan statistical data. RED, EAS, GHG, WM and EAA interpreted the data. RED, EAS, GG, WM and EAA contributed in making statistical inferences. RED, GHG, WM and EAA wrote the review. RED, EAS, HG, AA, YC, MP, VA, EAA, WM and GH took responsibility for reading and checking the review before submission.

Funding The study is funded by a WHO grant.

Disclaimer The funding agencies played no role in the conduct of the research or preparation of the manuscript.

Competing interests Regina El Dib received a Brazilian Research Council (CNPq) scholarship (CNPq 310953/2015-4).

Provenance and peer review Not commissioned; externally peer reviewed.

Data sharing statement No additional data available.

Open Access This is an Open Access article distributed in accordance with the Creative Commons Attribution Non Commercial (CC BY-NC 4.0) license, which permits others to distribute, remix, adapt, build upon this work noncommercially, and license their derivative works on different terms, provided the original work is properly cited and the use is non-commercial. See: http:// creativecommons.org/licenses/by-nc/4.0/

REFERENCES

- U.S. Department of Health and Human Services. The health consequences of smoking-50 years of progress: a report of the surgeon general. Atlanta: U.S. Department of Health and Human Services, Centers for Disease Control and Prevention, National Center for Chronic Disease Prevention and Health Promotion, Office on Smoking and Health, 2014 (accessed 21 May 2015).
- U.S. Department of Health and Human Services. How tobacco smoke causes disease: the biology and behavioral basis for smoking-attributable disease: a report of the surgeon general. Atlanta: U.S. Department of Health and Human Services, Centers for Disease Control and Prevention, National Center for Chronic

6

Open Access

Disease Prevention and Health Promotion, Office on Smoking and Health, 2010 (accessed 21 May 2015).

- U.S. Department of Health and Human Services. The health consequences of smoking: a report of the surgeon general. Atlanta: U.S. Department of Health and Human Services, Centers for Disease Control and Prevention, National Center for Chronic Disease Prevention and Health Promotion, Office on Smoking and Health, 2004 (accessed 21 May 2015).
- U.S. Department of Health and Human Services. The health benefits of smoking cessation: a report of the surgeon general. Atlanta: U.S. Department of Health and Human Services, Centers for Disease Control and Prevention, Center for Chronic Disease Prevention and Health Promotion, Office on Smoking and Health, 1990 (accessed 21 May 2015).
- Tsoi DT, Porwal M, Webster AC. Interventions for smoking cessation and reduction in individuals with schizophrenia. *Cochrane Database Syst Rev* 2013;2:CD007253.
- Maziak W, Jawad M, Jawad S, et al. Interventions for waterpipe smoking cessation. *Cochrane Database Syst Rev* 2015;7: CD005549.
- van der Meer RM, Wagena E, Ostelo RWJG, *et al.* Smoking cessation for chronic obstructive pulmonary disease. *Cochrane Database Syst Rev* 2001;1:CD002999.
- McRobbie H, Bullen C, Hartmann-Boyce J, *et al.* Electronic cigarettes for smoking cessation and reduction. *Cochrane Database Syst Rev* 2014;12:CD010216.
- Kalkhoran S, Glantz SA. E-cigarettes and smoking cessation in real-world and clinical settings: a systematic review and meta-analysis. *Lancet Respir Med* 2016;4:116–28.
- Rahman MA, Hann N, Wilson A, et al. E-cigarettes and smoking cessation: evidence from a systematic review and meta-analysis. PLoS ONE 2015;10:e0122544.
- Khoudigian S, Devji T, Lytvyn L, *et al.* The efficacy and short-term effects of electronic cigarettes as a method for smoking cessation: a systematic review and a meta-analysis. *Int J Public Health* 2016;61:257–67.
- Higgins JPT, Green S, eds. Cochrane Handbook for Systematic Reviews of Interventions Version 5.1.0 [updated March 2011]. The Cochrane Collaboration, 2011. http://www.cochrane-handbook.org
- Moher D, Liberati A, Tetzlaff J, et al. Preferred reporting items for systematic reviews and meta-analyses: The PRISMA statement. BMJ 2009;339:b2535.
- Stroup DF, Berlin JA, Morton SC, *et al.* Meta-analysis of observational studies in epidemiology: a proposal for reporting. Meta-analysis of observational studies in epidemiology (MOOSE) group. *JAMA* 2000;283:2008–12.
- Higgins JP, Altman DG, Gøtzsche PC, et al., Cochrane bias methods group, Cochrane statistical methods group. The Cochrane Collaboration's tool for assessing risk of bias in randomised trials. BMJ 2011;343:d5928.
- 16. Guyatt GH, Busse JW. Modification of Cochrane tool to assess risk of bias in randomized trials. http://distillercer.com/resources/
- 17. Guyatt GH, Busse JW. Modification of Ottawa-Newcastle to assess risk of bias in nonrandomized trials. http://distillercer.com/resources/
- Guyatt GH, Oxman AD, Vist GE, *et al.*, GRADE working group. GRADE: an emerging consensus on rating quality of evidence and strength of recommendations. *BMJ* 2008;336:924–6.
- Guyatt GH, Oxman AD, Vist G, *et al.* GRADE guidelines: 4. Rating the quality of evidence—study limitations (risk of bias). *J ClinEpidemiol* 2011a;64:407–15.
- Guyatt GH, Oxman AD, Kunz R, *et al.* GRADE guidelines 6. Rating the quality of evidence—imprecision. *J ClinEpidemiol* 2011b;64:1283–93.
- Guyatt GH, Oxman AD, Kunz R, *et al.*, GRADE Working Group. GRADE guidelines: 7. Rating the quality of evidence—inconsistency. *J ClinEpidemiol* 2011c;64:1294–302.
- Guyatt GH, Oxman AD, Kunz R, *et al.*, GRADE Working Group. GRADE guidelines: 8. Rating the quality of evidence—indirectness. *J ClinEpidemiol* 2011d;64:1303–10.
- Guyatt GH, Oxman AD, Montori V, *et al.* GRADE guidelines:
 5. Rating the quality of evidence—publication bias. *J ClinEpidemiol* 2011e;64:1277–82.
- Guyatt GH, Oxman AD, Sultan S, *et al.*, GRADE Working Group. GRADE guidelines: 9. Rating up the quality of evidence. *J Clin Epidemiol* 2011;64:1311–6.

- Caponnetto P, Campagna D, Cibella F, et al. EffiCiency and safety of an electronic cigarette (ECLAT) as tobacco cigarettes substitute: a prospective 12-month randomized control design study. PLoS ONE 2013;8:e66317.
- Brose LS, Hitchman SC, Brown J, *et al.* Is the use of electronic cigarettes while smoking associated with smoking cessation attempts, cessation and reduced cigarette consumption? A survey with a 1-year follow-up. *Addiction* 2015;110: 1160–8.
- Brown J, West R, Beard E, *et al.* Prevalence and characteristics of e-cigarette users in Great Britain: findings from a general population survey of smokers. *Addict Behav* 2014;39:1120–5.
- Hitchman SC, Brose LS, Brown J, *et al.* Associations between e-cigarette type, frequency of use, and quitting smoking: findings from a longitudinal online panel survey in Great Britain. *Nicotine Tob Res* 2015;17:1187–94.
- Biener L, Hargraves JL. A longitudinal study of electronic cigarette use among a population-based sample of adult smokers: association with smoking cessation and motivation to quit. *Nicotine Tob Res* 2015;17:127–33.
- Akl EA, Kahale LA, Agoritsas T, et al. Handling trial participants with missing outcome data when conducting a meta-analysis: a systematic survey of proposed approaches. Syst Rev 2015;4:98.
- 31. Akl EA, Johnston BC, Alonso-Coello P, *et al.* Addressing dichotomous data for participants excluded from trial analysis: a guide for systematic reviewers. *PLoS ONE* 2013;8:e57132.
- The Nordic Cochrane Centre, The Cochrane Collaboration. *Review Manager (RevMan). 5.3.* Copenhagen: The Nordic Cochrane Centre, The Cochrane Collaboration, 2011.
- Adriaens K, Van Gucht D, Declerck P, et al. Effectiveness of the electronic cigarette: an eight-week Flemish study with six-month follow-up on smoking reduction, craving and experienced benefits and complaints. Int J Environ Res Public Health 2014;11:11220–48.
- Bullen C, Howe C, Laugesen M, et al. Electronic cigarettes for smoking cessation: a randomised controlled trial. Lancet 2013;382:1629–37.
- Bullen C, Williman J, Howe C, *et al.* Study protocol for a randomised controlled trial of electronic cigarettes versus nicotine patch for smoking cessation. *BMC Public Health* 2013;13:210.
- Bullen Č, Howe C, Laugesen M, et al. Do electronic cigarettes help smokers quit? Results from a randomised controlled trial [Abstract]. European respiratory society annual congress; 7–11 September 2013, Barcelona, Spain 2013;42:215s–[P1047].
- Bullen C, Howe C, Laugesen M, *et al.* Electronic cigarettes and smoking cessation: a quandary?—Authors' reply. *Lancet* 2014;383:408–9.
- Shahab L, Goniewicz M. Electronic cigarettes are at least as effective as nicotine patches for smoking cessation. *Evid Based Med* 2014;19:133.
- O'Brien B, Knight-West O, Walker N, *et al.* E-cigarettes versus NRT for smoking reduction or cessation in people with mental illness: secondary analysis of data from the ASCEND trial. *Tob Induc Dis* 2015;13:5.
- Al-Delaimy WK, Myers MG, Leas EC, et al. E-cigarette use in the past and quitting behavior in the future: a population-based study. Am J Public Health 2015;105:1213–9.
- Borderud SP, Li Y, Burkhalter JE, et al. Electronic cigarette use among patients with cancer: characteristics of electronic cigarette users and their smoking cessation outcomes. *Cancer* 2014;120:3527–35.
- Manzoli L, Flacco ME, Fiore M, et al. Electronic cigarettes efficacy and safety at 12 months: cohort study. PLoS ONE 2015;10: e0129443.
- Prochaska JJ, Grana RA. E-cigarette use among smokers with serious mental illness. *PloS One* 2014;9:e113013.
- Vickerman KA, Carpenter KM, Altman T, et al. Use of electronic cigarettes among state tobacco cessation quitline callers. *Nicotine Tob Res* 2013;15:1787–93.
- Harrington KF, Cheong J, Hendricks S, et al. E-cigarette and traditional cigarette use among smokers during hospitalization and 6 months later. *Cancer Epidemiol Biomarkers Prev* 2015;24:762.
- Hajek P, Corbin L, Ladmore D, et al. Adding E-cigarettes to specialist stop-smoking treatment: city of London Pilot Project. J Addict Res Ther 2015;6:2.