

# UNIVERSITAT DE BARCELONA

MASTER FINAL PROJECT MASTER OF ENVIRONMENTAL ENGINEERING

### Guidelines to prevent soil contamination in the ELV sector (End-of-Life Vehicles)

Author

Andrea Isabel Suárez Mayor June 2017

Director/s

Dr. M<sup>a</sup> Pilar Marco Buj Departament of chemical engineering. University of Barcelona

Mr. Josep Antoni Domènech i Paituví Waste Agency of Catalonia (ARC)

# Index

ABSTRACT	
1. INTRODUCTION	
2. OBJECTIVES	
3. BACKGROUND	
4. LEGAL FRAMEWORK	
4.1 End-of-Life vehicles	
4.2 OTHER REGULATION OF WASTE AND CONTAMINATED SOILS	
4.2.1 Sector-specific legislation	14
5. END-OF-LIFE VEHICLES MANAGEMENT	
5.1 Statistics	
5.2 ELV TREATMENT	
5.2.1 Receiving and storage zone of ELV	
5.2.2 Decontamination zone	
5.2.3 Waste storage zone	
5.2.4 Dismantling zone	
5.2.5 Storage of components zone	
5.2.6 Storage of ELV decontaminated zone	
5.2.7 Compaction zone	
5.2.8 Shredding and postshredding zone	
5.3 POTENTIAL IMPACTS	
6. DIAGNOSIS	
7. QUANTIFICATION - RISK ASSESSMENT	
7.1 DAMAGE	
7.2 VULNERABILITY	
7.3 Results	
8. PREVENTION OF SUBSOIL CONTAMINATION	
8.1 PREVENTION IN ATF DESIGN	
8.2 PREVENTION IN ATF OPERATION (CRITICAL ZONES)	

8.2.1 Decontamination zone	35
8.2.2 Waste storage zone	36
8.2.3 Compaction zone	37
8.3 PREVENTION IN ATF DISMANTLING	37
9. CONCLUSIONS	38
9.1 FURTHER CONSIDERATIONS AND COMMENTS	39
ANNEXES	40
ANNEX I. INDICATIVE MANAGEMENT ROUTES	40
ANNEX II. ZONES AND PROCESSES IN AN ATF	41
ANNEX III. SHREDDING AND POSTSHREDDING	42
ANNEX IV. CHECKLIST	43
ANNEX V. DIAGNOSIS OF ATF ASSESSED	44
ANNEX VI. DAMAGE QUANTIFICATION	52
ANNEX VII. VULNERABILITY QUANTIFICATION	54
ANNEX VIII. VULNERABILITY RESULTS	57
BIBLIOGRAPHY	58
WEB PAGES	58
PUBLICATIONS	58
LEGISLATION	59

# **Index of tables**

Table 1. Hazardous solid waste from ELV decontamination	
Table 2. Hazardous liquid waste from ELV decontamination	
Table 3. Summary of ATF visited	
Table 4. Checklist evaluation criteria	
Table 5. Allocation of damage factors	
Table 6. Vulnerability quantification. Source: ARC (2016)	
Table 7. Vulnerability factors of the environment.	
Table 8. Damage results	
Table 9. Vulnerability results	
Table 10. Indicative management routes	
Table 11. Processes in each zone of the ATF	
Table 12. Checklist	
Table 13. Checklist ATF 1	
Table 14. Checklist ATF 2	
Table 15. Checklist ATF 3	
Table 16. Checklist ATF 4	
Table 17. Checklist ATF 5	
Table 18. Checklist ATF 6	49
Table 19. Checklist ATF 7	50
Table 20. Checklist ATF 8	
Table 21. Considerations to evaluate ATF type 1	
Table 22. Classification of water and its risk levels	
Table 23. Aquifers Typology	55
Table 24. Vulnerability evaluation results	

# **Index of figures**

Figure 1. ATF located in Catalonia. Source: ARC (2017)	10
Figure 2. Number of ELV treated per year in Catalonia. Source: ARC (2017)	15
Figure 3. Treatment capacity of ELV in Catalonia. Source: ARC (2017)	16
Figure 4. Life-Cycle of ELV in an ATF	19
Figure 5. Impacts produced by ELV management	20
Figure 6. Analysis of the conditions-operations in the ATF studied	22
Figure 7. Analysis of the ATF zones	23
Figure 8. Decontamination	23
Figure 9. Waste storage	23
Figure 10. Compaction zone	23
Figure 11. Locations of the 8 ATF studied with buffers of 1 km, 3 km and 5 km	27
Figure 12. Natural heritage	28
Figure 13. Surface water	28
Figure 14. Ground water	28
Figure 15. Permeability	28
Figure 16. Average of annual rainfall	28
Figure 17. Municipalities	28
Figure 18. Slope	29
Figure 19. Representation of the results obtained	30
Figure 20. Results corrected with the reduction of damage	30
Figure 21. Decontamination zone and fluid extraction	35
Figure 22. Petrol station for reused fuel inside the ATF	36
Figure 23. Compactor	37
Figure 24. Composition of a type vehicle. Source: UCAV (2015)	42

# Glossary

ARC	Agència de Residus de Catalunya - Waste Agency of Catalonia
APC	Actividades Potencialmente Contaminantes del suelo - Potentially Soil
	Polluting Activities
ATF	Authorized Treatment Facility
BOE	Boletín Oficial del Estado - State Official Journal
CER	Catálogo Europeo de Residuos - European Waste Catalogue
CNAE	Código Nacional de Actividades Económicas - National Code of
	Economic Activities
DGT	Dirección General de Tráfico - National Department of Traffic
DOGC	Diari Oficial de la Generalitat de Catalunya - Official Journal of the
	Generality of Catalonia
EMAS	EU Eco-Management and Audit Scheme
EC	European Community
ELV	End-of-Life Vehicles
EU	European Union
GIS	Geographic Information Systems
HSE	Health, Safety & Environment
IGME	Instituto Geológico Minero de España - Geological and Mining Institute
	of Spain
ISO	International Organization for Standardization
IPS	Informe Preeliminar de Situación - Preliminary Situation Report
MAPAMA	Ministerio de Agricultura y Pesca, Alimentación y Medio Ambiente -
	Spanish Ministry of Agriculture Fisheries, Food and Environment
NFU	Neumáticos Fuera de Uso - Out of Use Tires
PEIN	Plan de espacios de interés natural - Plan of Spaces of Natural Interest
PEMAR	Plan Estatal Marco de Gestión de Residuos - State Plan for Waste
	Management
RD	Royal Decree
WEEE	Waste Electrical and Electronic Equipment
WWTP	Wastewater Treatment Plant

### Abstract

When a vehicle reaches the end of its useful life it is considered hazardous waste and therefore must be managed in an Authorized Treatment Facility (ATF). These vehicles include large quantities of hazardous substances which could affect the quality of the subsoil when they are not treated appropriately.

Furthermore, soil is considered as one of the most sensitive and vulnerable receptor of contamination. For this reason this project is based on the prevention of soil contamination in the particular case of End-of Life Vehicles (ELV) management.

The main objective of this paper is to detect the most critical operations during ELV treatment and propose preventive measures to avoid subsoil contamination. In order to achieve this, a checklist has been developed to evaluate this type of facilities and fieldwork has been done in collaboration with the department of Soil Contamination Management in the Waste Agency of Catalonia (ARC). Moreover, this research has created and developed a risk assessment, which combines together damage and vulnerability.

The results obtained show critical operations for subsoil quality: decontamination, waste storage and compaction zones. Comparing the results obtained with the experimental work done, the results give a reliable methodology to evaluate the environmental risk of a facility in terms of subsoil hazard. The objective of this part in the near future is to implement this tool in the administration assess of Potentially Soil Polluting Activities (APC).

Finally, a series of improvements in the different phases of design, operation and dismantling in ATF are proposed. This will enable to make this activity more sustainable and respectful with the environment.

Keywords: End-of-life Vehicles, Authorized Treatment Centre, subsoil, prevention, contamination.

### **1. Introduction**

One of the most important problems of our current society is the generation of waste and its management. In recent years, many innovations have been implemented in order to reduce risk and pollution involved with waste management. But stricter regulations and legislations still need to be put in place in order to limit the risk of soil, water and atmosphere contamination throughout Europe. These guidelines should combine industrial benefits with the protection of the environment and responsible consumption of raw materials.

In the automotive industry, when a vehicle reaches the end of its useful life it is considered an hazardous waste and therefore must be sent to an Authorized Treatment Facilities (ATF). These facilities have the responsibility to manage End-of-Life Vehicles (ELV) in an appropriate and sustainable way. This process involves many critical steps, and managing the End-of-Life vehicles in an ATF could easily lead to soil or groundwater contamination.

In 2000, the growing problem of waste generated by scrapping vehicles caused the European Union to adopt the *Directive 2000/53/EC* on end-of-life vehicles. The aim of the "*ELV Directive*" was to reduce the quantity and danger of waste created by those vehicles. In addition, the new guideline aimed to improve the management of waste generated and helped with the harmonization and regulation of the sector. Eventually, it permitted an improvement in the dismantling and recycling of ELV making the whole process more environmentally friendly.

Transposed to Spanish law by *Royal Decree 1383/2002*, all facilities part of the treatment chain of ELV had to adopt and follow the requirements set by the Euopean Union. This was indeed the first turning point towards a *greener* and more respectful waste management.

In addition, according to the waste treatment hierarchy adopted in the Spanish *Law* 22/2011, of contaminated waste and soils, priority was given to prevention, followed by preparation for reuse, recycling, recovery and finally disposal in landfill. This way, ELV decontamination and dismantling take up as an important role in the life cycle of vehicles. Because each vehicle has a large amount of materials and components that can be reused or recycled.

Based on this legislation, one of the objectives proposed in the current legal framework of end-of-life vehicle management, *RD 20/2017*, is to increase the percentage of parts and components reused over the total weight of vehicles treated annually. Furthermore, the legislation also encourages the percentages of recovery of vehicle to be maintained. It is therefore the reason for the increased number of this type of facilities in recent years.

According to the 2017 statistical data there are 158 ATF in Catalonia (Figure 1), which represents 12% of the total number in Spain (ARC, 2017). This research gains justification while looking at the overall old age of vehicles, the renewal plans, the new classification of vehicles by the National Department of Traffic (DGT) and the philosophy of Circular Economy.



Figure 1. ATF located in Catalonia. Source: ARC (2017)

Considering all the above aspects, the present prevention guide for soil contamination is developed for the ELV sector. The main objective is evaluating and assessing the different zones, processes and operations that may have an impact on the subsoil.

### 2. Objectives

On the one hand, the general objectives of this guideline preventing soil contamination in the ELV sector are:

- Providing a background paper so that owners and managers of ATF can operate safely, responsibly and respectfully with the surrounding environment.

- Proposing real solutions concerning the risks taken during ELV management which can produce dumping. The priority objective is to avoid final treatments when the soil is polluted which will lead to extra cost and reduce effectiveness.
- To actively raise awareness for managers in this sector on the importance of good operational and environmental practices regarding subsoil quality.
- In short, combine a necessary industrial activity with maximum respect for the environment and people's health.

On the other hand, the specific objectives are:

- Identification of the critical zones inside the ATF which can produce soil contamination. Making a diagnosis through a personalized checklist.
- The evaluation and minimization of potentially polluting processes of the subsoil in ELV sector during the different phases of the ATF: design, operation and dismantling.
- The development of an innovative risk assessing methodology. Combine damage of the productive processes and vulnerability of the environment in order to provide a powerful tool for further implementation by the administration.

### 3. Background

Before the 1990s, prior the appearance of current regulations for ELV, cars were deposited in old scrapyards. These facilities were usually small family businesses, professionally unskilled and with few staff member. It is in those facilities that srcaps and some components were obtained and dismantled to put in the market, initially those with greater economic value and easier sale. Scrap parts used to be given more importance than the own spare. Eventhough, pieces were disassembled by the buyer at the scrapping facilities using their own tools, the rest was taken to shredders, where the product needed by the steel industry was obtained: scrap metal.

From an environmental point of view, scrapping did not create any potentially polluting waste, unless it was economically profitable, as was the case of batteries for the value of lead, leaving the oil and other liquids in the remains of the vehicle. On the other hand, shredders did not separate ferrous metals from nonferrous metals, because their technology and their costs did not allow it at the time.

All of this constituted a serious problem because these residues had a high content of dangerous elements, besides being highly flammable such as combustible products. It was therefore not surprising, that certain administrations started to regulate and define legal aspects of this activity for environmental reasons. Specifically, the problems that occurred were: discharges of hazardous liquids during the phases of operation and storage which could cause contamination of the soil and groundwater by filtration (fuel, oils, cooling liquids, etc.), discharges of products and non-reusable liquids inside the installations (wires, plastics, non-recoverable liquids, etc.), wastewater contamination, atmospheric emissions (particles and dust), noise pollution and landscape pollution due to the activity.

#### ELV legal framework

Management of end-of-life vehicles in Spain has undergone in the last decade a deep process of reconversion motivated by the publication on 3 January 2003 of Royal Decree 1383/2002, of December 20, on vehicle management at the end of its useful life, which transposed Directive 2000/53/EC into Spanish domestic law. All the facilities that were part of the treatment chain of the ELV had to adapt to the requirements set out in the RD. One of the main objectives of this regulation was to establish measures to prevent the generation of waste from vehicles, regulated their collection and decontamination at the end of their useful life, as well as other treatment operations, in order to improve the efficiency of Environmental protection throughout the life cycle of vehicles. Thus, one of the guidelines proposed was to set targets for reuse, recycling and recovery, which were expected to achieve a reuse and recovery of at least 95% of the average weight per vehicle in 2015 and a reuse and recycling of at least 85% of the average weight per vehicle. Vehicle manufacturers were also required to take preventive measures in the manufacturing process, such as limiting the use of hazardous substances, designing and manufacturing vehicles in a manner that facilitates dismantling, decontamination and recovery or included recycled materials in the manufacture of vehicles.

Following this same line of work, *Royal Decree 1383/2002* was recently replaced by *Royal Decree 20/2017*. This new regulation contains very ambitious sections that go beyond European legislation, such as the specific objectives for ATF that encourage preparation for reuse. Since the entry into force of the regulations, authorized treatment facilities must reuse parts and components which account for at least 5% of the weight

of the vehicles they have treated annually until 1 January 2021, 10% from that year date until January 1, 2026 and 15% from that date onwards. It also enhances the chain of recycling of authorized managers and improves the traceability of each vehicle, so that there is a follow up since it becomes waste until its complete treatment.

Regarding Catalan legislation, *Decree 217/1999*, of July 27, legislates for the first time the management of out of use vehicles due to the huge impact that this type of waste generated on the environment. Although it was drafted in 1999, before the emergence of the current legislation at European level, it includes very innovative aspects concerning about soil protection during the storage, decontamination and pressing of vehicles.

#### Soil and waste legal framework

Soil is one of the most sensitive and vulnerable receptors of contamination. *Royal Decree 9/2005* is developed with the purpose to establish a list of activities that may cause soil contamination, and to adopt criteria and standards for declaring that sites are contaminated. These activities are set out in Annex I of the Royal Decree and are codified by the National Code of Economic Activities (CNAE).

According to the actualization of the CNAE that is expected to be published this year, ELV management and recycling facilities can be catalogued under the following codes:

- 3812 Waste collection. Collection of hazardous waste
- 3821 Waste treatment and disposal. Treatment and disposal of non-hazardous waste
- 3831 Materials recovery. Dismantling of wrecks
- 3832 Materials recovery. Recovery of sorted materials
- 4677 Wholesale of waste and scrap

In addition, the owners of the activities listed in Annex I of the *RD 9/2005* will be obliged to forward to the competent body of the corresponding Autonomous Community, a preliminary situation report (IPS) for each of the soils in which this activity is carried out.

## 4. Legal framework

### 4.1.- END-OF-LIFE VEHICLES

Europe	Directive 2000/53/EC, of the European Parliament and of the			
	Council of 18 September 2000 on end-of-life vehicles -			
	Commission Statements.			
	Last modification: Commission Directive 20016/774/EU			
	of 18 May 2016 amending Annex II to directive			
	2000/53/EC of the European Parliament and of the			
	Council on end-of-life vehicles.			
Spain	Royal Decree 20/2017, of 20 January, on end-of-life vehicles.			
Catalonia	<i>Decree 217/1999</i> , of 27 July 1999, on the management of end-of-life vehicles.			

# 4.2.- OTHER REGULATION OF WASTE AND CONTAMINATED SOILS

The ELV normative is complemented with the following regulations:

- *Royal Decree 9/2005*, of 14 January, which establishes a list of potentially soil contaminating activities and criteria and standards for declaring that sites are contaminated.
- *Law 22/2011*, of July 28, on waste and contaminated soils.
- *Legislative Decree 1/2009*, of 21 July, approving the consolidated text of the Law regulating waste in Catalonia.
- *State Plan for Waste Management (PEMAR) 2016-2022*, approved by the resolution of November 16, 2015, of the General Directorate of Quality and Environmental Assessment and Natural Environment.

#### 4.2.1.- Sector-specific legislation

- Royal Decree 1619/2005, of 30 December, on management of used Tyres.
- *Royal Decree* 679/2006, of 2 June, regulating the management of used industrial oils.
- *Royal Decree 106/2008*, of 1 February, on batteries and accumulators and on the management of their waste.
- *Royal Decree 110/2015*, of 20 February, on Waste Electrical and Electronic Equipment (WEEE).
- *Royal Decree 115/2017*, of 17 February, regulates the commercialization and handling of fluorinated gases and equipment, as well as the certification of the professionals who use them and lays down the technical requirements for installations that carry out activities emitting fluorinated gases.

### 5. End-of-life vehicles management

Nowadays, end-of-life vehicles are defined by the Spanish Ministry of Agriculture Fisheries, Food and Environment (MAPAMA) as those that have become waste. They must end their life in an authorized treatment facility where the certificate of destruction is issued.

### **5.1.- STATISTICS**

A statistical study of the ELV sector in Catalonia has been done in order to visualize the changes in the last years.

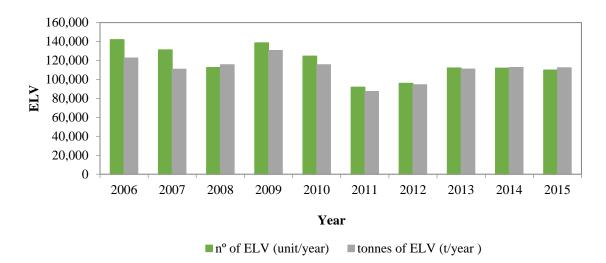


Figure 2. Number of ELV treated per year in Catalonia. Source: ARC (2017)

Scraping old cars is an activity which creates revenue. In addition to economic benefits, the current society is slowly changing its mentality of consumption and turning towards recycling and recovery. In recent years, this movement has gained more and more supporters, and the trend is known as Circular Economy.

By analising Figure 3, it is possible to confirm that despite the decrease in number of ELV treated in Catalonia per year, the number of facilities treating these vehicles as well as their capacity is increasing. The result could be due to the waste management hierarchy and the new recycling - recovery targets established by the Spanish Law 22/2011, on waste and contaminated soils. In addition, those numbers might have been caused by the Spanish plans to remove old age vehicles fleet, which was 11.6 years old in 2015. Finally, the World financial crisis in the recent years might have been important factors leading to this changes.

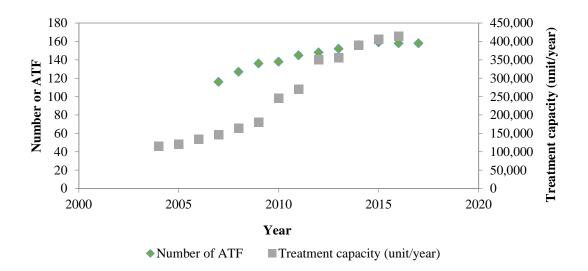


Figure 3. Treatment capacity of ELV in Catalonia. Source: ARC (2017)

#### **5.2.- ELV TREATMENT**

Once the vehicle arrives at an ATF, it is deposited in the receiving area, where it is stored and subsequently subjected to decontamination, scrapping and compaction operations. The scrap pieces in good conditions are recovered for reuse and trading, according to the new RD. While other components which can not be reintroduced into the market, are firstly treated from the environmental point of view recycling as opposed to other forms of valorisation. Additionally, it is recommended to follow the same hierarchy of waste management for the fluids extracted from the vehicle: fuels, oils, refrigerants, antifreeze and other liquids removed from the ELV.

Several processes are carried out each step of the ELV treatment (see attachment to Annex II). As it was said before, the objective of this paper is to detect which process can affect to a greater level the quality of the subsoil and to propose preventive measures. The study of the different zones of an ATF is organised below.

#### 5.2.1.- Receiving and storage zone of ELV

According to the current legislation, vehicles are considered waste when they are submitted into an ATF and destruction certificate have been issued.

ELV are considered hazardous waste by the European Waste Catalogue (CER). They are codified as "16 01 04: end-of life vehicles" and the related treatment code is "V55: Recycling and recovery of end-of life vehicles".

#### **5.2.2.- Decontamination zone**

Fluids and hazardous elements are removed from the vehicle, except when they are needed for further use of pieces or components.

Once the hazardous waste has been removed, the vehicle is classified by the European Waste Catalogue (CER) as "16 01 06: end-of-life vehicles which do not contain liquids or other dangerous components".

#### Hazardous waste removed from the ELV in the decontamination zone

The substances which need to be removed and stored separately from the vehicle are shown in Table 1 and Table 2. The ATF also has the responsibility to manage them as hazardous waste.

Hazardous	components	LER code	Indicative management route
	Fuel filters, rags and absorbents impregnated with dangerous substances 15 02 02		V13/V41 - T24/T21/T22/ T13/T31
	Unpressed oil filters	16 01 07	V22/V41
	Mercury components	16 01 08	T13
	PCB / PCT capacitors	16 01 09	T22/T32
	Explosive components	16 01 10	V42 - T32
	Brake pads containing asbestos	16 01 11	T13/T32
Solids	Components and materials which contain lead, mercury, cadmium and / or hexavalent chromium (Ni-Cd batteries) in accordance with Annex II of Royal Decree 1383/2002 of 20 December.	16 01 21 16 06 02	V24 - T13/T21/T32 V44
	Batery	16 06 01	V44
	Catalyst <sup>1</sup>	16 08 02 16 08 07	V41/V48 - T31/T33/T12/T13 V41/V48 - T13/T21/T33

#### Table 1. Hazardous solid waste from ELV decontamination

<sup>&</sup>lt;sup>1</sup> Catalysts can also be seen as non-hazardous under the code 16 08 01 "Used catalysts containing gold, silver, rhenium, rhodium, palladium, iridium or platinum (except catalysts with code 16 08 07)".

Hazardous	components	LER code	Orientative management route
	Gasoil Gasoline Other fuels (including mixtures)	13 07 01 13 07 02 13 07 03	V61/V23
Fluids	Transmission fluids and other hydraulic oils, engine oils, differential and gearbox oils	13 01 10 13 01 11 13 01 12 13 02 05 13 02 06 13 02 07 13 02 08 13 08 99	V22 V22 - T21 V22 - T21 V22 V22 - T21/T22 V22 - T21 V22 - T21 -
	Brake fluid	16 01 13	V21 - T21
	Antifreeze and cooling fluids	16 01 14	V21 - T21
	Air conditioned fluids, from liquefied gas tank and any other hazardous fluid	16 05 04	V24 - T32/T21/T22

#### Table 2. Hazardous liquid waste from ELV decontamination

The guidance management routes included in Table 1 and

Table 2 can be seen in the Annex I. Indicative management routes

#### 5.2.3.- Waste storage zone

Waste generated during the ELV decontamination must be stored properly. Using different containers for each fluid or solid. It is important to pay attention to this zone from the point of view of soil contamination.

#### **5.2.4.-** Dismantling zone

After decontamination, the dismantling, removal and classification of ELV components is carried out. For instance, it can be reused and/or destined for commercialization: tires, engines, bumpers, dashboards, fuel tanks, glass, carpets, textiles, etc.

This area will not be necessary as long as the ATF guarantees, through other ATF, a minimum level of reuse. It is usual to correspond with the decontamination zone.

#### 5.2.5.- Storage of components zone

Removed components and pieces from the dismantling zone are stored neatly. This area will not be mandatory as long as the ATF guarantees, through other ATF, a minimum level of reuse.

#### 5.2.6.- Storage of ELV decontaminated zone

Decontaminated and dismantled ELV are stored in a specific area. They remain waiting for some further treatment, such as compaction, fragmentation or direct transfer to an ELV after treatment facility.

#### 5.2.7.- Compaction zone

ELV pressing after decontamination and removal of all the components that can be reused or recycled. This zone will only exist when the ATF chooses to compact the vehicles before their shipment to the shredder plant.

#### 5.2.8.- Shredding and postshredding zone

It is during fragmentation and postfragmentation that shredding takes place as well as the separation process (see attachment to Annex III. Shredding and postshredding). This procedure makes the recovery of the different materials possible. It is not mandatory for ATF to have areas of fragmentation and postfragmentation, they can be sent to external facilities which are exclusively dedicated to these operations. But it is mandatory for decontaminated and dismantled ELV (compacted or not) to be sent to fragmentation.

Consequently, the life cycle of the ELV in an ATF can be seen in Figure 4.

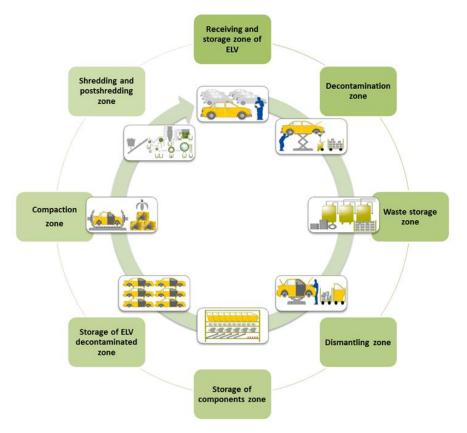


Figure 4. Life-Cycle of ELV in an ATF

### **5.3.- POTENTIAL IMPACTS**

One of the main objectives of this guidance for the ELV sector is to identify critical operations which may cause subsoil pollution and to propose solutions and measures to minimize the impact on the environment and human health.

All operations carried out in the ATF involve the generation of a large amount of highly hazardous waste. This may enhance environmental consequences that must be taken into account during the design, operation and dismantling phases of the installation.

- <u>Soil contamination</u>: May be due to the accidental (or not) discharge of substances during the ELV treatment and/or storage of the removed substances. But also, to the leaching of rainwater that could carry polluting substances (See Figure 5).
- <u>Groundwater contamination:</u> Usually associated with soil contamination. When the soil layer is porous, permeable and does not have enough thickness. The contaminants dragged by the rainwater may leak during the natural percolation process until reaching aquifers or underground wells.
- <u>Generation of contaminated waste water</u>: It is necessary to collect and treat water properly within the facility due to possible contaminant peaks. Because if it is directly dumped to the urban sewerage system it can collapse the corresponding Wastewater Treatment Plant (WWTP).
- <u>Atmospheric pollution</u>: Due to particles and dust that is generated during the transfer of ELV inside the installation and in the compaction and fragmentation zones.
- <u>Noise pollution:</u> Due to specific processes.
- <u>Light pollution</u>: Artificial illumination in the stored vehicle field during the night can disturb the properties of the receiving medium hindering the view of the sky.





Figure 5. Impacts produced by ELV management

The most common critical operations causing subsoil pollution during the operation phase will be carefully study, especially those in where fluids are managed. In addition, some preventive, control and operation measures will be proposed.

### 6. Diagnosis

The fieldwork was done in collaboration with the ARC, and assessed eight ATF located in Catalonia. The objective of this work has been to identify and evaluate the most critical operations carried out during the ELV treatment. These ATF have been chosen to cover all the facilities placed in Catalonia in a representative way.

Table 3 shows a brief summary of the ATF visited. Most of them entered into service in 2000. It can be seen in a confidential mode, data of the treatment capacity (units/year), the different zones in them (numbers are in accordance with section 5.2) and if the ELV treatment is the principal activity in the facility (primary) or if it is not (secondary).

	Treatment capacity	Zones						Type of E	LV activity		
	(Units/year)	1	2	3	4	5	6	7	8	Primary	Secondary
ATF 1	680	X	X	X	X	X	X			Х	
ATF 2	2.300	X	X	X	X	X	X			Х	
ATF 3	2.500	X	X	X	X	X	X			Х	
ATF 4	6.000	X	X	Χ	Χ	Χ	Χ			Х	
ATF 5	22.000	X	X	X	X	X	X	Χ		Х	
ATF 6	6.000	X	X	X			X		Χ		X
ATF 7	30.000	X	X	Χ			Χ		Χ		X
ATF 8	50.000	X	X	Χ			Χ	Χ	Χ		Х

Table 3. Summary of ATF visited

The impact generated on the subsoil has been evaluated through the checklist attached in Annex IV. It is used as a qualitative method to evaluate the negative impacts into the subsoil. It includes the first seven zones of section 5.2, excluding the shredding and post shredding zone. It has also been subdivided according to the different processes which take part in each zone. In addition, specifications presented in the current *Law 20/2017* are shown in yellow colour. The evaluation is organised as follow: four boxes with the following description: *excellent, good, poor* and *does not have*. The parameters used to describe each of them can be seen in Table 4.

Excellent	It has a very good level of conservation in all the aspects, goal of any ATF			
Good	It is fine but it can not be considered as perfect because of its conservation status or operating conditions			
Poor	It has something that could be improved			
Does not have	It does not have this operation or feature			

Table 4. Checklist evaluation criteria

The results of this work can be seen in Annex V. Having assessed these eight ATF and analysed the completed checklist, it was discovered that more than a half of the points assessed (58%) are suboptimal or does not exist. Only 11% are excellent and 31% are good (Figure 6). It shows at first glance how many improvements can be done in this sector. Another conclusion of this evaluation is the detection of the most critical zones, which can have a negative impact on the subsoil (Figure 7). They are:

- Decontamination zone (Figure 8)
- Waste storage zone (Figure 9)
- Compaction zone (Figure 10)

It should be pointed out that compaction zone is not one of the worst scored in the study. It might be because only two ATF own this operation. Despite this, it has been decided to consider it in this part because of the entailing danger. When a vehicle is decontaminated, the deposits of the fluids are emptied but a percentage of the liquid always remained in the ELV. Therefore, when vehicles are crushed in the compactor it produced a discharge of hazardous fluids into the soil when there are not control measures to prevent soil and consequently groundwater contamination.

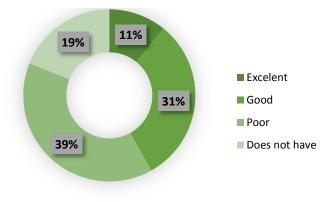


Figure 6. Analysis of the conditions-operations in the ATF studied

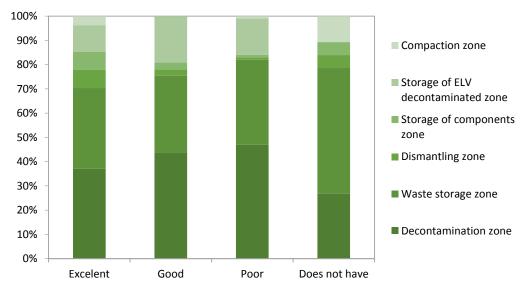


Figure 7. Analysis of the ATF zones

With regards to operations, the most dangerous for subsoil are those in which operators deal with fluids as well as their storage. Identify this problem is the first step that will enable to propose measures for preventing subsoil contamination.



Figure 8. Decontamination

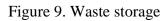




Figure 10. Compaction zone

### 7. Quantification - Risk assessment

It is well known that risk is a combination of damage and frequency. With regards to this combination, the next part of this research is concerned with a risk assessment for the ELV sector. In this particular case, the frequency will be replaced by vulnerability (Equation 1). This change has been made taking into account the further implementation of this quantification in the content of the Preliminary Situation Report (IPS).

#### $Risk = Damage \cdot Vulnerability$ (Equation 1)

Afterwards, the global risk of the facility will be quantified graphically representing the respective factors of damage vs vulnerability.

#### **7.1.- DAMAGE**

The estimation of damage has been calculated following the Enviros methodology, which is included in the bibliography as: *Development of a methodology for quantifying the information contained in the Preliminary Situation Report (IPS) which has to be submitted by potentially soil polluting activities under the Royal Decree 9/2005.* This methodology is based on the IPS quantification fields to evaluate the damage.

In a first phase the damage caused by the eight ATF studied has been assessed. While doing this operation, huge variations between them have been detected. Mainly because each of the ATF fills the IPS document in a different way and the contained data is not complete enough to obtain reliable results. Due to this analysis it has been decided to do a model IPS for a standard ATF using an average of the available data. The characteristics of the facility chosen are:

Materials	Treatment capacity of 14.000 ELV/year, half gasoline and half gasoil. In addition, it also is receiver of gasoil					
Products	There are no hazardous products.					
Waste	14 residues registered, according with the RD 20/2017 specifications					
Surface storage	Contaminated and decontaminated ELV zones for storage, solid and liquid waste, out of use tyres and spare pieces/parts for reuse and marketing					
Surface deposits	Gasoil and gasoline deposits					
Underground deposits	One deposit for self-consumption gasoil					
Processes	Decontamination, dismantling and compaction zone, a petrol station for diesel self-consumption and a hydrocarbon separator for water treatment					
Historical activity	First activity of the location, started 17 years ago					

Apart from the amounts used in each case, the complete data quantified are shown in Annex VI.

In addition to standard ATF explained before (case 1) it has been experimented with a low treatment capacity ATF (case 2), which are the most usual in Catalonia and Spain. Finally, the las case is based on a high treatment capacity ATF without good environmental measures to prevent contamination (case 3). This last case will allow establishing the upper limit of damage. In order to evaluate this data graphically, a classification has been implemented using the factors of Table 5.

Damage score	Factor
>140,000	10
100,000 - 140,000	8
80,000 - 100,000	6
60,000 - 80,000	5
30,000 - 60,000	3
30,000>	1

Table 5. Allocation of damage factors

### 7.2.- VULNERABILITY

In this second part, the vulnerability of the facility environment has been evaluated. The developed methodology is based on a previous study made for the Department Management and Contaminated Soils, ARC (2016). The selected variables have been chosen regarding the vulnerability of the environment and the possible impact produced on subsoil. These layers have been implemented in the QGIS, free software of Geographic Information System (GIS).

Regarding Table 6 it must be done some clarifications about the quantification:

Natural heritage	If there is more than one area of protection scores are added. Therefore the maximum rating for this parameter is 1920 points
Surface water	If there are more than one item scores are added
Ground water	If there is more than one aquifer at different levels in the same area of land it is used the higher score.

A list of the abbreviations used in this chapter can be seen below. For further explications see Annex VII.

Х	Distance from the facility in kilometres (km)
k	Coefficient of permeability in metres per day (m/d)
R	Average of annual rainfall in millimetres per year (mm/y)
S	Slope in percentage (%)
р	Population in number of inhabitants (inh.)

Field		Risk	Points
Natural heritage		PEIN	480
		Avifauna protection zones	480
		Areas of flora and fauna concern	480
		Geological heritage	480
	River	High $(x < 1 \text{ km})$	2,400
		Medium $(3 \text{ km} > x > 1 \text{ km})$	800
		Low $(x > 3 \text{ km})$	270
Surface water		High $(x < 1 \text{ km})$	1,600
(within a radius of	Lake	Medium $(3 \text{ km} > x > 1 \text{ km})$	530
5 km)		Low $(x > 3 \text{ km})$	170
		High $(x < 1 \text{ km})$	1,600
	Reservoir	Medium $(3 \text{ km} > x > 1 \text{ km})$	530
		Low $(x > 3 \text{ km})$	170
<b>C</b> 1		High	2,400
Ground wa		Medium	800
(within a radius	01 5 Km)	Low	270
		High $(k > 1 m/d)$	2,400
Permeability	/ (k)	Medium $(1 \text{ m/d} > \text{k} > 10^{-4} \text{ m/d})$	800
-		Low $(10^{-4} \text{ m/d} > \text{k})$	270
		High (R > 1000 mm/y)	2,400
Average of annua	al rainfall	Medium (1000 mm/y> R > 500 mm/y)	1,200
		Low (500 mm/year > R)	600
		s > 40 %	1,600
C1		40% > s > 20%	530
Slope		20% > s > 10%	170
		10% > s	50
Municipalities distance		High $(x < 1 \text{ km})$	2,400
		Medium $(3 \text{ km} > x > 1 \text{ km})$	800
		Low $(x > 3 \text{ km})$	270
		High (p > 50000 inh.)	2,400
Municipalities inhabitants		Medium (50000 inh.> p > 5000 inh.)	800
		Low (5000 inh. > p)	270

Finally, the hazard due to the ATF environment is the sum of all the parameters evaluated in Table 6. This data is classified in the same way as the damage, giving a vulnerability factor to the final score (Table 7).

Vulnerability score	Factor
>20,000	10
20,000 - 15,000	8
15,000 - 12,000	7
12,000 - 9,000	5
9,000 - 6,000	4
6,000 - 3,000	2
3,000>	1

Table 7. Vulnerability factors of the environment.

#### 7.3.- RESULTS

An evaluation of the vulnerability has been decided in the 8 emplacements studied using the same value of damage (case 1). This will enable to compare the risk for soil contamination of the same activity in the different locations (Figure 11).



Figure 11. Locations of the 8 ATF studied with buffers of 1 km, 3 km and 5 km.

On the one hand, the results of evaluating the damage in the three cases explained are shown in Table 8. In the quantification of the risk is used the first case, obtaining a value of 67,030 which according to Table 5 it is assigned a value of 5.

Table 8. Damage results		
ment capacity	State of the	S

Case	Treatment capacity (ELV/year)	State of the facility	Score (Damage units)	Factor
1	14,000	Good	67,030	5
2	2,500	Quite good	58,570	3
3	50,000	Very poor	135,570	8

Analysing Table 8 it is possible to detect that the total score is not proportional to treatment capacity. The explication of this fact is mainly due to the differences in the production (compaction and petrol station), the underground tanks and the conditions of the storage of waste and the facility.

On the other hand, the vulnerability assessed for the eight emplacements is evaluated following the previous methodology (explained in Table 6). QGIS is a powerful tool which enables to evaluate all the parameters accurately. Therefore, the layers employed are shown in figures 12-18.



Figure 12. Natural heritage



Figure 13. Surface water

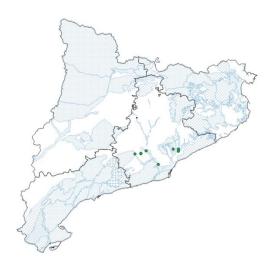


Figure 14. Ground water

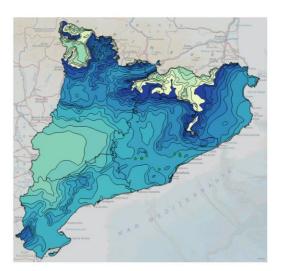


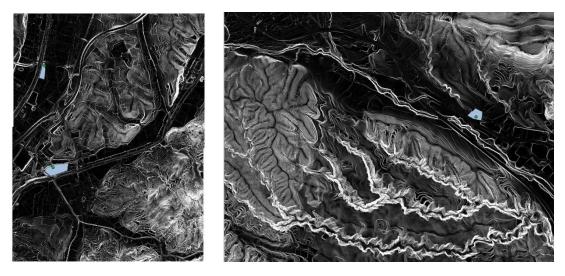
Figure 16. Average of annual rainfall



Figure 15. Permeability



Figure 17. Municipalities



#### Figure 18. Slope

Results obtained for the vulnerability are shown in Table 9 (full details are available in Annex VIII). The most vulnerable ATF is number 4, which obtains a punctuation of 12,560. Compared to the fieldwork, it reflects a reliable methodology that accurately evaluates the vulnerability of the receiving environment.

ATF	Score (Vulnerability units)	Factor
1	8,350	4
2	9,480	5
3	6,750	4
4	12,560	7
5	11,600	5
6	10,530	5
7	10,070	5
8	11,120	5

Table 9.	Vulnerability results
----------	-----------------------

Equation 1 is used to combine the numerical results obtained for damage and vulnerability. In Figure 19 can be seen the studied risk associated to standard ATF situated in different industrial locations within Catalonia. The intention of the colour gradation is to represent the level of risk. There are mainly three zones of division:

High risk area	Where risk reduction measures should be implemented, regardless of the associated cost.
As low as reasonably practicable area (ALARP)	Although this region is tolerable it should be reduced to the lowest feasible levels without incurring disproportionate costs.
Moderate risk area	The level of risk in this zone is insignificant. This would be the ideal position.

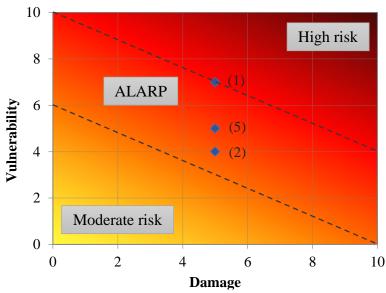


Figure 19. Representation of the results obtained

It must be emphasised that these results are not completely real because they have been obtained as a combination of a calculated average damage applied to real locations. In that way can be observed in Figure 19 that only one of the ATF is situated on the border of high risk area, while all of the others are in the ALARP area. Consequently, all of them could reduce the risk of subsoil contamination, but as it is impossible to change the vulnerability factor (the facility has already been built) the only option to risk decrease is the reduction of the damage. This could be done by implementing some environmental aspects of the installation, which will be detailed in the following section. In the Figure 20, supposing a change from 5 to 3 in the damage (coinciding with the case 2 studied) some of the facilities would be already in the ALARP area but with more acceptable risk.

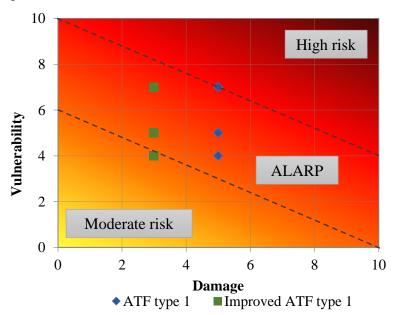


Figure 20. Results corrected with the reduction of damage

Most of the times the reduction of the risk is possible, because as it has been seen in the fieldwork, this type of facilities has a lot to improve. On the one hand, the soil status is very poor in most of the cases because these facilities are quite old. On the other hand, the storage zone is not managed as it should, with prevention and control measures to effectively reduce the risk of contamination of the subsoil.

### 8. Prevention of subsoil contamination

The last part of the research is concerned with the prevention of soil contamination. Keeping in mind the waste management hierarchy adopted by Law 22/2011 the prevention concept can be applied together to prevention of waste produced and prevention of subsoil contamination.

The existence of an HSE (Health, Safety & Environment) person in charge is strongly recommended. Furthermore, the implementation of a certified environmental management system (ISO 14001 or EMAS) will also enable to monitor and reduce continuously the environmental impacts generated.

#### **8.1.- PREVENTION IN ATF DESIGN**

Every year, end-of-life vehicles generate between 7 and 8 million tonnes of waste in the European Union which should be managed correctly (European Commission, 2016). Prevention of waste produced is mainly an issue of vehicle producers. That is why *Royal Decree 20/2017* includes in *Article 4: Obligations concerning the prevention of waste and the placing on the market of vehicles*. They are essentially:

- To design their products limiting the use of hazardous substances in their manufacture and to facilitating the dismantling and treatment of waste.
- To provide information to managers, consumers and public administrations.
- To organize and finance where applicable, collecting and an appropriate treatment, either by themselves or through voluntary agreements with other economic agents.

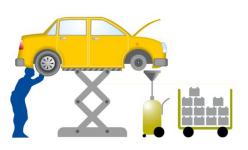
Even so, in this section some possible management and operational improvements for ATF based in IHOBE (2004) and SIGRAUTO (2012) have been suggested. The main objective of this part is to reduce the generation of waste and combine this industrial activity with maximum respect for the environment taking care of subsoil.

**Receiving and storage zone of ELV** 



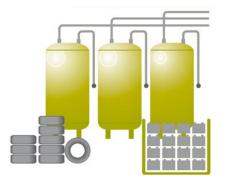
- Must have the appropriate dimensions according to the number of vehicles stored, the calculations must be performed depending on the authorized treatment capacity. Taking into account do not store vehicles more than 30 days in this zone.
- A space of between 8 and 10 m<sup>2</sup> per vehicle is recommended. IHOBE (2004)
- It is recommended to cover this area in order to avoid possible spills of vehicles that are in poor condition.
- Soil must be paved and waterproofed.
  - It must have a system of collection and wastewater treatment, including rainwater, which must be treated in accordance with health and environmental regulations. In addition, equipment for spill collection, decantation and separation of fats.

#### Decontamination zone



- Covered area with impermeable pavement.
- A minimum surface area of 200 m<sup>2</sup> is recommended. IHOBE (2004)
- Installations for the collection of possible spills (blind pits) and fat decantation-separation system. In addition to other pollution prevention instruments, such as retention tanks or drip trays.
- It is recommended to have a fire protection system.

#### Waste storage zone

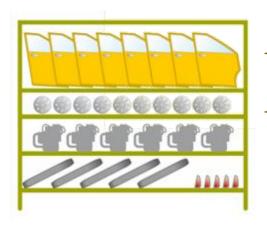


- Area covered and provided with impermeable pavement, at least, for deposits of hazardous waste.
- Suitable tanks for storing separately the fluids extracted from vehicles and containers for storing solid waste. It is very important not to mix residues that may be incompatible.
- Appropriate area for storing Out of Use Tires (NFU), which includes fire protection measures and prevention of risks arising from excessive storage.



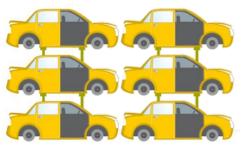
- Covered area with impermeable pavement, suitable for the number of vehicles to be dismantled
- Installations for the collection of possible spills and fat decantation-separation system.
- It is advisable to have a fire protection system as well as first aid kit.

#### Storage of components zone



- Covered area with impermeable pavement, suitable for the number of components to be stored.
- Containers or impermeable containers for the storage of those parts that can retain traces of oils, fats or other fluids.
- It is recommended to carry out an initial study to decide, which parts or components of the vehicle should be dismantled for reuse as second hand spare parts. As well as, determine which is the optimum stock to be kept in the warehouse.

### Storage of ELV decontaminated



zone

- Impermeable pavement with slopes towards the collection points to prevent soil contamination.
- System of collection and wastewater treatment, including rainwater, which must be treated before discharge.
- This area must be fenced or closed around its perimeter. Depending on the environment, especially if it is a non-industrial area, plant enclosures may be more appropriate.
- It is recommended to have a fire protection system.

#### **Compaction zone**



- Impermeable pavement with slopes towards the collection points of wastewater to prevent soil contamination.
- System for collection and wastewater treatment, including rainwater, which must be treated before to discharge.

In addition to these guidelines, it is important to comment some improvements for the most critical pollution sources in these facilities:

- It is recommended to build the ATF on a paved and waterproofed soil. Concrete could be a good material to use. It is also recommended to use a superficial layer of epoxy resin at least in decontamination and waste storage zones.
- In addition it is very important to maintain all the zones except the storage of ELV decontaminated and shredding and postshredding covered. This measure is emphasised for the receiving and storage zone. Because in many cases, when the ELV arrives to the treatment centre it is in very bad conditions that could lead to contamination. This fact, combined with rainwater could produce a huge quantity of wastewater with hazardous substances.
- Related with the previous point, ATF should have a satisfactory sewerage network. The drains must be distributed through the installation, especially in critical points as the less height points, the perimeter of the facility (in particular the entrance) and also in the decontamination zone.
- Furthermore, it is suggested to have separated networks for the different wastewater collected in the ATF.
  - Rainwater collected in the roof of covered zones could be reused for cleaning or in the fire control system.
  - Rainwater collected in the field of ELV decontaminated must be sent to a treatment system made up of at least a clarifier with fats flotation.
  - Wastewater generated by the staff can be sent to the public sewage because it is, in fact, urban wastewater.
  - Wastewater derived from the cleaning of spare pieces could be reused in the same process if they are treated in a closed circuit. There are small WWTP which can handle this type of wastewater and transform it into clean water.
  - Wastewater collected in decontamination zone is considered as sludge. Therefore, it could be collected in (septic) tanks located below the zone of fluids extraction.

These measures will contribute to save raw resources and to make the business more environmentally friendly while increasing their economic and social benefits.

### **8.2.- PREVENTION IN ATF OPERATION (CRITICAL ZONES)**

Having seen the possible guidelines to implement in the design zone, the next phase is the operation. The practical work done, visiting some ATF located in Catalonia has allowed to detect the critical zones in which the soil contamination may take place: decontamination zone, waste storage zone and compaction zone. In this section are proposed preventive measures in order to preserve the quality of the subsoil.

#### 8.2.1.- Decontamination zone

The operations, which can be seen in Annex II, take place in the decontamination zone. The order in which they are done depends on each ATF. Every operation in which the operators deal with fluids can produce soil contamination due to human failure, but there are also external factors that may get it worse. To prevent this, there are some possible improvements which can be undertaken in the work area (Figure 21). For instance:

- It is a must for this zone to be covered and to hold an impermeable pavement.
- Good quality of the floor in which is performed the decontamination. It should be considered that floor in this zone will be used long hours every day. So, it is highly recommended to use concrete with an epoxy resin to make it more durable over time.
- Clean and organized work environment so that the staff of the ATF could work in good conditions. Avoid having pipeline connexions at ground level.
- It is suggested to have below this area some drains to retain the possible leaks. Apart from that every ATF should have tools for collect and withdrawal this spills, such as reusable rags or sepiolite.
- The zone designed for the compaction of oil and fuel filters must be kept in the greatest conditions as possible.





Figure 21. Decontamination zone and fluid extraction

#### 8.2.2.- Waste storage zone

The storage of waste is considered a critical zone because all the fluids extracted from ELV are considered as hazardous waste (see Table 2). In addition, they usually contain additives, which make them even more hazardous. The most dangerous substances for soil contamination are fuels because of its fluency and mobility, and also oils because of its fouling capacity.

The proposed improvements for the storage of waste are the following:

- Removed liquid waste must be stored in separated containers for each type of waste. They shall be correctly labelled and closed, in a protected area with waterproof surface and a slight slope.
- It is recommended to use above ground tanks in order ease the detection of possible overflows, spills or leaks. It is necessary to use retention systems for containers unless they have double layer, but always on a waterproofed surface.
- When drums are used for storage, they will be arranged leaving a space between them that allows access to all, to facilitate the inspection of possible leaks. These inspections should be carried out weekly, keeping the leak control equipment close to the storage location. IHOBE (2004)
- It is important to control the storage times for hazardous waste in the warehouse in order not to exceed the time allowed, which is six months.
- Most of the residual fuel extracted from the ELV can be reused for the internal use depending on the quality. The supply of this fuel can be done in a small petrol station inside the ATF as long as having systems for control the contamination in the surroundings (Figure 22). The fuel that cannot be reused will be stored temporarily, separately and in the same way sent to an authorized manager.



Figure 22. Petrol station for reused fuel inside the ATF

#### 8.2.3.- Compaction zone

It is mandatory for decontaminated and dismantled ELV (compacted or not) to be sent to fragmentation facilities as their final destination. During the fieldwork it has been discovered how important is the compaction zone in the prevention of soil contamination.



Figure 23. Compactor

In the decontamination of ELV all the hazardous waste is theoretically removed. But in fact, it is impossible to take out all the fluids from their deposits. Therefore, when the vehicle reaches the compaction zone this residual waste dumps into the soil (Figure 23). In order to prevent this it is suggested to use machines with spill collection and also to have a special disposal unit and sewage behind the operation zone. In addition, this residual waste must be sent to a posterior water treatment.

## **8.3.- PREVENTION IN ATF DISMANTLING**

Soil contamination is usually discovered due to two main causes: when the pollutants are found in groundwater because of filtrations or once the facility has finished its activity and a change of soil use take place. So, the last part of these prevention guidelines is to preserve the quality of the subsoil after the ATF dismantling. The improvements suggested are:

- Not to leave on charge deposits or pipes, especially when they are buried. As in some cases ATF include a petrol station, the procedure for leaving out of service storage tanks for liquid petroleum products it is explained in RD 1416/2006.
- Make sure not to leave any type of waste or raw materials in the facility, whether solid or liquid.
- Demolition planning for the industrial building.

- In some cases, it is compulsory to evaluate if there has been subsoil impact due to the activity. When the results of this assess is negative, the owner of the activity has the responsibility to adopt the needed measures. Remove, control, contain or reduce the relevant dangerous substances so that, taking into account the current or future use of the soil no longer entail significant risk to human health or to the environment.

# 9. Conclusions

- Although there has been some significant improvement in ELV management since the beginnings of this activity there is still a considerable room for improvement. The high vulnerability of the subsoil in the sites attended has been proven. Related with this, new legislation on ELV (RD 20/2017) introduces tougher technical requirements to protect the quality of the subsoil in ATF.
- These facilities are and will be very important in the next decades, because as it is known the society is changing its consumption mentality under the concept of circular economy. And the vehicle fleet is increasingly moving into electric cars, in other words, it means a huge generation of waste (ELV) that must me threated in an appropriate and sustainable way.
- Each ELV contains a huge variety of fluids which can contaminate the soil and are toxic by leaching into surface and groundwater. Therefore, they must be managed correctly, avoiding the transference of contamination to these vulnerable receptors.
- The most critical areas detected in the ATF have been the decontamination zone, waste storage zone and compaction zone. That is why there are proposed some possible measures to avoid subsoil contamination. Obviously, the best tool to reduce soil contamination is preventing it since the beginning, in the design phase of the ATF.
- On the one hand, a deficiency in the new methodology has been detected to evaluate the risk. Due to the lack of data in the IPS it has not been possible to evaluate the real risk of the ATF studied. This problem disappears with the current method for submitting the data in the ARC application. Thanks to this

application it will be possible to implement the evaluation of vulnerability in the risk assessment.

- On the other hand, the results obtained show that despite the fact that the vulnerability of the environment could not change, decreasing the danger produced by the facility itself can reduce the risk. This decrease must be done employing prevention measures in the protection of soil and using appropriate tanks and containers for the storage of waste as well as containment measures to prevent leaks and spills.

### 9.1.- FURTHER CONSIDERATIONS AND COMMENTS

There are some ideas, which have come up that call for reflection:

- One of the biggest problems which will involve the implementation of the new regulation on vehicles at the end of their useful life (RD 20/2017) will be to meet the objectives of recovery and preparation for the reuse and marketing of parts and components of vehicles proposed.
- Relate with the previous comment it must be pointed out the huge influence that vehicle manufacturers and the automotive lobbies have nowadays. This is not only an issue of parts containing dangerous components for human health and the environment, but also the automotive industry does not contribute to achieving the goal of reducing high levels of pollution.

# Annexes

## ANNEX I. INDICATIVE MANAGEMENT ROUTES

According to the European Waste Catalogue, the routes of guidance may be: recovery (V) or waste treatment and disposal (T).

	<b>Recovery</b> (V)	Was	Waste treatment and disposal (T)			
V13	Textile recycling	T12	Disposal of non-hazardous waste			
V22	Regeneration of mineral oils	T13	Disposal of hazardous waste			
V23	Incineration of sanitary waste	T21	Incineration of non- halogenated waste			
V24	Recycling of organic substances not used as solvents	T22	Incineration of halogenated waste			
V41	Recycling and recovery of metals or metal compounds	T24	Evaporation treatment			
V42	Regeneration of other inorganic materials	T31	Physico-chemical and biological treatment			
V44	Recovery of batteries and accumulators	T32	Specific treatment			
V48	Catalyst recovery	T33	Stabilization			
V61	Use as fuel					

# ANNEX II. ZONES AND PROCESSES IN AN ATF

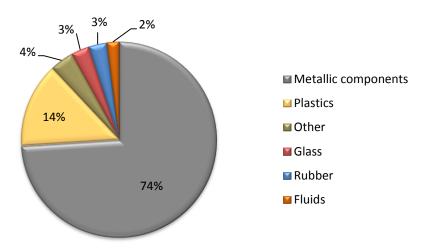
Receving and storage zone of ELV								
ELV delivery								
Issuance of the destruction certificate								
Administrative discharge in the DGT								
ELV storage								
Decontamination zone								
Battery removal								
Fuel extraction								
Engine, differential and gearbox oils extraction								
Brake fluid extraction								
Antifreeze and cooling fluid extraction								
Extraction of fluids from the air-conditioned system, the liquefied gas tank and any other dangerous fluid not necessary for the reuse of any element.								
Removal of oil and fuel filters								
Removal of components and materials that according to Annex I of Royal Decree 20/2017 must be marked and identified as containing lead, mercury, cadmium and / or hexavalent chromium								
Removal of catalyst								
Removal and/or neutralization of potentially explosive components (For instance: airbags)								
Waste storage zone								
Fluid storage								
Storage of solid components								
Sewage collection and treatment system								
Dismantling zone								
Removal of components and pieces intended for reuse								
Storage of components zone								
Storage of components and pieces intended for reuse								
Storage of ELV decontaminated zone								
ELV decontamined storage								
Compaction zone								
ELV compaction								
Shredding and postshredding zone								
Fragmentation								
Postfragmentation								

Table 11. Processes in each zone of the ATF

### ANNEX III. SHREDDING AND POSTSHREDDING

The "fragmented" fraction will be sent directly to the steel industry for its foundry and forsubsequent development of new products. Concerning the management of light fraction, at present, the most widespread practice is to disposal it into landfill. However, alternatives have also been implemented for energy recovery as an alternative fuel and techniques for recycling are being developed and innovated. As for the heavy fraction, it must be either processed in the own fragmentation plant or sent to another more specialized plant that allows the separation of the non-ferrous metals from the other materials (postfragmentation).

In postfragmentation installations the heavy fraction comes through different segregation processes (screenings, induction currents, densimetric tables, optical systems, etc.) to obtain on the one hand, the different non-ferrous metals (aluminum, copper, etc.) which will be sent to their steel plants for recycling and on the other hand, other fractions of non-metallic materials (glass, plastic, textile, etc.) that can be recycled, energy valorized or destined to another type of management depending on its characteristics.



The composition of a typical vehicle (without fuel) is as follow in Figure 24.

Figure 24. Composition of a type vehicle. Source: UCAV (2015)

It can be seen how most of the ELV are metallic components which must be dismantled to be reused or recovered to extend the life-cycle.

# ANNEX IV. CHECKLIST

	Conditions     Improvable	Does not have	Comments
		1	
	1		
Ī			

### Table 12. Checklist

# ANNEX V. DIAGNOSIS OF ATF ASSESSED

### Table 13. Checklist ATF 1

Receiing and storage zone of ELV Entry of the ATF	Excelent	Good	- Condition Poor	Does not have	Comments
Entry of the ATF					
Entry of the ATF		1			
			х		A lot of ELV stored in stack which make very difficult the entrancy
ELV storage			x		A fot of EEV stored in stack which make very difficult the entrancy
Storage methodology			x		Stacked
Impermeable pavement			X		Concrete
Spillage collection facilities, decanters and cleanse	r-				
degeasers			х		Facility with pendent. It would be needed more drains for water collection
Decontamination zone					•
Batery removal			x	1	[
Fuel extraction			X		
Engine, differential and gearbox oils extraction			x		
Brake fluid extraction			x		
Antifreeze and cooling fluid extraction			Х		
Extraction of fluids from the air conditioned system the liquefied gas tank and any other dangerous flui			v		
, , ,	a		х		ELV are being decontaminated outside the covered zone designed for it. That is
not necessary for the reuse of any element.					why this process is questioned. In addition, the remove of fluids is done by gravity
Removal of oil and fuel filters			х		on a reused plastic container.
Removal of components and materials that					
according to Annex I of Royal Decree 20/2017 must			x		
be marked and identified as containing lead,					
mercury, cadmium and / or hexavalent chromium					
Removal of catalyst			Х		
Removal and/or neutralization of potentially			х		
explosive components (Airbags)					
Covered area			X		
Impermeable pavement			х		
Spillage collection facilities, decanters and cleanse	r-		х		
degeasers					
Waste storage zone				1	
Fluid storage			Х		The storage of fluids is done in a non-profesional way. There are not enough
Storage of solid components			х		containers for each fluid and solid waste is dispersed
Sewage collection and treatment system			X		
Covered area (Oil*)			X		
Impermeable pavement (Oil*)			X X		Concrete
Batteries container For the above, possibility of neutralization in case of	.f				
accident				x	Not seen
Filters container				x	Not seen
PCB y PCT capacitators container				X	Not seen
Suitable containers for the different fluids				X	Neither appropriate nor sufficient
Tyre storage areas				X	
Fire protection and prevention of arising risks from					
tyre storage				x	Fire sprinklers and extinguishers
Dismantling zone					•
Removal of components and pieces intended for			L		
reuse			х		Se realiza al aire libre, en el mismo sitio donde se descontamina
Storage of components zone					1
Storage of components and pieces intended for					
reuse		х			Almacen con numerosas piezas ordenadas en estanterías
Storage of ELV decontaminated zone					•
ELV decontamined storage			х	1	Too many ELV
Enclosed or fenced area in all its perimeter			X		Metalic work fencing
Compacted and conditioned soil			x		
Surface water collection system			X		
Compaction zone			•		
ELV compactation			1	x	
		l	L	- ^	<u> </u>
ATF in general				1	
Pavement and soil			X		
Wastewater treatment system			X		
Cover of the facility Machinery used to relocate ELV incide the facility	- v		x		Lifting pallets machine
Machinery used to relocate ELV inside the facility Water collection and treatment equipment,	X				
			х		
including rainwater in non-covered areas			-		
Further comments about the ATF					
	and dition the	ATE is built w	vith nendent	and in the entra	ancy there are not collector for rainwater episodes.
There are little collectors for dumpings and spills. I	ii auuitioii, tile	ATT 15 Duile 4	nen penaem	. and m the entre	
There are little collectors for dumpings and spills. I	n addition, the	ATT IS BUILT	in pendem	and in the child	· · · · · · · · · · · · · · · · · · ·
There are little collectors for dumpings and spills. I	n addition, the	ATT 15 Duite 4	in penden		

### Table 14. Checklist ATF 2

		Operation - Conditions		s	_	
	Excelent	Good	Poor	Does not have	Comments	
Receving and storage zone of ELV						
Entry of the ATF		х				
ELV storage		X				
Storage methodology		X				
Impermeable pavement		X				
Spillage collection facilities, decanters and cleanser-						
degeasers			х		Few collection pits	
Decontamination zone						
Batery removal		x	1	1	1	
Fuel extraction		^	x		Fuel reused by employees	
Engine, differential and gearbox oils extraction			x			
Brake fluid extraction			X			
Antifreeze and cooling fluid extraction			X			
			~			
Extraction of fluids from the air conditioned system,	1					
the liquefied gas tank and any other dangerous fluid	1		х			
not necessary for the reuse of any element.						
Removal of oil and fuel filters			х			
Removal of components and materials that						
according to Annex I of Royal Decree 20/2017 must						
be marked and identified as containing lead,	1			х	Not seen	
mercury, cadmium and / or hexavalent chromium	1					
Removal of catalyst		х				
Removal and/or neutralization of potentially						
explosive components (Airbags)				х	Not seen	
Covered area			Х		Intermediate covered zone joining the decontamination with the dismantling	
Impermeable pavement			х		Concrete with some cracks	
Spillage collection facilities, decanters and cleanser-						
degeasers			х		Spills are collected with sepiolite / rags	
Waste storage zone						
Fluid storage			x	1	Storage in containers with retention systems (surroundings with bad appearance)	
Storage of solid components			X		Extracted components stored and labeled correctly, but on compacted and unpaved	
Sewage collection and treatment system			X			
Covered area (Oil*)			X			
Impermeable pavement (Oil*)			X			
Batteries container		х				
For the above, possibility of neutralization in case of						
accident				x	Not seen	
Filters container			Х		Not used	
PCB y PCT capacitators container				х	Not seen	
Suitable containers for the different fluids			Х		Spilled liquid is observed, as well as in the surroundings	
Tyre storage areas		Х				
Fire protection and prevention of arising risks from		х			Fire protection system throughout the facility	
tyre storage		Χ.			File protection system throughout the facility	
Dismantling zone						
Removal of components and pieces intended for						
reuse	1	х				
Storage of components zone						
Storage of components and pieces intended for					The second	
reuse	1	х			There is a bit of clutter, in the vehicle storage area are some wheels and parts	
Storage of ELV decontaminated zone						
ELV decontamined storage		х		1	Compacted but not paved	
Enclosed or fenced area in all its perimeter		~	х		Metalic fencing	
Compacted and conditioned soil		х			v v	
Surface water collection system			х		Poor rinwater collection system (little visibility)	
Compaction zone						
ELV compactation				x		
			I	· ^		
ATF in general	ļ,			1		
Pavement and soil			X			
Wastewater treatment system			X			
Cover of the facility	<u> </u>		х		COLUMN AND A COLUMN	
Machinery used to relocate ELV inside the facility	Х				Lifting pallets machine	
Water collection and treatment equipment,			х			
including rainwater in non-covered areas						
Further comments about the ATF						
The second secon		state and a	·	n	the installation is in slope and the collection of the reinvestor is made by pits and	

The installation is located in an industrial polygon located on a mountain and next to a little flowing river. The installation is in slope and the collection of the rainwater is made by pits and sent to a decanter - separator of HC. In addition can be seen numerous fissures in the concrete ground that can be considered as possible contamination focus. There are usually few storm drainage and spill collection.

## Table 15. Checklist ATF 3

Notional and stores or of U         Second part of the Second Part of Second Pa	Evenlant				Comments
Entry of the AT     X     X     A       Storage methology     X     X     Concrete       Storage methology     X     X     Concrete   <	Excelent	Good	Poor	Does not have	
Vix tongenVix tongenVixVixVixVixVixVixVixVixVixVixVix tongenVixVix tongenVix tongen <t< td=""><td></td><td></td><td></td><td>-</td><td></td></t<>				-	
Storage methodskogyIXIIConcreteSpillage collection facilities, decarers and clearer inger and sparsesXIIPic for rainwater collection. The facility is in a mountain near a fiver inger and sparsesCectoralization andXXIDetails of clearerUnit charling of and on its extractionXXIDetails of clearerSpillage collection fund in any gather on its extractionXXIISpillage collection fund in any gather on its extractionXXIISpillage collection fund in the around income increassay of the rais and any other dangerous fund rais cassay of the rais and any other dangerous fund rais cassay of the rais and any other dangerous fund rais cassay of the rais and any other dangerous fund rais cassay of the rais and any other dangerous fund rais cassay of the rais and any other dangerous fund rais cassay of the rais and any other dangerous fund rais cassay of the rais and any other dangerous fund rais cassay of the rais and any other dangerous fund rais cassay of the rais and any other dangerous fund rais cassay of the rais and any other dangerous fund rais cassay of the rais and any other dangerous fund rais cassay and the rais and scientific for the rais and any other dangerous fund rais cassay of the rais cassay and th					
Impermedia powernetNNImpermedia powernetConcreteRegistersNNPits for aimsder collection. The facility is in a moutain near ariverRegistersNNPits for aimsder collection. The facility is in a moutain near ariverRegistersNNNPits for aimsder collection. The facility is in a moutain near ariverRegister in the internal sector in the internal					
pipping collection facilities, decanters and deame legaces and Decontamination and start returnedxpits for rainwater collection. The facility is in amountain near a river returned and pack only extractionUse divergend decanting fuel actuationIXSC Containers over pailetsUnit decantionIXSY gravity. The extracted fuel is reused for internal use for internal use internal use internal use internal use internal use internal use internal use internal use internal use internal use internal use internal use internal use internal use internal use in					
Image         Image <th< td=""><td></td><td>Х</td><td></td><td></td><td>Concrete</td></th<>		Х			Concrete
Decontamination one         X         Containers over pailets           Upde straction         X         X         By gravity, the extracted fuel is reused for internal use           Internet and graditor, oils extraction         X         X         Decontainers over pailets           Internet and cooling fluid extraction         X         X         Decontainers over pailets           Internet and cooling fluid extraction         X         X         Decontainers over pailets           Internet and cooling fluid extraction         X         X         Decontainers over pailets           Internet and cooling fluid extraction         X         X         Decontainers over pailets           Internet and conditioned system, and any other diagonal fluid and first         X         X         Decontainers over pailets           Internet and identified as containing lead, merciny, colding and (of day)         X         X         Net seen           Removal of charalyst         X         X         Net seen         Decontainers over painers (poor)           Internet and containing lead, merciny, colding and (of day)         X         X         Net seen           Internet and identified as containing lead, merciny, colding and (of day)         X         Net seen           Internet and containing lead, merciny, colding and (of day)         X         Net seen <td></td> <td></td> <td>х</td> <td></td> <td>Pits for rainwater collection. The facility is in a mountain near a river</td>			х		Pits for rainwater collection. The facility is in a mountain near a river
intery envolution over allel s. A interval of a differential and genomo oil extraction interval of an interval					· · · · · · · · · · · · · · · · · · ·
rule stratumImage and the server of the server					
ngme, differential and genomo oils extractionImageXImagehashe fluid extractionImageXXhashe fluid extractionImageXXhashe fluid extractionImageXXhashe fluid extractionImageXXhashe fluid extractionImageXXhashe fluid extractionImageXImagehashe fluid extractionImageXImage <td< td=""><td></td><td>Х</td><td></td><td></td><td>Containers over pallets</td></td<>		Х			Containers over pallets
part fundImageNoImageNostraction of pluids from the ir conditional systemNoNoNobeingerled gata has and and pred sognersNoNoNobeingerled gata has and differedNoNoNobeingerled gata has and differed sognersNoNoNobeingerled gata has and differed sogners					By gravity, the extracted fuel is reused for internal use
Number of a document of the air conditioned system, to the specified statu and any other disposed statu and d			х		
chraction of fluids from the air conditioned system, he liquefled gas taik and any other dangerous fluid in chreasism of or the sead of any dements.     k     k     k       terrowaid of components and materials control in of land filters     k     k     k       terrowaid of ongonents and materials control in of news and not relation to some and any demined terrowaid control in a filter as control in of potentially control of catalytic as control in of potentially control in of potentially control in a filter as control in of potentially control area and in control in the some and the some and the some and control in a filter as control in the some and the some and control in a filter as control in the some and the some and control in a filter as control in the some and the some and control in a filter as control in the some and the some and control in a filter as control in the some and the some and control in a filter as control in the some and the some and control in a filter as control in the some and the some and control in a filter as control in the some and the some and control in a filter as control in the some and the some and control in a filter as control in the some and the some and control in a filter as control in the some and the some and control in a filter as control in the some and the some and control in a filter as control in the some and the some and control in a filter as control in the some and the some and control in a filter as control in the some and the some and control in a filter as control in the some and the some and control in a filter as control in the some and the some and control in a filter as control in the some and control in a filter as control in the some and the some and the some and control in the some and the			х		
Include days fand and yother dangerous full our increased of yother used of and fall filtersXXInclude daysArrow of and fall filtersIXXInclude daysArrow of and fall filtersIXInclude daysInclude daysArrow of and yother daysIXInclude daysInclude daysBrenoval of catalysIXInclude daysInclude daysBrenoval and yother daysIXInclude daysInclude daysBrenoval and yother daysIXInclude daysInclude daysBrenoval and yother daysInclude daysInclude daysInclude daysBrenoval and taysInclude daysInclude daysInclude daysBrenoval and taysInclude daysInclude daysInclude daysBrenoval and tays </td <td></td> <td></td> <td></td> <td>х</td> <td></td>				х	
And end production of a constraint of the constraint of constraint of the constraint of constrai					
usine ensure of any element.Image: second of components and merials that tennoval of company tennoval of			x		
kernoval of oil and fuel filters     x     x       kernoval of components and privativals that cernoval and components and privativals that mernoval and for neural netronomium     x     Not seen       kernoval and for neural netronomium     x     x     Not seen       kernoval and for neural netronomium     x     x     Not seen       kernoval and for neural netronomium     x     x     Not seen       memoral and for neural netronomium     x     x     Not seen       memoral and for neural netronomium     x     x     Not seen       memoral and for neural netronomium     x     x     Not seen       memoral and for neural netronomium     x     x     Not seen       memoral and for neural netronomium     x     x     Not seen       memoral and for neural netronomium     x     Not seen     Sepiolite       Wate storage cond     x     Not seen     Sepiolite       Wate storage of and domonents     x     Not seen     Sepiolite       were are all of the netron system and treatment system     x     Not seen     Sepiolite       were are all of the netron system and treatment system     x     Not seen     Sepiolite       were are all of the netron system but they are filled with a hose"     x     Not seen       ifters container     x     X					
terroy of orgonents and materials that conclus (a Anaev, 16 Angua) Gere 2020 must be marked and identified as containing lead, neurous, and/min and of hexavalent chronium emoval of oreatralization of potentially xptosive components (Arbags) meremable potentially xptosive components (Arbags) meremable potentially xptosive components (Arbags) meremable potentially xptosive components (Arbags) wate storage come transmitted as angua as a storage come transmitted as a storage company storage transmitted as a storage company storage transmitted containers transmitted containers t					
conding to Annex of Royal Decree 20/2017 mut errands and definiting a containing lead, nerrands and dark and a factor and for neutralization of potentially subject components (Arbags)Not seenierrands and dark and a factor and facto			Х		
act and identified as containing lead, error value of oralisityNot seenremoval of or act and is containing lead, error value of oralisityXNot seenremoval of or act and is containing lead, error value of oralisityXNot seenremoval of or act and is containing lead, error value of oralisityXNot seenremoval of or act and is containing lead, error value of oralisityXNot seenremoval add or neutralization of potentially explosive components (Atbag)XImage containing lead, error value of oralisityremoval add or neutralization of potentially is contained and treatment systemXImage containing lead, error value of oralisityregressionXXNo pipes, filled with a bombregressionXXImage containing lead, error value of oralisityregressionXXImage containing lead, error valu					
mercard, cadmium and / or hexavalent dromium is in a second of case in a second of cas				x	Not seen
enonal of catalystNNNNserioral and or neutrinization of participationNNNNot seencovered areaNNConcrete + epoxi resin (poor)covered areaNNSepiolitememeable pavementNNSepiolitewate storage coneNSepioliteWate storage coneNNo pipes, filled with a bombWate storage coneNNo pipes, filled with a bombWate storage coneNNWate storage coneNNo pipes, filled with a bombWate storage coneNNNo pipes, filled with a bombStorage of solid componentsNNNo pipes, filled with a bombcovered area (OII*)XNNo pipes, filled with a boxe*covered area (OII*)XNNo pipescovered area (OII*)XNo pipes, filled with a boxe*covered area (OII*)XNo pipecovered area (OII*)XNo pipecovered area (OII*)XNo pipecovered area (OII*)XNo pipe					
internation of potentially sourced area gammaImage: Source of any sourc					
xxpdisive components (Albag)Image and the second areaXNotifieredimage meable pavementXImage and the second areaXImage and the second areapillage collection facilities, decanters and cleanserXImage and the second areaSecond areaindistroage andXImage and the second areaImage and the second areaSecond areaindistroage and the second areaXImage and the second areaImage and the second areaindistroage and the second areaXImage and the second areaImage and the second areaindistroage and the second areaXImage and the second areaImage and the second areaindistroage and the second areaXImage and the second areaImage and the second areaindistroage and the second areaXImage and the second areaImage and the second areaindistroage and the second areaXImage and the second areaImage and the second areaindistroage and the second areaXImage and the second areaImage and the second areaindistroage and the second areaXImage and the second areaImage and the second areaindistroage and the second areaXImage and the second areaImage and the second areainter second areaXImage and the second areaImage and the second areainter second areaXImage and the second areaImage and the second areainter second areaImage and the second areaXImage and the second areainter second areaImage and the second		X			
space of uncomponents (Analogy)IIIImpermeable pavementXConcrete * epoxi resin (poor)inglage collection facilities, decanters and deanser-XConcrete * epoxi resin (poor)inglage collection facilities, decanters and deanser-XIinglage collection decantersXNo pipes, filled with a bombinglage collection and treatment systemXNo pipes, filled with a bombinglage collection and treatment systemXIinglage collection and prevention of arising risks from treatment sourcesXIinglage collection and prevention of arising risks from euseXIIinglage collection and treatment sourceXIIinglage collection and prevention of arising risks from euseXIIinglage collection and prevention of arising risks from euse <t< td=""><td></td><td></td><td></td><td>x</td><td>Not seen</td></t<>				x	Not seen
mgemeable payementImage Note Note Note Note Note Note Note Not					
spinlage collection facilities, decanters and deanser- legastersxSepioliteWaste storage zoneVisual storage in the stor					
igeains in a second se		X			Concrete + epoxi resin (poor)
Waste storage zone       X       No pipes, filled with a bomb         i'uid storage of solid components       X       No pipes, filled with a bomb         sevage collection and treatment system       X       X         porter darse (OIN)       X       X         mpermeable pavement (OIN)       X       X         stateries container       X       X         for the above, possibility of neutralization in case of containers       X       X         for the above, possibility of neutralization in case of container       X       X         liters container       X       X       Stacked containers         CG by CT capacitators container       X       X       Not seen         Vitable containers for the different fluids       X       X       Image: Container         Vitable containers on the different fluids       X       X       Image: Container         Vitable containers on the different fluids       X       X       Image: Container         Vitable containers and pieces intended for eve       X       X       Image: Container         Storage of Components and pieces intended for eve       X       X       Image: Container         Storage of Components and pieces intended for eve       X       X       Image: Contatraine different fluids <tr< td=""><td></td><td>х</td><td></td><td></td><td>Sepiolite</td></tr<>		х			Sepiolite
iuid storage       X       No pipes, filled with a bomb         itorage of solid components       X       No pipes, filled with a bomb         overed area (0i1*)       X          overed area (0i1*)       X          genemable paysement (001*)       X          stateres container       X          or the above, possibility of neutralization in case of iccident       X          iters container       X        Stacked containers         or the above, possibility of neutralization in case of iccident       X       No taken         iters container       X        No taken         vest or the above, possibility of neutralization in case of iccident       X       No taken         iters container       X       No taken          vest or the above, possibility of neutralization in case of iccident       X       No taken         vest or the above, possibility of neutralization in case of iccident       X       No taken         vest or the above, possibility of neutralization in case of iccident       X       No taken         utrable containers       X       No       No         tere containers       X       Metalic fencing       No         Storage of ELV decontaminated zon			<u> </u>		
torage of solid components iewage collection and treatment system iewage collection and treatment system X iers container		1		-	1
iewage collection and treatment system Coorect area (OI*) Coorect area					No pipes, filled with a bomb
Covered area (OI*)     X     X     Impermeable pavement (OI*)     X     Impermeable pavement (OI*)       Statefies container     X     Stacked containers     Impermeable pavement (OI*)       or the above, possibility of neutralization in case of containers     X     Impermeable pavement (OI*)       or the above, possibility of neutralization in case of container     X     Impermeable pavement (OI*)       Cident     X     Impermeable pavement (OI*)     X       Cident Impermeable pavement (OI*)     X     Impermeable pavement (OI*)     X       Storage of containers for the different fluids     X     Impermeable pavement (OI*)     X       is protection and prevention of arising risks from yre storage areas     X     Impermeable pavement (OI*)       is protection and prevention of arising risks from yre storage of components and pieces intended for euse     X     Impermeable pavement (OI*)       Storage of components and pieces intended for euse     X     Impermeable pavement (OI*)     X       Storage of EUV decontaminated zone     X     Impermeable pavement (OI*)     X       Storage of fixed area in all its perimeter     X     Impermeable pavement (OI*)       Storage of fixed area in all its perimeter     X     Impermeable pavement (OI*)       Storage of fixed area in all its perimeter     X     Impermeable pavement (OI*)       Storage of fixed area in all its perimeter			Х		
mpermeable pavement (OI*)     X     X     Stacked containers       Stacked containers     X     Stacked containers       or the above, possibility of neutralization in case of condent     X     Stacked containers       iters container     X     X     Not seen       2CB y PCT capacitators container     X     With retention system but they are filled with a hose"       Yes torage areas     X     With retention system but they are filled with a hose"       Yes torage areas     X     With retention system but they are filled with a hose"       Ves torage of components and pieces intended for euse     X     With retention system but they are filled with a hose"       Storage of components and pieces intended for euse     X     With retention system but they are filled with a hose"       Storage of ELV decontaminate zone     X     With retention system but they are filled with a hose"       LV decontamined storage     X     X     Metalic fencing       Compacted area in all is perimeter     X     X     Metalic fencing       Compactation sove     X     X     Metalic fencing       Starker water collection system     X     X     Metalic fencing       Compaction sove     X     X     Metalic fencing       Water collection system     X     X     Metalic fencing       Compaction sove     X <t< td=""><td></td><td></td><td></td><td></td><td></td></t<>					
atteries container       X       X       Stacked containers         ior the above, possibility of neutralization in case of contended processibility of neutralization in case of CBy PCT capacitators container       X       X         CBy PCT capacitators container       X       X       With retention system but they are filled with a hose"         Storage areas       X       X       With retention system but they are filled with a hose"         istable containers for the different fluids       X       X       With retention system but they are filled with a hose"         istrable containers for the different fluids       X       X       With retention system but they are filled with a hose"         istrable containers for the different fluids       X       X       With retention system but they are filled with a hose"         istrage areas       X       X       Mith retention system but they are filled with a hose"         istrage of components and pieces intended for euse       X       Mith retention system but they are filled with a hose"         Storage of Components and pieces intended for euse       X       Image: Storage of Cup Contaminated zone         Videoratinined storage       X       X       Metalic fencing         indosed or fenced area in all its perimeter       X       X       Metalic fencing         indosed or fenced area in all its perimeter       X					
For the above, possibility of neutralization in case of codent     X     X       Iters container     X     Not seen       CB y PCT capacitators container     X     With retention system but they are filled with a hose"       Yes torage areas     X     With retention system but they are filled with a hose"       Yes torage areas     X     With retention system but they are filled with a hose"       Yes torage areas     X     With retention system but they are filled with a hose"       Yes torage areas     X     With retention system but they are filled with a hose"       Yes torage areas     X     With retention system but they are filled with a hose"       Yes torage areas     X     With retention system but they are filled with a hose"       Yes torage areas     X     With retention system but they are filled with a hose"       Yes torage areas     X     With retention system but they are filled with a hose"       Yes torage areas     X     With retention system but they are filled with a hose"       Yes torage of components and pieces intended for euse     X     Yes       Storage of ELV decontaminated zone     X     Metalic fencing       Storage of ELV decontamined storage     X     Metalic fencing       Storage of ELV decontamined soil     X     Paved with concrete       Storage of ELV decontamined soil     X     No       Co					
accident     X     X       illers container     X     X       Very Corpacitators container     X     With retention system but they are filled with a hose"       Suitable containers for the different fluids     X     With retention system but they are filled with a hose"       Suitable containers for the different fluids     X     With retention system but they are filled with a hose"       Suitable containers for the different fluids     X     With retention system but they are filled with a hose"       The protection and prevention of arising risks from reuse     X     With retention system but they are filled with a hose"       Bismantling zone     X     With retention system but they are filled with a hose"     With retention system but they are filled with a hose"       Storage of components and pieces intended for reuse     X     With retention system     With retention system       Storage of ELV decontaminated zone     X     With retention system     With concrete       U'd decontamined storage     X     X     Metalic fencing       Compaction zone     X     Paved with concrete       Compaction zone     X     No       ELV constained     X     No       Compaction zone     X     No       Pavement and soil     X     Mo       Wastemater in work system     X     Decanter and HC separation		Х			Stacked containers
scadent       Not seen       PCB yPCT capacitators container     X     Not seen       PCB yPCT capacitators container     X     With retention system but they are filled with a hose"       Suitable containers for the different fluids     X     With retention system but they are filled with a hose"       Yre storage areas     X     With retention system but they are filled with a hose"       Yre storage areas     X     With retention system but they are filled with a hose"       Yre storage areas     X     With retention system but they are filled with a hose"       Yre storage areas     X     With retention system but they are filled with a hose"       Yre storage of components and pieces intended for evides     X     X       Storage of components and pieces intended for evides     X     X       Storage of ELV decontaminated zone     X     X       ELV decontamined storage     X     X     Metalic fencing       Compacted and conditioned soil     X     X     Metalic fencing       Storage of ELV decontaminated zone     X     X     Metalic fencing       Storage of CLV decontaminated soil     X     X     Metalic fencing       Storage of ELV decontaminated soil     X     No     Y       ELV decontamined soil     X     Metalic fencing       Storage of ELV decontaminated soil<				x	
PCB y PCT capacitators container       X       X         Suitable containers for the different fluids       X       With retention system but they are filled with a hose"         Vire storage areas       X       With retention system but they are filled with a hose"         Vire storage areas       X       With retention system but they are filled with a hose"         Dismanting zone       X       With retention system but they are filled with a hose"         Removal of components and pieces intended for reuse       X       Vire storage of components zone         Storage of components and pieces intended for reuse       X       Vire storage of CLV decontaminated zone         ELV decontamined storage       X       Metalic fencing         Compaction and prevention system       X       Metalic fencing         Compacted and conditioned soil       X       Metalic fencing         Compaction zone       X       Metalic fencing         ELV decontamined soil       X       Metalic fencing         Compaction zone       X       Metalic fencing         ELV decontamined soil       X       Mos         Varement and soil       X       Mos         Wastewater rollection system       X       Mos         Varement and soil       X       Mos         Varement and soil <td></td> <td></td> <td></td> <td></td> <td></td>					
Suitable containers for the different fluids       X       With retention system but they are filled with a hose"         Fire protection and prevention of arising risks from tyre storage       X       Image: Containing cone         Dismantling zone       X       Image: Containing cone       X         Removal of components and pieces intended for reuse       X       Image: Containing cone       X         Storage of components and pieces intended for reuse       X       Image: Containing cone       X         Storage of Components and pieces intended for reuse       X       Image: Containing cone       X         Storage of Components and pieces intended for reuse       X       Image: Containing cone       X         Storage of LV decontaminated zone       X       Image: Containing cone       X       Image: Containing cone         EV decontamined storage       X       X       Image: Containing cone       Compacted and conditioned soil       X       Image: Containing cone       Compacted and conditioned soil       X       Image: Containing cone       Compacted cone       X       Image: Containing cone       Compacted cone       X       Image: Containing cone       Conpacted cone       X       Image: Containing cone       Conpacted cone       X       Image: Cone       Conpacted cone       X       Image: Cone       Cone       X       Image: C					Not seen
Tyre storage areas       X       X       Image: Constraint of a straint of a		Y		X	Nation and and an analysis in the second filled with a base !!
Important prevention of arising risks from yre storage     X     X       Dismantling zone     X     Important Storage       Removal of components and pieces intended for euse     X     Important Storage of components zone       Storage of components and pieces intended for euse     X     Important Storage       Storage of ELV decontaminated zone     X     Important Storage       ELV decontamined storage     X     Important Storage       Compacted and conditioned soil     X     Metalic fencing       Compacted and conditioned soil     X     Paved with concrete       Storage of LV decontamined storage     X     Important Storage       Compacted and conditioned soil     X     Paved with concrete       Storage of LV compactation     X     Important Storage       Compacted and conditioned soil     X     Paved with concrete       Storage of ILV compactation     X     Important Storage       Compaction zone     X     Important Storage       ELV compactation     X     Important Storage       Are in general     X     Important Storage       Very compactation     X     Important Storage       Are opticate treatment system     X     Important Storage       Cover of the facility     X     Important Storage       Vater collectate ELV inside the facility					with retention system but they are filled with a nose
yre storageXXImage: constraint of the state of the st		X			
Dismantling zone         Removal of components and pieces intended for euse       X         Storage of components and pieces intended for reuse       X         Storage of EUV decontaminated zone       X         EUV decontamined storage       X         Storage of EUV decontaminated zone       X         Compacted and conditioned soil       X         Storage of components and pieces intended for reuse       X         Storage of EUV decontaminated zone       X         EUV decontamined storage       X         Compacted and conditioned soil       X         Opmacted and conditioned soil       X         Very Compactation       X         Compactation       X         Very Compactation       X		х			
Removal of components and pieces intended for reuse       X       Image: Components and pieces intended for x         Storage of components and pieces intended for reuse       X       Image: Components and pieces intended for x         Storage of EUV decontaminated zone       X       Image: Components and pieces intended for x         EUV decontamined storage       X       Image: Compact and pieces intended for x         Compacted and conditioned soil       X       Image: Compact and pieces intended for X         Compacted and conditioned soil       X       Image: Compact and pieces intended for X         Compact and conditioned soil       X       Image: Compact and pieces intended for X         Compact and conditioned soil       X       Image: Compact and pieces intended for X         Storage of EUV decontamined storage       X       Image: Compact and Compact and Pieces Pieces and Pieces and Pieces and Pieces and P					
euse     X     Image: Components and pieces intended for euse       Storage of Components and pieces intended for euse     X     Image: Components and pieces intended for euse       Storage of ELV decontaminated zone     X     Image: Components and pieces intended for euse       Storage of ELV decontamined storage     X     Image: Components and pieces intended for euse       Storage of ELV decontamined storage     X     Image: Components and pieces intended for euse       Storage of ELV decontamined storage     X     Image: Components and pieces intended for euse       Storage of ELV decontamined storage     X     Image: Components and pieces intended for euse       Storage of ELV decontamined storage     X     Image: Components and pieces intended for euse       Compacted area in all its perimeter     X     X     Metalic fencing       Compacted and conditioned soil     X     X     Image: Compacted and conditioned soil       Compactation     X     X     Image: Compacted and pieces intended for euse       Compactation     X     X     Image: Compacted and pieces intended for euse       Storage of the facility     X     X     Image: Compacted and euse       Compact and transport     X     Image: Compacted and euse end for euse end for e		l	1	-r	1
euse     Image: Storage of components and pieces intended for euse     X     Image: Storage of EUV decontaminated zone       Storage of EUV decontaminated zone     X     Image: Storage of EUV decontaminated zone       Storage of EUV decontaminated zone     X     Image: Storage of EUV decontaminated zone       Storage of EUV decontaminated zone     X     Image: Storage of EUV decontaminated zone       Storage of EUV decontamined storage     X     Image: Storage of Europia (Storage of Europia (Stora	x				
Storage of components and pieces intended for reuse       X       Image: Storage of ELV decontaminated zone         Storage of ELV decontaminated zone       X       Mathematic storage       X       Mathematic storage         Storage of fenced area in all its perimeter       X       Metalic fencing       Mathematic storage         Compacted and conditioned soil       X       Metalic fencing       Mathematic storage         Surface water collection system       X       Metalic fencing       Mathematic storage         Compaction zone       X       Mo       Mathematic storage       Mathematic storage         Surface water collection system       X       No       Mathematic storage       Mathematic storage         Compactation       X       X       No       Mathematic storage       Mathematic storage         Surface water reatment system       X       Mathematic storage       Mathematic storage       Mathematic storage         Surface water treatment system       X       Mathematic storage       Decanter and HC separation       Mathematic storage         Surface water used to relocate ELV inside the facility       X       Mathematic storage       Mathematic storage       Mathematic storage         Water collection and treatment equipment, enduring rainwater in non-covered areas       X       Mathematic storage       Mathe	^				
Storage of ELV decontaminated zone     X     Image: Contamined storage       ELV decontamined storage     X     Metalic fencing       inclosed or fenced area in all its perimeter     X     Metalic fencing       compacted and conditioned soil     X     Paved with concrete       iurface water collection system     X     Paved with concrete       Compaction zone     X     No       ELV decontamined soil     X     No       Ourpactation     X     No       ATF in general     X     Decanter and HC separation       Vavement and soil     X     Decanter and HC separation       Vaver of the facility     X     U       Vater collection and treatment equipment, and colling rainwater in non-covered areas     X     Meter collection contert in the colling separative netw and no reuse of rainwater.				-r	1
Yearse       X       Image: Constraint of the constend of the constend	х				
ILV decontained storage       X       X       Metalic fencing         inclosed or fenced area in all its perimeter       X       Metalic fencing         icompacted and conditioned soil       X       Paved with concrete         icompacted and conditioned soil       X       Paved with concrete         icompactation       X       Paved with concrete         Compaction zone         ILV compactation       X       No         AFF in general         V         Varement and soil       X         No         AFF in general         V         Varement and soil         X       100% paved ground (poor conditions)         Varement and soil         Vastewater treatment system       X       Decanter and HC separation         Cover of the facility         X       Ufting pallets machine         Varement ad soil         Vaster collection and treatment equipment, Atter collection and treatment equipment, Atter collection and treatment equipment, Atter contered areas       X       Ufting pallets machine         Varement and no reuse of rainwater.          X       Machine <td></td> <td></td> <td></td> <td><u> </u></td> <td></td>				<u> </u>	
inclosed or fenced area in all its perimeter       X       Metalic fencing         Compacted and conditioned soil       X       Paved with concrete         iurface water collection system       X       Paved with concrete         Compaction zone       X       No         LV compactation       X       No         ATF in general       X       Decanter and HC separation         Pavement and soil       X       100% paved ground (poor conditions)         Nastewater treatment system       X       Decanter and HC separation         Cover of the facility       X       Uffing pallets machine         Vatchinery used to relocate ELV inside the facility       X       Uffing pallets machine         Vater collection and treatment equipment, including rainwater in non-covered areas       X       There should be more pits to collect contaminated water. No separative netw and no reuse of rainwater.         Watter comments about the ATF       Euler Security       X       Intervention					
Compacted and conditioned soil     X     Paved with concrete       Surface water collection system     X     X     Paved with concrete       Compaction zone     X     No       ILV compactation     X     No       ATF in general       Paved with concrete       Paved with concrete       Data of the general       X       No       Data of the general       Varement and soil     X     No       Natewater treatment system       Corp of the facility     X     Decanter and HC separation       Corp of the facility       Vater collection and treatment equipment, enclose the facility     X     Uifting pallets machine       Vater collection and treatment equipment, enclose areas     X     There should be more pits to collect contaminated water. No separative netw and no reuse of rainwater.       Surther comments about the ATF		х			
Surface water collection system     X     X       Compaction zone       ELV compactation     X     No       ATF in general       Pavement and soil     X     100% paved ground (poor conditions)       Wasterwater treatment system     X     Decanter and HC separation       Cover of the facility     X     Decanter and HC separation       Over of the facility     X     Uifting pallets machine       Water collection and treatment equipment, encludent on on-covered areas     X     There should be more pits to collect contaminated water. No separative netw and no reuse of rainwater.			Х		Metalic fencing
Compaction zone         ELV compactation       X       No         Are ment and soil         2Parement and soil       X       100% paved ground (poor conditions)         Wastewater treatment system       X       Decanter and HC separation         Cover of the facility       X       Decanter and HC separation         Cover of the facility       X       Uifting pallets machine         Water collection and treatment equipment, enduring rainwater in non-covered areas       X       There should be more pits to collect contaminated water. No separative netw and no reuse of rainwater.         Further comments about the ATF       Euter comments about the ATF       Euter comments about the ATF		Х			Paved with concrete
Compaction zone       X       No         ATF in general       X       No         bavement and soil       X       100% paved ground (poor conditions)         wastewater treatment system       X       Decanter and HC separation         Cover of the facility       X       Decanter and HC separation         Cover of the facility       X       Utiliting pallets machine         Water collection and treatment equipment, equ		х			
X       No         ATF in general       X       100% paved ground (poor conditions)         Pavement and soil       X       100% paved ground (poor conditions)         Wastewater treatment system       X       Decanter and HC separation         Cover of the facility       X       Decanter and HC separation         Wachinery used to relocate ELV inside the facility       X       Lifting pallets machine         Water collection and treatment equipment, including rainwater in non-covered areas       X       There should be more pits to collect contaminated water. No separative network and no reuse of rainwater.         Further comments about the ATF       European       X       No					
ATF in general         Pavement and soil       X       100% paved ground (poor conditions)         Wastewater treatment system       X       Decanter and HC separation         Cover of the facility       X       Decanter and HC separation         Wastinery used to relocate ELV inside the facility       X       Utifting pallets machine         Water collection and treatment equipment, including rainwater in non-covered areas       X       There should be more pits to collect contaminated water. No separative netw and no reuse of rainwater.         Further comments about the ATF       Euclide Context and the Context an				x	No
Pavement and soil     X     100% paved ground (poor conditions)       Nastewater treatment system     X     Decanter and HC separation       Cover of the facility     X     Decanter and HC separation       Vachinery used to relocate ELV inside the facility     X     Lifting pallets machine       Water collection and treatment equipment, including rainwater in non-covered areas     X     There should be more pits to collect contaminated water. No separative network and no reuse of rainwater.					·
Wastewater treatment system     X     Decanter and HC separation       Cover of the facility     X     Image: Control of the facility       Vachinery used to relocate ELV inside the facility     X     Image: Control of the facility       Vater collection and treatment equipment, including rainwater in non-covered areas     X     Image: Control of the facility       Further comments about the ATF     European Control of the facility     X		~		1	100% payed ground (near conditions)
Cover of the facility     X     Image: Cover of the facility       Vachinery used to relocate ELV inside the facility     X     Lifting pallets machine       Water collection and treatment equipment, fulding rainwater in non-covered areas     X     There should be more pits to collect contaminated water. No separative netw and no reuse of rainwater.       Water collection abut the ATF     Image: Covered areas     Image: Covered areas				+	
Vachinery used to relocate ELV inside the facility X Lifting pallets machine          Water collection and treatment equipment, ncluding rainwater in non-covered areas       X       There should be more pits to collect contaminated water. No separative netw and no reuse of rainwater.         Further comments about the ATF       Value of the ATF       Value of the ATF	v	X		+	
Water collection and treatment equipment, including rainwater in non-covered areas         X         There should be more pits to collect contaminated water. No separative network and no reuse of rainwater.           Further comments about the ATF         There should be more pits to collect contaminated water. No separative network				+	Lifting nallets machine
Including rainwater in non-covered areas     X     and no reuse of rainwater.   Further comments about the ATF	^				
Further comments about the ATF		х			
				1	
Further comments about the ATF		x	X X X X X X X X X X X X X X X X X X X	XXXXXXXXXXXXXXXXXXXXXXXXXXXXXXXXXXXXXXXXXXXXXXXXXXXXXXXXXXXXXXXXXXXXXXXXXXXXXXXXXXXXXXXXXXXXXXXXXXXXXXXXXXXXXXXXXXXXXXXXXXXXXXXXXXXXXXXXXXXX	XXIXIIXIIXXIXXIIXIIXIIXIIXIIXIIXIIXIIXIIXIIXIIXIIXIIXIIXIIXIIXIIXIIXIIXIIXIIXIIXIIXIIXIIXIIXIIXIIXIIXIIXIIXIIXIIXIIXIIXIIXIIXIIXIIXIIXIIXIIXIIXIIXIIXIIXIIXII

## Table 16. Checklist ATF 4

		Operation	- Condition	s	Commonte
	Excelent	Good	Poor	Does not have	Comments
Receving and storage zone of ELV					
Entry of the ATF		х			
ELV storage			Х		A bit saturated of vehicles
Storage methodology		Х			
Impermeable pavement			Х		Concrete (poor)
Spillage collection facilities, decanters and cleanser-			х		
degeasers					
Decontamination zone		N N	1	1	
Batery removal Fuel extraction		Х	x	+	
Engine, differential and gearbox oils extraction			X		All the liquid extraction is over a metalic surface which collect the possible spills
Brake fluid extraction			x		(fairly used)
Antifreeze and cooling fluid extraction			х		
Extraction of fluids from the air conditioned system,					
the liquefied gas tank and any other dangerous fluid				x	Not seen
not necessary for the reuse of any element.				^	
				-	
Removal of oil and fuel filters			X		
Removal of components and materials that according to Annex I of Royal Decree 20/2017 must					
be marked and identified as containing lead,				х	
mercury, cadmium and / or hexavalent chromium					
Removal of catalyst		х			
Removal and/or neutralization of potentially		~			
explosive components (Airbags)				x	Not seen
Covered area			х		
Impermeable pavement			Х		
Spillage collection facilities, decanters and cleanser-			x		
degeasers			~		
Waste storage zone					
Fluid storage			Х		
Storage of solid components			Х		
Sewage collection and treatment system			Х		
Covered area (Oil*)			Х		
Impermeable pavement (Oil*)			Х		
Batteries container			Х		
For the above, possibility of neutralization in case of				x	Not seen
accident					
Filters container				X	Not seen Not seen
PCB y PCT capacitators container Suitable containers for the different fluids		x		Х	Not seen
Tyre storage areas		x			Movil coverage for tyres and engines (recovered pieces)
Fire protection and prevention of arising risks from		^			wown coverage for thes and engines (recovered preces)
tyre storage			х		
Dismantling zone			1	1	<u>.</u>
Removal of components and pieces intended for				1	
reuse		х			
Storage of components zone			•		•
Storage of components and pieces intended for			x		
reuse			~		
Storage of ELV decontaminated zone			1	1	
ELV decontamined storage			Х		Saturated
Enclosed or fenced area in all its perimeter		Х			Metalic fencing
Compacted and conditioned soil			X		
Surface water collection system			х		
Compaction zone	ļ		1	1	
ELV compactation			L	X	No
ATF in general			-	1	
Pavement and soil			х		Very poor due to the age
Wastewater treatment system	ļ		x		Decanter and HC separation
Cover of the facility			х		Process and the second second
Machinery used to relocate ELV inside the facility	x				Lifting pallets machine
Water collection and treatment equipment,			х		
including rainwater in non-covered areas			-		
Further comments about the ATF					
In the decontamination zone there is a stationary mo	dule that extr	racts 6 differe	ent fluids. B	esides, in the pa	rt that is in contact with the floor possesses a grid to retain spills.

### Table 17. Checklist ATF 5

		Oneratio	n - Conditions		
	Excelent	Good		Does not have	Comments
Receiing and storage zone of ELV	Exectent	0000	Improvable	poes not nate	
Entry of the ATF	х		1	I.	
ELV storage	X				Not covered
Storage methodology	x				
Impermeable pavement	X				Concrete
Spillage collection facilities, decanters and cleanser-					
degeasers	х				Sloped soil with pits for collection
Decontamination zone				1	•
Batery removal	х			1	
Fuel extraction	~	х			Two zones. The first one, where is removed through suction: antifreeze and
Engine, differential and gearbox oils extraction		x			cooling fluid, braje fluid and other oils which can be extracted from the top. In the
Brake fluid extraction	х	~			other zone the ELV is elevated and there is removed: engine, differential, gearbox
Antifreeze and cooling fluid extraction	X				oils and fuels
-					
Extraction of fluids from the air conditioned system,					
the liquefied gas tank and any other dangerous fluid				х	
not necessary for the reuse of any element.					
Removal of oil and fuel filters			Х		Compressor machine for fuel filters located in soiled corner
Removal of components and materials that					
according to Annex I of Royal Decree 20/2017 must					
be marked and identified as containing lead,	х				
mercury, cadmium and / or hexavalent chromium					
Removal of catalyst	х				
Removal and/or neutralization of potentially					
explosive components (Airbags)				x	Airbags are not extracted
Covered area	Х				
Impermeable pavement	х				Concrete
Spillage collection facilities, decanters and cleanser-					
degeasers				x	Spills are collected with rags
Waste storage zone	I			•	
Fluid storage	х			1	Avobe ground tanks with double layer. Great charge and discharge
Storage of solid components	x				
Sewage collection and treatment system	x				
Covered area (Oil*)	X				
Impermeable pavement (Oil*)	x				Concrete
Batteries container	x				
For the above, possibility of neutralization in case of					
accident				х	Not seen
Filters container				х	Not seen
PCB y PCT capacitators container				х	Not seen
Suitable containers for the different fluids	Х				Good identification. Fluid transport by pipeline
Tyre storage areas	х				
Fire protection and prevention of arising risks from					
tyre storage	х				Fire sprinklers and extinguishers
Dismantling zone					•
Removal of components and pieces intended for			1	1	Covered zone with concrete soil. Pieces are cleaned in a small treatment plant
reuse	х				(Zero dumping)
Storage of components zone					
Storage of components and pieces intended for	2				Automated upper and legistics
reuse	х				Automated, very good logistics.
Storage of ELV decontaminated zone	-				
ELV decontamined storage	х		1	1	
Enclosed or fenced area in all its perimeter	-	х			Fenced zone with a metalic enclosure
Compacted and conditioned soil	х	^			Undergroud layerof geotextile at 2 metres. Conditioned and packed ground
Surface water collection system	X				
Compactation zone	~				
	v		1	r	Looks are collected by the machinery
ELV compactation	х		1	1	Leaks are collected by the machinery
ATF in general				1	
Pavement and soil	Х				Concrete at the entry and covered zones
Wastewater treatment system	Х				Separative network with 2 desanders + HC flotation
Cover of the facility	Х				Rainwater collection to reuse in the fire protection system
Machinery used to relocate ELV inside the facility	х				Lifting pallets machine
Water collection and treatment equipment, including rainwater in non-covered areas		х			Without pit collectors in the covered areas
Further comments about the ATF			-		
			1		
This facility has a small petrol station for internal use	reuse of fue	i. it also incl	uues a pit for	possible dumpi	ngs.

This facility has a small petrol station for internal use, reuse of fuel. It also includes a pit for possible dumpings. Wastewater generated in cleaning spare pieces is treated in a physical-electrochemical system of purification in where the water is recycled in closed circuit (Zero dumping). Other liquids collected in the ATF (except the cleaning wastewater) has as its final destination 2 underground clarifiers working as desander and separator of HC. In addition, rainwater collected in the roof is stored for recovery.

## Table 18. Checklist ATF 6

		Operation	- Condition	IS	
	Excelent	Good	Poor	Does not have	Comments
Receving and storage zone of ELV	<b>'</b>			•	
Entry of the ATF			x		Some of the workers breaking the security rules
ELV storage		х	~		
Storage methodology	i	x			
Impermeable pavement		X			Concrete
Spillage collection facilities, decanters and cleanser-					
degeasers			x		
Decontamination zone	[]				•
Batery removal	i — – – – – – – – – – – – – – – – – – –	х	1		
Fuel extraction	i	~	х		
Engine, differential and gearbox oils extraction			X		
Brake fluid extraction			X		
Antifreeze and cooling fluid extraction	1		X		
°	i				For fluid extraction there is a lift module without a grid for collection
Extraction of fluids from the air conditioned system,	i				
the liquefied gas tank and any other dangerous fluid			х		
not necessary for the reuse of any element.					
Removal of oil and fuel filters		х			
Removal of components and materials that					
according to Annex I of Royal Decree 20/2017 must	i				
be marked and identified as containing lead,	1			х	
mercury, cadmium and / or hexavalent chromium	i				
Removal of catalyst	1	х			
Removal and/or neutralization of potentially	1				
explosive components (Airbags)	i			х	
Covered area		Х			
Impermeable pavement		х			Concrete + epoxi resine
Spillage collection facilities, decanters and cleanser-					No collecting pits inside the decontamination zone. When there is a spill is used
degeasers				х	sepiolite
Waste storage zone					
Fluid storage		1	x		Individual aerial deposits with collection systems
Storage of solid components	i		X	-	individual aerial deposits with conection systems
Sewage collection and treatment system	i		x	-	
Covered area (Oil*)		х	^		
Impermeable pavement (Oil*)		X			Concrete + epoxi resine
Batteries container		^	x		
For the above, possibility of neutralization in case of			~		
accident				х	Not seen
Filters container			х		
PCB y PCT capacitators container				х	Not seen
Suitable containers for the different fluids			х		
Tyre storage areas				х	
Fire protection and prevention of arising risks from					
tyre storage				х	
Dismantling zone	['			-	
	(	[	1	1	
Removal of components and pieces intended for				х	
reuse Storage of components zone	<sup> </sup>				
Storage of components and pieces intended for			1	1	
reuse	i			х	
Storage of ELV decontaminated zone				1	¥
	(,		I		
ELV decontamined storage		1.	х		These is a well also able facility, to should the control of the birth
Enclosed or fenced area in all its perimeter		X			There is a wall along the facility. In shredding zone is quite high
Compacted and conditioned soil		Х			Concrete
Surface water collection system	l		Х		Pits for collection along the ATF
Compaction zone					
ELV compactation				х	No
ATF in general	1				
Pavement and soil		х			Mostly concrete, in some zones with epoxi
Wastewater treatment system			х		
Cover of the facility		х			
Machinery used to relocate ELV inside the facility	Х				Lifting pallets machine
Water collection and treatment equipment,					
including rainwater in non-covered areas		х			
Further comments about the ATF					
		chrodding	acility Durin	a the deconter-	ination are not used electric installations so that sparks could be avoided. These is a
small petrol station for internal reuse.	Jecduse ILIS a	sineuung ta	acinty. Durir	is the decontami	ination are not used electric installations so that sparks could be avoided. There is a
sman petrol station for miternal reuse.					

### Table 19. Checklist ATF 7

	Operation	- Condition	s	
Excelent	Good	Poor	Does not have	Comments
	х		1	
		х		Limited space
	х			There are some in shelves
	Х			
	v			Facility with pronounced slope
	^			racinty with pronounced slope
	х			
		х		La descontaminación se realiza en un módulo que posee un elevador para el
		х		vehículo y varios sistemas de drenaje móviles de la marca SEDA (un poco
		х		desordenados). A su vez, este módulo incluye en la parte inferior una rejilla
		х		estanca de recogida de derrames. Se extraen en primer lugar: la batería, las ruedas
				y los fluidos del aire acondicionado. Posteriormente se retiran los aceites, el
		x		combustible y el catalizador.
		Х		The machine does not work
			x	
	Х			
			x	
	Х			
	х			
			-	1
				Containers with retention system, they are filled with a hose (poor)
		Х		Dusty pits
	Х			
		X		There are 5 containers with batteries waiting to be managed.
			x	
		V		Not widely used, there is a plastic bucket for collecting the liquid
		^	~	Not widely used, there is a plastic bucket for conecting the liquid
		v	^	Depósitos con cubeto de contención común
		^	×	Directly to fragmentation
			^	
			х	
			1	
	1	1	1	
			х	They would like to recovery pieces in near future
		1	1	
			х	
	- C	1	1	I
	х		-	Adda to the first state
		X		Metalic fencing
	X			
	r			
			х	No
	Х			
	х			The collection of wastewater is not very good
	х			
				Lifting pallets machine
Х				
X		v		
X		х		
X		x		
	Excelent	ExcelentGoodXXXXXXXXXXXXXXXXXXXXXXXXXXXXXXXXXXXXXXXXXXXXXXXXXXXXXXXXXXXXXXXXXXXXXXXXXXXXXXXXXXXXXXXXXXXXXXXXXXXXXXXXX	ExcelentGoodPoorXXXXXXXXXXXXXXXXXXXXXXXXXXXXXXXXXXXXXXXXXXXXXXXXXXXXXXXXXXXXXXXXXXXXXXXXXXXXXXXXXXXXXXXXXXXXXXXXXXXXXXXXXXXXXXXXXXXXXXXXXXXXXXXXXXXXXXXXX	XXXXXXXXXXXXXXXXXXXXXXXXXXXXXXXXXXXXXXXXXXXXXXXXXXXXXXXXXXXXXXXXXXXXXXXXXXXXXXXXXXXXXXXXXXXXXXXXXXXXXXXXXXXXXXXXXXXXXXXXXXXXXXXXXXXXXXXXXXXX

## Table 20. Checklist ATF 8

		Operation	- Condition	s	
	Excelent	Good	Poor	Does not have	Comments
Receving and storage zone of ELV				•	•
Entry of the ATF			х		
ELV storage			х		
Storage methodology			Х		Limited space
Impermeable pavement		х			
Spillage collection facilities, decanters and cleanser-		x			
degeasers				1	
Decontamination zone	×		1	1	
Batery removal Fuel extraction	X	х			-
Engine, differential and gearbox oils extraction		X			
Brake fluid extraction		x			
Antifreeze and cooling fluid extraction		X			
Extraction of fluids from the air conditioned system, the liquefied gas tank and any other dangerous fluid		x			
not necessary for the reuse of any element.		~			Extraction of the fluids is correct in a mobile trainfor decontamination and
					dismantling. The wheels are extracted and the aluminium pieces go directly to
Removal of oil and fuel filters		Х			foundry, whereas the rubber of the NFU stores separately.
Removal of components and materials that					
according to Annex I of Royal Decree 20/2017 must be marked and identified as containing lead,		х			
mercury, cadmium and / or hexavalent chromium					
Removal of catalyst		х			
Removal and/or neutralization of potentially					
explosive components (Airbags)		х			
Covered area		х			
Impermeable pavement		Х			Concrete + epoxi resine (poor)
Spillage collection facilities, decanters and cleanser-	х				The behind part of the train has a grid for spill liquids during the operation
degeasers					
Waste storage zone			1	1	
Fluid storage		X			Deposits with collection systems
Storage of solid components		х		×	
Sewage collection and treatment system Covered area (Oil*)		х		х	
Impermeable pavement (Oil*)		X			
Batteries container		x			
For the above, possibility of neutralization in case of					
accident				x	Not seen
Filters container				х	Not seen
PCB y PCT capacitators container				х	Not seen
Suitable containers for the different fluids		х			
Tyre storage areas			Х		There are NFU distributed in the installation
Fire protection and prevention of arising risks from		х			
tyre storage					
Dismantling zone		1	1	1	I
Removal of components and pieces intended for				x	
reuse Storage of components zone					
Storage of components and pieces intended for		[	1		
reuse				х	
Storage of ELV decontaminated zone					
ELV decontamined storage			x		
Enclosed or fenced area in all its perimeter		Х			
Compacted and conditioned soil			х		
Surface water collection system		х			
Compaction zone					
ELV compactation			х		Mobile compactator. There is spilled a lot of liquid during this operation
ATF in general					
Pavement and soil			х		Poor
Wastewater treatment system		х			
Cover of the facility			Х		Some places are not covered
Machinery used to relocate ELV inside the facility	х				Lifting pallets machine
Water collection and treatment equipment,		х			Separative network
including rainwater in non-covered areas					
Further comments about the ATF					
Most of the ELV can not be recovered because of an	specific contra	act with the c	wner, they	have to be destr	oyed at all.

# ANNEX VI. DAMAGE QUANTIFICATION

Materials	Risk phrases	State of aggregation	Quantity (kg)
Gasoil ELV	H351, H304/H371, EUH066, H411	Solid	7,000,000
Gasoline ELV	H224/H242, H350, H315, H304/H371, EUH066, H411	Solid	7,000,000
Gasoil	H351, H304/H371, EUH066, H411	Liquid	9,800,000

# Table 21. Considerations to evaluate ATF type 1

Prod	note
1100	ucis

There are no hazardous products

Waste	LER code	Type of waste	State of aggregation	Quantity (kg)	Max. time of storage (months)
Gasoline	130702	Hazardous Liquid		3,300	<6
Gasoline	130701	Hazardous	Liquid	3,300	<6
Oils	130205	Hazardous	Liquid	28,700	<6
Batteries	160601	Hazardous	Solid	61,000	<6
Catalysts	160801	Non-hazardous	Solid	7,300	>6
Out of use tyres	160103	Non-hazardous	Solid	90,300	>6
Decontamined and compacted ELV	160106	Non-hazardous	Solid	1,560,000	>6
Oil filters	160107	Hazardous	Solid	4,800	<6
Brake fluid	160113	Hazardous	Liquid	2,500	<6
Antifreezer	160114	Hazardous	Liquid	7,900	<6
Oiled water from hydrocarbon separator	130507	Hazardous	Liquid	91,300	<6
Hydrocarbon separator sewage	130502	Hazardous	Pasty	36,400	<6
Absorbents: rags/sepiolite	150202	Hazardous	Solid	34,000	<6
Ordinary waste	200301	Non-hazardous	Solid	144,700	>6

Historical activity	First activity	Age of the fist activity (years)
ATF type 1	Yes	17

Surface storage	Area (m <sup>2</sup> )	Paving	Pavement state	Facility state	Covered	Rainwater network	Drainage network	Containment system	Emergency procedure
Contaminated ELV	181	Concrete	Regular	Good	No	Yes	No	No	Yes
Decontaminated ELV	27,900	Asphalt	Good	Good	No	Yes	No	No	Yes
Solid and liquid waste	350	Concrete	Good	Good	Yes	Yes	No	Yes	Yes
Out of use tyres	960	Concrete	Good	Good	Yes	Yes	No	No	Yes
Spare pieces and parts	5,300	Concrete	Good	Good	Yes	Yes	No	No	Yes

Surface deposits	Type of wall	Wall material	Wall protection	Volume (m <sup>3</sup> )	Age (years)	Containment system	Leak collection
Gasoline deposit	Simple	Steel	Pasive	2	17	No	Si
Gasoil deposit	Simple	Steel	Pasive	2	17	No	Si

Underground deposits	Type of wall	Wall material	Wall protection	Volume (m <sup>3</sup> )	Age (years)	Leak collection	Tightness testing
Gasoil	Double	Steel	Active	30	17	Yes	No

Processes	Area (m <sup>2</sup> )	Process type 1	Process type 2	Process type 3	Containment system	Emergency procedure
ELV decontamination	700	Close	Discontinuous	Manual	Type 2	Yes
ELV dismantling	900	Close	Discontinuous	Manual	Type 2	Yes
Water treatment (Hydrocarbon separator)	40	Close	Discontinuous	Automatic	Type 2	Yes
ELV compaction	60	Open	Discontinuous	Manual	Type 2	Yes
Petrol station	40	Open	Discontinuous	Manual	Type 2	Yes

## ANNEX VII. VULNERABILITY QUANTIFICATION

#### 1. Natural heritage

In this section are included the natural heritage layers available at QGIS. Excluding Natura 2000 Network and Special Protection of Natural because they are contained at PEIN.

- PEIN
- Avifauna protection zones
- Areas of *flora and fauna* concern
- Geological heritage

#### 2. Water

There are two groups: Surface water and ground water (Figure 22). Following the criteria of the Geological and Mining Institute of Spain (IGME) it is only considered the water within a radius of 5 km, because longer distances are not significant enough. Surface water include: rivers, lakes and reservoirs.

Surface water	Ground water				
Incl	ude				
Rivers	Higher				
Lakes	Middle				
Reservoirs	Lower				
Risk	levels				
High $(x < 1 \text{ km})$	High				
Medium $(3 \text{ km} > x > 1 \text{ km})$	Medium				
Low (x > 3 km)	Low				

Table 22. Classification of water and its risk levels

### 3. Permeability

Risk levels are set per the coefficient of permeability (k) obtained from Table 23. The levels of risk are:

Risk levels
High $(k > 1)$
Medium $(1 > k > 10^{-4})$
Low $(10^{-4} > k)$

#### Table 23. Aquifers Typology.

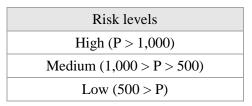
Permeability (m/day)	10-6	10-5	10 <sup>-4</sup>	10-3	10-2	10-1	1	10	10 <sup>2</sup>	10 <sup>3</sup>	10 <sup>4</sup>
Qualification	Water	proof		ow ability	Somewhat permeable		Permeable		e	Very permeable	
Aquifer qualification	Acuíc	ludo	Acuit	<i>uitardo</i> Poor aquifer		Aquifer from regular to good			Excel aqui		
Type of material	Compao Sla Grar	te	S	y limo ilt clay	Fine sand Silty sand Fractured limestone		Gra	an san avel an sand ne sand	d	Clea grav	

Source: Custodio, E., Llamas, M.R. Underground Hidrology (1976)

#### 4. Average annual rainfall

It considers the annual average of precipitation (P) provided by the *panual\_shp* layer, which was downloaded from the website of the Department of Territory and Sustainability.

The average precipitation throughout Catalonia is approximately 600 mm/year. Based on this criteria and following set ranges were determined risk levels. The rainiest zones were above 1000 mm/year and driest below 500 mm/year. Most of the Catalan territory had values between 500 and 800 mm/year.



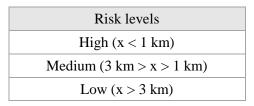
#### 5. Slope

It is not available at QGIS but it has been used the software *gvSIG*, transforming grid regions MDT25 of Catalonia. With this analysis is possible to obtain information in any point, although it is necessary to analyse each area (quadrant grid) independently.

Risk levels
p > 40%
40% > p > 20%
20% > p > 10%
10% > p

#### 6. Municipalities distance

It is considered the distance to the nearest town (higher population density per  $m^2$ , depending on layer *nucleo\_pob* at MAGRAMA). The distance is calculated based on the geographical location (X and Y coordinates) to the town center, always following a straight line.



### 7. Municipalities inhabitants

It is considered the number of inhabitants in each municipality. The layer available in QGIS does not provide information on the number of inhabitants, so it is necessary to establish a relationship (using the tool *JOIN QGIS*) between the municipalities and the QGIS.

Risk levels
High (h > 50,000)
Medium (50,000 > h > 5,000)
Low (5,000 > h)

# ANNEX VIII. VULNERABILITY RESULTS

ATF	Natural heritage	Surface water	Ground water	Permeability	Average annual rainfall	Slope	Municipalities distance	Municipalities inhabitants	TOTAL
1	960	800	2,400	270	1,200	50	2,400	270	8,350
2	1,440	800	800	2,400	1,200	170	2,400	270	9,480
3	960	800	800	270	1,200	50	2,400	270	6,750
4	1,440	2,400	2,400	2,400	1,200	50	2,400	270	12,560
5	480	2,400	2,400	2,400	1,200	50	2,400	270	11,600
6	480	2,400	2,400	2,400	1,200	50	800	800	10,530
7	960	2,400	2,400	270	1,200	170	2,400	270	10,070
8	0	2,400	2,400	2,400	1,200	50	2,400	270	11,120

# Table 24. Vulnerability evaluation results

# **Bibliography**

### WEB PAGES

CEOE (2017). Confederación Española de Organizaciones Empresariales. La nueva normativa refuerza el liderazgo de España en el reciclaje de automóviles. [online] [consultation: 12 April 2017]

<<u>http://www.ceoe.es/es/contenido/actualidad/noticias/la-nueva-normativa-sobre-</u> reciclaje-de-automoviles-refuerza-el-liderazgo-espanol>

EUROPEAN COMMISSION (2016). End-of-Life Vehicles. [online] [consultation: 12 April 2017]

<http://ec.europa.eu/environment/waste/elv/index.htm>

GARCÍA LÓPEZ, L.P. (2011). Seguridad y Medio Ambiente, num. 123, p. 26-48. [online] [consultation: 12 April 2017]

<http://www.seguridadypromociondelasalud.com/n123/articulo3.html>

NEWINNONET. End-of-Life Vehicles. [online] [consultation: 12 April 2017] <<u>http://www.newinnonet.eu/?artid=7</u>>

RESIDUOS PROFESIONAL (2017). Aprobado el nuevo real decreto sobre los vehículos al final de su vida útil. [online] [consultation: 12 April 2017]

<http://www.residuosprofesional.com/nuevo-real-decreto-vehiculos-usados/>

### **PUBLICATIONS**

ANFAC (2015). Memoria anual de la Asociación Española de Fabricantes de Automóviles y camiones.

ARC (2009). Manual per la prevenció de la contaminació de sòls.

ARC (2016). Estudio de la introducción de la vulnerabilidad del entorno en el contenido del IPS.

ARC - AETRAC (2009). Guía de buenas prácticas para el reciclaje de vehículos fuera de uso en Cataluña.

COSCERA, G., GUIMERÀ, J., CASANOVAS, S. (2005). Enviros. Desenvolupament d'una Metodologia de Quantificació de la Informació Continguda en els Informes Preliminars de Situació (IPS) que han de Presentar les Activitats Potencialment Contaminants del Sòl en el Marc del Reial Decret 9/2005.

CUSTODIO, E., LLAMAS, M.R. (1976). *Hidrología Subterránea* IHOBE (2004). *Guía medioambiental para los centros de tratamiento de vehículos al final de su vida útil.* 

MAS, P., MUÑOZ, D. (2015). UCAV (Universidad Católica de Ávila). Reciclado de vehículos: cálculo del impacto medioambiental.

SIGRAUTO (2012). Manual de buenas prácticas ambientales en la gestión de vehículos al final de su vida útil.

### LEGISLATION

Europe. Directive 2000/53/EC of the European Parliament and of the Council, of 18 September 2000 on end-of life vehicles. *Official Journal of the European Union 269*, *21.10.2000*, p. 34.

Spain. Ley 22/2011, de 28 de julio, de residuos y suelos contaminados. *«BOE» núm.* 181, de 29 de julio de 2011, p. 85650 a 85705 (56 págs.)

Spain. Real Decreto 20/2017, de 20 de enero, sobre los vehículos al final de su vida útil. *«BOE» núm. 18, de 21 de enero de 2017, páginas 5397 a 5414 (18 págs.)* 

Spain. Real Decreto 9/2005, de 14 de enero, por el que se establece la relación de actividades potencialmente contaminantes del suelo y los criterios y estándares para la declaración de suelos contaminados. *«BOE» núm. 15, de 18 de enero de 2005, páginas 1833 a 1843 (11 págs.)* 

Spain. Plan Estatal Marco de Gestión de Residuos (PEMAR) 2016-2022.

Spain. Real Decreto 1619/2005, de 30 de diciembre, sobre la gestión de neumáticos fuera de uso. «*BOE*» núm. 2, de 3 de enero de 2006, páginas 352 a 357 (6 págs.)

Spain. Real Decreto 679/2006, de 2 de junio, por el que se regula la gestión de los aceites industriales usados. «BOE» núm. 132, de 3 de junio de 2006, páginas 21061 a 21070 (10 págs.)

Spain. Real Decreto 106/2008, de 1 de febrero, sobre pilas y acumuladores y la gestión ambiental de sus residuos. *«BOE» núm. 37, de 12 de febrero de 2008, páginas 7399 a 7410 (12 págs.)* 

Spain. Real Decreto 110/2015, de 20 de febrero, sobre residuos de aparatos eléctricos y electrónicos. *«BOE» núm. 45, de 21 de febrero de 2015, páginas 14211 a 14312 (102 págs.)* 

Spain. Real Decreto 115/2017, de 17 de febrero, por el que se regula la comercialización y manipulación de gases fluorados y equipos basados en los mismos, así como la certificación de los profesionales que los utilizan y por el que se establecen los requisitos técnicos para las instalaciones que desarrollen actividades que emitan gases fluorados. *«BOE» núm. 42, de 18 de febrero de 2017, páginas 11096 a 11150 (55 págs.)* 

Catalonia. Decreto 217/1999, de 27 de julio, sobre la gestión de los vehículos fuera de uso. «*DOGC» núm. 2945 de 04 de Agosto de 1999*.

Catalonia. Decret Legislatiu 1/2009, de 21 de juliol, pel qual s'aprova el Text refós de la Llei reguladora dels residus. *«DOGC» núm. 5430 de 28 de Julio de 2009.*