Check for updates

Sex-specific early survival drives adult sex ratio bias in snowy plovers and impacts mating system and population growth

Luke J. Eberhart-Phillips^{a,1}, Clemens Küpper^{b,c,2}, Tom E. X. Miller^d, Medardo Cruz-López^e, Kathryn H. Maher^f, Natalie dos Remedios^g, Martin A. Stoffel^{a,h}, Joseph I. Hoffman^{a,2}, Oliver Krüger^{a,2}, and Tamás Székely^{f,i,2}

^aDepartment of Animal Behaviour, Bielefeld University, 33615 Bielefeld, Germany; ^bResearch Group Behavioural Genetics and Evolutionary Ecology, Max Planck Institute for Ornithology, 82319 Seewiesen, Germany; ^cInstitute of Zoology, University of Graz, 8010 Graz, Austria; ^dDepartment of BioSciences, Program in Ecology and Evolutionary Biology, Rice University, Houston, TX 77005; ^eCiencias del Mar y Limnología, Unidad Académica Mazatlán, Universidad Nacional Autónoma de México, Ciudad Universitaria, 04510 D.F., Mexico; ^fMilner Centre for Evolution, Department of Biology and Biochemistry, University of Bath, Bath BA2 7AY, United Kingdom; ^gDepartment of Animal and Plant Sciences, University of Sheffield, Sheffield S10 2TN, United Kingdom; ^hSchool of Natural Sciences and Psychology, Faculty of Science, John Moores University, Liverpool L3 3AF, United Kingdom; and ⁱState Key Laboratory of Biocontrol and College of Ecology and Evolution, Sun Yat-Sen University, Guangzhou 510275, China

Edited by John W. Terborgh, Duke University, Durham, NC, and approved May 15, 2017 (received for review December 8, 2016)

Adult sex ratio (ASR) is a central concept in population biology and a key factor in sexual selection, but why do most demographic models ignore sex biases? Vital rates often vary between the sexes and across life history, but their relative contributions to ASR variation remain poorly understood—an essential step to evaluate sex ratio theories in the wild and inform conservation. Here, we combine structured two-sex population models with individual-based mark-recapture data from an intensively monitored polygamous population of snowy plovers. We show that a strongly male-biased ASR (0.63) is primarily driven by sexspecific survival of juveniles rather than adults or dependent offspring. This finding provides empirical support for theories of unbiased sex allocation when sex differences in survival arise after the period of parental investment. Importantly, a conventional model ignoring sex biases significantly overestimated population viability. We suggest that sex-specific population models are essential to understand the population dynamics of sexual organisms: reproduction and population growth are most sensitive to perturbations in survival of the limiting sex. Overall, our study suggests that sex-biased early survival may contribute toward mating system evolution and population persistence, with implications for both sexual selection theory and biodiversity conservation.

ASR | Charadrius nivosus | mark-recapture | sex allocation | two-sex matrix model

S ex ratio variation in wild populations has important con-sequences for population dynamics and hence, biodiversity conservation (1). Because reproduction in sexual organisms involves both males and females, a shortage of either sex could compromise population viability (2). A reduction in the number of breeding females directly reduces birth rates and hence, population productivity (3), whereas an overabundance of males may increase violence and aggression, such that both male and female survival rates are reduced (4). Although a small number of males can potentially fertilize many mates, females in male-biased populations may need to compete for breeding opportunities with high-quality males, which can induce additional mortality (5). If males are in short supply, fathers also tend to reduce their parental investment, which could negatively impact offspring survival (6, 7). Additionally, a biased sex ratio in either direction will decrease effective population size, which has adverse consequences for genetic diversity (8). Therefore, depending on mating system, populations with biased sex ratios may be more vulnerable to extinction than unbiased populations (9).

Recent studies also suggest that the adult sex ratio (ASR; the proportion of the adult population that is male) impacts breeding strategies because the limiting sex has the advantage in mating and parental decisions (10–12). For example, malebiased avian populations tend to have polyandrous mating systems and male-biased parental provisioning (13). Although the theory linking ASR to breeding system is relatively new, there are already supporting studies: parental cooperation is associated with an unbiased ASR in birds (14), whereas ASR is a strong predictor of sex-specific sexual activity and divorce rates in humans (15, 16).

Despite the importance of ASR in population biology, biodiversity conservation, and breeding system evolution, the origins of ASR biases remain unclear. Biases in the ASR can emerge via a number of mutually nonexclusive demographic pathways (11, 17, 18). For instance, sex biases may occur at conception or birth (19), or the survival of male and female juveniles may differ to the extent that fewer of one sex reach adulthood (20). Furthermore, sex differences in adult survival or maturation rates could create a shortage of the sex that has higher mortality (4) or slower maturation (18), and if emigration is not compensated

Significance

Sex biases are widespread in nature and represent a fundamental component of sexual selection and population biology—but at which point in life history do these biases emerge? We report a detailed individual-based demographic analysis of an intensively studied wild bird population to evaluate origins of sex biases and their consequences on mating strategies and population dynamics. We document a strongly male-biased adult sex ratio, which is consistent with behavioral observations of female-biased polygamy. Notably, sexbiased juvenile rather than adult survival contributed most to the adult sex ratio. Sex biases also strongly influenced population viability, which was significantly overestimated when sex ratio and mating system were ignored. Our study, therefore, has implications for both sexual selection theory and biodiversity conservation.

The authors declare no conflict of interest.

²C.K., J.I.H., O.K., and T.S. contributed equally to this work.

Author contributions: L.J.E.-P., C.K., J.I.H., O.K., and T.S. designed research; L.J.E.-P., C.K., M.C.-L., K.H.M., and N.d.R. performed research; L.J.E.-P. contributed new reagents/ analytic tools; L.J.E.-P., T.E.X.M., and M.A.S. analyzed data; and L.J.E.-P., J.I.H., and T.S. wrote the paper.

This article is a PNAS Direct Submission

Freely available online through the PNAS open access option.

¹To whom correspondence should be addressed. Email: luke.eberhart@gmail.com.

This article contains supporting information online at www.pnas.org/lookup/suppl/doi:10. 1073/pnas.1620043114/-/DCSupplemental.

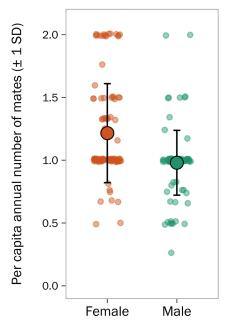


Fig. 1. Sex bias in mating system illustrated as the per capita annual number of mates acquired by male and female snowy plovers (Mann–Whitney–Wilcoxon test: W = 3,264, P < 0.001).

for by immigration, sex differences in dispersal behavior could create local biases in ASR (21).

A number of studies of wild vertebrate populations have evaluated the independent contributions of the above pathways to ASR bias (22–24). However, to fully understand ASR bias requires these components to be modeled simultaneously to quantify their relative contributions. In practice, large empirical datasets from natural populations incorporating stage- and sexspecific vital rates are uncommon (25–27). Furthermore, males and females often have different behaviors or ecological niches (28), which can make one or the other easier to detect (9, 11). Fortunately, these sources of sampling bias can be accounted for using mark–recapture methods (29).

Here, we investigate the demographic origins of ASR bias in a polygamous bird using 7 years of individual-based sex- and stagespecific life history data. Polygamous species have a special significance in sex ratio studies because they are predicted to be at higher risk of extinction (1, 30). We studied a small groundnesting shorebird, the snowy plover [Charadrius nivosus (31)], which is endangered in parts of its Nearctic range and has a sequentially polygamous mating system (32, 33). Using a two-sex matrix model, we show that the ASR of this species is substantially more male-biased than previously reported (34). Sex differences in chick and juvenile survival contribute most to ASR bias, suggesting that ASR variation is particularly susceptible to factors that influence early life history stages. Furthermore, we show that population growth is most sensitive to adult female survival under a male-biased ASR, signifying that sex-specific early survival can affect population viability via ASR variation. Importantly, our study suggests that sex-biased survival in early life has ramifications for mating system variation and knock-on effects for population growth.

Results

We conducted this study at Bahía de Ceuta, a subtropical lagoon on the coastal plain in northwestern Mexico $(23^{\circ}54' \text{ N}, 106^{\circ}57' \text{ W})$. Between 2006 and 2012, we uniquely marked and monitored 1,259 individuals (436 females and 390 males initially marked as chicks and 221 females and 212 males ini-

tially marked as adults). Although our marking methods were limited to breeding adults and chicks, we detected no sex difference in the proportion of this marked population that was nonbreeding (paired t test: t = 0.429, df = 4, P = 0.69) (Fig. S1). Therefore, this marked subset of the population represents a broadly representative sample from which to draw inferences about the dynamics of the population at large and elucidate the contributions of sex- and stage-specific survival toward ASR bias.

Mating System. To understand the ASR in the context of mating system, we quantified sex-specific mating strategies of snowy plovers at our study site. Although both sexes can be polygamous, female snowy plovers desert broods to seek serial mates, leaving males to provide parental care alone (33). Thus, we expected that females would acquire, on average, a greater number of mates per year than males. Based on behavioral observations of 456 families with known identities of both parents, female-biased polygamy is precisely what we found (Fig. 1) (Mann-Whitney-Wilcoxon test: W = 3,264, $P \le 0.001$). As such, the mating system index in the mating function (Eq. 4) was polyandrous (h = 0.82).

Sex-Biased Survival and ASR Bias. We estimated stage- and sexspecific survival rates using mark-recapture analysis to control for imperfect detection in the field. Mark-recapture modeling revealed sex differences in encounter probability for juveniles and adults that would confound simple estimates of survival and ASR based solely on return rates or uncorrected counts of males and females (Table 1). Apparent survival was strongly male-biased across all life history stages, with male survival being 11.5% higher than female survival at the chick stage, 51% higher for juveniles, and 0.5% higher at the adult stage (Fig. 2*A*). Hatching sex ratio was slightly female-biased but did not significantly deviate from parity [average $\rho = 0.486$ (95% CI = 0.435– 0.536), P = 0.588, n = 340 hatchlings from 116 full broods]. Overall, our model indicated a strongly male-biased ASR [mean = 0.632 (95% CI = 0.460–0.785)] (Fig. 2*B*).

Contributions to Male-Biased ASR. To elucidate the stage-specific contributions of sex differences in survival to ASR bias, we conducted a life table response experiment (LTRE), which revealed that all vital rates contributed in the same direction (i.e., malebiased) but differed in magnitude. A sex difference in juvenile survival made the largest overall contribution to ASR bias (Fig. 2C). Specifically, the contribution of sex-biased juvenile survival toward ASR was 3.3 times higher than sex-biased chick survival and 17.6 times higher than sex-biased adult survival. Hatching sex ratio and mating system made negligible contributions (Fig. 2C).

 Table 1. Summary statistics of sex- and stage-specific estimates of the snowy plover population

Sex and stage	N	φ	p
Female			
Chick	416	0.48 (0.41–0.55)	0.56 (0.53–0.58)
Juvenile	234	0.15 (0.11–0.19)	0.48 (0.34–0.62)
Adult	221	0.68 (0.62–0.74)	0.52 (0.40–0.65)
Male			
Chick	372	0.53 (0.47–0.60)	0.55 (0.53–0.58)
Juvenile	243	0.22 (0.18–0.27)	0.66 (0.48–0.74)
Adult	212	0.69 (0.63–0.74)	0.66 (0.54–0.77)

N indicates the number of individual encounter histories used for mark– recapture modeling, ϕ is apparent survival, and *p* is encounter probability. Estimates are shown as the medians and 95% confidence intervals of each bootstrapped distribution. ϕ and *p* are expressed as daily rates in the case of chicks, and annual rates for juveniles and adults.

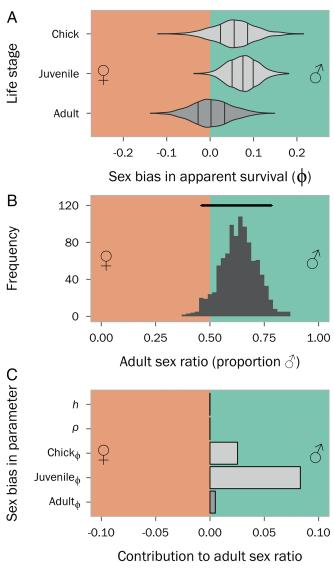


Fig. 2. (*A*) Bootstrap distributions of sex-biased apparent survival (i.e., difference between males and females). Vertical lines indicate medians and interquartile ranges, and shades of gray correspond to first-year (light gray) or adult (dark gray) parameters shown in Fig. 6. (*B*) Bootstrap distribution of the derived ASR. The horizontal bar indicates the 95% confidence interval of the ASR estimate based on 1,000 iterations [mean ASR = 0.632 (95% CI: 0.460–0.785)]. (C) Relative contributions of model components to ASR in our LTRE comparing the empirically derived sex-specific model with a theoretical model with no sex bias (notation: *h* = mating system index, *ρ* = hatching sex ratio, ϕ = apparent survival). ASR is expressed as the proportion of the adult population that is male; thus, changes in female-biased parameters have a negative effect on ASR, and hence, their LTRE statistics are negative.

Consequences of ASR Bias and Polygamy on Population Viability. Biased ASR and polygamy create conditions whereby reduced survival of the limiting sex can compromise population viability, which has important implications for conservation. Our perturbation analysis showed that population growth was most sensitive to adult survival under all hypothetical scenarios of ASR and mating system (Fig. 3). Adult female survival elasticities were highest under scenarios of male-biased ASR. As expected, there was no sex-specific sensitivity of vital rates under an unbiased ASR and monogamous mating system. However, elasticity was highest for adult males under an unbiased ASR and polyandry. To elucidate the conservation consequences of disregarding sex biases, we compared the predictive accuracy of a detailed two-sex model incorporating polygamy with a conventional one-sex model. Over the 7-year study period, average population growth was below replacement ($\lambda = 0.859 \pm 0.28$ SD) (Fig. 4). This observed rate of decline was captured by the uncertainty distribution of the two-sex model [$\lambda = 0.849$ (95% CI: 0.802–0.897)] (Fig. 4). In contrast, the one-sex version of the model exhibited greater uncertainty and significantly overestimated population growth [$\lambda = 0.947$ (95% CI: 0.883–1.01)] (Fig. 4).

Discussion

We present a comprehensive demographic model based on detailed individual-based life history data from an intensively monitored bird population. By incorporating sex-specific feedbacks between survival and frequency-dependent reproduction,

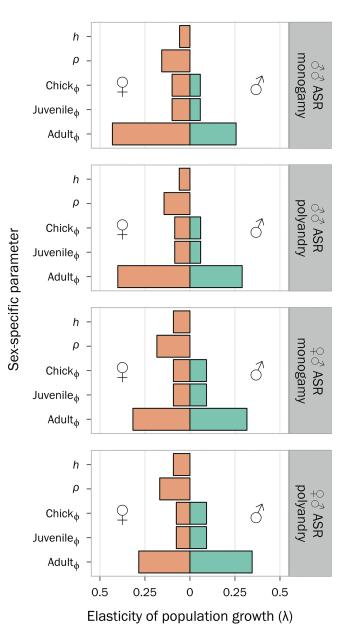


Fig. 3. Sex-specific sensitivity analysis of population growth (λ) under four scenarios of ASR and mating system: h = mating system index, ρ = hatching sex ratio, and ϕ = apparent survival.

POPULATION BIOLOGY

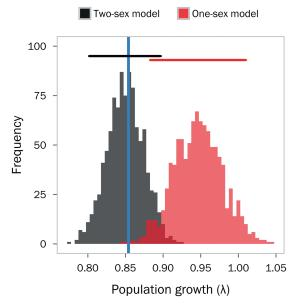


Fig. 4. Distributions of deterministic population growth under a twosex frequency-dependent matrix model (black) and a conventional one-sex matrix model (red) compared with the observed average annual population growth over the 7-year study period (blue vertical line). Horizontal bars above each distribution represent the 95% confidence intervals of the bootstrap simulation for each model.

our model predicted a strongly male-biased ASR. This result was complemented by our behavioral observations of a polyandrous mating system. Therefore, our findings build on recent empirical and theoretical studies linking ASR to the evolutionary origins and consequences of mating system variation (10– 12) and also provide insights into the sex- and stage-specific demographic components that contribute to ASR bias. Males had consistently higher apparent survival than females across all life stages, but a sex difference in the apparent survival of juveniles had the largest impact on ASR bias. Furthermore, population growth was most sensitive to perturbations in adult female survival under the male-biased ASR. Taken together, our results uncover the demographic pathways linking individuallevel variation in survival and sex roles to population-level dynamics.

Obtaining reliable survival estimates from natural populations is challenging because of sex differences in behavior and life history. Our study addressed this uncertainty through mark– recapture models and bootstrapping. A central assumption of our model is that our marked subset of the population is representative of the entire population. This assumption is appropriate given that we marked the vast majority of chicks and breeding adults in the population. Furthermore, we did not find a sex difference in the proportion of breeders vs. nonbreeders (Fig. S1), indicating that our ASR estimate is not confounded by an excess number of unmarked nonbreeding females.

Females had higher rates of polygamy than males, which is in line with most published records from other snowy plover populations (32, 35). This female-biased mating system complemented a strongly male-biased ASR (0.63). ASR in this species has previously been reported to be less extreme (34) than found here, although the previous study was unable to incorporate sex-specific chick and juvenile survival, which made the greatest contributions to the ASR bias in this population (this study) and others (36). ASR bias is a widespread phenomenon in wild vertebrate populations, with mammals typically being femalebiased (mean ASR = 0.37 ± 0.15 SD) and birds typically being male-biased (mean ASR = 0.55 ± 0.09 SD) (37). Our ASR estimate for snowy plovers, therefore, is within the natural variation observed in other avian taxa (9).

Importance of Early Sex-Specific Demographic Processes. Several hypotheses can be put forward to explain the observed pattern of male-biased early survival. Focusing first on the chicks, male hatchlings are significantly larger than their sisters in this population (38), potentially providing males with an advantage during early development. Another mutually nonexclusive possibility is that male chicks could achieve faster growth rates, which has been observed in Kentish plovers Charadrius alexandrinus (38), for example, either by virtue of sex-specific parental care (39) or as a consequence of sex-specific immunocompetence (40). Alternatively, predation could act sex-specifically, although male and female chicks do not differ appreciably in appearance and behavior, and we did not detect a sex difference in encounter rates (Fig. S2). Lastly, the sexes might differ in premature investment in sexual traits (41), although this seems unlikely: sexual ornamentation is moderate, and body size differences at maturity are small (31) (about 4%).

The sex bias during the juvenile stage made the largest contribution to the ASR bias. This finding corroborates the results of earlier avian studies showing that sex-specific first-year survival may lead to an ASR bias (25, 36). Our study goes further than previous works by decomposing the contributions from the firstyear stage into chick and juvenile contributions. Juvenile survival contributed most toward ASR bias, probably because these naïve individuals face multiple challenges during the transition from parental independence to sexual maturity, potentially including predation, harsh winter climates, and food shortages, all of which could disproportionately affect either sex. For example, in sexually sized dimorphic species, including red deer Cervus elaphus and great bustards Otis tarda, male young are less able to cope with severe winter weather (42) and food shortage (43), probably owing to the metabolic demands of large body size. In snowy plovers, such a mechanism is unlikely given the moderate size differences between males and females (31).

Another possibility is that sex-biased dispersal behavior could contribute toward sex differences in apparent juvenile survival because natal dispersal is typically female-biased in birds (44), with snowy plovers being no exception (45, 46). However, dispersal and survival are not necessarily independent phenomena because dispersal often entails survival costs, such as increased predation risk and unfamiliarity of novel environments (47). Moreover, chicks are unable to disperse beyond the breeding site, and therefore, their survival estimate approximated true survival and thus, implies a role of intrinsic sex differences in early survival. In addition, over the 7 years of this study, few adults were resighted in adjacent populations, and these sightings are unbiased with respect to sex. Finally, an independent study of snowy plovers in Monterey Bay, California found that survival was malebiased, even after accounting for sex-specific dispersal (34).

Negligible Effect of Sex Allocation. The hatching sex ratio, based on 340 hatchlings, was unbiased and served as a proxy for the secondary sex ratio. Despite popular interest in sex allocation theory (48, 49), relatively few studies have convincingly shown offspring sex ratio biases in wild populations (50). Düsing (51), Fisher (52), and others (53–55) reasoned that, if sex biases in survival emerged after the period of parental investment, sex allocation should not deviate from parity. This proposition is precisely what we found, with ASR being strongly influenced by the sexbiased survival of independent juveniles rather than deviations in the hatching sex ratio (Fig. 2). Furthermore, although the sexbiased survival of dependent chicks provide a noteworthy contribution to ASR bias (Fig. 2), fathers provide uniparental care of chicks in this species, and therefore, the period of maternal investment typically ends at hatching. Given this parental care

Eberhart-Phillips et al.

system, our result further confirms theoretical expectations of an unbiased hatching sex ratio.

Evolutionary Feedbacks Between ASR and Mating System. Mating systems are influenced by the availability of mates (11). A biased ASR creates conditions whereby one sex is in limited supply, thus forcing the other sex to compete for access to mates (7, 10). In shorebirds, ASR is a strong predictor of mating and parental strategies (13), with the limiting sex tending to have greater mating opportunities and reduced parental investment. These sex differences in the costs and benefits of parental care may facilitate polygamy (6).

However, the relationship between sex ratio and mating system represents a causality dilemma because of the positive feedback that polygamous mating systems impose on ASR bias and vice versa (56). On the one hand, polygamy entails sex-specific costs caused by sexual selection that could drive the ASR bias, whereas on the other hand, ASR bias creates uneven mating opportunities and thus, facilitates polygamy. We show that sex biases originate before maturity (Fig. 5i) and are, therefore, likely influenced by natural selection. For example, genotype-sex interactions could impact chick survival during development (57) rather than during adulthood, when sexual selection is expected to have a strong impact on survival. Consequently, ASR bias seems to drive the mating system rather than vice versa (Fig. 5ii). We cannot discount the possibility that sexual selection contributes toward sex biases in early survival [for instance, via differential early investment in secondary sexual traits (41)]. However, this explanation seems unlikely because sexual dimorphism in plovers is negligible, and if anything, males are more ornamented than females (31, 58).

Consequences of Mating System and ASR on Population Growth. In vertebrates, adult survival is often the most important parameter influencing population growth because adults have the great-

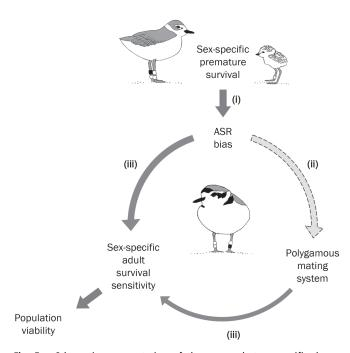


Fig. 5. Schematic representation of the sex- and stage-specific demographic feedbacks between ASR, mating system, and population viability. In our study system, ASR bias (*i*) is driven by sex-specific survival of early life history stages and (*ii*) likely facilitates a polygamous mating system. (*iii*) Both ASR bias and polygamy contribute to sex-specific elasticities of population growth, with ASR having the strongest effect as illustrated by arrow width. specific because of ASR bias and polygamy. Under a malebiased ASR, adult female survival had the highest elasticity to population growth, meaning that a small perturbation to adult female survival has a larger effect on population growth than an equivalent perturbation in all other parameters. Attempting to dissect the effects of ASR and mating system, we found that sex-specific elasticities of adults were greatest under scenarios of male-biased ASR compared with scenarios of polyandry (Fig. 5iii). Conversely, in scenarios of unbiased ASR, both sexes had the same elasticities for all parameters under monogamy, but under polyandry, adult male survival had the highest elasticity. These contrasts highlight the reproductive constraints imposed on populations with a biased ASR. When ASR is male-biased, polyandrous mating strategies optimize individual fecundity and thus, maximize population growth (1). However, reproduction is dependent on the availability of gametes, and thus, a population with female-biased ASR and a polygynous mating system may not be limited in the same way because a single male can produce many more gametes than a single female and hence, father more offspring. Therefore, similar studies of polygynous populations are needed to critically test the predictions of mating system, ASR, and population growth.

est reproductive potential (59). This phenomenon was the case

in our population, but the effect of adult survival was sex-

Implications of Two- Versus One-Sex Modeling for Biodiversity Conservation. Modeling population trajectories is an important tool for conservation and management (60). Sex biases could potentially play an important role in population dynamics, particularly for polygamous species, but sex-structured models remain uncommon. Here, we compare a conventional one-sex model with a twosex model incorporating frequency-dependent reproduction and sex-specific survival. We show that our two-sex model provides a better fit to the observed data than a one-sex model. Moreover, although both models indicate negative population trajectories, the one-sex model substantially underestimates the rate of population decline and exhibits greater uncertainty. This finding has important conservation implications, especially for sex-biased populations of threatened or endangered species, where failing to incorporate sex-specific vital rates could lead to erroneous conclusions and overestimated population viability.

Conclusions. With the rise of conservation-based monitoring of individually marked populations (61), a wealth of demographic data presents new scientific horizons for ecologists and evolutionary biologists interested in sex-specific modeling. By combining extensive individual-based sex- and stage-specific vital rates and structured population models, we show that a male-biased ASR in a natural population is driven by male-biased survival of early life history stages (Fig. 5i). Our results indicate that ASR likely drives the mating system (Fig. 5ii), although additional experimental and/or comparative studies are needed to establish the causal link. Both ASR and mating system facilitate sex-specific sensitivities to population growth (Fig. 5iii), with ASR having the strongest effect. Male-biased survival in snowy plovers is consistent with recent comparative studies (56, 62) suggesting that many bird species may exhibit male-biased ASR (9, 37). Thus, our study makes an important contribution to understanding a widespread phenomenon in natural populations and highlights that ASR variation likely acts as an important catalyst of mating system dynamics and population viability.

Materials and Methods

Field and Laboratory Methods. Fieldwork permits (01717/10, 01367/11, 02898/12) were granted by the Secretaría de Medio Ambiente y Recursos Naturales (SEMARNAT) to M.C.-L. and C.K. Our study was performed in accordance with the approved guidelines outlined by SEMARNAT. Over the 7-year study period, we collected mark–recapture and individual

reproductive success data during daily surveys of the study site over the breeding season that typically spanned from mid-April to mid-July. Plover chicks were captured by hand and adults were captured using funnel traps on broods or nests (63). We assigned adults a unique combination of three color rings and an alpha-numeric metal ring, allowing the use of both captures and noninvasive resightings to estimate survival. Regular brood resightings combined with regular recaptures aided analyses of daily survival for chicks. Given our intensive nest search and capture efforts, we are confident that we ringed the vast majority of chicks (>95%) and breeding adults (>85%) in the local population. Nests and broods were frequently monitored every 2–7 days to assess daily survival and identify tending parents. During captures, \sim 25–50 μ L of blood was sampled from the metatarsal vein of chicks and the brachial vein of adults for molecular sex typing with the 2-002B marker (64) and verification with the Calex-31 marker located on the W chromosome (65). For our PCR conditions see ref. 38.

Quantifying Mating System. We evaluated the mating system of the population using a dataset that only included individuals for which we (*i*) were confident of the identity of their mates and (*ii*) had observed them in at least two reproductive attempts that were either within the same season or in different seasons. Sex differences in the per capita number of annual mates were evaluated using a nonparametric Mann–Whitney–Wilcoxon test.

Estimation of Sex- and Stage-Specific Survival. Our structured population model considered sex-specific survival across three key stage classes in avian life history: chicks, juveniles, and adults (Fig. 6). The chick stage was defined as the 25-day period between hatching and fledging, during which off-spring are dependent on parental care (66). The juvenile stage was defined as the 1-year transition period spanning from fledging to recruitment into the adult population. The adult stage represented a stasis stage in which individuals were annually retained in the population.

We used mark-recapture models to account for sex, stage, and temporal variation in encounter (*p*) and apparent survival (ϕ) probabilities because they allow for imperfect detection of marked individuals during surveys and the inclusion of individuals with unknown fates (29). We use the term "apparent survival," because true mortality cannot be disentangled from permanent emigration in this framework (29). Furthermore, only a few nearby populations are regularly monitored, and we have limited evidence that marked individuals disperse. *SI Materials and Methods* has additional details of our survival analysis.

Matrix Model Structure. We built a two-sex postbreeding matrix model for the population that incorporated all three stages of plover life history into two annual transitions denoting first-years and adults (Fig. 6). Transitions of projection matrices are required to have equal temporal durations (67), and thus, the chick stage (25 days) was combined with the juvenile stage (~11 months) as lower-level matrix elements to describe the transition of premature individuals to adulthood (Fig. 6). The projection of the matrix for one annual time step (t) is given by

$$n(t + 1) = Mn(t),$$
 [1]

where n is a 4×1 vector of the population distributed across the two life stages and two sexes:

$$\mathbf{n} = \begin{bmatrix} \varphi_{1st year} \\ \varphi_{Adult} \\ \sigma^{n}_{1st year} \\ \sigma^{n}_{Adult} \end{bmatrix}, \qquad [2]$$

and **M** is expressed as a 4×4 matrix:

$$\mathbf{M} = \begin{bmatrix} 0 & R_{\varphi}(1-\rho) & 0 & R_{\sigma}(1-\rho) \\ \Phi_{\varphi c} \Phi_{\varphi J} & \Phi_{\varphi A} & 0 & 0 \\ 0 & R_{\varphi}(\rho) & 0 & R_{\sigma}(\rho) \\ 0 & 0 & \Phi_{\sigma c} \Phi_{\sigma J} & \Phi_{\sigma A} \end{bmatrix},$$
[3]

where transition probabilities (ϕ) between life stages are the survival of chicks (*C*), juveniles (*J*), and adults (*A*) for females (φ) and males (σ). The hatching sex ratio (ρ) describes the probability of hatchlings being either male (i.e., ρ) or female (i.e., $1 - \rho$). Per capita reproduction of females (R_{φ}) and males (R_{σ}) is expressed through sex-specific mating functions used to link the sexes and produce progeny for the following time step of the model given the relative abundances of each sex (67). Here, we use the harmonic

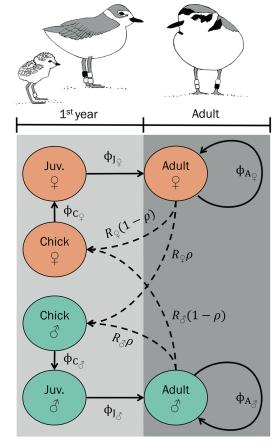


Fig. 6. Snowy plover lifecycle flow diagram illustrating sex-specific survival (ϕ) among three life stages (chick = *C*, juvenile = *J*, and adult = *A*) and the link between the sexes via the frequency-dependent mating function (*R*) (Eq. 4). The hatching sex ratio (ρ , proportion of male hatchlings) serves as a proxy for the primary sex ratio and allocates progeny to the male or female chick stage. Lower-level parameters (i.e., chick and juvenile survival) constitute the transition of first-year individuals (illustrated in light gray).

mean mating function, which accounts for sex-specific frequency dependence (68):

$$R_{\varphi} = \frac{kn_{\varphi}}{n_{\sigma} + n_{\varphi}h^{-1}}$$
$$R_{\sigma} = \frac{kn_{\sigma}}{n_{\sigma} + n_{\varphi}h^{-1}},$$
[4]

where k is the modal clutch size (three in the case of snowy plovers), h is an index of the mating system (h > 1 signifies polygyny, h = 1 signifies monogamy, and h < 1 signifies polyandry), and n_{φ} and n_{σ} are the densities of adult females and males, respectively, in each time step of the model. In accordance with the predominantly polyandrous mating system, h was defined as the inverse of the average annual number of mates per female:

$$h = \frac{1}{\frac{1}{N_{\varphi}} \sum_{i=1}^{N_{\varphi}} \frac{m_i}{b_i}}$$
[5]

where N_{φ} is the number of breeding females in the marked population, *b* is the total number of years female *i* was seen breeding, and *m* is the total number of mating partners female *i* had over *b* years. To account for potential sex biases arising before the chick stage (i.e., sex allocation), we evaluated if the hatching sex ratio deviated significantly from parity (*SI Materials and Methods* has details).

Estimation of the ASR. We estimated ASR from the stable stage distribution (*w*) of the two-sex matrix model:

$$ASR = \frac{w_{\partial A}}{w_{\partial A} + w_{QA}},$$
[6]

POPULATION BIOLOGY where $w_{\sigma A}$ and $w_{\varphi A}$ give the proportions of the population composed of adult males and females, respectively, at equilibrium. To evaluate uncertainty in our estimate of ASR caused by sampling and process variation in our survival parameters, we implemented a bootstrapping procedure that resampled our mark-recapture data (*SI Materials and Methods* has details).

Life Table Response Experiment of ASR Contributions. Perturbation analyses provide important information about the relative effect that each component of a matrix model has on the population-level response (in our case, ASR). To assess how influential a sex bias in parameters associated with each of the three life stages was on ASR dynamics, we used an LTRE. An LTRE decomposes the difference in response between two or more "treatments" by weighting the difference in parameter values by the parameter's contribution to the response (i.e., its sensitivity) and summing over all parameters (67). Here, we compared the observed scenario (**M**) with a hypothetical scenario (**M**₀), whereby all female survival rates were set equal to the male rates and the hatching sex ratio was unbiased (i.e., $\rho = 0.5$). Thus, our LTRE identifies the drivers of ASR bias by decomposing the difference between the ASR predicted by our model and an unbiased ASR (25).

The contributions (C) of lower-level demographic parameters (θ) were calculated following Veran and Beissinger (25)

 $\mathsf{C}(\theta) = (\theta_{\sigma} - \theta_{\varphi}) \times \frac{\partial \mathsf{ASR}}{\partial \theta}, \qquad \qquad \textbf{[7]}$

where $\partial ASR/\partial \theta$ is the sensitivity of ASR to perturbations in the demographic rate θ in matrix **M'**, which is a reference matrix "midway" between the two scenarios (67):

$$\mathbf{M'} = \frac{\mathbf{M} + \mathbf{M_0}}{2}.$$
 [8]

The two-sex mating function makes our model nonlinear in the sense that the projection matrix and specifically, the fertility elements (Eq. 4) depend on sex-specific population structure. Perturbation analyses must, therefore, accommodate the indirect effects of parameter perturbations on population growth via their effects on population structure. To estimate the sensitivities of the vital rate parameters to ASR, we used numerical methods that independently perturbed each parameter of the matrix, simulated the model through 1,000 time steps, and calculated ASR at equilibrium. These computations produced parameter-specific splines, from which $\partial ASR / \partial \theta$ could be derived. Our approach appropriately accounts for the nonlinear feedbacks between vital rates and population structure, although it does not isolate the contribution of this feedback (26, 69).

Population Growth Consequences to ASR Bias and a Polygamous Mating System. Biased ASR and polygamous mating systems can restrict the reproductive potential of a population because of a scarcity of the limiting sex (70). Thus, population viability can be indirectly affected by ASR and mating system via the sex-specific effects that vital rates have on population growth under a biased ASR, a polygamous mating system, or both (71). To investigate the relative influence that a biased ASR or a polygamous mating system has on population growth, we conducted a sensitivity analysis of all sex-specific parameters using four scenarios of the two-sex model: (i) polyandrous and male-biased ASR (i.e., the observed scenario), (ii) polyandrous and unbiased ASR, (iii) monogamous and male-biased ASR, and (iv) monogamous and unbiased ASR. In polyandrous scenarios, h was set to the value from field observations, whereas in monogamous scenarios, h = 1. In scenarios of unbiased ASR, male survival rates were assigned to both sexes (i.e., M_0 above), whereas the original sex-specific structure was retained in male-biased scenarios.

- 1. Bessa-Gomes C, Legendre S, Clobert J (2004) Allee effects, mating systems and the extinction risk in populations with two sexes. *Ecol Lett* 7:802–812.
- Engen S, Lande R, Sæther BE (2003) Demographic stochasticity and Allee effects in populations with two sexes. *Ecology* 84:2378–2386.
- Hesketh T, Lu L, Xing ZW (2005) The effect of China's one-child family policy after 25 years. N Engl J Med 353:1171–1176.
- LeGalliard JF, Fitze PS, Ferrière R, Clobert J (2005) Sex ratio bias, male aggression, and population collapse in lizards. Proc Natl Acad Sci USA 102:18231–18236.
- 5. Kleindorfer S, Wasser SK (2004) Infant handling and mortality in yellow baboons (Papio cynocephalus). Behav Ecol Sociobiol 56:328–337.
- McNamara JM, Székely T, Webb JN, Houston AI (2000) A dynamic game-theoretic model of parental care. J Theor Biol 205:605–623.
- Kokko H, Jennions M (2008) Parental investment, sexual selection and sex ratios. J Evol Biol 21:919–948.
- Telschow A, Engelstädter J, Yamamura N, Hammerstein P, Hurst GDD (2006) Asymmetric gene flow and constraints on adaptation caused by sex ratio distorters. J Theor Biol 19:869–878.

Under each scenario, sensitivities of λ to perturbations in each parameter (θ) were estimated numerically as described above. Sensitivities were rescaled into elasticities (e), which describe the proportional response of λ to a proportional perturbation of a demographic parameter (67). This way, the sensitivity of parameters becomes directly comparable. Elasticities were calculated as

$$\mathbf{e}(\boldsymbol{\theta}) = \frac{\boldsymbol{\theta}}{\lambda} \times \frac{\partial \lambda}{\partial \boldsymbol{\theta}},$$
 [9]

where $\partial \lambda / \partial \theta$ is the sensitivity of λ to perturbations in parameter θ .

Comparison of Two- Versus One-Sex Models. Two-sex population models are rarely used in conservation biology because of the detailed data required to correctly parameterize them (70). As such, vital rates are typically estimated for only one sex or generalized across both sexes. However, in polygamous species, reproductive success varies according to the relative abundances of mates (71), which is dictated by ASR and sex-specific survival. Therefore, ignoring sex-specific vital rates in polygamous species could misinform conservationists and wildlife management of population viability.

To explore how population growth varies under a two-sex model and a conventional one-sex model, we compared deterministic population growth of the two-sex model (M) with that of a one-sex model in which rates were averaged over both sexes (A):

$$\mathbf{A} = \begin{bmatrix} \mathbf{0} & F \\ \phi_{\mathsf{C}} \phi_{\mathsf{J}} & \phi_{\mathsf{A}} \end{bmatrix},$$
 [10]

where F is the average annual per capita fecundity of females (expressed as hatchlings), and φ is the sex-averaged survival of chicks (C), juveniles (J), and adults (A). Deterministic growth (λ) was calculated as the dominant eigenvalue of A and the asymptotic value of $\sum n_t / \sum n_{t-1}$ for M. To acknowledge uncertainty, we used the bootstrapped survival analysis described above by estimating the λ of each iteration under the structure of A or M. We contrasted the central tendency and spread of these distributions to one another and the arithmetic average λ of the actual population trend over the 7-year study period.

All of our modeling and statistical analyses were conducted using R version "You Stupid Darkness" (72), with significance testing evaluated at $\alpha = 0.05$. We provide all computer code and documentation as a PDF file written in Rmarkdown together with all of the raw datasets needed to reproduce our modeling and analyses (Dataset S1).

ACKNOWLEDGMENTS. Original plover illustrations were provided by A. Patrick. We thank S. Beissinger, D. Catlin, M. Galipaud, M. Jennions, P. Korsten, J. Laake, A. Potiek, A. Shah, and two anonymous reviewers for helpful guidance and constructive comments. We also thank L. Lozano-Angulo and M. A. Serrano-Meneses for logistical support. Financial support of this study was provided by a Deutsche Forschungsgemeinschaft doctoral fellowship awarded to L.J.E.-P. and supervised by J.I.H., O.K., and T.S. (KR 2089/9-1). We thank Sonoran Joint Venture, Tracy Aviary Conservation Fund, and CONACyT (Consejo Nacional de Ciencia y Tecnología) Convocatoria de Investigación Científica Básica 2010 Grant 157570 for funding fieldwork. K.H.M. was supported by Natural Environment Research Council (NERC) Great Western Four+ Studentship NE/L002434/1. Molecular sexing was provided by the NERC Molecular Genetic Facility at Sheffield (Grants NBAF547, NBAF933, and NBAF441). T.S. was supported by Hungarian Science Foundation Grant NKFIH-K 116310 and is a fellow at the Advanced Institute of Berlin.

- 9. Donald PF (2007) Adult sex ratios in wild bird populations. *Ibis (Lond 1859)* 149: 671–692.
- Jennions M, Kokko H (2010) Sexual selection. Evolutionary Behavioural Ecology, eds Westneat DF, Fox CW (Oxford Univ Press, Oxford, UK), pp 343–364.
- Székely T, Weissing FJ, Komdeur J (2014) Adult sex ratio variation: Implications for breeding system evolution. J Theor Biol 27:1500–1512.
- Fromhage L, Jennions MD (2016) Coevolution of parental investment and sexually selected traits drives sex-role divergence. Nat Commun 7:12517.
- Liker A, Freckleton RP, Székely T (2013) The evolution of sex roles in birds is related to adult sex ratio. Nat Commun 4:1587.
- Remeš V, Freckleton RP, Tökölyi J, Liker A, Székely T (2015) The evolution of parental cooperation in birds. *Proc Natl Acad Sci USA* 112:13603– 13608.
- Svarer M (2007) Working late: Do workplace sex ratios affect partnership formation and dissolution? J Hum Resour 42:582–595.
- 16. Schacht R, Mulder MB (2015) Sex ratio effects on reproductive strategies in humans. *R Soc Open Sci* 2:140402.

POPULATION BIOLOGY

- Wilson EO (1975) Sociobiology: The New Synthesis (Harvard Univ Press, Cambridge, MA).
- Lovich JE, Gibbons JW (1990) Age at maturity influences adult sex ratio in the turtle Malaclemys terrapin. Oikos 59:126–134.
- 19. Komdeur J, Daan S, Tinbergen J, Mateman C (1997) Extreme adaptive modification in sex ratio of the Seychelles warbler's eggs. *Nature* 385:522–525.
- 20. Bordier C, et al. (2014) Inter-annual variability of fledgling sex ratio in king penguins. *PLoS One* 9:e114052.
- Miller TEX, Shaw AK, Inouye BD, Neubert MG (2011) Sex-biased dispersal and the speed of two-sex invasions. Am Nat 177:549–561.
- Girondot M, Pieau C (1993) Effects of sexual differences of age at maturity and survival on population sex ratio. *Evol Ecol* 7:645–650.
- Heinsohn R, Legge S, Barry S (1997) Extreme bias in sex allocation in *Eclectus* parrots. Proc R Soc Lond B Biol Sci 264:1325–1329.
- 24. Alho JS, Herczeg G, Merilä J (2008) Female-biased sex ratios in subarctic common frogs. J Zool 275:57–63.
- Veran S, Beissinger SR (2009) Demographic origins of skewed operational and adult sex ratios: Perturbation analyses of two-sex models. *Ecol Lett* 12:129–143.
- Jenouvrier S, Caswell H, Barbraud C, Weimerskirch H (2010) Mating behavior, population growth, and the operational sex ratio: A periodic two-sex model approach. Am Nat 175:739–752.
- Arendt JD, Reznick DN, López Sepulcre A (2014) Replicated origin of female-biased adult sex ratio in introduced populations of the Trinidadian guppy (*Poecilia reticulata*). Evolution 68:2343–2356.
- Bolnick DI, et al. (2003) The ecology of individuals: Incidence and implications of individual specialization. Am Nat 161:1–28.
- Lebreton JD, Burnham KP, Clobert J, Anderson DR (1992) Modeling survival and testing biological hypotheses using marked animals: A unified approach with case studies. *Ecol Monogr* 62:67–118.
- 30. Lee AM, Sæther BE, Engen S (2011) Demographic stochasticity, allee effects, and extinction: The influence of mating system and sex ratio. *Am Nat* 177:301–313.
- Küpper C, et al. (2009) Kentish versus snowy plover: Phenotypic and genetic analyses of *Charadrius alexandrinus* reveal divergence of Eurasian and American subspecies. *Auk* 126:839–852.
- Warriner JS, Warriner JC, Page GW, Stenzel LE (1986) Mating system and reproductive success of a small population of polygamous snowy plovers. *Wilson Bull* 98:15–37.
- Page GW, Stenzel LE, Warriner JS, Warriner JC, Paton PW (2009) Snowy plover (Charadrius alexandrinus). The Birds of North America, ed Rodewald PG (Cornell Lab of Ornithology, Ithaca, NY).
- Stenzel LE, et al. (2011) Male-skewed adult sex ratio, survival, mating opportunity and annual productivity in the snowy plover *Charadrius alexandrinus*. *Ibis (Lond 1859)* 153:312–322.
- Pearson WJ, Colwell MA (2013) Effects of nest success and mate fidelity on breeding dispersal in a population of snowy plovers Charadrius nivosus. Bird Conserv Int 24:342–353.
- Kosztolányi A, Barta Z, Küpper C, Székely T (2011) Persistence of an extreme malebiased adult sex ratio in a natural population of polyandrous bird. J Evol Biol 24: 1842–1846.
- Pipoly I, et al. (2015) The genetic sex-determination system predicts adult sex ratios in tetrapods. *Nature* 527:91–94.
- dos Remedios N, Székely T, Küpper C, Lee PLM, Kosztolányi A (2015) Ontogenic differences in sexual size dimorphism across four plover populations. *Ibis (Lond 1859)* 157:590–600.
- Weimerskirch H, Barbraud C, Lys P (2000) Sex differences in parental investment and chick growth in wandering albatrosses: Fitness consequences. *Ecology* 81:309–318.
- Fargallo JA, Martínez-Padilla J, Toledano-Díaz A, Santiago-Moreno J, Dávila JA (2007) Sex and testosterone effects on growth, immunity and melanin coloration of nestling Eurasian kestrels. J Anim Ecol 76:201–209.
- Clutton-Brock TH, Albon SD, Guinness FE (1985) Parental investment and sex differences in juvenile mortality in birds and mammals. *Nature* 313:131–133.
- Loison A, Langvatn R, Solberg EJ (1999) Body mass and winter mortality in red deer calves: Disentangling sex and climate effects. *Ecography* 22:20–30.
- Martín CA, et al. (2007) Sex-biased juvenile survival in a bird with extreme size dimorphism, the great bustard Otis tarda. J Avian Biol 38:335–346.
- Greenwood PJ, Harvey PH (1982) The natal and breeding dispersal of birds. Annu Rev Ecol Syst 13:1–21.
- Colwell MA, et al. (2007) Philopatry and natal dispersal of the western snowy plover. Wilson J Ornithol 119:378–385.

- Stenzel LE, et al. (2007) Survival and natal dispersal of juvenile snowy plovers (Charadrius alexandrinus) in central coastal California. Auk 124:1023–1036.
- Yoder JM, Marschall EA, Swanson DA (2004) The cost of dispersal: Predation as a function of movement and site familiarity in ruffed grouse. *Behav Ecol* 15:469–476.
- Hardy ICW (2002) Sex Ratios: Concepts and Research Methods (Cambridge Univ Press, Cambridge, UK).
- 49. West SA, Reece SE, Sheldon BC (2002) Sex ratios. Heredity (Edinb) 88:117-124.
- Booksmythe I, Mautz B, Davis J, Nakagawa S, Jennions MD (2017) Facultative adjustment of the offspring sex ratio and male attractiveness: A systematic review and meta-analysis. *Biol Rev Camb Philos Soc* 92:108–134.
- Düsing C (1884) Die Regulierung des Geschlechtsverhältnisses bei der Vermehrung der Menschen, Tiere und Pflanzen. Jenaische Zeitschrift Für Naturwissenschaft 17: 593–940.
- Fisher RA (1930) The Genetical Theory of Natural Selection (Oxford Univ Press, Oxford).
- Hamilton WD (1967) Extraordinary sex ratios. A sex-ratio theory for sex linkage and inbreeding has new implications in cytogenetics and entomology. *Science* 156: 477–488.
- 54. Trivers RL (1985) Social Evolution (Benjamin/Cummings Publ Co, Menlo Park, CA).
- 55. West SA (2009) Sex Allocation (Princeton Univ Press, Princeton).
- Székely T, Liker A, Freckleton RP, Fichtel C, Kappeler PM (2014) Sex-biased survival predicts adult sex ratio variation in wild birds. Proc Biol Sci 281:20140342.
- Küpper C, et al. (2010) Heterozygosity-fitness correlations of conserved microsatellite markers in Kentish plovers Charadrius alexandrinus. Mol Ecol 19:5172–5185.
- Argüelles-Tico A, et al. (2015) Geographic variation in breeding system and environment predicts melanin-based plumage ornamentation of male and female Kentish plovers. *Behav Ecol Sociobiol* 70:49–60.
- Heppell SS, Caswell H, Crowder LB (2000) Life histories and elasticity patterns: Perturbation analysis for species with minimal demographic data. *Ecology* 81:654–665.
- Morris WF, Doak DF (2002) Quantitative Conservation Biology: Theory and Practice of Population Viability Analysis (Sinauer, Sunderland, MA).
- Nichols J, Williams B (2006) Monitoring for conservation. Trends Ecol Evol 21: 668–673.
- Liker A, Székely T (2005) Mortality costs of sexual selection and parental care in natural populations of birds. *Evolution* 59:890–897.
- Hall LK, Cavitt JF (2012) Comparative study of trapping methods for ground-nesting shorebirds. Waterbirds 35:342–346.
- 64. Dawson DA, et al. (2007) Gene order and recombination rate in homologous chromosome regions of the chicken and a passerine bird. *Mol Biol Evol* 24:1537–1552.
- 65. Küpper C, et al. (2007) Characterization of 36 polymorphic microsatellite loci in the Kentish plover (*Charadrius alexandrinus*) including two sex-linked loci and their amplification in four other *Charadrius* species. *Mol Ecol Notes* 7:35–39.
- Piersma T, Wiersma P (1996) Family Charadriidae (Plovers). Handbook of the Birds of the World, eds del Hoyo J, Elliott A, Sargatal J (Lynx Edicions, Barcelona), pp 384–443.
- Caswell H (2001) Matrix Population Models: Construction, Analysis, and Interpretation (Sinauer, Sunderland, MA), 2nd Ed.
 Million Matrix Population Conference on the second secon
- Miller TEX, Inouye BD (2011) Confronting two-sex demographic models with data. Ecology 92:2141–2151.
- Caswell H (2008) Perturbation analysis of nonlinear matrix population models. Demogr Res 18:59–116.
- Caswell H, Weeks DE (1986) Two-sex models: Chaos, extinction, and other dynamic consequences of sex. Am Nat 128:707–735.
- Haridas CV, Eager EA, Rebarber R, Tenhumberg B (2014) Frequency-dependent population dynamics: Effect of sex ratio and mating system on the elasticity of population growth rate. *Theor Popul Biol* 97:49–56.
- R Core Team (2017) R: A Language and Environment for Statistical Computing (R Foundation for Statistical Computing, Vienna).
- Colwell MA, Hurley SJ, Hall JN, Dinsmore SJ (2007) Age-related survival and behavior of snowy plover chicks. Condor 109:638–647.
- Catlin DH, Felio JH, Fraser JD (2011) Effect of great-horned owl trapping on chick survival in piping plovers. J Wildl Manage 75:458–462.
- Laake JL (2013) RMark: An R Interface for Analysis of Capture-Recapture Data with MARK. AFSC Processed Rep 2013-01 (NOAA, Alaska Fisheries Science Center, National Marine Fisheries Service, Seattle).
- White GC, Burnham KP (1999) Program MARK: Survival estimation from populations of marked animals. *Bird Study* 46(Suppl 1):S120–S139.
- Bates D, Mächler M, Bolker B, Walker S (2015) Fitting linear mixed-effects models using Ime4. J Stat Softw 67:1–48.